APNA



Arkansas Prevention Needs Assessment Student Survey

Region 11 Frequency Distribution Report

Office of Alcohol and Drug Abuse Prevention Division of Behavioral Health Services Arkansas Department of Human Services March 2009

Contents

1	INTRODUCTION	12
2	PERCENTAGE TABLES	17

List of Tables

1	Sex	18
2	Age	18
3	Are you Hispanic or Latino?	18
4	What is your race? Black or African American	19
5	What is your race? Asian	19
6	What is your race? American Indian	19
7	What is your race? Alaska Native	19
8	What is your race? White	20
9	What is your race? Native Hawaiian or Other Pacific Islander	20
10	What is your race? Other	20
11	What is the highest level of schooling completed by your mother or father?	21
12	Think of where you live most of the time. Which of the following people live there with you? Mother	21
13	Think of where you live most of the time. Which of the following people live there with you? Stepmother	21
14	Think of where you live most of the time. Which of the following people live there with you? Foster Mother	22
15	Think of where you live most of the time. Which of the following people live there with you? Grandmother	22
16	Think of where you live most of the time. Which of the following people live there with you? Aunt	22
17	Think of where you live most of the time. Which of the following	22

18	Think of where you live most of the time. Which of the following people live there with you? Stepfather	23	33	I feel safe at my school	27
19	Think of where you live most of the time. Which of the following		34	The school lets my parents know when I have done something well.	27
	people live there with you? Foster Father	23	35	My teachers praise me when I work hard in school	28
20	Think of where you live most of the time. Which of the following people live there with you? Grandfather	23	36	Are your school grades better than the grades of most students in your class?	28
21	Think of where you live most of the time. Which of the following people live there with you? Uncle	23	37	I have lots of chances to be part of class discussions or activities.	28
22	Think of where you live most of the time. Which of the following people live there with you? Other Adults	24	38	Now thinking back over the past year in school, how often did you: enjoy being in school?	29
23	Think of where you live most of the time. Which of the following people live there with you? Brother(s) \dots	24	39	Now thinking back over the past year in school, how often did you: hate being in school?	29
24	Think of where you live most of the time. Which of the following people live there with you? Stepbrother(s) \dots	24	40	Now thinking back over the past year in school, how often did you: try to do your best work in school?	29
25	Think of where you live most of the time. Which of the following people live there with you? Sister(s)	24	41	How often do you feel that the school work you are assigned is meaningful and important?	30
26	Think of where you live most of the time. Which of the following people live there with you? Stepsister(s)	25	42	Putting them all together, what were your grades like last year?	30
27	Think of where you live most of the time. Which of the following people live there with you? Other Children	25	43	How important do you think the things you are learning in school are going to be for your later life?	30
28	In my school, students have lots of chances to help decide things like class activities and rules.	25	44	How interesting are most of your courses to you?	31
29	Teachers ask me to work on special classroom projects	26	45	During the LAST FOUR WEEKS how many whole days of school have you missed because you skipped or 'cut'?	31
30	My teacher(s) notices when I am doing a good job and lets me know about it	26	46	Think of your four best friends (the friends you feel closest to). In the past year (12 months), how many of your best friends have:	
31	There are lots of chances for students in my school to get involved in sports, clubs, and other school activities outside of class	26		participated in clubs, organizations or activities at school?	31
32	There are lots of chances for students in my school to talk with a teacher one-on-one.	27	47	Think of your four best friends (the friends you feel closest to). In the past year (12 months), how many of your best friends have: smoked cigarettes?	32

48	Think of your four best friends (the friends you feel closest to). In the past year (12 months), how many of your best friends have: tried beer, wine or hard liquor (for example, vodka, whiskey, or gin) when their parents didn't know about it?	32	58	Think of your four best friends (the friends you feel closest to). In the past year (12 months), how many of your best friends have: stolen or tried to steal a motor vehicle such as a car or motorcycle?	35
49	Think of your four best friends (the friends you feel closest to). In the past year (12 months), how many of your best friends have:		59	Think of your four best friends (the friends you feel closest to). In the past year (12 months), how many of your best friends have: been arrested?	36
50	made a commitment to stay drug-free?	32	60	Think of your four best friends (the friends you feel closest to). In the past year (12 months), how many of your best friends have:	
50	Think of your four best friends (the friends you feel closest to). In the past year (12 months), how many of your best friends have: used marijuana?	33		dropped out of school?	36
51	Think of your four best friends (the friends you feel closest to). In the past year (12 months), how many of your best friends have:	33	61	Think of your four best friends (the friends you feel closest to). In the past year (12 months), how many of your best friends have: been members of a gang?	36
	tried to do well in school?	33	62	What are the chances you would be seen as cool if you: smoked cigarettes?	37
52	Think of your four best friends (the friends you feel closest to). In the past year (12 months), how many of your best friends have: used LSD, cocaine, amphetamines, or other illegal drugs?	33	63	What are the chances you would be seen as cool if you: worked hard at school?	37
53	Think of your four best friends (the friends you feel closest to). In the past year (12 months), how many of your best friends have: been suspended from school?	34	64	What are the chances you would be seen as cool if you: began drinking alcoholic beverages regularly, that is, at least once or twice a month?	37
54	Think of your four best friends (the friends you feel closest to). In the past year (12 months), how many of your best friends have:		65	What are the chances you would be seen as cool if you: defended someone who was being verbally abused at school?	38
	liked school?	34	66	What are the chances you would be seen as cool if you: smoked marijuana?	38
55	Think of your four best friends (the friends you feel closest to). In the past year (12 months), how many of your best friends have: carried a handgun?	34	67	What are the chances you would be seen as cool if you: carried a handgun?	38
56	Think of your four best friends (the friends you feel closest to). In the past year (12 months), how many of your best friends have: sold illegal drugs?	35	68	What are the chances you would be seen as cool if you: regularly volunteered to do community service?	39
57	Think of your four best friends (the friends you feel closest to). In		69	How old were you when you first: smoked marijuana?	39
	the past year (12 months), how many of your best friends have: regularly attended religious services?	35	70	How old were you when you first: smoked a cigarette, even just a puff?	40

71	How old were you when you first: had more than a sip or two of beer, wine or hard liquor (for example, vodka, whiskey, or gin)? .	40	86	How wrong do you think it is for someone your age to: smoke marijuana?	46
72	How old were you when you first: began drinking alcoholic beverages regularly, that is, at least once or twice a month?	41	87	How wrong do you think it is for someone your age to: use LSD, cocaine, amphetamines or another illegal drug?	47
73	How old were you when you first: used phenoxydine (pox, px, breeze)?	41	88	At school during the past 12 months, did you receive help from the resource teacher, speech therapist or other special education teacher?	47
74	How old were you when you first: got suspended from school? .	42	89	How many times have you done the following things? done what	
75	How old were you when you first: got arrested?	42	03	feels good no matter what.	47
76	How old were you when you first: carried a handgun?	43	90	How many times have you done the following things? done something dangerous because someone dared you to do it	48
77	How old were you when you first: attacked someone with the idea of seriously hurting them?	43	91	How many times have you done the following things? done crazy things even if they are a little dangerous	48
7 8	How old were you when you first: belonged to a gang?	44	92	How many times in the past year (12 months) have you: been suspended from school?	49
79	How wrong do you think it is for someone your age to: take a handgun to school?	44	93	How many times in the past year (12 months) have you: carried a handgun?	49
80	How wrong do you think it is for someone your age to: steal anything worth more than \$5?	44	94	How many times in the past year (12 months) have you: sold illegal drugs?	50
81	How wrong do you think it is for someone your age to: pick a				
	fight with someone?	45	95	How many times in the past year (12 months) have you: stolen or tried to steal a motor vehicle such as a car or motorcycle?	50
82	How wrong do you think it is for someone your age to: attack someone with the idea of seriously hurting them?	45	96	How many times in the past year (12 months) have you: participated in clubs, organizations or activities at school?	51
83	How wrong do you think it is for someone your age to: stay away from school all day when their parents think they are at school?	45	97	How many times in the past year (12 months) have you: been arrested?	51
84	How wrong do you think it is for someone your age to: drink beer, wine or hard liquor (for example, vodka, whiskey, or gin) regularly?	46	98	How many times in the past year (12 months) have you: done extra work on your own for school?	
85	How wrong do you think it is for someone your age to: smoke cigarettes?	46	99	How many times in the past year (12 months) have you: attacked someone with the idea of seriously hurting them?	52

100	How many times in the past year (12 months) have you: been drunk or high at school?	53	113	I ignore rules that get in my way	57
101	How many times in the past year (12 months) have you: volun-		114	I think sometimes it's okay to cheat at school	58
101	teered to do community service?	53	115	It is important to think before you act	58
102	How many times in the past year (12 months) have you: taken a handgun to school?	54	116	Sometimes I think that life is not worth it	58
103	Are you currently on probation, or assigned a probation officer with Juvenile Court?	54	117	At times I think I am no good at all	59
			118	All in all, I am inclined to think that I am a failure	59
	Have you ever belonged to a gang?	54 55	119	In the past year, have you felt depressed or sad MOST days, even if you felt okay sometimes?	59
106	You're looking at CD's in a music store with a friend. You look up and see her slip a CD under her coat. She smiles and says		120	It is all right to beat up people if they start the fight	60
	'Which one do you want? Go ahead, take it while nobody's around.' There is nobody in sight, no employees and no other customers. What would you do now?	55	121	I think it is okay to take something without asking if you can get away with it	60
107	You are visiting another part of town, and you don't know any of the people your age there. You are walking down the street, and some teenager you don't know is walking toward you. He is		122	Sometimes we don't know what we will do as adults, but we may have an idea. Please answer how true these statements may be for you. WHEN I AM AN ADULT I WILL: smoke cigarettes	60
	about your size, and as he is about to pass you, he deliberately bumps into you and you almost lose your balance. What would you say or do?	55	123	Sometimes we don't know what we will do as adults, but we may have an idea. Please answer how true these statements may be for you. WHEN I AM AN ADULT I WILL: drink beer, wine, or	61
108	You are at a party at someone's house, and one of your friends offers you a drink containing alcohol. What would you say or do?	56		liquor	61
109	It's 8:00 on a weeknight and you are about to go over to a friend's home when your mother asks you where you are going.	30	124	Sometimes we don't know what we will do as adults, but we may have an idea. Please answer how true these statements may be for you. WHEN I AM AN ADULT I WILL: smoke marijuana	61
	You say 'Oh, just going to go hang out with some friends.' She says, 'No, you'll just get into trouble if you go out. Stay home	56	125	Sometimes we don't know what we will do as adults, but we may have an idea. Please answer how true these statements may be	
	tonight.' What would you do now?			for you. WHEN I AM AN ADULT I WILL: use LSD, cocaine,	.
110	How often do you attend religious services or activities?	56		amphetamines or another illegal drug.	61
	I do the opposite of what people tell me, just to get them mad.	57	126	How much do you think people risk harming themselves (physically or in other ways) if they: smoked one or more packs of	
112	I like to see how much I can get away with.	57		cigarettes per day?	62

127	How much do you think people risk harming themselves (physically or in other ways) if they: try marijuana once or twice?	62	140	On how many occasions have you sniffed glue, breathed the contents of an aerosol spray can, or inhaled other gases or sprays, in order to get high during the past 30 days?	68
128	How much do you think people risk harming themselves (physi-				
	cally or in other ways) if they: smoke marijuana regularly?	62	141	On how many occasions have you used phenoxydine (pox, px, breeze) in your lifetime?	68
129	How much do you think people risk harming themselves (physically or in other ways) if they: take one or two drinks of an alcoholic beverage (beer, wine, liquor) nearly every day?	63	142	On how many occasions have you used phenoxydine (pox, px, breeze) during the past 30 days?	69
130	How much do you think people risk harming themselves (physically or in other ways) if they: have five or more drinks once or twice each weekend?	63	143	On how many occasions have you used sedatives (tranquilizers, such as Valium or Xanax, barbiturates, or sleeping pills) without a doctor telling you to take them, in your lifetime?	69
131	On how many occasions have you had alcoholic beverages (beer, wine or hard liquor) to drink in your lifetime - more than just a few sips?	63	144	On how many occasions have you used sedatives (tranquilizers, such as Valium or Xanax, barbiturates, or sleeping pills) without a doctor telling you to take them, during the past 30 days?	70
132	On how many occasions have you had beer, wine or hard liquor to drink during the past 30 days?	64	145	On how many occasions have you used Methamphetamines (meth, speed, crank, crystal meth) in your lifetime?	70
133	On how many occasions have you used marijuana (grass, pot) or hashish (hash, hash oil) in your lifetime?	64	146	On how many occasions have you used Methamphetamines (meth, speed, crank, crystal meth) in the past 30 days?	71
134	On how many occasions have you used marijuana (grass, pot) or hashish (hash, hash oil) during the past 30 days?	65	147	On how many occasions have you used stimulants, other than Methamphetamines (such as amphetamines, Ritalin or Dexedrine) without a doctor telling you to take them, in your	
135	On how many occasions have you used LSD or other psychedelics in your lifetime?	65		lifetime?	71
136	On how many occasions have you used LSD or other psychedelics during the past 30 days?	66	148	On how many occasions have you used stimulants, other than Methamphetamines (such as amphetamines, Ritalin or Dexedrine) without a doctor telling you to take them, during	
137	On how many occasions have you used cocaine or crack in your			the past 30 days?	72
	lifetime?	66	149	On how many occasions have you used heroin or other opiates in your lifetime?	72
138	On how many occasions have you used cocaine or crack during				
	the past 30 days?	67	150	On how many occasions have you used heroin or other opiates during the past 30 days?	73
139	On how many occasions have you sniffed glue, breathed the con-		4.54	0.1	
	tents of an aerosol spray can, or inhaled other gases or sprays, in order to get high in your lifetime?	67	151	On how many occasions have you used MDMA ('X', 'E', or ecstasy) in your lifetime?	73
	order to get high in your metallie:	01 1		stasy, in your metime:	13

152	On how many occasions have you used MDMA ('X', 'E', or ecstasy) during the past 30 days?	74	During the last month, about how many marijuana cigarettes, or the equivalent, did you smoke a day, on the average?	79
153	On how many occasions have you taken prescription drugs (such as Valium, Xanax, Ritalin, Adderall, OxyContin, Darvocet, or	164	If you drank alcohol (not just a sip or taste) in the past year, how did you usually get it?	79
	sleeping pills) on your own-that is, without a doctor telling you to take them in your lifetime?	74 165	If you drank alcohol (not just a sip or taste) in the past year, where did you usually drink it?	80
154	On how many occasions have you taken prescription drugs (such as Valium, Xanax, Ritalin, Adderall, OxyContin, Darvocet, or sleeping pills) on your own-that is, without a doctor telling you	166	If you smoked cigarettes (not just a puff or drag) in the past year, how did you usually get them?	81
155	to take them during the past 30 days?	75 167	If you smoked cigarettes (not just a puff or drag) in the past year, where did you usually smoke them?	82
155	medicines such as diet pills (for example, Dietac, Dexatrim or Prolamine), stay-awake pills (for example No-Doz, Vivarin, or Wake), or cough or cold medicines (robos, DXM, etc.) to get		During the past 30 days, how many times did you ride in a car or other vehicle driven by someone who had been drinking alcohol?	82
	high in your lifetime?	75 169	During the past 30 days, how many times did you drive a car or other vehicle when you had been drinking alcohol?	83
156	On how many occasions have you taken non-prescription medicines such as diet pills (for example, Dietac, Dexatrim or Prolamine), stay-awake pills (for example No-Doz, Vivarin, or Wake), or cough or cold medicines (robos, DXM, etc.) to get	170	How wrong would most adults (over 21) in your neighborhood think it is for kids your age: to use marijuana?	83
	high during the past 30 days?	76 171	How wrong would most adults (over 21) in your neighborhood think it is for kids your age: to drink alcohol?	83
L57	On how many occasions have you been drunk or very high from drinking alcoholic beverages during the past 30 days?	76 172	How wrong would most adults (over 21) in your neighborhood think it is for kids your age: to smoke cigarettes?	84
158	Think back over the last two weeks. How many times have you had five or more alcoholic drinks in a row?	77 173	How much do each of the following statements describe your neighborhood? crime and/or drug selling	84
159	Have you ever used smokeless tobacco (chew, snuff, plug, dipping tobacco, or chewing tobacco)?	77 174	How much do each of the following statements describe your neighborhood? fights	84
160	How often have you taken smokeless tobacco during the past 30 days?	77	How much do each of the following statements describe your neighborhood? lots of empty or abandoned buildings	85
	Have you ever smoked cigarettes?	78 176	How much do each of the following statements describe your neighborhood? lots of graffiti	85
162	How frequently have you smoked cigarettes during the past 30 days?	78 177	If I had to move, I would miss the neighborhood I now live in	85

178	My neighbors notice when I am doing a good job and let me know about it	86
179	I like my neighborhood.	86
180	There are lots of adults in my neighborhood I could talk to about something important.	86
181	I'd like to get out of my neighborhood	87
182	There are people in my neighborhood who are proud of me when I do something well	87
183	There are people in my neighborhood who encourage me to do my best	87
184	I feel safe in my neighborhood	88
185	Which of the following activities for people your age are available in your community? sports teams?	88
186	Which of the following activities for people your age are available in your community? scouting?	88
187	Which of the following activities for people your age are available in your community? boys and girls clubs?	89
188	Which of the following activities for people your age are available in your community? 4-H clubs?	89
189	Which of the following activities for people your age are available in your community? service clubs?	89
190	If a kid smoked marijuana in your neighborhood would he or she be caught by the police?	90
191	If a kid drank some beer, wine or hard liquor (for example, vodka, whiskey, or gin) in your neighborhood would he or she be caught by the police?	90
192	If a kid carried a handgun in your neighborhood would he or she be caught by the police?	90

193	If you wanted to get some cigarettes, how easy would it be for you to get some?	91
194	If you wanted to get some beer, wine or hard liquor (for example, vodka, whiskey, or gin), how easy would it be for you to get some?	91
195	If you wanted to get a drug like cocaine, LSD, or amphetamines, how easy would it be for you to get some?	91
196	If you wanted to get a handgun, how easy would it be for you to get one?	92
197	If you wanted to get some marijuana, how easy would it be for you to get some?	92
198	During the past 12 months, have you participated in any alcohol prevention programs or seen any alcohol prevention messages in your school or community? Yes, a school-based program focused on preventing underage drinking and/or drinking and driving	92
199	During the past 12 months, have you participated in any alcohol prevention programs or seen any alcohol prevention messages in your school or community? Yes, a community-based program focused on preventing underage drinking and/or drinking and driving (for example, through your church or temple or through youth groups like Boys and Girls Club or 4-H)	93
200	During the past 12 months, have you participated in any alcohol prevention programs or seen any alcohol prevention messages in your school or community? Yes, a media campaign addressing underage drinking and/or drinking and driving (for example, newspaper ads, posters, pamphlets, radio, TV)	93
201	During the past 12 months, have you participated in any alcohol prevention programs or seen any alcohol prevention messages in your school or community? No	93
202	How wrong do your parents feel it would be for YOU to: drink beer, wine or hard liquor (for example, vodka, whiskey or gin) regularly?	94
203	How wrong do your parents feel it would be for YOU to: smoke cigarettes?	94

204	How wrong do your parents feel it would be for YOU to: smoke marijuana?	94	218	If you drank some beer or wine or liquor (for example, vodka, whiskey, or gin) without your parents' permission, would you be caught by your parents?	99
205	How wrong do your parents feel it would be for YOU to: steal something worth more than \$5?	95	219	My family has clear rules about alcohol and drug use	99
206	How wrong do your parents feel it would be for YOU to: draw graffiti, write things, or draw pictures on buildings or other property (without the owner's permission)?	95	220	If you carried a handgun without your parents' permission, would you be caught by your parents?	100
	city (without the owner's permission):	33	221	If you skipped school would you be caught by your parents? $\ \ .$.	100
207	How wrong do your parents feel it would be for YOU to: pick a fight with someone?	95	222	Do you feel very close to your mother?	100
208	During the past 12 months, have you talked with at least one		223	Do you share your thoughts and feelings with your mother?	101
	of your parents about the dangers of underage drinking and/or drinking and driving? By parents, we mean either your biological parents, adoptive parents, stepparents, or adult guardians -	0.6	224	My parents ask me what I think before most family decisions affecting me are made	101
	whether or not they live with you.	96	225	Do you share your thoughts and feelings with your father?	101
209	Have any of your brothers or sisters ever: drunk beer, wine or hard liquor (for example, vodka, whiskey or gin)?	96	226	Do you enjoy spending time with your mother?	102
210	Have any of your brothers or sisters ever: smoked marijuana?	96	227	Do you enjoy spending time with your father?	102
211	Have any of your brothers or sisters ever: smoked cigarettes?	97	228	If I had a personal problem, I could ask my mom or dad for help.	102
212	Have any of your brothers or sisters ever: taken a handgun to		229	Do you feel very close to your father?	103
212	school?	97	230	My parents give me lots of chances to do fun things with them.	103
213	Have any of your brothers or sisters ever: been suspended or expelled from school?	97	231	My parents ask if I've gotten my homework done	103
214	The rules in my family are clear.	98	232	People in my family have serious arguments	104
215	People in my family often insult or yell at each other	98	233	Would your parents know if you did not come home on time?	104
216	When I am not at home, one of my parents knows where I am and who I am with	98	234	It is important to be honest with your parents, even if they become upset or you get punished.	104
217	We argue about the same things in my family over and over	99	235	My parents notice when I am doing a good job and let me know about it	105

236	How often do your parents tell you they're proud of you for something you've done?	105
237	How many brothers and sisters, including stepbrothers and stepsisters, do you have that are younger than you?	105
238	How many brothers and sisters, including stepbrothers and stepsisters, do you have that are older than you?	106
239	Have you changed homes in the past year (the last 12 months)?	106
240	How many times have you changed homes since kindergarten? .	106
241	Have you changed schools (including changing from elementary to middle and middle to high school) in the past year?	107
242	How many times have you changed schools since kindergarten (including changing from elementary to middle and middle to high school)?	107
243	Has anyone in your family ever had severe alcohol or drug problems?	?107
244	About how many adults (over 21) have you known personally who in the past year have: used marijuana, crack, cocaine, or other drugs?	108
245	About how many adults (over 21) have you known personally who in the past year have: sold or dealt drugs?	108
246	About how many adults (over 21) have you known personally who in the past year have: done other things that could get them in trouble with the police, like stealing, selling stolen goods, mugging or assaulting others, etc.?	108
247	About how many adults (over 21) have you known personally who in the past year have: gotten drunk or high?	109
248	How honest were you in filling out this survey?	100

List of Figures

1	Grade Chart	13
2	Gender Chart	14
3	Age Chart	15
4	Ethnic Origin Chart	16

1 INTRODUCTION

This report was generated from data collected on the 2008 Arkansas Prevention Needs Assessment Student Survey. This report contains basic frequency tables of all data collected and graphs on the selected demographic variables of grade, gender, age and ethnic origin. The graph on ethnic origin is represented as a bar chart rather than as a pie chart. This is because students were allowed to mark more than one response for ethnic origin as opposed to being allowed to mark only one response. The bars represent the percent of students who marked each of the ethnic categories.

Questions regarding the information found in this report can be directed to:

Pride Surveys
160 Vanderbilt Court

Bowling Green, KY 42103 1-800-279-6361 www.pridesurveys.com

Grade Chart

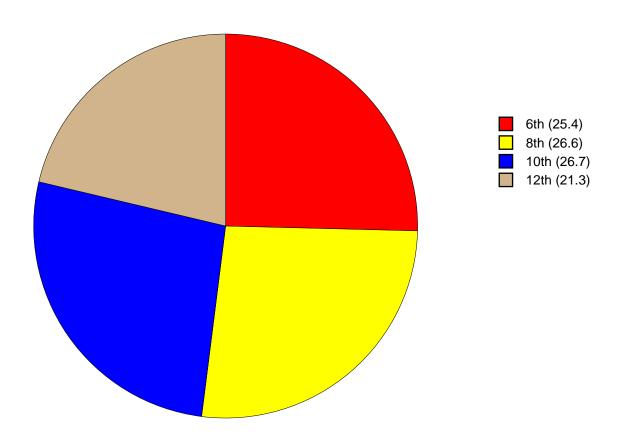


Figure 1: Grade Chart

Gender Chart

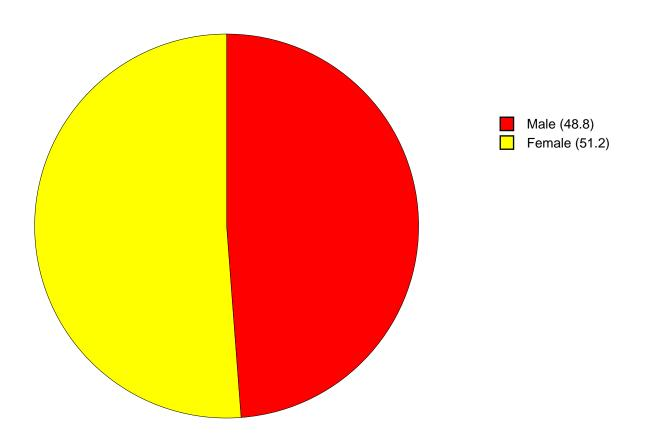


Figure 2: Gender Chart

Age Chart

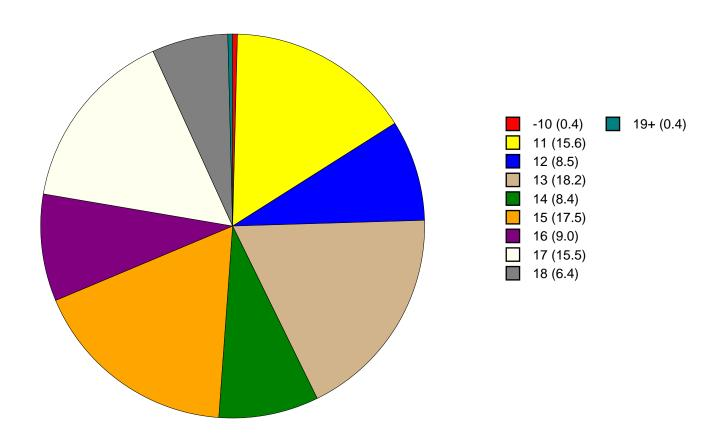


Figure 3: Age Chart

Ethnic Origin Chart

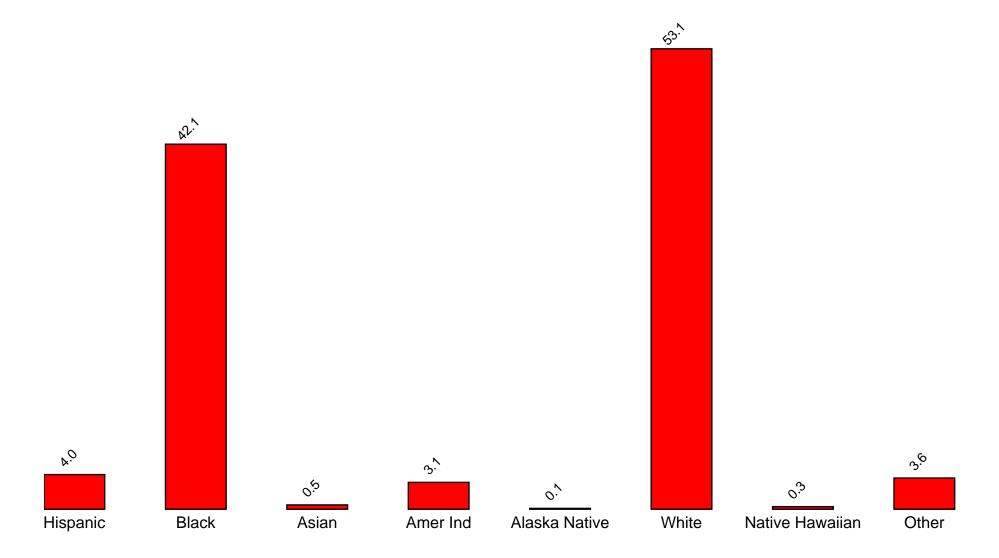


Figure 4: Ethnic Origin Chart

2 PERCENTAGE TABLES

The following tables contain frequency distribution detailing how your students responded to each question on the survey. The tables appear in the same order as the questions on the survey. The tables include breakdowns by grade level as well as overall percentages. The *N* of *Valid* row is a frequency count of the number of valid responses to each question for each grade and overall. The *N* of *Miss* row is a frequency count of the number of invalid(marked more than one response) or missing (i.e. did not respond) responses to each question for each grade and overall.

For the questions that allowed more than one response (i.e. race, live with, etc.) each response becomes a separate table. If a student did not mark the response, that was counted as a NO response, and if they did mark the response, that was counted as a YES response. Since a non response is a valid response for these questions, the *N of Miss* will always be zero for these questions.

Table 1: Sex

Response	6	8	10	12	Total	
Male	50.0	48.6	48.6	47.9	48.8	
Female	50.0	51.4	51.4	52.1	51.2	
N of Valid	1022	1071	1074	862	4029	
N of Miss	16	18	19	9	62	

Table 2: Age

Response	6	8	10	12	Total	
10 or younger	1.5	0.0	0.0	0.0	0.4	
11	61.4	0.0	0.0	0.0	15.6	
12	33.4	0.3	0.0	0.0	8.5	
13	3.6	65.1	0.0	0.0	18.2	
14	0.2	31.5	0.1	0.0	8.4	
15	0.0	2.8	62.8	0.0	17.5	
16	0.0	0.4	32.8	0.6	9.0	
17	0.0	0.0	4.0	67.7	15.5	
18	0.0	0.0	0.2	29.7	6.4	
19 or older	0.0	0.0	0.0	2.0	0.4	
N of Valid	1034	1083	1087	868	4072	
N of Miss	4	6	6	3	19	

Table 3: Are you Hispanic or Latino?

Response	6	8	10	12	Total
No	95.9	96.1	94.9	97.3	96.0
Yes	4.1	3.9	5.1	2.7	4.0
N of Valid	932	1038	1054	848	3872
N of Miss	106	51	39	23	21

Table 4: What is your race? Black or African American

Response	6	8	10	12	Total	
No	59.2	57.5	57.2	57.9	57.9	
Yes	40.8	42.5	42.8	42.1	42.1	
N of Valid	1038	1089	1093	871	4091	
N of Miss	0	0	0	0	0	

Table 5: What is your race? Asian

Response	6	8	10	12	Total
No	99.7	99.6	99.5	99.0	99.5
Yes	0.3	0.4	0.5	1.0	0.5
N of Valid	1038	1089	1093	871	409
N of Miss	0	0	0	0	

Table 6: What is your race? American Indian

Response	6	8	10	12	Total
No	95.9	96.9	96.7	98.3	96.9
Yes	4.1	3.1	3.3	1.7	3.1
N of Valid	1038	1089	1093	871	4091
N of Miss	0	0	0	0	0

Table 7: What is your race? Alaska Native

Response	6	8	10	12	Total	
No	99.8	99.9	99.9	99.9	99.9	
Yes	0.2	0.1	0.1	0.1	0.1	
N of Valid	1038	1089	1093	871	4091	
N of Miss	0	0	0	0	0	

Table 8: What is your race? White

Response	6	8	10	12	Total	
No	47.8	46.2	47.5	45.9	46.9	
Yes	52.2	53.8	52.5	54.1	53.1	
N of Valid	1038	1089	1093	871	4091	
N of Miss	0	0	0	0	0	

Table 9: What is your race? Native Hawaiian or Other Pacific Islander

Response	6	8	10	12	Total	
No	99.5	99.7	99.8	99.8	99.7	
Yes	0.5	0.3	0.2	0.2	0.3	
N of Valid	1038	1089	1093	871	4091	
N of Miss	0	0	0	0	0	

Table 10: What is your race? Other

Response	6	8	10	12	Total
No	95.3	96.1	96.3	97.9	96.4
Yes	4.7	3.9	3.7	2.1	3.6
N of Valid	1038	1089	1093	871	4091
N of Miss	0	0	0	0	0

Table 11: What is the highest level of schooling completed by your mother or father?

Response	6	8	10	12	Total
Completed grade school or less	2.2	1.7	0.6	0.9	1.4
Some high school	5.0	4.8	7.4	8.3	6.3
Completed high school	16.2	19.9	24.8	31.1	22.7
Some college	12.4	15.5	16.7	19.8	16.0
Completed college	25.7	27.8	27.8	25.9	26.9
Graduate or professional school after col-	7.0	8.7	9.3	7.7	8.2
lege					
Don't know	30.7	20.4	12.6	4.6	17.5
Does not apply	8.0	1.2	8.0	1.5	1.1
N of Valid	987	1067	1075	852	3981
N of Miss	51	22	18	19	110

Table 12: Think of where you live most of the time. Which of the following people live there with you? Mother

Response	6	8	10	12	Total	
No	14.7	16.6	18.2	17.2	16.7	
Yes	85.3	83.4	81.8	82.8	83.3	
N of Valid	1038	1089	1093	871	4091	
N of Miss	0	0	0	0	0	

Table 13: Think of where you live most of the time. Which of the following people live there with you? Stepmother

Response	6	8	10	12	Total	
No	95.6	93.7	94.3	95.9	94.8	
Yes	4.4	6.3	5.7	4.1	5.2	
N of Valid	1038	1089	1093	871	4091	
N of Miss	0	0	0	0	0	

Table 14: Think of where you live most of the time. Which of the following people live there with you? Foster Mother

Response	6	8	10	12	Total
No	99.7	99.5	99.3	99.9	99.6
Yes	0.3	0.5	0.7	0.1	
N of Valid	1038	1089	1093	871	
N of Miss	0	0	0	0	

Table 15: Think of where you live most of the time. Which of the following people live there with you? Grandmother

Response	6	8	10	12	Total	
No	82.9	86.7	86.9	88.4	86.2	
Yes	17.1	13.3	13.1	11.6	13.8	
N of Valid	1038	1089	1093	871	4091	
N of Miss	0	0	0	0	0	

Table 16: Think of where you live most of the time. Which of the following people live there with you? Aunt

Response	6	8	10	12	Total
No	92.7	94.8	95.3	96.3	94.7
Yes	7.3	5.2	4.7	3.7	5.3
N of Valid	1038	1089	1093	871	4091
N of Miss	0	0	0	0	0

Table 17: Think of where you live most of the time. Which of the following people live there with you? Father

Response	6	8	10	12	Total	
No	49.9	51.6	52.6	49.4	51.0	
Yes	50.1	48.4	47.4	50.6	49.0	
N of Valid	1038	1089	1093	871	4091	
N of Miss	0	0	0	0	0	

Table 18: Think of where you live most of the time. Which of the following people live there with you? Stepfather

Response	6	8	10	12	Total
No	83.2	80.4	82.8	84.4	82.6
Yes	16.8	19.6	17.2	15.6	17.4
N of Valid	1038	1089	1093	871	4091
N of Miss	0	0	0	0	0

Table 19: Think of where you live most of the time. Which of the following people live there with you? Foster Father

Response	6	8	10	12	Total
No	99.9	100.0	99.7	100.0	99.9
Yes	0.1	0.0	0.3	0.0	0.1
N of Valid	1038	1089	1093	871	409
N of Miss	0	0	0	0	

Table 20: Think of where you live most of the time. Which of the following people live there with you? Grandfather

Response	6	8	10	12	Total
No	91.7	92.9	93.3	94.4	93.0
Yes	8.3	7.1	6.7	5.6	7.0
N of Valid	1038	1089	1093	871	4091
N of Miss	0	0	0	0	0

Table 21: Think of where you live most of the time. Which of the following people live there with you? Uncle

Response	6	8	10	12	Total	
No	93.3	95.7	97.3	97.1	95.8	
Yes	6.7	4.3	2.7	2.9	4.2	
N of Valid	1038	1089	1093	871	4091	
N of Miss	0	0	0	0	0	

Table 22: Think of where you live most of the time. Which of the following people live there with you? Other Adults

Response	6	8	10	12	Total
No	97.7	98.5	97.9	97.7	98.0
Yes	2.3	1.5	2.1	2.3	2.0
N of Valid	1038	1089	1093	871	4091
N of Miss	0	0	0	0	C

Table 23: Think of where you live most of the time. Which of the following people live there with you? Brother(s)

Response	6	8	10	12	Total	
No	55.8	59.1	61.3	60.3	59.1	
Yes	44.2	40.9	38.7	39.7	40.9	
N of Valid	1038	1089	1093	871	4091	
N of Miss	0	0	0	0	0	

Table 24: Think of where you live most of the time. Which of the following people live there with you? Stepbrother(s)

Response	6	8	10	12	Total
No	95.9	95.8	96.2	97.1	96.2
Yes	4.1	4.2	3.8	2.9	3.8
N of Valid	1038	1089	1093	871	4091
N of Miss	0	0	0	0	0

Table 25: Think of where you live most of the time. Which of the following people live there with you? Sister(s)

Response	6	8	10	12	Total	
No	56.5	58.0	63.8	66.7	61.0	
Yes	43.5	42.0	36.2	33.3	39.0	
N of Valid	1038	1089	1093	871	4091	
N of Miss	0	0	0	0	0	

Table 26: Think of where you live most of the time. Which of the following people live there with you? Stepsister(s)

Response	6	8	10	12	Total
No	97.5	96.3	96.9	97.5	97.0
Yes	2.5	3.7	3.1	2.5	3.0
N of Valid	1038	1089	1093	871	4091
N of Miss	0	0	0	0	0

Table 27: Think of where you live most of the time. Which of the following people live there with you? Other Children

Response	6	8	10	12	Total
No	94.4	94.7	94.5	92.3	94.1
Yes	5.6	5.3	5.5	7.7	5.9
N of Valid	1038	1089	1093	871	4091
N of Miss	0	0	0	0	0

Table 28: In my school, students have lots of chances to help decide things like class activities and rules.

Response	6	8	10	12	Total	
NO!	28.5	20.4	23.7	21.1	23.5	
no	36.5	35.5	33.7	34.5	35.1	
yes	25.0	35.7	33.0	35.4	32.3	
YES!	10.0	8.3	9.6	8.9	9.2	
N of Valid	1003	1069	1072	861	4005	
N of Miss	35	20	21	10	86	

Table 29: Teachers ask me to work on special classroom projects.

Response	6	8	10	12	Total	
NO! 13	3.1	11.4	11.6	9.6	11.5	
no 30	0.3	37.5	37.7	37.6	35.8	
yes 40	0.5	41.3	41.6	44.4	41.8	
YES! 16	6.2	9.8	9.1	8.4	10.9	
N of Valid 10	800	1074	1075	865	4022	
N of Miss	30	15	18	6	69	

Table 30: My teacher(s) notices when I am doing a good job and lets me know about it.

Response	6	8	10	12	Total	
NO!	4.3	7.4	7.2	7.2	6.5	
no	12.0	15.2	16.6	19.2	15.6	
yes	42.5	47.4	50.9	52.3	48.1	
YES!	41.1	30.1	25.3	21.4	29.7	
N of Valid	1016	1074	1076	861	4027	
N of Miss	22	15	17	10	64	

Table 31: There are lots of chances for students in my school to get involved in sports, clubs, and other school activities outside of class.

Response	6	8	10	12	Total	
NO!	9.2	3.4	2.4	2.5	4.4	
no	12.0	7.1	5.9	5.9	7.8	
yes	40.3	32.2	32.0	35.3	34.9	
YES!	38.5	57.3	59.6	56.3	53.0	
N of Valid	1014	1073	1080	864	4031	•
N of Miss	24	16	13	7	60	

Table 32: There are lots of chances for students in my school to talk with a teacher one-on-one.

Response	6	8	10	12	Total	
NO!	6.7	5.9	5.8	5.9	6.1	
no 1	6.9	17.0	19.5	20.8	18.4	
yes 4:	2.9	47.5	48.7	50.0	47.2	
YES! 3:	3.5	29.6	26.0	23.3	28.3	
N of Valid	016	1073	1072	862	4023	
N of Miss	22	16	21	9	68	

Table 33: I feel safe at my school.

Response	6	8	10	12	Total	
NO!	11.0	11.2	15.2	11.9	12.4	
no	15.1	20.3	21.5	19.0	19.0	
yes	35.0	46.3	46.9	52.9	45.0	
YES!	38.9	22.3	16.4	16.2	23.6	
N of Valid	1015	1074	1074	864	4027	
N of Miss	23	15	19	7	64	

Table 34: The school lets my parents know when I have done something well.

Response	6	8	10	12	Total	
NO!	13.4	18.3	22.9	24.6	19.6	
no	23.3	35.9	42.8	44.2	36.3	
yes	36.3	31.7	26.6	24.4	29.9	
YES!	27.0	14.0	7.6	6.8	14.1	
N of Valid	1017	1071	1072	857	4017	
N of Miss	21	18	21	14	74	

Table 35: My teachers praise me when I work hard in school.

Response	8	10	12	Total
NO! 14.9	16.6	17.2	15.2	16.0
no 28.6	33.7	37.3	34.9	33.6
yes 37.8	36.3	35.9	41.3	37.6
YES! 18.7	13.4	9.7	8.5	12.7
N of Valid 1006	1066	1071	854	3997
N of Miss 32	23	22	17	94

Table 36: Are your school grades better than the grades of most students in your class?

Response	6	8	10	12	Total
NO! 10.	2 8	6	7.4	2.9	7.5
no 27.	8 26	5 2	27.8	24.0	26.6
yes 39.	3 45	9 4	46.0	50.8	45.3
YES! 22.	7 18	9 1	18.8	22.3	20.6
N of Valid 100	8 106	7 1	1073	858	4006
N of Miss 3	0 2	2	20	13	85

Table 37: I have lots of chances to be part of class discussions or activities.

Response	6	8	10	12	Total	
NO!	6.7	6.4	4.4	2.6	5.1	
no	16.8	13.5	14.7	14.7	14.9	
yes	46.3	53.9	56.2	60.7	54.0	
YES!	30.3	26.3	24.7	22.1	26.0	
N of Valid	1014	1069	1069	859	4011	
N of Miss	24	20	24	12	80	

Table 38: Now thinking back over the past year in school, how often did you: enjoy being in school?

Response	6	8	10	12	Total	
Never	9.6	8.7	8.9	6.0	8.4	
Seldom	8.2	10.8	12.0	14.5	11.2	
Sometimes	47.4	43.9	42.4	44.8	44.6	
Often	19.0	22.5	25.1	26.5	23.2	
Almost always	15.9	14.1	11.6	8.2	12.6	
N of Valid	1015	1074	1078	862	4029	
N of Miss	23	15	15	9	62	

Table 39: Now thinking back over the past year in school, how often did you: hate being in school?

Response	6	8	10	12	Total	
Never	16.9	9.0	4.9	4.4	8.9	
Seldom	19.1	21.3	25.4	23.5	22.3	
Sometimes	36.6	36.8	38.0	37.9	37.3	
Often	16.5	20.4	18.4	23.5	19.5	
Almost always	11.0	12.5	13.3	10.8	12.0	
N of Valid	1013	1069	1075	861	4018	
N of Miss	25	20	18	10	73	

Table 40: Now thinking back over the past year in school, how often did you: try to do your best work in school?

Response	6	8	10	12	Total	
Never	0.3	0.5	0.5	0.7	0.5	
Seldom	1.0	1.2	2.9	2.7	1.9	
Sometimes	9.1	10.8	15.5	18.1	13.2	
Often	16.8	28.3	32.1	33.6	27.6	
Almost always	72.8	59.2	49.0	44.9	56.8	
N of Valid	1010	1060	1067	860	3997	
N of Miss	28	29	26	11	94	

Table 41: How often do you feel that the school work you are assigned is meaningful and important?

Response	6	8	10	12	Total	•
Never	5.4	6.2	6.0	5.3	5.7	
Seldom 1	10.3	13.5	16.6	20.1	14.9	
Sometimes 2	26.6	25.7	33.1	32.8	29.4	
Often 2	28.1	34.2	26.4	28.2	29.3	
Almost always	29.7	20.4	17.9	13.7	20.6	
N of Valid	005	1069	1074	857	4005	
N of Miss	33	20	19	14	86	

Table 42: Putting them all together, what were your grades like last year?

Response	6	8	10	12	Total	
Mostly F's	1.8	2.5	1.9	0.6	1.8	
Mostly D's	5.6	5.8	7.0	2.5	5.4	
Mostly C's	19.4	23.0	29.2	24.2	24.1	
Mostly B's	33.9	37.3	36.8	44.7	37.9	
Mostly A's	39.3	31.5	25.0	28.0	30.9	
N of Valid	957	1036	1043	846	3882	
N of Miss	81	53	50	25	209	

Table 43: How important do you think the things you are learning in school are going to be for your later life?

Response	6	8	10	12	Total	
Very important	64.2	44.9	35.3	29.4	43.9	
Quite important	19.8	25.7	26.4	25.7	24.4	
Fairly important	10.0	19.4	24.9	28.3	20.4	
Slightly important	4.4	7.0	10.7	13.8	8.8	
Not at all important	1.6	3.0	2.7	2.8	2.5	
N of Valid	1017	1073	1075	860	4025	
N of Miss	21	16	18	11	66	

Table 44: How interesting are most of your courses to you?

Response	6	8	10	12	Total
Very interesting and stimulating	21.8	11.7	8.9	9.0	12.8
Quite interesting	31.8	26.5	25.4	28.6	28.0
Fairly interesting	28.7	36.9	38.3	38.8	35.7
Slightly dull	11.7	16.3	19.8	17.6	16.4
Very dull	6.0	8.6	7.5	6.0	7.1
N of Valid	988	1064	1073	860	3985
N of Miss	50	25	20	11	106

Table 45: During the LAST FOUR WEEKS how many whole days of school have you missed because you skipped or 'cut'?

Response	6	8	10	12	Total
None	70.3	77.8	75.4	67.8	73.1
1	11.6	9.8	9.2	11.6	10.5
2	7.6	4.8	6.0	6.9	6.3
3	4.3	3.9	4.3	6.3	4.6
4-5	4.7	2.5	2.9	5.3	3.8
6-10	1.0	8.0	1.5	1.3	1.1
11 or more	0.5	0.5	0.7	0.7	0.6
N of Valid	995	1060	1063	851	3969
N of Miss	43	29	30	20	122

Table 46: Think of your four best friends (the friends you feel closest to). In the past year (12 months), how many of your best friends have: participated in clubs, organizations or activities at school?

Response	6	8	10	12	Total	
0	17.2	9.5	9.0	8.1	11.0	
1	14.0	8.9	11.0	10.9	11.2	
2	19.8	18.0	16.9	18.4	18.2	
3	16.6	16.1	16.4	17.4	16.6	
4	32.5	47.5	46.8	45.2	43.0	
N of Valid	1002	1063	1056	850	3971	
N of Miss	36	26	37	21	120	

Table 47: Think of your four best friends (the friends you feel closest to). In the past year (12 months), how many of your best friends have: smoked cigarettes?

Response	6	8	10	12	Total		
0	87.3	71.1	51.8	43.8	64.2		
1	7.4	14.0	17.5	18.7	14.3		
2	3.7	6.9	13.0	16.0	9.6		
3	0.6	3.2	7.5	8.0	4.7		
4	1.0	4.8	10.3	13.6	7.2		
N of Valid	1003	1059	1057	852	3971		
N of Miss	35	30	36	19	120		

Table 48: Think of your four best friends (the friends you feel closest to). In the past year (12 months), how many of your best friends have: tried beer, wine or hard liquor (for example, vodka, whiskey, or gin) when their parents didn't know about it?

Response	6	8	10	12	Total	
0	76.5	50.5	31.1	20.0	45.3	
1	11.7	17.0	13.9	12.2	13.8	
2	5.1	12.3	15.6	16.6	12.3	
3	2.9	6.5	13.5	14.8	9.2	
4	3.8	13.7	25.9	36.4	19.3	
N of Valid	1002	1058	1061	854	3975	
N of Miss	36	31	32	17	116	

Table 49: Think of your four best friends (the friends you feel closest to). In the past year (12 months), how many of your best friends have: made a commitment to stay drug-free?

Response	6	8	10	12	Total	
0	10.9	17.2	25.8	28.9	20.4	
1	5.7	9.8	15.5	19.9	12.4	
2	6.1	8.9	12.9	13.1	10.1	
3	9.3	10.6	10.6	9.1	9.9	
4	68.1	53.5	35.1	29.1	47.1	
N of Valid	1002	1056	1053	850	3961	
N of Miss	36	33	40	21	130	

Table 50: Think of your four best friends (the friends you feel closest to). In the past year (12 months), how many of your best friends have: used marijuana?

Response	6	8	10	12	Total
0	95.0	82.4	63.9	52.9	74.3
1	2.7	7.5	13.2	16.3	9.7
2	0.8	3.9	7.2	10.7	5.
3	0.6	2.4	4.6	8.7	
4	0.9	3.9	11.0	11.5	
N of Valid	991	1060	1054	853	
N of Miss	47	29	39	18	

Table 51: Think of your four best friends (the friends you feel closest to). In the past year (12 months), how many of your best friends have: tried to do well in school?

Response	6	8	10	12	Total	
0	1.8	3.2	3.4	3.0	2.8	
1	3.6	4.2	5.7	5.9	4.8	
2	7.8	8.7	12.6	14.6	10.8	
3	15.9	19.2	16.8	21.0	18.1	
4	70.9	64.6	61.5	55.5	63.5	
N of Valid	1012	1060	1054	847	3973	
N of Miss	26	29	39	24	118	

Table 52: Think of your four best friends (the friends you feel closest to). In the past year (12 months), how many of your best friends have: used LSD, cocaine, amphetamines, or other illegal drugs?

Response	6	8	10	12	Total
0	95.6	92.5	86.1	88.3	90.7
1	2.6	4.1	7.3	5.7	4.9
2	1.0	1.9	2.8	2.1	2.0
3	0.1	0.7	0.9	2.1	(
4	0.7	0.9	2.8	1.8	
N of Valid	998	1061	1058	854	I
N of Miss	40	28	35	17	

Table 53: Think of your four best friends (the friends you feel closest to). In the past year (12 months), how many of your best friends have: been suspended from school?

Response	6	8	10	12	Total	
0	58.1	50.8	55.7	69.0	57.8	
1	22.8	23.5	20.0	13.4	20.2	
2	8.8	10.7	10.9	8.6	9.8	
3	3.3	5.7	4.5	4.6	4.5	
4	7.0	9.4	8.9	4.5	7.6	
N of Valid	1003	1058	1056	851	3968	
N of Miss	35	31	37	20	123	

Table 54: Think of your four best friends (the friends you feel closest to). In the past year (12 months), how many of your best friends have: liked school?

Response	6	8	10	12	Total	
0	24.0	30.8	29.8	31.1	28.9	
1	12.2	11.2	13.2	11.9	12.1	
2	16.7	18.0	19.7	23.9	19.4	
3	15.9	17.1	14.9	14.0	15.5	
4	31.1	22.9	22.4	19.2	24.1	
N of Valid	1005	1056	1057	851	3969	
N of Miss	33	33	36	20	122	

Table 55: Think of your four best friends (the friends you feel closest to). In the past year (12 months), how many of your best friends have: carried a handgun?

Response	6	8	10	12	Total
0	91.9	88.9	85.4	83.6	87.6
1	4.7	4.9	5.8	7.8	5.
2	1.8	2.4	3.4	3.5	
3	0.6	1.1	1.7	1.8	
4	1.0	2.7	3.7	3.3	
N of Valid	1000	1059	1057	854	
N of Miss	38	30	36	17	

Table 56: Think of your four best friends (the friends you feel closest to). In the past year (12 months), how many of your best friends have: sold illegal drugs?

Response	6	8	10	12	Total
0	96.4	91.0	81.5	79.6	87.4
1	2.1	5.0	8.8	8.7	6.1
2	0.4	1.5	2.9	6.5	2.7
3	0.6	0.9	2.3	1.9	1.4
4	0.5	1.5	4.5	3.4	2.5
N of Valid	993	1053	1056	852	3954
N of Miss	45	36	37	19	137

Table 57: Think of your four best friends (the friends you feel closest to). In the past year (12 months), how many of your best friends have: regularly attended religious services?

Response	6	8	10	12	Total	
0	31.5	18.3	13.7	16.0	19.8	
1	9.2	10.3	12.3	13.1	11.2	
2	10.6	12.1	19.3	22.4	15.9	
3	12.4	18.3	18.7	21.9	17.7	
4	36.4	41.0	36.0	26.7	35.4	
N of Valid	947	1044	1049	850	3890	
N of Miss	91	45	44	21	201	

Table 58: Think of your four best friends (the friends you feel closest to). In the past year (12 months), how many of your best friends have: stolen or tried to steal a motor vehicle such as a car or motorcycle?

Response	6	8	10	12	Total	
0	93.9	92.5	90.7	92.7	92.4	
1	4.2	4.2	5.0	4.9	4.6	
2	1.2	1.7	2.2	1.2	1.6	
3	0.3	0.4	0.6	0.2	0.4	
4	0.4	1.2	1.5	0.9	1.0	
N of Valid	1002	1063	1056	854	3975	
N of Miss	36	26	37	17	116	

Table 59: Think of your four best friends (the friends you feel closest to). In the past year (12 months), how many of your best friends have: been arrested?

Response	6	8	10	12	Total
0	90.8	84.3	78.0	78.9	83.1
1	6.2	9.2	12.1	10.9	9.6
2	1.5	2.7	4.5	6.0	3
3	0.7	1.5	1.4	2.0	
4	0.8	2.3	3.9	2.1	
N of Valid	1002	1060	1056	850	
N of Miss	36	29	37	21	

Table 60: Think of your four best friends (the friends you feel closest to). In the past year (12 months), how many of your best friends have: dropped out of school?

Response	6	8	10	12	Total
0	94.4	93.2	87.1	85.4	90.2
1	3.5	4.1	8.1	9.6	6.2
2	1.3	1.4	2.7	3.1	2.1
3	0.5	0.6	0.7	0.7	0.6
4	0.3	0.7	1.4	1.2	0.9
N of Valid	997	1062	1056	852	396
N of Miss	41	27	37	19	124

Table 61: Think of your four best friends (the friends you feel closest to). In the past year (12 months), how many of your best friends have: been members of a gang?

Response	6	8	10	12	Total
0	81.1	74.0	75.7	79.0	77.3
1	8.3	8.2	6.7	6.3	7.4
2	3.5	4.8	4.5	3.9	4.2
3	2.0	2.6	3.5	2.8	2
4	5.1	10.4	9.6	8.0	
N of Valid	1000	1061	1055	853	
N of Miss	38	28	38	18	

Table 62: What are the chances you would be seen as cool if you: smoked cigarettes?

Response	6	8	10	12	Total
No or very little chance	84.3	66.7	60.9	57.3	67.5
Little chance	7.5	16.9	18.1	21.5	15.9
Some chance	3.8	9.0	11.2	14.1	9.4
Pretty good chance	2.2	3.9	5.5	4.5	4.0
Very good chance	2.1	3.5	4.3	2.7	3.
N of Valid	994	1065	1058	852	396
N of Miss	44	24	35	19	12

Table 63: What are the chances you would be seen as cool if you: worked hard at school?

Response	6	8	10	12	Total	
No or very little chance	8.9	12.0	11.9	12.4	11.3	
Little chance	7.1	12.5	15.9	17.6	13.1	
Some chance	12.5	20.7	23.6	25.0	20.3	
Pretty good chance	18.5	21.4	21.6	22.2	20.9	
Very good chance	52.9	33.4	26.9	22.9	34.4	
N of Valid	1007	1064	1058	853	3982	
N of Miss	31	25	35	18	109	

Table 64: What are the chances you would be seen as cool if you: began drinking alcoholic beverages regularly, that is, at least once or twice a month?

Response	6	8	10	12	Total		
No or very little chance	81.1	56.3	37.8	33.8	52.8		
Little chance	8.2	15.3	17.0	17.7	14.5		
Some chance	4.5	13.0	21.2	23.2	15.3		
Pretty good chance	3.0	8.9	14.0	15.8	10.3		
Very good chance	3.1	6.5	9.9	9.5	7.2		
N of Valid	994	1059	1057	849	3959		
N of Miss	44	30	36	22	132		

Table 65: What are the chances you would be seen as cool if you: defended someone who was being verbally abused at school?

Response	6	8	10	12	Total	
No or very little chance	22.6	17.1	15.0	14.7	17.4	
Little chance	9.8	12.2	14.6	14.5	12.7	
Some chance	13.2	19.3	23.3	28.2	20.8	
Pretty good chance	16.2	21.7	22.9	24.8	21.3	
Very good chance	38.3	29.7	24.2	17.8	27.8	
N of Valid	988	1066	1058	848	3960	
N of Miss	50	23	35	23	131	

Table 66: What are the chances you would be seen as cool if you: smoked marijuana?

Response	6	8	10	12	Total		
No or very little chance	91.3	75.4	60.6	56.4	71.4		
Little chance	2.9	8.4	12.5	15.4	9.6		
Some chance	1.7	6.0	10.5	13.9	7.8		
Pretty good chance	1.3	5.0	7.3	6.8	5.1		
Very good chance	2.8	5.1	9.0	7.4	6.1		
N of Valid	998	1059	1054	849	3960		
N of Miss	40	30	39	22	131		

Table 67: What are the chances you would be seen as cool if you: carried a handgun?

Response	6	8	10	12	Total	
No or very little chance	85.4	74.1	70.1	72.9	75.6	
Little chance	4.5	9.2	11.5	10.0	8.8	
Some chance	3.8	7.3	7.2	7.4	6.4	
Pretty good chance	1.8	4.0	4.7	4.7	3.8	
Very good chance	4.4	5.5	6.5	4.9	5.4	
N of Valid	993	1058	1053	850	3954	
N of Miss	45	31	40	21	137	

Table 68: What are the chances you would be seen as cool if you: regularly volunteered to do community service?

Response	6	8	10	12	Total
No or very little chance	31.4	34.6	34.0	30.0	32.7
Little chance	14.5	18.9	21.5	23.3	19.4
Some chance	14.6	19.2	19.5	22.5	18.8
Pretty good chance	14.7	13.0	13.2	12.9	13.5
Very good chance	24.8	14.3	11.8	11.3	15.6
N of Valid	987	1061	1059	850	3957
N of Miss	51	28	34	21	134

Table 69: How old were you when you first: smoked marijuana?

Response	6	8	10	12	Total
Never	97.7	91.7	76.1	67.3	83.9
10 or younger	1.2	1.7	2.4	1.5	1.7
11	0.7	1.1	2.0	0.7	1.1
12	0.1	3.2	2.7	3.1	2.2
13	0.1	1.5	4.6	4.3	2.6
14	0.0	0.7	6.7	2.7	2.6
15	0.1	0.1	4.3	8.0	2.9
16	0.0	0.0	1.0	7.6	1.9
17 or older	0.2	0.0	0.1	4.8	1.1
N of Valid	1023	1068	1069	852	401
N of Miss	15	21	24	19	-

Table 70: How old were you when you first: smoked a cigarette, even just a puff?

Response	6	8	10	12	Total	
Never 84	.7 6	55.8	52.7	47.5	63.2	
10 or younger 10).5 1	14.8	17.2	13.5	14.1	
11 3	3.5	7.2	5.1	4.7	5.1	
12 0	0.6	6.4	6.1	5.9	4.7	
13 0	0.6	4.2	6.6	5.2	4.1	
14 0	0.0	1.3	6.3	6.1	3.3	
15 0	0.0	0.1	5.2	5.5	2.6	
16 0).1	0.1	8.0	6.7	1.7	
17 or older 0	0.1	0.1	0.0	5.0	1.1	
N of Valid 103	14 10	.068	1064	854	4000	
N of Miss	24	21	29	17	91	

Table 71: How old were you when you first: had more than a sip or two of beer, wine or hard liquor (for example, vodka, whiskey, or gin)?

Response	6	8	10	12	Total	
Never 72	.6 48	8.4	36.0	23.9	46.0	
10 or younger 17	.9 18	8.2	14.5	10.0	15.4	
11 6	.4 8	8.0	5.5	3.6	6.0	
12 2	.3 1	1.3	6.4	5.4	6.5	
13 0	.6 1	1.5	9.0	7.7	7.3	
14 0	.1 2	2.3	13.7	10.9	6.6	
15 0	.0 (0.2	12.2	13.5	6.2	
16 0	.0 (0.1	2.5	16.0	4.1	
17 or older 0	.0 (0.1	0.4	8.9	2.0	
N of Valid 100	9 10	062	1061	852	3984	
N of Miss	9	27	32	19	107	

Table 72: How old were you when you first: began drinking alcoholic beverages regularly, that is, at least once or twice a month?

Response	6	8	10	12	Total
Never	94.5	86.0	72.3	59.7	78.9
10 or younger	2.2	3.0	1.9	1.5	2.2
11	2.0	1.4	1.6	1.2	1.6
12	0.8	3.1	1.8	8.0	1.7
13	0.3	5.0	3.1	2.8	2.8
14	0.0	1.3	8.5	4.0	3.5
15	0.0	0.2	9.3	8.9	4.4
16	0.1	0.0	1.3	12.3	3.0
17 or older	0.2	0.0	0.2	8.8	2.0
N of Valid	1016	1067	1062	854	3999
N of Miss	22	22	31	17	92

Table 73: How old were you when you first: used phenoxydine (pox, px, breeze)?

Response	6	8	10	12	Total
Never	100.0	100.0	100.0	100.0	100.0
10 or younger	0.0	0.0	0.0	0.0	0.0
11	0.0	0.0	0.0	0.0	0.0
12	0.0	0.0	0.0	0.0	0.0
13	0.0	0.0	0.0	0.0	0.0
14	0.0	0.0	0.0	0.0	0.0
15	0.0	0.0	0.0	0.0	0.0
16	0.0	0.0	0.0	0.0	0.0
17 or older	0.0	0.0	0.0	0.0	0.0
N of Valid	994	1055	1053	850	3952
N of Miss	44	34	40	21	139

Table 74: How old were you when you first: got suspended from school?

Response	6	8	10	12	Total
Never	80.9	71.5	63.8	67.8	71.1
10 or younger	11.7	8.1	8.6	7.4	9.0
11	5.7	4.5	4.5	2.2	
12	1.6	8.1	5.6	3.1	
13	0.0	6.3	5.7	4.0	
14	0.0	1.2	6.4	3.5	
15	0.0	0.3	3.6	4.8	
16	0.0	0.0	1.7	4.6	
17 or older	0.1	0.0	0.2	2.6	
N of Valid	1012	1063	1060	852	
N of Miss	26	26	33	19	

Table 75: How old were you when you first: got arrested?

Response	6	8	10	12	Total
Never	97.0	95.1	89.9	88.5	92.8
10 or younger	0.9	0.7	0.9	0.2	0.7
11	1.1	0.5	0.4	0.2	
12	0.6	1.4	1.2	0.4	
13	0.1	1.4	0.9	8.0	
14	0.1	0.7	2.8	0.5	
15	0.0	0.2	2.8	2.1	I
16	0.0	0.0	1.0	3.1	
17 or older	0.2	0.0	0.0	4.2	
N of Valid	1010	1067	1055	850	
N of Miss	28	22	38	21	

Table 76: How old were you when you first: carried a handgun?

Response	6	8	10	12	Total
Never	93.6	92.7	90.5	91.4	92.0
10 or younger	2.8	2.2	1.8	1.1	2.0
11	2.4	1.6	1.0	0.2	1.4
12	1.2	0.8	0.8	0.6	0.9
13	0.0	2.2	1.4	0.7	1.1
14	0.0	0.6	1.8	0.7	0.8
15	0.0	0.0	1.9	1.1	0.7
16	0.0	0.0	0.7	1.9	0.6
17 or older	0.1	0.0	0.1	2.4	0.6
N of Valid	1008	1062	1062	848	3980
N of Miss	30	27	31	23	111

Table 77: How old were you when you first: attacked someone with the idea of seriously hurting them?

Response	6	8	10	12	Total
Never	78.9	74.4	73.9	78.0	76.2
10 or younger	11.4	5.6	5.6	3.5	6.6
11	7.0	4.4	2.0	2.2	3.9
12	2.3	4.3	3.0	1.2	2.
13	0.3	8.2	3.5	1.6	3
14	0.0	2.5	5.3	2.7	
15	0.0	0.5	4.7	3.2	
16	0.0	0.0	1.9	3.2	
17 or older	0.1	0.0	0.1	4.4	
N of Valid	1007	1062	1058	850	
N of Miss	31	27	35	21	

Table 78: How old were you when you first: belonged to a gang?

Response	6	8	10	12	Total
Never	94.3	89.0	88.5	91.5	90.7
10 or younger	1.4	2.2	1.7	0.8	1.6
11	2.9	1.7	0.9	0.4	1.5
12	1.0	2.2	1.0	0.9	1.3
13	0.4	3.5	1.9	0.9	1.7
14	0.0	1.2	2.3	1.2	1.2
15	0.0	0.1	2.9	1.4	1.1
16	0.0	0.1	8.0	1.3	0.5
17 or older	0.1	0.1	0.0	1.6	0.4
N of Valid	1013	1066	1062	854	3995
N of Miss	25	23	31	17	96

Table 79: How wrong do you think it is for someone your age to: take a handgun to school?

Response	6	8	10	12	Total
Very wrong	91.7	85.8	86.5	87.1	87.8
Wrong	6.2	9.7	8.5	8.3	8.2
A little bit wrong	1.5	3.5	3.1	2.7	2.7
Not wrong at all	0.7	1.0	1.9	1.9	
N of Valid	1021	1067	1067	851	
N of Miss	17	22	26	20	

Table 80: How wrong do you think it is for someone your age to: steal anything worth more than \$5?

Response	6	8	10	12	Total	
Very wrong	68.1	58.3	59.2	65.8	62.6	
Wrong	24.1	30.3	29.6	24.6	27.3	
A little bit wrong	6.7	9.3	8.9	7.5	8.2	
Not wrong at all	1.1	2.1	2.3	2.1	1.9	
N of Valid	1014	1066	1063	850	3993	
N of Miss	24	23	30	21	98	

Table 81: How wrong do you think it is for someone your age to: pick a fight with someone?

Response	6	8	10	12	Total
Very wrong	52.5	40.8	42.5	45.1	45.1
Wrong	30.1	32.7	32.6	31.9	31.8
A little bit wrong	13.3	20.2	19.4	17.8	17.7
Not wrong at all	4.1	6.4	5.4	5.3	5.3
N of Valid	1016	1062	1065	850	3993
N of Miss	22	27	28	21	98

Table 82: How wrong do you think it is for someone your age to: attack someone with the idea of seriously hurting them?

Response	6	8	10	12	Total	
Very wrong	77.4	61.8	61.3	61.5	65.6	
Wrong	13.5	21.2	21.1	22.0	19.4	
A little bit wrong	6.7	11.4	12.6	12.2	10.7	
Not wrong at all	2.4	5.6	5.0	4.2	4.3	
N of Valid	1015	1065	1061	850	3991	
N of Miss	23	24	32	21	100	

Table 83: How wrong do you think it is for someone your age to: stay away from school all day when their parents think they are at school?

Response	6	8	10	12	Total	
Very wrong	80.9	66.6	54.5	44.7	62.3	
Wrong	13.5	21.4	25.2	29.3	22.1	
A little bit wrong	3.9	8.3	15.7	19.9	11.6	
Not wrong at all	1.7	3.7	4.5	6.2	3.9	
N of Valid	1015	1061	1062	851	3989	
N of Miss	23	28	31	20	102	

Table 84: How wrong do you think it is for someone your age to: drink beer, wine or hard liquor (for example, vodka, whiskey, or gin) regularly?

Response	6	8	10	12	Total	
Very wrong 8	32.7	59.2	42.6	34.0	55.4	
Wrong	9.7	19.0	23.0	23.3	18.6	
A little bit wrong	5.4	15.3	23.3	28.6	17.7	
Not wrong at all	2.2	6.5	11.0	14.2	8.2	
N of Valid	.017	1064	1063	851	3995	
N of Miss	21	25	30	20	96	

Table 85: How wrong do you think it is for someone your age to: smoke cigarettes?

Response	6	8	10	12	Total	
Very wrong	84.3	69.4	55.4	42.0	63.6	
Wrong	10.6	18.2	22.0	23.8	18.5	
A little bit wrong	3.7	8.3	13.9	19.2	10.9	
Not wrong at all	1.4	4.1	8.7	15.1	7.0	
N of Valid	1016	1065	1064	850	3995	
N of Miss	22	24	29	21	96	

Table 86: How wrong do you think it is for someone your age to: smoke marijuana?

Response	6	8	10	12	Total	
Very wrong	93.9	84.6	69.6	59.2	77.6	
Wrong	3.9	9.3	13.4	19.5	11.2	
A little bit wrong	1.3	3.5	9.1	12.0	6.2	
Not wrong at all	0.9	2.6	7.9	9.3	5.0	
N of Valid	1016	1064	1067	851	3998	
N of Miss	22	25	26	20	93	

Table 87: How wrong do you think it is for someone your age to: use LSD, cocaine, amphetamines or another illegal drug?

Response	6	8	10	12	Total
Very wrong	96.2	95.2	91.7	91.0	93.6
Wrong	2.4	3.7	5.5	4.9	4.1
A little bit wrong	0.6	0.4	1.2	2.5	1.1
Not wrong at all	0.9	0.8	1.6	1.6	1
N of Valid	1014	1062	1062	851	
N of Miss	24	27	31	20	

Table 88: At school during the past 12 months, did you receive help from the resource teacher, speech therapist or other special education teacher?

Response	6	8	10	12	Total	
No	76.0	88.8	92.1	93.5	87.6	
Yes	24.0	11.2	7.9	6.5	12.4	
N of Valid	896	963	980	789	3628	
N of Miss	142	126	113	82	463	

Table 89: How many times have you done the following things? done what feels good no matter what.

Response	6	8	10	12	Total	
Never	40.4	29.0	22.4	20.1	28.2	
I've done it, but not in the past year	19.0	18.6	15.5	11.0	16.3	
Less than once a month	6.9	9.2	12.3	13.2	10.3	
About once a month	5.0	8.2	9.7	11.7	8.6	
2 or 3 times a month	6.9	10.7	14.9	14.2	11.6	
Once a week or more	21.7	24.3	25.2	29.9	25.1	
N of Valid	995	1046	1057	840	3938	
N of Miss	43	43	36	31	153	

Table 90: How many times have you done the following things? done something dangerous because someone dared you to do it.

Response	6	8	10	12	Total
Never	67.1	51.8	47.1	47.7	53.6
I've done it, but not in the past year	19.3	24.1	23.9	23.7	22.8
Less than once a month	4.3	9.1	12.3	13.2	9.6
About once a month	2.7	5.1	7.0	6.3	5.2
2 or 3 times a month	2.7	5.2	4.7	4.7	4.3
Once a week or more	3.9	4.7	5.0	4.4	4.5
N of Valid	1014	1059	1062	847	3982
N of Miss	24	30	31	24	109

Table 91: How many times have you done the following things? done crazy things even if they are a little dangerous.

Response	6	8	10	12	Total
Never	51.8	35.6	30.2	29.1	36.9
I've done it, but not in the past year	25.1	26.5	24.0	21.2	24.4
Less than once a month	6.1	10.0	14.3	14.4	11.1
About once a month	4.1	9.0	10.0	12.1	8.6
2 or 3 times a month	3.2	8.2	8.8	12.1	7.9
Once a week or more	9.8	10.8	12.7	11.1	11.1
N of Valid	1012	1060	1061	845	3978
N of Miss	26	29	32	26	113

Table 92: How many times in the past year (12 months) have you: been suspended from school?

Response	6	8	10	12	Total
Never	86.2	79.8	78.8	85.8	82.4
1 to 2 times	10.4	15.7	15.8	10.5	13.3
3 to 5 times	2.3	2.9	2.9	2.6	2.7
6 to 9 times	0.5	0.4	1.4	0.5	0.7
10 to 19 times	0.3	0.8	0.5	0.4	0.5
20 to 29 times	0.0	0.1	0.2	0.0	0.1
30 to 39 times	0.1	0.0	0.2	0.0	0.1
40+ times	0.3	0.3	0.3	0.2	0.3
N of Valid	1019	1061	1066	846	3992
N of Miss	19	28	27	25	99

Table 93: How many times in the past year (12 months) have you: carried a handgun?

Response	6	8	10	12	Total
Never	94.3	92.6	91.2	92.4	92.6
1 to 2 times	2.9	3.8	2.4	2.4	2.9
3 to 5 times	0.7	1.5	1.5	1.2	1.2
6 to 9 times	0.9	0.6	1.0	0.7	0.8
10 to 19 times	0.2	0.6	0.9	0.9	0.7
20 to 29 times	0.2	0.5	0.7	0.4	0.4
30 to 39 times	0.0	0.0	0.1	0.1	0.1
40+ times	0.8	0.6	2.2	1.9	
N of Valid	1019	1062	1060	846	
N of Miss	19	27	33	25	

Table 94: How many times in the past year (12 months) have you: sold illegal drugs?

Response	6	8	10	12	Total
Never	99.4	97.6	91.5	92.5	95.3
1 to 2 times	0.3	1.1	2.6	2.0	1.5
3 to 5 times	0.1	0.4	1.3	1.5	(
6 to 9 times	0.2	0.1	8.0	1.0	
10 to 19 times	0.0	0.3	1.4	1.1	
20 to 29 times	0.0	0.1	0.5	0.4	
30 to 39 times	0.0	0.1	0.2	0.2	
40+ times	0.0	0.3	1.8	1.3	
N of Valid	1009	1050	1054	841	
N of Miss	29	39	39	30	

Table 95: How many times in the past year (12 months) have you: stolen or tried to steal a motor vehicle such as a car or motorcycle?

Response	6	8	10	12	Total
Never	97.9	96.9	95.8	97.6	97.0
1 to 2 times	1.4	2.0	2.4	1.2	1.8
3 to 5 times	0.3	0.3	8.0	0.6	0.5
6 to 9 times	0.2	0.3	0.3	0.1	0.2
10 to 19 times	0.0	0.2	0.3	0.1	0.2
20 to 29 times	0.1	0.1	0.2	0.0	0.1
30 to 39 times	0.1	0.1	0.0	0.0	0.1
40+ times	0.0	0.2	0.3	0.4	0.2
N of Valid	1016	1060	1063	844	3983
N of Miss	22	29	30	27	108

Table 96: How many times in the past year (12 months) have you: participated in clubs, organizations or activities at school?

Response	6	8	10	12	Total	
Never	28.4	15.6	17.7	14.6	19.2	
1 to 2 times	28.2	21.0	17.8	15.9	20.9	
3 to 5 times	15.1	21.8	14.4	13.0	16.3	
6 to 9 times	8.4	10.4	9.4	10.2	9.6	
10 to 19 times	6.8	8.7	9.3	10.3	8.7	
20 to 29 times	2.5	4.2	6.0	7.8	5.0	
30 to 39 times	1.5	2.3	2.4	3.3	2.3	
40+ times	9.0	16.0	22.9	25.0	18.0	
N of Valid	1009	1061	1059	845	3974	
N of Miss	29	28	34	26	117	

Table 97: How many times in the past year (12 months) have you: been arrested?

Response	6	8	10	12	Total
Never	96.7	95.6	90.9	91.5	93.7
1 to 2 times	1.9	3.1	6.8	7.1	4.6
3 to 5 times	0.7	0.7	0.7	1.2	0.8
6 to 9 times	0.1	0.2	0.7	0.1	0.3
10 to 19 times	0.3	0.2	0.5	0.0	0.3
20 to 29 times	0.1	0.0	0.2	0.0	0.1
30 to 39 times	0.0	0.1	0.1	0.0	0.1
40+ times	0.2	0.2	0.3	0.1	0.2
N of Valid	1014	1061	1061	843	3979
N of Miss	24	28	32	28	112

Table 98: How many times in the past year (12 months) have you: done extra work on your own for school?

Response	6	8	10	12	Total
Never	28.4	27.2	29.6	28.4	28.4
1 to 2 times	29.0	25.0	17.9	18.3	22.7
3 to 5 times	13.1	17.0	18.1	13.7	15.6
6 to 9 times	9.3	10.8	10.2	12.5	10.6
10 to 19 times	7.1	7.4	10.3	11.4	8.9
20 to 29 times	2.6	5.4	3.8	5.5	4.3
30 to 39 times	1.5	1.4	2.4	2.4	1.9
40+ times	9.1	5.9	7.8	8.0	7.6
N of Valid	1014	1057	1057	842	3970
N of Miss	24	32	36	29	121

Table 99: How many times in the past year (12 months) have you: attacked someone with the idea of seriously hurting them?

Response	6	8	10	12	Total	
Never	82.4	77.1	77.7	85.6	80.4	
1 to 2 times	11.0	14.6	13.1	9.1	12.1	
3 to 5 times	2.9	3.9	3.6	2.8	3.3	
6 to 9 times	1.2	1.4	2.3	0.9	1.5	
10 to 19 times	0.9	1.2	1.4	0.9	1.1	
20 to 29 times	0.4	0.4	0.6	0.2	0.4	
30 to 39 times	0.1	0.1	0.3	0.1	0.2	
40+ times	1.2	1.2	1.1	0.2	1.0	
N of Valid	1017	1059	1063	846	3985	
N of Miss	21	30	30	25	106	

Table 100: How many times in the past year (12 months) have you: been drunk or high at school?

Response	6	8	10	12	Total
Never	96.5	91.4	83.3	83.2	88.8
1 to 2 times	2.4	4.7	7.8	7.9	5.6
3 to 5 times	0.4	1.7	2.8	3.0	1.9
6 to 9 times	0.1	0.9	1.9	1.5	1.1
10 to 19 times	0.2	0.5	0.8	1.2	0.
20 to 29 times	0.0	0.2	1.1	0.6	0.
30 to 39 times	0.1	0.1	0.1	0.7	0.:
40+ times	0.3	0.6	2.2	1.9	1
N of Valid	1014	1057	1062	846	
N of Miss	24	32	31	25	

Table 101: How many times in the past year (12 months) have you: volunteered to do community service?

Response	6	8	10	12	Total	
Never	51.5	58.7	51.8	44.0	51.9	
1 to 2 times	26.4	17.9	18.1	17.9	20.1	
3 to 5 times	8.7	9.0	11.0	13.3	10.3	
6 to 9 times	5.6	5.8	7.6	7.3	6.6	
10 to 19 times	2.4	2.7	4.6	6.4	3.9	
20 to 29 times	1.9	2.1	3.1	4.3	2.8	
30 to 39 times	0.5	1.4	0.7	1.4	1.0	
40+ times	3.1	2.4	3.0	5.4	3.4	
N of Valid	1005	1054	1059	845	3963	
N of Miss	33	35	34	26	128	

Table 102: How many times in the past year (12 months) have you: taken a handgun to school?

Response	6	8	10	12	Total
Never	99.0	98.9	97.7	98.5	98.5
1 to 2 times	0.6	0.7	0.8	0.2	0
3 to 5 times	0.1	0.1	0.6	0.2	
6 to 9 times	0.0	0.1	0.1	0.1	
10 to 19 times	0.1	0.0	0.0	0.1	
20 to 29 times	0.0	0.1	0.0	0.1	
30 to 39 times	0.0	0.1	0.4	0.1	
40+ times	0.2	0.1	0.4	0.6	
N of Valid	1016	1059	1062	846	
N of Miss	22	30	31	25	

Table 103: Are you currently on probation, or assigned a probation officer with Juvenile Court?

Response	6	8	10	12	Total	
No	96.9	97.0	95.2	96.5	96.4	
Yes	3.1	3.0	4.8	3.5	3.6	
N of Valid	1002	1056	1062	846	3966	
N of Miss	36	33	31	25	125	

Table 104: Have you ever belonged to a gang?

Response	6	8	10	12	Total
No	89.0	85.2	84.8	88.2	86.7
No, but would like to	1.2	2.0	2.0	1.7	1.7
Yes, in the past	6.1	6.1	4.6	3.2	5.1
Yes, belong now	2.7	5.7	8.0	6.6	5.7
Yes, but would like to get out	1.1	1.0	0.7	0.4	0.8
N of Valid	1007	1054	1063	844	3968
N of Miss	31	35	30	27	123

Table 105: If you have ever belonged to a gang, did that gang have a name?

Response	6	8	10	12	Total	
No	7.0	4.3	6.6	8.4	6.5	
Yes	10.1	12.9	13.8	10.6	12.0	
I have never belonged to a gang	82.8	82.8	79.6	81.0	81.6	
N of Valid	1008	1051	1047	833	3939	
N of Miss	30	38	46	38	152	

Table 106: You're looking at CD's in a music store with a friend. You look up and see her slip a CD under her coat. She smiles and says 'Which one do you want? Go ahead, take it while nobody's around.' There is nobody in sight, no employees and no other customers. What would you do now?

Response	6	8	10	12	Total	
Ignore her	18.3	17.1	22.3	23.0	20.0	
Grab a CD and leave the store	4.3	7.9	12.4	12.3	9.1	
Tell her to put the CD back	58.7	44.1	33.1	32.2	42.4	
Act like it is a joke, and ask her to put	18.6	30.8	32.2	32.5	28.4	
the CD back						
N of Valid	1015	1051	1055	835	3956	
N of Miss	23	38	38	36	135	

Table 107: You are visiting another part of town, and you don't know any of the people your age there. You are walking down the street, and some teenager you don't know is walking toward you. He is about your size, and as he is about to pass you, he deliberately bumps into you and you almost lose your balance. What would you say or do?

Response	6	8	10	12	Total
Push the person back	16.2	20.3	16.8	16.3	17.5
Say 'Excuse me' and keep on walking	50.0	41.3	42.5	43.2	44.2
Say 'Watch where you are going' and	28.6	30.1	29.6	28.7	29.3
keep on walking					
Swear at the person and walk away	5.3	8.3	11.1	11.8	9.0
N of Valid	1009	1048	1043	833	3933
N of Miss	29	41	50	38	158

Table 108: You are at a party at someone's house, and one of your friends offers you a drink containing alcohol. What would you say or do?

Response	6	8	10	12	Total
Drink it	7.7	21.7	35.2	40.7	25.7
Tell your friend, 'No thanks, I don't drink'	44.1	33.8	23.6	21.4	31.1
and suggest that you and your friend go					
and do something else					
Just say, 'No thanks' and walk away	31.4	30.0	33.3	32.0	31.7
Make up a good excuse, tell your friend	16.8	14.4	7.9	5.9	11.5
you had something else to do, and leave					
N of Valid	1010	1046	1051	831	3938
N of Miss	28	43	42	40	153

Table 109: It's 8:00 on a weeknight and you are about to go over to a friend's home when your mother asks you where you are going. You say 'Oh, just going to go hang out with some friends.' She says, 'No, you'll just get into trouble if you go out. Stay home tonight.' What would you do now?

Response	6	8	10	12	Total	
Leave the house anyway	5.1	5.8	6.0	5.9	5.7	
Explain what you are going to do with	48.4	63.3	68.2	71.5	62.5	
your friends, tell her when you will get						
home, and ask if you can go out						
Not say anything and start watching TV	41.9	24.1	17.6	13.6	24.7	
Get into an argument with her	4.6	6.8	8.1	9.0	7.1	
N of Valid	1006	1042	1045	832	3925	
N of Miss	32	47	48	39	166	

Table 110: How often do you attend religious services or activities?

Response	6	8	10	12	Total	
Never	19.9	10.4	8.5	8.0	11.8	
Rarely	17.6	16.9	16.9	23.1	18.4	
1-2 Times a Month	11.1	12.0	14.3	16.8	13.4	
About Once a Week or More	51.4	60.8	60.3	52.1	56.4	
N of Valid	983	1043	1049	835	3910	
N of Miss	55	46	44	36	181	

Table 111: I do the opposite of what people tell me, just to get them mad.

Response	6	8	10	12	Total
Very False	49.6	35.1	38.9	37.9	40.4
Somewhat False	25.4	29.4	25.9	28.5	27.3
Somewhat True	19.9	31.0	31.1	30.9	28.2
Very True	5.0	4.5	4.1	2.6	4.1
N of Valid	993	1046	1047	831	393
N of Miss	45	43	46	40	

Table 112: I like to see how much I can get away with.

Response	6	8	10	12	Total	
Very False	53.5	38.8	32.6	31.1	39.3	
Somewhat False	22.1	24.9	23.7	25.1	23.9	
Somewhat True	18.1	27.3	33.1	33.9	27.9	
Very True	6.4	8.9	10.6	10.0	8.9	
N of Valid	1002	1043	1051	830	3926	
N of Miss	36	46	42	41	165	

Table 113: I ignore rules that get in my way.

Response	6	8	10	12	Total	
Very False	58.1	44.1	39.5	35.6	44.6	
Somewhat False	22.6	27.9	27.9	31.0	27.2	
Somewhat True	14.0	23.4	28.0	27.1	23.1	
Very True	5.2	4.6	4.6	6.4	5.1	
N of Valid	976	1032	1034	817	3859	
N of Miss	62	57	59	54	232	

Table 114: I think sometimes it's okay to cheat at school.

Response	6	8	10	12	Total	
NO!	70.1	38.6	21.3	16.5	37.4	
no	20.0	34.2	30.6	29.5	28.6	
yes	8.2	22.9	38.6	43.6	27.7	
YES!	1.8	4.3	9.4	10.4	6.3	
N of Valid	1012	1042	1048	825	3927	
N of Miss	26	47	45	46	164	

Table 115: It is important to think before you act.

Response	6	8	10	12	Total	
NO!	3.2	2.1	2.1	1.5	2.2	
no	4.3	5.0	2.3	2.7	3.6	
yes	22.1	34.7	35.5	35.6	31.9	
YES!	70.5	58.2	60.1	60.3	62.3	
N of Valid	1010	1042	1048	827	3927	
N of Miss	28	47	45	44	164	

Table 116: Sometimes I think that life is not worth it.

Response	6	8	10	12	Total
NO!	56.5	46.3	45.6	47.6	49.0
no	21.6	24.3	22.1	24.6	23.1
yes	14.2	19.2	21.4	21.9	19.1
YES!	7.7	10.2	10.9	6.0	8.9
N of Valid	983	1027	1037	822	3869
N of Miss	55	62	56	49	222

Table 117: At times I think I am no good at all.

Response	6	8	10	12	Total
NO!	38.1	31.2	34.3	34.6	34.5
no	21.4	23.7	22.4	28.7	23.8
yes	25.9	32.0	30.8	29.8	29.7
YES!	14.6	13.1	12.5	7.0	12.0
N of Valid	989	1033	1044	819	3885
N of Miss	49	56	49	52	206

Table 118: All in all, I am inclined to think that I am a failure.

Response	6	8	10	12	Total	
NO!	58.1	50.3	51.4	51.8	52.9	
no	24.0	29.9	29.8	33.5	29.2	
yes	13.6	13.9	12.6	11.6	13.0	
YES!	4.3	5.9	6.1	3.0	5.0	
N of Valid	972	1022	1042	820	3856	
N of Miss	66	67	51	51	235	

Table 119: In the past year, have you felt depressed or sad MOST days, even if you felt okay sometimes?

Response	6	8	10	12	Total	
NO!	24.6	26.1	23.2	23.9	24.5	
no	18.4	21.7	22.2	28.5	22.4	
yes	34.8	29.2	32.2	30.8	31.8	
YES!	22.1	23.0	22.4	16.7	21.3	
N of Valid	994	1031	1040	824	3889	
N of Miss	44	58	53	47	202	

Table 120: It is all right to beat up people if they start the fight.

Response	6	8	10	12	Total	
NO!	44.6	26.1	22.8	22.4	29.2	
no	19.1	18.0	17.4	16.2	17.8	
yes	17.4	25.0	26.9	29.9	24.6	
YES!	18.8	30.9	32.9	31.4	28.5	
N of Valid	999	1038	1041	825	3903	
N of Miss	39	51	52	46	188	

Table 121: I think it is okay to take something without asking if you can get away with it.

Response	6	8	10	12	Total
NO!	76.2	61.5	56.6	55.8	62.7
no	17.8	29.9	34.3	35.4	29.1
yes	4.2	7.0	7.0	6.7	6.2
YES!	1.8	1.6	2.1	2.2	1.9
N of Valid	996	1032	1038	823	3889
N of Miss	42	57	55	48	202

Table 122: Sometimes we don't know what we will do as adults, but we may have an idea. Please answer how true these statements may be for you. WHEN I AM AN ADULT I WILL: smoke cigarettes.

Response	6	8	10	12	Total	
NO!	83.2	74.4	71.3	68.9	74.6	
no	12.2	17.4	16.9	16.5	15.7	
yes	3.3	6.6	8.1	10.0	6.9	
YES!	1.4	1.6	3.6	4.6	2.7	
N of Valid	1004	1038	1045	826	3913	
N of Miss	34	51	48	45	178	

Table 123: Sometimes we don't know what we will do as adults, but we may have an idea. Please answer how true these statements may be for you. WHEN I AM AN ADULT I WILL: drink beer, wine, or liquor.

Response	6	8	10	12	Total	
NO!	66.2	41.0	31.2	26.8	41.8	
no	14.4	21.2	17.9	15.5	17.4	
yes	16.1	28.7	38.3	42.5	31.0	
YES!	3.3	9.2	12.7	15.2	9.9	
N of Valid	995	1040	1042	825	3902	
N of Miss	43	49	51	46	189	

Table 124: Sometimes we don't know what we will do as adults, but we may have an idea. Please answer how true these statements may be for you. WHEN I AM AN ADULT I WILL: smoke marijuana.

Response	6	8	10	12	Total
NO!	94.0	84.7	75.8	76.5	83.0
no	4.7	10.8	13.6	13.6	10.6
yes	0.9	2.8	6.2	6.7	4.0
YES!	0.4	1.6	4.4	3.2	2.4
N of Valid	1001	1035	1045	821	3902
N of Miss	37	54	48	50	189

Table 125: Sometimes we don't know what we will do as adults, but we may have an idea. Please answer how true these statements may be for you. WHEN I AM AN ADULT I WILL: use LSD, cocaine, amphetamines or another illegal drug.

Response	6	8	10	12	Total	
NO!	95.6	93.4	93.2	93.1	93.8	
no	3.9	6.0	6.2	6.1	5.5	
yes	0.3	0.5	0.5	0.7	0.5	
YES!	0.2	0.2	0.1	0.1	0.2	
N of Valid	1001	1038	1043	826	3908	
N of Miss	37	51	50	45	183	

Table 126: How much do you think people risk harming themselves (physically or in other ways) if they: smoked one or more packs of cigarettes per day?

Response	6	8	10	12	Total	
No risk	18.9	6.7	6.1	4.5	9.2	
Slight risk	7.3	7.4	5.5	7.4	6.9	
Moderate risk	16.4	20.3	18.7	21.1	19.1	
Great risk	57.4	65.6	69.6	67.0	64.9	
N of Valid	999	1032	1041	823	3895	
N of Miss	39	57	52	48	196	

Table 127: How much do you think people risk harming themselves (physically or in other ways) if they: try marijuana once or twice?

Response	6	8	10	12	Total	
No risk	19.6	10.9	16.8	21.6	17.0	
Slight risk	16.7	22.1	26.9	30.7	23.8	
Moderate risk	26.2	26.4	23.4	17.8	23.7	
Great risk	37.5	40.6	32.9	29.8	35.5	
N of Valid	995	1027	1032	818	3872	
N of Miss	43	62	61	53	219	

Table 128: How much do you think people risk harming themselves (physically or in other ways) if they: smoke marijuana regularly?

Response	6	8	10	12	Total	
No risk	19.3	7.7	9.6	8.7	11.4	
Slight risk	3.0	5.6	9.1	11.7	7.2	
Moderate risk	9.6	11.4	15.7	22.1	14.4	
Great risk	68.1	75.3	65.5	57.5	67.0	
N of Valid	968	1000	1017	804	3789	
N of Miss	70	89	76	67	302	

Table 129: How much do you think people risk harming themselves (physically or in other ways) if they: take one or two drinks of an alcoholic beverage (beer, wine, liquor) nearly every day?

Response	6	8	10	12	Total		
No risk	20.8	11.9	12.6	9.2	13.8		
Slight risk	20.4	25.4	26.7	23.5	24.0		
Moderate risk	25.3	30.9	28.4	33.0	29.2		
Great risk	33.5	31.8	32.3	34.3	32.9		
N of Valid	990	1025	1039	822	3876		
N of Miss	48	64	54	49	215		

Table 130: How much do you think people risk harming themselves (physically or in other ways) if they: have five or more drinks once or twice each weekend?

Response	6	8	10	12	Total
No risk	19.7	10.0	10.1	7.4	12.0
Slight risk	11.8	13.5	16.0	16.4	14.3
Moderate risk	19.9	26.0	24.5	29.8	24.8
Great risk	48.7	50.5	49.4	46.4	48.9
N of Valid	992	1026	1037	823	3878
N of Miss	46	63	56	48	213

Table 131: On how many occasions have you had alcoholic beverages (beer, wine or hard liquor) to drink in your lifetime - more than just a few sips?

Response	6	8	10	12	Total		
0	77.5	54.9	39.9	28.3	51.1		
1-2	12.9	18.6	15.2	12.7	15.0		
3-5	5.0	11.9	13.5	11.4	10.4		
6-9	2.4	4.8	8.4	9.8	6.2		
10-19	1.3	4.0	8.9	10.7	6.1		
20-39	0.5	2.9	5.6	9.5	4.4		
40+	0.4	2.8	8.6	17.6	6.9		
N of Valid	999	1025	1040	819	3883		
N of Miss	39	64	53	52	208		

Table 132: On how many occasions have you had beer, wine or hard liquor to drink during the past 30 days?

Response	6	8	10	12	Total
0	94.4	83.0	72.9	58.8	78.1
1-2	3.7	9.9	13.9	18.8	11.3
3-5	1.5	4.5	7.5	10.6	5.
6-9	0.3	1.3	2.1	5.4	2.
10-19	0.0	0.8	1.9	3.9	1
20-39	0.1	0.3	0.7	0.9	
40+	0.0	0.3	1.0	1.7	
N of Valid	998	1021	1040	815	
N of Miss	40	68	53	56	l

Table 133: On how many occasions have you used marijuana (grass, pot) or hashish (hash, hash oil) in your lifetime?

Response	6	8	10	12	Total
0	98.7	92.7	78.3	69.8	85.6
1-2	0.9	3.7	7.2	9.5	5.2
3-5	0.2	1.0	4.3	4.3	2.
6-9	0.1	0.9	1.5	3.5	1.
10-19	0.0	0.3	1.9	2.6	
20-39	0.1	0.7	1.7	2.8	
40+	0.0	0.7	5.1	7.5	
N of Valid	995	1019	1032	818	
N of Miss	43	70	61	53	

Table 134: On how many occasions have you used marijuana (grass, pot) or hashish (hash, hash oil) during the past 30 days?

Response	6	8	10	12	Total
0	99.6	96.9	90.7	88.6	94.2
1-2	0.1	1.3	3.9	3.7	2.:
3-5	0.2	0.9	1.5	1.8	1.
6-9	0.0	0.6	0.9	1.2	0
10-19	0.0	0.0	1.3	1.2	
20-39	0.1	0.2	0.6	1.1	
40+	0.0	0.2	1.3	2.3	
N of Valid	997	1020	1038	817	
N of Miss	41	69	55	54	

Table 135: On how many occasions have you used LSD or other psychedelics in your lifetime?

Response	6	8	10	12	Total
0	99.8	99.6	99.0	98.4	99.2
1-2	0.0	0.2	0.8	1.0	0.5
3-5	0.1	0.0	0.0	0.5	0.1
6-9	0.0	0.0	0.1	0.1	0.1
10-19	0.0	0.2	0.1	0.0	0.1
20-39	0.1	0.0	0.0	0.0	0.
40+	0.0	0.0	0.0	0.0	0.
N of Valid	993	1014	1037	819	386
N of Miss	45	75	56	52	22

Table 136: On how many occasions have you used LSD or other psychedelics during the past 30 days?

Response	6	8	10	12	Total
0	99.9	99.8	99.9	99.6	99.8
1-2	0.0	0.1	0.1	0.4	0
3-5	0.0	0.0	0.0	0.0	
6-9	0.1	0.0	0.0	0.0	
10-19	0.0	0.0	0.0	0.0	
20-39	0.0	0.0	0.0	0.0	
40+	0.0	0.1	0.0	0.0	
N of Valid	990	1019	1037	818	
N of Miss	48	70	56	53	

Table 137: On how many occasions have you used cocaine or crack in your lifetime?

Response	6	8	10	12	Total
0	99.5	99.0	98.3	97.4	98.6
1-2	0.3	0.8	1.2	1.5	0.9
3-5	0.0	0.0	0.3	0.2	0.1
6-9	0.1	0.1	0.0	0.0	0.1
10-19	0.1	0.0	0.1	0.1	0.1
20-39	0.0	0.0	0.0	0.2	0.1
40+	0.0	0.1	0.2	0.5	0.2
N of Valid	992	1020	1039	818	3869
N of Miss	46	69	54	53	222

Table 138: On how many occasions have you used cocaine or crack during the past 30 days?

Response	6	8	10	12	Total
0	99.7	99.7	99.5	99.6	99.6
1-2	0.1	0.2	0.3	0.4	0.:
3-5	0.2	0.1	0.1	0.0	C
6-9	0.0	0.0	0.0	0.0	
10-19	0.0	0.0	0.0	0.0	
20-39	0.0	0.0	0.0	0.0	
40+	0.0	0.0	0.1	0.0	
N of Valid	992	1020	1036	820	
N of Miss	46	69	57	51	I

Table 139: On how many occasions have you sniffed glue, breathed the contents of an aerosol spray can, or inhaled other gases or sprays, in order to get high in your lifetime?

Response	6	8	10	12	Total
0	90.0	81.0	85.5	91.5	86.7
1-2	7.3	10.2	6.8	5.1	7.5
3-5	1.2	3.9	3.6	1.5	2.6
6-9	0.7	1.4	1.5	1.0	1.2
10-19	0.2	1.4	1.3	0.6	0.9
20-39	0.3	0.5	0.4	0.0	0.3
40+	0.3	1.7	0.9	0.4	0.8
N of Valid	989	1021	1038	819	3867
N of Miss	49	68	55	52	224

Table 140: On how many occasions have you sniffed glue, breathed the contents of an aerosol spray can, or inhaled other gases or sprays, in order to get high during the past 30 days?

Response	6	8	10	12	Total
0	95.5	92.6	95.6	98.8	95.4
1-2	3.6	3.4	2.9	0.9	2.
3-5	0.5	2.0	0.9	0.2	0
6-9	0.1	1.1	0.2	0.0	(
10-19	0.1	0.4	0.3	0.0	
20-39	0.1	0.2	0.2	0.1	
40+	0.1	0.3	0.0	0.0	
N of Valid	992	1019	1036	818	
N of Miss	46	70	57	53	

Table 141: On how many occasions have you used phenoxydine (pox, px, breeze) in your lifetime?

Response	6	8	10	12	Total
0	100.0	100.0	100.0	100.0	100.0
1-2	0.0	0.0	0.0	0.0	0.0
3-5	0.0	0.0	0.0	0.0	0.0
6-9	0.0	0.0	0.0	0.0	0.0
10-19	0.0	0.0	0.0	0.0	0.0
20-39	0.0	0.0	0.0	0.0	0.0
40+	0.0	0.0	0.0	0.0	0.0
N of Valid	989	1018	1037	819	3863
N of Miss	49	71	56	52	228

Table 142: On how many occasions have you used phenoxydine (pox, px, breeze) during the past 30 days?

Response	6	8	10	12	Total
0	100.0	100.0	100.0	100.0	100.0
1-2	0.0	0.0	0.0	0.0	0.0
3-5	0.0	0.0	0.0	0.0	0.0
6-9	0.0	0.0	0.0	0.0	0.0
10-19	0.0	0.0	0.0	0.0	0.0
20-39	0.0	0.0	0.0	0.0	0.0
40+	0.0	0.0	0.0	0.0	0.0
N of Valid	983	1018	1035	816	3852
N of Miss	55	71	58	55	239

Table 143: On how many occasions have you used sedatives (tranquilizers, such as Valium or Xanax, barbiturates, or sleeping pills) without a doctor telling you to take them, in your lifetime?

Response	6	8	10	12	Total
0	95.4	89.7	85.8	83.5	88.8
1-2	3.6	5.2	4.9	4.2	4.5
3-5	0.4	2.1	4.0	3.4	2.5
6-9	0.3	1.3	1.4	2.6	1.3
10-19	0.0	0.6	1.3	2.8	1.1
20-39	0.1	0.1	0.9	1.8	0.7
40+	0.1	1.1	1.6	1.7	1.1
N of Valid	988	1016	1038	817	3859
N of Miss	50	73	55	54	232

Table 144: On how many occasions have you used sedatives (tranquilizers, such as Valium or Xanax, barbiturates, or sleeping pills) without a doctor telling you to take them, during the past 30 days?

Response	6	8	10	12	Total
0	98.2	96.0	92.8	92.5	94.9
1-2	1.2	2.1	4.3	4.3	2.9
3-5	0.2	0.9	1.9	1.1	1
6-9	0.4	0.5	0.6	1.0	(
10-19	0.0	0.4	0.3	0.6	
20-39	0.0	0.1	0.0	0.4	
40+	0.0	0.1	0.1	0.1	
N of Valid	989	1016	1035	817	
N of Miss	49	73	58	54	

Table 145: On how many occasions have you used Methamphetamines (meth, speed, crank, crystal meth) in your lifetime?

Response	6	8	10	12	Total
0	99.6	99.4	98.5	98.8	99.1
1-2	0.1	0.3	0.9	0.5	0.4
3-5	0.1	0.2	0.4	0.4	0.3
6-9	0.0	0.1	0.0	0.1	0.1
10-19	0.1	0.0	0.1	0.0	0.
20-39	0.0	0.0	0.1	0.0	C
40+	0.1	0.0	0.1	0.2	
N of Valid	985	1014	1035	816	3
N of Miss	53	75	58	55	

Table 146: On how many occasions have you used Methamphetamines (meth, speed, crank, crystal meth) in the past 30 days?

Response	6	8	10	12	Total
0	99.7	99.7	99.4	99.3	99.5
1-2	0.3	0.2	0.5	0.7	0.4
3-5	0.0	0.1	0.1	0.0	0.
6-9	0.0	0.0	0.0	0.0	0.
10-19	0.0	0.0	0.0	0.0	(
20-39	0.0	0.0	0.0	0.0	
40+	0.0	0.0	0.0	0.0	
N of Valid	987	1014	1036	816	Ī
N of Miss	51	75	57	55	

Table 147: On how many occasions have you used stimulants, other than Methamphetamines (such as amphetamines, Ritalin or Dexedrine) without a doctor telling you to take them, in your lifetime?

Response	6	8	10	12	Total
0	99.8	99.2	98.0	96.6	98.5
1-2	0.1	0.6	1.1	2.2	0.9
3-5	0.0	0.1	0.1	0.6	0.2
6-9	0.0	0.1	0.4	0.1	0.2
10-19	0.0	0.0	0.0	0.1	0.0
20-39	0.0	0.0	0.0	0.1	0.0
40+	0.1	0.0	0.5	0.2	0.3
N of Valid	983	1015	1036	816	3850
N of Miss	55	74	57	55	24

Table 148: On how many occasions have you used stimulants, other than Methamphetamines (such as amphetamines, Ritalin or Dexedrine) without a doctor telling you to take them, during the past 30 days?

Response	6	8	10	12	Total
0	99.7	99.8	99.0	99.3	99.5
1-2	0.2	0.1	0.8	0.7	0.4
3-5	0.1	0.1	0.0	0.0	0.1
6-9	0.0	0.0	0.1	0.0	0.0
10-19	0.0	0.0	0.0	0.0	0.0
20-39	0.0	0.0	0.1	0.0	0.0
40+	0.0	0.0	0.0	0.0	0.0
N of Valid	984	1014	1032	816	3846
N of Miss	54	75	61	55	245

Table 149: On how many occasions have you used heroin or other opiates in your lifetime?

Response	6	8	10	12	Total
0	99.8	99.4	99.6	99.1	99.5
1-2	0.1	0.4	0.3	0.2	(
3-5	0.0	0.2	0.0	0.1	
6-9	0.0	0.0	0.1	0.1	
10-19	0.0	0.0	0.0	0.1	
20-39	0.1	0.0	0.0	0.1	
40+	0.0	0.0	0.0	0.1	
N of Valid	983	1013	1033	816	
N of Miss	55	76	60	55	

Table 150: On how many occasions have you used heroin or other opiates during the past 30 days?

Response	6	8	10	12	Total
0	99.8	99.8	100.0	99.6	99.8
1-2	0.2	0.2	0.0	0.1	0.3
3-5	0.0	0.0	0.0	0.1	0.
6-9	0.0	0.0	0.0	0.1	0
10-19	0.0	0.0	0.0	0.0	
20-39	0.0	0.0	0.0	0.0	
40+	0.0	0.0	0.0	0.0	
N of Valid	984	1011	1031	815	
N of Miss	54	78	62	56	

Table 151: On how many occasions have you used MDMA ('X', 'E', or ecstasy) in your lifetime?

Response	6	8	10	12	Total
0	99.7	99.0	97.5	96.2	98.2
1-2	0.2	0.4	1.1	2.2	0.9
3-5	0.1	0.4	0.7	0.6	0.4
6-9	0.0	0.2	0.3	0.7	0.3
10-19	0.0	0.0	0.2	0.0	0.1
20-39	0.0	0.0	0.1	0.1	0.1
40+	0.0	0.0	0.2	0.1	0.1
N of Valid	979	1012	1034	815	3840
N of Miss	59	77	59	56	251

Table 152: On how many occasions have you used MDMA ('X', 'E', or ecstasy) during the past 30 days?

Response	6	8	10	12	Total
0	99.9	99.4	99.2	99.3	99.5
1-2	0.1	0.4	0.5	0.6	0.4
3-5	0.0	0.2	0.1	0.0	0.
6-9	0.0	0.0	0.1	0.0	(
10-19	0.0	0.0	0.1	0.0	
20-39	0.0	0.0	0.0	0.0	
40+	0.0	0.0	0.0	0.1	
N of Valid	978	1006	1031	815	
N of Miss	60	83	62	56	

Table 153: On how many occasions have you taken prescription drugs (such as Valium, Xanax, Ritalin, Adderall, OxyContin, Darvocet, or sleeping pills) on your own-that is, without a doctor telling you to take them in your lifetime?

Response	6	8	10	12	Total
0	95.6	91.8	83.1	81.8	88.3
1-2	2.7	4.0	6.5	5.4	4.7
3-5	0.5	1.5	3.6	3.1	2.1
6-9	0.2	0.7	2.3	2.7	1.4
10-19	0.2	0.4	1.6	2.9	1.2
20-39	0.1	0.1	0.7	1.3	0.5
40+	0.6	1.5	2.2	2.7	1.7
N of Valid	983	1013	1035	815	3846
N of Miss	55	76	58	56	245

Table 154: On how many occasions have you taken prescription drugs (such as Valium, Xanax, Ritalin, Adderall, OxyContin, Darvocet, or sleeping pills) on your own-that is, without a doctor telling you to take them during the past 30 days?

Response	6	8	10	12	Total
0	98.5	96.1	92.6	90.9	94.7
1-2	0.9	2.1	4.1	5.3	3.0
3-5	0.1	0.6	1.5	1.5	0.9
6-9	0.3	0.6	0.9	1.1	0.7
10-19	0.0	0.4	0.6	0.7	0.4
20-39	0.0	0.0	0.2	0.4	0.1
40+	0.2	0.2	0.2	0.1	0.2
N of Valid	986	1011	1034	814	3845
N of Miss	52	78	59	57	24

Table 155: On how many occasions have you taken non-prescription medicines such as diet pills (for example, Dietac, Dexatrim or Prolamine), stay-awake pills (for example No-Doz, Vivarin, or Wake), or cough or cold medicines (robos, DXM, etc.) to get high in your lifetime?

Response	6	8	10	12	Total
0	96.5	93.7	91.0	90.8	93.1
1-2	1.9	3.0	4.0	3.8	3.1
3-5	0.4	0.4	1.6	1.1	0.9
6-9	0.3	0.9	0.9	0.6	0.7
10-19	0.3	0.5	0.7	1.0	0.6
20-39	0.1	0.3	0.2	0.9	0.3
40+	0.4	1.3	1.6	1.8	1.3
N of Valid	984	1013	1034	814	3845
N of Miss	54	76	59	57	246

Table 156: On how many occasions have you taken non-prescription medicines such as diet pills (for example, Dietac, Dexatrim or Prolamine), stay-awake pills (for example No-Doz, Vivarin, or Wake), or cough or cold medicines (robos, DXM, etc.) to get high during the past 30 days?

Response	6	8	10	12	Total
0	98.5	95.9	95.7	96.9	96.7
1-2	0.9	2.2	1.9	1.7	1.7
3-5	0.2	8.0	1.0	0.4	0.6
6-9	0.2	0.8	0.6	0.4	0.5
10-19	0.0	0.3	0.3	0.1	0.2
20-39	0.2	0.0	0.1	0.1	0.1
40+	0.0	0.1	0.4	0.4	0.2
N of Valid	981	1014	1033	814	3842
N of Miss	57	75	60	57	249

Table 157: On how many occasions have you been drunk or very high from drinking alcoholic beverages during the past 30 days?

Response	6	8	10	12	Total
0	96.5	90.5	82.5	73.8	86.4
1-2	2.4	5.9	10.1	13.6	7.8
3-5	0.4	1.6	3.3	4.5	2.4
6-9	0.2	0.9	1.9	3.4	1.5
10-19	0.2	0.6	0.9	2.2	0.9
20-39	0.0	0.3	0.1	0.7	0.3
40+	0.2	0.3	1.2	1.6	0.8
N of Valid	981	1008	1031	814	3834
N of Miss	57	81	62	57	257

Table 158: Think back over the last two weeks. How many times have you had five or more alcoholic drinks in a row?

Response	6	8	10	12	Total
None	94.2	87.8	80.5	74.2	84.6
Once	2.8	5.1	7.6	10.9	6.4
Twice	2.1	3.3	4.7	6.6	4.1
3-5 times	0.3	2.1	4.1	5.0	2.8
6-9 times	0.2	1.2	1.3	1.7	1.1
10 or more times	0.3	0.4	1.8	1.6	1.0
N of Valid	986	995	1033	818	3832
N of Miss	52	94	60	53	259

Table 159: Have you ever used smokeless tobacco (chew, snuff, plug, dipping tobacco, or chewing tobacco)?

Response	6	8	10	12	Total		
Never	93.4	84.1	80.6	80.8	84.8		
Once or Twice	4.6	8.0	10.0	9.7	8.0		
Once in a while but not regularly	1.1	3.8	3.2	2.8	2.7		
Regularly in the past	0.6	1.4	2.5	2.8	1.8		
Regularly now	0.3	2.7	3.7	3.9	2.6		
N of Valid	985	993	1031	816	3825		
N of Miss	53	96	62	55	266		

Table 160: How often have you taken smokeless tobacco during the past 30 days?

Response	6	8	10	12	Total	
Not at all	98.4	93.1	92.6	91.8	94.0	
Once or twice	1.0	3.6	2.9	2.8	2.6	
Once or twice per week	0.5	0.6	0.5	1.0	0.6	
Three to five times per week	0.0	0.6	0.3	0.5	0.3	
About once a day	0.0	1.0	0.8	0.6	0.6	
More than once a day	0.1	1.0	2.9	3.3	1.8	
N of Valid	978	988	1031	813	3810	
N of Miss	60	101	62	58	281	

Table 161: Have you ever smoked cigarettes?

Response	6	8	10	12	Total		
Never	86.6	71.2	58.6	52.3	67.7		
Once or Twice	9.2	18.5	21.1	21.6	17.5		
Once in a while but not regularly	2.3	4.4	9.3	9.6	6.3		
Regularly in the past	1.4	3.2	4.6	4.5	3.4		
Regularly now	0.5	2.7	6.4	12.0	5.1		
N of Valid	977	988	1027	815	3807		
N of Miss	61	101	66	56	284		

Table 162: How frequently have you smoked cigarettes during the past 30 days?

Response	6	8	10	12	Total
Not at all	97.5	92.5	85.6	80.0	89.3
Less than one cigarette per day	1.9	3.6	6.4	5.5	4.4
One to five cigarettes per day	0.2	2.6	4.8	7.1	3.5
About one-half pack per day	0.2	0.5	1.9	4.4	1.7
About one pack per day	0.1	0.4	0.9	2.2	0.8
About one and one-half packs per day	0.0	0.2	0.3	0.6	0.3
Two packs or more per day	0.0	0.1	0.1	0.1	0.1
N of Valid	979	989	1029	813	3810
N of Miss	59	100	64	58	281

Table 163: During the last month, about how many marijuana cigarettes, or the equivalent, did you smoke a day, on the average?

Response	6	8	10	12	Total
None	98.6	95.0	89.3	89.4	93.2
Less than 1 a day	0.7	2.2	3.9	4.2	2.7
1 a day	0.1	0.7	1.4	1.2	0.8
2-3 a day	0.3	1.0	2.5	2.8	1.6
4-6 a day	0.1	0.9	1.3	0.9	0.8
7-10 a day	0.0	0.0	0.4	0.7	0.3
11 or more a day	0.2	0.1	1.3	0.7	0.6
N of Valid	979	987	1032	812	3810
N of Miss	59	102	61	59	283

Table 164: If you drank alcohol (not just a sip or taste) in the past year, how did you usually get it?

Response	6	8	10	12	Total	
I did not drink alcohol in the past year	86.8	70.7	53.1	39.3	63.3	
I bought it myself with a fake ID	0.2	0.5	0.4	8.0	0.5	
I bought it myself without a fake ID	0.0	0.4	1.1	2.3	0.9	
I got it from someone I know age 21 or	2.3	5.8	15.5	25.6	11.8	
older						
I got it from someone I know under age	0.6	2.5	7.0	10.2	4.9	
21						
I got it from my brother or sister	0.7	1.9	1.9	2.1	1.7	
I got it from home with my parents' per-	2.0	3.1	5.5	5.3	4.0	
mission						
I got it from home without my parents'	1.7	4.2	2.8	0.6	2.4	
permission						
I got it from another relative	1.8	4.6	3.6	2.4	3.1	
A stranger bought it for me	0.0	0.6	1.1	2.0	0.9	
I took it from a store or shop	0.3	0.0	0.2	0.1	0.2	
Other	3.5	5.6	7.7	9.2	6.4	
N of Valid	944	959	997	792	3692	
N of Miss	94	130	96	79	399	

Table 165: If you drank alcohol (not just a sip or taste) in the past year, where did you usually drink it?

Response	6	8	10	12	Total						
I did not drink alcohol in the past year	87.2	70.0	55.0	40.2	64.1						
at my home	6.6	11.3	13.5	9.3	10.3						
at someone else's home	3.5	13.5	21.5	32.7	17.2						
at an open area like a park, beach, field,	1.2	2.6	5.8	11.0	4.9						
back road, woods, or a street corner											
at a sporting event or concert	0.4	0.5	0.4	0.6	0.5						
at a restaurant, bar, or a nightclub	0.5	0.5	1.1	2.1	1.0						
at an empty building or a construction	0.0	0.1	0.2	0.3	0.1						
site											
at a hotel/motel	0.1	0.5	0.4	0.6	0.4						
in a car	0.3	0.6	1.7	2.3	1.2						
at school	0.0	0.2	0.2	8.0	0.3						
N of Valid	933	946	976	771	3626	 					
N of Miss	105	143	117	100	465						

Table 166: If you smoked cigarettes (not just a puff or drag) in the past year, how did you usually get them?

Response	6	8	10	12	Total
I did not smoke cigarettes in the past year	92.5	84.7	75.1	71.2	81.2
I bought them myself with a fake ID	0.1	0.4	0.1	0.4	0.2
I bought them myself without a fake ID	0.1	0.1	1.0	6.4	1.7
I got them from someone I know age 18 or older	0.5	2.9	8.6	10.2	5.4
I got them from someone I know under age 18	0.5	2.5	3.7	1.9	
I got them from my brother or sister	0.5	0.9	1.2	0.5	
I got them from home with my parents' permission	0.0	0.1	0.8	1.5	
I got them from home without my parents' permission	1.7	2.0	1.9	8.0	
I got them from another relative	0.9	1.8	1.8	1.1	
A stranger bought them for me	0.1	0.5	0.4	0.4	
I took them from a store or shop	0.2	0.1	0.3	0.1	
Other	2.8	4.0	5.1	5.5	
N of Valid	935	960	1001	794	
N of Miss	103	129	92	77	I

Table 167: If you smoked cigarettes (not just a puff or drag) in the past year, where did you usually smoke them?

Response	6	8	10	12	Total
I did not smoke cigarettes in the past year	93.1	86.2	78.6	73.8	83.3
at my home	2.7	4.1	7.0	8.0	5.3
at someone else's home	1.7	4.7	6.9	4.4	4.5
at an open area like a park, beach, field,	1.7	3.5	3.6	4.2	3.
back road, woods, or a street corner					
at a sporting event or concert	0.1	0.0	0.1	0.0	0
at a restaurant, bar, or a nightclub	0.2	0.1	0.1	0.5	
at an empty building or a construction	0.0	0.2	0.4	0.3	
site					
at a hotel/motel	0.0	0.1	0.1	0.0	
in a car	0.1	0.7	2.6	8.7	
at school	0.3	0.3	0.6	0.1	
N of Valid	925	950	974	767	
N of Miss	113	139	119	104	

Table 168: During the past 30 days, how many times did you ride in a car or other vehicle driven by someone who had been drinking alcohol?

Response	6	8	10	12	Total	
0 times	75.7	66.6	70.4	70.8	70.8	
1 time	9.1	11.7	9.9	10.7	10.4	
2 or 3 times	5.5	9.5	9.4	11.1	8.8	
4 or 5 times	2.8	3.9	4.0	2.5	3.4	
6 or more times	6.8	8.3	6.3	4.9	6.6	
N of Valid	951	975	1019	802	3747	
N of Miss	87	114	74	69	344	

Table 169: During the past 30 days, how many times did you drive a car or other vehicle when you had been drinking alcohol?

Response	6	8	10	12	Total
I did not drive a car in the past 30 days	52.0	52.3	42.0	27.6	44.1
0 times	43.3	42.0	49.9	56.0	47.5
1 time	1.6	1.6	3.1	8.6	3.5
2 or 3 times	1.3	2.1	3.1	4.0	2.6
4 or 5 times	0.6	0.8	0.5	2.1	1.0
6 or more times	1.2	1.3	1.4	1.6	1.4
N of Valid	929	955	1002	791	3677
N of Miss	109	134	91	80	414

Table 170: How wrong would most adults (over 21) in your neighborhood think it is for kids your age: to use marijuana?

Response	6	8	10	12	Total
Very wrong	90.9	83.4	75.1	70.3	80.2
Wrong	5.1	8.8	10.0	15.4	9.6
A little bit wrong	2.3	5.4	9.4	9.0	6.5
Not wrong at all	1.7	2.4	5.5	5.4	3.7
N of Valid	947	964	1012	800	3723
N of Miss	91	125	81	71	368

Table 171: How wrong would most adults (over 21) in your neighborhood think it is for kids your age: to drink alcohol?

Response	6	8	10	12	Total	
Very wrong	78.1	63.7	54.0	44.7	60.6	
Wrong	12.3	16.1	17.1	23.4	17.0	
A little bit wrong	6.5	13.6	19.4	22.2	15.2	
Not wrong at all	3.2	6.7	9.5	9.8	7.2	
N of Valid	944	959	1006	799	3708	
N of Miss	94	130	87	72	383	

Table 172: How wrong would most adults (over 21) in your neighborhood think it is for kids your age: to smoke cigarettes?

Response	6	8	10	12	Total
Very wrong	82.3	69.8	59.0	46.1	65.0
Wrong	10.6	15.1	17.1	22.3	16.1
A little bit wrong	4.4	9.0	13.5	19.7	11.3
Not wrong at all	2.7	6.1	10.4	11.9	7.7
N of Valid	947	958	1009	798	3712
N of Miss	91	131	84	73	379

Table 173: How much do each of the following statements describe your neighborhood? crime and/or drug selling

Response	6	8	10	12	Total		
NO!	77.3	64.7	60.7	57.6	65.3		
no	11.1	16.9	17.4	21.8	16.6		
yes	6.8	11.0	13.9	11.9	10.9		
YES!	4.9	7.4	8.0	8.7	7.2		
N of Valid	941	961	1007	797	3706		
N of Miss	97	128	86	74	385		

Table 174: How much do each of the following statements describe your neighborhood? fights

Response	6	8	10	12	Total	
NO!	62.2	53.8	52.7	55.6	56.0	
no	11.7	19.1	20.1	24.1	18.6	
yes	15.9	15.7	17.3	13.4	15.7	
YES!	10.1	11.3	9.9	6.9	9.7	
N of Valid	937	962	1007	793	3699	
N of Miss	101	127	86	78	392	

Table 175: How much do each of the following statements describe your neighborhood? lots of empty or abandoned buildings

Response	6	8	10	12	Total	
NO!	72.2	64.2	65.4	64.6	66.6	
no	15.7	23.6	22.0	24.3	21.3	
yes	8.5	8.8	8.2	7.9	8.4	
YES!	3.6	3.4	4.4	3.1	3.7	
N of Valid	938	960	1004	794	3696	
N of Miss	100	129	89	77	395	

Table 176: How much do each of the following statements describe your neighborhood? lots of graffiti

Response	6	8	10	12	Total		
NO!	80.3	73.4	72.1	72.7	74.6		
no	10.8	19.4	20.8	23.3	18.4		
yes	5.3	4.7	4.2	2.8	4.3		
YES!	3.7	2.5	2.9	1.3	2.6		
N of Valid	929	956	1004	794	3683		
N of Miss	109	133	89	77	408		

Table 177: If I had to move, I would miss the neighborhood I now live in.

Response	6	8	10	12	Total	
NO!	19.9	15.7	17.5	17.3	17.6	
no	9.8	14.0	16.7	16.4	14.2	
yes	22.2	30.9	30.8	35.9	29.7	
YES!	48.1	39.4	35.0	30.4	38.5	
N of Valid	943	964	1003	792	3702	
N of Miss	95	125	90	79	389	

Table 178: My neighbors notice when I am doing a good job and let me know about it.

Response	6	8	10	12	Total
NO!	36.6	34.3	36.2	32.8	35.1
no	22.4	32.2	32.8	37.7	31.1
yes	21.2	19.9	20.8	19.7	20.4
YES!	19.8	13.6	10.2	9.7	13.4
N of Valid	934	956	1000	790	3680
N of Miss	104	133	93	81	411

Table 179: I like my neighborhood.

Response	6	8	10	12	Total	
NO!	12.4	11.0	12.0	11.0	11.6	
no	8.4	9.8	14.5	14.2	11.7	
yes	30.7	39.1	40.3	45.4	38.7	
YES!	48.5	40.1	33.1	29.5	38.1	
N of Valid	929	953	997	784	3663	
N of Miss	109	136	96	87	428	

Table 180: There are lots of adults in my neighborhood I could talk to about something important.

Response	6	8	10	12	Total	
NO!	25.6	25.0	27.8	29.5	26.9	
no	21.3	27.0	27.4	29.1	26.1	
yes	25.0	25.5	26.0	28.1	26.1	
YES!	28.1	22.5	18.7	13.3	20.9	
N of Valid	935	956	995	787	3673	
N of Miss	103	133	98	84	418	

Table 181: I'd like to get out of my neighborhood.

Response 6	8	10	12	Total
NO! 52.7	39.7	33.2	26.7	38.4
no 24.1	33.1	32.9	36.7	31.5
yes 10.0	15.8	18.4	20.8	16.1
YES! 13.2	11.4	15.5	15.8	13.9
N of Valid 930	948	996	784	3658
N of Miss 108	141	97	87	433

Table 182: There are people in my neighborhood who are proud of me when I do something well.

Response	6	8	10	12	Total	•		
NO!	23.2	19.0	23.1	19.4	21.3			
no	16.4	24.2	22.0	22.5	21.3			
yes	28.6	33.4	36.2	40.2	34.4			
YES!	31.8	23.4	18.7	17.9	23.1			
N of Valid	931	958	996	787	3672			
N of Miss	107	131	97	84	419			

Table 183: There are people in my neighborhood who encourage me to do my best.

Response	6	8	10	12	Total	
NO!	20.3	18.3	22.1	21.1	20.5	
no	14.7	20.4	21.7	22.0	19.6	
yes	29.1	32.3	34.1	36.8	32.9	
YES!	35.9	29.0	22.0	20.1	27.0	
N of Valid	935	956	994	786	3671	
N of Miss	103	133	99	85	420	

Table 184: I feel safe in my neighborhood.

Response	6	8	10	12	Total	
NO!	13.5	9.3	10.7	7.8	10.4	
no	13.3	11.8	12.2	10.4	12.0	
yes	26.8	36.7	38.9	45.7	36.7	
YES!	46.3	42.1	38.3	36.1	40.9	
N of Valid	930	954	995	787	3666	
N of Miss	108	135	98	84	425	

Table 185: Which of the following activities for people your age are available in your community? sports teams?

Response	6	8	10	12	Total	
No	16.8	14.1	14.0	14.9	14.9	
Yes	83.2	85.9	86.0	85.1	85.1	
N of Valid	926	953	1004	784	3667	
N of Miss	112	136	89	87	424	

Table 186: Which of the following activities for people your age are available in your community? scouting?

Response	6	8	10	12	Total	
No	48.0	50.7	51.8	50.4	50.3	
Yes	52.0	49.3	48.2	49.6	49.7	
N of Valid	909	938	977	774	3598	
N of Miss	129	151	116	97	493	

Table 187: Which of the following activities for people your age are available in your community? boys and girls clubs?

Response	6	8	10	12	Total	
No	33.5	31.8	34.2	34.7	33.5	
Yes	66.5	68.2	65.8	65.3	66.5	
N of Valid	911	947	987	781	3626	
N of Miss	127	142	106	90	465	

Table 188: Which of the following activities for people your age are available in your community? 4-H clubs?

Response	6	8	10	12	Total	
No	63.0	54.1	48.8	47.2	53.4	
Yes	37.0	45.9	51.2	52.8	46.6	
N of Valid	884	925	972	767	3548	
N of Miss	154	164	121	104	543	

Table 189: Which of the following activities for people your age are available in your community? service clubs?

Response	6	8	10	12	Total
No	62.9	55.8	44.6	43.9	51.9
Yes	37.1	44.2	55.4	56.1	48.1
N of Valid	885	924	967	774	3550
N of Miss	153	165	126	97	541

Table 190: If a kid smoked marijuana in your neighborhood would he or she be caught by the police?

Response	6	8	10	12	Total	
NO! 20	8.0	24.6	29.1	30.6	26.2	
no 19	9.1	34.4	42.0	48.3	35.6	
yes 24	1.5	22.9	17.9	14.4	20.1	
YES! 35	5.6	18.2	10.9	6.8	18.1	
N of Valid 9	17	940	992	779	3628	
N of Miss	21	149	101	92	463	

Table 191: If a kid drank some beer, wine or hard liquor (for example, vodka, whiskey, or gin) in your neighborhood would he or she be caught by the police?

Response	ĵ	8	10	12	Total
NO! 23.3	2 31.	4 3	36.2	34.9	31.4
no 24.:	1 39.	4 4	45.0	51.0	39.6
yes 25.	7 16.	2 1	12.9	9.9	16.4
YES! 26.9	9 12.	9	5.9	4.2	12.7
N of Valid 913	3 93	8	991	777	3619
N of Miss 129	5 15	1	102	94	472

Table 192: If a kid carried a handgun in your neighborhood would he or she be caught by the police?

Response	6	8	10	12	Total	
NO!	19.4	23.7	27.6	27.4	24.5	
no	17.4	31.4	34.4	41.0	30.7	
yes	23.0	21.2	21.5	20.6	21.6	
YES!	40.3	23.6	16.4	11.0	23.2	
N of Valid	914	939	991	773	3617	
N of Miss	124	150	102	98	474	

Table 193: If you wanted to get some cigarettes, how easy would it be for you to get some?

Response	6	8	10	12	Total	
Very hard	71.1	48.5	28.2	12.3	40.7	
Sort of hard	8.3	13.1	11.2	6.9	10.1	
Sort of easy	8.4	17.1	22.8	15.9	16.3	
Very easy	12.2	21.2	37.8	64.9	33.0	
N of Valid	892	928	997	772	3589	
N of Miss	146	161	96	99	502	

Table 194: If you wanted to get some beer, wine or hard liquor (for example, vodka, whiskey, or gin), how easy would it be for you to get some?

Response	i	3 10	12	Total
Very hard 64.6	39.	24.0	11.8	35.5
Sort of hard 11.7	16.	12.9	8.8	12.6
Sort of easy 10.4	19.	7 23.6	23.4	19.3
Very easy 13.2	24.	39.6	56.0	32.6
N of Valid 893	. 92	993	773	3579
N of Miss 147	16	7 100	98	512

Table 195: If you wanted to get a drug like cocaine, LSD, or amphetamines, how easy would it be for you to get some?

Response	6	8	10	12	Total	
Very hard	92.1	81.5	60.1	44.0	70.1	
Sort of hard	3.1	7.4	18.1	24.1	12.9	
Sort of easy	1.8	4.9	10.3	15.3	7.9	
Very easy	2.9	6.2	11.5	16.6	9.1	
N of Valid	891	920	992	769	3572	
N of Miss	147	169	101	102	519	

Table 196: If you wanted to get a handgun, how easy would it be for you to get one?

Response	6	8	10	12	Total		
Very hard	71.1	55.2	43.4	34.1	51.3		
Sort of hard	8.8	14.0	16.5	19.6	14.6		
Sort of easy	7.5	13.9	15.1	19.5	13.8		
Very easy	12.5	16.9	25.1	26.8	20.2		
N of Valid	893	921	994	771	3579		
N of Miss	145	168	99	100	512		

Table 197: If you wanted to get some marijuana, how easy would it be for you to get some?

Response	6	8	10	12	Total	
Very hard	89.9	70.9	40.8	24.1	57.2	
Sort of hard	3.4	8.0	14.1	11.5	9.3	
Sort of easy	2.6	8.9	15.4	19.3	11.4	
Very easy	4.1	12.1	29.7	45.0	22.1	
N of Valid	893	922	991	771	3577	
N of Miss	145	167	102	100	514	

Table 198: During the past 12 months, have you participated in any alcohol prevention programs or seen any alcohol prevention messages in your school or community? Yes, a school-based program focused on preventing underage drinking and/or drinking and driving.

Response	6	8	10	12	Total	
No	62.2	68.2	73.7	77.2	70.1	
Yes	37.8	31.8	26.3	22.8	29.9	
N of Valid	1038	1089	1093	871	4091	
N of Miss	0	0	0	0	0	

Table 199: During the past 12 months, have you participated in any alcohol prevention programs or seen any alcohol prevention messages in your school or community? Yes, a community-based program focused on preventing underage drinking and/or drinking and driving (for example, through your church or temple or through youth groups like Boys and Girls Club or 4-H).

Response	6	8	10	12	Total
No	87.2	89.9	91.5	92.3	90.1
Yes	12.8	10.1	8.5	7.7	9.9
N of Valid	1038	1089	1093	871	4091
N of Miss	0	0	0	0	0

Table 200: During the past 12 months, have you participated in any alcohol prevention programs or seen any alcohol prevention messages in your school or community? Yes, a media campaign addressing underage drinking and/or drinking and driving (for example, newspaper ads, posters, pamphlets, radio, TV).

Response	6	8	10	12	Total	
No	87.9	89.3	89.2	89.0	88.9	
Yes	12.1	10.7	10.8	11.0	11.1	
N of Valid	1038	1089	1093	871	4091	
N of Miss	0	0	0	0	0	

Table 201: During the past 12 months, have you participated in any alcohol prevention programs or seen any alcohol prevention messages in your school or community? No

Response	6	8	10	12	Total	
No	59.9	58.3	48.5	47.2	53.7	
Yes	40.1	41.7	51.5	52.8	46.3	
N of Valid	1038	1089	1093	871	4091	
N of Miss	0	0	0	0	0	

Table 202: How wrong do your parents feel it would be for YOU to: drink beer, wine or hard liquor (for example, vodka, whiskey or gin) regularly?

Response	6	8	10	12	Total			
Very wrong	87.4	74.7	66.0	58.0	72.0			
Wrong	7.2	14.5	17.6	19.8	14.7			
A little bit wrong	3.5	7.9	12.6	17.5	10.1			
Not wrong at all	1.9	2.9	3.8	4.7	3.3			
N of Valid	911	924	981	767	3583			
N of Miss	127	165	112	104	508			

Table 203: How wrong do your parents feel it would be for YOU to: smoke cigarettes?

Response	6	8	10	12	Total
Very wrong	91.2	84.8	79.1	66.4	80.9
Wrong	6.4	10.0	12.4	19.0	11.7
A little bit wrong	1.3	3.2	5.2	8.1	4.3
Not wrong at all	1.1	2.1	3.3	6.5	3.1
N of Valid	908	920	978	768	3574
N of Miss	130	169	115	103	517

Table 204: How wrong do your parents feel it would be for YOU to: smoke marijuana?

Response	6	8	10	12	Total
Very wrong	96.7	94.0	90.1	85.6	91.8
Wrong	2.1	3.6	4.8	8.9	4.7
A little bit wrong	0.7	1.2	3.1	3.3	2.0
Not wrong at all	0.6	1.2	2.0	2.2	1.
N of Valid	896	917	971	762	3
N of Miss	142	172	122	109	

Table 205: How wrong do your parents feel it would be for YOU to: steal something worth more than \$5?

Response	6	8	10	12	Total
Very wrong	88.5	84.7	84.9	86.7	86.1
Wrong	8.2	11.3	10.9	10.1	10.2
A little bit wrong	2.2	2.3	3.4	1.7	2.5
Not wrong at all	1.0	1.8	0.7	1.6	1
N of Valid	898	913	969	765	. ,
N of Miss	140	176	124	106	

Table 206: How wrong do your parents feel it would be for YOU to: draw graffiti, write things, or draw pictures on buildings or other property (without the owner's permission)?

Response	8	10	12	Total
Very wrong 89.3	84.5	82.9	79.3	84.1
Wrong 7.0	8.3	11.2	14.6	10.1
A little bit wrong 1.9	4.4	4.1	3.3	3.4
Not wrong at all 1.9	2.7	1.8	2.9	2.3
N of Valid 899	923	977	767	3566
N of Miss 139	166	116	104	525

Table 207: How wrong do your parents feel it would be for YOU to: pick a fight with someone?

Response	6	8	10	12	Total	
Very wrong	72.9	58.6	59.6	62.3	63.3	
Wrong	14.5	20.1	23.5	22.7	20.2	
A little bit wrong	8.6	16.5	13.5	11.5	12.6	
Not wrong at all	3.9	4.8	3.4	3.5	3.9	
N of Valid	902	921	978	767	3568	
N of Miss	136	168	115	104	523	

Table 208: During the past 12 months, have you talked with at least one of your parents about the dangers of underage drinking and/or drinking and driving? By parents, we mean either your biological parents, adoptive parents, or adult guardians - whether or not they live with you.

Response	6	8	10	12	Total	
No	52.3	55.0	56.9	55.2	54.9	
Yes	47.7	45.0	43.1	44.8	45.1	
N of Valid	851	883	954	743	3431	
N of Miss	187	206	139	128	660	

Table 209: Have any of your brothers or sisters ever: drunk beer, wine or hard liquor (for example, vodka, whiskey or gin)?

Response	6	8	10	12	Total
No	73.2	53.2	44.5	33.2	51.5
Yes	24.3	43.2	51.7	62.5	44.9
I don't have any brothers or sisters	2.5	3.6	3.8	4.3	3.5
N of Valid	896	913	980	763	3552
N of Miss	142	176	113	108	539

Table 210: Have any of your brothers or sisters ever: smoked marijuana?

Response	6	8	10	12	Total	
No	91.7	81.2	70.6	62.4	76.9	
Yes	5.8	15.0	25.6	33.5	19.6	
I don't have any brothers or sisters	2.5	3.8	3.8	4.1	3.5	
N of Valid	893	916	980	761	3550	
N of Miss	145	173	113	110	541	

Table 211: Have any of your brothers or sisters ever: smoked cigarettes?

Response	6	8	10	12	Total	
No	81.1	63.8	59.2	52.3	64.4	
Yes	16.3	32.6	37.0	43.4	32.0	
I don't have any brothers or sisters	2.6	3.5	3.8	4.3	3.5	
N of Valid	891	910	976	761	3538	
N of Miss	147	179	117	110	553	

Table 212: Have any of your brothers or sisters ever: taken a handgun to school?

Response	6	8	10	12	Total
No	96.4	94.4	93.6	94.1	94.6
Yes	1.2	1.9	2.6	2.1	2.0
I don't have any brothers or sisters	2.4	3.7	3.8	3.8	3.4
N of Valid	886	908	973	759	3526
N of Miss	152	181	120	112	565

Table 213: Have any of your brothers or sisters ever: been suspended or expelled from school?

Response	6	8	10	12	Total	
No	74.9	64.2	61.1	64.4	66.1	
Yes	22.7	31.8	34.9	31.4	30.3	
I don't have any brothers or sisters	2.4	3.9	4.0	4.2	3.6	
N of Valid	890	914	974	761	3539	
N of Miss	148	175	119	110	552	

Table 214: The rules in my family are clear.

Response	6	8	10	12	Total
NO!	6.1	4.8	5.9	3.8	5.2
no	5.8	10.8	8.5	8.4	8.4
yes	24.7	35.1	39.8	43.5	35.6
YES!	63.4	49.3	45.8	44.3	50.8
N of Valid	896	911	979	763	3549
N of Miss	142	178	114	108	542

Table 215: People in my family often insult or yell at each other.

Response 6	8	10	12	Total
NO! 36.9	25.1	23.5	22.4	27.0
no 27.3	34.2	37.7	44.2	35.6
yes 22.4	25.7	24.7	20.8	23.5
YES! 13.3	15.1	14.1	12.6	13.8
N of Valid 885	910	981	763	3539
N of Miss 153	179	112	108	552

Table 216: When I am not at home, one of my parents knows where I am and who I am with.

Response	6	8	10	12	Total		
NO!	4.7	3.9	4.7	3.9	4.3		
no	5.4	7.3	6.3	9.7	7.0		
yes	20.0	32.1	37.5	41.5	32.6		
YES!	69.9	56.8	51.5	44.9	56.1		
N of Valid	891	907	975	762	3535		
N of Miss	147	182	118	109	556		

Table 217: We argue about the same things in my family over and over.

Response	6	8	10	12	Total	
NO!	44.2	25.6	20.2	16.5	26.8	
no	27.4	33.8	33.6	39.8	33.5	
yes	15.9	26.5	27.3	29.0	24.6	
YES!	12.5	14.0	18.8	14.7	15.1	
N of Valid	880	904	978	762	3524	
N of Miss	158	185	115	109	567	

Table 218: If you drank some beer or wine or liquor (for example, vodka, whiskey, or gin) without your parents' permission, would you be caught by your parents?

Response	6	8	10	12	Total		
NO!	17.6	18.4	22.9	25.7	21.0		
no	7.8	20.6	32.8	46.0	26.2		
yes	13.6	22.5	21.0	13.2	17.9		
YES!	61.0	38.5	23.4	15.1	34.9		
N of Valid	882	907	967	755	3511		
N of Miss	156	182	126	116	580		

Table 219: My family has clear rules about alcohol and drug use.

Response	6	8	10	12	Total	
NO!	6.0	6.5	6.7	5.3	6.2	
no	5.8	11.5	12.4	14.6	11.0	
yes	14.8	24.8	32.2	34.9	26.5	
YES!	73.4	57.1	48.7	45.2	56.3	
N of Valid	879	902	964	756	3501	
N of Miss	159	187	129	115	590	

Table 220: If you carried a handgun without your parents' permission, would you be caught by your parents?

Response	6	8	10	12	Total	
NO!	12.3	11.5	12.0	13.9	12.4	
no	3.4	9.7	15.2	26.4	13.2	
yes	11.9	18.6	23.7	21.6	19.0	
YES!	72.4	60.2	49.1	38.1	55.5	
N of Valid	883	901	958	750	3492	
N of Miss	155	188	135	121	599	

Table 221: If you skipped school would you be caught by your parents?

Response	6	8	10	12	Total	
NO!	9.0	9.0	13.8	14.9	11.6	
no	5.0	12.1	16.5	28.3	15.0	
yes	14.9	23.8	26.2	26.6	22.8	
YES!	71.0	55.1	43.5	30.3	50.6	
N of Valid	884	902	963	753	3502	
N of Miss	154	187	130	118	589	

Table 222: Do you feel very close to your mother?

Response	6	8	10	12	Total	
NO!	5.4	8.2	9.2	8.6	7.9	
no	5.4	10.1	10.9	13.1	9.8	
yes	17.3	22.0	29.7	29.5	24.5	
YES!	72.0	59.6	50.2	48.8	57.8	
N of Valid	875	897	959	742	3473	
N of Miss	163	192	134	129	618	

Table 223: Do you share your thoughts and feelings with your mother?

Response	6	8	10	12	Total	
NO!	11.8	13.9	14.7	14.2	13.6	
no	11.9	22.3	24.7	24.2	20.7	
yes	25.2	25.6	26.3	30.4	26.7	
YES!	51.1	38.2	34.2	31.3	38.9	
N of Valid	876	895	958	741	3470	
N of Miss	162	194	135	130	621	

Table 224: My parents ask me what I think before most family decisions affecting me are made.

Response	6	8	10	12	Total	
NO!	14.1	15.1	14.0	15.9	14.7	
no	14.2	21.6	24.5	23.0	20.9	
yes	28.9	32.0	36.1	38.9	33.9	
YES!	42.7	31.3	25.4	22.1	30.6	
N of Valid	864	890	956	742	3452	
N of Miss	174	199	137	129	639	

Table 225: Do you share your thoughts and feelings with your father?

Response	6	8	10	12	Total	
NO!	23.1	29.3	30.4	27.6	27.6	
no	18.7	26.4	26.0	30.0	25.1	
yes	20.6	20.2	23.2	25.0	22.2	
YES!	37.6	24.1	20.4	17.4	25.1	
N of Valid	872	887	955	740	3454	
N of Miss	166	202	138	131	637	

Table 226: Do you enjoy spending time with your mother?

Response	6	8	10	12	Total		
NO!	5.1	6.4	7.1	6.4	6.3		
no	3.2	5.4	8.5	9.3	6.5		
yes	21.5	34.4	35.7	41.0	32.9		
YES!	70.2	53.9	48.7	43.3	54.3		
N of Valid	876	895	958	739	3468		
N of Miss	162	194	135	132	623		

Table 227: Do you enjoy spending time with your father?

Response	6	8	10	12	Total	
NO!	10.1	16.9	19.7	16.4	15.9	
no	4.6	7.8	10.0	12.2	8.6	
yes	18.1	29.4	33.5	41.1	30.2	
YES!	67.2	45.9	36.8	30.3	45.4	
N of Valid	862	887	951	737	3437	
N of Miss	176	202	142	134	654	

Table 228: If I had a personal problem, I could ask my mom or dad for help.

Response	6	8	10	12	Total	
NO!	7.0	10.3	11.0	11.7	10.0	
no	6.4	11.5	13.6	11.6	10.8	
yes	19.2	28.4	30.7	36.2	28.4	
YES!	67.4	49.8	44.7	40.5	50.8	
N of Valid	873	886	955	741	3455	
N of Miss	165	203	138	130	636	

Table 229: Do you feel very close to your father?

Response	6	8	10	12	Total	
NO!	11.0	20.0	23.1	20.2	18.6	
no	8.5	15.3	19.0	21.4	16.0	
yes	19.0	21.2	23.0	28.6	22.7	
YES!	61.5	43.5	34.8	29.7	42.7	
N of Valid	858	887	947	737	3429	
N of Miss	180	202	146	134	662	

Table 230: My parents give me lots of chances to do fun things with them.

Response	6	8	10	12	Total
NO!	6.4	9.0	10.9	9.7	9.0
no	8.0	15.3	20.7	26.7	17.4
yes	26.1	32.1	35.9	36.4	32.6
YES!	59.5	43.6	32.5	27.2	41.1
N of Valid	877	890	955	739	3461
N of Miss	161	199	138	132	630

Table 231: My parents ask if I've gotten my homework done.

Response	6	8	10	12	Total	
NO!	4.0	6.1	7.8	11.2	7.1	
no	3.0	7.2	11.4	19.8	10.0	
yes	20.2	28.4	32.1	37.8	29.4	
YES!	72.8	58.3	48.6	31.2	53.5	
N of Valid	872	890	952	738	3452	
N of Miss	166	199	141	133	639	

Table 232: People in my family have serious arguments.

Response	6	8	10	12	Total	
NO!	39.8	29.3	24.5	21.9	29.0	
no 3	30.9	39.5	41.2	45.3	39.1	
yes 1	L4.9	18.3	20.7	21.9	18.9	
YES! 1	L4.4	12.9	13.7	10.9	13.0	
N of Valid	857	875	944	735	3411	
N of Miss	181	214	149	136	680	

Table 233: Would your parents know if you did not come home on time?

Response	6	8	10	12	Total
NO!	5.9	6.8	6.5	7.9	6.7
no	6.7	10.9	11.4	16.8	11.2
yes	20.4	28.4	34.7	36.4	29.9
YES!	66.9	54.0	47.3	38.9	52.1
N of Valid	861	884	947	733	3425
N of Miss	177	205	146	138	666

Table 234: It is important to be honest with your parents, even if they become upset or you get punished.

Response	6	8	10	12	Total	
NO!	4.7	5.8	5.7	6.8	5.7	
no	2.8	7.7	8.7	10.2	7.3	
yes	18.0	30.6	34.2	39.9	30.4	
YES!	74.5	55.9	51.4	43.1	56.6	
N of Valid	860	882	950	735	3427	
N of Miss	178	207	143	136	664	

Table 235: My parents notice when I am doing a good job and let me know about it.

Response	6	8	10	12	Total
Never or Almost Never	5.6	6.8	8.3	9.1	7.4
Sometimes	20.6	23.5	26.1	28.0	24.4
Often	25.7	30.3	30.0	28.6	28.7
All the time	48.1	39.3	35.6	34.3	39.4
N of Valid	864	880	952	737	3433
N of Miss	174	209	141	134	658

Table 236: How often do your parents tell you they're proud of you for something you've done?

Response	6	8	10	12	Total	
Never or Almost Never	5.0	7.9	9.3	9.9	8.0	
Sometimes	17.0	20.6	24.7	26.5	22.1	
Often	29.3	31.7	32.9	32.7	31.7	
All the time	48.7	39.7	33.1	30.9	38.2	
N of Valid	863	873	953	735	3424	
N of Miss	175	216	140	136	667	

Table 237: How many brothers and sisters, including stepbrothers and stepsisters, do you have that are younger than you?

Response	6	8	10	12	Total
0	30.4	30.9	29.8	30.6	30.4
1	27.7	25.9	27.8	29.8	27.7
2	15.3	15.5	14.8	16.0	15.4
3	9.3	11.1	10.4	9.6	10.1
4	5.9	5.7	6.5	4.8	5.8
5	3.7	4.0	4.4	2.6	3.7
6 or more	7.8	6.8	6.4	6.7	6.9
N of Valid	864	870	954	736	3424
N of Miss	174	219	139	135	667

Table 238: How many brothers and sisters, including stepbrothers and stepsisters, do you have that are older than you?

Response	6	8	10	12	Total
0	26.3	26.1	29.5	31.4	28.2
1	28.5	24.0	25.7	26.3	26.1
2	17.7	18.1	16.9	18.5	17.7
3	11.2	13.0	10.5	10.4	11.3
4	6.5	7.3	6.0	4.3	6.1
5	3.3	4.6	5.0	3.4	4.1
6 or more	6.5	6.9	6.5	5.7	6.4
N of Valid	877	878	955	739	3449
N of Miss	161	211	138	132	642

Table 239: Have you changed homes in the past year (the last 12 months)?

Response	6	8	10	12	Total	
No	70.0	71.9	73.0	80.1	73.5	
Yes	30.0	28.1	27.0	19.9	26.5	
N of Valid	867	874	952	739	3432	
N of Miss	171	215	141	132	659	

Table 240: How many times have you changed homes since kindergarten?

Response	6	8	10	12	Total	
Never	36.8	32.4	25.5	28.9	30.8	
1 or 2 times	32.2	32.8	33.5	34.6	33.2	
3 or 4 times	18.0	19.3	21.4	19.3	19.5	
5 or 6 times	6.2	8.8	9.4	9.4	8.4	
7 or more times	6.8	6.8	10.2	7.9	8.0	
N of Valid	859	867	949	737	3412	
N of Miss	179	222	144	134	679	

Table 241: Have you changed schools (including changing from elementary to middle and middle to high school) in the past year?

Response	6	8	10	12	Total	
No	66.6	68.6	66.4	80.7	70.1	
Yes	33.4	31.4	33.6	19.3	29.9	
N of Valid	851	862	946	734	3393	
N of Miss	187	227	147	137	698	

Table 242: How many times have you changed schools since kindergarten (including changing from elementary to middle and middle to high school)?

Response	6	8	10	12	Total
Never	36.9	28.6	25.5	27.9	29.7
1 or 2 times	38.9	34.8	25.4	25.6	31.3
3 or 4 times	17.2	24.6	28.4	30.2	25.0
5 or 6 times	4.8	7.3	14.1	10.5	9.2
7 or more times	2.3	4.7	6.6	5.7	4.8
N of Valid	862	858	944	731	3395
N of Miss	176	231	149	140	696

Table 243: Has anyone in your family ever had severe alcohol or drug problems?

Response	6	8	10	12	Total	
No	71.6	62.0	55.5	52.3	60.5	
Yes	28.4	38.0	44.5	47.7	39.5	
N of Valid	848	853	947	732	3380	
N of Miss	190	236	146	139	711	

Table 244: About how many adults (over 21) have you known personally who in the past year have: used marijuana, crack, cocaine, or other drugs?

Response	6	8	10	12	Total		
0	74.9	59.2	48.6	40.8	56.3		
1	13.2	15.7	14.2	16.0	14.7		
2	4.6	7.5	12.7	11.6	9.1		
3-4	2.8	6.6	9.1	11.2	7.3		
5+	4.4	11.0	15.4	20.4	12.5		
N of Valid	862	858	951	732	3403		
N of Miss	176	231	142	139	688		

Table 245: About how many adults (over 21) have you known personally who in the past year have: sold or dealt drugs?

Response	6	8	10	12	Total	
0	82.9	66.0	62.0	53.2	66.4	
1	10.5	13.8	10.5	13.2	11.9	
2	2.3	6.9	7.4	9.7	6.5	
3-4	2.0	4.8	7.5	8.1	5.5	
5+	2.3	8.5	12.6	15.9	9.7	
N of Valid	860	856	950	730	3396	
N of Miss	178	233	143	141	695	

Table 246: About how many adults (over 21) have you known personally who in the past year have: done other things that could get them in trouble with the police, like stealing, selling stolen goods, mugging or assaulting others, etc.?

Response	6	8	10	12	Total		
0	79.4	63.3	54.9	53.8	63.0		
1	10.7	15.0	13.4	12.1	12.8		
2	3.2	6.7	10.4	9.0	7.3		
3-4	3.4	5.0	5.6	7.5	5.3		
5+	3.3	10.0	15.8	17.5	11.5		
N of Valid	856	854	946	730	3386		
N of Miss	182	235	147	141	705		

Table 247: About how many adults (over 21) have you known personally who in the past year have: gotten drunk or high?

Response	5 8	10	12	Total	
0 58.	36.0	29.4	24.1	37.3	
1 18.0	20.5	15.0	12.2	16.7	
2 7.0	12.1	12.3	11.5	10.9	
3-4 5.:	9.3	11.6	11.9	9.5	
5+ 10.0	22.1	31.6	40.4	25.7	
N of Valid 85	' 850	948	731	3386	
N of Miss 183	. 239	145	140	705	

Table 248: How honest were you in filling out this survey?

Response	6	8	10	12	Total	
I was very honest	83.6	81.5	81.7	81.6	82.1	
I was honest pretty much of the time	13.3	16.6	14.9	14.3	14.8	
I was honest some of the time	2.3	1.5	2.4	3.2	2.3	
I was honest once in a while	8.0	0.3	1.0	8.0	8.0	
I was not honest at all	0.0	0.0	0.0	0.0	0.0	
N of Valid	859	859	954	739	3411	
N of Miss	179	230	139	132	680	