APNA



Arkansas Prevention Needs Assessment Student Survey

Region 12 Frequency Distribution Report

Office of Alcohol and Drug Abuse Prevention Division of Behavioral Health Services Arkansas Department of Human Services March 2009

Contents

1	INTRODUCTION	12
2	PERCENTAGE TABLES	17

List of Tables

1	Sex	18
2	Age	18
3	Are you Hispanic or Latino?	18
4	What is your race? Black or African American	19
5	What is your race? Asian	19
6	What is your race? American Indian	19
7	What is your race? Alaska Native	19
8	What is your race? White	20
9	What is your race? Native Hawaiian or Other Pacific Islander	20
10	What is your race? Other	20
11	What is the highest level of schooling completed by your mother or father?	21
12	Think of where you live most of the time. Which of the following people live there with you? Mother	21
13	Think of where you live most of the time. Which of the following people live there with you? Stepmother	21
14	Think of where you live most of the time. Which of the following people live there with you? Foster Mother	22
15	Think of where you live most of the time. Which of the following people live there with you? Grandmother	22
16	Think of where you live most of the time. Which of the following people live there with you? Aunt	22
17	Think of where you live most of the time. Which of the following	22

18	Think of where you live most of the time. Which of the following people live there with you? Stepfather	23	33	I feel safe at my school	27
19	Think of where you live most of the time. Which of the following		34	The school lets my parents know when I have done something well.	27
	people live there with you? Foster Father	23	35	My teachers praise me when I work hard in school	28
20	Think of where you live most of the time. Which of the following people live there with you? Grandfather	23	36	Are your school grades better than the grades of most students in your class?	28
21	Think of where you live most of the time. Which of the following people live there with you? Uncle	23	37	I have lots of chances to be part of class discussions or activities.	28
22	Think of where you live most of the time. Which of the following people live there with you? Other Adults	24	38	Now thinking back over the past year in school, how often did you: enjoy being in school?	29
23	Think of where you live most of the time. Which of the following people live there with you? Brother(s) \dots	24	39	Now thinking back over the past year in school, how often did you: hate being in school?	29
24	Think of where you live most of the time. Which of the following people live there with you? Stepbrother(s) \dots	24	40	Now thinking back over the past year in school, how often did you: try to do your best work in school?	29
25	Think of where you live most of the time. Which of the following people live there with you? Sister(s)	24	41	How often do you feel that the school work you are assigned is meaningful and important?	30
26	Think of where you live most of the time. Which of the following people live there with you? Stepsister(s)	25	42	Putting them all together, what were your grades like last year?	30
27	Think of where you live most of the time. Which of the following people live there with you? Other Children	25	43	How important do you think the things you are learning in school are going to be for your later life?	30
28	In my school, students have lots of chances to help decide things like class activities and rules.	25	44	How interesting are most of your courses to you?	31
29	Teachers ask me to work on special classroom projects	26	45	During the LAST FOUR WEEKS how many whole days of school have you missed because you skipped or 'cut'?	31
30	My teacher(s) notices when I am doing a good job and lets me know about it	26	46	Think of your four best friends (the friends you feel closest to). In the past year (12 months), how many of your best friends have:	
31	There are lots of chances for students in my school to get involved in sports, clubs, and other school activities outside of class	26		participated in clubs, organizations or activities at school?	31
32	There are lots of chances for students in my school to talk with a teacher one-on-one.	27	47	Think of your four best friends (the friends you feel closest to). In the past year (12 months), how many of your best friends have: smoked cigarettes?	32

48	Think of your four best friends (the friends you feel closest to). In the past year (12 months), how many of your best friends have: tried beer, wine or hard liquor (for example, vodka, whiskey, or gin) when their parents didn't know about it?	32	58	Think of your four best friends (the friends you feel closest to). In the past year (12 months), how many of your best friends have: stolen or tried to steal a motor vehicle such as a car or motorcycle?	35
49	Think of your four best friends (the friends you feel closest to). In the past year (12 months), how many of your best friends have:		59	Think of your four best friends (the friends you feel closest to). In the past year (12 months), how many of your best friends have: been arrested?	36
50	made a commitment to stay drug-free?	32	60	Think of your four best friends (the friends you feel closest to). In the past year (12 months), how many of your best friends have:	
50	Think of your four best friends (the friends you feel closest to). In the past year (12 months), how many of your best friends have: used marijuana?	33		dropped out of school?	36
51	Think of your four best friends (the friends you feel closest to). In the past year (12 months), how many of your best friends have:	33	61	Think of your four best friends (the friends you feel closest to). In the past year (12 months), how many of your best friends have: been members of a gang?	36
	tried to do well in school?	33	62	What are the chances you would be seen as cool if you: smoked cigarettes?	37
52	Think of your four best friends (the friends you feel closest to). In the past year (12 months), how many of your best friends have: used LSD, cocaine, amphetamines, or other illegal drugs?	33	63	What are the chances you would be seen as cool if you: worked hard at school?	37
53	Think of your four best friends (the friends you feel closest to). In the past year (12 months), how many of your best friends have: been suspended from school?	34	64	What are the chances you would be seen as cool if you: began drinking alcoholic beverages regularly, that is, at least once or twice a month?	37
54	Think of your four best friends (the friends you feel closest to). In the past year (12 months), how many of your best friends have:		65	What are the chances you would be seen as cool if you: defended someone who was being verbally abused at school?	38
	liked school?	34	66	What are the chances you would be seen as cool if you: smoked marijuana?	38
55	Think of your four best friends (the friends you feel closest to). In the past year (12 months), how many of your best friends have: carried a handgun?	34	67	What are the chances you would be seen as cool if you: carried a handgun?	38
56	Think of your four best friends (the friends you feel closest to). In the past year (12 months), how many of your best friends have: sold illegal drugs?	35	68	What are the chances you would be seen as cool if you: regularly volunteered to do community service?	39
57	Think of your four best friends (the friends you feel closest to). In		69	How old were you when you first: smoked marijuana?	39
	the past year (12 months), how many of your best friends have: regularly attended religious services?	35	70	How old were you when you first: smoked a cigarette, even just a puff?	40

71	How old were you when you first: had more than a sip or two of beer, wine or hard liquor (for example, vodka, whiskey, or gin)? .	40	86	How wrong do you think it is for someone your age to: smoke marijuana?	46
72	How old were you when you first: began drinking alcoholic beverages regularly, that is, at least once or twice a month?	41	87	How wrong do you think it is for someone your age to: use LSD, cocaine, amphetamines or another illegal drug?	47
73	How old were you when you first: used phenoxydine (pox, px, breeze)?	41	88	At school during the past 12 months, did you receive help from the resource teacher, speech therapist or other special education teacher?	47
74	How old were you when you first: got suspended from school? .	42	89	How many times have you done the following things? done what	
75	How old were you when you first: got arrested?	42	03	feels good no matter what.	47
76	How old were you when you first: carried a handgun?	43	90	How many times have you done the following things? done something dangerous because someone dared you to do it	48
77	How old were you when you first: attacked someone with the idea of seriously hurting them?	43	91	How many times have you done the following things? done crazy things even if they are a little dangerous	48
7 8	How old were you when you first: belonged to a gang?	44	92	How many times in the past year (12 months) have you: been suspended from school?	49
79	How wrong do you think it is for someone your age to: take a handgun to school?	44	93	How many times in the past year (12 months) have you: carried a handgun?	49
80	How wrong do you think it is for someone your age to: steal anything worth more than \$5?	44	94	How many times in the past year (12 months) have you: sold illegal drugs?	50
81	How wrong do you think it is for someone your age to: pick a				
	fight with someone?	45	95	How many times in the past year (12 months) have you: stolen or tried to steal a motor vehicle such as a car or motorcycle?	50
82	How wrong do you think it is for someone your age to: attack someone with the idea of seriously hurting them?	45	96	How many times in the past year (12 months) have you: participated in clubs, organizations or activities at school?	51
83	How wrong do you think it is for someone your age to: stay away from school all day when their parents think they are at school?	45	97	How many times in the past year (12 months) have you: been arrested?	51
84	How wrong do you think it is for someone your age to: drink beer, wine or hard liquor (for example, vodka, whiskey, or gin) regularly?	46	98	How many times in the past year (12 months) have you: done extra work on your own for school?	
85	How wrong do you think it is for someone your age to: smoke cigarettes?	46	99	How many times in the past year (12 months) have you: attacked someone with the idea of seriously hurting them?	52

100	How many times in the past year (12 months) have you: been drunk or high at school?	53	113	I ignore rules that get in my way	57
101	How many times in the past year (12 months) have you: volun-		114	I think sometimes it's okay to cheat at school	58
101	teered to do community service?	53	115	It is important to think before you act	58
102	How many times in the past year (12 months) have you: taken a handgun to school?	54	116	Sometimes I think that life is not worth it	58
103	Are you currently on probation, or assigned a probation officer with Juvenile Court?	54	117	At times I think I am no good at all	59
			118	All in all, I am inclined to think that I am a failure	59
	Have you ever belonged to a gang?	54 55	119	In the past year, have you felt depressed or sad MOST days, even if you felt okay sometimes?	59
106	You're looking at CD's in a music store with a friend. You look up and see her slip a CD under her coat. She smiles and says		120	It is all right to beat up people if they start the fight	60
	'Which one do you want? Go ahead, take it while nobody's around.' There is nobody in sight, no employees and no other customers. What would you do now?	55	121	I think it is okay to take something without asking if you can get away with it	60
107	You are visiting another part of town, and you don't know any of the people your age there. You are walking down the street, and some teenager you don't know is walking toward you. He is		122	Sometimes we don't know what we will do as adults, but we may have an idea. Please answer how true these statements may be for you. WHEN I AM AN ADULT I WILL: smoke cigarettes	60
	about your size, and as he is about to pass you, he deliberately bumps into you and you almost lose your balance. What would you say or do?	55	123	Sometimes we don't know what we will do as adults, but we may have an idea. Please answer how true these statements may be for you. WHEN I AM AN ADULT I WILL: drink beer, wine, or	61
108	You are at a party at someone's house, and one of your friends offers you a drink containing alcohol. What would you say or do?	56		liquor	61
109	It's 8:00 on a weeknight and you are about to go over to a friend's home when your mother asks you where you are going.	30	124	Sometimes we don't know what we will do as adults, but we may have an idea. Please answer how true these statements may be for you. WHEN I AM AN ADULT I WILL: smoke marijuana	61
	You say 'Oh, just going to go hang out with some friends.' She says, 'No, you'll just get into trouble if you go out. Stay home	56	125	Sometimes we don't know what we will do as adults, but we may have an idea. Please answer how true these statements may be	
	tonight.' What would you do now?			for you. WHEN I AM AN ADULT I WILL: use LSD, cocaine,	.
110	How often do you attend religious services or activities?	56		amphetamines or another illegal drug.	61
	I do the opposite of what people tell me, just to get them mad.	57	126	How much do you think people risk harming themselves (physically or in other ways) if they: smoked one or more packs of	
112	I like to see how much I can get away with.	57		cigarettes per day?	62

127	How much do you think people risk harming themselves (physically or in other ways) if they: try marijuana once or twice?	62	140	On how many occasions have you sniffed glue, breathed the contents of an aerosol spray can, or inhaled other gases or sprays, in order to get high during the past 30 days?	68
128	How much do you think people risk harming themselves (physi-				
	cally or in other ways) if they: smoke marijuana regularly?	62	141	On how many occasions have you used phenoxydine (pox, px, breeze) in your lifetime?	68
129	How much do you think people risk harming themselves (physically or in other ways) if they: take one or two drinks of an alcoholic beverage (beer, wine, liquor) nearly every day?	63	142	On how many occasions have you used phenoxydine (pox, px, breeze) during the past 30 days?	69
130	How much do you think people risk harming themselves (physically or in other ways) if they: have five or more drinks once or twice each weekend?	63	143	On how many occasions have you used sedatives (tranquilizers, such as Valium or Xanax, barbiturates, or sleeping pills) without a doctor telling you to take them, in your lifetime?	69
131	On how many occasions have you had alcoholic beverages (beer, wine or hard liquor) to drink in your lifetime - more than just a few sips?	63	144	On how many occasions have you used sedatives (tranquilizers, such as Valium or Xanax, barbiturates, or sleeping pills) without a doctor telling you to take them, during the past 30 days?	70
132	On how many occasions have you had beer, wine or hard liquor to drink during the past 30 days?	64	145	On how many occasions have you used Methamphetamines (meth, speed, crank, crystal meth) in your lifetime?	70
133	On how many occasions have you used marijuana (grass, pot) or hashish (hash, hash oil) in your lifetime?	64	146	On how many occasions have you used Methamphetamines (meth, speed, crank, crystal meth) in the past 30 days?	71
134	On how many occasions have you used marijuana (grass, pot) or hashish (hash, hash oil) during the past 30 days?	65	147	On how many occasions have you used stimulants, other than Methamphetamines (such as amphetamines, Ritalin or Dexedrine) without a doctor telling you to take them, in your	
135	On how many occasions have you used LSD or other psychedelics in your lifetime?	65		lifetime?	71
136	On how many occasions have you used LSD or other psychedelics during the past 30 days?	66	148	On how many occasions have you used stimulants, other than Methamphetamines (such as amphetamines, Ritalin or Dexedrine) without a doctor telling you to take them, during	
137	On how many occasions have you used cocaine or crack in your			the past 30 days?	72
	lifetime?	66	149	On how many occasions have you used heroin or other opiates in your lifetime?	72
138	On how many occasions have you used cocaine or crack during				
	the past 30 days?	67	150	On how many occasions have you used heroin or other opiates during the past 30 days?	73
139	On how many occasions have you sniffed glue, breathed the con-		4.54	0.1	
	tents of an aerosol spray can, or inhaled other gases or sprays, in order to get high in your lifetime?	67	151	On how many occasions have you used MDMA ('X', 'E', or ecstasy) in your lifetime?	73
	order to get high in your metallie:	01 1		stasy, in your metime:	13

152	On how many occasions have you used MDMA ('X', 'E', or ecstasy) during the past 30 days?	74	During the last month, about how many marijuana cigarettes, or the equivalent, did you smoke a day, on the average?	79
153	On how many occasions have you taken prescription drugs (such as Valium, Xanax, Ritalin, Adderall, OxyContin, Darvocet, or	164	If you drank alcohol (not just a sip or taste) in the past year, how did you usually get it?	79
	sleeping pills) on your own-that is, without a doctor telling you to take them in your lifetime?	74 165	If you drank alcohol (not just a sip or taste) in the past year, where did you usually drink it?	80
154	On how many occasions have you taken prescription drugs (such as Valium, Xanax, Ritalin, Adderall, OxyContin, Darvocet, or sleeping pills) on your own-that is, without a doctor telling you	166	If you smoked cigarettes (not just a puff or drag) in the past year, how did you usually get them?	81
155	to take them during the past 30 days?	75 167	If you smoked cigarettes (not just a puff or drag) in the past year, where did you usually smoke them?	82
155	medicines such as diet pills (for example, Dietac, Dexatrim or Prolamine), stay-awake pills (for example No-Doz, Vivarin, or Wake), or cough or cold medicines (robos, DXM, etc.) to get		During the past 30 days, how many times did you ride in a car or other vehicle driven by someone who had been drinking alcohol?	82
	high in your lifetime?	75 169	During the past 30 days, how many times did you drive a car or other vehicle when you had been drinking alcohol?	83
156	On how many occasions have you taken non-prescription medicines such as diet pills (for example, Dietac, Dexatrim or Prolamine), stay-awake pills (for example No-Doz, Vivarin, or Wake), or cough or cold medicines (robos, DXM, etc.) to get	170	How wrong would most adults (over 21) in your neighborhood think it is for kids your age: to use marijuana?	83
	high during the past 30 days?	76 171	How wrong would most adults (over 21) in your neighborhood think it is for kids your age: to drink alcohol?	83
L57	On how many occasions have you been drunk or very high from drinking alcoholic beverages during the past 30 days?	76 172	How wrong would most adults (over 21) in your neighborhood think it is for kids your age: to smoke cigarettes?	84
158	Think back over the last two weeks. How many times have you had five or more alcoholic drinks in a row?	77 173	How much do each of the following statements describe your neighborhood? crime and/or drug selling	84
159	Have you ever used smokeless tobacco (chew, snuff, plug, dipping tobacco, or chewing tobacco)?	77 174	How much do each of the following statements describe your neighborhood? fights	84
160	How often have you taken smokeless tobacco during the past 30 days?	77	How much do each of the following statements describe your neighborhood? lots of empty or abandoned buildings	85
	Have you ever smoked cigarettes?	78 176	How much do each of the following statements describe your neighborhood? lots of graffiti	85
162	How frequently have you smoked cigarettes during the past 30 days?	78 177	If I had to move, I would miss the neighborhood I now live in	85

178	My neighbors notice when I am doing a good job and let me know about it	86
179	I like my neighborhood.	86
180	There are lots of adults in my neighborhood I could talk to about something important.	86
181	I'd like to get out of my neighborhood	87
182	There are people in my neighborhood who are proud of me when I do something well	87
183	There are people in my neighborhood who encourage me to do my best	87
184	I feel safe in my neighborhood	88
185	Which of the following activities for people your age are available in your community? sports teams?	88
186	Which of the following activities for people your age are available in your community? scouting?	88
187	Which of the following activities for people your age are available in your community? boys and girls clubs?	89
188	Which of the following activities for people your age are available in your community? 4-H clubs?	89
189	Which of the following activities for people your age are available in your community? service clubs?	89
190	If a kid smoked marijuana in your neighborhood would he or she be caught by the police?	90
191	If a kid drank some beer, wine or hard liquor (for example, vodka, whiskey, or gin) in your neighborhood would he or she be caught by the police?	90
192	If a kid carried a handgun in your neighborhood would he or she be caught by the police?	90

193	If you wanted to get some cigarettes, how easy would it be for you to get some?	91
194	If you wanted to get some beer, wine or hard liquor (for example, vodka, whiskey, or gin), how easy would it be for you to get some?	91
195	If you wanted to get a drug like cocaine, LSD, or amphetamines, how easy would it be for you to get some?	91
196	If you wanted to get a handgun, how easy would it be for you to get one?	92
197	If you wanted to get some marijuana, how easy would it be for you to get some?	92
198	During the past 12 months, have you participated in any alcohol prevention programs or seen any alcohol prevention messages in your school or community? Yes, a school-based program focused on preventing underage drinking and/or drinking and driving	92
199	During the past 12 months, have you participated in any alcohol prevention programs or seen any alcohol prevention messages in your school or community? Yes, a community-based program focused on preventing underage drinking and/or drinking and driving (for example, through your church or temple or through youth groups like Boys and Girls Club or 4-H)	93
200	During the past 12 months, have you participated in any alcohol prevention programs or seen any alcohol prevention messages in your school or community? Yes, a media campaign addressing underage drinking and/or drinking and driving (for example, newspaper ads, posters, pamphlets, radio, TV)	93
201	During the past 12 months, have you participated in any alcohol prevention programs or seen any alcohol prevention messages in your school or community? No	93
202	How wrong do your parents feel it would be for YOU to: drink beer, wine or hard liquor (for example, vodka, whiskey or gin) regularly?	94
203	How wrong do your parents feel it would be for YOU to: smoke cigarettes?	94

204	How wrong do your parents feel it would be for YOU to: smoke marijuana?	94	218	If you drank some beer or wine or liquor (for example, vodka, whiskey, or gin) without your parents' permission, would you be caught by your parents?	99
205	How wrong do your parents feel it would be for YOU to: steal something worth more than \$5?	95	219	My family has clear rules about alcohol and drug use	99
206	How wrong do your parents feel it would be for YOU to: draw graffiti, write things, or draw pictures on buildings or other property (without the owner's permission)?	95	220	If you carried a handgun without your parents' permission, would you be caught by your parents?	100
	city (without the owner's permission):	33	221	If you skipped school would you be caught by your parents? $\ \ .$.	100
207	How wrong do your parents feel it would be for YOU to: pick a fight with someone?	95	222	Do you feel very close to your mother?	100
208	During the past 12 months, have you talked with at least one		223	Do you share your thoughts and feelings with your mother?	101
	of your parents about the dangers of underage drinking and/or drinking and driving? By parents, we mean either your biological parents, adoptive parents, stepparents, or adult guardians -	0.6	224	My parents ask me what I think before most family decisions affecting me are made	101
	whether or not they live with you.	96	225	Do you share your thoughts and feelings with your father?	101
209	Have any of your brothers or sisters ever: drunk beer, wine or hard liquor (for example, vodka, whiskey or gin)?	96	226	Do you enjoy spending time with your mother?	102
210	Have any of your brothers or sisters ever: smoked marijuana?	96	227	Do you enjoy spending time with your father?	102
211	Have any of your brothers or sisters ever: smoked cigarettes?	97	228	If I had a personal problem, I could ask my mom or dad for help.	102
212	Have any of your brothers or sisters ever: taken a handgun to		229	Do you feel very close to your father?	103
212	school?	97	230	My parents give me lots of chances to do fun things with them.	103
213	Have any of your brothers or sisters ever: been suspended or expelled from school?	97	231	My parents ask if I've gotten my homework done	103
214	The rules in my family are clear.	98	232	People in my family have serious arguments	104
215	People in my family often insult or yell at each other	98	233	Would your parents know if you did not come home on time?	104
216	When I am not at home, one of my parents knows where I am and who I am with	98	234	It is important to be honest with your parents, even if they become upset or you get punished.	104
217	We argue about the same things in my family over and over	99	235	My parents notice when I am doing a good job and let me know about it	105

236	How often do your parents tell you they're proud of you for something you've done?	105
237	How many brothers and sisters, including stepbrothers and stepsisters, do you have that are younger than you?	105
238	How many brothers and sisters, including stepbrothers and stepsisters, do you have that are older than you?	106
239	Have you changed homes in the past year (the last 12 months)?	106
240	How many times have you changed homes since kindergarten? .	106
241	Have you changed schools (including changing from elementary to middle and middle to high school) in the past year?	107
242	How many times have you changed schools since kindergarten (including changing from elementary to middle and middle to high school)?	107
243	Has anyone in your family ever had severe alcohol or drug problems?	?107
244	About how many adults (over 21) have you known personally who in the past year have: used marijuana, crack, cocaine, or other drugs?	108
245	About how many adults (over 21) have you known personally who in the past year have: sold or dealt drugs?	108
246	About how many adults (over 21) have you known personally who in the past year have: done other things that could get them in trouble with the police, like stealing, selling stolen goods, mugging or assaulting others, etc.?	108
247	About how many adults (over 21) have you known personally who in the past year have: gotten drunk or high?	109
248	How honest were you in filling out this survey?	100

List of Figures

1	Grade Chart	13
2	Gender Chart	14
3	Age Chart	15
4	Ethnic Origin Chart	16

1 INTRODUCTION

This report was generated from data collected on the 2008 Arkansas Prevention Needs Assessment Student Survey. This report contains basic frequency tables of all data collected and graphs on the selected demographic variables of grade, gender, age and ethnic origin. The graph on ethnic origin is represented as a bar chart rather than as a pie chart. This is because students were allowed to mark more than one response for ethnic origin as opposed to being allowed to mark only one response. The bars represent the percent of students who marked each of the ethnic categories.

Questions regarding the information found in this report can be directed to:

Pride Surveys
160 Vanderbilt Court

Bowling Green, KY 42103 1-800-279-6361 www.pridesurveys.com

Grade Chart

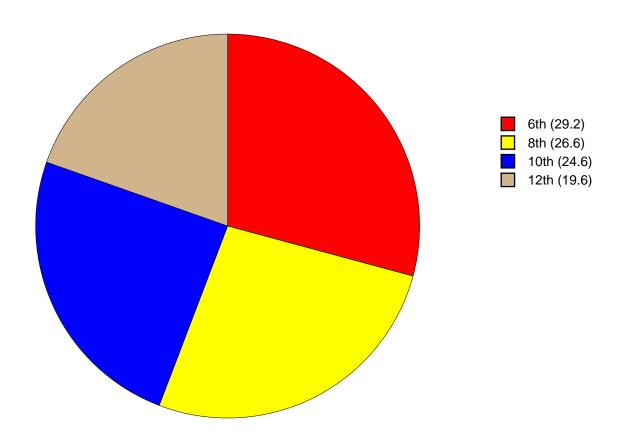


Figure 1: Grade Chart

Gender Chart

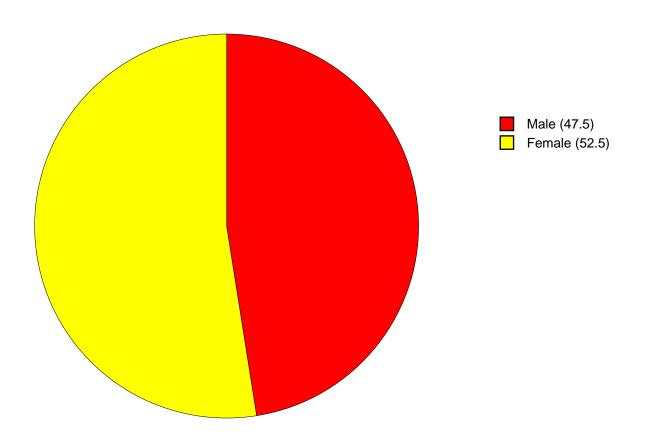


Figure 2: Gender Chart

Age Chart

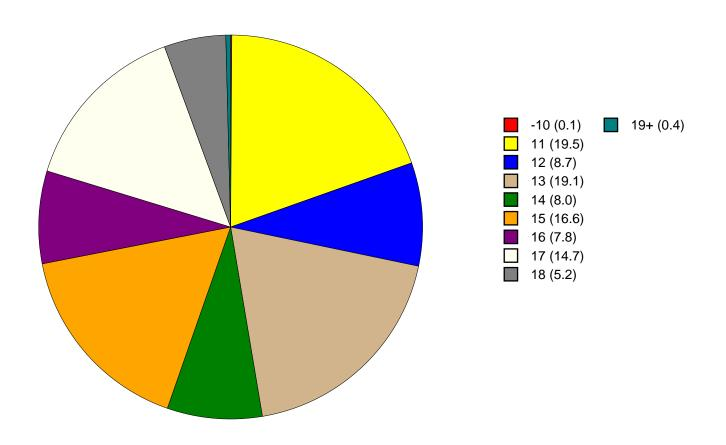


Figure 3: Age Chart

Ethnic Origin Chart

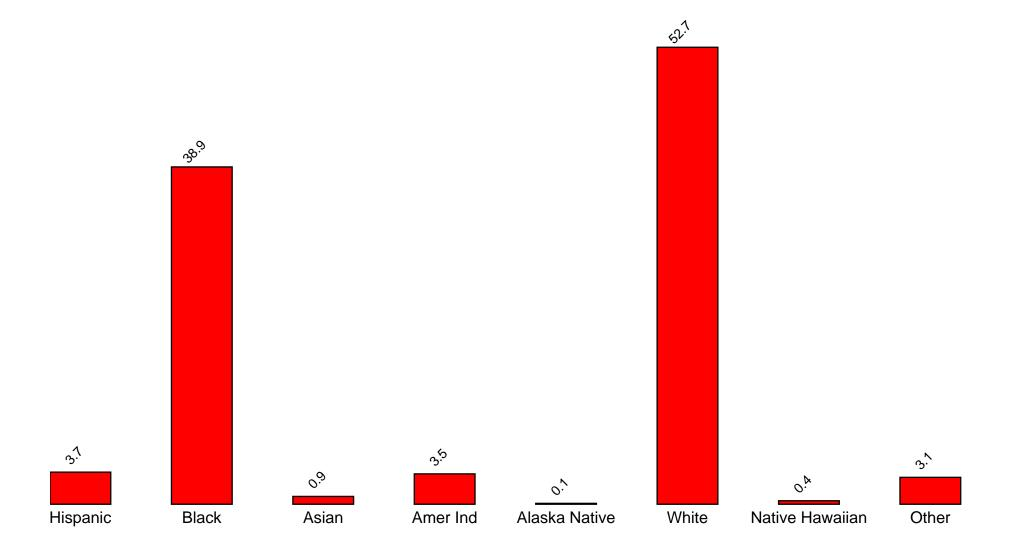


Figure 4: Ethnic Origin Chart

2 PERCENTAGE TABLES

The following tables contain frequency distribution detailing how your students responded to each question on the survey. The tables appear in the same order as the questions on the survey. The tables include breakdowns by grade level as well as overall percentages. The *N* of *Valid* row is a frequency count of the number of valid responses to each question for each grade and overall. The *N* of *Miss* row is a frequency count of the number of invalid(marked more than one response) or missing (i.e. did not respond) responses to each question for each grade and overall.

For the questions that allowed more than one response (i.e. race, live with, etc.) each response becomes a separate table. If a student did not mark the response, that was counted as a NO response, and if they did mark the response, that was counted as a YES response. Since a non response is a valid response for these questions, the *N of Miss* will always be zero for these questions.

Table 1: Sex

Response	6	8	10	12	Total	
Male	49.2	47.9	44.2	48.4	47.5	
Female	50.8	52.1	55.8	51.6	52.5	
N of Valid	1152	1043	947	763	3905	
N of Miss	12	17	32	16	77	

Table 2: Age

Response	6	8	10	12	Total	
10 or younger	0.3	0.0	0.0	0.0	0.1	
11	66.6	0.0	0.0	0.0	19.5	
12	29.4	0.4	0.0	0.0	8.7	
13	3.6	67.1	0.0	0.0	19.1	
14	0.1	29.2	0.4	0.0	8.0	
15	0.0	3.2	65.0	0.0	16.6	
16	0.0	0.1	31.3	8.0	7.8	
17	0.0	0.0	3.1	71.1	14.7	
18	0.0	0.0	0.1	26.3	5.2	
19 or older	0.0	0.0	0.0	1.8	0.4	
N of Valid	1155	1055	954	772	3936	
N of Miss	9	5	25	7	46	

Table 3: Are you Hispanic or Latino?

Response	6	8	10	12	Total		
No	97.3	96.2	95.1	96.5	96.3		
Yes	2.7	3.8	4.9	3.5	3.7		
N of Valid	1080	1007	855	684	3626		
N of Miss	84	53	124	95	356		

Table 4: What is your race? Black or African American

Response	6	8	10	12	Total	
No	58.0	63.0	59.3	65.2	61.1	
Yes	42.0	37.0	40.7	34.8	38.9	
N of Valid	1164	1060	979	779	3982	
N of Miss	0	0	0	0	0	

Table 5: What is your race? Asian

Response	6	8	10	12	Total
No	99.2	99.1	99.2	99.1	99.1
Yes	0.8	0.9	0.8	0.9	0.9
N of Valid	1164	1060	979	779	3982
N of Miss	0	0	0	0	0

Table 6: What is your race? American Indian

Response	6	8	10	12	Total
No	95.0	96.8	96.5	98.2	96.5
Yes	5.0	3.2	3.5	1.8	3.5
N of Valid	1164	1060	979	779	3982
N of Miss	0	0	0	0	0

Table 7: What is your race? Alaska Native

Response	6	8	10	12	Total	
No	99.9	100.0	100.0	99.7	99.9	
Yes	0.1	0.0	0.0	0.3	0.1	
N of Valid	1164	1060	979	779	3982	
N of Miss	0	0	0	0	0	

Table 8: What is your race? White

Response	6	8	10	12	Total	
No	48.0	42.0	53.4	45.8	47.3	
Yes	52.0	58.0	46.6	54.2	52.7	
N of Valid	1164	1060	979	779	3982	
N of Miss	0	0	0	0	0	

Table 9: What is your race? Native Hawaiian or Other Pacific Islander

Response	6	8	10	12	Total	
No	100.0	99.6	99.1	99.6	99.6	
Yes	0.0	0.4	0.9	0.4	0.4	
N of Valid	1164	1060	979	779	3982	
N of Miss	0	0	0	0	0	

Table 10: What is your race? Other

Response	6	8	10	12	Total	
No	96.3	96.4	96.8	98.5	96.9	
Yes	3.7	3.6	3.2	1.5	3.1	
N of Valid	1164	1060	979	779	3982	
N of Miss	0	0	0	0	0	

Table 11: What is the highest level of schooling completed by your mother or father?

Response	6	8	10	12	Total
Completed grade school or less	2.1	2.0	1.5	1.2	1.7
Some high school	3.7	4.1	7.8	9.9	6.0
Completed high school	14.0	21.5	25.6	26.1	21.3
Some college	12.8	15.4	17.7	20.2	16.
Completed college	27.4	25.0	23.8	26.5	25.
Graduate or professional school after col-	9.4	10.2	7.6	10.6	ç
lege					
Don't know	29.6	20.0	14.7	4.9	18
Does not apply	1.1	1.8	1.3	0.6	
N of Valid	1118	1032	958	771	
N of Miss	46	28	21	8	

Table 12: Think of where you live most of the time. Which of the following people live there with you? Mother

Response	6	8	10	12	Total	
No	14.9	14.2	17.3	17.6	15.8	
Yes	85.1	85.8	82.7	82.4	84.2	
N of Valid	1164	1060	979	779	3982	
N of Miss	0	0	0	0	0	

Table 13: Think of where you live most of the time. Which of the following people live there with you? Stepmother

Response	6	8	10	12	Total
No	94.8	94.1	94.7	93.2	94.2
Yes	5.2	5.9	5.3	6.8	5.8
N of Valid	1164	1060	979	779	3982
N of Miss	0	0	0	0	(

Table 14: Think of where you live most of the time. Which of the following people live there with you? Foster Mother

Response	6	8	10	12	Total
No	99.5	99.4	99.5	99.6	99.5
Yes	0.5	0.6	0.5	0.4	0.5
N of Valid	1164	1060	979	779	3982
N of Miss	0	0	0	0	0

Table 15: Think of where you live most of the time. Which of the following people live there with you? Grandmother

Response	6	8	10	12	Total
No	85.3	88.7	87.5	93.1	88.3
Yes	14.7	11.3	12.5	6.9	11.7
N of Valid	1164	1060	979	779	3982
N of Miss	0	0	0	0	0

Table 16: Think of where you live most of the time. Which of the following people live there with you? Aunt

Response	6	8	10	12	Total
No	94.8	96.1	95.1	97.2	95.7
Yes	5.2	3.9	4.9	2.8	4.3
N of Valid	1164	1060	979	779	3982
N of Miss	0	0	0	0	0

Table 17: Think of where you live most of the time. Which of the following people live there with you? Father

Response	6	8	10	12	Total	
No	47.3	47.5	47.3	48.8	47.6	
Yes	52.7	52.5	52.7	51.2	52.4	
N of Valid	1164	1060	979	779	3982	
N of Miss	0	0	0	0	0	

Table 18: Think of where you live most of the time. Which of the following people live there with you? Stepfather

Response	6	8	10	12	Total	
No	86.4	82.8	85.4	84.0	84.7	
Yes	13.6	17.2	14.6	16.0	15.3	
N of Valid	1164	1060	979	779	3982	
N of Miss	0	0	0	0	0	

Table 19: Think of where you live most of the time. Which of the following people live there with you? Foster Father

Response	6	8	10	12	Total
No	99.7	99.6	99.7	99.9	99.7
Yes	0.3	0.4	0.3	0.1	0.3
N of Valid	1164	1060	979	779	39
N of Miss	0	0	0	0	

Table 20: Think of where you live most of the time. Which of the following people live there with you? Grandfather

Response	6	8	10	12	Total
No	91.7	94.0	94.2	95.9	93.7
Yes	8.3	6.0	5.8	4.1	6.3
N of Valid	1164	1060	979	779	3982
N of Miss	0	0	0	0	0

Table 21: Think of where you live most of the time. Which of the following people live there with you? Uncle

Response	6	8	10	12	Total	
No	95.1	96.4	95.7	98.3	96.2	
Yes	4.9	3.6	4.3	1.7	3.8	
N of Valid	1164	1060	979	779	3982	
N of Miss	0	0	0	0	0	

Table 22: Think of where you live most of the time. Which of the following people live there with you? Other Adults

Response	6	8	10	12	Total
No	97.8	98.8	96.8	96.0	97.5
Yes	2.2	1.2	3.2	4.0	2.5
N of Valid	1164	1060	979	779	3982
N of Miss	0	0	0	0	0

Table 23: Think of where you live most of the time. Which of the following people live there with you? Brother(s)

Response	6	8	10	12	Total	
No	55.9	57.6	56.8	65.5	58.5	
Yes	44.1	42.4	43.2	34.5	41.5	
N of Valid	1164	1060	979	779	3982	
N of Miss	0	0	0	0	0	

Table 24: Think of where you live most of the time. Which of the following people live there with you? Stepbrother(s)

Response	6	8	10	12	Total
No	94.9	95.7	96.3	96.5	95.8
Yes	5.1	4.3	3.7	3.5	4.2
N of Valid	1164	1060	979	779	3982
N of Miss	0	0	0	0	0

Table 25: Think of where you live most of the time. Which of the following people live there with you? Sister(s)

Response	6	8	10	12	Total	
No	56.6	59.4	60.4	68.5	60.6	
Yes	43.4	40.6	39.6	31.5	39.4	
N of Valid	1164	1060	979	779	3982	
N of Miss	0	0	0	0	0	

Table 26: Think of where you live most of the time. Which of the following people live there with you? Stepsister(s)

Response	6	8	10	12	Total
No	95.4	95.8	96.2	96.7	95.9
Yes	4.6	4.2	3.8	3.3	•
N of Valid	1164	1060	979	779	
N of Miss	0	0	0	0	

Table 27: Think of where you live most of the time. Which of the following people live there with you? Other Children

Response	6	8	10	12	Total
No	93.3	95.8	93.7	94.4	94.2
Yes	6.7	4.2	6.3	5.6	5.8
N of Valid	1164	1060	979	779	3982
N of Miss	0	0	0	0	0

Table 28: In my school, students have lots of chances to help decide things like class activities and rules.

Response	6	8	10	12	Total	
NO!	26.4	21.5	21.9	27.4	24.2	
no	32.7	34.3	33.0	37.7	34.2	
yes	32.8	36.5	36.0	27.5	33.5	
YES!	8.1	7.8	9.1	7.5	8.1	
N of Valid	1137	1044	972	775	3928	
N of Miss	27	16	7	4	54	

Table 29: Teachers ask me to work on special classroom projects.

Response	6	8	10	12	Total
NO! 14	4.1	12.2	14.5	11.2	13.1
no 30	0.2	35.9	41.4	37.5	36.0
yes 39	9.9	42.2	36.5	43.3	40.3
YES! 15	5.8	9.7	7.6	8.0	10.6
N of Valid 11	L36	1046	973	778	3933
N of Miss	28	14	6	1	49

Table 30: My teacher(s) notices when I am doing a good job and lets me know about it.

Response	5 8	10	12	Total	
NO! 4.	6.0	7.3	10.2	6.7	
no 10.	17.6	23.0	19.9	17.2	
yes 42.	3 49.3	46.5	54.4	47.7	
YES! 42.	27.0	23.2	15.4	28.4	
N of Valid 114	7 1043	970	777	3937	
N of Miss 1	7 17	9	2	45	

Table 31: There are lots of chances for students in my school to get involved in sports, clubs, and other school activities outside of class.

Response	6	8	10	12	Total		
NO!	8.8	1.5	3.2	4.0	4.5		
no	13.3	6.7	5.5	6.8	8.3		
yes	39.1	36.9	38.0	38.4	38.1		
YES!	38.8	54.9	53.3	50.8	49.0		
N of Valid	1147	1047	974	776	3944		
N of Miss	17	13	5	3	38		

Table 32: There are lots of chances for students in my school to talk with a teacher one-on-one.

Response	6	8	10	12	Total	
NO!	5.0	6.3	6.7	7.5	6.3	
no	14.5	18.9	22.8	23.2	19.4	
yes	44.1	46.4	47.2	50.3	46.7	
YES!	36.4	28.4	23.3	19.0	27.6	
N of Valid	1141	1044	969	775	3929	
N of Miss	23	16	10	4	53	

Table 33: I feel safe at my school.

Response	6	8	10	12	Total
NO!	8.8	8.7	14.0	13.3	10.9
no	9.2	16.8	21.8	15.1	15.5
yes	36.7	49.6	47.7	50.1	45.5
YES!	45.4	24.9	16.5	21.5	28.1
N of Valid	1140	1036	963	776	3915
N of Miss	24	24	16	3	67

Table 34: The school lets my parents know when I have done something well.

Response	6	8	10	12	Total	
NO!	13.3	18.6	27.2	31.7	21.8	
no	25.5	41.6	43.5	44.1	37.9	
yes	35.8	28.4	23.4	19.6	27.6	
YES!	25.4	11.5	5.9	4.5	12.8	
N of Valid	1142	1039	962	775	3918	
N of Miss	22	21	17	4	64	

Table 35: My teachers praise me when I work hard in school.

Response	6	8	10	12	Total	
NO! 15	5.0	16.8	19.6	17.1	17.0	
no 27	7.3	37.3	37.3	37.3	34.4	
yes 38	3.2	36.4	34.6	38.7	36.9	
YES! 19	9.5	9.5	8.5	6.9	11.6	
N of Valid	34 1	1037	968	772	3911	
N of Miss	30	23	11	7	71	

Table 36: Are your school grades better than the grades of most students in your class?

Response	6	8	10	12	Total	
NO!	9.2	7.8	11.3	6.3	8.8	
no	26.6	25.2	32.3	28.0	27.9	
yes	39.1	47.0	41.0	48.3	43.5	
YES!	25.1	19.9	15.4	17.4	19.8	
N of Valid	1149	1038	962	768	3917	
N of Miss	15	22	17	11	65	

Table 37: I have lots of chances to be part of class discussions or activities.

Response	6	8	10	12	Total	
NO!	7.3	5.3	4.5	3.4	5.3	
no	16.6	14.3	14.9	15.3	15.3	
yes	43.6	52.4	56.3	59.2	52.1	
YES!	32.5	28.0	24.3	22.1	27.2	
N of Valid	1142	1035	966	769	3912	
N of Miss	22	25	13	10	70	

Table 38: Now thinking back over the past year in school, how often did you: enjoy being in school?

Response	6	8	10	12	Total	
Never	8.4	7.2	8.0	5.7	7.5	
Seldom	5.8	10.0	11.9	14.9	10.2	
Sometimes	39.2	43.2	43.3	44.7	42.4	
Often	20.9	24.4	23.5	28.1	23.9	
Almost always	25.6	15.2	13.2	6.6	16.0	
N of Valid	1132	1041	969	776	3918	
N of Miss	32	19	10	3	64	

Table 39: Now thinking back over the past year in school, how often did you: hate being in school?

Response	6	8	10	12	Total	
Never	23.0	9.9	6.0	4.0	11.5	
Seldom	19.1	25.9	26.4	22.2	23.3	
Sometimes	35.1	36.6	36.8	41.1	37.1	
Often	11.4	17.4	18.8	24.2	17.4	
Almost always	11.4	10.2	12.0	8.5	10.7	
N of Valid	1118	1039	967	776	3900	
N of Miss	46	21	12	3	82	

Table 40: Now thinking back over the past year in school, how often did you: try to do your best work in school?

Response	6	8	10	12	Total	
Never	0.3	0.4	0.8	0.9	0.6	
Seldom	1.0	1.7	2.4	3.4	2.0	
Sometimes	5.9	11.2	15.8	15.1	11.6	
Often	16.1	28.2	32.9	40.8	28.3	
Almost always	76.8	58.5	48.0	39.8	57.5	
N of Valid	1127	1036	966	773	3902	
N of Miss	37	24	13	6	80	

Table 41: How often do you feel that the school work you are assigned is meaningful and important?

Response	6	8	10	12	Total	•
Never	5.0	6.6	6.7	6.6	6.2	
Seldom	7.6	12.5	19.7	22.6	14.8	
Sometimes	19.4	31.0	33.0	37.9	29.5	
Often	29.0	29.4	26.1	24.4	27.5	
Almost always	39.0	20.5	14.5	8.6	22.0	
N of Valid	1134	1031	966	771	3902	
N of Miss	30	29	13	8	80	

Table 42: Putting them all together, what were your grades like last year?

Response	6	8	10	12	Total	
Mostly F's	1.9	1.5	1.3	0.5	1.4	
Mostly D's	3.8	4.4	6.4	5.2	4.9	
Mostly C's	17.7	20.1	27.4	26.5	22.5	
Mostly B's	32.9	37.1	37.6	44.3	37.5	
Mostly A's	43.7	36.9	27.3	23.5	33.8	
N of Valid	1098	1007	952	766	3823	
N of Miss	66	53	27	13	159	

Table 43: How important do you think the things you are learning in school are going to be for your later life?

Response	6	8	10	12	Total	
Very important	67.8	45.5	31.5	19.8	43.5	
Quite important	16.3	28.7	23.8	29.6	24.0	
Fairly important	11.0	17.0	25.4	31.4	20.2	
Slightly important	3.6	7.0	15.2	15.5	9.7	
Not at all important	1.3	1.8	4.1	3.7	2.6	
N of Valid	1147	1035	972	774	3928	
N of Miss	17	25	7	5	54	

Table 44: How interesting are most of your courses to you?

Response	6	8	10	12	Total	
Very interesting and stimulating	27.1	11.2	9.2	6.1	14.3	
Quite interesting	33.2	27.9	24.5	22.6	27.6	
Fairly interesting	25.8	39.6	37.1	42.0	35.5	
Slightly dull	9.1	14.7	20.9	22.3	16.1	
Very dull	4.8	6.6	8.3	7.0	6.6	
N of Valid	1125	1034	973	773	3905	
N of Miss	39	26	6	6	77	

Table 45: During the LAST FOUR WEEKS how many whole days of school have you missed because you skipped or 'cut'?

Response	6	8	10	12	Total
None	73.9	78.7	73.3	67.1	73.7
1	11.2	9.7	10.9	12.4	10.9
2	5.8	4.1	5.6	8.9	5.9
3	3.8	2.7	4.0	5.5	3.9
4-5	4.1	2.9	3.4	4.0	3.6
6-10	1.0	1.3	2.0	1.2	1.3
11 or more	0.3	0.6	0.8	0.9	0.6
N of Valid	1112	1023	958	767	3860
N of Miss	52	37	21	12	122

Table 46: Think of your four best friends (the friends you feel closest to). In the past year (12 months), how many of your best friends have: participated in clubs, organizations or activities at school?

Response	6	8	10	12	Total	
0	23.0	9.3	12.3	9.5	14.0	
1	15.5	11.9	13.8	10.5	13.1	
2	16.9	17.6	19.5	17.8	17.9	
3	14.8	16.3	15.3	18.1	16.0	
4	29.8	44.9	39.1	44.1	39.0	
N of Valid	1110	1029	963	769	3871	
N of Miss	54	31	16	10	111	

Table 47: Think of your four best friends (the friends you feel closest to). In the past year (12 months), how many of your best friends have: smoked cigarettes?

Response	6	8	10	12	Total		
0	91.3	73.1	52.3	44.0	67.4		
1	4.8	12.2	16.7	18.1	12.4		
2	2.0	7.2	12.3	14.2	8.3		
3	0.4	3.5	7.7	9.7	4.9		
4	1.5	3.9	11.0	14.0	7.0		
N of Valid	1121	1023	963	766	3873		
N of Miss	43	37	16	13	109		

Table 48: Think of your four best friends (the friends you feel closest to). In the past year (12 months), how many of your best friends have: tried beer, wine or hard liquor (for example, vodka, whiskey, or gin) when their parents didn't know about it?

Response	6	8	10	12	Total	
0	82.6	57.2	27.8	23.3	50.4	
1	9.1	14.4	13.6	11.8	12.2	
2	4.5	11.0	17.5	16.8	11.9	
3	1.4	6.1	12.6	13.7	7.8	
4	2.4	11.4	28.5	34.4	17.6	
N of Valid	1111	1020	963	768	3862	
N of Miss	53	40	16	11	120	

Table 49: Think of your four best friends (the friends you feel closest to). In the past year (12 months), how many of your best friends have: made a commitment to stay drug-free?

Response	6	8	10	12	Total	
0	9.9	17.5	29.0	32.2	21.1	
1	5.3	9.3	15.6	17.4	11.3	
2	6.0	9.3	11.5	15.8	10.2	
3	6.8	9.9	11.0	9.0	9.1	
4	72.1	53.9	32.9	25.6	48.4	
N of Valid	1120	1027	955	766	3868	
N of Miss	44	33	24	13	114	

Table 50: Think of your four best friends (the friends you feel closest to). In the past year (12 months), how many of your best friends have: used marijuana?

Response	6	8	10	12	Total
0	94.7	82.3	54.2	46.3	71.7
1	2.1	7.1	15.4	14.5	9.2
2	1.4	3.6	10.4	14.2	6.8
3	0.8	2.2	6.6	8.6	4
4	1.1	4.9	13.4	16.3	
N of Valid	1108	1020	960	766	
N of Miss	56	40	19	13	

Table 51: Think of your four best friends (the friends you feel closest to). In the past year (12 months), how many of your best friends have: tried to do well in school?

Response	6	8	10	12	Total	
0	2.3	3.4	3.5	2.3	2.9	
1	3.8	5.0	5.9	4.6	4.8	
2	8.0	10.8	11.6	15.0	11.0	
3	13.3	21.1	21.8	19.5	18.7	
4	72.6	59.7	57.1	58.6	62.6	
N of Valid	1118	1026	963	766	3873	
N of Miss	46	34	16	13	109	

Table 52: Think of your four best friends (the friends you feel closest to). In the past year (12 months), how many of your best friends have: used LSD, cocaine, amphetamines, or other illegal drugs?

Response	6	8	10	12	Total
0	96.7	92.4	85.2	84.9	90.3
1	1.6	4.1	7.0	8.3	
2	0.6	1.9	2.3	2.6	
3	0.5	0.5	2.3	1.7	
4	0.5	1.2	3.3	2.5	
N of Valid	1117	1024	963	768	
N of Miss	47	36	16	11	

Table 53: Think of your four best friends (the friends you feel closest to). In the past year (12 months), how many of your best friends have: been suspended from school?

Response	6	8	10	12	Total	
0	58.0	43.8	48.2	65.4	53.3	
1	19.9	20.6	20.1	15.5	19.2	
2	9.1	13.9	12.8	9.8	11.4	
3	4.6	9.0	6.1	3.9	6.0	
4	8.4	12.8	12.8	5.3	10.0	
N of Valid	1106	1026	962	767	3861	
N of Miss	58	34	17	12	121	

Table 54: Think of your four best friends (the friends you feel closest to). In the past year (12 months), how many of your best friends have: liked school?

Response	6	8	10	12	Total	
0	18.9	26.5	30.8	28.3	25.7	
1	12.1	13.4	12.7	12.8	12.7	
2	16.3	20.1	20.8	24.1	20.0	
3	16.3	18.9	14.4	16.7	16.6	
4	36.4	21.1	21.2	18.2	25.0	
N of Valid	1106	1024	965	768	3863	
N of Miss	58	36	14	11	119	

Table 55: Think of your four best friends (the friends you feel closest to). In the past year (12 months), how many of your best friends have: carried a handgun?

Response	6	8	10	12	Total
0	92.7	90.3	87.3	87.1	89.6
1	3.2	4.2	5.6	4.7	4.3
2	1.2	2.6	2.5	3.1	
3	0.9	0.6	1.2	1.2	
4	2.0	2.3	3.3	3.9	
N of Valid	1124	1029	964	769	
N of Miss	40	31	15	10	

Table 56: Think of your four best friends (the friends you feel closest to). In the past year (12 months), how many of your best friends have: sold illegal drugs?

Response	6	8	10	12	Total
0	95.8	92.7	80.1	78.7	87.7
1	2.1	3.7	9.2	9.9	5.8
2	1.0	1.4	4.4	4.8	2.7
3	0.4	0.8	1.9	1.7	1.1
4	0.8	1.4	4.5	4.8	2.7
N of Valid	1114	1018	958	766	3856
N of Miss	50	42	21	13	126

Table 57: Think of your four best friends (the friends you feel closest to). In the past year (12 months), how many of your best friends have: regularly attended religious services?

Response	6	8	10	12	Total	
0	21.0	18.1	15.1	14.9	17.5	
1	7.6	8.0	11.0	15.5	10.2	
2	13.5	14.7	18.9	21.4	16.8	
3	13.0	20.5	17.9	20.2	17.7	
4	44.8	38.7	37.0	28.0	37.9	
N of Valid	1074	1015	961	767	3817	
N of Miss	90	45	18	12	165	

Table 58: Think of your four best friends (the friends you feel closest to). In the past year (12 months), how many of your best friends have: stolen or tried to steal a motor vehicle such as a car or motorcycle?

Response	6	8	10	12	Total
0	95.3	93.4	89.4	91.7	92.6
1	2.7	3.1	6.2	5.2	4.2
2	1.3	1.6	2.0	1.0	1.5
3	0.2	0.8	0.9	1.0	0.
4	0.5	1.2	1.5	1.0	
N of Valid	1116	1025	965	769	
N of Miss	48	35	14	10	

Table 59: Think of your four best friends (the friends you feel closest to). In the past year (12 months), how many of your best friends have: been arrested?

Response	6	8	10	12	Total
0	91.6	81.8	72.0	78.3	81.5
1	5.6	10.4	13.4	12.6	10.2
2	1.4	3.7	8.1	3.9	4
3	0.4	1.5	2.6	2.0	
4	0.9	2.6	3.9	3.3	
N of Valid	1117	1026	965	769	
N of Miss	47	34	14	10	

Table 60: Think of your four best friends (the friends you feel closest to). In the past year (12 months), how many of your best friends have: dropped out of school?

Response	6	8	10	12	Total	
0	93.7	92.8	83.2	81.1	88.4	
1	3.8	4.8	11.1	11.8	7.5	
2	1.3	1.2	2.6	3.4	2.0	
3	0.6	0.3	1.1	1.3	0.8	
4	0.5	1.0	2.0	2.3	1.4	
N of Valid	1117	1028	963	769	3877	
N of Miss	47	32	16	10	105	

Table 61: Think of your four best friends (the friends you feel closest to). In the past year (12 months), how many of your best friends have: been members of a gang?

Response	6	8	10	12	Total
0	83.9	77.6	73.5	81.8	79.2
1	6.2	7.6	8.3	7.9	7.4
2	3.4	6.0	5.6	2.6	
3	1.3	1.8	3.8	2.3	
4	5.2	7.1	8.8	5.3	
N of Valid	1119	1025	960	768	
N of Miss	45	35	19	11	I

Table 62: What are the chances you would be seen as cool if you: smoked cigarettes?

Response	6	8	10	12	Total
No or very little chance	86.0	71.5	62.1	55.5	70.2
Little chance	6.0	14.7	16.7	20.9	13.9
Some chance	3.3	6.2	13.3	15.3	8.9
Pretty good chance	2.0	4.4	4.5	5.3	3.9
Very good chance	2.6	3.1	3.4	3.0	3.0
N of Valid	1111	1025	963	767	3866
N of Miss	53	35	16	12	116

Table 63: What are the chances you would be seen as cool if you: worked hard at school?

Response	6	8	10	12	Total	
No or very little chance	7.5	11.7	13.2	13.2	11.2	
Little chance	8.8	12.3	18.0	21.1	14.5	
Some chance	12.4	20.8	24.8	24.5	20.1	
Pretty good chance	19.4	23.3	17.8	21.4	20.4	
Very good chance	51.9	31.8	26.2	19.8	33.8	
N of Valid	1115	1024	962	767	3868	
N of Miss	49	36	17	12	114	

Table 64: What are the chances you would be seen as cool if you: began drinking alcoholic beverages regularly, that is, at least once or twice a month?

Response	6	8	10	12	Total	
No or very little chance	84.7	61.1	41.0	31.8	57.1	
Little chance	6.2	16.7	16.7	16.6	13.6	
Some chance	3.6	10.0	17.6	21.3	12.3	
Pretty good chance	2.6	6.8	15.2	17.7	9.9	
Very good chance	3.0	5.4	9.4	12.6	7.1	
N of Valid	1117	1023	965	767	3872	
N of Miss	47	37	14	12	110	

Table 65: What are the chances you would be seen as cool if you: defended someone who was being verbally abused at school?

Response	6	8	10	12	Total	
No or very little chance	19.9	16.2	13.3	13.0	15.9	
Little chance	8.9	11.0	13.1	16.0	11.9	
Some chance	11.9	20.3	25.1	27.4	20.5	
Pretty good chance	17.4	24.0	22.1	23.9	21.6	
Very good chance	41.9	28.5	26.4	19.6	30.1	
N of Valid	1107	1018	961	769	3855	
N of Miss	57	42	18	10	127	

Table 66: What are the chances you would be seen as cool if you: smoked marijuana?

Response	6	8	10	12	Total		
No or very little chance	91.0	78.8	58.2	47.3	70.9		
Little chance	2.8	7.4	10.7	16.9	8.8		
Some chance	2.2	5.5	13.5	14.8	8.4		
Pretty good chance	1.3	3.9	9.0	10.6	5.8		
Very good chance	2.6	4.3	8.7	10.5	6.1		
N of Valid	1112	1016	959	764	3851		
N of Miss	52	44	20	15	131		

Table 67: What are the chances you would be seen as cool if you: carried a handgun?

Response	6	8	10	12	Total			
No or very little chance	86.1	79.8	74.8	71.7	78.7			
Little chance	4.7	8.2	8.8	12.0	8.1			
Some chance	3.1	4.8	6.9	7.6	5.4			
Pretty good chance	2.6	3.0	3.8	4.2	3.3			
Very good chance	3.5	4.1	5.7	4.6	4.4			
N of Valid	1106	1020	963	767	3856			
N of Miss	58	40	16	12	126			

Table 68: What are the chances you would be seen as cool if you: regularly volunteered to do community service?

Response	6	8	10	12	Total
No or very little chance	28.6	31.2	35.2	28.5	30.9
Little chance	12.0	19.7	22.2	25.8	19.3
Some chance	16.5	22.9	20.5	22.3	20.3
Pretty good chance	15.7	14.2	10.1	12.6	13.3
Very good chance	27.3	11.9	12.0	10.8	16.2
N of Valid	1111	1021	963	768	3863
N of Miss	53	39	16	11	119

Table 69: How old were you when you first: smoked marijuana?

Response	6	8	10	12	Total
Never	98.7	91.4	72.4	60.9	82.9
10 or younger	0.5	0.9	2.2	1.3	1.2
11	0.5	1.6	0.9	8.0	1.0
12	0.2	2.8	3.1	2.4	2.0
13	0.0	2.9	4.5	3.8	2.6
14	0.0	0.4	8.2	7.6	3.6
15	0.0	0.0	7.5	7.2	3.3
16	0.0	0.0	1.0	10.5	2.3
17 or older	0.1	0.0	0.1	5.4	1.1
N of Valid	1134	1032	955	760	3881
N of Miss	30	28	24	19	101

Table 70: How old were you when you first: smoked a cigarette, even just a puff?

Response	6	8	10	12	Total
Never	87.8	71.8	54.4	48.2	67.6
10 or younger	8.3	11.5	14.8	10.4	11.
11	2.8	5.7	6.6	3.8	
12	0.8	5.2	4.2	4.2	
13	0.3	4.6	6.4	6.4	I
14	0.0	1.2	7.4	8.9	
15	0.0	0.1	5.0	4.9	
16	0.0	0.0	1.2	8.2	
17 or older	0.1	0.0	0.1	5.0	
N of Valid	1125	1026	942	760	١
N of Miss	39	34	37	19	

Table 71: How old were you when you first: had more than a sip or two of beer, wine or hard liquor (for example, vodka, whiskey, or gin)?

Response	6	8	10	12	Total
Never	77.5	52.2	33.0	24.6	49.4
10 or younger	14.4	14.0	12.3	8.8	12.7
11	6.2	7.1	4.3	3.4	5.4
12	1.5	11.3	6.7	4.7	6.0
13	0.3	11.7	11.1	8.0	7.
14	0.0	3.5	16.0	10.5	6
15	0.0	0.2	13.5	14.0	
16	0.0	0.0	3.0	16.6	
17 or older	0.1	0.0	0.1	9.2	
N of Valid	1125	1025	949	759	
N of Miss	39	35	30	20	I

Table 72: How old were you when you first: began drinking alcoholic beverages regularly, that is, at least once or twice a month?

Response	6	8	10	12	Total
Never	97.3	87.8	70.7	60.5	81.1
10 or younger	1.5	1.7	2.2	1.1	1.6
11	8.0	1.7	1.3	0.5	1.1
12	0.3	3.1	1.6	1.1	1.5
13	0.0	4.2	2.9	1.4	2.1
14	0.0	1.3	8.4	4.7	3.3
15	0.0	0.2	9.7	7.9	4.0
16	0.0	0.0	2.9	14.3	3.5
17 or older	0.1	0.1	0.3	8.4	1.8
N of Valid	1129	1028	947	760	3864
N of Miss	35	32	32	19	118

Table 73: How old were you when you first: used phenoxydine (pox, px, breeze)?

Response	6	8	10	12	Total
Never	100.0	100.0	100.0	100.0	100.0
10 or younger	0.0	0.0	0.0	0.0	0.0
11	0.0	0.0	0.0	0.0	0.0
12	0.0	0.0	0.0	0.0	0.0
13	0.0	0.0	0.0	0.0	0.0
14	0.0	0.0	0.0	0.0	0.0
15	0.0	0.0	0.0	0.0	0.0
16	0.0	0.0	0.0	0.0	0.0
17 or older	0.0	0.0	0.0	0.0	0.0
N of Valid	1115	1023	933	742	3813
N of Miss	49	37	46	37	169

Table 74: How old were you when you first: got suspended from school?

Response	6	8	10	12	Total
Never	81.1	67.8	59.9	66.4	69.6
10 or younger	11.7	8.4	8.3	5.7	8.8
11	5.8	5.7	4.6	2.7	4
12	1.2	9.3	5.8	2.4	
13	0.1	6.5	8.8	5.3	
14	0.0	2.2	7.9	4.9	
15	0.0	0.0	3.8	5.5	I
16	0.0	0.0	0.6	4.9	
17 or older	0.1	0.1	0.2	2.3	
N of Valid	1129	1024	931	742	
N of Miss	35	36	48	37	

Table 75: How old were you when you first: got arrested?

Response	6	8	10	12	Total
Never	97.9	95.1	89.7	89.2	93.5
10 or younger	0.5	0.6	8.0	0.1	0.5
11	1.0	0.5	0.5	0.7	0.7
12	0.5	1.0	1.2	0.7	0.8
13	0.0	1.7	1.6	0.7	1.0
14	0.0	1.1	3.1	1.8	1.4
15	0.0	0.0	2.3	1.2	0.8
16	0.0	0.1	0.8	3.7	0.9
17 or older	0.1	0.0	0.0	1.9	0.4
N of Valid	1124	1026	926	734	3810
N of Miss	40	34	53	45	172

Table 76: How old were you when you first: carried a handgun?

Response	6	8	10	12	Total
Never	95.2	95.5	91.4	92.9	93.9
10 or younger	1.9	1.3	1.7	1.0	1.5
11	2.1	0.5	0.3	0.4	0.
12	0.6	1.4	1.2	0.5	0
13	0.1	0.9	1.4	0.3	
14	0.0	0.5	1.3	0.3	
15	0.0	0.0	1.9	1.2	
16	0.0	0.0	0.8	1.6	
17 or older	0.1	0.0	0.0	1.8	
N of Valid	1125	1017	927	732	
N of Miss	39	43	52	47	

Table 77: How old were you when you first: attacked someone with the idea of seriously hurting them?

Response	6	8	10	12	Total
Never	81.7	77.7	72.7	75.4	77.2
10 or younger	10.5	6.3	5.6	4.0	6.9
11	5.7	3.6	2.8	1.1	3.5
12	1.5	4.7	3.1	2.3	2.9
13	0.4	5.4	4.1	2.9	3.1
14	0.0	2.2	4.4	3.5	2.4
15	0.0	0.1	5.6	3.3	2.0
16	0.1	0.0	1.6	4.9	1.4
17 or older	0.1	0.0	0.2	2.5	0.6
N of Valid	1120	1024	935	749	3828
N of Miss	44	36	44	30	154

Table 78: How old were you when you first: belonged to a gang?

Response	6	8	10	12	Total
Never	94.7	93.5	90.8	93.9	93.3
10 or younger	2.5	1.3	2.2	1.5	1.9
11	2.3	0.6	0.4	0.1	1.0
12	0.3	1.9	0.5	0.1	0.
13	0.1	1.9	1.6	0.9	1.
14	0.0	0.9	2.2	1.5	1.
15	0.0	0.1	1.6	0.5	0
16	0.0	0.0	0.6	0.7	(
17 or older	0.2	0.0	0.0	0.7	
N of Valid	1131	1027	943	739	
N of Miss	33	33	36	40	

Table 79: How wrong do you think it is for someone your age to: take a handgun to school?

Response	6	8	10	12	Total
Very wrong	92.8	87.7	86.0	88.5	88.9
Wrong	5.5	9.0	8.7	7.6	7.6
A little bit wrong	1.2	2.3	4.4	2.5	2.5
Not wrong at all	0.4	1.0	0.9	1.4	0.9
N of Valid	1131	1030	962	762	3
N of Miss	33	30	17	17	

Table 80: How wrong do you think it is for someone your age to: steal anything worth more than \$5?

Response	6	8	10	12	Total	
Very wrong	70.7	57.7	58.2	64.7	63.0	
Wrong	23.1	31.8	28.7	25.2	27.2	
A little bit wrong	5.1	8.7	11.7	8.5	8.4	
Not wrong at all	1.1	1.7	1.4	1.6	1.4	
N of Valid	1128	1030	955	761	3874	
N of Miss	36	30	24	18	108	

Table 81: How wrong do you think it is for someone your age to: pick a fight with someone?

Response	6	8	10	12	Total	
Very wrong	59.0	37.3	39.2	45.1	45.6	
Wrong	27.0	34.1	29.1	30.4	30.1	
A little bit wrong	10.2	22.4	24.7	20.9	19.1	
Not wrong at all	3.7	6.2	7.0	3.6	5.2	
N of Valid	1123	1027	956	759	3865	
N of Miss	41	33	23	20	117	

Table 82: How wrong do you think it is for someone your age to: attack someone with the idea of seriously hurting them?

Response	6	8	10	12	Total
Very wrong	82.1	67.0	58.0	63.6	68.5
Wrong	11.4	19.4	23.7	23.6	19.0
A little bit wrong	4.3	9.8	12.6	9.9	8.9
Not wrong at all	2.2	3.8	5.7	2.9	3.6
N of Valid	1124	1026	953	759	3862
N of Miss	40	34	26	20	120

Table 83: How wrong do you think it is for someone your age to: stay away from school all day when their parents think they are at school?

Response	6	8	10	12	Total	
Very wrong	84.1	63.9	48.3	49.9	63.2	
Wrong	11.5	23.8	29.7	30.7	23.0	
A little bit wrong	3.3	9.6	16.5	15.3	10.6	
Not wrong at all	1.1	2.7	5.6	4.1	3.2	
N of Valid	1127	1026	954	759	3866	
N of Miss	37	34	25	20	116	

Table 84: How wrong do you think it is for someone your age to: drink beer, wine or hard liquor (for example, vodka, whiskey, or gin) regularly?

Response	6	8	10	12	Total	
Very wrong 8	37.5	64.0	42.3	36.7	60.2	
Wrong	7.5	18.3	21.9	22.5	16.9	
A little bit wrong	3.8	11.9	23.3	27.1	15.3	
Not wrong at all	1.1	5.8	12.4	13.7	7.6	
N of Valid	131	1025	957	757	3870	
N of Miss	33	35	22	22	112	

Table 85: How wrong do you think it is for someone your age to: smoke cigarettes?

Response	6	8	10	12	Total		
Very wrong	88.7	70.6	52.1	44.7	66.2		
Wrong	7.6	18.4	23.8	21.2	17.1		
A little bit wrong	3.0	7.1	14.0	18.7	9.9		
Not wrong at all	0.7	3.9	10.1	15.5	6.8		
N of Valid	1123	1023	952	756	3854		
N of Miss	41	37	27	23	128		

Table 86: How wrong do you think it is for someone your age to: smoke marijuana?

Response	6	8	10	12	Total	
Very wrong	95.4	84.2	63.6	57.8	77.2	
Wrong	2.7	8.4	16.0	19.4	10.8	
A little bit wrong	1.4	3.6	10.7	11.4	6.3	
Not wrong at all	0.5	3.8	9.7	11.4	5.8	
N of Valid	1125	1024	951	756	3856	
N of Miss	39	36	28	23	126	

Table 87: How wrong do you think it is for someone your age to: use LSD, cocaine, amphetamines or another illegal drug?

Response	6	8	10	12	Total
Very wrong	97.2	94.3	90.4	88.7	93.1
Wrong	1.8	3.8	5.9	7.1	4.4
A little bit wrong	0.4	1.3	1.8	3.3	1
Not wrong at all	0.5	0.6	2.0	0.9	
N of Valid	1125	1021	956	759	
N of Miss	39	39	23	20	

Table 88: At school during the past 12 months, did you receive help from the resource teacher, speech therapist or other special education teacher?

Response	6	8	10	12	Total	
No	80.9	88.0	91.7	93.7	87.8	
Yes	19.1	12.0	8.3	6.3	12.2	
N of Valid	1000	930	787	646	3363	
N of Miss	164	130	192	133	619	

Table 89: How many times have you done the following things? done what feels good no matter what.

Response	6	8	10	12	Total	
Never	49.2	32.8	21.9	18.6	32.0	
I've done it, but not in the past year	14.9	17.6	14.8	14.2	15.4	
Less than once a month	6.0	8.7	14.3	15.0	10.6	
About once a month	4.3	8.9	9.7	11.3	8.3	
2 or 3 times a month	8.2	11.5	13.7	14.6	11.7	
Once a week or more	17.4	20.4	25.5	26.4	22.0	
N of Valid	1095	1006	957	762	3820	
N of Miss	69	54	22	17	162	

Table 90: How many times have you done the following things? done something dangerous because someone dared you to do it.

Response	6	8	10	12	Total
Never	73.0	55.5	46.1	47.6	56.6
I've done it, but not in the past year	16.3	23.2	24.1	23.0	21.4
Less than once a month	3.9	8.3	11.3	12.9	8.7
About once a month	1.9	5.4	7.0	8.9	5.5
2 or 3 times a month	1.9	3.0	5.9	4.9	3.8
Once a week or more	3.0	4.6	5.5	2.8	4.0
N of Valid	1114	1014	961	761	3850
N of Miss	50	46	18	18	132

Table 91: How many times have you done the following things? done crazy things even if they are a little dangerous.

Response	6	8	10	12	Total	
Never	60.1	37.7	25.7	30.2	39.7	
I've done it, but not in the past year	21.0	24.1	22.9	22.1	22.5	
Less than once a month	5.5	12.4	16.3	15.5	12.0	
About once a month	2.9	8.3	9.8	12.9	8.0	
2 or 3 times a month	4.3	6.7	11.3	9.5	7.7	
Once a week or more	6.2	10.8	14.0	9.9	10.1	
N of Valid	1112	1012	962	761	3847	
N of Miss	52	48	17	18	135	

Table 92: How many times in the past year (12 months) have you: been suspended from school?

Response	6	8	10	12	Total	
Never	85.5	75.7	76.6	86.6	80.9	
1 to 2 times	11.1	18.2	17.1	11.1	14.4	
3 to 5 times	2.3	3.0	4.6	1.7	2.9	
6 to 9 times	0.3	1.5	0.9	0.5	0.8	
10 to 19 times	0.5	0.7	0.4	0.0	0.4	
20 to 29 times	0.1	0.4	0.2	0.0	0.2	
30 to 39 times	0.2	0.1	0.1	0.0	0.1	
40+ times	0.1	0.5	0.0	0.1	0.2	
N of Valid	1129	1019	963	766	3877	
N of Miss	35	41	16	13	105	

Table 93: How many times in the past year (12 months) have you: carried a handgun?

Response	6	8	10	12	Total
Never	95.4	95.9	92.3	93.7	94.4
1 to 2 times	2.9	1.4	1.9	2.2	2.1
3 to 5 times	0.7	0.6	1.6	0.9	0.9
6 to 9 times	0.3	0.7	1.4	0.5	0.7
10 to 19 times	0.4	0.0	8.0	0.4	0.4
20 to 29 times	0.2	0.3	0.4	0.4	0.3
30 to 39 times	0.0	0.1	0.1	0.3	0.1
40+ times	0.2	1.1	1.4	1.6	1.0
N of Valid	1127	1018	966	766	3877
N of Miss	37	42	13	13	105

Table 94: How many times in the past year (12 months) have you: sold illegal drugs?

Response	6	8	10	12	Total
Never	99.0	98.3	93.5	91.2	95.9
1 to 2 times	0.7	0.2	2.7	3.3	1.6
3 to 5 times	0.0	0.3	1.5	1.7	0.8
6 to 9 times	0.1	0.5	0.4	0.7	0.4
10 to 19 times	0.0	0.2	0.3	0.9	0.3
20 to 29 times	0.1	0.0	0.4	1.1	0.3
30 to 39 times	0.0	0.1	0.2	0.1	0.3
40+ times	0.1	0.4	0.9	1.1	C
N of Valid	1118	1013	957	760	
N of Miss	46	47	22	19	

Table 95: How many times in the past year (12 months) have you: stolen or tried to steal a motor vehicle such as a car or motorcycle?

Response	6	8	10	12	Total
Never	98.8	97.8	96.8	97.9	97.9
1 to 2 times	1.0	0.9	2.1	1.2	1.
3 to 5 times	0.0	0.2	0.7	0.4	(
6 to 9 times	0.2	0.1	0.2	0.1	
10 to 19 times	0.0	0.2	0.1	0.0	
20 to 29 times	0.0	0.2	0.0	0.1	
30 to 39 times	0.1	0.1	0.0	0.0	
40+ times	0.0	0.5	0.1	0.3	
N of Valid	1123	1016	961	766	
N of Miss	41	44	18	13	I

Table 96: How many times in the past year (12 months) have you: participated in clubs, organizations or activities at school?

Response	6	8	10	12	Total	
Never	29.7	18.6	21.7	18.8	22.6	
1 to 2 times	25.8	24.3	19.0	14.9	21.5	
3 to 5 times	15.5	16.9	18.7	13.1	16.2	
6 to 9 times	8.3	9.9	8.5	10.5	9.2	
10 to 19 times	6.5	5.9	7.1	8.9	7.0	
20 to 29 times	3.0	5.3	5.0	6.9	4.9	
30 to 39 times	1.8	2.1	2.1	2.5	2.1	
40+ times	9.3	17.0	18.0	24.4	16.5	
N of Valid	1116	1017	964	765	3862	
N of Miss	48	43	15	14	120	

Table 97: How many times in the past year (12 months) have you: been arrested?

Response	6	8	10	12	Total
Never	97.9	95.6	91.6	93.6	94.8
1 to 2 times	1.6	3.5	6.1	5.7	4.1
3 to 5 times	0.4	0.7	1.2	0.4	0.7
6 to 9 times	0.1	0.1	0.7	0.1	0.3
10 to 19 times	0.1	0.0	0.1	0.0	0.1
20 to 29 times	0.0	0.0	0.0	0.0	0.0
30 to 39 times	0.0	0.0	0.0	0.0	0.0
40+ times	0.0	0.1	0.2	0.1	0.1
N of Valid	1117	1017	962	766	3862
N of Miss	47	43	17	13	120

Table 98: How many times in the past year (12 months) have you: done extra work on your own for school?

Response	6	8	10	12	Total	
Never	28.2	30.6	29.3	32.9	30.1	
1 to 2 times	29.0	24.3	20.8	16.6	23.2	
3 to 5 times	14.5	15.6	16.7	14.2	15.3	
6 to 9 times	9.9	9.4	12.2	10.1	10.4	
10 to 19 times	5.3	7.5	7.2	11.1	7.5	
20 to 29 times	2.8	4.1	5.4	6.8	4.6	
30 to 39 times	2.2	2.1	1.7	2.2	2.0	
40+ times	8.2	6.4	6.7	6.1	6.9	
N of Valid	1112	1013	958	766	3849	
N of Miss	52	47	21	13	133	

Table 99: How many times in the past year (12 months) have you: attacked someone with the idea of seriously hurting them?

Response	6	8	10	12	Total	
Never 83	3.6	80.9	77.1	84.7	81.5	
1 to 2 times 11	1.0	12.1	15.4	10.3	12.2	
3 to 5 times	2.0	3.3	3.4	3.0	2.9	
6 to 9 times	1.0	1.0	2.5	8.0	1.3	
10 to 19 times	1.2	0.9	8.0	0.7	0.9	
20 to 29 times	0.3	8.0	0.1	0.1	0.3	
30 to 39 times	0.1	0.1	0.1	0.3	0.1	
40+ times 1	1.0	0.9	0.6	0.1	0.7	
N of Valid 11	125	1018	964	765	3872	
N of Miss	39	42	15	14	110	

Table 100: How many times in the past year (12 months) have you: been drunk or high at school?

Response	6	8	10	12	Total
Never	97.9	92.2	83.3	82.6	89.8
1 to 2 times	0.7	4.7	7.7	6.4	4.6
3 to 5 times	0.6	1.3	3.0	3.1	1.9
6 to 9 times	0.3	0.4	1.9	2.7	1.2
10 to 19 times	0.2	0.6	1.7	1.3	0.9
20 to 29 times	0.1	0.1	0.8	8.0	0.4
30 to 39 times	0.0	0.0	0.4	0.4	0.2
40+ times	0.2	0.7	1.2	2.6	1.
N of Valid	1120	1019	963	764	38
N of Miss	44	41	16	15	

Table 101: How many times in the past year (12 months) have you: volunteered to do community service?

Response	6	8	10	12	Total	
Never	51.3	54.3	48.7	41.4	49.5	
1 to 2 times	20.6	21.1	21.7	19.1	20.7	
3 to 5 times	12.3	10.3	12.3	13.3	12.0	
6 to 9 times	5.5	5.5	8.3	7.5	6.6	
10 to 19 times	3.5	3.3	3.1	6.5	4.0	
20 to 29 times	3.0	1.7	2.6	4.1	2.7	
30 to 39 times	1.2	1.3	1.0	2.2	1.4	
40+ times	2.8	2.5	2.3	5.9	3.2	
N of Valid	1117	1018	963	765	3863	
N of Miss	47	42	16	14	119	

Table 102: How many times in the past year (12 months) have you: taken a handgun to school?

Response	6	8	10	12	Total
Never	99.9	98.9	98.2	99.0	99.0
1 to 2 times	0.1	0.5	1.0	0.3	0.
3 to 5 times	0.0	0.2	0.4	0.1	
6 to 9 times	0.0	0.1	0.2	0.1	
10 to 19 times	0.0	0.0	0.0	0.0	
20 to 29 times	0.0	0.0	0.0	0.0	
30 to 39 times	0.0	0.0	0.0	0.0	
40+ times	0.0	0.3	0.1	0.5	
N of Valid	1126	1019	965	766	
N of Miss	38	41	14	13	

Table 103: Are you currently on probation, or assigned a probation officer with Juvenile Court?

Response	6	8	10	12	Total
No	97.9	96.2	95.5	97.0	96.7
Yes	2.1	3.8	4.5	3.0	3.3
N of Valid	1109	1015	952	755	3831
N of Miss	55	45	27	24	151

Table 104: Have you ever belonged to a gang?

Response	6	8	10	12	Total	
No	90.7	89.3	87.3	90.6	89.5	
No, but would like to	1.2	2.7	2.4	1.6	2.0	
Yes, in the past	4.7	3.5	3.9	3.7	4.0	
Yes, belong now	3.0	3.9	6.0	3.5	4.1	
Yes, but would like to get out	0.4	0.6	0.3	0.7	0.5	
N of Valid	1116	1018	947	762	3843	
N of Miss	48	42	32	17	139	

Table 105: If you have ever belonged to a gang, did that gang have a name?

Response	6	8	10	12	Total
No	10.4	5.6	6.7	9.0	7.9
Yes	6.8	8.3	10.2	7.1	8.1
I have never belonged to a gang	82.9	86.0	83.1	83.9	84.0
N of Valid	1110	1009	951	757	3827
N of Miss	54	51	28	22	155

Table 106: You're looking at CD's in a music store with a friend. You look up and see her slip a CD under her coat. She smiles and says 'Which one do you want? Go ahead, take it while nobody's around.' There is nobody in sight, no employees and no other customers. What would you do now?

Response	6	8	10	12	Total
Ignore her	13.2	17.0	19.9	21.7	17.6
Grab a CD and leave the store	2.7	6.5	10.8	10.1	7.2
Tell her to put the CD back	67.2	46.7	36.7	30.3	46.9
Act like it is a joke, and ask her to put	16.9	29.8	32.5	37.9	28.3
the CD back					
N of Valid	1107	1000	950	760	3817
N of Miss	57	60	29	19	165

Table 107: You are visiting another part of town, and you don't know any of the people your age there. You are walking down the street, and some teenager you don't know is walking toward you. He is about your size, and as he is about to pass you, he deliberately bumps into you and you almost lose your balance. What would you say or do?

Response	6	8	10	12	Total
Push the person back	17.9	20.1	20.1	14.7	18.4
Say 'Excuse me' and keep on walking	49.5	39.3	40.1	42.8	43.1
Say 'Watch where you are going' and	28.7	30.9	27.7	30.3	29.3
keep on walking					
Swear at the person and walk away	3.9	9.8	12.1	12.2	9.1
N of Valid	1104	991	945	760	3800
N of Miss	60	69	34	19	182

Table 108: You are at a party at someone's house, and one of your friends offers you a drink containing alcohol. What would you say or do?

Response	6	8	10	12	Total
Drink it	4.2	20.7	39.3	45.4	25.5
Tell your friend, 'No thanks, I don't drink'	49.0	34.3	24.2	20.9	33.4
and suggest that you and your friend go					
and do something else					
Just say, 'No thanks' and walk away	31.2	30.9	28.6	28.9	30.0
Make up a good excuse, tell your friend	15.6	14.1	7.9	4.7	11.1
you had something else to do, and leave					
N of Valid	1101	994	949	760	3804
N of Miss	63	66	30	19	178

Table 109: It's 8:00 on a weeknight and you are about to go over to a friend's home when your mother asks you where you are going. You say 'Oh, just going to go hang out with some friends.' She says, 'No, you'll just get into trouble if you go out. Stay home tonight.' What would you do now?

Response	6	8	10	12	Total	
Leave the house anyway	3.1	5.9	7.1	5.5	5.3	
Explain what you are going to do with	48.1	65.3	67.4	73.1	62.4	
your friends, tell her when you will get						
home, and ask if you can go out						
Not say anything and start watching TV	44.2	21.6	16.1	12.7	25.0	
Get into an argument with her	4.6	7.3	9.4	8.7	7.3	
N of Valid	1102	993	946	757	3798	
N of Miss	62	67	33	22	184	

Table 110: How often do you attend religious services or activities?

Response	6	8	10	12	Total	
Never	12.8	8.7	9.9	8.1	10.1	
Rarely	16.9	18.3	20.7	25.7	20.0	
1-2 Times a Month	12.3	13.4	13.2	15.6	13.5	
About Once a Week or More	58.1	59.6	56.2	50.5	56.5	
N of Valid	1090	987	951	762	3790	
N of Miss	74	73	28	17	192	

Table 111: I do the opposite of what people tell me, just to get them mad.

Response	6	8	10	12	Total
Very False	55.7	38.9	31.7	40.8	42.4
Somewhat False	21.4	28.5	27.9	32.4	27.1
Somewhat True	18.2	28.3	36.0	24.5	26.5
Very True	4.7	4.3	4.3	2.4	4.0
N of Valid	1096	982	949	760	3787
N of Miss	68	78	30	19	195

Table 112: I like to see how much I can get away with.

Response	6	8	10	12	Total
Very False	59.5	39.7	29.6	32.2	41.4
Somewhat False	19.5	25.8	24.6	25.0	23.5
Somewhat True	14.9	25.4	33.5	34.9	26.3
Very True	6.1	9.2	12.3	7.9	8.8
N of Valid	1090	986	945	763	3784
N of Miss	74	74	34	16	198

Table 113: I ignore rules that get in my way.

Response	6	8	10	12	Total	
Very False	67.1	44.7	34.0	40.3	47.6	
Somewhat False	17.2	28.0	31.4	30.2	26.1	
Somewhat True	11.3	20.4	27.9	24.7	20.5	
Very True	4.4	6.9	6.7	4.8	5.7	
N of Valid	1084	980	936	756	3756	
N of Miss	80	80	43	23	226	

Table 114: I think sometimes it's okay to cheat at school.

Response	6	8	10	12	Total
NO!	70.4	31.6	18.6	14.0	36.1
no	20.4	35.3	31.4	30.8	29.1
yes	8.0	27.0	39.6	46.5	28.5
YES!	1.2	6.1	10.4	8.7	6.2
N of Valid	1108	995	946	763	38
N of Miss	56	65	33	16	1

Table 115: It is important to think before you act.

Response	6	8	10	12	Total
NO!	3.2	2.7	1.4	1.6	2.3
no	3.4	5.0	4.8	2.1	3.9
yes	20.3	33.3	34.9	34.3	30.1
YES!	73.1	58.9	59.0	62.1	63.7
N of Valid	1109	991	944	762	3806
N of Miss	55	69	35	17	176

Table 116: Sometimes I think that life is not worth it.

Response	6	8	10	12	Total	
NO!	60.0	51.2	44.1	51.2	52.0	
no	18.2	20.5	23.7	25.6	21.7	
yes	13.3	19.1	23.3	17.9	18.2	
YES!	8.6	9.1	8.9	5.3	8.1	
N of Valid	1084	984	934	761	3763	
N of Miss	80	76	45	18	219	

Table 117: At times I think I am no good at all.

Response	6	8	10	12	Total
NO!	39.5	38.5	34.4	41.0	38.3
no	20.7	25.1	24.5	25.2	23.7
yes	27.1	25.4	31.1	28.6	27.9
YES!	12.8	11.1	9.9	5.3	10.1
N of Valid	1079	986	935	759	3759
N of Miss	85	74	44	20	223

Table 118: All in all, I am inclined to think that I am a failure.

Response	6	8	10	12	Total	
NO!	62.0	54.8	51.3	56.5	56.3	
no	23.9	27.3	29.1	29.5	27.2	
yes	9.8	12.3	14.5	11.2	11.9	
YES!	4.3	5.6	5.1	2.8	4.5	
N of Valid	1069	978	930	756	3733	
N of Miss	95	82	49	23	249	

Table 119: In the past year, have you felt depressed or sad MOST days, even if you felt okay sometimes?

Response	6	8	10	12	Total	
NO!	26.3	26.9	23.6	29.2	26.4	
no	20.1	25.0	20.5	22.0	21.8	
yes	32.3	28.5	32.8	32.5	31.5	
YES!	21.3	19.6	23.2	16.3	20.3	
N of Valid	1090	985	937	760	3772	
N of Miss	74	75	42	19	210	

Table 120: It is all right to beat up people if they start the fight.

Response	6	8	10	12	Total	
NO! 4	16.6	24.7	19.4	20.7	29.0	
no 1	16.3	18.5	17.8	17.0	17.4	
yes 1	L9.5	28.7	25.0	31.2	25.6	
YES! 1	17.6	28.0	37.8	31.1	28.0	
N of Valid	097	982	932	759	3770	
N of Miss	67	78	47	20	212	

Table 121: I think it is okay to take something without asking if you can get away with it.

Response	5 8	10	12	Total	
NO! 79.	L 63.5	57.7	58.6	65.6	
no 16.	28.8	32.9	34.6	27.3	
yes 2.	3 5.5	7.3	5.9	5.2	
YES! 1.	3 2.1	2.1	0.9	1.8	
N of Valid 109	3 981	934	760	3773	
N of Miss 6	5 79	45	19	209	

Table 122: Sometimes we don't know what we will do as adults, but we may have an idea. Please answer how true these statements may be for you. WHEN I AM AN ADULT I WILL: smoke cigarettes.

Response	6	8	10	12	Total	
NO!	84.2	76.6	71.0	68.1	75.7	
no	12.2	16.8	17.7	18.5	16.0	
yes	2.8	4.9	7.5	8.4	5.6	
YES!	0.8	1.7	3.8	5.0	2.6	
N of Valid	1093	987	932	758	3770	
N of Miss	71	73	47	21	212	

Table 123: Sometimes we don't know what we will do as adults, but we may have an idea. Please answer how true these statements may be for you. WHEN I AM AN ADULT I WILL: drink beer, wine, or liquor.

Response	6	8	10	12	Total	
NO!	69.1	43.4	28.3	24.7	43.4	
no	14.5	18.4	18.5	15.4	16.7	
yes	13.5	29.7	39.4	41.3	29.7	
YES!	2.9	8.5	13.8	18.6	10.2	
N of Valid	1091	982	929	758	3760	
N of Miss	73	78	50	21	222	

Table 124: Sometimes we don't know what we will do as adults, but we may have an idea. Please answer how true these statements may be for you. WHEN I AM AN ADULT I WILL: smoke marijuana.

Response	6	8	10	12	Total	
NO!	93.9	86.1	73.2	71.8	82.3	
no	4.5	8.9	14.5	15.6	10.3	
yes	1.2	3.6	7.5	8.6	4.9	
YES!	0.5	1.5	4.7	4.1	2.5	
N of Valid	1090	983	930	758	3761	
N of Miss	74	77	49	21	221	

Table 125: Sometimes we don't know what we will do as adults, but we may have an idea. Please answer how true these statements may be for you. WHEN I AM AN ADULT I WILL: use LSD, cocaine, amphetamines or another illegal drug.

Response	6	8	10	12	Total
NO!	95.7	93.8	92.2	92.4	93.7
no	3.6	5.9	6.4	6.1	5.4
yes	0.4	0.3	1.1	1.2	0.7
YES!	0.4	0.0	0.3	0.4	0.3
N of Valid	1093	983	932	759	3767
N of Miss	71	77	47	20	215

Table 126: How much do you think people risk harming themselves (physically or in other ways) if they: smoked one or more packs of cigarettes per day?

Response	6	8	10	12	Total		
No risk	14.9	7.6	5.0	3.8	8.3		
Slight risk	6.4	8.0	7.8	5.9	7.0		
Moderate risk	14.2	19.7	19.7	19.3	18.0		
Great risk	64.5	64.7	67.6	70.9	66.6		
N of Valid	1083	978	928	757	3746		
N of Miss	81	82	51	22	236		

Table 127: How much do you think people risk harming themselves (physically or in other ways) if they: try marijuana once or twice?

Response	6	8	10	12	Total			
No risk	15.6	12.6	17.8	22.8	16.8			
Slight risk	15.6	19.2	29.8	31.7	23.3			
Moderate risk	25.3	27.1	22.8	18.8	23.8			
Great risk	43.5	41.1	29.6	26.8	36.0			
N of Valid	1083	974	926	755	3738			
N of Miss	81	86	53	24	244			

Table 128: How much do you think people risk harming themselves (physically or in other ways) if they: smoke marijuana regularly?

Response	6	8	10	12	Total	
No risk	15.4	8.5	9.4	8.0	10.6	
Slight risk	4.0	5.1	10.5	15.3	8.2	
Moderate risk	9.1	12.3	18.3	21.3	14.7	
Great risk	71.5	74.1	61.8	55.4	66.5	
N of Valid	1046	949	903	737	3635	
N of Miss	118	111	76	42	347	

Table 129: How much do you think people risk harming themselves (physically or in other ways) if they: take one or two drinks of an alcoholic beverage (beer, wine, liquor) nearly every day?

Response	6	8	10	12	Total	
No risk	17.1	13.0	12.4	11.1	13.6	
Slight risk	17.0	23.6	25.6	25.1	22.5	
Moderate risk	25.2	29.7	30.3	31.6	28.9	
Great risk	40.7	33.7	31.7	32.1	34.9	
N of Valid	1082	970	921	756	3729	
N of Miss	82	90	58	23	253	

Table 130: How much do you think people risk harming themselves (physically or in other ways) if they: have five or more drinks once or twice each weekend?

Response	6	8	10	12	Total	
No risk	17.3	8.8	8.3	8.0	11.0	
Slight risk	9.3	13.6	14.2	17.3	13.2	1
Moderate risk	19.7	25.9	28.2	29.7	25.5	
Great risk	53.6	51.6	49.3	45.0	50.3	
N of Valid	1084	972	925	758	3739	
N of Miss	80	88	54	21	243	

Table 131: On how many occasions have you had alcoholic beverages (beer, wine or hard liquor) to drink in your lifetime - more than just a few sips?

Response	6	8	10	12	Total		
0	80.7	58.8	34.0	27.5	52.7		
1-2	12.6	17.0	19.1	12.7	15.4		
3-5	2.7	8.6	13.9	13.6	9.2		
6-9	2.1	6.0	7.7	8.7	5.8		
10-19	1.2	4.7	9.2	10.4	5.9		
20-39	0.2	2.1	5.9	10.4	4.2		
40+	0.5	2.8	10.2	16.5	6.8		
N of Valid	1091	963	927	756	3737		
N of Miss	73	97	52	23	245		

Table 132: On how many occasions have you had beer, wine or hard liquor to drink during the past 30 days?

Response	6	8	10	12	Total
0	95.1	84.6	68.9	61.8	79.2
1-2	3.7	9.6	15.9	16.9	10.9
3-5	0.8	3.2	7.5	7.7	4.5
6-9	0.2	1.3	4.4	7.2	2.9
10-19	0.1	0.7	2.1	3.9	1.
20-39	0.0	0.3	8.0	0.5	C
40+	0.1	0.3	0.5	2.0	
N of Valid	1091	960	925	751	***
N of Miss	73	100	54	28	

Table 133: On how many occasions have you used marijuana (grass, pot) or hashish (hash, hash oil) in your lifetime?

Response	6	8	10	12	Total
0	98.3	91.7	74.0	64.6	83.8
1-2	1.3	3.6	8.9	9.0	5.3
3-5	0.1	1.3	4.5	5.3	2.5
6-9	0.2	0.6	2.6	3.7	1.6
10-19	0.2	1.1	2.4	4.7	1.9
20-39	0.0	0.6	1.7	2.9	1.:
40+	0.0	1.0	5.9	9.7	3.
N of Valid	1088	960	915	752	37
N of Miss	76	100	64	27	

Table 134: On how many occasions have you used marijuana (grass, pot) or hashish (hash, hash oil) during the past 30 days?

Response	6	8	10	12	Total
0	99.4	96.6	88.5	84.7	93.0
1-2	0.6	1.2	4.2	5.5	2.
3-5	0.0	0.9	3.0	2.9	
6-9	0.0	0.6	1.1	1.5	
10-19	0.0	0.1	0.8	1.7	
20-39	0.0	0.2	0.9	1.1	
40+	0.0	0.3	1.5	2.7	
N of Valid	1086	963	921	752	I
N of Miss	78	97	58	27	I

Table 135: On how many occasions have you used LSD or other psychedelics in your lifetime?

Response	6	8	10	12	Total
0	99.7	99.5	98.4	98.0	99.0
1-2	0.3	0.2	0.7	1.1	0.5
3-5	0.0	0.1	0.4	0.4	0.2
6-9	0.0	0.0	0.3	0.3	0.1
10-19	0.0	0.0	0.1	0.1	0.1
20-39	0.0	0.1	0.1	0.0	0.
40+	0.0	0.1	0.0	0.1	0
N of Valid	1088	961	922	755	37
N of Miss	76	99	57	24	2

Table 136: On how many occasions have you used LSD or other psychedelics during the past 30 days?

Response	6	8	10	12	Total
0	100.0	99.7	99.5	99.2	99.6
1-2	0.0	0.2	0.3	0.5	C
3-5	0.0	0.1	0.0	0.0	
6-9	0.0	0.0	0.2	0.3	
10-19	0.0	0.0	0.0	0.0	I
20-39	0.0	0.0	0.0	0.0	
40+	0.0	0.0	0.0	0.0	
N of Valid	1091	961	924	756	
N of Miss	73	99	55	23	

Table 137: On how many occasions have you used cocaine or crack in your lifetime?

Response	6	8	10	12	Total
0	99.6	98.9	98.0	96.6	98.4
1-2	0.3	0.7	1.5	1.1	0.9
3-5	0.1	0.0	0.2	0.5	0.2
6-9	0.0	0.1	0.0	0.4	0.3
10-19	0.0	0.1	0.1	8.0	0.
20-39	0.0	0.0	0.0	0.4	(
40+	0.0	0.2	0.1	0.3	
N of Valid	1088	961	923	757	
N of Miss	76	99	56	22	

Table 138: On how many occasions have you used cocaine or crack during the past 30 days?

Response	6	8	10	12	Total
0	99.7	99.4	99.9	98.7	99.5
1-2	0.3	0.3	0.0	0.7	0.3
3-5	0.0	0.2	0.1	0.4	0.2
6-9	0.0	0.1	0.0	0.3	0.1
10-19	0.0	0.0	0.0	0.0	0.0
20-39	0.0	0.0	0.0	0.0	0.0
40+	0.0	0.0	0.0	0.0	0.0
N of Valid	1086	959	922	756	3723
N of Miss	78	101	57	23	259

Table 139: On how many occasions have you sniffed glue, breathed the contents of an aerosol spray can, or inhaled other gases or sprays, in order to get high in your lifetime?

Response	6	8	10	12	Total	
0 93	1.2	86.7	86.3	90.3	88.6	
1-2	5.1	8.6	7.9	5.7	6.8	
3-5	1.4	2.1	2.1	1.3	1.7	
6-9	0.7	1.1	1.2	1.2	1.0	
10-19	0.4	0.4	1.2	0.7	0.6	
20-39	0.6	0.1	0.3	0.5	0.4	
40+	0.7	0.9	1.0	0.3	0.8	
N of Valid	086	961	923	756	3726	
N of Miss	78	99	56	23	256	

Table 140: On how many occasions have you sniffed glue, breathed the contents of an aerosol spray can, or inhaled other gases or sprays, in order to get high during the past 30 days?

Response	6	8	10	12	Total
0	95.2	94.8	96.2	98.4	96.0
1-2	3.5	3.6	2.4	0.9	2.7
3-5	0.7	1.1	0.7	0.3	0.7
6-9	0.2	0.4	0.2	0.3	0.3
10-19	0.1	0.0	0.1	0.1	0.1
20-39	0.1	0.0	0.0	0.0	0.
40+	0.2	0.0	0.4	0.0	0.
N of Valid	1083	960	923	754	372
N of Miss	81	100	56	25	2

Table 141: On how many occasions have you used phenoxydine (pox, px, breeze) in your lifetime?

Response	6	8	10	12	Total
0	100.0	100.0	100.0	100.0	100.0
1-2	0.0	0.0	0.0	0.0	0.0
3-5	0.0	0.0	0.0	0.0	0.0
6-9	0.0	0.0	0.0	0.0	0.0
10-19	0.0	0.0	0.0	0.0	0.0
20-39	0.0	0.0	0.0	0.0	0.0
40+	0.0	0.0	0.0	0.0	0.0
N of Valid	1077	958	921	755	3711
N of Miss	87	102	58	24	271

Table 142: On how many occasions have you used phenoxydine (pox, px, breeze) during the past 30 days?

Response	6	8	10	12	Total
0	100.0	100.0	100.0	100.0	100.0
1-2	0.0	0.0	0.0	0.0	0.0
3-5	0.0	0.0	0.0	0.0	0.0
6-9	0.0	0.0	0.0	0.0	0.0
10-19	0.0	0.0	0.0	0.0	0.0
20-39	0.0	0.0	0.0	0.0	0.0
40+	0.0	0.0	0.0	0.0	0.0
N of Valid	1076	955	919	753	3703
N of Miss	88	105	60	26	279

Table 143: On how many occasions have you used sedatives (tranquilizers, such as Valium or Xanax, barbiturates, or sleeping pills) without a doctor telling you to take them, in your lifetime?

Response	6	8	10	12	Total
0	94.7	91.5	83.2	84.6	89.0
1-2	3.3	4.0	5.5	3.7	4.1
3-5	0.7	1.7	4.5	3.4	2.4
6-9	0.3	0.9	1.7	2.0	1.2
10-19	0.2	0.3	2.0	1.6	0.9
20-39	0.2	0.5	8.0	2.3	0.8
40+	0.6	1.0	2.4	2.4	1.5
N of Valid	1084	957	921	754	3716
N of Miss	80	103	58	25	266

Table 144: On how many occasions have you used sedatives (tranquilizers, such as Valium or Xanax, barbiturates, or sleeping pills) without a doctor telling you to take them, during the past 30 days?

Response	6	8	10	12	Total
0	97.6	95.5	92.6	93.4	95.0
1-2	1.3	2.5	3.3	2.5	2.3
3-5	0.5	0.9	1.7	1.6	1.1
6-9	0.2	0.5	1.1	1.2	0.7
10-19	0.1	0.2	0.9	1.1	0.5
20-39	0.1	0.2	0.2	0.3	0.
40+	0.3	0.1	0.2	0.0	
N of Valid	1082	956	920	753	(1)
N of Miss	82	104	59	26	:

Table 145: On how many occasions have you used Methamphetamines (meth, speed, crank, crystal meth) in your lifetime?

Response	6	8	10	12	Total
0	99.6	99.3	99.0	98.3	99.1
1-2	0.1	0.4	0.7	1.1	0.5
3-5	0.1	0.1	0.2	0.3	0.2
6-9	0.1	0.1	0.0	0.0	0.1
10-19	0.1	0.0	0.1	0.0	0.1
20-39	0.0	0.0	0.0	0.3	0.1
40+	0.0	0.1	0.0	0.1	0.1
N of Valid	1083	959	922	753	3717
N of Miss	81	101	57	26	265

Table 146: On how many occasions have you used Methamphetamines (meth, speed, crank, crystal meth) in the past 30 days?

Response	6	8	10	12	Total
0	99.8	99.6	99.6	99.5	99.6
1-2	0.1	0.2	0.2	0.0	C
3-5	0.0	0.1	0.2	0.3	
6-9	0.0	0.1	0.0	0.0	
10-19	0.1	0.0	0.0	0.0	
20-39	0.0	0.0	0.0	0.1	
40+	0.0	0.0	0.0	0.1	
N of Valid	1078	959	921	754	ľ
N of Miss	86	101	58	25	

Table 147: On how many occasions have you used stimulants, other than Methamphetamines (such as amphetamines, Ritalin or Dexedrine) without a doctor telling you to take them, in your lifetime?

Response	6	8	10	12	Total	
0	99.2	99.1	95.2	94.0	97.1	
1-2	0.5	0.5	1.7	1.6	1.0	
3-5	0.2	0.2	1.2	1.2	0.6	
6-9	0.0	0.0	0.2	1.5	0.4	
10-19	0.1	0.1	0.3	0.7	0.3	
20-39	0.1	0.0	0.2	0.1	0.1	
40+	0.0	0.1	1.1	0.9	0.5	
N of Valid	1082	958	920	752	3712	
N of Miss	82	102	59	27	270	

Table 148: On how many occasions have you used stimulants, other than Methamphetamines (such as amphetamines, Ritalin or Dexedrine) without a doctor telling you to take them, during the past 30 days?

Response	6	8	10	12	Total
0	99.9	99.5	98.6	97.9	99.1
1-2	0.0	0.3	0.5	1.3	0.5
3-5	0.1	0.1	0.1	0.4	0.2
6-9	0.0	0.0	0.4	0.1	0.1
10-19	0.0	0.0	0.1	0.1	0.1
20-39	0.0	0.1	0.2	0.1	0.1
40+	0.0	0.0	0.0	0.0	0.0
N of Valid	1081	955	921	752	3709
N of Miss	83	105	58	27	273

Table 149: On how many occasions have you used heroin or other opiates in your lifetime?

Response	6	8	10	12	Total
0	99.7	99.5	99.3	98.4	99.3
1-2	0.2	0.2	0.3	0.4	0.3
3-5	0.0	0.0	0.2	0.3	0.1
6-9	0.0	0.0	0.0	0.4	0.1
10-19	0.1	0.1	0.0	0.0	0.1
20-39	0.0	0.0	0.1	0.3	0.1
40+	0.0	0.2	0.0	0.3	0.1
N of Valid	1074	955	921	753	3703
N of Miss	90	105	58	26	279

Table 150: On how many occasions have you used heroin or other opiates during the past 30 days?

Response	6	8	10	12	Total
0	99.9	99.7	99.7	99.5	99.7
1-2	0.1	0.1	0.2	0.3	0.2
3-5	0.0	0.1	0.0	0.1	0.
6-9	0.0	0.0	0.0	0.1	0.0
10-19	0.0	0.1	0.1	0.0	0.
20-39	0.0	0.0	0.0	0.0	
40+	0.0	0.0	0.0	0.0	
N of Valid	1073	955	920	752	3
N of Miss	91	105	59	27	2

Table 151: On how many occasions have you used MDMA ('X', 'E', or ecstasy) in your lifetime?

Response	6	8	10	12	Total
0	99.8	99.4	97.0	96.5	98.3
1-2	0.2	0.5	1.4	1.7	0.9
3-5	0.0	0.1	0.4	1.1	0.4
6-9	0.0	0.0	0.3	0.3	0.1
10-19	0.0	0.0	0.4	0.3	0.2
20-39	0.0	0.0	0.0	0.0	0.
40+	0.0	0.0	0.4	0.1	0.
N of Valid	1067	955	921	752	369
N of Miss	97	105	58	27	28

Table 152: On how many occasions have you used MDMA ('X', 'E', or ecstasy) during the past 30 days?

Response	6	8	10	12	Total
0	100.0	99.2	99.0	99.2	99.4
1-2	0.0	0.7	0.3	0.7	0.4
3-5	0.0	0.1	0.3	0.0	0.1
6-9	0.0	0.0	0.2	0.0	0.1
10-19	0.0	0.0	0.1	0.1	0.1
20-39	0.0	0.0	0.0	0.0	0.
40+	0.0	0.0	0.0	0.0	
N of Valid	1066	951	916	752	
N of Miss	98	109	63	27	

Table 153: On how many occasions have you taken prescription drugs (such as Valium, Xanax, Ritalin, Adderall, OxyContin, Darvocet, or sleeping pills) on your own-that is, without a doctor telling you to take them in your lifetime?

Response	6	8	10	12	Total
0	95.0	89.8	83.0	80.2	87.7
1-2	2.4	5.5	5.2	6.3	4.7
3-5	0.8	1.7	3.7	3.7	2.3
6-9	0.4	1.4	2.1	2.7	1.5
10-19	0.7	0.6	1.8	1.9	1.2
20-39	0.1	0.1	1.3	1.5	0.7
40+	0.6	0.9	2.9	3.9	1.9
N of Valid	1077	954	921	752	370
N of Miss	87	106	58	27	27

Table 154: On how many occasions have you taken prescription drugs (such as Valium, Xanax, Ritalin, Adderall, OxyContin, Darvocet, or sleeping pills) on your own-that is, without a doctor telling you to take them during the past 30 days?

Response 6	8	10	12	Total
0 97.5	95.1	91.7	90.2	94.0
1-2 1.3	2.9	3.9	5.3	3.2
3-5 0.5	0.8	2.0	1.5	1.1
6-9 0.4	0.6	1.3	1.6	0.9
10-19 0.2	0.1	0.4	0.8	0.4
20-39 0.1	0.4	0.4	0.3	0.3
40+ 0.1	0.0	0.2	0.4	0.2
N of Valid 1077	954	921	754	3706
N of Miss 87	106	58	25	276

Table 155: On how many occasions have you taken non-prescription medicines such as diet pills (for example, Dietac, Dexatrim or Prolamine), stay-awake pills (for example No-Doz, Vivarin, or Wake), or cough or cold medicines (robos, DXM, etc.) to get high in your lifetime?

Response	6	8	10	12	Total
0	97.8	94.2	88.3	89.6	92.9
1-2	1.0	2.2	4.7	3.2	2.7
3-5	0.5	1.2	1.8	1.5	1.2
6-9	0.4	0.7	1.4	2.9	1.2
10-19	0.1	0.4	1.1	0.7	0.5
20-39	0.1	0.3	0.9	0.7	0.
40+	0.2	0.9	1.8	1.5	1
N of Valid	1078	956	920	753	370
N of Miss	86	104	59	26	27

Table 156: On how many occasions have you taken non-prescription medicines such as diet pills (for example, Dietac, Dexatrim or Prolamine), stay-awake pills (for example No-Doz, Vivarin, or Wake), or cough or cold medicines (robos, DXM, etc.) to get high during the past 30 days?

Response	6	8	10	12	Total
0	99.3	97.0	94.9	95.7	96.9
1-2	0.3	1.5	2.5	2.7	1.6
3-5	0.1	0.7	1.2	0.7	0.6
6-9	0.2	0.5	0.9	0.7	0.5
10-19	0.0	0.2	0.3	0.1	0.2
20-39	0.0	0.1	0.0	0.1	0.1
40+	0.1	0.0	0.2	0.0	0.1
N of Valid	1074	956	918	752	3700
N of Miss	90	104	61	27	282

Table 157: On how many occasions have you been drunk or very high from drinking alcoholic beverages during the past 30 days?

Response	6	8	10	12	Total
0	98.0	91.1	79.9	74.8	87.0
1-2	1.2	5.0	9.1	11.8	6.3
3-5	0.7	2.3	5.4	5.8	3.3
6-9	0.1	0.7	2.2	3.6	1.5
10-19	0.0	0.5	1.8	1.6	0.9
20-39	0.0	0.1	0.7	8.0	0
40+	0.0	0.2	0.9	1.6	
N of Valid	1079	951	920	754	
N of Miss	85	109	59	25	

Table 158: Think back over the last two weeks. How many times have you had five or more alcoholic drinks in a row?

Response	6	8	10	12	Total
None	96.8	89.8	80.6	76.3	86.8
Once	1.9	5.3	7.1	7.2	5.1
Twice	0.6	2.1	5.9	6.4	3.5
3-5 times	0.6	1.6	3.2	6.8	2.7
6-9 times	0.1	0.4	1.4	1.6	0.8
10 or more times	0.1	0.8	1.8	1.9	1.1
N of Valid	1072	947	914	754	3687
N of Miss	92	113	65	25	295

Table 159: Have you ever used smokeless tobacco (chew, snuff, plug, dipping tobacco, or chewing tobacco)?

Response	6	8	10	12	Total
Never	94.6	87.3	82.0	78.4	86.3
Once or Twice	4.0	7.5	9.4	10.5	7.6
Once in a while but not regularly	0.8	2.2	2.6	4.1	2.3
Regularly in the past	0.5	1.3	2.1	3.1	1.6
Regularly now	0.1	1.7	3.8	4.0	2.2
N of Valid	1069	946	912	754	3681
N of Miss	95	114	67	25	301

Table 160: How often have you taken smokeless tobacco during the past 30 days?

Response	6	8	10	12	Total
Not at all	98.6	96.3	91.9	92.3	95.0
Once or twice	0.8	2.0	3.1	2.4	2.0
Once or twice per week	0.2	0.4	1.2	0.7	0.6
Three to five times per week	0.1	0.2	0.6	0.7	0.4
About once a day	0.2	0.5	1.0	0.5	0.5
More than once a day	0.1	0.5	2.3	3.4	1.4
N of Valid	1066	943	909	754	3672
N of Miss	98	117	70	25	310

Table 161: Have you ever smoked cigarettes?

Response	6	8	10	12	Total	
Never	88.9	76.5	58.8	54.8	71.2	
Once or Twice	8.9	15.4	19.2	17.4	14.9	
Once in a while but not regularly	0.8	4.7	9.7	12.4	6.4	
Regularly in the past	0.9	2.3	5.4	5.2	3.3	
Regularly now	0.4	1.2	6.9	10.2	4.2	
N of Valid	1063	943	910	752	3668	
N of Miss	101	117	69	27	314	

Table 162: How frequently have you smoked cigarettes during the past 30 days?

Response	6	8	10	12	Total
Not at all	98.0	93.3	85.1	78.9	89.7
Less than one cigarette per day	1.2	4.7	6.1	8.3	4.8
One to five cigarettes per day	0.6	1.4	4.8	6.6	3.1
About one-half pack per day	0.2	0.2	1.8	3.9	1.3
About one pack per day	0.0	0.4	1.1	1.3	0.7
About one and one-half packs per day	0.0	0.0	8.0	0.7	0.3
Two packs or more per day	0.0	0.0	0.3	0.4	0.2
N of Valid	1065	943	911	748	3667
N of Miss	99	117	68	31	315

Table 163: During the last month, about how many marijuana cigarettes, or the equivalent, did you smoke a day, on the average?

Response	6	8	10	12	Total
None	98.4	94.1	86.1	86.5	91.8
Less than 1 a day	0.9	2.8	5.8	6.0	3.7
1 a day	0.6	1.5	2.2	2.0	1.5
2-3 a day	0.0	0.6	3.5	2.9	1.6
4-6 a day	0.1	0.6	1.1	1.6	0.8
7-10 a day	0.0	0.2	0.4	0.3	0.:
11 or more a day	0.0	0.1	0.8	0.7	0
N of Valid	1068	939	909	748	30
N of Miss	96	121	70	31	

Table 164: If you drank alcohol (not just a sip or taste) in the past year, how did you usually get it?

Response	6	8	10	12	Total	
I did not drink alcohol in the past year	89.1	72.9	50.3	39.7	65.3	
I bought it myself with a fake ID	0.1	0.3	0.2	0.7	0.3	
I bought it myself without a fake ID	0.1	0.1	0.7	4.7	1.2	
I got it from someone I know age 21 or	1.7	5.3	17.4	23.7	11.0	
older						
I got it from someone I know under age	0.4	3.0	7.0	9.5	4.5	
21						
I got it from my brother or sister	0.6	1.3	2.5	1.7	1.5	
I got it from home with my parents' per-	2.6	6.5	5.0	5.8	4.8	
mission						
I got it from home without my parents'	1.0	2.9	2.7	1.1	1.9	
permission						
I got it from another relative	1.1	3.4	4.5	3.7	3.1	
A stranger bought it for me	0.0	0.0	1.0	1.7	0.6	
I took it from a store or shop	0.0	0.0	0.1	0.1	0.1	
Other	3.3	4.4	8.6	7.7	5.8	
N of Valid	1046	911	886	726	3569	
N of Miss	118	149	93	53	413	

Table 165: If you drank alcohol (not just a sip or taste) in the past year, where did you usually drink it?

Response	6	8	10	12	Total
I did not drink alcohol in the past year	89.5	73.1	49.8	40.9	65.6
at my home	6.0	12.2	14.5	11.4	10.8
at someone else's home	3.0	10.2	27.4	35.3	17.4
at an open area like a park, beach, field,	0.7	2.0	3.3	4.9	2.5
back road, woods, or a street corner					
at a sporting event or concert	0.1	0.7	0.8	0.6	0.5
at a restaurant, bar, or a nightclub	0.2	0.7	1.4	1.4	0.9
at an empty building or a construction	0.1	0.0	0.1	0.1	0.1
site					
at a hotel/motel	0.1	0.6	8.0	1.8	0.7
in a car	0.2	0.6	1.8	3.2	1.3
at school	0.2	0.1	0.1	0.4	0.2
N of Valid	1036	902	876	712	352
N of Miss	128	158	103	67	45

Table 166: If you smoked cigarettes (not just a puff or drag) in the past year, how did you usually get them?

Response	6	8	10	12	Total
I did not smoke cigarettes in the past year	93.8	87.8	74.2	68.4	82.2
I bought them myself with a fake ID	0.2	0.0	0.1	0.0	0.1
I bought them myself without a fake ID	0.1	0.0	0.9	6.6	1.6
I got them from someone I know age 18 or older	1.2	3.5	9.1	12.7	6.
I got them from someone I know under age 18	0.2	2.0	4.1	2.8	
I got them from my brother or sister	0.4	0.5	1.7	0.4	
I got them from home with my parents' permission	0.2	0.8	1.7	1.1	
I got them from home without my parents' permission	0.9	1.9	1.9	0.5	
I got them from another relative	8.0	2.0	0.9	0.8	
A stranger bought them for me	0.3	0.0	0.5	0.4	
I took them from a store or shop	0.0	0.0	0.3	0.0	
Other	2.0	1.6	4.6	6.1	
N of Valid	1046	916	887	738	I
N of Miss	118	144	92	41	

Table 167: If you smoked cigarettes (not just a puff or drag) in the past year, where did you usually smoke them?

Response	6	8	10	12	Total
I did not smoke cigarettes in the past year	95.4	86.6	76.9	70.6	83.5
at my home	1.4	3.4	6.9	8.5	4.7
at someone else's home	1.6	5.3	6.8	6.0	4.8
at an open area like a park, beach, field,	0.9	3.1	4.5	3.8	3.0
back road, woods, or a street corner					
at a sporting event or concert	0.0	0.5	0.2	0.3	0.3
at a restaurant, bar, or a nightclub	0.2	0.3	0.3	0.3	0.3
at an empty building or a construction	0.3	0.2	8.0	0.1	0.4
site					
at a hotel/motel	0.0	0.0	0.3	0.1	0.1
in a car	0.3	0.3	2.8	9.6	2.8
at school	0.0	0.1	0.3	0.5	0.2
N of Valid	1037	921	867	728	3553
N of Miss	127	139	112	51	429

Table 168: During the past 30 days, how many times did you ride in a car or other vehicle driven by someone who had been drinking alcohol?

Response	6	8	10	12	Total				
0 times	76.8	71.9	71.1	73.3	73.4				ļ
1 time	11.3	10.7	10.1	9.7	10.5				
2 or 3 times	4.7	8.9	10.2	9.4	8.1				
4 or 5 times	2.4	2.6	2.8	3.5	2.8				
6 or more times	4.7	5.9	5.8	4.2	5.2				
N of Valid	1062	929	899	744	3634				
N of Miss	102	131	80	35	348				

Table 169: During the past 30 days, how many times did you drive a car or other vehicle when you had been drinking alcohol?

Response	6	8	10	12	Total
I did not drive a car in the past 30 days	58.2	57.6	43.0	30.5	48.5
0 times	39.8	38.0	49.8	53.8	44.7
1 time	1.2	1.4	3.1	7.2	3.0
2 or 3 times	0.3	1.5	1.7	5.7	2.1
4 or 5 times	0.2	0.7	1.1	1.6	0
6 or more times	0.4	0.8	1.2	1.2	
N of Valid	1028	915	890	738	
N of Miss	136	145	89	41	

Table 170: How wrong would most adults (over 21) in your neighborhood think it is for kids your age: to use marijuana?

Response	6	8	10	12	Total
Very wrong	91.1	84.3	69.2	67.7	79.1
Wrong	4.0	9.1	16.1	15.9	10.8
A little bit wrong	2.5	3.4	9.5	11.4	6.3
Not wrong at all	2.4	3.2	5.3	5.0	3.8
N of Valid	1047	919	895	743	3604
N of Miss	117	141	84	36	378

Table 171: How wrong would most adults (over 21) in your neighborhood think it is for kids your age: to drink alcohol?

Response	6	8	10	12	Total	
Very wrong	81.5	64.3	49.3	43.5	61.3	
Wrong	9.2	19.0	21.8	23.4	17.8	
A little bit wrong	5.6	10.6	20.0	21.8	13.8	
Not wrong at all	3.6	6.0	8.8	11.4	7.1	
N of Valid	1045	914	894	740	3593	
N of Miss	119	146	85	39	389	

Table 172: How wrong would most adults (over 21) in your neighborhood think it is for kids your age: to smoke cigarettes?

Response	6	8	10	12	Total
Very wrong	83.5	72.0	54.4	44.6	65.3
Wrong	7.6	15.7	20.0	20.0	15.3
A little bit wrong	4.4	7.2	16.7	20.4	11.5
Not wrong at all	4.5	5.0	8.9	15.0	7.9
N of Valid 1	1046	912	896	740	3594
N of Miss	118	148	83	39	388

Table 173: How much do each of the following statements describe your neighborhood? crime and/or drug selling

Response	6	8	10	12	Total	
NO!	76.5	68.2	58.5	58.7	66.2	
no	11.5	16.6	19.3	22.4	17.0	
yes	7.4	11.3	14.1	12.3	11.1	
YES!	4.5	3.9	8.0	6.6	5.7	
N of Valid	1039	914	895	746	3594	
N of Miss	125	146	84	33	388	

Table 174: How much do each of the following statements describe your neighborhood? fights

Response	6	8	10	12	Total	
NO!	60.2	55.8	50.2	53.5	55.2	
no	13.4	18.9	21.0	25.2	19.1	
yes	15.0	16.2	19.1	14.7	16.3	
YES!	11.4	9.1	9.8	6.6	9.4	
N of Valid	1038	915	892	742	3587	
N of Miss	126	145	87	37	395	

Table 175: How much do each of the following statements describe your neighborhood? lots of empty or abandoned buildings

Response	6	8	10	12	Total
NO!	72.7	71.8	66.9	63.2	69.0
no	17.1	19.9	21.2	27.9	21.1
yes	6.4	5.9	8.4	5.4	6.6
YES!	3.9	2.4	3.5	3.5	
N of Valid	1035	914	891	741	
N of Miss	129	146	88	38	

Table 176: How much do each of the following statements describe your neighborhood? lots of graffiti

Response	6	8	10	12	Total	
NO!	80.3	77.1	74.9	74.8	77.0	
no	11.5	17.6	19.3	20.8	16.9	
yes	3.6	3.4	3.9	3.0	3.5	
YES!	4.6	2.0	1.9	1.5	2.6	
N of Valid	1021	911	891	742	3565	
N of Miss	143	149	88	37	417	

Table 177: If I had to move, I would miss the neighborhood I now live in.

Response	6	8	10	12	Total	
NO!	18.3	15.3	18.1	19.9	17.8	
no	9.1	13.6	16.5	19.3	14.2	
yes	22.2	27.8	30.4	35.0	28.3	
YES!	50.4	43.3	35.1	25.9	39.7	
N of Valid	1040	906	886	735	3567	
N of Miss	124	154	93	44	415	

Table 178: My neighbors notice when I am doing a good job and let me know about it.

Response	6	8	10	12	Total
NO!	35.8	35.8	36.3	37.5	36.3
no	26.0	33.8	36.5	36.4	32.7
yes	20.8	19.1	18.8	18.6	19.4
YES!	17.4	11.3	8.3	7.4	11.5
N of Valid	1032	905	881	725	3543
N of Miss	132	155	98	54	439

Table 179: I like my neighborhood.

Response	6	8	10	12	Total	
NO!	11.2	12.0	14.4	14.2	12.8	
no	7.1	11.5	11.0	13.2	10.5	
yes	30.7	35.9	42.3	48.8	38.6	
YES!	51.0	40.6	32.2	23.7	38.1	
N of Valid	1026	903	879	725	3533	
N of Miss	138	157	100	54	449	

Table 180: There are lots of adults in my neighborhood I could talk to about something important.

Response	6	8	10	12	Total	
NO!	24.4	26.7	31.7	30.8	28.1	
no	22.8	25.7	29.3	33.6	27.4	
yes	24.4	25.8	24.4	24.0	24.7	
YES!	28.4	21.9	14.6	11.7	19.9	
N of Valid	1021	896	874	721	3512	
N of Miss	143	164	105	58	470	

Table 181: I'd like to get out of my neighborhood.

Response 6	8	10	12	Total
NO! 52.9	43.5	32.0	24.8	39.5
no 21.1	29.9	33.3	35.3	29.3
yes 11.6	15.2	20.1	22.0	16.8
YES! 14.3	11.4	14.6	17.9	14.4
N of Valid 1022	894	871	726	3513
N of Miss 142	166	108	53	469

Table 182: There are people in my neighborhood who are proud of me when I do something well.

Response	6	8	10	12	Total	
NO!	22.4	23.1	25.9	25.6	24.1	
no	16.1	25.2	24.9	25.5	22.5	
yes	31.9	31.3	34.7	33.2	32.7	
YES!	29.7	20.5	14.4	15.7	20.6	
N of Valid	1014	885	872	722	3493	
N of Miss	150	175	107	57	489	

Table 183: There are people in my neighborhood who encourage me to do my best.

Response	6	8	10	12	Total	
NO!	19.9	21.0	23.9	25.2	22.3	
no	13.6	21.9	23.6	24.1	20.4	
yes	30.5	31.9	32.8	35.2	32.4	
YES!	36.0	25.2	19.7	15.4	25.0	
N of Valid	1022	886	867	721	3496	
N of Miss	142	174	112	58	486	

Table 184: I feel safe in my neighborhood.

Response	6	8	10	12	Total
NO!	13.7	11.4	11.0	9.4	11.5
no	11.1	11.7	11.8	11.6	11.5
yes	27.4	35.4	41.1	47.3	37.0
YES!	47.8	41.5	36.2	31.8	40.0
N of Valid	1025	887	876	727	3515
N of Miss	139	173	103	52	467

Table 185: Which of the following activities for people your age are available in your community? sports teams?

Response	6	8	10	12	Total	
No	18.1	17.3	19.5	20.6	18.7	
Yes	81.9	82.7	80.5	79.4	81.3	
N of Valid	1029	892	879	733	3533	
N of Miss	135	168	100	46	449	

Table 186: Which of the following activities for people your age are available in your community? scouting?

Response	6	8	10	12	Total	
No	44.2	50.6	54.4	49.6	49.5	
Yes	55.8	49.4	45.6	50.4	50.5	
N of Valid	995	878	862	724	3459	
N of Miss	169	182	117	55	523	

Table 187: Which of the following activities for people your age are available in your community? boys and girls clubs?

Response	6	8	10	12	Total
No	46.2	47.8	52.9	51.5	49.4
Yes	53.8	52.2	47.1	48.5	50.6
N of Valid	993	880	860	717	3450
N of Miss	171	180	119	62	532

Table 188: Which of the following activities for people your age are available in your community? 4-H clubs?

Response	6	8	10	12	Total	
No	57.7	57.8	63.7	55.7	58.8	
Yes	42.3	42.2	36.3	44.3	41.2	
N of Valid	976	867	857	713	3413	
N of Miss	188	193	122	66	569	

Table 189: Which of the following activities for people your age are available in your community? service clubs?

Response	6	8	10	12	Total	
No	57.8	54.1	52.3	44.1	52.6	
Yes	42.2	45.9	47.7	55.9	47.4	
N of Valid	975	859	853	710	3397	
N of Miss	189	201	126	69	585	

Table 190: If a kid smoked marijuana in your neighborhood would he or she be caught by the police?

Response	6	8	10	12	Total	
NO!	15.9	20.5	29.9	29.7	23.4	
no	17.3	33.3	42.4	48.5	34.0	
yes	23.4	24.6	15.9	14.4	20.0	
YES!	43.4	21.6	11.8	7.4	22.6	
N of Valid	1017	881	863	717	3478	
N of Miss	147	179	116	62	504	

Table 191: If a kid drank some beer, wine or hard liquor (for example, vodka, whiskey, or gin) in your neighborhood would he or she be caught by the police?

Response	8	10	12	Total	
NO! 20.!	26.6	36.6	33.3	28.7	
no 23.0	41.0	42.4	50.8	38.1	
yes 21.9	18.7	13.0	10.9	16.6	
YES! 34.6	13.7	8.0	4.9	16.6	
N of Valid 1016	877	861	714	3468	
N of Miss 148	183	118	65	514	

Table 192: If a kid carried a handgun in your neighborhood would he or she be caught by the police?

Response	6	8	10	12	Total	
NO!	15.8	20.1	27.3	27.3	22.1	
no	15.5	24.5	33.0	39.9	27.2	
yes	22.1	29.6	21.6	19.9	23.4	
YES!	46.5	25.8	18.1	12.9	27.3	
N of Valid	1012	872	863	714	3461	
N of Miss	152	188	116	65	521	

Table 193: If you wanted to get some cigarettes, how easy would it be for you to get some?

Response	6	8	10	12	Total
Very hard	73.9	47.2	24.9	11.3	41.7
Sort of hard	7.0	14.8	11.3	5.5	9.7
Sort of easy	9.1	18.0	24.2	17.7	17.0
Very easy	9.9	20.0	39.6	65.5	31.6
N of Valid	996	866	871	727	3460
N of Miss	168	194	108	52	522

Table 194: If you wanted to get some beer, wine or hard liquor (for example, vodka, whiskey, or gin), how easy would it be for you to get some?

Response	6	8	10	12	Total
Very hard	72.6	41.6	19.7	10.4	38.4
Sort of hard	9.6	15.3	12.9	11.2	12.2
Sort of easy	9.1	17.6	26.9	25.4	19.2
Very easy	8.7	25.5	40.4	53.0	30.2
N of Valid	988	863	866	723	3440
N of Miss	176	197	113	56	542

Table 195: If you wanted to get a drug like cocaine, LSD, or amphetamines, how easy would it be for you to get some?

Response	6	8	10	12	Total		
Very hard	90.7	80.6	62.7	50.9	72.8		
Sort of hard	3.6	9.9	17.1	20.6	12.1		
Sort of easy	2.7	4.3	10.6	16.1	7.9		
Very easy	2.9	5.2	9.6	12.4	7.2		
N of Valid	990	859	861	719	3429		
N of Miss	174	201	118	60	553		

Table 196: If you wanted to get a handgun, how easy would it be for you to get one?

Response	6	8	10	12	Total
Very hard	72.5	58.4	47.1	34.6	54.6
Sort of hard	9.0	13.9	16.1	19.7	14.3
Sort of easy	8.6	11.1	16.9	20.9	13.9
Very easy	9.9	16.6	20.0	24.8	17.2
N of Valid	983	863	866	719	3431
N of Miss	181	197	113	60	551

Table 197: If you wanted to get some marijuana, how easy would it be for you to get some?

Response	6	8	10	12	Total		
Very hard	87.8	71.0	36.9	22.0	57.0		
Sort of hard	4.1	8.5	10.6	10.1	8.1		
Sort of easy	2.9	7.9	16.4	19.9	11.1		
Very easy	5.2	12.6	36.2	48.0	23.8		
N of Valid	986	862	860	723	3431		
N of Miss	178	198	119	56	551		

Table 198: During the past 12 months, have you participated in any alcohol prevention programs or seen any alcohol prevention messages in your school or community? Yes, a school-based program focused on preventing underage drinking and/or drinking and driving.

Response	6	8	10	12	Total	
No	64.7	69.2	78.1	80.2	72.3	
Yes	35.3	30.8	21.9	19.8	27.7	
N of Valid	1164	1060	979	779	3982	
N of Miss	0	0	0	0	0	

Table 199: During the past 12 months, have you participated in any alcohol prevention programs or seen any alcohol prevention messages in your school or community? Yes, a community-based program focused on preventing underage drinking and/or drinking and driving (for example, through your church or temple or through youth groups like Boys and Girls Club or 4-H).

Response	6	8	10	12	Total
No	91.7	93.9	92.0	94.4	92.9
Yes	8.3	6.1	8.0	5.6	
N of Valid	1164	1060	979	779	
N of Miss	0	0	0	0	

Table 200: During the past 12 months, have you participated in any alcohol prevention programs or seen any alcohol prevention messages in your school or community? Yes, a media campaign addressing underage drinking and/or drinking and driving (for example, newspaper ads, posters, pamphlets, radio, TV).

Response	6	8	10	12	Total	
No	81.8	90.2	89.0	88.4	87.1	
Yes	18.2	9.8	11.0	11.6	12.9	
N of Valid	1164	1060	979	779	3982	
N of Miss	0	0	0	0	0	

Table 201: During the past 12 months, have you participated in any alcohol prevention programs or seen any alcohol prevention messages in your school or community? No

Response	6	8	10	12	Total	
No	63.1	58.9	46.8	39.7	53.4	
Yes	36.9	41.1	53.2	60.3	46.6	
N of Valid	1164	1060	979	779	3982	
N of Miss	0	0	0	0	0	

Table 202: How wrong do your parents feel it would be for YOU to: drink beer, wine or hard liquor (for example, vodka, whiskey or gin) regularly?

Response	6	8	10	12	Total
Very wrong	91.7	78.4	66.4	55.6	74.5
Wrong	4.2	11.4	17.4	22.9	13.2
A little bit wrong	3.2	7.4	13.0	17.1	9.6
Not wrong at all	1.0	2.8	3.1	4.4	2.7
N of Valid	1007	852	866	720	3445
N of Miss	157	208	113	59	537

Table 203: How wrong do your parents feel it would be for YOU to: smoke cigarettes?

Response	6	8	10	12	Total
Very wrong	93.5	88.0	77.5	64.2	82.0
Wrong	4.0	8.2	13.1	18.9	10.4
A little bit wrong	1.5	2.2	6.6	11.7	5.1
Not wrong at all	1.0	1.5	2.8	5.3	2.5
N of Valid	1000	852	864	720	343
N of Miss	164	208	115	59	54

Table 204: How wrong do your parents feel it would be for YOU to: smoke marijuana?

Response	6	8	10	12	Total	
Very wrong	97.6	94.0	88.3	83.0	91.3	
Wrong	1.8	3.1	6.0	9.5	4.8	
A little bit wrong	0.5	1.7	3.7	4.7	2.5	
Not wrong at all	0.1	1.3	2.0	2.8	1.4	
N of Valid	993	847	863	717	3420	
N of Miss	171	213	116	62	562	

Table 205: How wrong do your parents feel it would be for YOU to: steal something worth more than \$5?

Response	6	8	10	12	Total
Very wrong	89.3	86.6	84.6	84.1	86.3
Wrong	8.1	9.3	11.1	12.4	10.1
A little bit wrong	2.0	2.7	2.6	2.1	:
Not wrong at all	0.6	1.4	1.7	1.4	
N of Valid	999	848	861	719	
N of Miss	165	212	118	60	

Table 206: How wrong do your parents feel it would be for YOU to: draw graffiti, write things, or draw pictures on buildings or other property (without the owner's permission)?

Response	6	8	10	12	Total
Very wrong	92.0	87.9	81.5	80.1	85.8
Wrong	5.1	6.9	11.9	14.0	9.2
A little bit wrong	1.7	3.2	5.0	3.5	3.3
Not wrong at all	1.2	2.0	1.6	2.4	
N of Valid	999	849	863	719	
N of Miss	165	211	116	60	

Table 207: How wrong do your parents feel it would be for YOU to: pick a fight with someone?

Response	6	8	10	12	Total	
Very wrong	73.6	59.9	56.2	56.9	62.3	
Wrong	16.4	21.7	23.0	25.0	21.2	
A little bit wrong	7.5	14.1	16.6	14.5	12.9	
Not wrong at all	2.5	4.3	4.2	3.6	3.6	
N of Valid	1000	852	865	717	3434	
N of Miss	164	208	114	62	548	

Table 208: During the past 12 months, have you talked with at least one of your parents about the dangers of underage drinking and/or drinking and driving? By parents, we mean either your biological parents, adoptive parents, or adult guardians - whether or not they live with you.

Response	6	8	10	12	Total	
No	46.2	56.9	55.2	56.0	53.2	
Yes	53.8	43.1	44.8	44.0	46.8	
N of Valid	956	822	850	696	3324	
N of Miss	208	238	129	83	658	

Table 209: Have any of your brothers or sisters ever: drunk beer, wine or hard liquor (for example, vodka, whiskey or gin)?

Response	6	8	10	12	Total
No	74.5	55.1	38.1	33.6	51.9
Yes	21.1	39.0	57.2	60.9	43.0
I don't have any brothers or sisters	4.4	5.9	4.6	5.6	5.1
N of Valid	995	848	863	718	3424
N of Miss	169	212	116	61	558

Table 210: Have any of your brothers or sisters ever: smoked marijuana?

Response	6	8	10	12	Total	
No	91.0	79.6	61.6	56.6	73.6	
Yes	4.6	14.3	33.8	37.8	21.3	
I don't have any brothers or sisters	4.3	6.1	4.6	5.6	5.1	
N of Valid	990	848	862	715	3415	
N of Miss	174	212	117	64	567	

Table 211: Have any of your brothers or sisters ever: smoked cigarettes?

Response	6	8	10	12	Total
No	79.0	67.9	52.3	48.6	63.1
Yes	16.6	26.0	43.0	45.7	31.7
I don't have any brothers or sisters	4.4	6.0	4.6	5.7	5.1
N of Valid	988	845	862	716	3411
N of Miss	176	215	117	63	571

Table 212: Have any of your brothers or sisters ever: taken a handgun to school?

Response	6	8	10	12	Total
No	94.0	91.3	93.0	91.9	92.7
Yes	1.6	2.8	2.6	2.7	2.4
I don't have any brothers or sisters	4.4	5.8	4.4	5.5	5.0
N of Valid	985	843	861	715	3404
N of Miss	179	217	118	64	578

Table 213: Have any of your brothers or sisters ever: been suspended or expelled from school?

Response	6	8	10	12	Total	
No	69.5	63.8	56.9	60.1	62.9	
Yes	25.9	29.9	38.6	34.3	31.9	
I don't have any brothers or sisters	4.6	6.3	4.5	5.6	5.2	
N of Valid	984	843	863	717	3407	
N of Miss	180	217	116	62	575	

Table 214: The rules in my family are clear.

Response	6	8	10	12	Total		
NO!	6.1	4.4	5.2	4.6	5.2		
no	5.1	7.9	11.3	8.2	8.0		
yes	25.3	39.1	40.4	44.8	36.6		
YES!	63.4	48.6	43.1	42.3	50.2		
N of Valid	992	846	859	718	3415		
N of Miss	172	214	120	61	567		

Table 215: People in my family often insult or yell at each other.

Response	8	10	12	Total
NO! 33.9	26.9	19.2	23.2	26.2
no 27.7	35.3	36.9	39.9	34.5
yes 21.3	25.9	29.8	23.7	25.1
YES! 17.0	11.9	14.1	13.2	14.2
N of Valid 981	843	859	717	3400
N of Miss 183	217	120	62	582

Table 216: When I am not at home, one of my parents knows where I am and who I am with.

Response	6	8	10	12	Total	
NO!	5.0	3.9	5.0	4.9	4.7	
no	4.9	4.7	7.8	7.9	6.2	
yes	19.0	30.0	38.3	40.4	31.1	
YES!	71.2	61.4	48.9	46.7	58.0	
N of Valid	986	836	857	717	3396	
N of Miss	178	224	122	62	586	

Table 217: We argue about the same things in my family over and over.

Response	6	8	10	12	Total	
NO!	42.8	28.3	17.9	18.5	27.8	
no	26.1	33.6	31.7	34.7	31.2	
yes	16.8	24.4	31.4	29.9	25.1	
YES!	14.2	13.7	19.0	16.9	15.9	
N of Valid	983	837	859	718	3397	
N of Miss	181	223	120	61	585	

Table 218: If you drank some beer or wine or liquor (for example, vodka, whiskey, or gin) without your parents' permission, would you be caught by your parents?

Response	6	8	10	12	Total	
NO!	11.9	16.8	22.2	25.7	18.6	
no	4.8	20.1	37.8	43.6	25.1	
yes	14.7	22.9	18.6	16.5	18.1	
YES!	68.6	40.2	21.4	14.2	38.2	
N of Valid	976	844	855	709	3384	
N of Miss	188	216	124	70	598	

Table 219: My family has clear rules about alcohol and drug use.

Response	6	8	10	12	Total	
NO!	5.8	5.8	6.6	6.3	6.1	
no	3.7	8.1	13.5	14.5	9.5	
yes	15.2	24.3	30.2	35.0	25.4	
YES!	75.3	61.8	49.8	44.1	59.0	
N of Valid	980	840	854	709	3383	
N of Miss	184	220	125	70	599	

Table 220: If you carried a handgun without your parents' permission, would you be caught by your parents?

Response	6	8	10	12	Total	
NO!	9.4	10.2	13.9	13.6	11.6	
no	3.3	9.0	16.2	23.6	12.2	
yes	11.8	21.1	21.8	24.4	19.3	
YES!	75.5	59.7	48.1	38.4	56.9	
N of Valid	972	833	850	704	3359	
N of Miss	192	227	129	75	623	

Table 221: If you skipped school would you be caught by your parents?

Response	6	8	10	12	Total	
NO!	7.3	8.7	13.3	13.6	10.5	
no	3.8	11.4	19.2	25.9	14.2	
yes	13.0	23.4	25.3	26.2	21.5	
YES!	75.9	56.5	42.2	34.3	53.8	
N of Valid	971	835	849	706	3361	
N of Miss	193	225	130	73	621	

Table 222: Do you feel very close to your mother?

Response	6	8	10	12	Total	
NO!	4.4	7.6	9.5	11.5	8.0	
no	4.8	8.2	13.5	11.5	9.2	
yes	14.2	29.2	26.0	30.9	24.4	
YES!	76.6	55.1	51.0	46.1	58.4	
N of Valid	967	830	842	703	3342	
N of Miss	197	230	137	76	640	

Table 223: Do you share your thoughts and feelings with your mother?

Response	6	8	10	12	Total	
NO!	11.7	11.6	16.1	16.1	13.7	
no I	12.1	20.5	21.1	22.0	18.5	
yes	21.8	28.3	29.8	31.5	27.5	
YES! 5	54.4	39.6	33.1	30.4	40.3	
N of Valid	964	820	840	704	3328	
N of Miss	200	240	139	75	654	

Table 224: My parents ask me what I think before most family decisions affecting me are made.

Response	6	8	10	12	Total	
NO!	12.6	14.0	16.1	15.2	14.4	
no	15.4	21.3	25.6	26.9	21.9	
yes	28.6	34.0	35.3	37.2	33.4	
YES!	43.5	30.7	22.9	20.7	30.3	
N of Valid	956	815	843	702	3316	
N of Miss	208	245	136	77	666	

Table 225: Do you share your thoughts and feelings with your father?

Response	6	8	10	12	Total	
NO!	25.1	23.1	30.8	27.2	26.5	
no	16.7	24.2	25.7	29.2	23.5	
yes	21.3	25.3	24.4	26.3	24.2	
YES!	36.8	27.3	19.1	17.3	25.8	
N of Valid	951	813	839	699	3302	
N of Miss	213	247	140	80	680	

Table 226: Do you enjoy spending time with your mother?

Response	6	8	10	12	Total
NO!	5.0	5.6	6.9	8.6	6.4
no 3	3.7	7.3	9.9	9.6	7.4
yes 22	2.3	35.1	37.4	41.3	33.3
YES! 69	9.0	51.9	45.8	40.6	52.9
N of Valid 9	965	817	842	700	3324
N of Miss 1	199	243	137	79	658

Table 227: Do you enjoy spending time with your father?

Response	6	8	10	12	Total		
NO!	10.7	10.3	18.4	17.6	14.0		
no	4.7	10.8	11.6	12.5	9.6		
yes	21.5	29.6	32.1	41.1	30.3		
YES!	63.1	49.3	38.0	28.8	46.1		
N of Valid	956	815	839	698	3308		
N of Miss	208	245	140	81	674		

Table 228: If I had a personal problem, I could ask my mom or dad for help.

Response	6	8	10	12	Total	
NO!	6.8	9.7	11.3	13.2	10.0	
no	4.8	10.8	13.5	15.5	10.7	
yes	20.3	27.3	34.1	36.0	28.8	
YES!	68.1	52.3	41.1	35.3	50.5	
N of Valid	960	818	839	703	3320	
N of Miss	204	242	140	76	662	

Table 229: Do you feel very close to your father?

Response	6	8	10	12	Total	
NO!	11.8	13.7	22.8	21.7	17.2	
no	9.3	15.0	17.6	19.9	15.1	
yes	21.1	26.9	25.9	32.6	26.2	
YES!	57.9	44.4	33.8	25.8	41.6	
N of Valid	949	811	835	699	3294	
N of Miss	215	249	144	80	688	

Table 230: My parents give me lots of chances to do fun things with them.

Response	6	8	10	12	Total
NO!	6.3	8.5	12.6	12.7	9.8
no	8.3	15.3	25.5	25.8	18.1
yes	26.8	33.0	34.1	37.8	32.5
YES!	58.6	43.2	27.8	23.7	39.6
N of Valid	963	811	839	699	3312
N of Miss	201	249	140	80	670

Table 231: My parents ask if I've gotten my homework done.

Response	6	8	10	12	Total	
NO!	3.0	5.9	8.9	10.8	6.9	
no	2.4	7.9	12.6	20.4	10.1	
yes	16.5	30.2	32.7	35.0	27.9	
YES!	78.1	55.9	45.8	33.8	55.1	
N of Valid	964	808	842	702	3316	
N of Miss	200	252	137	77	666	

Table 232: People in my family have serious arguments.

Response	6	8	10	12	Total	
NO!	40.1	28.7	21.1	24.1	29.1	
no	28.4	40.9	42.0	45.1	38.5	
yes	14.9	18.2	21.9	19.4	18.5	
YES!	16.5	12.2	15.0	11.3	14.0	
N of Valid	950	804	834	700	3288	
N of Miss	214	256	145	79	694	

Table 233: Would your parents know if you did not come home on time?

Response	6	8	10	12	Total
NO! 5	.9 6	.0	6.9	8.1	6.7
no 6	.3 9	.5	15.3	15.3	11.3
yes 17	.8 31	.8	32.7	36.4	28.9
YES! 69	.9 52	.7	45.2	40.1	53.1
N of Valid 96	51 79	99	839	700	3299
N of Miss 20)3 26	51	140	79	683

Table 234: It is important to be honest with your parents, even if they become upset or you get punished.

Response	6	8	10	12	Total	
NO!	3.6	5.1	6.8	7.7	5.7	
no	2.6	6.1	10.2	13.6	7.7	
yes	17.4	32.3	35.7	36.8	29.8	
YES!	76.3	56.4	47.3	41.8	56.8	
N of Valid	959	801	835	698	3293	
N of Miss	205	259	144	81	689	

Table 235: My parents notice when I am doing a good job and let me know about it.

Response	6	8	10	12	Total
Never or Almost Never	5.9	7.7	9.6	9.9	8.1
Sometimes	19.1	23.3	28.2	32.4	25.2
Often	23.1	28.0	27.8	28.0	26.5
All the time	51.9	41.0	34.4	29.7	40.1
N of Valid	960	807	837	700	3304
N of Miss	204	253	142	79	678

Table 236: How often do your parents tell you they're proud of you for something you've done?

Response	6	8	10	12	Total
Never or Almost Never	4.7	8.0	10.2	12.1	8.4
Sometimes	16.8	22.1	27.1	27.4	22.9
Often	27.6	30.2	31.2	32.8	30.2
All the time	51.0	39.8	31.5	27.7	38.4
N of Valid	961	802	833	696	3292
N of Miss	203	258	146	83	690

Table 237: How many brothers and sisters, including stepbrothers and stepsisters, do you have that are younger than you?

Response	6	8	10	12	Total
0	33.2	34.9	32.5	33.4	33.5
1	28.9	27.6	25.3	25.8	27.0
2	16.4	15.4	17.1	17.4	16.5
3	9.0	9.2	9.5	10.2	9.4
4	5.0	4.3	6.2	5.3	5.2
5	2.8	3.5	3.0	2.4	2.
6 or more	4.6	5.1	6.4	5.5	5.
N of Valid	954	805	834	697	329
N of Miss	210	255	145	82	69

Table 238: How many brothers and sisters, including stepbrothers and stepsisters, do you have that are older than you?

Response	6	8	10	12	Total	
0	26.6	30.7	30.1	31.6	29.5	
1	25.0	26.3	23.9	27.6	25.6	
2	18.0	16.9	17.1	15.7	17.0	
3	11.3	10.0	11.9	10.4	11.0	
4	6.0	4.5	5.9	5.3	5.5	
5	5.0	3.4	3.3	4.1	4.0	
6 or more	8.1	8.3	7.8	5.3	7.5	
N of Valid	963	799	837	702	3301	
N of Miss	201	261	142	77	681	

Table 239: Have you changed homes in the past year (the last 12 months)?

Response	6	8	10	12	Total	
No	70.6	74.5	74.7	80.6	74.7	
Yes	29.4	25.5	25.3	19.4	25.3	
N of Valid	962	791	834	702	3289	
N of Miss	202	269	145	77	693	

Table 240: How many times have you changed homes since kindergarten?

Response	6	8	10	12	Total	
Never	33.3	33.9	26.0	29.4	30.8	
1 or 2 times	34.2	33.5	33.2	30.7	33.0	
3 or 4 times	17.4	16.3	19.7	20.0	18.3	
5 or 6 times	7.7	7.8	10.8	10.6	9.1	
7 or more times	7.4	8.4	10.3	9.4	8.8	
N of Valid	948	790	832	701	3271	
N of Miss	216	270	147	78	711	

Table 241: Have you changed schools (including changing from elementary to middle and middle to high school) in the past year?

Response	6	8	10	12	Total
No	52.0	64.8	46.6	79.5	59.6
Yes	48.0	35.2	53.4	20.5	40.4
N of Valid	946	785	824	696	3251
N of Miss	218	275	155	83	731

Table 242: How many times have you changed schools since kindergarten (including changing from elementary to middle and middle to high school)?

Response	6	8	10	12	Total	
Never	37.1	23.9	23.5	24.0	27.7	
1 or 2 times	31.9	38.7	22.2	23.0	29.2	
3 or 4 times	20.8	25.8	28.7	28.0	25.6	
5 or 6 times	7.6	6.0	17.9	18.3	12.1	
7 or more times	2.6	5.5	7.7	6.7	5.5	
N of Valid	950	782	826	700	3258	
N of Miss	214	278	153	79	724	

Table 243: Has anyone in your family ever had severe alcohol or drug problems?

Response	6	8	10	12	Total	
No	70.9	63.2	52.5	56.7	61.3	
Yes	29.1	36.8	47.5	43.3	38.7	
N of Valid	944	782	827	699	3252	
N of Miss	220	278	152	80	730	

Table 244: About how many adults (over 21) have you known personally who in the past year have: used marijuana, crack, cocaine, or other drugs?

Response	6	8	10	12	Total	
0	74.9	66.0	44.7	39.4	57.5	
1	11.6	14.9	17.5	14.9	14.6	
2	6.5	7.3	12.0	13.8	9.7	
3-4	2.9	5.2	9.3	13.5	7.4	
5+	4.0	6.6	16.5	18.4	10.9	
N of Valid	950	785	830	696	3261	
N of Miss	214	275	149	83	721	

Table 245: About how many adults (over 21) have you known personally who in the past year have: sold or dealt drugs?

Response	6	8	10	12	Total	
0	83.5	75.1	57.1	57.1	69.1	
1	8.6	12.1	14.5	12.9	11.9	
2	2.6	5.7	10.5	9.9	6.9	
3-4	2.2	3.2	6.8	9.1	5.1	
5+	3.1	3.8	11.0	10.9	7.0	
N of Valid	938	784	826	695	3243	
N of Miss	226	276	153	84	739	

Table 246: About how many adults (over 21) have you known personally who in the past year have: done other things that could get them in trouble with the police, like stealing, selling stolen goods, mugging or assaulting others, etc.?

Response	6	8	10	12	Total	
0	75.6	66.5	53.3	56.2	63.6	
1	13.1	15.4	16.5	12.7	14.5	
2	4.1	7.4	11.2	8.8	7.7	
3-4	2.4	4.4	7.0	8.2	5.3	
5+	4.7	6.3	12.0	14.0	8.9	
N of Valid	943	780	828	691	3242	
N of Miss	221	280	151	88	740	

Table 247: About how many adults (over 21) have you known personally who in the past year have: gotten drunk or high?

Response	8	10	12	Total
0 58.8	41.0	24.9	21.2	37.8
1 18.4	17.7	16.2	14.2	16.8
2 8.8	12.7	13.5	12.7	11.8
3-4 6.1	9.3	11.6	13.1	9.8
5+ 8.0	19.3	33.7	38.8	23.9
N of Valid 941	781	827	695	3244
N of Miss 223	279	152	84	738

Table 248: How honest were you in filling out this survey?

Response	6	8	10	12	Total
I was very honest	87.5	86.6	82.1	83.3	85.0
I was honest pretty much of the time	10.1	11.0	14.8	13.2	12.2
I was honest some of the time	1.6	2.0	2.4	2.8	2.2
I was honest once in a while	8.0	0.4	0.7	0.7	0.7
I was not honest at all	0.0	0.0	0.0	0.0	0.0
N of Valid	961	791	838	705	3295
N of Miss	203	269	141	74	687