APNA



Arkansas Prevention Needs Assessment Student Survey

Region 13 Frequency Distribution Report

Office of Alcohol and Drug Abuse Prevention Division of Behavioral Health Services Arkansas Department of Human Services March 2009

Contents

1	INTRODUCTION	12
2	PERCENTAGE TABLES	17

List of Tables

1	Sex	18
2	Age	18
3	Are you Hispanic or Latino?	18
4	What is your race? Black or African American	19
5	What is your race? Asian	19
6	What is your race? American Indian	19
7	What is your race? Alaska Native	19
8	What is your race? White	20
9	What is your race? Native Hawaiian or Other Pacific Islander	20
10	What is your race? Other	20
11	What is the highest level of schooling completed by your mother or father?	21
12	Think of where you live most of the time. Which of the following people live there with you? Mother	21
13	Think of where you live most of the time. Which of the following people live there with you? Stepmother	21
14	Think of where you live most of the time. Which of the following people live there with you? Foster Mother	22
15	Think of where you live most of the time. Which of the following people live there with you? Grandmother	22
16	Think of where you live most of the time. Which of the following people live there with you? Aunt	22
17	Think of where you live most of the time. Which of the following	22

18	Think of where you live most of the time. Which of the following people live there with you? Stepfather	23	33	I feel safe at my school	27
19	Think of where you live most of the time. Which of the following		34	The school lets my parents know when I have done something well.	27
	people live there with you? Foster Father	23	35	My teachers praise me when I work hard in school	28
20	Think of where you live most of the time. Which of the following people live there with you? Grandfather	23	36	Are your school grades better than the grades of most students in your class?	28
21	Think of where you live most of the time. Which of the following people live there with you? Uncle	23	37	I have lots of chances to be part of class discussions or activities.	28
22	Think of where you live most of the time. Which of the following people live there with you? Other Adults	24	38	Now thinking back over the past year in school, how often did you: enjoy being in school?	29
23	Think of where you live most of the time. Which of the following people live there with you? Brother(s) \dots	24	39	Now thinking back over the past year in school, how often did you: hate being in school?	29
24	Think of where you live most of the time. Which of the following people live there with you? Stepbrother(s)	24	40	Now thinking back over the past year in school, how often did you: try to do your best work in school?	29
25	Think of where you live most of the time. Which of the following people live there with you? Sister(s)	24	41	How often do you feel that the school work you are assigned is meaningful and important?	30
26	Think of where you live most of the time. Which of the following people live there with you? Stepsister(s)	25	42	Putting them all together, what were your grades like last year?	30
27	Think of where you live most of the time. Which of the following people live there with you? Other Children	25	43	How important do you think the things you are learning in school are going to be for your later life?	30
28	In my school, students have lots of chances to help decide things like class activities and rules.	25	44	How interesting are most of your courses to you?	31
29	Teachers ask me to work on special classroom projects	26	45	During the LAST FOUR WEEKS how many whole days of school have you missed because you skipped or 'cut'?	31
30	My teacher(s) notices when I am doing a good job and lets me know about it.	26	46	Think of your four best friends (the friends you feel closest to). In the past year (12 months), how many of your best friends have:	
31	There are lots of chances for students in my school to get involved in sports, clubs, and other school activities outside of class	26	47	participated in clubs, organizations or activities at school?	31
32	There are lots of chances for students in my school to talk with a teacher one-on-one.	27	47	Think of your four best friends (the friends you feel closest to). In the past year (12 months), how many of your best friends have: smoked cigarettes?	32

48	Think of your four best friends (the friends you feel closest to). In the past year (12 months), how many of your best friends have: tried beer, wine or hard liquor (for example, vodka, whiskey, or gin) when their parents didn't know about it?	32	58	Think of your four best friends (the friends you feel closest to). In the past year (12 months), how many of your best friends have: stolen or tried to steal a motor vehicle such as a car or motorcycle?	35
49	Think of your four best friends (the friends you feel closest to). In the past year (12 months), how many of your best friends have:		59	Think of your four best friends (the friends you feel closest to). In the past year (12 months), how many of your best friends have: been arrested?	36
50	made a commitment to stay drug-free?	32	60	Think of your four best friends (the friends you feel closest to). In the past year (12 months), how many of your best friends have:	
50	Think of your four best friends (the friends you feel closest to). In the past year (12 months), how many of your best friends have: used marijuana?	33		dropped out of school?	36
51	Think of your four best friends (the friends you feel closest to). In the past year (12 months), how many of your best friends have:	33	61	Think of your four best friends (the friends you feel closest to). In the past year (12 months), how many of your best friends have: been members of a gang?	36
	tried to do well in school?	33	62	What are the chances you would be seen as cool if you: smoked cigarettes?	37
52	Think of your four best friends (the friends you feel closest to). In the past year (12 months), how many of your best friends have: used LSD, cocaine, amphetamines, or other illegal drugs?	33	63	What are the chances you would be seen as cool if you: worked hard at school?	37
53	Think of your four best friends (the friends you feel closest to). In the past year (12 months), how many of your best friends have: been suspended from school?	34	64	What are the chances you would be seen as cool if you: began drinking alcoholic beverages regularly, that is, at least once or twice a month?	37
54	Think of your four best friends (the friends you feel closest to). In the past year (12 months), how many of your best friends have:		65	What are the chances you would be seen as cool if you: defended someone who was being verbally abused at school?	38
	liked school?	34	66	What are the chances you would be seen as cool if you: smoked marijuana?	38
55	Think of your four best friends (the friends you feel closest to). In the past year (12 months), how many of your best friends have: carried a handgun?	34	67	What are the chances you would be seen as cool if you: carried a handgun?	38
56	Think of your four best friends (the friends you feel closest to). In the past year (12 months), how many of your best friends have: sold illegal drugs?	35	68	What are the chances you would be seen as cool if you: regularly volunteered to do community service?	39
57	Think of your four best friends (the friends you feel closest to). In		69	How old were you when you first: smoked marijuana?	39
	the past year (12 months), how many of your best friends have: regularly attended religious services?	35	70	How old were you when you first: smoked a cigarette, even just a puff?	40

71	How old were you when you first: had more than a sip or two of beer, wine or hard liquor (for example, vodka, whiskey, or gin)? .	40	86	How wrong do you think it is for someone your age to: smoke marijuana?	46
72	How old were you when you first: began drinking alcoholic beverages regularly, that is, at least once or twice a month?	41	87	How wrong do you think it is for someone your age to: use LSD, cocaine, amphetamines or another illegal drug?	47
73	How old were you when you first: used phenoxydine (pox, px, breeze)?	41	88	At school during the past 12 months, did you receive help from the resource teacher, speech therapist or other special education teacher?	47
74	How old were you when you first: got suspended from school? .	42	89	How many times have you done the following things? done what	
75	How old were you when you first: got arrested?	42	03	feels good no matter what.	47
76	How old were you when you first: carried a handgun?	43	90	How many times have you done the following things? done something dangerous because someone dared you to do it	48
77	How old were you when you first: attacked someone with the idea of seriously hurting them?	43	91	How many times have you done the following things? done crazy things even if they are a little dangerous	48
7 8	How old were you when you first: belonged to a gang?	44	92	How many times in the past year (12 months) have you: been suspended from school?	49
79	How wrong do you think it is for someone your age to: take a handgun to school?	44	93	How many times in the past year (12 months) have you: carried a handgun?	49
80	How wrong do you think it is for someone your age to: steal anything worth more than \$5?	44	94	How many times in the past year (12 months) have you: sold illegal drugs?	50
81	How wrong do you think it is for someone your age to: pick a				
	fight with someone?	45	95	How many times in the past year (12 months) have you: stolen or tried to steal a motor vehicle such as a car or motorcycle?	50
82	How wrong do you think it is for someone your age to: attack someone with the idea of seriously hurting them?	45	96	How many times in the past year (12 months) have you: participated in clubs, organizations or activities at school?	51
83	How wrong do you think it is for someone your age to: stay away from school all day when their parents think they are at school?	45	97	How many times in the past year (12 months) have you: been arrested?	51
84	How wrong do you think it is for someone your age to: drink beer, wine or hard liquor (for example, vodka, whiskey, or gin) regularly?	46	98	How many times in the past year (12 months) have you: done extra work on your own for school?	
85	How wrong do you think it is for someone your age to: smoke cigarettes?	46	99	How many times in the past year (12 months) have you: attacked someone with the idea of seriously hurting them?	52

100	How many times in the past year (12 months) have you: been drunk or high at school?	53	113	I ignore rules that get in my way	57
101	How many times in the past year (12 months) have you: volun-		114	I think sometimes it's okay to cheat at school	58
101	teered to do community service?	53	115	It is important to think before you act	58
102	How many times in the past year (12 months) have you: taken a handgun to school?	54	116	Sometimes I think that life is not worth it	58
103	Are you currently on probation, or assigned a probation officer with Juvenile Court?	54	117	At times I think I am no good at all	59
			118	All in all, I am inclined to think that I am a failure	59
	Have you ever belonged to a gang?	54 55	119	In the past year, have you felt depressed or sad MOST days, even if you felt okay sometimes?	59
106	You're looking at CD's in a music store with a friend. You look up and see her slip a CD under her coat. She smiles and says		120	It is all right to beat up people if they start the fight	60
	'Which one do you want? Go ahead, take it while nobody's around.' There is nobody in sight, no employees and no other customers. What would you do now?	55	121	I think it is okay to take something without asking if you can get away with it	60
107	You are visiting another part of town, and you don't know any of the people your age there. You are walking down the street, and some teenager you don't know is walking toward you. He is		122	Sometimes we don't know what we will do as adults, but we may have an idea. Please answer how true these statements may be for you. WHEN I AM AN ADULT I WILL: smoke cigarettes	60
	about your size, and as he is about to pass you, he deliberately bumps into you and you almost lose your balance. What would you say or do?	55	123	Sometimes we don't know what we will do as adults, but we may have an idea. Please answer how true these statements may be for you. WHEN I AM AN ADULT I WILL: drink beer, wine, or	61
108	You are at a party at someone's house, and one of your friends offers you a drink containing alcohol. What would you say or do?	56		liquor	61
109	It's 8:00 on a weeknight and you are about to go over to a friend's home when your mother asks you where you are going.	30	124	Sometimes we don't know what we will do as adults, but we may have an idea. Please answer how true these statements may be for you. WHEN I AM AN ADULT I WILL: smoke marijuana	61
	You say 'Oh, just going to go hang out with some friends.' She says, 'No, you'll just get into trouble if you go out. Stay home	56	125	Sometimes we don't know what we will do as adults, but we may have an idea. Please answer how true these statements may be	
	tonight.' What would you do now?			for you. WHEN I AM AN ADULT I WILL: use LSD, cocaine,	.
110	How often do you attend religious services or activities?	56		amphetamines or another illegal drug.	61
	I do the opposite of what people tell me, just to get them mad.	57	126	How much do you think people risk harming themselves (physically or in other ways) if they: smoked one or more packs of	
112	I like to see how much I can get away with.	57		cigarettes per day?	62

127	How much do you think people risk harming themselves (physically or in other ways) if they: try marijuana once or twice?	62	140	On how many occasions have you sniffed glue, breathed the contents of an aerosol spray can, or inhaled other gases or sprays, in order to get high during the past 30 days?	68
128	How much do you think people risk harming themselves (physi-				
	cally or in other ways) if they: smoke marijuana regularly?	62	141	On how many occasions have you used phenoxydine (pox, px, breeze) in your lifetime?	68
129	How much do you think people risk harming themselves (physically or in other ways) if they: take one or two drinks of an alcoholic beverage (beer, wine, liquor) nearly every day?	63	142	On how many occasions have you used phenoxydine (pox, px, breeze) during the past 30 days?	69
130	How much do you think people risk harming themselves (physically or in other ways) if they: have five or more drinks once or twice each weekend?	63	143	On how many occasions have you used sedatives (tranquilizers, such as Valium or Xanax, barbiturates, or sleeping pills) without a doctor telling you to take them, in your lifetime?	69
131	On how many occasions have you had alcoholic beverages (beer, wine or hard liquor) to drink in your lifetime - more than just a few sips?	63	144	On how many occasions have you used sedatives (tranquilizers, such as Valium or Xanax, barbiturates, or sleeping pills) without a doctor telling you to take them, during the past 30 days?	70
132	On how many occasions have you had beer, wine or hard liquor to drink during the past 30 days?	64	145	On how many occasions have you used Methamphetamines (meth, speed, crank, crystal meth) in your lifetime?	70
133	On how many occasions have you used marijuana (grass, pot) or hashish (hash, hash oil) in your lifetime?	64	146	On how many occasions have you used Methamphetamines (meth, speed, crank, crystal meth) in the past 30 days?	71
134	On how many occasions have you used marijuana (grass, pot) or hashish (hash, hash oil) during the past 30 days?	65	147	On how many occasions have you used stimulants, other than Methamphetamines (such as amphetamines, Ritalin or Dexedrine) without a doctor telling you to take them, in your	
135	On how many occasions have you used LSD or other psychedelics in your lifetime?	65		lifetime?	71
136	On how many occasions have you used LSD or other psychedelics during the past 30 days?	66	148	On how many occasions have you used stimulants, other than Methamphetamines (such as amphetamines, Ritalin or Dexedrine) without a doctor telling you to take them, during	
137	On how many occasions have you used cocaine or crack in your			the past 30 days?	72
	lifetime?	66	149	On how many occasions have you used heroin or other opiates in your lifetime?	72
138	On how many occasions have you used cocaine or crack during				
	the past 30 days?	67	150	On how many occasions have you used heroin or other opiates during the past 30 days?	73
139	On how many occasions have you sniffed glue, breathed the con-		4.54	0.1	
	tents of an aerosol spray can, or inhaled other gases or sprays, in order to get high in your lifetime?	67	151	On how many occasions have you used MDMA ('X', 'E', or ecstasy) in your lifetime?	73
	order to get high in your metallie:	01 1		stasy, in your metime:	13

152	On how many occasions have you used MDMA ('X', 'E', or ecstasy) during the past 30 days?	74	During the last month, about how many marijuana cigarettes, or the equivalent, did you smoke a day, on the average?	79
153	On how many occasions have you taken prescription drugs (such as Valium, Xanax, Ritalin, Adderall, OxyContin, Darvocet, or	164	If you drank alcohol (not just a sip or taste) in the past year, how did you usually get it?	79
	sleeping pills) on your own-that is, without a doctor telling you to take them in your lifetime?	74 165	If you drank alcohol (not just a sip or taste) in the past year, where did you usually drink it?	80
154	On how many occasions have you taken prescription drugs (such as Valium, Xanax, Ritalin, Adderall, OxyContin, Darvocet, or sleeping pills) on your own-that is, without a doctor telling you	166	If you smoked cigarettes (not just a puff or drag) in the past year, how did you usually get them?	81
155	to take them during the past 30 days?	75 167	If you smoked cigarettes (not just a puff or drag) in the past year, where did you usually smoke them?	82
133	medicines such as diet pills (for example, Dietac, Dexatrim or Prolamine), stay-awake pills (for example No-Doz, Vivarin, or Wake), or cough or cold medicines (robos, DXM, etc.) to get		During the past 30 days, how many times did you ride in a car or other vehicle driven by someone who had been drinking alcohol?	82
	high in your lifetime?	75 169	During the past 30 days, how many times did you drive a car or other vehicle when you had been drinking alcohol?	83
156	On how many occasions have you taken non-prescription medicines such as diet pills (for example, Dietac, Dexatrim or Prolamine), stay-awake pills (for example No-Doz, Vivarin, or Wake), or cough or cold medicines (robos, DXM, etc.) to get	170	How wrong would most adults (over 21) in your neighborhood think it is for kids your age: to use marijuana?	83
	high during the past 30 days?	76 171	How wrong would most adults (over 21) in your neighborhood think it is for kids your age: to drink alcohol?	83
157	On how many occasions have you been drunk or very high from drinking alcoholic beverages during the past 30 days?	76 172	How wrong would most adults (over 21) in your neighborhood think it is for kids your age: to smoke cigarettes?	84
158	Think back over the last two weeks. How many times have you had five or more alcoholic drinks in a row?	77 173	How much do each of the following statements describe your neighborhood? crime and/or drug selling	84
159	Have you ever used smokeless tobacco (chew, snuff, plug, dipping tobacco, or chewing tobacco)?	77 174	How much do each of the following statements describe your neighborhood? fights	84
160	How often have you taken smokeless tobacco during the past 30 days?	77	How much do each of the following statements describe your neighborhood? lots of empty or abandoned buildings	85
	Have you ever smoked cigarettes?	78 176	How much do each of the following statements describe your neighborhood? lots of graffiti	85
162	How frequently have you smoked cigarettes during the past 30 days?	78 177	If I had to move, I would miss the neighborhood I now live in	85

178	My neighbors notice when I am doing a good job and let me know about it	86
179	I like my neighborhood.	86
180	There are lots of adults in my neighborhood I could talk to about something important.	86
181	I'd like to get out of my neighborhood	87
182	There are people in my neighborhood who are proud of me when I do something well	87
183	There are people in my neighborhood who encourage me to do my best	87
184	I feel safe in my neighborhood	88
185	Which of the following activities for people your age are available in your community? sports teams?	88
186	Which of the following activities for people your age are available in your community? scouting?	88
187	Which of the following activities for people your age are available in your community? boys and girls clubs?	89
188	Which of the following activities for people your age are available in your community? 4-H clubs?	89
189	Which of the following activities for people your age are available in your community? service clubs?	89
190	If a kid smoked marijuana in your neighborhood would he or she be caught by the police?	90
191	If a kid drank some beer, wine or hard liquor (for example, vodka, whiskey, or gin) in your neighborhood would he or she be caught by the police?	90
192	If a kid carried a handgun in your neighborhood would he or she be caught by the police?	90

193	If you wanted to get some cigarettes, how easy would it be for you to get some?	91
194	If you wanted to get some beer, wine or hard liquor (for example, vodka, whiskey, or gin), how easy would it be for you to get some?	91
195	If you wanted to get a drug like cocaine, LSD, or amphetamines, how easy would it be for you to get some?	91
196	If you wanted to get a handgun, how easy would it be for you to get one?	92
197	If you wanted to get some marijuana, how easy would it be for you to get some?	92
198	During the past 12 months, have you participated in any alcohol prevention programs or seen any alcohol prevention messages in your school or community? Yes, a school-based program focused on preventing underage drinking and/or drinking and driving	92
199	During the past 12 months, have you participated in any alcohol prevention programs or seen any alcohol prevention messages in your school or community? Yes, a community-based program focused on preventing underage drinking and/or drinking and driving (for example, through your church or temple or through youth groups like Boys and Girls Club or 4-H)	93
200	During the past 12 months, have you participated in any alcohol prevention programs or seen any alcohol prevention messages in your school or community? Yes, a media campaign addressing underage drinking and/or drinking and driving (for example, newspaper ads, posters, pamphlets, radio, TV)	93
201	During the past 12 months, have you participated in any alcohol prevention programs or seen any alcohol prevention messages in your school or community? No	93
202	How wrong do your parents feel it would be for YOU to: drink beer, wine or hard liquor (for example, vodka, whiskey or gin) regularly?	94
203	How wrong do your parents feel it would be for YOU to: smoke cigarettes?	94

204	How wrong do your parents feel it would be for YOU to: smoke marijuana?	94	218	If you drank some beer or wine or liquor (for example, vodka, whiskey, or gin) without your parents' permission, would you be caught by your parents?	99
205	How wrong do your parents feel it would be for YOU to: steal something worth more than \$5?	95	219	My family has clear rules about alcohol and drug use	99
206	How wrong do your parents feel it would be for YOU to: draw graffiti, write things, or draw pictures on buildings or other property (without the owner's permission)?	95	220	If you carried a handgun without your parents' permission, would you be caught by your parents?	100
	city (without the owner's permission):	33	221	If you skipped school would you be caught by your parents? $\ \ .$.	100
207	How wrong do your parents feel it would be for YOU to: pick a fight with someone?	95	222	Do you feel very close to your mother?	100
208	During the past 12 months, have you talked with at least one		223	Do you share your thoughts and feelings with your mother?	101
	of your parents about the dangers of underage drinking and/or drinking and driving? By parents, we mean either your biological parents, adoptive parents, stepparents, or adult guardians -	0.6	224	My parents ask me what I think before most family decisions affecting me are made	101
	whether or not they live with you.	96	225	Do you share your thoughts and feelings with your father?	101
209	Have any of your brothers or sisters ever: drunk beer, wine or hard liquor (for example, vodka, whiskey or gin)?	96	226	Do you enjoy spending time with your mother?	102
210	Have any of your brothers or sisters ever: smoked marijuana?	96	227	Do you enjoy spending time with your father?	102
211	Have any of your brothers or sisters ever: smoked cigarettes?	97	228	If I had a personal problem, I could ask my mom or dad for help.	102
212	Have any of your brothers or sisters ever: taken a handgun to		229	Do you feel very close to your father?	103
212	school?	97	230	My parents give me lots of chances to do fun things with them.	103
213	Have any of your brothers or sisters ever: been suspended or expelled from school?	97	231	My parents ask if I've gotten my homework done	103
214	The rules in my family are clear.	98	232	People in my family have serious arguments	104
215	People in my family often insult or yell at each other	98	233	Would your parents know if you did not come home on time?	104
216	When I am not at home, one of my parents knows where I am and who I am with	98	234	It is important to be honest with your parents, even if they become upset or you get punished.	104
217	We argue about the same things in my family over and over	99	235	My parents notice when I am doing a good job and let me know about it	105

236	How often do your parents tell you they're proud of you for something you've done?	105
237	How many brothers and sisters, including stepbrothers and stepsisters, do you have that are younger than you?	105
238	How many brothers and sisters, including stepbrothers and stepsisters, do you have that are older than you?	106
239	Have you changed homes in the past year (the last 12 months)?	106
240	How many times have you changed homes since kindergarten? .	106
241	Have you changed schools (including changing from elementary to middle and middle to high school) in the past year?	107
242	How many times have you changed schools since kindergarten (including changing from elementary to middle and middle to high school)?	107
243	Has anyone in your family ever had severe alcohol or drug problems?	?107
244	About how many adults (over 21) have you known personally who in the past year have: used marijuana, crack, cocaine, or other drugs?	108
245	About how many adults (over 21) have you known personally who in the past year have: sold or dealt drugs?	108
246	About how many adults (over 21) have you known personally who in the past year have: done other things that could get them in trouble with the police, like stealing, selling stolen goods, mugging or assaulting others, etc.?	108
247	About how many adults (over 21) have you known personally who in the past year have: gotten drunk or high?	109
248	How honest were you in filling out this survey?	100

List of Figures

1	Grade Chart	13
2	Gender Chart	14
3	Age Chart	15
4	Ethnic Origin Chart	16

1 INTRODUCTION

This report was generated from data collected on the 2008 Arkansas Prevention Needs Assessment Student Survey. This report contains basic frequency tables of all data collected and graphs on the selected demographic variables of grade, gender, age and ethnic origin. The graph on ethnic origin is represented as a bar chart rather than as a pie chart. This is because students were allowed to mark more than one response for ethnic origin as opposed to being allowed to mark only one response. The bars represent the percent of students who marked each of the ethnic categories.

Questions regarding the information found in this report can be directed to:

Pride Surveys
160 Vanderbilt Court

Bowling Green, KY 42103 1-800-279-6361 www.pridesurveys.com

Grade Chart

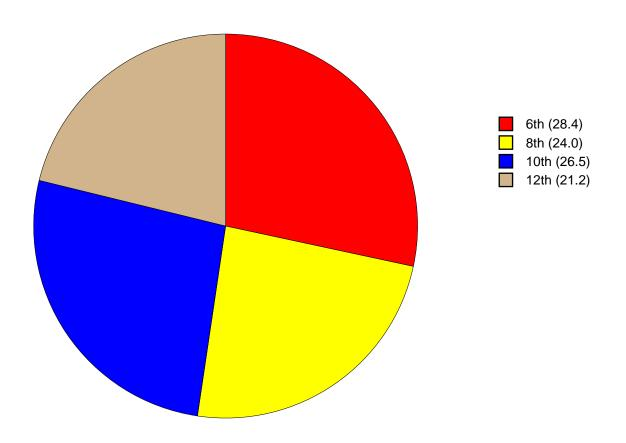


Figure 1: Grade Chart

Gender Chart

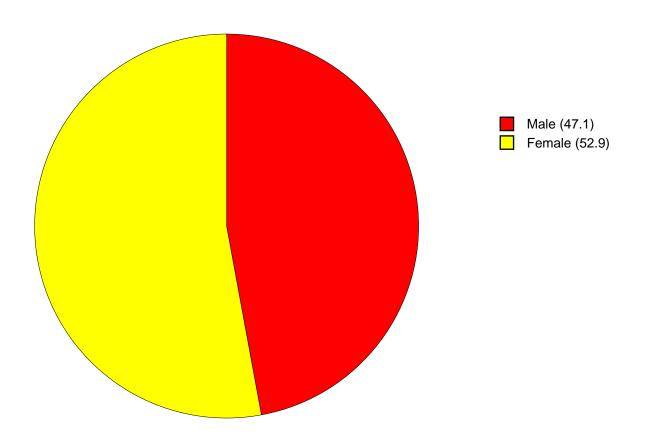


Figure 2: Gender Chart

Age Chart

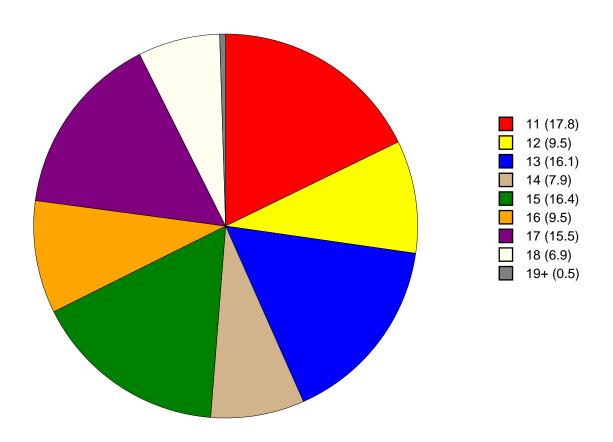


Figure 3: Age Chart

Ethnic Origin Chart

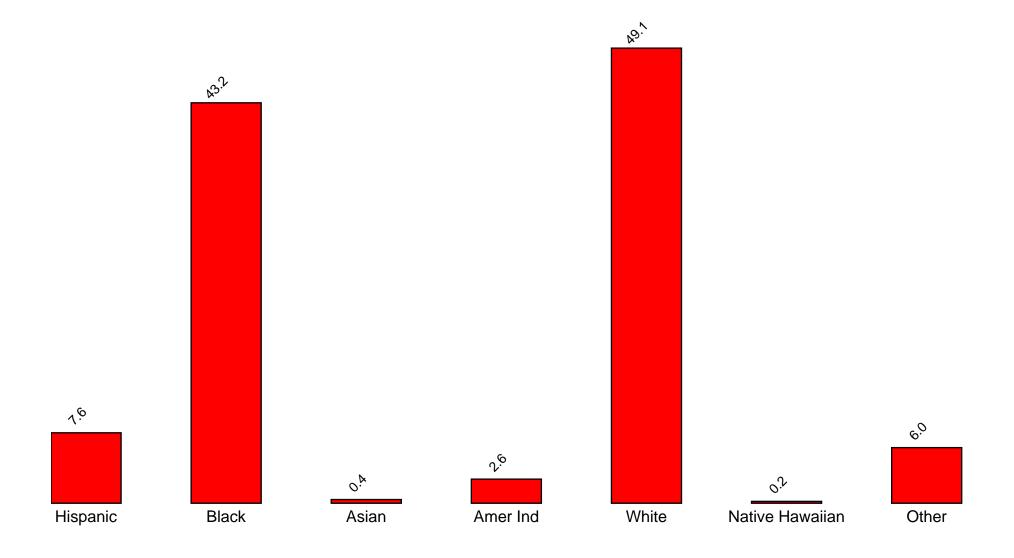


Figure 4: Ethnic Origin Chart

2 PERCENTAGE TABLES

The following tables contain frequency distribution detailing how your students responded to each question on the survey. The tables appear in the same order as the questions on the survey. The tables include breakdowns by grade level as well as overall percentages. The *N* of *Valid* row is a frequency count of the number of valid responses to each question for each grade and overall. The *N* of *Miss* row is a frequency count of the number of invalid(marked more than one response) or missing (i.e. did not respond) responses to each question for each grade and overall.

For the questions that allowed more than one response (i.e. race, live with, etc.) each response becomes a separate table. If a student did not mark the response, that was counted as a NO response, and if they did mark the response, that was counted as a YES response. Since a non response is a valid response for these questions, the *N of Miss* will always be zero for these questions.

Table 1: Sex

Response	6	8	10	12	Total	
Male	49.6	47.2	44.3	47.4	47.1	
Female	50.4	52.8	55.7	52.6	52.9	
N of Valid	738	625	698	557	2618	
N of Miss	22	16	10	10	58	

Table 2: Age

Response	6	8	10	12	Total	
10 or younger	0.0	0.0	0.0	0.0	0.0	
11	62.7	0.0	0.0	0.0	17.8	
12	33.5	0.0	0.0	0.0	9.5	
13	3.7	62.5	0.0	0.0	16.1	
14	0.1	32.3	0.1	0.0	7.9	
15	0.0	5.0	57.7	0.0	16.4	
16	0.0	0.2	35.3	0.5	9.5	
17	0.0	0.0	6.4	65.3	15.5	
18	0.0	0.0	0.4	32.0	6.9	
19 or older	0.0	0.0	0.0	2.1	0.5	
N of Valid	758	640	702	562	2662	
N of Miss	2	1	6	5	14	

Table 3: Are you Hispanic or Latino?

Response	6	8	10	12	Total	
No	92.2	92.2	91.4	94.2	92.4	
Yes	7.8	7.8	8.6	5.8	7.6	
N of Valid	720	626	677	551	2574	
N of Miss	40	15	31	16	102	

Table 4: What is your race? Black or African American

Response	6	8	10	12	Total	
No	59.9	59.9	54.7	51.9	56.8	
Yes	40.1	40.1	45.3	48.1	43.2	
N of Valid	760	641	708	567	2676	
N of Miss	0	0	0	0	0	

Table 5: What is your race? Asian

Response	6	8	10	12	Total
No	100.0	99.7	99.3	99.3	99.6
Yes	0.0	0.3	0.7	0.7	0.4
N of Valid	760	641	708	567	2676
N of Miss	0	0	0	0	0

Table 6: What is your race? American Indian

Response	6	8	10	12	Total	
No	96.2	96.3	98.2	99.3	97.4	
Yes	3.8	3.7	1.8	0.7	2.6	
N of Valid	760	641	708	567	2676	
N of Miss	0	0	0	0	0	

Table 7: What is your race? Alaska Native

Response	6	8	10	12	Total	
No	99.9	100.0	100.0	100.0	100.0	
Yes	0.1	0.0	0.0	0.0	0.0	
N of Valid	760	641	708	567	2676	
N of Miss	0	0	0	0	0	

Table 8: What is your race? White

Response	6	8	10	12	Total	
No	49.5	47.0	53.4	54.3	50.9	
Yes	50.5	53.0	46.6	45.7	49.1	
N of Valid	760	641	708	567	2676	
N of Miss	0	0	0	0	0	

Table 9: What is your race? Native Hawaiian or Other Pacific Islander

Response	6	8	10	12	Total	
No	99.9	99.8	99.9	99.6	99.8	
Yes	0.1	0.2	0.1	0.4	0.2	
N of Valid	760	641	708	567	2676	
N of Miss	0	0	0	0	0	

Table 10: What is your race? Other

Response	6	8	10	12	Total	
No	93.2	93.3	93.8	96.1	94.0	
Yes	6.8	6.7	6.2	3.9	6.0	
N of Valid	760	641	708	567	2676	
N of Miss	0	0	0	0	0	

Table 11: What is the highest level of schooling completed by your mother or father?

Response	6	8	10	12	Total
Completed grade school or less	2.3	3.5	1.3	1.8	2.2
Some high school	4.1	5.9	8.9	10.5	7.2
Completed high school	15.6	23.8	27.4	36.2	25.1
Some college	10.8	15.0	18.1	16.8	15.0
Completed college	25.5	23.3	22.8	20.7	23.2
Graduate or professional school after col-	8.5	7.7	6.5	6.1	7.3
lege					
Don't know	31.6	19.8	13.5	7.1	18.7
Does not apply	1.6	1.0	1.4	0.9	1.
N of Valid	738	622	696	561	26
N of Miss	22	19	12	6	!

Table 12: Think of where you live most of the time. Which of the following people live there with you? Mother

Response	6	8	10	12	Total	
No	11.8	16.7	17.1	22.2	16.6	
Yes	88.2	83.3	82.9	77.8	83.4	
N of Valid	760	641	708	567	2676	
N of Miss	0	0	0	0	0	

Table 13: Think of where you live most of the time. Which of the following people live there with you? Stepmother

Response	6	8	10	12	Total	
No	96.4	94.2	93.9	95.6	95.1	
Yes	3.6	5.8	6.1	4.4	4.9	
N of Valid	760	641	708	567	2676	_
N of Miss	0	0	0	0	0	

Table 14: Think of where you live most of the time. Which of the following people live there with you? Foster Mother

Response	6	8	10	12	Total	
No	99.3	98.8	99.4	98.6	99.1	
Yes	0.7	1.2	0.6	1.4	0.9	
N of Valid	760	641	708	567	2676	
N of Miss	0	0	0	0	0	

Table 15: Think of where you live most of the time. Which of the following people live there with you? Grandmother

Response	6	8	10	12	Total	
No	85.5	85.8	88.8	88.2	87.0	
Yes	14.5	14.2	11.2	11.8	13.0	
N of Valid	760	641	708	567	2676	
N of Miss	0	0	0	0	0	

Table 16: Think of where you live most of the time. Which of the following people live there with you? Aunt

Response	6	8	10	12	Total
No	93.6	94.5	95.5	94.7	94.5
Yes	6.4	5.5	4.5	5.3	5.5
N of Valid	760	641	708	567	2676
N of Miss	0	0	0	0	0

Table 17: Think of where you live most of the time. Which of the following people live there with you? Father

Response	6	8	10	12	Total	
No	47.6	49.8	51.4	57.1	51.2	
Yes	52.4	50.2	48.6	42.9	48.8	
N of Valid	760	641	708	567	2676	
N of Miss	0	0	0	0	0	

Table 18: Think of where you live most of the time. Which of the following people live there with you? Stepfather

Response	6	8	10	12	Total	
No	84.6	83.0	85.0	84.0	84.2	
Yes	15.4	17.0	15.0	16.0	15.8	
N of Valid	760	641	708	567	2676	
N of Miss	0	0	0	0	0	

Table 19: Think of where you live most of the time. Which of the following people live there with you? Foster Father

Response	6	8	10	12	Total	
No	99.6	99.2	99.9	98.9	99.4	
Yes	0.4	0.8	0.1	1.1	0.6	
N of Valid	760	641	708	567	2676	
N of Miss	0	0	0	0	0	

Table 20: Think of where you live most of the time. Which of the following people live there with you? Grandfather

Response	6	8	10	12	Total	
No	92.4	92.8	94.5	95.6	93.7	
Yes	7.6	7.2	5.5	4.4	6.3	
N of Valid	760	641	708	567	2676	
N of Miss	0	0	0	0	0	

Table 21: Think of where you live most of the time. Which of the following people live there with you? Uncle

Response	6	8	10	12	Total	
No	94.1	96.1	96.3	95.8	95.5	
Yes	5.9	3.9	3.7	4.2	4.5	
N of Valid	760	641	708	567	2676	
N of Miss	0	0	0	0	0	

Table 22: Think of where you live most of the time. Which of the following people live there with you? Other Adults

Response	6	8	10	12	Total
No	96.7	97.8	98.2	96.1	97.2
Yes	3.3	2.2	1.8	3.9	2
N of Valid	760	641	708	567	26
N of Miss	0	0	0	0	

Table 23: Think of where you live most of the time. Which of the following people live there with you? Brother(s)

Response	6	8	10	12	Total	
No	55.7	55.7	59.2	67.0	59.0	
Yes	44.3	44.3	40.8	33.0	41.0	
N of Valid	760	641	708	567	2676	
N of Miss	0	0	0	0	0	

Table 24: Think of where you live most of the time. Which of the following people live there with you? Stepbrother(s)

Response	6	8	10	12	Total
No	97.0	96.7	97.0	97.5	97.0
Yes	3.0	3.3	3.0	2.5	3.0
N of Valid	760	641	708	567	2676
N of Miss	0	0	0	0	0

Table 25: Think of where you live most of the time. Which of the following people live there with you? Sister(s)

Response	6	8	10	12	Total	
No	55.8	58.5	60.7	66.8	60.1	
Yes	44.2	41.5	39.3	33.2	39.9	
N of Valid	760	641	708	567	2676	
N of Miss	0	0	0	0	0	

Table 26: Think of where you live most of the time. Which of the following people live there with you? Stepsister(s)

Response	6	8	10	12	Total
No	96.3	96.9	96.2	98.2	96
Yes	3.7	3.1	3.8	1.8	
N of Valid	760	641	708	567	
N of Miss	0	0	0	0	

Table 27: Think of where you live most of the time. Which of the following people live there with you? Other Children

Response	6	8	10	12	Total		
No	93.8	95.9	93.5	91.5	93.8		
Yes	6.2	4.1	6.5	8.5	6.2		
N of Valid	760	641	708	567	2676		
N of Miss	0	0	0	0	0		

Table 28: In my school, students have lots of chances to help decide things like class activities and rules.

Response	6	8	10	12	Total	
NO!	23.6	22.0	24.4	26.7	24.1	
no	39.1	33.3	33.1	33.7	35.0	
yes	29.6	37.1	35.8	30.8	33.3	
YES!	7.7	7.6	6.7	8.7	7.6	
N of Valid	742	628	701	561	2632	
N of Miss	18	13	7	6	44	

Table 29: Teachers ask me to work on special classroom projects.

Response	6	8	10	12	Total		
NO!	11.3	10.0	14.3	10.7	11.6		
no	29.5	36.8	38.9	37.1	35.4		
yes	40.8	42.6	38.4	42.2	40.9		
YES!	18.5	10.6	8.4	10.0	12.1		
N of Valid	746	631	701	561	2639		
N of Miss	14	10	7	6	37		

Table 30: My teacher(s) notices when I am doing a good job and lets me know about it.

Response	6	8	10	12	Total
NO!	4.2	5.9	8.0	5.5	5.9
no	9.3	15.3	15.2	16.9	13.9
yes	44.8	43.5	52.8	50.4	47.8
YES!	41.8	35.4	23.9	27.1	32.4
N of Valid	744	628	702	561	2635
N of Miss	16	13	6	6	41

Table 31: There are lots of chances for students in my school to get involved in sports, clubs, and other school activities outside of class.

Response	6	8	10	12	Total
NO!	7.3	3.5	2.6	3.0	4.2
no	13.3	7.6	7.7	7.3	9.2
yes	42.7	38.5	38.9	38.7	39.8
YES!	36.7	50.4	50.9	51.0	46.8
N of Valid	743	633	700	563	2639
N of Miss	17	8	8	4	37

Table 32: There are lots of chances for students in my school to talk with a teacher one-on-one.

Response	6	8	10	12	Total	
NO!	6.0	6.4	6.7	6.1	6.3	
no	15.9	19.3	23.7	22.7	20.2	
yes	44.4	45.9	49.6	47.8	46.8	
YES!	33.7	28.4	20.0	23.4	26.6	
N of Valid	744	627	700	559	2630	
N of Miss	16	14	8	8	46	

Table 33: I feel safe at my school.

Response 6	8	10	12	Total
NO! 10.2	13.1	13.6	11.2	12.0
no 13.8	22.3	22.2	20.5	19.5
yes 38.0	39.9	50.5	50.8	44.5
YES! 38.0	24.7	13.7	17.5	24.0
N of Valid 747	624	699	561	2631
N of Miss 13	17	9	6	45

Table 34: The school lets my parents know when I have done something well.

Response	6	8	10	12	Total	
NO!	11.5	20.8	25.1	27.8	20.8	
no	26.9	37.2	40.2	40.6	35.8	
yes	36.5	29.1	26.8	24.6	29.6	
YES!	25.1	12.9	7.9	7.0	13.8	
N of Valid	746	626	694	561	2627	
N of Miss	14	15	14	6	49	

Table 35: My teachers praise me when I work hard in school.

Response	6	8	10	12	Total	
NO!	12.8	17.5	18.8	18.0	16.6	
no	24.4	34.1	36.2	35.7	32.3	
yes	42.0	35.5	35.6	38.4	38.0	
YES!	20.8	12.9	9.5	7.9	13.1	
N of Valid	741	622	697	560	2620	
N of Miss	19	19	11	7	56	

Table 36: Are your school grades better than the grades of most students in your class?

Response	6	8	10	12	Total
NO!	9.3	7.5	8.5	7.2	8.2
no	27.0	25.2	26.8	26.0	26.3
yes	42.2	45.1	44.6	48.9	45.0
YES!	21.5	22.2	20.1	17.9	20.5
N of Valid	741	627	697	558	2623
N of Miss	19	14	11	9	53

Table 37: I have lots of chances to be part of class discussions or activities.

Response	6	8	10	12	Total	
NO!	5.4	5.6	5.0	3.1	4.8	
no	15.1	18.7	15.6	16.8	16.5	
yes	50.0	51.7	60.7	58.9	55.1	
YES!	29.5	24.0	18.7	21.3	23.6	
N of Valid	746	625	694	555	2620	
N of Miss	14	16	14	12	56	

Table 38: Now thinking back over the past year in school, how often did you: enjoy being in school?

Response	6	8	10	12	Total	
Never	10.9	8.1	10.7	8.7	9.7	
Seldom	8.2	11.6	12.7	14.3	11.5	
Sometimes	42.1	49.1	44.2	46.7	45.3	
Often	20.5	20.6	19.7	20.7	20.3	
Almost always	18.2	10.8	12.8	9.6	13.2	
N of Valid	741	632	702	561	2636	
N of Miss	19	9	6	6	40	

Table 39: Now thinking back over the past year in school, how often did you: hate being in school?

Response	6	8	10	12	Total	
Never	15.7	7.9	6.3	6.5	9.4	
Seldom	20.1	20.5	23.7	20.1	21.1	
Sometimes	32.9	36.9	32.7	33.9	34.0	
Often	15.9	21.6	22.0	26.3	21.1	
Almost always	15.4	13.0	15.4	13.3	14.4	
N of Valid	741	629	701	558	2629	
N of Miss	19	12	7	9	47	

Table 40: Now thinking back over the past year in school, how often did you: try to do your best work in school?

Response	6	8	10	12	Total	
Never	1.2	0.5	0.9	0.5	0.8	
Seldom	1.5	2.5	3.0	3.2	2.5	
Sometimes	8.1	11.6	15.6	18.0	13.0	
Often	19.4	29.4	31.2	34.2	28.1	
Almost always	69.7	56.0	49.3	44.0	55.5	
N of Valid	737	632	698	555	2622	
N of Miss	23	9	10	12	54	

Table 41: How often do you feel that the school work you are assigned is meaningful and important?

Response	6	8	10	12	Total	
Never	5.4	5.7	6.9	6.5	6.1	
Seldom	7.6	16.4	17.9	18.7	14.8	
Sometimes	19.9	31.2	32.5	36.2	29.5	
Often	32.5	27.2	26.2	26.3	28.2	
Almost always	34.7	19.4	16.6	12.4	21.4	
N of Valid	727	628	699	556	2610	
N of Miss	33	13	9	11	66	

Table 42: Putting them all together, what were your grades like last year?

Response	6	8	10	12	Total	
Mostly F's	3.0	2.0	1.6	0.4	1.8	
Mostly D's	3.4	4.0	6.9	3.8	4.6	
Mostly C's	15.0	25.1	30.5	31.1	25.0	
Mostly B's	36.1	36.2	39.2	45.0	38.9	
Mostly A's	42.6	32.7	21.7	19.7	29.7	
N of Valid	707	597	678	553	2535	
N of Miss	53	44	30	14	141	

Table 43: How important do you think the things you are learning in school are going to be for your later life?

Response	6	8	10	12	Total	
Very important 6	5.6	45.6	33.9	28.4	44.5	
Quite important 1	.8.1	26.4	23.9	25.0	23.1	
Fairly important 1	.1.3	18.6	24.5	28.5	20.2	
Slightly important	3.5	6.9	14.5	15.4	9.8	
Not at all important	1.5	2.6	3.1	2.7	2.4	
N of Valid	742	625	702	557	2626	
N of Miss	18	16	6	10	50	

Table 44: How interesting are most of your courses to you?

Response	6	8	10	12	Total	
Very interesting and stimulating	21.9	12.9	8.7	9.5	13.6	
Quite interesting	32.1	27.6	24.6	24.2	27.3	
Fairly interesting	29.7	36.0	39.0	40.5	36.0	
Slightly dull	9.9	16.4	19.9	18.8	16.1	
Very dull	6.4	7.0	7.7	7.0	7.0	
N of Valid	735	627	702	558	2622	
N of Miss	25	14	6	9	54	

Table 45: During the LAST FOUR WEEKS how many whole days of school have you missed because you skipped or 'cut'?

Response	6	8	10	12	Total
None	72.5	78.5	74.5	67.6	73.4
1	11.8	8.9	9.3	12.9	10.7
2	6.6	4.4	6.7	7.3	6.3
3	4.0	3.7	4.0	5.6	4.3
4-5	3.3	3.6	2.9	4.9	3.6
6-10	1.2	0.2	1.3	1.1	1.0
11 or more	0.6	0.8	1.3	0.5	0.8
N of Valid	723	618	698	550	2589
N of Miss	37	23	10	17	87

Table 46: Think of your four best friends (the friends you feel closest to). In the past year (12 months), how many of your best friends have: participated in clubs, organizations or activities at school?

Response	6	8	10	12	Total	
0	18.0	10.5	12.2	9.6	12.9	
1	15.2	12.4	13.5	12.7	13.5	
2	18.7	20.1	20.9	22.3	20.4	
3	17.5	17.4	16.6	16.7	17.1	
4	30.5	39.7	36.7	38.8	36.1	
N of Valid	737	622	697	552	2608	
N of Miss	23	19	11	15	68	

Table 47: Think of your four best friends (the friends you feel closest to). In the past year (12 months), how many of your best friends have: smoked cigarettes?

Response	6	8	10	12	Total	
0	86.8	61.2	44.9	39.9	59.6	
1	7.6	14.1	17.0	15.0	13.2	
2	2.0	10.0	13.8	14.9	9.8	
3	1.1	6.8	8.8	9.6	6.3	
4	2.4	7.9	15.5	20.7	11.1	
N of Valid	735	619	695	552	2601	
N of Miss	25	22	13	15	75	

Table 48: Think of your four best friends (the friends you feel closest to). In the past year (12 months), how many of your best friends have: tried beer, wine or hard liquor (for example, vodka, whiskey, or gin) when their parents didn't know about it?

Response	6	8	10	12	Total
0	72.9	44.2	25.2	21.7	42.5
1	12.6	14.8	12.6	11.9	13.0
2	6.3	14.8	16.5	14.1	12.7
3	2.7	9.2	13.8	12.7	9.3
4	5.5	16.9	31.9	39.6	22.5
N of Valid	741	620	698	553	2612
N of Miss	19	21	10	14	64

Table 49: Think of your four best friends (the friends you feel closest to). In the past year (12 months), how many of your best friends have: made a commitment to stay drug-free?

Response	6	8	10	12	Total	
0	14.6	20.6	34.0	31.3	24.8	
1	6.6	11.5	16.3	18.4	12.8	
2	6.3	10.5	12.7	14.0	10.6	
3	8.5	12.8	7.6	10.9	9.8	
4	64.1	44.6	29.5	25.3	42.0	
N of Valid	732	617	695	549	2593	
N of Miss	28	24	13	18	83	

Table 50: Think of your four best friends (the friends you feel closest to). In the past year (12 months), how many of your best friends have: used marijuana?

Response	6	8	10	12	Total		
0	94.7	78.5	54.8	46.7	70.0		
1	2.9	6.3	14.0	14.2	9.1		
2	1.4	6.1	11.5	12.7	7.6		
3	0.4	3.7	6.6	9.8	4.9		
4	0.7	5.3	13.1	16.5	8.5		
N of Valid	732	619	695	550	2596		
N of Miss	28	22	13	17	80		

Table 51: Think of your four best friends (the friends you feel closest to). In the past year (12 months), how many of your best friends have: tried to do well in school?

Response	6	8	10	12	Total	
0	3.5	2.4	4.2	3.1	3.3	
1	3.0	5.6	6.9	7.2	5.6	
2	8.7	11.8	14.8	16.8	12.8	
3	13.0	18.4	19.5	20.1	17.5	
4	71.8	61.8	54.7	52.7	60.8	
N of Valid	737	620	698	552	2607	
N of Miss	23	21	10	15	69	

Table 52: Think of your four best friends (the friends you feel closest to). In the past year (12 months), how many of your best friends have: used LSD, cocaine, amphetamines, or other illegal drugs?

Response	6	8	10	12	Total
0	96.3	90.5	85.8	86.3	90.0
1	1.6	5.2	6.0	5.4	4.5
2	0.7	2.4	3.3	2.7	2.2
3	1.0	0.5	1.9	1.4	1.2
4	0.4	1.4	3.0	4.1	2.
N of Valid	734	621	696	555	26
N of Miss	26	20	12	12	7

Table 53: Think of your four best friends (the friends you feel closest to). In the past year (12 months), how many of your best friends have: been suspended from school?

Response	6	8	10	12	Total	
0	60.2	42.2	55.6	64.7	55.6	
1	19.8	21.9	18.6	14.1	18.8	
2	7.2	15.6	12.6	9.6	11.1	
3	4.8	6.9	4.0	4.3	5.0	
4	8.0	13.4	9.2	7.2	9.5	
N of Valid	734	621	693	553	2601	
N of Miss	26	20	15	14	75	

Table 54: Think of your four best friends (the friends you feel closest to). In the past year (12 months), how many of your best friends have: liked school?

Response	6	8	10	12	Total	
0	27.7	29.5	35.8	33.8	31.6	
1	9.9	16.7	12.2	13.7	12.9	
2	17.2	20.9	19.0	23.3	19.8	
3	17.9	13.3	14.2	14.6	15.1	
4	27.3	19.6	18.8	14.6	20.5	
N of Valid	739	617	696	554	2606	
N of Miss	21	24	12	13	70	

Table 55: Think of your four best friends (the friends you feel closest to). In the past year (12 months), how many of your best friends have: carried a handgun?

Response	6	8	10	12	Total
0	91.2	87.1	84.8	79.6	86.0
1	3.3	7.1	6.4	9.9	6
2	2.4	2.4	2.9	4.5	
3	0.5	1.1	1.6	1.3	
4	2.6	2.3	4.3	4.7	
N of Valid	737	619	698	554	
N of Miss	23	22	10	13	

Table 56: Think of your four best friends (the friends you feel closest to). In the past year (12 months), how many of your best friends have: sold illegal drugs?

Response	6	8	10	12	Total
0	96.7	91.3	81.6	76.1	87.0
1	1.6	5.0	6.6	11.2	5.8
2	0.5	1.9	3.5	6.1	2.8
3	0.3	0.8	3.2	3.1	1
4	0.8	1.0	5.2	3.4	
N of Valid	736	618	694	553	
N of Miss	24	23	14	14	

Table 57: Think of your four best friends (the friends you feel closest to). In the past year (12 months), how many of your best friends have: regularly attended religious services?

Response	6	8	10	12	Total	
0 24.	1 1	19.5	18.7	19.1	20.5	
1 6.	2 1	10.9	14.1	16.2	11.6	
2 10.	8 1	15.3	20.2	20.9	16.5	
3 13.	4 1	15.0	16.4	16.8	15.3	
4 45.	4 3	39.3	30.5	27.0	36.1	
N of Valid 72	9	615	694	549	2587	
N of Miss 3	1	26	14	18	89	

Table 58: Think of your four best friends (the friends you feel closest to). In the past year (12 months), how many of your best friends have: stolen or tried to steal a motor vehicle such as a car or motorcycle?

Response	6	8	10	12	Total
0	93.1	92.9	88.1	91.9	91.5
1	3.2	3.2	7.2	4.9	4.6
2	1.5	2.3	2.3	1.3	1
3	0.5	0.5	0.9	1.1	
4	1.6	1.1	1.6	0.9	
N of Valid	739	622	697	554	
N of Miss	21	19	11	13	

Table 59: Think of your four best friends (the friends you feel closest to). In the past year (12 months), how many of your best friends have: been arrested?

Response	6	8	10	12	Total		
0	88.6	78.9	72.0	74.9	79.0		
1	7.4	13.7	13.8	13.9	12.0		
2	2.2	4.3	8.6	7.0	5.4		
3	0.7	1.1	1.4	1.8	1.2		
4	1.1	1.9	4.2	2.3	2.4		
N of Valid	739	622	696	554	2611		
N of Miss	21	19	12	13	65		

Table 60: Think of your four best friends (the friends you feel closest to). In the past year (12 months), how many of your best friends have: dropped out of school?

Response	6	8	10	12	Total
0	94.4	93.6	84.9	79.2	88.5
1	3.3	4.3	9.6	14.1	7.5
2	1.1	0.8	2.4	4.3	2.1
3	0.1	0.6	1.0	1.1	0.7
4	1.1	0.6	2.0	1.3	1
N of Valid	738	622	697	552	26
N of Miss	22	19	11	15	

Table 61: Think of your four best friends (the friends you feel closest to). In the past year (12 months), how many of your best friends have: been members of a gang?

Response	6	8	10	12	Total
0	80.1	73.1	73.9	76.2	75.9
1	6.5	7.1	7.0	5.2	6.
2	4.1	5.8	4.4	5.2	
3	2.8	3.9	3.3	2.3	
4	6.5	10.2	11.3	11.0	
N of Valid	738	620	697	554	
N of Miss	22	21	11	13	

Table 62: What are the chances you would be seen as cool if you: smoked cigarettes?

Response	6	8	10	12	Total		
No or very little chance	85.5	64.3	54.6	51.9	65.0		
Little chance	6.7	14.3	19.4	20.4	14.8		
Some chance	3.1	11.1	14.3	17.5	11.1		
Pretty good chance	2.3	5.6	6.6	5.8	5.0		
Very good chance	2.3	4.8	5.1	4.5	4.1		
N of Valid	733	624	701	555	2613		
N of Miss	27	17	7	12	63		

Table 63: What are the chances you would be seen as cool if you: worked hard at school?

Response	6	8	10	12	Total	
No or very little chance	9.8	11.8	16.0	13.7	12.8	
Little chance	8.3	16.8	17.3	17.1	14.6	
Some chance	9.7	17.9	21.3	24.0	17.8	
Pretty good chance	18.4	20.0	18.7	18.7	18.9	
Very good chance	53.9	33.5	26.6	26.5	35.9	
N of Valid	735	626	699	555	2615	
N of Miss	25	15	9	12	61	

Table 64: What are the chances you would be seen as cool if you: began drinking alcoholic beverages regularly, that is, at least once or twice a month?

Response	6	8	10	12	Total	
No or very little chance	82.2	56.8	36.5	36.5	54.2	
Little chance	7.1	12.4	15.9	15.5	12.5	
Some chance	4.5	15.3	20.3	24.2	15.5	
Pretty good chance	2.3	8.2	14.6	13.5	9.4	
Very good chance	3.8	7.2	12.6	10.3	8.4	
N of Valid	732	621	698	554	2605	
N of Miss	28	20	10	13	71	

Table 65: What are the chances you would be seen as cool if you: defended someone who was being verbally abused at school?

Response	6	8	10	12	Total	
No or very little chance	23.0	17.7	17.6	13.7	18.3	
Little chance	8.9	11.8	14.2	12.8	11.8	
Some chance	13.1	16.4	19.9	24.4	18.1	
Pretty good chance	17.8	25.9	24.1	22.0	22.3	
Very good chance	37.2	28.2	24.1	27.1	29.4	
N of Valid	734	621	697	554	2606	
N of Miss	26	20	11	13	70	

Table 66: What are the chances you would be seen as cool if you: smoked marijuana?

Response	6	8	10	12	Total
No or very little chance	91.8	72.1	54.7	52.4	68.8
Little chance	3.1	9.0	13.3	14.0	9.6
Some chance	1.5	6.9	12.2	16.4	8.8
Pretty good chance	1.2	5.0	11.9	6.9	6.2
Very good chance	2.3	6.9	7.9	10.4	6.6
N of Valid	734	621	698	550	2603
N of Miss	26	20	10	17	73

Table 67: What are the chances you would be seen as cool if you: carried a handgun?

Response	6	8	10	12	Total	
No or very little chance	85.8	73.8	68.3	65.8	74.0	
Little chance	5.1	8.4	10.6	11.8	8.8	
Some chance	2.9	6.1	9.0	10.8	7.0	
Pretty good chance	1.5	4.5	4.6	4.9	3.8	
Very good chance	4.8	7.2	7.4	6.7	6.5	
N of Valid	730	621	698	553	2602	
N of Miss	30	20	10	14	74	

Table 68: What are the chances you would be seen as cool if you: regularly volunteered to do community service?

Response	6	8	10	12	Total		
No or very little chance	32.9	37.3	38.0	31.7	35.1		
Little chance	11.6	17.5	18.9	21.6	17.1		
Some chance	15.3	16.7	19.8	20.5	17.9		
Pretty good chance	14.3	14.3	11.3	12.1	13.0		
Very good chance	25.8	14.3	12.0	14.1	16.9		
N of Valid	732	624	698	555	2609		
N of Miss	28	17	10	12	67		

Table 69: How old were you when you first: smoked marijuana?

Response	6	8	10	12	Total
Never	98.1	88.3	74.2	61.6	81.7
10 or younger	0.9	2.4	2.9	2.2	2.1
11	0.7	1.0	1.6	1.6	1.2
12	0.3	3.4	3.2	2.0	2.1
13	0.0	3.5	3.4	4.7	2.7
14	0.0	1.3	5.7	4.5	2.8
15	0.0	0.0	7.0	7.2	3.4
16	0.0	0.0	1.7	10.0	2.6
17 or older	0.0	0.2	0.3	6.3	1.4
N of Valid	746	626	698	558	2628
N of Miss	14	15	10	9	48

Table 70: How old were you when you first: smoked a cigarette, even just a puff?

Response	6	8	10	12	Total	
Never	83.0	59.0	47.6	36.3	57.9	
10 or younger	12.1	16.8	18.1	14.1	15.2	
11	4.2	6.2	6.0	4.5	5.2	
12	0.4	10.1	6.7	7.9	6.0	
13	0.3	5.8	7.2	7.7	5.0	
14	0.0	1.6	6.9	8.6	4.0	
15	0.0	0.3	5.3	6.8	2.9	
16	0.0	0.0	2.2	8.6	2.4	
17 or older	0.0	0.2	0.0	5.7	1.3	
N of Valid	742	625	697	560	2624	
N of Miss	18	16	11	7	52	

Table 71: How old were you when you first: had more than a sip or two of beer, wine or hard liquor (for example, vodka, whiskey, or gin)?

Response	6	8	10	12	Total
Never	68.5	43.2	30.0	22.4	42.4
10 or younger	17.4	21.2	14.6	11.8	16.4
11	11.0	8.1	4.7	3.0	7.0
12	2.7	11.7	6.7	6.3	6.6
13	0.3	12.8	9.3	8.2	7.3
14	0.0	2.1	13.3	10.0	6.2
15	0.0	1.0	16.2	12.5	7.2
16	0.0	0.0	4.3	17.4	4.9
17 or older	0.1	0.0	0.7	8.2	2.0
N of Valid	745	618	697	558	2618
N of Miss	15	23	11	9	5

Table 72: How old were you when you first: began drinking alcoholic beverages regularly, that is, at least once or twice a month?

Response	6	8	10	12	Total
Never	93.7	83.3	66.2	58.0	76.3
10 or younger	2.3	2.2	3.0	0.9	2.2
11	2.6	1.6	1.3	0.4	1.
12	0.9	3.4	2.9	2.0	2.2
13	0.4	7.2	4.9	4.3	4.0
14	0.0	2.1	5.9	3.4	2.
15	0.0	0.2	12.2	7.3	4
16	0.0	0.0	3.4	13.0	3
17 or older	0.1	0.0	0.3	10.7	
N of Valid	745	624	699	560	-
N of Miss	15	17	9	7	

Table 73: How old were you when you first: used phenoxydine (pox, px, breeze)?

Response	6	8	10	12	Total
Never	100.0	100.0	100.0	100.0	100.0
10 or younger	0.0	0.0	0.0	0.0	0.0
11	0.0	0.0	0.0	0.0	0.0
12	0.0	0.0	0.0	0.0	0.0
13	0.0	0.0	0.0	0.0	0.0
14	0.0	0.0	0.0	0.0	0.0
15	0.0	0.0	0.0	0.0	0.0
16	0.0	0.0	0.0	0.0	0.0
17 or older	0.0	0.0	0.0	0.0	0.0
N of Valid	741	622	693	557	2613
N of Miss	19	19	15	10	63

Table 74: How old were you when you first: got suspended from school?

Response	6	8	10	12	Total
Never	82.4	67.5	64.6	63.1	70.0
10 or younger	9.5	6.9	9.8	7.0	8.4
11	7.1	6.3	2.3	3.2	4.8
12	0.7	8.7	6.1	3.4	4.6
13	0.1	8.7	6.3	6.1	5.1
14	0.1	1.9	4.6	4.1	2.0
15	0.0	0.0	4.9	5.9	2
16	0.0	0.0	1.4	4.7	1
17 or older	0.0	0.0	0.0	2.3	
N of Valid	744	622	694	556	2
N of Miss	16	19	14	11	

Table 75: How old were you when you first: got arrested?

Response	6	8	10	12	Total
Never	96.4	92.5	86.8	85.0	90.5
10 or younger	1.9	1.1	0.3	0.4	1.
11	1.1	0.6	0.6	0.7	
12	0.7	2.2	1.3	1.3	
13	0.0	2.9	2.3	1.3	
14	0.0	0.6	2.4	1.3	I
15	0.0	0.0	5.0	3.2	
16	0.0	0.0	1.2	3.9	
17 or older	0.0	0.0	0.1	3.0	I
N of Valid	746	623	695	560	١
N of Miss	14	18	13	7	

Table 76: How old were you when you first: carried a handgun?

Response	6	8	10	12	Total
Never	94.3	92.0	90.4	88.7	91.5
10 or younger	3.1	1.3	1.4	1.6	1.9
11	1.8	8.0	1.0	0.2	1.
12	0.5	2.2	0.9	0.4	1
13	0.1	2.6	0.9	0.9	
14	0.1	1.1	1.9	1.4	
15	0.0	0.0	2.6	1.3	
16	0.0	0.0	0.9	2.9	
17 or older	0.0	0.0	0.1	2.7	
N of Valid	735	624	696	557	
N of Miss	25	17	12	10	

Table 77: How old were you when you first: attacked someone with the idea of seriously hurting them?

Response	6	8	10	12	Total
Never	81.4	75.2	71.9	69.1	74.8
10 or younger	8.6	4.2	6.6	5.9	6.5
11	7.3	3.5	2.3	2.0	3
12	2.0	6.0	3.2	2.1	
13	0.3	8.5	4.4	2.5	
14	0.0	2.3	5.0	4.6	
15	0.0	0.3	4.4	4.1	
16	0.0	0.0	1.7	6.1	
17 or older	0.4	0.0	0.4	3.6	I
N of Valid	741	621	697	560	1
N of Miss	19	20	11	7	

Table 78: How old were you when you first: belonged to a gang?

Response	6	8	10	12	Total
Never	93.2	86.6	87.8	87.1	88.9
10 or younger	3.1	1.9	1.9	0.9	2.0
11	2.4	1.6	0.9	0.4	1
12	0.7	3.0	1.6	1.8	
13	0.3	5.9	2.4	1.4	
14	0.0	1.0	2.3	2.0	
15	0.1	0.0	1.7	2.0	
16	0.0	0.0	1.3	2.7	
17 or older	0.1	0.0	0.1	1.8	
N of Valid	740	626	698	560	
N of Miss	20	15	10	7	I

Table 79: How wrong do you think it is for someone your age to: take a handgun to school?

Response	6	8	10	12	Total
Very wrong	90.9	83.7	81.7	87.8	86.1
Wrong	6.4	11.0	12.4	7.0	9.2
A little bit wrong	2.0	3.7	4.0	3.9	3.3
Not wrong at all	0.7	1.6	1.9	1.3	1.3
N of Valid	748	626	700	558	2632
N of Miss	12	15	8	9	44

Table 80: How wrong do you think it is for someone your age to: steal anything worth more than \$5?

Response	6	8	10	12	Total	
Very wrong	68.2	54.8	52.2	61.3	59.3	
Wrong	24.0	29.9	30.3	26.7	27.6	
A little bit wrong	6.2	11.5	12.5	9.7	9.9	
Not wrong at all	1.6	3.8	5.0	2.3	3.2	
N of Valid	746	626	694	555	2621	
N of Miss	14	15	14	12	55	

Table 81: How wrong do you think it is for someone your age to: pick a fight with someone?

Response	6	8	10	12	Total
Very wrong	51.5	39.4	39.8	48.7	44.9
Wrong	27.5	30.6	32.9	28.0	29.8
A little bit wrong	16.1	21.8	20.5	18.5	19.1
Not wrong at all	4.8	8.2	6.9	4.8	6.2
N of Valid	745	620	694	557	2616
N of Miss	15	21	14	10	60

Table 82: How wrong do you think it is for someone your age to: attack someone with the idea of seriously hurting them?

Response 6	8	10	12	Total
Very wrong 76.6	66.1	60.0	59.2	66.0
Wrong 12.2	17.0	19.9	21.8	17.4
A little bit wrong 6.8	11.4	13.3	12.8	10.9
Not wrong at all 4.4	5.5	6.7	6.3	5.7
N of Valid 748	622	698	556	2624
N of Miss 12	19	10	11	52

Table 83: How wrong do you think it is for someone your age to: stay away from school all day when their parents think they are at school?

Response	6	8	10	12	Total		
Very wrong	80.7	62.6	48.5	47.1	60.7		
Wrong	13.4	22.6	26.5	27.3	22.0		
A little bit wrong	3.5	11.8	18.9	18.7	12.8		
Not wrong at all	2.4	3.0	6.2	6.8	4.5		
N of Valid	746	625	699	556	2626		
N of Miss	14	16	9	11	50		

Table 84: How wrong do you think it is for someone your age to: drink beer, wine or hard liquor (for example, vodka, whiskey, or gin) regularly?

Response	6	8	10	12	Total	
Very wrong	83.9	57.0	37.5	35.9	55.0	
Wrong	8.7	17.6	21.6	19.5	16.5	
A little bit wrong	5.4	17.8	24.9	29.5	18.6	
Not wrong at all	2.0	7.7	15.9	15.1	9.8	
N of Valid	747	625	698	555	2625	
N of Miss	13	16	10	12	51	

Table 85: How wrong do you think it is for someone your age to: smoke cigarettes?

Response	6	8	10	12	Total	
Very wrong	84.2	62.6	45.7	40.0	59.5	
Wrong	10.7	17.7	23.4	22.4	18.2	
A little bit wrong	3.5	12.8	17.1	20.5	12.9	
Not wrong at all	1.6	6.9	13.8	17.1	9.4	
N of Valid	746	623	696	557	2622	
N of Miss	14	18	12	10	54	

Table 86: How wrong do you think it is for someone your age to: smoke marijuana?

Response	6	8	10	12	Total		
Very wrong	94.3	81.9	64.4	57.6	75.6		
Wrong	4.3	8.5	14.6	18.0	11.0		
A little bit wrong	0.5	5.1	9.6	11.9	6.5		
Not wrong at all	0.8	4.5	11.3	12.6	7.0		
N of Valid	743	623	697	556	2619		
N of Miss	17	18	11	11	57		

Table 87: How wrong do you think it is for someone your age to: use LSD, cocaine, amphetamines or another illegal drug?

Response	6	8	10	12	Total
Very wrong	96.4	94.2	89.8	89.2	92.6
Wrong	2.4	4.0	5.0	6.7	4.4
A little bit wrong	0.4	1.0	3.0	2.7	1
Not wrong at all	0.8	0.8	2.2	1.4	
N of Valid	746	620	697	555	
N of Miss	14	21	11	12	

Table 88: At school during the past 12 months, did you receive help from the resource teacher, speech therapist or other special education teacher?

Response	6	8	10	12	Total	
No	80.4	88.4	91.0	90.0	87.2	
Yes	19.6	11.6	9.0	10.0	12.8	
N of Valid	670	570	642	509	2391	
N of Miss	90	71	66	58	285	

Table 89: How many times have you done the following things? done what feels good no matter what.

Response	6	8	10	12	Total	
Never	44.2	30.4	23.0	19.3	29.9	
I've done it, but not in the past year	20.0	16.3	12.9	9.4	14.9	
Less than once a month	7.9	10.4	11.0	8.3	9.4	
About once a month	4.4	9.9	9.1	13.9	9.0	
2 or 3 times a month	6.5	11.1	15.1	17.5	12.2	
Once a week or more	17.1	22.0	28.9	31.7	24.5	
N of Valid	726	615	691	555	2587	
N of Miss	34	26	17	12	89	

Table 90: How many times have you done the following things? done something dangerous because someone dared you to do it.

Response	6	8	10	12	Total
Never	67.6	50.9	49.6	50.7	55.3
I've done it, but not in the past year	18.4	24.3	24.7	22.2	22.3
Less than once a month	5.0	9.3	9.8	11.0	8.6
About once a month	2.7	6.4	6.1	7.2	5.4
2 or 3 times a month	2.4	4.2	5.8	4.9	4.3
Once a week or more	3.9	4.9	4.0	4.0	4.2
N of Valid	740	613	692	554	2599
N of Miss	20	28	16	13	77

Table 91: How many times have you done the following things? done crazy things even if they are a little dangerous.

Response	6	8	10	12	Total	
Never	53.1	35.8	30.8	30.2	38.2	
I've done it, but not in the past year	22.8	23.6	24.3	21.9	23.2	
Less than once a month	7.1	11.1	10.7	15.7	10.8	
About once a month	4.9	5.9	10.5	10.1	7.7	
2 or 3 times a month	3.5	10.1	11.0	10.5	8.5	
Once a week or more	8.6	13.5	12.7	11.6	11.5	
N of Valid	742	614	692	553	2601	
N of Miss	18	27	16	14	75	

Table 92: How many times in the past year (12 months) have you: been suspended from school?

Response	6	8	10	12	Total
Never	87.5	76.4	81.4	85.1	82.8
1 to 2 times	10.7	15.7	14.2	12.2	13.2
3 to 5 times	0.9	5.1	2.3	2.3	2.6
6 to 9 times	0.3	1.8	0.6	0.4	0.7
10 to 19 times	0.3	0.6	1.2	0.0	0.5
20 to 29 times	0.1	0.0	0.1	0.0	0.1
30 to 39 times	0.1	0.0	0.1	0.0	0.1
40+ times	0.0	0.3	0.0	0.0	0.1
N of Valid	746	623	695	558	262
N of Miss	14	18	13	9	

Table 93: How many times in the past year (12 months) have you: carried a handgun?

Response	6	8	10	12	Total
Never	94.8	92.4	91.2	88.8	92.0
1 to 2 times	3.1	3.5	2.6	3.8	3.2
3 to 5 times	0.8	1.6	1.9	1.6	1.5
6 to 9 times	0.4	0.2	1.0	0.4	0.5
10 to 19 times	0.0	0.6	0.9	2.0	0.
20 to 29 times	0.0	0.5	0.3	0.7	0.
30 to 39 times	0.0	0.0	0.0	0.2	0.
40+ times	0.9	1.1	2.2	2.5	1
N of Valid	744	622	695	556	:
N of Miss	16	19	13	11	

Table 94: How many times in the past year (12 months) have you: sold illegal drugs?

Response	6	8	10	12	Total
Never	99.6	97.4	91.3	91.8	95.2
1 to 2 times	0.3	1.3	3.3	2.7	1.8
3 to 5 times	0.0	0.3	1.3	1.8	0.8
6 to 9 times	0.0	0.0	0.9	1.3	0.5
10 to 19 times	0.0	0.5	0.7	0.0	0.3
20 to 29 times	0.0	0.3	0.6	0.4	0.3
30 to 39 times	0.0	0.0	0.3	0.4	0.2
40+ times	0.1	0.2	1.6	1.6	0.8
N of Valid	740	621	691	552	2604
N of Miss	20	20	17	15	72

Table 95: How many times in the past year (12 months) have you: stolen or tried to steal a motor vehicle such as a car or motorcycle?

Response	6	8	10	12	Total
Never	97.9	97.2	95.8	96.9	97.0
1 to 2 times	1.2	1.5	2.3	2.0	1.7
3 to 5 times	0.4	0.6	0.6	0.4	0.5
6 to 9 times	0.1	0.3	0.6	0.0	0.
10 to 19 times	0.0	0.3	0.0	0.5	0.
20 to 29 times	0.0	0.0	0.3	0.0	
30 to 39 times	0.0	0.0	0.0	0.0	
40+ times	0.4	0.0	0.4	0.2	
N of Valid	745	618	689	554	ı
N of Miss	15	23	19	13	I

Table 96: How many times in the past year (12 months) have you: participated in clubs, organizations or activities at school?

Response	6	8	10	12	Total	
Never	28.4	20.2	21.2	17.6	22.2	
1 to 2 times	28.3	24.8	20.2	19.1	23.4	
3 to 5 times	16.3	20.5	15.1	17.6	17.3	
6 to 9 times	7.7	9.2	11.1	11.7	9.8	
10 to 19 times	4.0	6.3	8.6	8.5	6.7	
20 to 29 times	3.1	3.5	4.9	5.2	4.1	
30 to 39 times	1.3	1.8	2.2	4.0	2.2	
40+ times	10.8	13.7	16.7	16.4	14.2	
N of Valid	742	620	694	556	2612	
N of Miss	18	21	14	11	64	

Table 97: How many times in the past year (12 months) have you: been arrested?

Response	6	8	10	12	Total
Never	96.5	94.2	89.6	91.7	93.1
1 to 2 times	2.4	5.0	8.7	6.3	5.5
3 to 5 times	0.7	0.5	0.7	1.3	8.0
6 to 9 times	0.3	0.0	0.4	0.5	0.3
10 to 19 times	0.0	0.2	0.3	0.0	0.1
20 to 29 times	0.0	0.0	0.1	0.2	0.1
30 to 39 times	0.1	0.0	0.0	0.0	0.0
40+ times	0.0	0.2	0.1	0.0	0.1
N of Valid	742	619	692	555	2608
N of Miss	18	22	16	12	6

Table 98: How many times in the past year (12 months) have you: done extra work on your own for school?

Response	6	8	10	12	Total
Never	28.2	29.2	29.3	29.5	29.0
1 to 2 times	27.5	26.8	22.2	24.2	25.2
3 to 5 times	14.7	14.9	14.2	13.7	14.4
6 to 9 times	8.6	10.1	11.4	11.2	10.3
10 to 19 times	5.7	6.2	8.8	7.2	7.0
20 to 29 times	3.8	4.2	5.5	4.5	4.5
30 to 39 times	1.6	2.3	1.7	1.6	1.8
40+ times	9.9	6.2	6.8	8.0	7.8
N of Valid	741	612	690	553	2596
N of Miss	19	29	18	14	80

Table 99: How many times in the past year (12 months) have you: attacked someone with the idea of seriously hurting them?

Response	6	8	10	12	Total
Never	84.4	77.6	78.8	79.6	80.3
1 to 2 times	9.9	13.4	12.9	12.4	12.1
3 to 5 times	2.6	4.0	3.2	4.3	3.4
6 to 9 times	1.2	2.4	2.5	1.1	1.8
10 to 19 times	0.4	8.0	1.0	1.1	0.
20 to 29 times	0.4	0.5	0.4	0.4	0.
30 to 39 times	0.1	0.3	0.4	0.4	0.
40+ times	0.9	1.0	0.7	0.7	0
N of Valid	745	620	690	555	2
N of Miss	15	21	18	12	

Table 100: How many times in the past year (12 months) have you: been drunk or high at school?

Response	6	8	10	12	Total
Never	97.6	91.9	85.0	81.3	89.4
1 to 2 times	1.3	3.9	8.5	8.1	5.
3 to 5 times	0.4	1.3	2.6	3.8	
6 to 9 times	0.3	1.0	1.0	2.0	
10 to 19 times	0.0	1.0	1.3	1.3	
20 to 29 times	0.1	0.3	0.3	1.8	
30 to 39 times	0.0	0.2	0.4	0.7	
40+ times	0.3	0.5	0.9	1.1	
N of Valid	741	621	693	556	
N of Miss	19	20	15	11	I

Table 101: How many times in the past year (12 months) have you: volunteered to do community service?

Response	6	8	10	12	Total	
Never 52.	9 5	59.5	59.8	49.2	55.5	
1 to 2 times 24.	1 1	17.6	16.8	16.6	19.0	
3 to 5 times 8.	8 1	10.4	10.0	13.7	10.5	
6 to 9 times 5.	8	5.5	4.9	4.7	5.3	
10 to 19 times 1.	8	2.9	3.5	7.6	3.7	
20 to 29 times 1.	2	1.0	2.0	2.3	1.6	
30 to 39 times 1.	5	0.3	1.3	2.2	1.3	
40+ times 3.	9	2.8	1.7	3.8	3.0	
N of Valid 73	9	618	692	555	2604	
N of Miss 2	1	23	16	12	72	

Table 102: How many times in the past year (12 months) have you: taken a handgun to school?

Response	6	8	10	12	Total
Never	99.1	99.7	98.6	98.0	98.8
1 to 2 times	0.9	0.2	0.6	1.6	0.8
3 to 5 times	0.0	0.0	0.0	0.2	(
6 to 9 times	0.0	0.2	0.1	0.0	
10 to 19 times	0.0	0.0	0.3	0.0	
20 to 29 times	0.0	0.0	0.1	0.0	
30 to 39 times	0.0	0.0	0.0	0.0	
40+ times	0.0	0.0	0.3	0.2	
N of Valid	739	618	694	556	
N of Miss	21	23	14	11	

Table 103: Are you currently on probation, or assigned a probation officer with Juvenile Court?

Response	6	8	10	12	Total	
No	98.0	95.5	96.0	96.2	96.5	
Yes	2.0	4.5	4.0	3.8	3.5	
N of Valid	741	620	695	556	2612	
N of Miss	19	21	13	11	64	

Table 104: Have you ever belonged to a gang?

Response	6	8	10	12	Total	
No	89.1	81.4	84.2	83.8	84.9	
No, but would like to	0.8	1.5	2.0	1.3	1.4	
Yes, in the past	6.1	5.8	3.8	5.8	5.3	
Yes, belong now	3.0	9.2	9.0	7.9	7.1	
Yes, but would like to get out	1.1	2.1	1.0	1.3	1.3	
N of Valid	743	619	690	556	2608	
N of Miss	17	22	18	11	68	

Table 105: If you have ever belonged to a gang, did that gang have a name?

Response	6	8	10	12	Total	
No	9.0	4.5	8.1	11.9	8.3	
Yes	10.0	17.4	14.5	14.6	13.9	
I have never belonged to a gang	81.0	78.1	77.4	73.5	77.8	
N of Valid	737	616	682	548	2583	
N of Miss	23	25	26	19	93	

Table 106: You're looking at CD's in a music store with a friend. You look up and see her slip a CD under her coat. She smiles and says 'Which one do you want? Go ahead, take it while nobody's around.' There is nobody in sight, no employees and no other customers. What would you do now?

Response	6	8	10	12	Total	
Ignore her	18.5	19.5	25.8	30.3	23.2	
Grab a CD and leave the store	4.9	11.2	15.4	13.9	11.1	
Tell her to put the CD back	57.5	41.4	31.5	31.0	41.1	
Act like it is a joke, and ask her to put	19.1	27.9	27.4	24.8	24.6	
the CD back						
N of Valid	734	614	683	552	2583	
N of Miss	26	27	25	15	93	

Table 107: You are visiting another part of town, and you don't know any of the people your age there. You are walking down the street, and some teenager you don't know is walking toward you. He is about your size, and as he is about to pass you, he deliberately bumps into you and you almost lose your balance. What would you say or do?

Response	6	8	10	12	Total	
Push the person back	21.0	19.5	18.0	18.6	19.3	
Say 'Excuse me' and keep on walking	46.9	36.4	41.1	40.9	41.6	
Say 'Watch where you are going' and	27.4	33.4	29.5	29.0	29.8	
keep on walking						
Swear at the person and walk away	4.7	10.7	11.4	11.5	9.3	
N of Valid	729	610	677	548	2564	
N of Miss	31	31	31	19	112	

Table 108: You are at a party at someone's house, and one of your friends offers you a drink containing alcohol. What would you say or do?

Response	6	8	10	12	Total	
Drink it	7.7	28.1	42.9	42.3	29.2	
Tell your friend, 'No thanks, I don't drink'	42.4	30.9	23.2	20.6	29.9	
and suggest that you and your friend go						
and do something else						
Just say, 'No thanks' and walk away	31.1	28.9	25.4	31.4	29.1	
Make up a good excuse, tell your friend	18.9	12.1	8.5	5.7	11.7	
you had something else to do, and leave						
N of Valid	731	612	681	548	2572	
N of Miss	29	29	27	19	104	

Table 109: It's 8:00 on a weeknight and you are about to go over to a friend's home when your mother asks you where you are going. You say 'Oh, just going to go hang out with some friends.' She says, 'No, you'll just get into trouble if you go out. Stay home tonight.' What would you do now?

Response	6	8	10	12	Total		
Leave the house anyway	5.0	7.0	8.8	8.9	7.3		
Explain what you are going to do with	48.6	62.7	64.7	66.7	60.1		
your friends, tell her when you will get							
home, and ask if you can go out							
Not say anything and start watching TV	41.5	21.3	16.9	17.5	25.0		
Get into an argument with her	5.0	9.0	9.6	6.9	7.6		
N of Valid	727	611	680	549	2567		
N of Miss	33	30	28	18	109		

Table 110: How often do you attend religious services or activities?

Response	6	8	10	12	Total	
Never	14.0	11.7	11.6	8.9	11.7	
Rarely	15.6	16.9	21.2	25.3	19.5	
1-2 Times a Month	10.8	13.6	14.7	21.5	14.8	
About Once a Week or More	59.6	57.8	52.5	44.3	54.0	
N of Valid	723	609	680	549	2561	
N of Miss	37	32	28	18	115	

Table 111: I do the opposite of what people tell me, just to get them mad.

Response	6	8	10	12	Total
Very False	51.5	34.7	31.4	38.5	39.4
Somewhat False	22.9	28.0	30.0	23.4	26.1
Somewhat True	20.2	32.6	33.1	33.0	29.3
Very True	5.4	4.8	5.4	5.1	5.2
N of Valid	734	608	679	548	2569
N of Miss	26	33	29	19	107

Table 112: I like to see how much I can get away with.

Response	6	8	10	12	Total	
Very False	54.8	37.4	28.6	31.1	38.7	
Somewhat False	20.3	22.1	21.9	18.8	20.8	
Somewhat True	17.1	30.3	36.5	37.5	29.7	
Very True	7.8	10.2	13.0	12.6	10.8	
N of Valid	730	610	679	547	2566	
N of Miss	30	31	29	20	110	

Table 113: I ignore rules that get in my way.

Response	6	8	10	12	Total
Very False	59.6	40.1	35.4	33.6	43.0
Somewhat False	21.2	28.6	30.4	28.8	27.0
Somewhat True	14.9	24.1	26.4	31.1	23.6
Very True	4.3	7.2	7.8	6.5	6.4
N of Valid	713	598	670	541	2522
N of Miss	47	43	38	26	154

Table 114: I think sometimes it's okay to cheat at school.

Response	6	8	10	12	Total
NO!	63.4	34.4	18.6	16.4	34.7
no	24.0	30.8	26.6	27.5	27.0
yes	9.7	29.6	41.4	44.4	30.2
YES!	3.0	5.2	13.4	11.7	8.1
N of Valid	734	611	677	549	2571
N of Miss	26	30	31	18	105

Table 115: It is important to think before you act.

Response	6	8	10	12	Total	
NO!	4.0	2.8	2.4	1.3	2.7	
no	4.2	4.9	4.6	2.9	4.2	
yes	27.4	35.2	36.5	37.4	33.8	
YES!	64.4	57.1	56.6	58.3	59.3	
N of Valid	730	613	677	545	2565	
N of Miss	30	28	31	22	111	

Table 116: Sometimes I think that life is not worth it.

Response	6	8	10	12	Total	
NO!	58.9	48.8	43.9	46.4	49.9	
no	20.8	21.6	24.1	22.5	22.2	
yes	12.4	17.8	21.1	21.7	18.0	
YES!	7.9	11.9	10.9	9.4	9.9	
N of Valid	725	607	668	543	2543	
N of Miss	35	34	40	24	133	

Table 117: At times I think I am no good at all.

Response	6	8	10	12	Total	
NO!	39.4	34.1	34.3	37.5	36.4	
no	23.6	23.2	20.8	24.5	22.9	
yes	27.2	28.5	31.8	27.9	28.8	
YES!	9.8	14.2	13.2	10.1	11.8	
N of Valid	725	604	674	542	2545	
N of Miss	35	37	34	25	131	

Table 118: All in all, I am inclined to think that I am a failure.

Response	6	8	10	12	Total
NO!	56.1	50.5	51.0	51.9	52.5
no	26.0	26.2	29.1	30.5	27.8
yes	13.1	16.0	13.8	14.2	14.2
YES!	4.9	7.3	6.1	3.3	5.4
N of Valid	719	606	667	541	2533
N of Miss	41	35	41	26	143

Table 119: In the past year, have you felt depressed or sad MOST days, even if you felt okay sometimes?

Response	6	8	10	12	Total	
NO!	27.8	26.1	20.5	22.4	24.3	
no	19.7	19.0	20.7	21.7	20.2	
yes	32.7	30.5	29.0	32.4	31.1	
YES!	19.8	24.4	29.8	23.5	24.3	
N of Valid	727	606	672	544	2549	
N of Miss	33	35	36	23	127	

Table 120: It is all right to beat up people if they start the fight.

Response	6	8	10	12	Total	
NO!	39.3	22.4	19.9	18.2	25.7	
no	18.3	16.1	17.3	16.6	17.2	
yes	18.4	26.2	25.3	27.1	23.9	
YES!	23.9	35.3	37.5	38.1	33.2	
N of Valid	732	607	675	543	2557	
N of Miss	28	34	33	24	119	

Table 121: I think it is okay to take something without asking if you can get away with it.

Response	6	8	10	12	Total		
NO!	75.0	61.2	52.6	51.9	60.9		
no	19.8	27.9	35.2	34.4	28.9		
yes	3.8	8.0	8.8	8.9	7.2		
YES!	1.4	3.0	3.4	4.8	3.0		
N of Valid	728	603	671	540	2542		
N of Miss	32	38	37	27	134		

Table 122: Sometimes we don't know what we will do as adults, but we may have an idea. Please answer how true these statements may be for you. WHEN I AM AN ADULT I WILL: smoke cigarettes.

Response	6	8	10	12	Total	
NO!	81.1	67.2	66.0	62.5	69.8	
no	12.3	20.8	20.7	21.0	18.4	
yes	5.5	9.1	8.8	11.0	8.4	
YES!	1.1	3.0	4.5	5.5	3.4	
N of Valid	726	606	670	544	2546	
N of Miss	34	35	38	23	130	

Table 123: Sometimes we don't know what we will do as adults, but we may have an idea. Please answer how true these statements may be for you. WHEN I AM AN ADULT I WILL: drink beer, wine, or liquor.

Response	6	8	10	12	Total	
NO!	65.5	39.1	28.6	29.2	41.7	
no	15.3	18.1	18.0	15.7	16.8	
yes	14.2	32.7	36.4	38.4	29.6	
YES!	5.0	10.1	17.0	16.8	11.9	
N of Valid	718	603	671	542	2534	
N of Miss	42	38	37	25	142	

Table 124: Sometimes we don't know what we will do as adults, but we may have an idea. Please answer how true these statements may be for you. WHEN I AM AN ADULT I WILL: smoke marijuana.

Response	6	8	10	12	Total
NO!	92.5	84.6	74.1	70.8	81.1
no	5.4	8.5	15.0	17.4	11.2
yes	1.8	5.0	6.3	7.2	4.9
YES!	0.3	2.0	4.6	4.6	2
N of Valid	721	603	672	541	2
N of Miss	39	38	36	26	

Table 125: Sometimes we don't know what we will do as adults, but we may have an idea. Please answer how true these statements may be for you. WHEN I AM AN ADULT I WILL: use LSD, cocaine, amphetamines or another illegal drug.

Response	6	8	10	12	Total	
NO!	94.9	94.4	91.9	91.5	93.2	
no	4.3	5.5	7.1	7.4	6.0	
yes	0.4	0.2	0.4	0.9	0.5	
YES!	0.4	0.0	0.6	0.2	0.3	
N of Valid	722	605	675	541	2543	
N of Miss	38	36	33	26	133	

Table 126: How much do you think people risk harming themselves (physically or in other ways) if they: smoked one or more packs of cigarettes per day?

Response	6	8	10	12	Total	
No risk 17	7.0	9.4	6.3	5.9	10.0	
Slight risk 6	5.3	10.2	8.6	9.8	8.6	
Moderate risk 16	5.5	19.1	20.4	18.8	18.7	
Great risk 60	0.2	61.2	64.7	65.5	62.8	
N of Valid 7	16	606	671	542	2535	
N of Miss	44	35	37	25	141	

Table 127: How much do you think people risk harming themselves (physically or in other ways) if they: try marijuana once or twice?

Response	6	8	10	12	Total	
No risk	18.1	15.9	18.5	19.1	17.9	
Slight risk	15.9	23.2	30.9	33.1	25.3	
Moderate risk	23.6	26.5	23.6	18.8	23.2	
Great risk	42.4	34.4	27.0	29.0	33.6	
N of Valid	717	604	666	538	2525	
N of Miss	43	37	42	29	151	

Table 128: How much do you think people risk harming themselves (physically or in other ways) if they: smoke marijuana regularly?

Response	6	8	10	12	Total	
No risk	17.3	11.1	11.6	11.0	13.0	
Slight risk	4.0	5.9	9.9	11.9	7.7	
Moderate risk	7.5	10.8	17.3	20.3	13.6	
Great risk	71.2	72.1	61.3	56.7	65.7	
N of Valid	695	592	648	536	2471	
N of Miss	65	49	60	31	205	

Table 129: How much do you think people risk harming themselves (physically or in other ways) if they: take one or two drinks of an alcoholic beverage (beer, wine, liquor) nearly every day?

Response	6	8	10	12	Total	
No risk	18.3	15.1	15.8	10.4	15.2	
Slight risk	19.2	26.5	24.7	25.2	23.7	
Moderate risk	23.4	26.0	30.2	29.4	27.1	
Great risk	39.1	32.3	29.3	35.0	34.0	
N of Valid	714	603	669	540	2526	
N of Miss	46	38	39	27	150	

Table 130: How much do you think people risk harming themselves (physically or in other ways) if they: have five or more drinks once or twice each weekend?

Response	6	8	10	12	Total	
No risk	18.5	12.3	13.8	9.2	13.8	
Slight risk	11.3	14.1	15.1	15.9	14.0	
Moderate risk	18.9	27.2	27.6	29.6	25.5	
Great risk	51.3	46.3	43.5	45.3	46.7	
N of Valid	718	602	674	541	2535	
N of Miss	42	39	34	26	141	

Table 131: On how many occasions have you had alcoholic beverages (beer, wine or hard liquor) to drink in your lifetime - more than just a few sips?

Response	6	8	10	12	Total	
0	74.3	50.9	34.6	26.9	48.1	
1-2	16.6	20.6	19.2	13.0	17.4	
3-5	4.1	10.4	12.6	15.9	10.4	
6-9	1.8	6.4	8.9	9.4	6.4	
10-19	1.1	5.2	9.4	10.7	6.3	
20-39	1.1	2.5	5.3	9.1	4.3	
40+	1.0	4.0	10.0	15.0	7.1	
N of Valid	724	597	673	540	2534	
N of Miss	36	44	35	27	142	

Table 132: On how many occasions have you had beer, wine or hard liquor to drink during the past 30 days?

Response	6	8	10	12	Total
0	94.9	81.5	67.0	58.7	76.6
1-2	2.5	10.4	17.9	20.1	12
3-5	1.2	3.2	6.9	11.5	
6-9	1.0	2.2	3.7	4.1	
10-19	0.4	1.3	2.4	3.9	
20-39	0.0	0.3	1.0	1.1	
40+	0.0	1.0	1.0	0.6	
N of Valid	723	595	670	537	
N of Miss	37	46	38	30	

Table 133: On how many occasions have you used marijuana (grass, pot) or hashish (hash, hash oil) in your lifetime?

Response	6	8	10	12	Total
0	98.2	90.3	77.4	66.3	84.0
1-2	1.2	4.3	7.9	8.6	5.3
3-5	0.0	1.2	3.7	4.9	2.3
6-9	0.1	1.0	2.4	3.9	1.8
10-19	0.1	1.7	2.5	5.1	2.2
20-39	0.1	0.7	1.5	3.2	1.3
40+	0.1	0.9	4.5	8.1	3.1
N of Valid	723	588	667	534	2512
N of Miss	37	53	41	33	164

Table 134: On how many occasions have you used marijuana (grass, pot) or hashish (hash, hash oil) during the past 30 days?

Response	6	8	10	12	Total
0	99.3	96.6	90.3	85.4	93.3
1-2	0.3	2.4	3.4	5.2	2.7
3-5	0.1	0.3	1.2	2.4	1.0
6-9	0.3	0.0	1.0	1.9	0.8
10-19	0.0	0.5	1.0	1.5	0.7
20-39	0.0	0.2	1.2	0.7	0.
40+	0.0	0.0	1.8	2.8	1
N of Valid	724	594	670	534	25
N of Miss	36	47	38	33	1

Table 135: On how many occasions have you used LSD or other psychedelics in your lifetime?

Response	6	8	10	12	Total
0	99.9	100.0	98.1	97.8	99.0
1-2	0.0	0.0	1.5	1.5	0
3-5	0.0	0.0	0.3	0.2	
6-9	0.0	0.0	0.1	0.6	
10-19	0.0	0.0	0.0	0.0	
20-39	0.0	0.0	0.0	0.0	
40+	0.1	0.0	0.0	0.0	
N of Valid	724	595	670	539	
N of Miss	36	46	38	28	

Table 136: On how many occasions have you used LSD or other psychedelics during the past 30 days?

Response	6	8	10	12	Total
0	99.9	99.8	99.9	99.3	99.7
1-2	0.0	0.0	0.1	0.4	0.:
3-5	0.0	0.0	0.0	0.2	0.
6-9	0.0	0.0	0.0	0.2	0
10-19	0.1	0.0	0.0	0.0	(
20-39	0.0	0.0	0.0	0.0	
40+	0.0	0.2	0.0	0.0	
N of Valid	724	594	669	538	
N of Miss	36	47	39	29	

Table 137: On how many occasions have you used cocaine or crack in your lifetime?

Response	6	8	10	12	Total
0	99.2	99.2	98.2	97.2	98.5
1-2	0.4	0.7	1.0	2.0	1.0
3-5	0.0	0.0	0.1	0.4	0.1
6-9	0.3	0.0	0.1	0.2	0.2
10-19	0.0	0.0	0.3	0.0	0.1
20-39	0.0	0.0	0.0	0.2	0.0
40+	0.1	0.2	0.1	0.0	0.1
N of Valid	725	594	670	539	2528
N of Miss	35	47	38	28	148

Table 138: On how many occasions have you used cocaine or crack during the past 30 days?

Response	6	8	10	12	Total
0	99.7	99.5	99.6	99.6	99.6
1-2	0.0	0.2	0.3	0.4	0.2
3-5	0.0	0.3	0.0	0.0	0.
6-9	0.1	0.0	0.0	0.0	(
10-19	0.0	0.0	0.0	0.0	
20-39	0.1	0.0	0.0	0.0	
40+	0.0	0.0	0.1	0.0	
N of Valid	722	593	669	538	
N of Miss	38	48	39	29	

Table 139: On how many occasions have you sniffed glue, breathed the contents of an aerosol spray can, or inhaled other gases or sprays, in order to get high in your lifetime?

Response	6	8	10	12	Total
0	91.8	84.6	85.6	89.1	87.9
1-2	4.3	8.1	8.7	5.2	6.5
3-5	1.2	2.7	2.5	2.4	2.2
6-9	0.8	1.0	1.2	1.3	1.
10-19	0.8	1.4	0.9	0.4	0.
20-39	0.1	0.3	0.3	1.1	(
40+	0.8	1.9	0.7	0.6	
N of Valid	722	591	668	540	
N of Miss	38	50	40	27	

Table 140: On how many occasions have you sniffed glue, breathed the contents of an aerosol spray can, or inhaled other gases or sprays, in order to get high during the past 30 days?

Response	6	8	10	12	Total
0	95.7	93.6	96.6	96.9	95.7
1-2	2.4	3.0	2.2	2.0	2.4
3-5	0.7	1.9	0.9	0.0	0
6-9	0.4	8.0	0.1	0.6	(
10-19	0.3	0.5	0.1	0.4	
20-39	0.1	0.0	0.0	0.2	
40+	0.4	0.2	0.0	0.0	
N of Valid	721	591	669	540	Ī
N of Miss	39	50	39	27	

Table 141: On how many occasions have you used phenoxydine (pox, px, breeze) in your lifetime?

Response	6	8	10	12	Total
0	100.0	100.0	100.0	100.0	100.0
1-2	0.0	0.0	0.0	0.0	0.0
3-5	0.0	0.0	0.0	0.0	0.0
6-9	0.0	0.0	0.0	0.0	0.0
10-19	0.0	0.0	0.0	0.0	0.0
20-39	0.0	0.0	0.0	0.0	0.0
40+	0.0	0.0	0.0	0.0	0.0
N of Valid	719	590	667	539	2515
N of Miss	41	51	41	28	161

Table 142: On how many occasions have you used phenoxydine (pox, px, breeze) during the past 30 days?

Response	6	8	10	12	Total
0	100.0	100.0	100.0	100.0	100.0
1-2	0.0	0.0	0.0	0.0	0.0
3-5	0.0	0.0	0.0	0.0	0.0
6-9	0.0	0.0	0.0	0.0	0.0
10-19	0.0	0.0	0.0	0.0	0.0
20-39	0.0	0.0	0.0	0.0	0.0
40+	0.0	0.0	0.0	0.0	0.0
N of Valid	720	587	665	538	2510
N of Miss	40	54	43	29	166

Table 143: On how many occasions have you used sedatives (tranquilizers, such as Valium or Xanax, barbiturates, or sleeping pills) without a doctor telling you to take them, in your lifetime?

Response	6	8	10	12	Total
0	94.9	89.4	85.3	86.8	89.3
1-2	3.1	5.1	5.4	4.1	4.4
3-5	0.8	1.7	4.2	3.4	2.5
6-9	0.6	1.4	2.3	1.1	1.3
10-19	0.1	1.0	0.9	1.1	0.8
20-39	0.3	0.3	8.0	1.3	0.
40+	0.3	1.0	1.2	2.2	1
N of Valid	720	586	665	537	2
N of Miss	40	55	43	30	

Table 144: On how many occasions have you used sedatives (tranquilizers, such as Valium or Xanax, barbiturates, or sleeping pills) without a doctor telling you to take them, during the past 30 days?

Response	6	8	10	12	Total
0	98.1	95.2	92.8	93.7	95.1
1-2	1.1	3.2	3.9	2.6	2.7
3-5	0.3	0.7	1.8	2.0	1.2
6-9	0.0	0.5	0.6	0.7	0.4
10-19	0.1	0.0	0.6	0.7	0.4
20-39	0.4	0.2	0.1	0.0	0.2
40+	0.0	0.2	0.1	0.2	0.3
N of Valid	719	587	667	537	2510
N of Miss	41	54	41	30	160

Table 145: On how many occasions have you used Methamphetamines (meth, speed, crank, crystal meth) in your lifetime?

Response	6	8	10	12	Total
0	99.3	98.6	99.2	98.9	99.0
1-2	0.4	0.7	0.5	0.4	0.5
3-5	0.0	0.5	0.2	0.4	0.2
6-9	0.0	0.2	0.0	0.0	0.0
10-19	0.0	0.0	0.2	0.2	0.1
20-39	0.1	0.0	0.0	0.0	0.
40+	0.1	0.0	0.0	0.2	0
N of Valid	719	585	664	536	250
N of Miss	41	56	44	31	17

Table 146: On how many occasions have you used Methamphetamines (meth, speed, crank, crystal meth) in the past 30 days?

Response	6	8	10	12	Total
0	99.7	99.7	100.0	99.8	99.8
1-2	0.1	0.2	0.0	0.2	0.1
3-5	0.1	0.2	0.0	0.0	0.1
6-9	0.0	0.0	0.0	0.0	0.0
10-19	0.0	0.0	0.0	0.0	0.0
20-39	0.0	0.0	0.0	0.0	0
40+	0.0	0.0	0.0	0.0	0
N of Valid	719	584	664	536	25
N of Miss	41	57	44	31	1

Table 147: On how many occasions have you used stimulants, other than Methamphetamines (such as amphetamines, Ritalin or Dexedrine) without a doctor telling you to take them, in your lifetime?

Response	6	8	10	12	Total
0	99.2	98.6	97.6	95.9	97.9
1-2	0.7	0.9	0.9	0.7	0.8
3-5	0.1	0.5	0.9	1.5	0.7
6-9	0.0	0.0	0.0	0.4	0.1
10-19	0.0	0.0	0.2	0.4	0.1
20-39	0.0	0.0	0.2	0.6	0.
40+	0.0	0.0	0.3	0.6	(
N of Valid	721	584	662	536	2!
N of Miss	39	57	46	31	

Table 148: On how many occasions have you used stimulants, other than Methamphetamines (such as amphetamines, Ritalin or Dexedrine) without a doctor telling you to take them, during the past 30 days?

Response	6	8	10	12	Total
0	99.3	99.7	99.2	98.1	99.1
1-2	0.7	0.3	0.3	1.1	0.6
3-5	0.0	0.0	0.2	0.6	0.2
6-9	0.0	0.0	0.0	0.0	0.0
10-19	0.0	0.0	0.2	0.0	0.0
20-39	0.0	0.0	0.2	0.2	0.1
40+	0.0	0.0	0.0	0.0	0.0
N of Valid	722	581	660	534	2497
N of Miss	38	60	48	33	179

Table 149: On how many occasions have you used heroin or other opiates in your lifetime?

Response	6	8	10	12	Total
0	99.9	99.7	99.2	99.6	99.6
1-2	0.1	0.3	8.0	0.4	0.4
3-5	0.0	0.0	0.0	0.0	0.0
6-9	0.0	0.0	0.0	0.0	0.0
10-19	0.0	0.0	0.0	0.0	0.0
20-39	0.0	0.0	0.0	0.0	0.0
40+	0.0	0.0	0.0	0.0	0.
N of Valid	722	583	660	534	249
N of Miss	38	58	48	33	17

Table 150: On how many occasions have you used heroin or other opiates during the past 30 days?

Response	6	8	10	12	Total
0	100.0	100.0	99.8	99.8	99.9
1-2	0.0	0.0	0.2	0.2	0.1
3-5	0.0	0.0	0.0	0.0	0.
6-9	0.0	0.0	0.0	0.0	0
10-19	0.0	0.0	0.0	0.0	
20-39	0.0	0.0	0.0	0.0	
40+	0.0	0.0	0.0	0.0	
N of Valid	721	585	658	534	
N of Miss	39	56	50	33	

Table 151: On how many occasions have you used MDMA ('X', 'E', or ecstasy) in your lifetime?

Response	6	8	10	12	Total
0	99.9	99.3	98.2	95.7	98.4
1-2	0.1	0.5	1.1	3.2	1.1
3-5	0.0	0.2	0.3	0.6	0.2
6-9	0.0	0.0	0.3	0.2	0.1
10-19	0.0	0.0	0.2	0.2	0.
20-39	0.0	0.0	0.0	0.2	0
40+	0.0	0.0	0.0	0.0	
N of Valid	719	585	660	534	2
N of Miss	41	56	48	33	

Table 152: On how many occasions have you used MDMA ('X', 'E', or ecstasy) during the past 30 days?

Response	6	8	10	12	Total
0	100.0	99.8	99.7	99.4	99.8
1-2	0.0	0.2	0.2	0.6	0
3-5	0.0	0.0	0.2	0.0	
6-9	0.0	0.0	0.0	0.0	
10-19	0.0	0.0	0.0	0.0	
20-39	0.0	0.0	0.0	0.0	
40+	0.0	0.0	0.0	0.0	I
N of Valid	717	584	660	532	
N of Miss	43	57	48	35	

Table 153: On how many occasions have you taken prescription drugs (such as Valium, Xanax, Ritalin, Adderall, OxyContin, Darvocet, or sleeping pills) on your own-that is, without a doctor telling you to take them in your lifetime?

Response	6	8	10	12	Total
0	95.8	89.9	85.3	82.6	88.8
1-2	2.2	5.5	6.8	6.0	5.0
3-5	0.8	2.2	3.3	3.4	2.4
6-9	0.1	1.0	1.5	2.1	1.1
10-19	0.1	0.9	1.1	2.1	1.0
20-39	0.0	0.2	1.2	1.3	0.6
40+	0.8	0.3	0.8	2.6	1.1
N of Valid	718	582	660	535	2495
N of Miss	42	59	48	32	183

Table 154: On how many occasions have you taken prescription drugs (such as Valium, Xanax, Ritalin, Adderall, OxyContin, Darvocet, or sleeping pills) on your own-that is, without a doctor telling you to take them during the past 30 days?

Response	6	8	10	12	Total
0 97	7.5	96.2	93.5	90.6	94.7
1-2	1.5	1.9	3.6	3.9	2.7
3-5	0.0	0.9	1.5	3.2	1.3
6-9	0.3	0.3	0.2	0.6	0.3
10-19 0	0.1	0.5	0.9	0.7	0.6
20-39 0	0.1	0.2	0.3	0.4	0.2
40+ 0	0.4	0.0	0.0	0.6	0.2
N of Valid 73	'19	583	661	534	2497
N of Miss	41	58	47	33	179

Table 155: On how many occasions have you taken non-prescription medicines such as diet pills (for example, Dietac, Dexatrim or Prolamine), stay-awake pills (for example No-Doz, Vivarin, or Wake), or cough or cold medicines (robos, DXM, etc.) to get high in your lifetime?

Response	6	8	10	12	Total
0	97.1	94.3	92.6	91.2	94.0
1-2	1.1	1.7	2.4	2.6	1.9
3-5	0.3	0.7	1.7	1.1	0.9
6-9	0.1	1.9	1.2	1.3	1.1
10-19	0.6	0.5	1.1	1.9	1.0
20-39	0.3	0.3	0.5	0.6	0.4
40+	0.6	0.5	0.6	1.3	0.7
N of Valid	718	584	660	535	2497
N of Miss	42	57	48	32	179

Table 156: On how many occasions have you taken non-prescription medicines such as diet pills (for example, Dietac, Dexatrim or Prolamine), stay-awake pills (for example No-Doz, Vivarin, or Wake), or cough or cold medicines (robos, DXM, etc.) to get high during the past 30 days?

Response	6	8	10	12	Total
0	98.7	97.1	97.4	96.6	97.6
1-2	0.6	1.7	2.1	1.5	1.4
3-5	0.1	0.3	0.2	0.6	0.3
6-9	0.3	0.7	0.3	1.1	0.6
10-19	0.1	0.0	0.0	0.2	0.3
20-39	0.1	0.0	0.0	0.0	0.
40+	0.0	0.2	0.0	0.0	(
N of Valid	713	584	662	532	24
N of Miss	47	57	46	35	

Table 157: On how many occasions have you been drunk or very high from drinking alcoholic beverages during the past 30 days?

Response	6	8	10	12	Total
0	96.7	89.4	80.0	78.3	86.7
1-2	1.7	6.0	10.1	11.1	6.9
3-5	0.7	2.1	4.9	3.6	2.
6-9	0.1	0.7	2.3	3.4	1.
10-19	0.0	1.0	8.0	1.5	0.
20-39	0.3	0.3	8.0	0.9	C
40+	0.6	0.5	1.2	1.1	
N of Valid	719	584	656	530	2
N of Miss	41	57	52	37	

Table 158: Think back over the last two weeks. How many times have you had five or more alcoholic drinks in a row?

Response	6	8	10	12	Total
None	94.1	86.3	80.6	76.9	85.1
Once	3.1	4.9	6.0	7.8	5.3
Twice	1.3	4.7	6.3	7.4	4.7
3-5 times	1.0	2.8	4.0	4.5	3.0
6-9 times	0.1	0.5	1.7	1.3	0.9
10 or more times	0.4	0.9	1.4	2.1	1.1
N of Valid	717	576	651	529	2473
N of Miss	43	65	57	38	203

Table 159: Have you ever used smokeless tobacco (chew, snuff, plug, dipping tobacco, or chewing tobacco)?

Response	6	8	10	12	Total
Never	89.5	84.5	79.1	77.3	83.0
Once or Twice	6.7	8.3	10.3	10.0	8.7
Once in a while but not regularly	1.5	2.4	3.7	3.6	2.8
Regularly in the past	1.4	1.9	1.8	1.7	1.7
Regularly now	0.8	2.8	5.1	7.4	3.8
N of Valid	715	576	650	528	2469
N of Miss	45	65	58	39	207

Table 160: How often have you taken smokeless tobacco during the past 30 days?

Response	6	8	10	12	Total	
Not at all	97.1	92.2	88.8	88.8	92.0	
Once or twice	1.8	3.1	3.8	1.9	2.7	
Once or twice per week	0.8	0.9	0.6	8.0	0.8	
Three to five times per week	0.0	0.7	1.1	8.0	0.6	
About once a day	0.1	1.4	1.1	2.1	1.1	
More than once a day	0.1	1.7	4.6	5.7	2.9	
N of Valid	712	575	650	527	2464	
N of Miss	48	66	58	40	212	

Table 161: Have you ever smoked cigarettes?

Response	6	8	10	12	Total		
Never	85.6	63.2	54.2	45.7	63.5		
Once or Twice	9.6	21.5	22.2	21.7	18.3		
Once in a while but not regularly	3.1	8.0	12.2	12.5	8.6		
Regularly in the past	1.3	4.7	5.5	7.4	4.5		
Regularly now	0.4	2.6	6.0	12.7	5.0		
N of Valid	708	576	650	529	2463		
N of Miss	52	65	58	38	213		

Table 162: How frequently have you smoked cigarettes during the past 30 days?

Response	6	8	10	12	Total
Not at all	97.6	90.1	84.5	73.1	87.1
Less than one cigarette per day	1.5	5.2	7.7	11.4	6.1
One to five cigarettes per day	0.7	3.3	4.5	8.3	3.9
About one-half pack per day	0.1	0.7	2.2	4.4	1.7
About one pack per day	0.0	0.2	8.0	2.5	0.8
About one and one-half packs per day	0.0	0.2	0.5	0.0	0.2
Two packs or more per day	0.0	0.3	0.0	0.4	0.2
N of Valid	711	573	650	527	2461
N of Miss	49	68	58	40	215

Table 163: During the last month, about how many marijuana cigarettes, or the equivalent, did you smoke a day, on the average?

Response	6	8	10	12	Total
None	98.6	94.1	90.6	83.6	92.2
Less than 1 a day	0.6	3.0	3.4	6.1	3.1
1 a day	0.3	1.0	1.7	3.1	1.4
2-3 a day	0.3	1.0	1.8	3.4	1.5
4-6 a day	0.0	0.5	1.4	2.7	1.1
7-10 a day	0.0	0.3	0.5	8.0	0
11 or more a day	0.3	0.0	0.6	0.4	
N of Valid	712	574	649	524	
N of Miss	48	67	59	43	

Table 164: If you drank alcohol (not just a sip or taste) in the past year, how did you usually get it?

Response	6	8	10	12	Total	
I did not drink alcohol in the past year	84.6	66.8	51.5	39.2	62.0	
I bought it myself with a fake ID	0.1	0.5	0.2	1.2	0.5	
I bought it myself without a fake ID	0.1	0.4	0.5	2.9	0.9	
I got it from someone I know age 21 or older	2.4	8.0	15.9	25.7	12.3	
I got it from someone I know under age 21	0.6	5.2	6.9	9.6	5.2	
I got it from my brother or sister	0.4	1.1	2.6	0.6	1.2	
I got it from home with my parents' permission	2.9	3.9	4.0	3.8	3.6	
I got it from home without my parents' permission	0.9	3.6	3.1	1.3	2.2	
I got it from another relative	3.2	5.2	6.1	3.8	4.5	
A stranger bought it for me	0.0	0.5	1.0	1.7	0.7	
I took it from a store or shop	0.1	0.2	0.3	0.2	0.2	
Other	4.6	4.8	7.9	10.0	6.7	
N of Valid	697	563	621	521	2402	
N of Miss	63	78	87	46	274	

Table 165: If you drank alcohol (not just a sip or taste) in the past year, where did you usually drink it?

Response	6	8	10	12	Total					
I did not drink alcohol in the past year	86.3	65.8	52.2	41.7	63.1					
at my home	5.1	11.7	10.5	10.1	9.1					
at someone else's home	4.4	15.6	24.5	33.2	18.4					
at an open area like a park, beach, field,	2.5	3.8	7.2	8.9	5.4					
back road, woods, or a street corner										
at a sporting event or concert	0.1	0.4	0.5	0.6	0.4					
at a restaurant, bar, or a nightclub	0.0	0.5	1.0	0.6	0.5					
at an empty building or a construction	0.4	0.4	0.0	0.2	0.3					
site										
at a hotel/motel	0.3	0.5	1.1	1.4	8.0					
in a car	0.9	0.9	2.3	3.2	1.7					
at school	0.0	0.4	0.7	0.2	0.3					
N of Valid	688	556	609	506	2359	 				
N of Miss	72	85	99	61	317					

Table 166: If you smoked cigarettes (not just a puff or drag) in the past year, how did you usually get them?

Response	6	8	10	12	Total	
I did not smoke cigarettes in the past year	92.1	79.4	74.1	62.7	78.1	
I bought them myself with a fake ID	0.1	0.0	0.3	0.6	0.2	
I bought them myself without a fake ID	0.4	0.2	0.8	8.9	2.3	
I got them from someone I know age 18 or older	1.2	4.4	8.3	13.3	6.4	l
I got them from someone I know under	0.7	4.4	4.8	2.7	3.1	
age 18						
I got them from my brother or sister	0.3	1.4	1.0	1.0	0.9	
I got them from home with my parents' permission	0.7	0.7	1.4	8.0	0.9	
I got them from home without my parents' permission	0.0	2.8	1.1	0.6	1.1	
I got them from another relative	1.0	2.0	1.9	8.0	1.4	
A stranger bought them for me	0.0	0.4	0.2	0.6	0.2	
I took them from a store or shop	0.3	0.0	0.3	0.4	0.2	
Other	3.2	4.3	5.8	7.7	5.1	
N of Valid	695	564	625	517	2401	
N of Miss	65	77	83	50	275	

Table 167: If you smoked cigarettes (not just a puff or drag) in the past year, where did you usually smoke them?

Response	6	8	10	12	Total
I did not smoke cigarettes in the past year	93.1	82.6	77.3	65.6	80.6
at my home	1.6	3.8	7.2	11.8	5.
at someone else's home	2.5	7.0	7.0	6.3	5
at an open area like a park, beach, field,	1.7	4.8	4.7	5.1	
back road, woods, or a street corner					
at a sporting event or concert	0.1	0.0	0.2	0.2	
at a restaurant, bar, or a nightclub	0.0	0.0	0.0	0.6	I
at an empty building or a construction	0.7	0.5	0.0	0.2	
site					
at a hotel/motel	0.3	0.5	0.0	0.2	
in a car	0.0	0.7	3.3	9.8	
at school	0.0	0.0	0.3	0.2	
N of Valid	691	546	611	509	
N of Miss	69	95	97	58	

Table 168: During the past 30 days, how many times did you ride in a car or other vehicle driven by someone who had been drinking alcohol?

Response	6	8	10	12	Total	
0 times	74.4	65.2	64.4	69.2	68.5	
1 time	9.1	12.6	14.3	10.4	11.6	
2 or 3 times	6.2	10.7	11.3	14.5	10.4	
4 or 5 times	3.8	3.9	3.6	2.5	3.5	
6 or more times	6.5	7.6	6.3	3.5	6.1	
N of Valid	707	563	635	519	2424	
N of Miss	53	78	73	48	252	

Table 169: During the past 30 days, how many times did you drive a car or other vehicle when you had been drinking alcohol?

Response	6	8	10	12	Total		
I did not drive a car in the past 30 days	51.2	49.4	39.7	29.5	43.1		
0 times	46.1	42.2	50.6	58.8	49.1		
1 time	1.2	3.4	4.3	5.2	3.4		
2 or 3 times	0.4	2.9	3.3	4.5	2.6		
4 or 5 times	0.3	1.6	1.1	1.0	1.0		
6 or more times	0.9	0.5	1.0	1.0	0.8		
N of Valid	692	559	630	515	2396		
N of Miss	68	82	78	52	280		

Table 170: How wrong would most adults (over 21) in your neighborhood think it is for kids your age: to use marijuana?

Response	6	8	10	12	Total
Very wrong	91.9	82.0	69.6	69.9	79.1
Wrong	4.4	12.0	14.7	13.0	10.7
A little bit wrong	2.1	3.9	10.8	10.5	6.6
Not wrong at all	1.6	2.1	4.9	6.6	3.6
N of Valid	704	560	632	515	241
N of Miss	56	81	76	52	26

Table 171: How wrong would most adults (over 21) in your neighborhood think it is for kids your age: to drink alcohol?

Response	6	8	10	12	Total	
Very wrong	78.5	60.6	47.4	44.1	58.8	
Wrong	12.5	19.1	21.0	24.0	18.7	
A little bit wrong	5.3	14.3	22.6	20.7	15.2	
Not wrong at all	3.7	5.9	9.0	11.3	7.2	
N of Valid	702	559	633	513	2407	
N of Miss	58	82	75	54	269	

Table 172: How wrong would most adults (over 21) in your neighborhood think it is for kids your age: to smoke cigarettes?

Response	6	8	10	12	Total	
Very wrong	81.2	65.4	53.7	41.3	61.8	
Wrong	10.4	17.5	18.9	23.0	17.0	
A little bit wrong	5.1	11.3	17.0	21.6	13.2	
Not wrong at all	3.3	5.9	10.5	14.0	8.1	
N of Valid	703	560	630	513	2406	
N of Miss	57	81	78	54	270	

Table 173: How much do each of the following statements describe your neighborhood? crime and/or drug selling

Response	6	8	10	12	Total	
NO!	73.6	64.2	57.7	56.2	63.5	
no	10.8	14.7	18.6	21.3	16.0	
yes	8.7	12.2	12.1	11.9	11.1	
YES!	6.8	8.8	11.6	10.6	9.3	
N of Valid	701	556	629	511	2397	
N of Miss	59	85	79	56	279	

Table 174: How much do each of the following statements describe your neighborhood? fights

Response	6	8	10	12	Total	
NO!	54.5	51.5	50.0	49.0	51.5	
no	15.3	16.7	18.3	24.5	18.4	
yes	17.5	18.7	18.3	17.1	17.9	
YES!	12.7	13.1	13.4	9.4	12.3	
N of Valid	701	557	628	510	2396	
N of Miss	59	84	80	57	280	

Table 175: How much do each of the following statements describe your neighborhood? lots of empty or abandoned buildings

Response	6	8	10	12	Total	
NO!	68.8	64.2	59.4	59.2	63.2	
no	18.3	19.5	24.8	27.3	22.2	
yes	8.4	9.8	10.2	8.4	9.2	
YES!	4.4	6.4	5.7	5.1	5.4	
N of Valid	699	559	630	512	2400	
N of Miss	61	82	78	55	276	

Table 176: How much do each of the following statements describe your neighborhood? lots of graffiti

Response	6	8	10	12	Total		
NO!	73.1	72.0	68.8	69.9	71.0		
no	14.4	16.7	23.8	24.1	19.5		
yes	7.9	6.6	4.3	3.9	5.8		
YES!	4.6	4.7	3.0	2.2	3.7		
N of Valid	694	557	629	511	2391		
N of Miss	66	84	79	56	285		

Table 177: If I had to move, I would miss the neighborhood I now live in.

Response	6	8	10	12	Total	
NO!	20.1	13.1	18.8	17.0	17.5	
no	10.8	16.8	16.9	22.0	16.2	
yes	23.6	25.2	30.8	28.3	26.9	
YES!	45.5	44.9	33.5	32.7	39.5	
N of Valid	696	559	629	505	2389	
N of Miss	64	82	79	62	287	

Table 178: My neighbors notice when I am doing a good job and let me know about it.

Response	6	8	10	12	Total	
NO!	34.3	36.6	39.5	37.6	36.9	
no	24.8	30.5	31.8	31.4	29.4	
yes	24.2	20.0	17.5	22.2	21.0	
YES!	16.6	13.0	11.1	8.8	12.7	
N of Valid	693	555	628	500	2376	
N of Miss	67	86	80	67	300	

Table 179: I like my neighborhood.

Response	6	8	10	12	Total	
NO!	12.1	10.1	13.1	11.8	11.9	
no	9.2	10.0	12.1	12.0	10.8	
yes	32.8	38.6	44.9	45.3	40.0	
YES!	45.8	41.3	29.9	30.9	37.4	
N of Valid	692	552	626	501	2371	
N of Miss	68	89	82	66	305	

Table 180: There are lots of adults in my neighborhood I could talk to about something important.

Response	6	8	10	12	Total	
NO!	26.6	26.2	29.2	28.9	27.7	
no	20.9	24.0	29.5	29.3	25.7	
yes	25.0	26.2	24.1	25.1	25.1	
YES!	27.6	23.6	17.2	16.6	21.6	
N of Valid	693	546	623	501	2363	
N of Miss	67	95	85	66	313	

Table 181: I'd like to get out of my neighborhood.

Response	6	8	10	12	Total	
NO!	50.7	39.7	33.5	29.7	39.2	
no	24.1	29.2	30.4	30.3	28.3	
yes	13.3	17.8	18.7	24.0	18.0	
YES!	11.9	13.2	17.4	16.0	14.5	
N of Valid	690	551	621	501	2363	
N of Miss	70	90	87	66	313	

Table 182: There are people in my neighborhood who are proud of me when I do something well.

Response	6	8	10	12	Total		
NO!	20.2	21.6	23.0	21.6	21.6		
no	18.6	23.2	25.8	23.0	22.5		
yes	32.7	31.6	31.9	35.3	32.8		
YES!	28.5	23.6	19.3	20.0	23.1		
N of Valid	692	547	621	499	2359		
N of Miss	68	94	87	68	317		

Table 183: There are people in my neighborhood who encourage me to do my best.

Response	6	8	10	12	Total	
NO!	19.8	21.9	21.3	21.7	21.1	
no	14.9	19.0	23.9	19.9	19.3	
yes	29.6	32.4	32.3	36.0	32.3	
YES!	35.7	26.7	22.5	22.5	27.3	
N of Valid	692	547	623	503	2365	
N of Miss	68	94	85	64	311	

Table 184: I feel safe in my neighborhood.

Response	6	8	10	12	Total	
NO!	13.5	10.9	10.8	9.6	11.4	
no	11.4	11.0	12.1	10.2	11.2	
yes	31.3	36.3	40.3	42.2	37.2	
YES!	43.8	41.8	36.8	38.0	40.3	
N of Valid	687	543	620	502	2352	
N of Miss	73	98	88	65	324	

Table 185: Which of the following activities for people your age are available in your community? sports teams?

Response	6	8	10	12	Total	
No	16.2	12.2	17.2	19.5	16.2	
Yes	83.8	87.8	82.8	80.5	83.8	
N of Valid	691	549	622	498	2360	
N of Miss	69	92	86	69	316	

Table 186: Which of the following activities for people your age are available in your community? scouting?

Response	6	8	10	12	Total	
No	45.5	50.9	60.7	60.4	53.9	
Yes	54.5	49.1	39.3	39.6	46.1	
N of Valid	677	544	616	495	2332	
N of Miss	83	97	92	72	344	

Table 187: Which of the following activities for people your age are available in your community? boys and girls clubs?

Response	6	8	10	12	Total	
No	37.9	39.4	48.4	50.5	43.7	
Yes	62.1	60.6	51.6	49.5	56.3	
N of Valid	678	548	618	493	2337	
N of Miss	82	93	90	74	339	

Table 188: Which of the following activities for people your age are available in your community? 4-H clubs?

Response	6	8	10	12	Total	
No	52.9	57.5	62.6	55.6	57.1	
Yes	47.1	42.5	37.4	44.4	42.9	
N of Valid	667	543	610	493	2313	
N of Miss	93	98	98	74	363	

Table 189: Which of the following activities for people your age are available in your community? service clubs?

Response	6	8	10	12	Total	
No	56.2	54.7	54.4	45.3	53.0	
Yes	43.8	45.3	45.6	54.7	47.0	
N of Valid	660	541	609	494	2304	
N of Miss	100	100	99	73	372	

Table 190: If a kid smoked marijuana in your neighborhood would he or she be caught by the police?

Response	6	8	10	12	Total	
NO!	18.8	23.3	33.9	37.0	27.7	
no	21.1	36.7	40.0	41.2	34.0	
yes	27.0	22.2	16.0	13.5	20.2	
YES!	33.1	17.8	10.0	8.2	18.2	
N of Valid	688	545	617	497	2347	
N of Miss	72	96	91	70	329	

Table 191: If a kid drank some beer, wine or hard liquor (for example, vodka, whiskey, or gin) in your neighborhood would he or she be caught by the police?

Response	6	8	10	12	Total
NO!	22.2	30.8	40.0	39.6	32.6
no	25.9	38.5	41.9	42.8	36.6
yes	25.3	20.7	11.3	11.4	17.6
YES!	26.6	10.1	6.8	6.2	13.2
N of Valid	688	546	618	498	2350
N of Miss	72	95	90	69	326

Table 192: If a kid carried a handgun in your neighborhood would he or she be caught by the police?

Response	6	8	10	12	Total	
NO!	18.0	22.8	31.3	32.5	25.7	
no	19.3	30.6	35.5	37.5	30.0	
yes	25.0	22.8	17.7	16.1	20.7	
YES!	37.8	23.9	15.6	13.9	23.7	
N of Valid	685	540	617	496	2338	
N of Miss	75	101	91	71	338	

Table 193: If you wanted to get some cigarettes, how easy would it be for you to get some?

Response	6	8	10	12	Total	
Very hard	68.0	42.8	26.1	13.1	39.3	
Sort of hard	10.0	14.3	9.7	5.8	10.0	
Sort of easy	10.7	19.8	22.9	17.7	17.6	
Very easy	11.3	23.1	41.2	63.3	33.1	
N of Valid	672	540	616	496	2324	
N of Miss	88	101	92	71	352	

Table 194: If you wanted to get some beer, wine or hard liquor (for example, vodka, whiskey, or gin), how easy would it be for you to get some?

Response 6	8	10	12	Total
Very hard 63.5	39.8	22.0	13.3	36.3
Sort of hard 14.0	15.4	11.9	9.5	12.8
Sort of easy 10.6	18.8	24.1	25.3	19.2
Very easy 11.9	26.0	42.0	51.9	31.7
N of Valid 672	538	614	495	2319
N of Miss 88	103	94	72	357

Table 195: If you wanted to get a drug like cocaine, LSD, or amphetamines, how easy would it be for you to get some?

Response	6	8	10	12	Total	
Very hard	90.0	81.5	61.9	50.6	72.1	
Sort of hard	4.5	9.6	14.8	19.6	11.6	
Sort of easy	2.2	4.1	12.4	13.4	7.7	
Very easy	3.3	4.9	10.9	16.4	8.5	
N of Valid	670	534	614	494	2312	
N of Miss	90	107	94	73	364	

Table 196: If you wanted to get a handgun, how easy would it be for you to get one?

Response	6	8	10	12	Total
Very hard 67	'.5	52.6	41.4	34.8	50.1
Sort of hard).7	15.7	19.5	19.5	16.1
Sort of easy 8	3.4	14.4	18.0	19.5	14.7
Very easy 13	3.4	17.4	21.1	26.2	19.1
N of Valid 6	70	536	616	497	2319
N of Miss	90	105	92	70	357

Table 197: If you wanted to get some marijuana, how easy would it be for you to get some?

Response	6	8	10	12	Total	
Very hard	88.9	65.5	40.1	24.3	56.7	
Sort of hard	3.7	9.1	11.9	8.9	8.3	
Sort of easy	2.7	9.5	15.3	19.0	11.1	
Very easy	4.6	15.9	32.8	47.8	23.9	
N of Valid	668	536	616	494	2314	
N of Miss	92	105	92	73	362	

Table 198: During the past 12 months, have you participated in any alcohol prevention programs or seen any alcohol prevention messages in your school or community? Yes, a school-based program focused on preventing underage drinking and/or drinking and driving.

Response	6	8	10	12	Total	
No	58.9	75.7	85.6	82.0	74.9	
Yes	41.1	24.3	14.4	18.0	25.1	
N of Valid	760	641	708	567	2676	
N of Miss	0	0	0	0	0	

Table 199: During the past 12 months, have you participated in any alcohol prevention programs or seen any alcohol prevention messages in your school or community? Yes, a community-based program focused on preventing underage drinking and/or drinking and driving (for example, through your church or temple or through youth groups like Boys and Girls Club or 4-H).

Response	6	8	10	12	Total
No	86.8	93.4	94.5	94.7	92.1
Yes	13.2	6.6	5.5	5.3	7.9
N of Valid	760	641	708	567	26
N of Miss	0	0	0	0	

Table 200: During the past 12 months, have you participated in any alcohol prevention programs or seen any alcohol prevention messages in your school or community? Yes, a media campaign addressing underage drinking and/or drinking and driving (for example, newspaper ads, posters, pamphlets, radio, TV).

Response	6	8	10	12	Total
No	90.3	90.8	91.7	91.4	91.0
Yes	9.7	9.2	8.3	8.6	9.0
N of Valid	760	641	708	567	2676
N of Miss	0	0	0	0	0

Table 201: During the past 12 months, have you participated in any alcohol prevention programs or seen any alcohol prevention messages in your school or community? No

Response	6	8	10	12	Total	
No	61.6	50.5	38.1	41.8	48.5	
Yes	38.4	49.5	61.9	58.2	51.5	
N of Valid	760	641	708	567	2676	
N of Miss	0	0	0	0	0	

Table 202: How wrong do your parents feel it would be for YOU to: drink beer, wine or hard liquor (for example, vodka, whiskey or gin) regularly?

Response	6	8	10	12	Total	
Very wrong	39.0	75.0	63.8	55.5	72.1	
Wrong	6.5	13.6	19.5	20.3	14.5	
A little bit wrong	3.5	8.2	12.1	20.1	10.3	
Not wrong at all	1.0	3.2	4.6	4.1	3.1	
N of Valid	681	537	614	488	2320	
N of Miss	79	104	94	79	356	

Table 203: How wrong do your parents feel it would be for YOU to: smoke cigarettes?

Response	6	8	10	12	Total		
Very wrong	92.7	83.9	75.9	61.9	79.8		
Wrong	5.0	9.5	11.7	20.2	11.0		
A little bit wrong	1.3	3.9	8.0	13.2	6.2		
Not wrong at all	1.0	2.6	4.4	4.7	3.1		
N of Valid	684	535	613	486	2318		
N of Miss	76	106	95	81	358		

Table 204: How wrong do your parents feel it would be for YOU to: smoke marijuana?

Response	6	8	10	12	Total
Very wrong	98.1	93.2	88.0	83.7	91.2
Wrong	1.2	3.4	6.9	9.7	5.0
A little bit wrong	0.1	1.9	2.1	5.2	2.1
Not wrong at all	0.6	1.5	3.0	1.4	1.6
N of Valid	673	533	606	484	2296
N of Miss	87	108	102	83	380

Table 205: How wrong do your parents feel it would be for YOU to: steal something worth more than \$5?

Response	6	8	10	12	Total
Very wrong	90.2	84.1	82.5	81.2	84.9
Wrong	6.4	11.8	13.0	14.0	11.0
A little bit wrong	2.2	3.0	2.8	3.5	2.8
Not wrong at all	1.2	1.1	1.8	1.2	1.3
N of Valid	675	536	610	485	2306
N of Miss	85	105	98	82	370

Table 206: How wrong do your parents feel it would be for YOU to: draw graffiti, write things, or draw pictures on buildings or other property (without the owner's permission)?

Response	6	8	10	12	Total
Very wrong	89.0	83.2	79.3	76.7	82.5
Wrong	6.6	10.8	12.7	14.2	10.8
A little bit wrong	2.9	3.9	5.2	6.2	4.4
Not wrong at all	1.5	2.1	2.8	2.9	2.2
N of Valid	680	536	614	486	2316
N of Miss	80	105	94	81	360

Table 207: How wrong do your parents feel it would be for YOU to: pick a fight with someone?

Response	6	8	10	12	Total	
Very wrong	69.2	61.9	60.5	59.4	63.1	
Wrong	17.5	19.5	20.7	24.9	20.4	
A little bit wrong	9.6	14.5	13.7	12.0	12.3	
Not wrong at all	3.7	4.1	5.2	3.7	4.2	
N of Valid	679	538	615	485	2317	
N of Miss	81	103	93	82	359	

Table 208: During the past 12 months, have you talked with at least one of your parents about the dangers of underage drinking and/or drinking and driving? By parents, we mean either your biological parents, adoptive parents, or adult guardians - whether or not they live with you.

Response	6	8	10	12	Total	
No	47.7	56.5	59.3	57.4	54.8	
Yes	52.3	43.5	40.7	42.6	45.2	
N of Valid	650	519	594	476	2239	
N of Miss	110	122	114	91	437	

Table 209: Have any of your brothers or sisters ever: drunk beer, wine or hard liquor (for example, vodka, whiskey or gin)?

Response	6	8	10	12	Total
No	72.6	52.4	38.8	31.7	50.4
Yes	23.6	43.5	58.2	63.7	45.8
I don't have any brothers or sisters	3.9	4.2	3.0	4.6	3.8
N of Valid	674	529	608	482	2293
N of Miss	86	112	100	85	383

Table 210: Have any of your brothers or sisters ever: smoked marijuana?

Response	6	8	10	12	Total	
No	90.9	82.6	65.8	55.3	74.8	
Yes	5.2	13.2	30.9	40.1	21.2	
I don't have any brothers or sisters	3.9	4.2	3.3	4.6	3.9	
N of Valid	670	529	606	481	2286	
N of Miss	90	112	102	86	390	

Table 211: Have any of your brothers or sisters ever: smoked cigarettes?

Response	6	8	10	12	Total	
No	75.6	65.7	51.9	43.4	60.3	
Yes	20.5	30.2	45.0	51.8	35.8	
I don't have any brothers or sisters	3.9	4.2	3.1	4.8	3.9	
N of Valid	672	527	605	479	2283	
N of Miss	88	114	103	88	393	

Table 212: Have any of your brothers or sisters ever: taken a handgun to school?

Response	6	8	10	12	Total
No	94.6	93.9	92.8	91.5	93.3
Yes	1.5	2.1	4.2	4.4	2.9
I don't have any brothers or sisters	3.9	4.0	3.0	4.2	3.7
N of Valid	671	528	601	480	2280
N of Miss	89	113	107	87	396

Table 213: Have any of your brothers or sisters ever: been suspended or expelled from school?

Response	6	8	10	12	Total	
No	70.9	69.4	59.7	60.0	65.3	
Yes	25.4	26.4	37.2	35.6	30.9	
I don't have any brothers or sisters	3.7	4.2	3.1	4.4	3.8	
N of Valid	670	527	605	480	2282	
N of Miss	90	114	103	87	394	

Table 214: The rules in my family are clear.

Response	6	8	10	12	Total	
NO!	4.5	4.4	5.6	4.2	4.7	
no	4.9	9.9	12.9	9.4	9.1	
yes	30.0	35.8	38.7	42.4	36.2	
YES!	60.7	49.9	42.8	44.1	50.0	
N of Valid	674	525	605	481	2285	
N of Miss	86	116	103	86	391	

Table 215: People in my family often insult or yell at each other.

Response	6	8	10	12	Total	
NO!	37.1	26.4	22.2	23.0	27.7	
no 3	30.7	32.9	35.9	39.2	34.4	
yes 2	20.1	24.9	25.9	23.6	23.5	
YES!	12.1	15.9	16.0	14.2	14.4	
N of Valid	668	523	607	479	2277	
N of Miss	92	118	101	88	399	

Table 216: When I am not at home, one of my parents knows where I am and who I am with.

Response	6	8	10	12	Total	
NO!	5.0	3.2	4.5	4.4	4.3	
no	4.7	6.3	6.4	8.6	6.3	
yes	26.9	32.6	40.5	39.0	34.4	
YES!	63.5	57.8	48.6	48.0	55.0	
N of Valid	666	524	605	479	2274	
N of Miss	94	117	103	88	402	

Table 217: We argue about the same things in my family over and over.

Response	6	8	10	12	Total	
NO!	45.0	25.4	22.5	20.7	29.4	
no	27.2	33.1	32.9	34.2	31.5	
yes	16.7	25.4	26.9	27.8	23.8	
YES!	11.1	16.1	17.7	17.3	15.3	
N of Valid	669	523	605	479	2276	
N of Miss	91	118	103	88	400	

Table 218: If you drank some beer or wine or liquor (for example, vodka, whiskey, or gin) without your parents' permission, would you be caught by your parents?

Response	6	8	10	12	Total	
NO!	14.5	18.0	25.1	27.3	20.8	
no	8.4	21.6	36.7	44.2	26.5	
yes	16.6	21.5	20.2	14.6	18.2	
YES!	60.6	38.9	18.0	14.0	34.4	
N of Valid	670	522	610	480	2282	
N of Miss	90	119	98	87	394	

Table 219: My family has clear rules about alcohol and drug use.

Response	6	8	10	12	Total	
NO!	7.5	6.5	10.4	7.9	8.1	
no	3.1	8.4	15.0	13.3	9.7	
yes	17.8	24.7	32.4	36.3	27.1	
YES!	71.6	60.4	42.1	42.5	55.1	
N of Valid	669	523	605	480	2277	
N of Miss	91	118	103	87	399	

Table 220: If you carried a handgun without your parents' permission, would you be caught by your parents?

Response	6	8	10	12	Total		
NO!	11.3	10.6	16.1	18.8	14.0		
no	3.0	8.5	17.1	18.6	11.3		
yes	13.7	21.1	21.0	25.3	19.8		
YES!	72.1	59.8	45.9	37.4	54.9		
N of Valid	666	517	604	479	2266		
N of Miss	94	124	104	88	410		

Table 221: If you skipped school would you be caught by your parents?

Response	6	8	10	12	Total	
NO!	9.0	8.9	14.4	19.3	12.6	
no	3.6	11.6	21.0	23.7	14.3	
yes	17.2	21.9	24.5	25.4	21.9	
YES!	70.2	57.6	40.2	31.7	51.1	
N of Valid	664	516	605	477	2262	
N of Miss	96	125	103	90	414	

Table 222: Do you feel very close to your mother?

Response	6	8	10	12	Total	
NO!	5.5	7.4	12.5	9.2	8.6	
no	4.9	10.5	10.8	12.8	9.4	
yes	17.1	24.3	26.8	31.5	24.4	
YES!	72.4	57.8	49.8	46.4	57.6	
N of Valid	671	514	600	476	2261	
N of Miss	89	127	108	91	415	

Table 223: Do you share your thoughts and feelings with your mother?

Response	6	8	10	12	Total	
NO!	10.4	17.2	17.9	16.6	15.3	
no	15.0	19.1	21.9	21.5	19.2	
yes	25.3	25.1	30.2	29.7	27.5	
YES!	49.3	38.5	29.9	32.2	38.1	
N of Valid	665	517	602	475	2259	
N of Miss	95	124	106	92	417	

Table 224: My parents ask me what I think before most family decisions affecting me are made.

Response 6	8	10	12	Total
NO! 14.9	14.8	17.8	17.9	16.3
no 13.1	18.9	26.5	24.4	20.4
yes 29.8	31.9	32.1	34.5	31.9
YES! 42.2	34.4	23.6	23.3	31.5
N of Valid 657	514	601	476	2248
N of Miss 103	127	107	91	428

Table 225: Do you share your thoughts and feelings with your father?

Response	6	8	10	12	Total	
NO!	22.2	27.0	31.4	32.9	28.0	
no	19.3	23.3	27.1	30.8	24.7	
yes	25.9	23.0	24.6	18.2	23.3	
YES!	32.6	26.7	16.9	18.0	24.0	
N of Valid	659	514	598	477	2248	
N of Miss	101	127	110	90	428	

Table 226: Do you enjoy spending time with your mother?

Response	6	8	10	12	Total		
NO!	4.7	5.4	9.5	7.4	6.7		
no	2.4	6.4	8.5	9.7	6.5		
yes	24.0	32.2	42.0	39.5	33.9		
YES!	68.9	56.0	40.0	43.5	52.9		
N of Valid	662	516	602	474	2254		
N of Miss	98	125	106	93	422		

Table 227: Do you enjoy spending time with your father?

Response	6	8	10	12	Total		
NO!	9.6	14.0	19.1	17.6	14.8		
no	3.6	8.5	11.5	15.9	9.4		
yes	22.2	29.3	36.5	36.1	30.5		
YES!	64.6	48.2	32.9	30.5	45.2		
N of Valid	658	508	598	466	2230		
N of Miss	102	133	110	101	446		

Table 228: If I had a personal problem, I could ask my mom or dad for help.

Response	6	8	10	12	Total	
NO!	9.1	11.4	13.4	12.4	11.5	
no	6.8	9.6	12.8	13.3	10.4	
yes	19.8	28.9	37.5	33.8	29.6	
YES!	64.4	50.0	36.3	40.5	48.6	
N of Valid	662	508	603	474	2247	
N of Miss	98	133	105	93	429	

Table 229: Do you feel very close to your father?

Response	6	8	10	12	Total	
NO!	11.3	17.5	23.3	23.7	18.5	
no	8.8	13.4	16.8	22.2	14.8	
yes	20.4	23.8	28.7	29.4	25.3	
YES!	59.5	45.3	31.2	24.7	41.4	
N of Valid	657	508	596	473	2234	
N of Miss	103	133	112	94	442	

Table 230: My parents give me lots of chances to do fun things with them.

Response	6	8	10	12	Total	
NO!	7.2	9.0	14.1	15.6	11.2	
no	7.8	15.4	22.5	24.5	17.0	
yes	27.4	31.4	36.9	33.4	32.1	
YES!	57.6	44.1	26.5	26.4	39.7	
N of Valid	667	512	604	473	2256	
N of Miss	93	129	104	94	420	

Table 231: My parents ask if I've gotten my homework done.

Response	6	8	10	12	Total	
NO!	4.8	7.3	11.0	15.4	9.3	
no	3.5	6.1	14.2	22.1	10.9	
yes	21.2	28.2	35.8	33.3	29.2	
YES!	70.5	58.4	39.0	29.3	50.6	
N of Valid	664	510	598	475	2247	
N of Miss	96	131	110	92	429	

Table 232: People in my family have serious arguments.

Response	6	8	10	12	Total	
NO!	39.1	31.4	26.3	28.4	31.7	
no	32.7	35.2	40.1	39.4	36.6	
yes	15.4	17.8	18.7	18.7	17.5	
YES!	12.8	15.6	15.0	13.5	14.2	
N of Valid	657	506	594	475	2232	
N of Miss	103	135	114	92	444	

Table 233: Would your parents know if you did not come home on time?

Response	6	8	10	12	Total	
NO!	6.1	6.3	9.5	10.5	8.0	
no	4.4	9.3	12.2	12.8	9.4	
yes	25.0	29.1	33.4	37.8	30.9	
YES!	64.5	55.3	44.9	38.9	51.7	
N of Valid	657	506	599	476	2238	
N of Miss	103	135	109	91	438	

Table 234: It is important to be honest with your parents, even if they become upset or you get punished.

Response	6	8	10	12	Total	
NO!	5.1	6.2	7.2	8.7	6.7	
no	2.7	8.0	11.5	10.6	7.9	
yes	19.5	28.1	38.3	37.3	30.2	
YES!	72.7	57.7	43.0	43.4	55.2	
N of Valid	662	501	598	472	2233	
N of Miss	98	140	110	95	443	

Table 235: My parents notice when I am doing a good job and let me know about it.

Response	6	8	10	12	Total
Never or Almost Never	5.0	7.3	10.5	9.4	7.9
Sometimes	18.6	24.0	29.6	32.3	25.7
Often	26.8	29.3	27.1	26.8	27.5
All the time	49.5	39.4	32.8	31.5	39.0
N of Valid	660	505	598	470	2233
N of Miss	100	136	110	97	443

Table 236: How often do your parents tell you they're proud of you for something you've done?

Response	6	8	10	12	Total
Never or Almost Never	5.0	6.7	13.2	11.1	8.9
Sometimes	15.7	20.1	30.2	29.9	23.5
Often	26.6	33.1	25.8	30.6	28.7
All the time	52.7	40.0	30.8	28.4	38.9
N of Valid	662	507	597	468	2234
N of Miss	98	134	111	99	442

Table 237: How many brothers and sisters, including stepbrothers and stepsisters, do you have that are younger than you?

Response	6	8	10	12	Total
0	31.2	27.9	29.2	30.0	29.6
1	29.0	28.5	26.8	24.6	27.4
2	17.0	15.8	15.4	16.1	16.1
3	10.0	9.1	9.9	12.6	10.3
4	4.6	7.1	7.0	4.9	5.9
5	2.3	5.3	3.5	4.7	3.8
6 or more	5.9	6.3	8.1	7.1	6.8
N of Valid	658	506	596	467	2227
N of Miss	102	135	112	100	449

Table 238: How many brothers and sisters, including stepbrothers and stepsisters, do you have that are older than you?

Response	6	8	10	12	Total	
0	27.2	34.7	29.5	27.8	29.6	
1	29.1	23.8	22.2	23.3	24.9	
2	15.2	18.3	17.2	16.5	16.7	
3	9.9	7.7	11.4	13.2	10.5	
4	6.4	5.8	6.9	7.3	6.6	
5	4.6	1.8	3.9	4.5	3.8	
6 or more	7.5	7.9	8.9	7.5	8.0	
N of Valid	669	504	594	468	2235	
N of Miss	91	137	114	99	441	

Table 239: Have you changed homes in the past year (the last 12 months)?

Response	6	8	10	12	Total	
No	71.8	70.7	73.0	76.7	72.9	
Yes	28.2	29.3	27.0	23.3	27.1	
N of Valid	660	502	593	467	2222	
N of Miss	100	139	115	100	454	

Table 240: How many times have you changed homes since kindergarten?

Response	6	8	10	12	Total		
Never	33.9	27.2	31.4	27.2	30.3		
1 or 2 times	34.2	35.4	29.6	33.6	33.1		
3 or 4 times	16.4	20.2	20.3	22.6	19.6		
5 or 6 times	7.9	11.0	9.8	8.2	9.2		
7 or more times	7.6	6.2	9.0	8.4	7.8		
N of Valid	660	500	592	464	2216		
N of Miss	100	141	116	103	460		

Table 241: Have you changed schools (including changing from elementary to middle and middle to high school) in the past year?

Response	6	8	10	12	Total
No	44.4	62.2	59.7	77.9	59.5
Yes	55.6	37.8	40.3	22.1	40.5
N of Valid	657	498	593	462	2210
N of Miss	103	143	115	105	466

Table 242: How many times have you changed schools since kindergarten (including changing from elementary to middle and middle to high school)?

Response	6	8	10	12	Total
Never	30.7	24.4	30.7	32.1	29.6
1 or 2 times	37.4	28.1	22.4	19.0	27.4
3 or 4 times	21.1	31.9	26.5	28.4	26.5
5 or 6 times	7.6	8.7	13.0	14.4	10.7
7 or more times	3.2	6.9	7.4	6.0	5.7
N of Valid	658	495	593	464	2210
N of Miss	102	146	115	103	466

Table 243: Has anyone in your family ever had severe alcohol or drug problems?

Response	6	8	10	12	Total	
No	71.4	62.2	55.6	54.3	61.5	
Yes	28.6	37.8	44.4	45.7	38.5	
N of Valid	658	492	588	464	2202	
N of Miss	102	149	120	103	474	

Table 244: About how many adults (over 21) have you known personally who in the past year have: used marijuana, crack, cocaine, or other drugs?

Response	6	8	10	12	Total	
0	72.9	58.3	44.5	37.9	54.7	
1	13.5	14.8	14.2	16.6	14.6	
2	5.6	10.9	11.0	12.1	9.6	
3-4	3.2	6.1	11.6	10.6	7.6	
5+	4.8	9.9	18.7	22.8	13.4	
N of Valid	665	494	593	464	2216	
N of Miss	95	147	115	103	460	

Table 245: About how many adults (over 21) have you known personally who in the past year have: sold or dealt drugs?

Response	6	8	10	12	Total	
0	80.2	66.8	54.1	47.4	63.3	
1	8.9	13.4	12.3	14.1	11.9	
2	4.1	7.7	11.0	11.5	8.3	
3-4	2.9	4.9	7.6	10.2	6.1	
5+	3.9	7.1	15.0	16.9	10.3	
N of Valid	662	491	592	462	2207	
N of Miss	98	150	116	105	469	

Table 246: About how many adults (over 21) have you known personally who in the past year have: done other things that could get them in trouble with the police, like stealing, selling stolen goods, mugging or assaulting others, etc.?

Response	6	8	10	12	Total	
0	75.0	62.0	52.1	51.1	61.0	
1	12.7	13.5	13.8	11.9	13.0	
2	4.4	9.5	7.8	10.0	7.6	
3-4	2.1	4.8	9.8	8.0	6.0	
5+	5.8	10.1	16.5	19.0	12.4	
N of Valid	660	495	589	462	2206	
N of Miss	100	146	119	105	470	

Table 247: About how many adults (over 21) have you known personally who in the past year have: gotten drunk or high?

Response	6	8	10	12	Total	
0	53.3	34.5	27.0	21.9	35.5	
1	18.0	17.4	12.6	16.9	16.2	
2	8.8	14.4	12.2	10.8	11.4	
3-4	6.7	9.3	13.1	12.8	10.3	
5+	13.2	24.3	35.1	37.7	26.7	
N of Valid	660	493	589	462	2204	
N of Miss	100	148	119	105	472	

Table 248: How honest were you in filling out this survey?

Response	6	8	10	12	Total
I was very honest	84.9	81.7	80.0	75.6	80.9
I was honest pretty much of the time	11.2	14.1	16.9	17.3	14.7
I was honest some of the time	3.3	3.6	2.5	4.3	3.4
I was honest once in a while	0.6	0.6	0.5	2.8	1.0
I was not honest at all	0.0	0.0	0.0	0.0	0.0
N of Valid	668	498	596	468	2230
N of Miss	92	143	112	99	446