2008 APNA



Arkansas Prevention Needs Assessment Student Survey

Region 1 Frequency Distribution Report

Office of Alcohol and Drug Abuse Prevention Division of Behavioral Health Services Arkansas Department of Human Services March 2009

Contents

1 INTRODUCTION

2 PERCENTAGE TABLES

17

12

List of Tables

1	Sex	18
2	Age	18
3	Are you Hispanic or Latino?	18
4	What is your race? Black or African American	19
5	What is your race? Asian	19
6	What is your race? American Indian	19
7	What is your race? Alaska Native	19
8	What is your race? White	20
9	What is your race? Native Hawaiian or Other Pacific Islander	20
10	What is your race? Other	20
11	What is the highest level of schooling completed by your mother or father?	21
12	Think of where you live most of the time. Which of the following people live there with you? Mother	21
13	Think of where you live most of the time. Which of the following people live there with you? Stepmother	21
14	Think of where you live most of the time. Which of the following people live there with you? Foster Mother	22
15	Think of where you live most of the time. Which of the following people live there with you? Grandmother	22
16	Think of where you live most of the time. Which of the following people live there with you? Aunt	22
17	Think of where you live most of the time. Which of the following people live there with you? Father	22

18	Think of where you live most of the time. Which of the following people live there with you? Stepfather	23
19	Think of where you live most of the time. Which of the following people live there with you? Foster Father	23
20	Think of where you live most of the time. Which of the following people live there with you? Grandfather	23
21	Think of where you live most of the time. Which of the following people live there with you? Uncle	23
22	Think of where you live most of the time. Which of the following people live there with you? Other Adults	24
23	Think of where you live most of the time. Which of the following people live there with you? Brother(s)	24
24	Think of where you live most of the time. Which of the following people live there with you? Stepbrother(s)	24
25	Think of where you live most of the time. Which of the following people live there with you? Sister(s)	24
26	Think of where you live most of the time. Which of the following people live there with you? Stepsister(s)	25
27	Think of where you live most of the time. Which of the following people live there with you? Other Children	25
28	In my school, students have lots of chances to help decide things like class activities and rules.	25
29	Teachers ask me to work on special classroom projects	26
30	My teacher(s) notices when I am doing a good job and lets me know about it.	26
31	There are lots of chances for students in my school to get involved in sports, clubs, and other school activities outside of class	26
32	There are lots of chances for students in my school to talk with a teacher one-on-one.	27

33	I feel safe at my school	27
34	The school lets my parents know when I have done something well.	27
35	My teachers praise me when I work hard in school	28
36	Are your school grades better than the grades of most students in your class?	28
37	I have lots of chances to be part of class discussions or activities.	28
38	Now thinking back over the past year in school, how often did you: enjoy being in school?	29
39	Now thinking back over the past year in school, how often did you: hate being in school?	29
40	Now thinking back over the past year in school, how often did you: try to do your best work in school?	29
41	How often do you feel that the school work you are assigned is meaningful and important?	30
42	Putting them all together, what were your grades like last year?	30
43	How important do you think the things you are learning in school are going to be for your later life?	30
44	How interesting are most of your courses to you?	31
45	During the LAST FOUR WEEKS how many whole days of school have you missed because you skipped or 'cut'?	31
46	Think of your four best friends (the friends you feel closest to). In the past year (12 months), how many of your best friends have: participated in clubs, organizations or activities at school?	31
47	Think of your four best friends (the friends you feel closest to). In the past year (12 months), how many of your best friends have: smoked cigarettes?	32

48	Think of your four best friends (the friends you feel closest to). In the past year (12 months), how many of your best friends have: tried beer, wine or hard liquor (for example, vodka, whiskey, or gin) when their parents didn't know about it?	32	58	Think of your four best friends (the friends you feel closest to). In the past year (12 months), how many of your best friends have: stolen or tried to steal a motor vehicle such as a car or motorcycle?	35
49	Think of your four best friends (the friends you feel closest to). In the past year (12 months), how many of your best friends have: made a commitment to stay drug-free?	32	59	Think of your four best friends (the friends you feel closest to). In the past year (12 months), how many of your best friends have: been arrested?	36
50	Think of your four best friends (the friends you feel closest to). In the past year (12 months), how many of your best friends have:	52	60	Think of your four best friends (the friends you feel closest to). In the past year (12 months), how many of your best friends have: dropped out of school?	36
51	used marijuana?	33	61	Think of your four best friends (the friends you feel closest to). In the past year (12 months), how many of your best friends have: been members of a gang?	36
	tried to do well in school?	33	62	What are the chances you would be seen as cool if you: smoked cigarettes?	37
52	Think of your four best friends (the friends you feel closest to). In the past year (12 months), how many of your best friends have: used LSD, cocaine, amphetamines, or other illegal drugs?	33	63	What are the chances you would be seen as cool if you: worked hard at school?	37
53	Think of your four best friends (the friends you feel closest to). In the past year (12 months), how many of your best friends have: been suspended from school?	34	64	What are the chances you would be seen as cool if you: began drinking alcoholic beverages regularly, that is, at least once or twice a month?	37
54	Think of your four best friends (the friends you feel closest to). In the past year (12 months), how many of your best friends have:		65	What are the chances you would be seen as cool if you: defended someone who was being verbally abused at school?	38
55	liked school?	34	66	What are the chances you would be seen as cool if you: smoked marijuana?	38
55	the past year (12 months), how many of your best friends have: carried a handgun?	34	67	What are the chances you would be seen as cool if you: carried a handgun?	38
56	Think of your four best friends (the friends you feel closest to). In the past year (12 months), how many of your best friends have: sold illegal drugs?	35	68	What are the chances you would be seen as cool if you: regularly volunteered to do community service?	39
			69	How old were you when you first: smoked marijuana?	39
57	Think of your four best friends (the friends you feel closest to). In the past year (12 months), how many of your best friends have: regularly attended religious services?	35	70	How old were you when you first: smoked a cigarette, even just a puff?	40

71	How old were you when you first: had more than a sip or two of beer, wine or hard liquor (for example, vodka, whiskey, or gin)? .	40
72	How old were you when you first: began drinking alcoholic beverages regularly, that is, at least once or twice a month?	41
73	How old were you when you first: used phenoxydine (pox, px, breeze)?	41
74	How old were you when you first: got suspended from school? $% \left({{{\left[{{{\left[{{{\left[{{{\left[{{{\left[{{{c}}} \right]}}} \right]_{i}}} \right]_{i}}} \right]_{i}}} \right]_{i}}} \right)} \right)$	42
75	How old were you when you first: got arrested?	42
76	How old were you when you first: carried a handgun?	43
77	How old were you when you first: attacked someone with the idea of seriously hurting them?	43
78	How old were you when you first: belonged to a gang?	44
79	How wrong do you think it is for someone your age to: take a handgun to school?	44
80	How wrong do you think it is for someone your age to: steal anything worth more than \$5?	44
81	How wrong do you think it is for someone your age to: pick a fight with someone?	45
82	How wrong do you think it is for someone your age to: attack someone with the idea of seriously hurting them?	45
83	How wrong do you think it is for someone your age to: stay away from school all day when their parents think they are at school?	45
84	How wrong do you think it is for someone your age to: drink beer, wine or hard liquor (for example, vodka, whiskey, or gin) regularly?	46
85	How wrong do you think it is for someone your age to: smoke cigarettes?	46

86	How wrong do you think it is for someone your age to: smoke marijuana?	46
87	How wrong do you think it is for someone your age to: use LSD, cocaine, amphetamines or another illegal drug?	47
88	At school during the past 12 months, did you receive help from the resource teacher, speech therapist or other special education teacher?	47
89	How many times have you done the following things? done what feels good no matter what.	47
90	How many times have you done the following things? done some- thing dangerous because someone dared you to do it	48
91	How many times have you done the following things? done crazy things even if they are a little dangerous.	48
92	How many times in the past year (12 months) have you: been suspended from school?	49
93	How many times in the past year (12 months) have you: carried a handgun?	49
94	How many times in the past year (12 months) have you: sold illegal drugs?	50
95	How many times in the past year (12 months) have you: stolen or tried to steal a motor vehicle such as a car or motorcycle?	50
96	How many times in the past year (12 months) have you: partic- ipated in clubs, organizations or activities at school?	51
97	How many times in the past year (12 months) have you: been arrested?	51
98	How many times in the past year (12 months) have you: done extra work on your own for school?	52
99	How many times in the past year (12 months) have you: attacked someone with the idea of seriously hurting them?	52

100	How many times in the past year (12 months) have you: been drunk or high at school?	53
101	How many times in the past year (12 months) have you: volun- teered to do community service?	53
102	How many times in the past year (12 months) have you: taken a handgun to school?	54
103	Are you currently on probation, or assigned a probation officer with Juvenile Court?	54
104	Have you ever belonged to a gang?	54
105	If you have ever belonged to a gang, did that gang have a name?	55
106	You're looking at CD's in a music store with a friend. You look up and see her slip a CD under her coat. She smiles and says 'Which one do you want? Go ahead, take it while nobody's around.' There is nobody in sight, no employees and no other customers. What would you do now?	55
107	You are visiting another part of town, and you don't know any of the people your age there. You are walking down the street, and some teenager you don't know is walking toward you. He is about your size, and as he is about to pass you, he deliberately bumps into you and you almost lose your balance. What would you say or do?	55
108	You are at a party at someone's house, and one of your friends offers you a drink containing alcohol. What would you say or do?	56
109	It's 8:00 on a weeknight and you are about to go over to a friend's home when your mother asks you where you are going. You say 'Oh, just going to go hang out with some friends.' She says, 'No, you'll just get into trouble if you go out. Stay home tonight.' What would you do now?	56
110	How often do you attend religious services or activities?	56
111	I do the opposite of what people tell me, just to get them mad.	57
112	I like to see how much I can get away with	57

113	I ignore rules that get in my way	57
114	I think sometimes it's okay to cheat at school	58
115	It is important to think before you act	58
116	Sometimes I think that life is not worth it	58
117	At times I think I am no good at all	59
118	All in all, I am inclined to think that I am a failure. \ldots .	59
119	In the past year, have you felt depressed or sad MOST days, even if you felt okay sometimes?	59
120	It is all right to beat up people if they start the fight	60
121	I think it is okay to take something without asking if you can get away with it	60
122	Sometimes we don't know what we will do as adults, but we may have an idea. Please answer how true these statements may be for you. WHEN I AM AN ADULT I WILL: smoke cigarettes	60
123	Sometimes we don't know what we will do as adults, but we may have an idea. Please answer how true these statements may be for you. WHEN I AM AN ADULT I WILL: drink beer, wine, or liquor.	61
124	Sometimes we don't know what we will do as adults, but we may have an idea. Please answer how true these statements may be for you. WHEN I AM AN ADULT I WILL: smoke marijuana	61
125	Sometimes we don't know what we will do as adults, but we may have an idea. Please answer how true these statements may be for you. WHEN I AM AN ADULT I WILL: use LSD, cocaine, amphetamines or another illegal drug.	61
126	How much do you think people risk harming themselves (phys- ically or in other ways) if they: smoked one or more packs of cigarettes per day?	62

127	How much do you think people risk harming themselves (physically or in other ways) if they: try marijuana once or twice?	62
128	How much do you think people risk harming themselves (physically or in other ways) if they: smoke marijuana regularly?	62
129	How much do you think people risk harming themselves (physically or in other ways) if they: take one or two drinks of an alcoholic beverage (beer, wine, liquor) nearly every day?	63
130	How much do you think people risk harming themselves (physi- cally or in other ways) if they: have five or more drinks once or twice each weekend?	63
131	On how many occasions have you had alcoholic beverages (beer, wine or hard liquor) to drink in your lifetime - more than just a few sips?	63
132	On how many occasions have you had beer, wine or hard liquor to drink during the past 30 days?	64
133	On how many occasions have you used marijuana (grass, pot) or hashish (hash, hash oil) in your lifetime?	64
134	On how many occasions have you used marijuana (grass, pot) or hashish (hash, hash oil) during the past 30 days?	65
135	On how many occasions have you used LSD or other psychedelics in your lifetime?	65
136	On how many occasions have you used LSD or other psychedelics during the past 30 days?	66
137	On how many occasions have you used cocaine or crack in your lifetime?	66
138	On how many occasions have you used cocaine or crack during the past 30 days?	67
139	On how many occasions have you sniffed glue, breathed the con- tents of an aerosol spray can, or inhaled other gases or sprays, in order to get high in your lifetime?	67

140	On how many occasions have you sniffed glue, breathed the con- tents of an aerosol spray can, or inhaled other gases or sprays, in order to get high during the past 30 days?	68
141	On how many occasions have you used phenoxydine (pox, px, breeze) in your lifetime?	68
142	On how many occasions have you used phenoxydine (pox, px, breeze) during the past 30 days?	69
143	On how many occasions have you used sedatives (tranquilizers, such as Valium or Xanax, barbiturates, or sleeping pills) without a doctor telling you to take them, in your lifetime?	69
144	On how many occasions have you used sedatives (tranquilizers, such as Valium or Xanax, barbiturates, or sleeping pills) without a doctor telling you to take them, during the past 30 days?	70
145	On how many occasions have you used Methamphetamines (meth, speed, crank, crystal meth) in your lifetime?	70
146	On how many occasions have you used Methamphetamines (meth, speed, crank, crystal meth) in the past 30 days?	71
147	On how many occasions have you used stimulants, other than Methamphetamines (such as amphetamines, Ritalin or Dexedrine) without a doctor telling you to take them, in your lifetime?	71
148	On how many occasions have you used stimulants, other than Methamphetamines (such as amphetamines, Ritalin or Dexedrine) without a doctor telling you to take them, during the past 30 days?	72
149	On how many occasions have you used heroin or other opiates in your lifetime?	72
150	On how many occasions have you used heroin or other opiates during the past 30 days?	73
151	On how many occasions have you used MDMA ('X', 'E', or ec- stasy) in your lifetime?	73

152	On how many occasions have you used MDMA ('X', 'E', or ec- stasy) during the past 30 days?	74
153	On how many occasions have you taken prescription drugs (such as Valium, Xanax, Ritalin, Adderall, OxyContin, Darvocet, or sleeping pills) on your own-that is, without a doctor telling you to take them in your lifetime?	74
154	On how many occasions have you taken prescription drugs (such as Valium, Xanax, Ritalin, Adderall, OxyContin, Darvocet, or sleeping pills) on your own-that is, without a doctor telling you to take them during the past 30 days?	75
155	On how many occasions have you taken non-prescription medicines such as diet pills (for example, Dietac, Dexatrim or Prolamine), stay-awake pills (for example No-Doz, Vivarin, or Wake), or cough or cold medicines (robos, DXM, etc.) to get high in your lifetime?	75
156	On how many occasions have you taken non-prescription medicines such as diet pills (for example, Dietac, Dexatrim or Prolamine), stay-awake pills (for example No-Doz, Vivarin, or Wake), or cough or cold medicines (robos, DXM, etc.) to get high during the past 30 days?	76
157	On how many occasions have you been drunk or very high from drinking alcoholic beverages during the past 30 days?	76
158	Think back over the last two weeks. How many times have you had five or more alcoholic drinks in a row?	77
159	Have you ever used smokeless tobacco (chew, snuff, plug, dipping tobacco, or chewing tobacco)?	77
160	How often have you taken smokeless tobacco during the past 30 days?	77
161	Have you ever smoked cigarettes?	78
162	How frequently have you smoked cigarettes during the past 30 days?	78

163	During the last month, about how many marijuana cigarettes, or the equivalent, did you smoke a day, on the average?	79
164	If you drank alcohol (not just a sip or taste) in the past year, how did you usually get it?	79
165	If you drank alcohol (not just a sip or taste) in the past year, where did you usually drink it?	80
166	If you smoked cigarettes (not just a puff or drag) in the past year, how did you usually get them?	81
167	If you smoked cigarettes (not just a puff or drag) in the past year, where did you usually smoke them?	82
168	During the past 30 days, how many times did you ride in a car or other vehicle driven by someone who had been drinking alcohol?	82
169	During the past 30 days, how many times did you drive a car or other vehicle when you had been drinking alcohol?	83
170	How wrong would most adults (over 21) in your neighborhood think it is for kids your age: to use marijuana?	83
171	How wrong would most adults (over 21) in your neighborhood think it is for kids your age: to drink alcohol?	83
172	How wrong would most adults (over 21) in your neighborhood think it is for kids your age: to smoke cigarettes?	84
173	How much do each of the following statements describe your neighborhood? crime and/or drug selling	84
174	How much do each of the following statements describe your neighborhood? fights	84
175	How much do each of the following statements describe your neighborhood? lots of empty or abandoned buildings	85
176	How much do each of the following statements describe your neighborhood? lots of graffiti	85
177	If I had to move, I would miss the neighborhood I now live in.	85

178	My neighbors notice when I am doing a good job and let me know about it	86
179	I like my neighborhood.	86
180	There are lots of adults in my neighborhood I could talk to about something important.	86
181	I'd like to get out of my neighborhood	87
182	There are people in my neighborhood who are proud of me when I do something well	87
183	There are people in my neighborhood who encourage me to do my best.	87
184	I feel safe in my neighborhood.	88
185	Which of the following activities for people your age are available in your community? sports teams?	88
186	Which of the following activities for people your age are available in your community? scouting?	88
187	Which of the following activities for people your age are available in your community? boys and girls clubs?	89
188	Which of the following activities for people your age are available in your community? 4-H clubs?	89
189	Which of the following activities for people your age are available in your community? service clubs?	89
190	If a kid smoked marijuana in your neighborhood would he or she be caught by the police?	90
191	If a kid drank some beer, wine or hard liquor (for example, vodka, whiskey, or gin) in your neighborhood would he or she be caught by the police?	90
192	If a kid carried a handgun in your neighborhood would he or she be caught by the police?	90

193	If you wanted to get some cigarettes, how easy would it be for you to get some?	91
194	If you wanted to get some beer, wine or hard liquor (for example, vodka, whiskey, or gin), how easy would it be for you to get some?	91
195	If you wanted to get a drug like cocaine, LSD, or amphetamines, how easy would it be for you to get some?	91
196	If you wanted to get a handgun, how easy would it be for you to get one?	92
197	If you wanted to get some marijuana, how easy would it be for you to get some?	92
198	During the past 12 months, have you participated in any alcohol prevention programs or seen any alcohol prevention messages in your school or community? Yes, a school-based program focused on preventing underage drinking and/or drinking and driving.	92
199	During the past 12 months, have you participated in any alcohol prevention programs or seen any alcohol prevention messages in your school or community? Yes, a community-based program focused on preventing underage drinking and/or drinking and driving (for example, through your church or temple or through youth groups like Boys and Girls Club or 4-H).	93
200	During the past 12 months, have you participated in any alco- hol prevention programs or seen any alcohol prevention messages in your school or community? Yes, a media campaign address- ing underage drinking and/or drinking and driving (for example, newspaper ads, posters, pamphlets, radio, TV).	93
201	During the past 12 months, have you participated in any alcohol prevention programs or seen any alcohol prevention messages in your school or community? No	93
202	How wrong do your parents feel it would be for YOU to: drink beer, wine or hard liquor (for example, vodka, whiskey or gin) regularly?	94
203	How wrong do your parents feel it would be for YOU to: smoke cigarettes?	94

204	How wrong do your parents feel it would be for YOU to: smoke marijuana?	94
205	How wrong do your parents feel it would be for YOU to: steal something worth more than \$5?	95
206	How wrong do your parents feel it would be for YOU to: draw graffiti, write things, or draw pictures on buildings or other property (without the owner's permission)?	95
207	How wrong do your parents feel it would be for YOU to: pick a fight with someone?	95
208	During the past 12 months, have you talked with at least one of your parents about the dangers of underage drinking and/or drinking and driving? By parents, we mean either your biolog- ical parents, adoptive parents, stepparents, or adult guardians - whether or not they live with you.	96
209	Have any of your brothers or sisters ever: drunk beer, wine or hard liquor (for example, vodka, whiskey or gin)?	96
210	Have any of your brothers or sisters ever: smoked marijuana?	96
211	Have any of your brothers or sisters ever: smoked cigarettes?	97
212	Have any of your brothers or sisters ever: taken a handgun to school?	97
213	Have any of your brothers or sisters ever: been suspended or expelled from school?	97
214	The rules in my family are clear.	98
215	People in my family often insult or yell at each other	98
216	When I am not at home, one of my parents knows where I am and who I am with.	98
217	We argue about the same things in my family over and over	99

218	If you drank some beer or wine or liquor (for example, vodka, whiskey, or gin) without your parents' permission, would you be caught by your parents?	99
219	My family has clear rules about alcohol and drug use	99
220	If you carried a handgun without your parents' permission, would you be caught by your parents?	100
221	If you skipped school would you be caught by your parents?	100
222	Do you feel very close to your mother?	100
223	Do you share your thoughts and feelings with your mother?	101
224	My parents ask me what I think before most family decisions affecting me are made.	101
225	Do you share your thoughts and feelings with your father?	101
226	Do you enjoy spending time with your mother?	102
227	Do you enjoy spending time with your father?	102
228	If I had a personal problem, I could ask my mom or dad for help.	102
229	Do you feel very close to your father?	103
230	My parents give me lots of chances to do fun things with them.	103
231	My parents ask if I've gotten my homework done	103
232	People in my family have serious arguments	104
233	Would your parents know if you did not come home on time?	104
234	It is important to be honest with your parents, even if they be- come upset or you get punished.	104
235	My parents notice when I am doing a good job and let me know about it.	105

236	How often do your parents tell you they're proud of you for some- thing you've done?	105
237	How many brothers and sisters, including stepbrothers and step- sisters, do you have that are younger than you?	105
238	How many brothers and sisters, including stepbrothers and step- sisters, do you have that are older than you?	106
239	Have you changed homes in the past year (the last 12 months)?	106
240	How many times have you changed homes since kindergarten? $% \left({{{\left({{{\left({{{\left({{{\left({{{c}}} \right)}} \right)}_{i}}} \right)}_{i}}}} \right)} \right)$	106
241	Have you changed schools (including changing from elementary to middle and middle to high school) in the past year?	107
242	How many times have you changed schools since kindergarten (including changing from elementary to middle and middle to high school)?	107
243	Has anyone in your family ever had severe alcohol or drug problems	2107
243 244	Has anyone in your family ever had severe alcohol or drug problems. About how many adults (over 21) have you known personally who in the past year have: used marijuana, crack, cocaine, or other drugs?	?107 108
	About how many adults (over 21) have you known personally who in the past year have: used marijuana, crack, cocaine, or	
244	About how many adults (over 21) have you known personally who in the past year have: used marijuana, crack, cocaine, or other drugs?	108
244 245 246	About how many adults (over 21) have you known personally who in the past year have: used marijuana, crack, cocaine, or other drugs?	108 108

List of Figures

1	Grade Chart	13
2	Gender Chart	14
3	Age Chart	15
4	Ethnic Origin Chart	16

1 INTRODUCTION

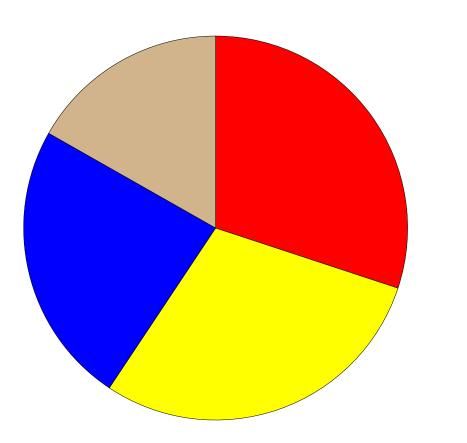
This report was generated from data collected on the 2008 Arkansas Prevention Needs Assessment Student Survey. This report contains basic frequency tables of all data collected and graphs on the selected demographic variables of grade, gender, age and ethnic origin. The graph on ethnic origin is represented as a bar chart rather than as a pie chart. This is because students were allowed to mark more than one response for ethnic origin as opposed to being allowed to mark only one response. The bars represent the percent of students who marked each of the ethnic categories.

Questions regarding the information found in this report can be directed to:

Pride Surveys

160 Vanderbilt Court Bowling Green, KY 42103 1-800-279-6361 www.pridesurveys.com

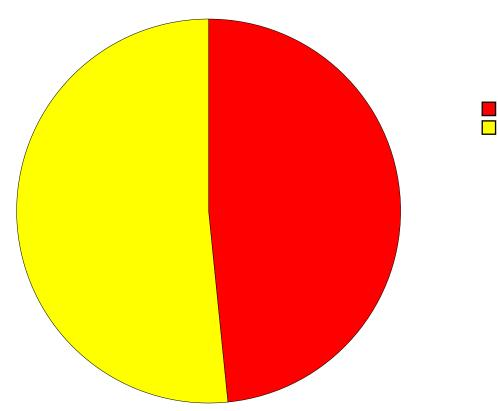
Grade Chart



6th (30.1)
8th (29.3)
10th (23.9)
12th (16.8)

Figure 1: Grade Chart

Gender Chart



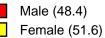


Figure 2: Gender Chart

Age Chart

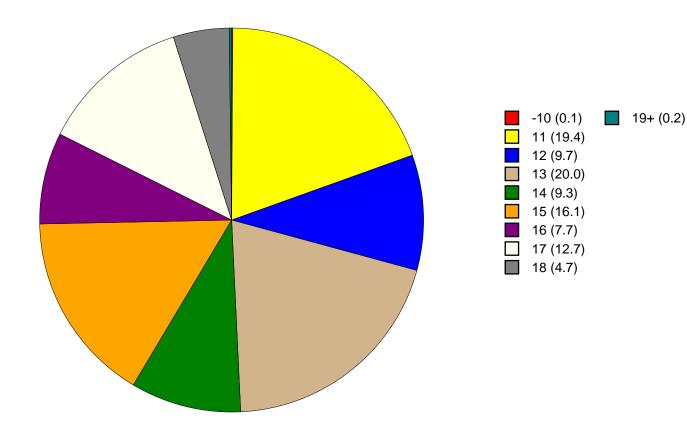
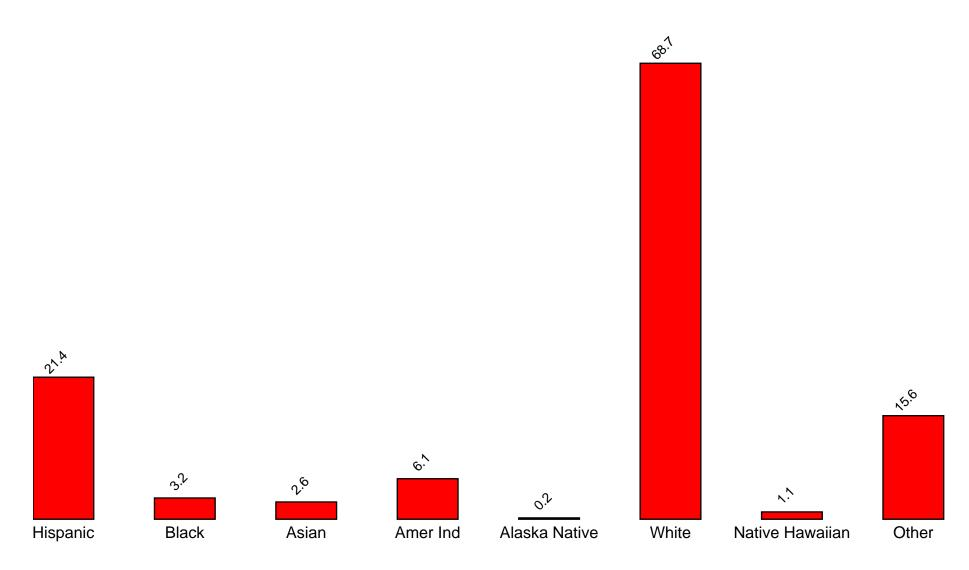


Figure 3: Age Chart





2 PERCENTAGE TABLES

The following tables contain frequency distribution detailing how your students responded to each question on the survey. The tables appear in the same order as the questions on the survey. The tables include breakdowns by grade level as well as overall percentages. The *N* of *Valid* row is a frequency count of the number of valid responses to each question for each grade and overall. The *N* of *Miss* row is a frequency count of the number of invalid(marked more than one response) or missing (i.e. did not respond) responses to each question for each grade and overall.

For the questions that allowed more than one response (i.e. race, live with, etc.) each response becomes a separate table. If a student did not mark the response, that was counted as a NO response, and if they did mark the response, that was counted as a YES response. Since a non response is a valid response for these questions, the *N* of *Miss* will always be zero for these questions.

Table 1: Sex

Response	6	8	10	12	Total
Male	49.1	49.9	48.7	44.5	48.4
Female	50.9	50.1	51.3	55.5	51.6
N of Valid	4296	4160	3397	2391	14244
N of Miss	80	104	85	49	318

Table 2: Age

Response	6	8	10	12	Total	
10 or younger 0	.4 (0.0	0.0	0.0	0.1	
11 65	.0 (0.0	0.0	0.0	19.4	
12 32	.0 (0.6	0.0	0.0	9.7	
13 2	.5 65	5.8	0.0	0.0	20.0	
14 0	.0 30	0.9	0.8	0.0	9.3	
15 0	.0 2	2.6	64.2	0.0	16.1	
16 0	.0 (0.0	31.3	1.2	7.7	
17 0	.0 (0.0	3.5	70.0	12.7	
18 0	.0 (0.0	0.2	27.5	4.7	
19 or older 0	.0 (0.0	0.0	1.4	0.2	
N of Valid 42	91 42	208	3439	2426	14364	
N of Miss	35	56	43	14	198	

Table 3: Are you Hispanic or Latino?

Response	6	8	10	12	Total
No	77.8	76.6	79.2	82.7	78.6
Yes	22.2	23.4	20.8	17.3	21.4
N of Valid	4040	3940	3232	2302	13514
N of Miss	336	324	250	138	1048

Table 4: What is your race? Black or African American

Response	6	8	10	12	Total
No	96.4	96.9	96.8	97.6	96.8
Yes	3.6	3.1	3.2	2.4	3.
N of Valid	4376	4264	3482	2440	145
N of Miss	0	0	0	0	

Table 5: What is your race? Asian

Response	6	8	10	12	Total
No	97.8	97.4	96.9	97.3	97.4
Yes	2.2	2.6	3.1	2.7	2.6
N of Valid	4376	4264	3482	2440	14562
N of Miss	0	0	0	0	0

Table 6: What is your race? American Indian

Response	6	8	10	12	Total
No	92.3	93.6	95.1	95.5	93.9
Yes	7.7	6.4	4.9	4.5	6.1
N of Valid	4376	4264	3482	2440	14562
N of Miss	0	0	0	0	0

Table 7: What is your race? Alaska Native

Response	6	8	10	12	Total
No	99.8	99.8	99.6	99.6	99.8
Yes	0.2	0.2	0.4	0.4	(
N of Valid	4376	4264	3482	2440	1
N of Miss	0	0	0	0	

Table 8: What is your race? White

Response	6	8	10	12	Total	
No	31.9	33.6	31.3	26.2	31.3	
Yes	68.1	66.4	68.7	73.8	68.7	
N of Valid	4376	4264	3482	2440	14562	
N of Miss	0	0	0	0	0	

Table 9: What is your race? Native Hawaiian or Other Pacific Islander

Response	6	8	10	12	Total
No	99.0	98.6	99.1	98.8	98.9
Yes	1.0	1.4	0.9	1.2	1.
N of Valid	4376	4264	3482	2440	1456
N of Miss	0	0	0	0	

Table 10: What is your race? Other

Response	6	8	10	12	Total
No	82.7	83.3	84.6	88.9	84.4
Yes	17.3	16.7	15.4	11.1	15.6
N of Valid	4376	4264	3482	2440	14562
N of Miss	0	0	0	0	0

Response	6	8	10	12	Total
Completed grade school or less	3.4	3.7	3.7	3.9	3.7
Some high school	4.5	6.8	11.1	10.6	7.8
Completed high school	13.0	17.0	18.0	21.2	16.7
Some college	10.7	13.3	14.5	16.8	13.4
Completed college	24.4	23.9	24.6	26.5	24.7
Graduate or professional school after col-	10.8	11.4	12.2	12.0	11.5
lege					
Don't know	32.0	22.4	14.1	7.2	20.7
Does not apply	1.3	1.5	1.8	1.8	1.5
N of Valid	4215	4164	3427	2415	14221
N of Miss	161	100	55	25	341

Table 11: What is the highest level of schooling completed by your mother or father?

Table 12: Think of where you live most of the time. Which of the following people live there with you? Mother

Response	6	8	10	12	Total
No	10.0	10.6	12.2	13.4	11.3
Yes	90.0	89.4	87.8	86.6	88.7
N of Valid	4376	4264	3482	2440	14562
N of Miss	0	0	0	0	0

Table 13: Think of where you live most of the time. Which of the following people live there with you? Stepmother

Response	6	8	10	12	Total
No	95.9	94.5	94.8	94.2	94.9
Yes	4.1	5.5	5.2	5.8	5.1
N of Valid	4376	4264	3482	2440	14562
N of Miss	0	0	0	0	0

Table 14: Think of where you live most of the time. Which of the following people live there with you? Foster Mother

Response	6	8	10	12	Total	
No	99.6	99.7	99.7	99.6	99.6	
Yes	0.4	0.3	0.3	0.4	0.4	
N of Valid	4376	4264	3482	2440	14562	
N of Miss	0	0	0	0	0	

Table 15: Think of where you live most of the time. Which of the following people live there with you? Grandmother

Response	6	8	10	12	Total
No	91.1	92.4	93.9	94.8	92.7
Yes	8.9	7.6	6.1	5.2	7.3
N of Valid	4376	4264	3482	2440	14562
N of Miss	0	0	0	0	0

Table 16: Think of where you live most of the time. Which of the following people live there with you? Aunt

Response	6	8	10	12	Total
No	95.8	96.2	96.6	97.6	96.4
Yes	4.2	3.8	3.4	2.4	3.6
N of Valid	4376	4264	3482	2440	14562
N of Miss	0	0	0	0	0

Table 17: Think of where you live most of the time. Which of the following people live there with you? Father

Response	6	8	10	12	Total
No	33.0	34.1	35.0	35.3	34.2
Yes	67.0	65.9	65.0	64.7	65.8
N of Valid	4376	4264	3482	2440	14562
N of Miss	0	0	0	0	0

 Response
 6
 8
 10
 12
 Total

 No
 87.4
 84.9
 86.1
 86.3
 86.3

Table 18: Think of where you live most of the time. Which of the following people live there with you? Stepfather

Response	0	0	10	12	TOLAI	
No	87.4	84.9	86.1	86.9	86.3	
Yes	12.6	15.1	13.9	13.1	13.7	
N of Valid	4376	4264	3482	2440	14562	
N of Miss	0	0	0	0	0	

Table 19: Think of where you live most of the time. Which of the following people live there with you? Foster Father

Response	6	8	10	12	Total
No	99.7	99.8	99.8	99.7	99.7
Yes	0.3	0.2	0.2	0.3	0
N of Valid	4376	4264	3482	2440	14
N of Miss	0	0	0	0	

Table 20: Think of where you live most of the time. Which of the following people live there with you? Grandfather

Response	6	8	10	12	Total
No	94.6	95.3	96.4	97.2	95.7
Yes	5.4	4.7	3.6	2.8	4.3
N of Valid	4376	4264	3482	2440	14562
N of Miss	0	0	0	0	0

Table 21: Think of where you live most of the time. Which of the following people live there with you? Uncle

Response	6	8	10	12	Total
No	95.2	95.6	96.0	97.0	95.9
Yes	4.8	4.4	4.0	3.0	4.1
N of Valid	4376	4264	3482	2440	14562
N of Miss	0	0	0	0	0

Table 22: Think of where you live most of the time. Which of the following people live there with you? Other Adults

Response	6	8	10	12	Total	
No	97.8	97.2	97.4	96.2	97.3	
Yes	2.2	2.8	2.6	3.8	2.7	
N of Valid	4376	4264	3482	2440	14562	
N of Miss	0	0	0	0	0	

Table 23: Think of where you live most of the time. Which of the following people live there with you? Brother(s)

Response	6	8	10	12	Total
No	48.6	48.7	50.7	56.7	50.5
Yes	51.4	51.3	49.3	43.3	49.5
N of Valid	4376	4264	3482	2440	14562
N of Miss	0	0	0	0	0

Table 24: Think of where you live most of the time. Which of the following people live there with you? Stepbrother(s)

Response	6	8	10	12	Total
No	95.5	95.0	95.7	96.9	95.6
Yes	4.5	5.0	4.3	3.1	4.4
N of Valid	4376	4264	3482	2440	14562
N of Miss	0	0	0	0	0

Table 25: Think of where you live most of the time. Which of the following people live there with you? Sister(s)

Response	6	8	10	12	Total
No	52.0	51.0	54.6	59.8	53.6
Yes	48.0	49.0	45.4	40.2	46.4
N of Valid	4376	4264	3482	2440	14562
N of Miss	0	0	0	0	

Response	6	8	10	12	Total
No	95.7	94.9	96.5	96.9	95.8
Yes	4.3	5.1	3.5	3.1	4.2
N of Valid	4376	4264	3482	2440	14562
N of Miss	0	0	0	0	0

Table 26: Think of where you live most of the time. Which of the following people live there with you? Stepsister(s)

Table 27: Think of where you live most of the time. Which of the following people live there with you? Other Children

Response	6	8	10	12	Total
No	95.9	95.6	95.2	94.3	95.4
Yes	4.1	4.4	4.8	5.7	4.6
N of Valid	4376	4264	3482	2440	14562
N of Miss	0	0	0	0	0

Table 28: In my school, students have lots of chances to help decide things like class activities and rules.

Response	6	8	10	12	Total	
NO!	11.4	9.8	13.2	17.1	12.3	
no	36.5	35.2	32.8	34.9	35.0	
yes	44.5	46.1	44.6	37.5	43.8	
YES!	7.7	8.9	9.4	10.5	8.9	
N of Valid	4311	4234	3471	2423	14439	
N of Miss	65	30	11	17	123	

Table 29: Teachers ask me to work on special classroom projects.

Response	6	8	10	12	Total
NO!	10.2	10.0	10.2	9.8	10.1
no	40.2	42.5	46.1	43.0	42.8
yes	40.0	39.6	38.3	41.0	39.7
YES!	9.5	7.9	5.4	6.2	7.5
N of Valid	4300	4212	3467	2420	14399
N of Miss	76	52	15	20	163

Table 30: My teacher(s) notices when I am doing a good job and lets me know about it.

Response	6	8	10	12	Total	
NO!	3.4	6.1	7.3	6.4	5.6	
no	13.8	18.9	24.4	22.6	19.3	
yes	50.2	52.2	54.4	55.7	52.7	
YES!	32.6	22.9	13.8	15.3	22.4	
N of Valid	4316	4226	3463	2412	14417	
N of Miss	60	38	19	28	145	

Table 31: There are lots of chances for students in my school to get involved in sports, clubs, and other school activities outside of class.

Response	6	8	10	12	Total	
NO!	4.1	1.5	2.1	1.6	2.4	
no	12.6	5.5	4.9	4.4	7.3	
yes	36.5	36.5	37.2	37.4	36.8	
YES!	46.8	56.5	55.8	56.6	53.5	
N of Valid	4337	4237	3473	2415	14462	
N of Miss	39	27	9	25	100	

Response	6	8	10	12	Total		
NO!	2.9	3.3	5.0	3.8	3.7		
no	15.1	17.0	18.3	15.9	16.6		
yes	47.8	51.9	53.8	54.5	51.5		
YES!	34.2	27.8	22.9	25.8	28.2		
N of Valid	4311	4214	3467	2416	14408		
N of Miss	65	50	15	24	154		

Table 32: There are lots of chances for students in my school to talk with a teacher one-on-one.

Table 33: I feel safe at my school.

Response	6	8	10	12	Total	
NO!	2.8	4.2	8.0	5.2	4.9	
no	7.6	12.0	12.7	9.3	10.4	
yes	36.4	52.3	58.1	58.1	49.9	
YES!	53.1	31.4	21.2	27.4	34.8	
N of Valid	4328	4218	3455	2413	14414	
N of Miss	48	46	27	27	148	

Table 34: The school lets my parents know when I have done something well.

Response	6	8	10	12	Total	
NO!	8.6	14.2	20.5	24.6	15.8	
no	28.5	41.6	47.7	47.0	40.0	
yes	41.5	33.0	26.0	23.4	32.2	
YES!	21.3	11.2	5.9	5.1	11.9	
N of Valid	4316	4209	3462	2406	14393	
N of Miss	60	55	20	34	169	

Table 35: My teachers praise me when I work hard in school.

Response	6	8	10	12	Total	
NO!	9.5	10.9	14.2	11.9	11.4	
no	27.9	35.4	41.5	38.3	35.1	
yes	45.8	43.9	38.4	43.0	43.0	
YES!	16.8	9.8	5.9	6.8	10.4	
N of Valid	4259	4190	3446	2410	14305	
N of Miss	117	74	36	30	257	

Table 36: Are your school grades better than the grades of most students in your class?

Response	6	8	10	12	Total
NO!	7.4	8.4	7.8	4.4	7.3
no	29.3	30.1	32.2	27.2	29.9
yes	46.3	44.4	47.0	51.0	46.7
YES!	17.0	17.1	13.0	17.4	16.2
N of Valid	4257	4194	3441	2409	14301
N of Miss	119	70	41	31	261

Table 37: I have lots of chances to be part of class discussions or activities.

Response	6	8	10	12	Total	
NO!	3.5	2.7	3.1	2.2	3.0	
no	14.3	15.2	14.8	11.1	14.2	
5	49.2	56.0	60.3	63.6	56.3	
YES!	33.0	26.1	21.8	23.1	26.6	
N of Valid	4303	4189	3454	2407	14353	
N of Miss	73	75	28	33	209	

Response	6	8	10	12	Total	
Never	5.5	6.6	7.0	6.2	6.3	
Seldom	6.9	8.8	11.6	14.2	9.8	
Sometimes	33.3	38.3	39.9	40.2	37.5	
Often	28.4	29.1	29.0	29.3	28.9	
Almost always	25.9	17.3	12.4	10.1	17.5	
N of Valid	4316	4227	3463	2416	14422	
N of Miss	60	37	19	24	140	

Table 38: Now thinking back over the past year in school, how often did you: enjoy being in school?

Table 39: Now thinking back over the past year in school, how often did you: hate being in school?

Response	6	8	10	12	Total	
Never	20.6	10.3	6.6	5.5	11.7	
Seldom	29.9	30.8	27.6	26.0	29.0	
Sometimes	31.1	35.9	38.8	39.1	35.7	
Often	11.2	14.6	17.4	21.5	15.4	
Almost always	7.2	8.5	9.6	7.9	8.3	
N of Valid	4286	4211	3455	2407	14359	
N of Miss	90	53	27	33	203	

Table 40: Now thinking back over the past year in school, how often did you: try to do your best work in school?

Response	6	8	10	12	Total	
Never	0.5	0.7	1.1	0.8	0.8	
Seldom	0.9	2.2	4.0	4.4	2.6	
Sometimes	5.8	12.7	18.8	21.0	13.5	
Often	20.1	32.5	36.0	36.6	30.3	
Almost always	72.7	51.8	40.1	37.3	52.8	
N of Valid	4286	4211	3451	2405	14353	
N of Miss	90	53	31	35	209	

Response	6	8	10	12	Total	
Never	3.9	5.7	8.2	6.8	5.9	
Seldom	7.9	15.9	22.3	26.6	16.9	
Sometimes	23.6	33.3	37.2	39.3	32.3	
Often	33.5	30.5	24.5	21.4	28.4	
Almost always	31.2	14.6	7.7	5.9	16.5	
N of Valid	4309	4216	3458	2410	14393	
N of Miss	67	48	24	30	169	

Table 41: How often do you feel that the school work you are assigned is meaningful and important?

Table 42: Putting them all together, what were your grades like last year?

Response	6	8	10	12	Total	
Mostly F's	1.2	1.7	1.4	0.3	1.2	
Mostly D's	2.8	4.2	4.8	3.0	3.7	
Mostly C's	11.9	18.1	23.6	21.0	18.1	
Mostly B's	36.1	36.8	38.7	43.6	38.2	
Mostly A's	47.9	39.2	31.5	32.1	38.7	
N of Valid	4139	4117	3408	2390	14054	
N of Miss	237	147	74	50	508	

Table 43: How important do you think the things you are learning in school are going to be for your later life?

Response	6	8	10	12	Total
Very important	52.7	33.4	21.9	13.7	33.1
Quite important	28.0	31.1	26.2	24.4	27.9
Fairly important	14.1	24.3	31.4	35.3	24.8
Slightly important	4.1	9.1	16.7	22.8	11.7
Not at all important	1.1	2.1	3.7	3.7	2.5
N of Valid	4309	4225	3454	2409	14397
N of Miss	67	39	28	31	165

Table 44: How interesting are most of your courses to you?

Response	6	8	10	12	Total
Very interesting and stimulating	17.5	9.1	7.0	7.8	10.8
Quite interesting	38.3	29.5	26.3	24.8	30.5
Fairly interesting	29.7	38.2	40.4	41.8	36.8
Slightly dull	10.4	16.9	20.1	19.4	16.2
Very dull	4.2	6.3	6.2	6.2	5.6
N of Valid	4234	4212	3456	2406	14308
N of Miss	142	52	26	34	254

Table 45: During the LAST FOUR WEEKS how many whole days of school have you missed because you skipped or 'cut'?

Response	6	8	10	12	Total	
None 79	9.2	80.4	77.5	68.3	77.3	
1 9	9.1	8.5	8.8	12.5	9.4	
2 4	4.7	4.4	4.6	7.8	5.1	
3 2	2.9	2.8	3.4	5.3	3.4	
4-5 2	2.9	2.4	3.2	4.1	3.0	
6-10 0	0.8	1.0	1.4	1.4	1.1	
11 or more 0).4	0.5	1.0	0.8	0.6	
N of Valid 420	03	4170	3434	2400	14207	
N of Miss 17	73	94	48	40	355	

Table 46: Think of your four best friends (the friends you feel closest to). In the past year (12 months), how many of your best friends have: participated in clubs, organizations or activities at school?

Response	6	8	10	12	Total	
0	17.1	11.1	11.6	10.0	12.8	
1	13.7	11.8	12.0	10.8	12.3	
2	19.3	18.2	17.8	17.0	18.2	
3	16.9	17.7	16.1	16.0	16.8	
4	33.0	41.1	42.5	46.2	39.9	
N of Valid	4243	4184	3447	2401	14275	
N of Miss	133	80	35	39	287	

Response	6	8	10	12	Total		
0	92.0	73.8	57.2	45.6	70.5		
1	5.0	12.2	15.7	17.6	11.8		
2	1.5	6.4	10.9	13.8	7.3		
3	0.6	3.2	5.9	9.0	4.1		
4	0.9	4.4	10.3	14.0	6.4		
N of Valid	4261	4174	3436	2399	14270		
N of Miss	115	90	46	41	292		

Table 47: Think of your four best friends (the friends you feel closest to). In the past year (12 months), how many of your best friends have: smoked cigarettes?

Table 48: Think of your four best friends (the friends you feel closest to). In the past year (12 months), how many of your best friends have: tried beer, wine or hard liquor (for example, vodka, whiskey, or gin) when their parents didn't know about it?

Response	6	8	10	12	Total	
0 8	86.7	60.6	36.3	27.7	57.0	
1	7.9	14.5	14.7	13.5	12.4	
2	2.5	9.3	14.1	15.4	9.4	
3	1.2	5.6	10.4	11.3	6.4	
4	1.7	10.0	24.6	32.0	14.7	
N of Valid 4	1271	4180	3441	2401	14293	
N of Miss	105	84	41	39	269	

Table 49: Think of your four best friends (the friends you feel closest to). In the past year (12 months), how many of your best friends have: made a commitment to stay drug-free?

Response	6	8	10	12	Total	
0	11.0	18.8	28.1	32.7	21.1	
1	5.4	8.2	14.2	15.8	10.1	
2	6.0	9.5	11.6	12.5	9.5	
3	8.3	12.1	10.8	10.3	10.4	
4	69.3	51.3	35.3	28.7	49.0	
N of Valid	4230	4153	3439	2391	14213	
N of Miss	146	111	43	49	349	

Response	6	8	10	12	Total		
0	96.5	81.8	58.6	48.2	74.9		
1	1.7	7.9	13.6	14.7	8.6		
2	0.8	4.4	9.5	12.5	5.9		
3	0.3	2.5	6.6	8.9	3.9		
4	0.7	3.5	11.7	15.7	6.7		
N of Valid	4210	4162	3431	2401	14204		
N of Miss	166	102	51	39	358		

Table 50: Think of your four best friends (the friends you feel closest to). In the past year (12 months), how many of your best friends have: used marijuana?

Table 51: Think of your four best friends (the friends you feel closest to). In the past year (12 months), how many of your best friends have: tried to do well in school?

Response	6	8	10	12	Total		
0	2.4	3.3	4.6	3.9	3.5		
1	3.7	5.6	6.5	6.6	5.4		
2	7.2	11.9	14.0	15.3	11.6		
3	16.1	21.9	24.2	21.0	20.6		
4	70.6	57.4	50.7	53.1	59.0		
N of Valid	4249	4181	3436	2395	14261		
N of Miss	127	83	46	45	301		

Table 52: Think of your four best friends (the friends you feel closest to). In the past year (12 months), how many of your best friends have: used LSD, cocaine, amphetamines, or other illegal drugs?

Response	6	8	10	12	Total
0	97.1	89.8	81.1	78.1	87.9
1	1.8	5.6	9.3	10.7	6.2
2	0.5	2.4	4.2	4.4	2.
3	0.2	1.0	2.6	2.2	
4	0.4	1.2	2.7	4.6	
N of Valid	4263	4178	3441	2402	
N of Miss	113	86	41	38	

Response	6	8	10	12	Total		
0	75.4	63.0	64.7	76.0	69.3		
1	15.4	17.5	16.6	12.5	15.8		
2	4.8	9.1	9.0	5.9	7.2		
3	2.0	3.7	3.9	2.4	3.0		
4	2.4	6.6	5.7	3.2	4.6		
N of Valid	4251	4168	3439	2402	14260		
N of Miss	125	96	43	38	302		

Table 53: Think of your four best friends (the friends you feel closest to). In the past year (12 months), how many of your best friends have: been suspended from school?

Table 54: Think of your four best friends (the friends you feel closest to). In the past year (12 months), how many of your best friends have: liked school?

Response	6	8	10	12	Total		
0	14.0	20.6	25.3	25.1	20.5		
1	11.2	13.2	13.3	15.0	12.9		
2	19.9	21.5	22.2	23.0	21.4		
3	23.3	21.0	18.4	17.2	20.4		
4	31.6	23.8	20.8	19.8	24.7		
N of Valid	4247	4160	3444	2400	14251		
N of Miss	129	104	38	40	311		

Table 55: Think of your four best friends (the friends you feel closest to). In the past year (12 months), how many of your best friends have: carried a handgun?

Response	6	8	10	12	Total
0	95.1	91.8	90.4	92.9	92.6
1	2.4	4.1	4.5	3.8	3.7
2	1.2	1.9	2.1	1.2	
3	0.5	0.7	0.9	0.7	
4	0.8	1.5	2.2	1.3	
N of Valid	4271	4173	3441	2402	
N of Miss	105	91	41	38	

Response	6	8	10	12	Total
0	98.0	93.1	84.0	79.1	90.0
1	1.3	3.9	8.2	10.2	5.2
2	0.3	1.5	4.1	5.3	2.
3	0.1	0.8	1.8	2.1	
4	0.2	0.7	2.0	3.3	
N of Valid	4241	4150	3427	2393	
N of Miss	135	114	55	47	

Table 56: Think of your four best friends (the friends you feel closest to). In the past year (12 months), how many of your best friends have: sold illegal drugs?

Table 57: Think of your four best friends (the friends you feel closest to). In the past year (12 months), how many of your best friends have: regularly attended religious services?

Response	6	8	10	12	Total	
0	25.0	16.8	16.5	21.1	19.8	
1	12.0	14.5	14.5	18.4	14.4	
2	15.4	20.4	22.2	20.6	19.4	
3	18.1	21.1	19.2	16.4	19.0	
4	29.5	27.2	27.6	23.4	27.3	
N of Valid	4097	4129	3430	2393	14049	
N of Miss	279	135	52	47	513	

Table 58: Think of your four best friends (the friends you feel closest to). In the past year (12 months), how many of your best friends have: stolen or tried to steal a motor vehicle such as a car or motorcycle?

Response	6	8	10	12	Total
0	96.7	92.9	89.8	93.7	93.4
1	2.2	4.4	6.0	3.5	4.0
2	0.7	1.7	2.4	1.8	
3	0.2	0.5	0.6	0.3	
4	0.3	0.5	1.1	0.8	
N of Valid	4271	4177	3446	2400	
N of Miss	105	87	36	40	

Response	68	10	12	Total	
0 94.	9 80.6	76.0	77.2	83.2	
1 3.	5 11.0	12.5	12.3	9.3	
2 0.	7 4.7	6.0	5.6	4.0	
3 0.	5 1.7	2.8	2.2	1.7	
4 0.	3 2.0	2.7	2.8	1.8	
N of Valid 425	9 4172	3443	2396	14270	
N of Miss 11	7 92	39	44	292	

Table 59: Think of your four best friends (the friends you feel closest to). In the past year (12 months), how many of your best friends have: been arrested?

Table 60: Think of your four best friends (the friends you feel closest to). In the past year (12 months), how many of your best friends have: dropped out of school?

Response	6	8	10	12	Total
0	94.5	93.2	87.3	82.6	90.4
1	3.6	4.8	8.2	11.2	6.4
2	1.1	0.9	2.7	3.5	1.
3	0.3	0.4	0.8	1.3	
4	0.4	0.6	1.0	1.4	
N of Valid	4268	4177	3440	2400	
N of Miss	108	87	42	40	

Table 61: Think of your four best friends (the friends you feel closest to). In the past year (12 months), how many of your best friends have: been members of a gang?

Response	6	8	10	12	Total
0	91.3	83.5	85.1	90.4	87.4
1	5.1	7.3	6.2	3.7	5.8
2	1.2	3.4	3.0	2.2	2.4
3	0.7	1.8	1.5	0.6	1.2
4	1.8	4.0	4.2	3.0	3.2
N of Valid	4263	4178	3440	2401	14282
N of Miss	113	86	42	39	280

Response	6	8	10	12	Total	
No or very little chance	89.2	73.5	66.6	61.1	74.4	
Little chance	6.2	14.2	18.1	21.6	14.0	
Some chance	2.4	7.5	9.8	11.2	7.2	
Pretty good chance	1.1	3.0	3.3	3.5	2.6	
Very good chance	1.1	1.8	2.2	2.5	1.8	
N of Valid	4243	4165	3434	2393	14235	
N of Miss	133	99	48	47	327	

Table 62: What are the chances you would be seen as cool if you: smoked cigarettes?

Table 63: What are the chances you would be seen as cool if you: worked hard at school?

Response	6	8	10	12	Total	
No or very little chance	6.4	13.1	13.1	14.2	11.3	
Little chance	8.3	16.0	17.5	17.9	14.4	
Some chance	16.7	24.8	29.1	31.1	24.5	
Pretty good chance	25.7	24.5	24.2	21.2	24.3	
Very good chance	42.8	21.5	16.0	15.6	25.6	
N of Valid	4249	4161	3425	2392	14227	
N of Miss	127	103	57	48	335	

Table 64: What are the chances you would be seen as cool if you: began drinking alcoholic beverages regularly, that is, at least once or twice a month?

Response	6	8	10	12	Total		
No or very little chance	88.1	63.9	46.0	35.3	62.0		
Little chance	6.6	16.5	18.7	17.2	14.2		
Some chance	2.6	10.3	17.0	20.8	11.4		
Pretty good chance	1.3	5.8	12.2	16.7	7.8		
Very good chance	1.4	3.5	6.2	9.9	4.6		
N of Valid	4266	4170	3432	2395	14263		
N of Miss	110	94	50	45	299		

Response	6	8	10	12	Total	
No or very little chance	18.0	13.2	12.0	10.1	13.8	
Little chance	9.1	11.4	13.6	12.8	11.5	
Some chance	14.5	23.1	25.8	27.8	22.0	
Pretty good chance	21.4	28.1	25.6	26.8	25.3	
Very good chance	37.0	24.2	23.0	22.5	27.4	
N of Valid	4220	4173	3436	2395	14224	
N of Miss	156	91	46	45	338	

Table 65: What are the chances you would be seen as cool if you: defended someone who was being verbally abused at school?

Table 66: What are the chances you would be seen as cool if you: smoked marijuana?

Response	6	8	10	12	Total
No or very little chance	93.2	76.0	61.8	51.5	73.6
Little chance	3.4	10.4	15.0	16.5	10.5
Some chance	1.3	6.0	11.5	14.8	7.4
Pretty good chance	1.0	4.1	6.3	9.5	4.6
Very good chance	1.0	3.5	5.4	7.7	3.9
N of Valid	4231	4164	3438	2392	14225
N of Miss	145	100	44	48	337

Table 67: What are the chances you would be seen as cool if you: carried a handgun?

Response	6	8	10	12	Total
No or very little chance	88.2	81.0	81.0	82.3	83.3
Little chance	5.6	9.3	9.5	9.0	8.2
Some chance	3.0	4.7	4.4	4.4	4.1
Pretty good chance	1.3	2.4	2.3	1.8	2.0
Very good chance	1.8	2.7	2.9	2.4	2.4
N of Valid	4229	4168	3435	2392	14224
N of Miss	147	96	47	48	338

Response	6	8	10	12	Total	
No or very little chance	19.6	26.9	27.8	22.9	24.3	
Little chance	14.4	20.9	21.4	23.2	19.5	
Some chance	23.0	24.9	25.5	26.6	24.7	
Pretty good chance	18.3	16.0	15.0	15.8	16.4	
Very good chance	24.7	11.4	10.4	11.5	15.1	
N of Valid	4215	4172	3438	2393	14218	
N of Miss	161	92	44	47	344	

Table 68: What are the chances you would be seen as cool if you: regularly volunteered to do community service?

Response	6	8	10	12	Total
Never	99.0	92.0	78.3	63.5	86.1
10 or younger	0.4	1.4	1.7	1.5	1.2
11	0.5	1.3	1.3	1.1	1.0
12	0.1	1.8	2.3	2.3	1.5
13	0.0	2.7	4.0	4.4	2.5
14	0.0	0.6	6.0	5.5	2.5
15	0.0	0.1	5.4	7.3	2.5
16	0.0	0.0	0.9	8.9	1.7
17 or older	0.0	0.0	0.1	5.5	1.0
N of Valid	4315	4187	3441	2386	14329
N of Miss	61	77	41	54	233

Table 69: How old were you when you first: smoked marijuana?

Response	6	8	10	12	Total
Never	92.3	77.2	65.1	52.1	74.7
10 or younger	5.4	9.8	10.1	8.0	8.2
11	1.9	3.9	3.9	3.6	
12	0.4	3.6	4.3	4.5	
13	0.0	4.5	5.1	5.2	
14	0.0	0.9	5.6	5.9	
15	0.0	0.1	5.0	7.3	
16	0.0	0.0	0.8	8.9	
17 or older	0.0	0.0	0.1	4.5	
N of Valid	4290	4164	3411	2370	
N of Miss	86	100	71	70	

Table 70: How old were you when you first: smoked a cigarette, even just a puff?

Response	6	8	10	12	Total
Never	80.0	58.9	40.4	29.9	56.0
10 or younger	13.0	13.0	11.3	7.6	11.7
11	5.8	7.2	4.4	3.2	5.4
12	1.1	8.8	6.0	4.6	5.1
13	0.1	9.8	9.2	7.1	6.3
14	0.0	2.1	14.3	10.9	5.
15	0.0	0.1	11.7	14.1	5
16	0.0	0.0	2.4	15.0	3
17 or older	0.0	0.0	0.3	7.5	
N of Valid	4283	4159	3433	2371	1
N of Miss	93	105	49	69	

Table 71: How old were you when you first: had more than a sip or two of beer, wine or hard liquor (for example, vodka, whiskey, or gin)?

Response	6	8	10	12	Total
Never	98.4	89.9	76.1	62.6	84.6
10 or younger	0.9	1.2	1.3	0.9	1.1
11	0.6	1.6	0.9	0.3	0.9
12	0.1	1.9	1.8	1.4	1.3
13	0.0	4.0	3.4	2.1	2.3
14	0.0	1.0	5.8	4.2	2.4
15	0.0	0.2	8.1	7.7	3.3
16	0.0	0.0	2.3	12.9	2.7
17 or older	0.0	0.1	0.3	7.9	1.4
N of Valid	4308	4149	3421	2374	14252
N of Miss	68	115	61	66	310

Table 72: How old were you when you first: began drinking alcoholic beverages regularly, that is, at least once or twice a month?

Table 73: How old were you when you first: used phenoxydine (pox, px, breeze)?

Response	6	8	10	12	Total
Never	100.0	100.0	100.0	100.0	100.0
10 or younger	0.0	0.0	0.0	0.0	0
11	0.0	0.0	0.0	0.0	
12	0.0	0.0	0.0	0.0	
13	0.0	0.0	0.0	0.0	
14	0.0	0.0	0.0	0.0	
15	0.0	0.0	0.0	0.0	
16	0.0	0.0	0.0	0.0	
17 or older	0.0	0.0	0.0	0.0	
N of Valid	4175	4114	3411	2355	
N of Miss	201	150	71	85	

Response	6	8	10	12	Total
Never	92.1	82.5	79.2	80.7	84.3
10 or younger	5.3	4.8	4.9	2.8	4.7
11	1.8	3.4	2.8	1.1	2.4
12	0.8	4.4	2.5	2.2	2.5
13	0.0	3.9	3.7	2.7	2.
14	0.0	0.7	3.4	2.6	1.
15	0.0	0.1	2.5	2.8	1
16	0.0	0.0	0.9	2.9	C
17 or older	0.0	0.1	0.1	2.1	
N of Valid	4288	4136	3412	2362	
N of Miss	88	128	70	78	

Table 74: How old were you when you first: got suspended from school?

Response	6	8	10	12	Total
Never	98.9	94.3	91.3	90.3	94.3
10 or younger	0.5	1.0	0.6	0.3	0.6
11	0.4	0.9	0.5	0.6	0.6
12	0.1	1.3	1.0	0.5	0.7
13	0.0	1.8	1.6	0.8	1.0
14	0.0	0.7	2.1	1.1	0.9
15	0.0	0.1	2.2	1.4	0.8
16	0.0	0.0	0.7	2.6	0.6
17 or older	0.0	0.0	0.1	2.4	0.4
N of Valid	4277	4119	3389	2351	14136
N of Miss	99	145	93	89	426

Table 75: How old were you when you first: got arrested?

Response	6	8	10	12	Total
Never	96.6	94.4	93.7	94.8	95.0
10 or younger	1.8	1.9	1.8	0.8	1.6
11	1.1	1.0	0.6	0.4	0.9
12	0.4	1.2	0.7	0.5	0.7
13	0.0	1.1	0.7	0.5	0.6
14	0.0	0.4	0.8	0.7	0.4
15	0.0	0.0	1.4	0.9	0.5
16	0.0	0.0	0.4	1.0	0.3
17 or older	0.0	0.0	0.0	0.5	0.1
N of Valid	4256	4098	3381	2358	14093
N of Miss	120	166	101	82	469

Table 76: How old were you when you first: carried a handgun?

Response	6	8	10	12	Total
Never	89.5	82.5	81.1	83.9	84.5
10 or younger	5.4	5.4	4.2	3.2	4.7
11	4.0	2.6	1.9	1.1	2.6
12	1.1	3.7	1.9	1.5	2.1
13	0.0	4.5	2.6	1.9	2.2
14	0.0	1.3	3.6	2.2	1.6
15	0.0	0.1	3.7	2.2	1.3
16	0.0	0.0	1.1	2.3	0.6
17 or older	0.0	0.0	0.0	1.8	0.3
N of Valid	4283	4134	3404	2371	14192
N of Miss	93	130	78	69	370

Table 77: How old were you when you first: attacked someone with the idea of seriously hurting them?

Response	6	8	10	12	Total
Never	97.2	94.0	94.8	96.4	95.6
10 or younger	1.2	1.0	0.6	0.6	0.9
11	1.2	1.0	0.7	0.1	0.8
12	0.4	1.4	0.5	0.3	0.7
13	0.0	1.8	1.1	0.6	0.9
14	0.0	0.6	0.9	0.4	0.5
15	0.0	0.1	1.0	0.6	0.4
16	0.0	0.0	0.2	0.6	0.2
17 or older	0.0	0.0	0.1	0.4	0.1
N of Valid	4267	4106	3391	2361	14125
N of Miss	109	158	91	79	437

Table 78: How old were you when you first: belonged to a gang?

Table 79: How wrong do you think it is for someone your age to: take a handgun to school?

Response	6	8	10	12	Total
Very wrong	93.5	86.1	87.8	91.7	89.7
Wrong	5.1	10.7	9.2	5.8	7.9
A little bit wrong	1.0	2.2	2.1	1.6	1.7
Not wrong at all	0.4	0.9	0.8	0.9	0.7
N of Valid	4320	4214	3456	2395	14385
N of Miss	56	50	26	45	177

Table 80: How wrong do you think it is for someone your age to: steal anything worth more than \$5?

Response	6	8	10	12	Total	
Very wrong	68.9	52.8	49.8	58.1	57.8	
Wrong	24.9	32.9	33.8	30.0	30.2	
A little bit wrong	5.2	11.7	13.7	9.5	9.9	
Not wrong at all	1.0	2.5	2.6	2.4	2.1	
N of Valid	4300	4199	3444	2388	14331	
N of Miss	76	65	38	52	231	

Response	6	8	10	12	Total	
Very wrong	56.5	35.2	30.7	36.1	40.7	
Wrong	30.2	35.0	35.1	35.2	33.6	
A little bit wrong	10.5	23.2	26.1	22.0	19.9	
Not wrong at all	2.8	6.6	8.2	6.7	5.9	
N of Valid	4292	4178	3431	2386	14287	
N of Miss	84	86	51	54	275	

Table 81: How wrong do you think it is for someone your age to: pick a fight with someone?

Table 82: How wrong do you think it is for someone your age to: attack someone with the idea of seriously hurting them?

Response	6	8	10	12	Total
Very wrong	85.1	68.2	61.1	64.8	71.0
Wrong	10.5	20.6	24.5	22.6	18.8
A little bit wrong	3.4	8.2	10.7	9.6	7.6
Not wrong at all	1.0	3.1	3.8	3.1	2.6
N of Valid	4303	4194	3434	2385	1431
N of Miss	73	70	48	55	2

Table 83: How wrong do you think it is for someone your age to: stay away from school all day when their parents think they are at school?

Response	6	8	10	12	Total	
Very wrong	83.5	59.1	43.0	36.2	58.8	
Wrong	12.4	25.5	32.2	30.7	24.0	
A little bit wrong	3.1	11.8	19.3	25.2	13.2	
Not wrong at all	1.0	3.5	5.5	7.9	4.0	
N of Valid	4311	4197	3438	2391	14337	
N of Miss	65	67	44	49	225	

Table 84: How wrong do you think it is for someone your age to: drink beer, wine or hard liquor (for example, vodka, whiskey, or gin) regularly?

Response	6	8	10	12	Total	
Very wrong	90.3	67.6	45.2	36.0	63.8	
Wrong	6.6	16.8	22.4	22.6	16.0	
A little bit wrong	2.1	10.7	21.5	25.2	13.1	
Not wrong at all	1.0	4.8	10.9	16.1	7.0	
N of Valid	4312	4194	3435	2386	14327	
N of Miss	64	70	47	54	235	

Table 85: How wrong do you think it is for someone your age to: smoke cigarettes?

Response	6	8	10	12	Total	
Very wrong	92.2	74.0	55.1	42.2	69.7	
Wrong	5.4	14.8	22.9	21.8	15.1	
A little bit wrong	1.4	7.4	13.6	18.2	8.9	
Not wrong at all	1.0	3.8	8.4	17.7	6.4	
N of Valid	4304	4181	3422	2379	14286	
N of Miss	72	83	60	61	276	

Table 86: How wrong do you think it is for someone your age to: smoke marijuana?

Response	6	8	10	12	Total
Very wrong	96.5	83.6	65.7	53.0	78.1
Wrong	2.3	8.2	14.8	17.3	9.5
A little bit wrong	0.5	4.5	10.1	14.3	6.3
Not wrong at all	0.7	3.6	9.5	15.5	6.1
N of Valid	4294	4175	3426	2384	14279
N of Miss	82	89	56	56	283

Response	6	8	10	12	Total
Very wrong	97.8	92.4	86.1	82.7	90.9
Wrong	1.3	5.2	9.0	9.2	5.6
A little bit wrong	0.4	1.4	3.4	5.1	2.2
Not wrong at all	0.5	1.0	1.5	2.9	1.3
N of Valid	4295	4171	3428	2381	14275
N of Miss	81	93	54	59	287

Table 87: How wrong do you think it is for someone your age to: use LSD, cocaine, amphetamines or another illegal drug?

Table 88: At school during the past 12 months, did you receive help from the resource teacher, speech therapist or other special education teacher?

Response	6	8	10	12	Total	
No	78.0	86.1	90.2	91.4	85.6	
Yes	22.0	13.9	9.8	8.6	14.4	
N of Valid	3656	3632	3043	2135	12466	
N of Miss	720	632	439	305	2096	

Table 89: How many times have you done the following things? done what feels good no matter what.

Response	6	8	10	12	Total	
Never	41.0	30.5	28.0	21.2	31.4	
I've done it, but not in the past year	16.9	15.2	13.5	11.0	14.6	
Less than once a month	7.2	10.7	13.1	15.1	11.0	
About once a month	5.6	10.0	10.7	12.9	9.4	
2 or 3 times a month	8.7	12.9	13.4	15.7	12.3	
Once a week or more	20.7	20.7	21.2	24.1	21.4	
N of Valid	4159	4114	3417	2365	14055	
N of Miss	217	150	65	75	507	

Response	6	8	10	12	Total	
Never	70.4	49.3	42.4	40.9	52.6	
I've done it, but not in the past year	18.4	24.7	25.3	26.5	23.3	
Less than once a month	4.3	9.7	14.0	15.1	10.0	
About once a month	2.4	6.6	8.0	8.7	6.0	
2 or 3 times a month	2.0	5.6	6.0	5.0	4.5	
Once a week or more	2.5	4.1	4.3	3.9	3.6	
N of Valid	4295	4196	3437	2381	14309	
N of Miss	81	68	45	59	253	

Table 90: How many times have you done the following things? done something dangerous because someone dared you to do it.

Table 91: How many times have you done the following things? done crazy things even if they are a little dangerous.

Response	6	8	10	12	Total	
Never	55.8	34.1	26.6	22.7	36.9	
I've done it, but not in the past year	23.5	23.8	22.1	21.1	22.8	
Less than once a month	7.3	12.2	15.3	20.0	12.8	
About once a month	4.1	9.7	12.6	13.7	9.4	
2 or 3 times a month	3.5	9.3	11.9	12.1	8.6	
Once a week or more	5.8	11.0	11.6	10.4	9.5	
N of Valid	4291	4194	3438	2380	14303	
N of Miss	85	70	44	60	259	

Response	6	8	10	12	Total
Never	95.0	88.5	88.5	91.9	91.0
1 to 2 times	3.9	7.9	8.5	6.6	6.6
3 to 5 times	0.6	1.9	1.7	0.9	1.3
6 to 9 times	0.2	0.7	0.8	0.3	0.5
10 to 19 times	0.1	0.5	0.3	0.1	0.3
20 to 29 times	0.0	0.2	0.1	0.0	0.1
30 to 39 times	0.0	0.1	0.0	0.0	0.0
40+ times	0.0	0.1	0.2	0.2	0.1
N of Valid	4322	4218	3457	2392	1438
N of Miss	54	46	25	48	1

Table 92: How many times in the past year (12 months) have you: been suspended from school?

Response	6	8	10	12	Total
Never	96.8	94.9	94.8	96.0	95.6
1 to 2 times	1.8	2.4	2.2	1.6	
3 to 5 times	0.4	0.9	1.1	0.5	
6 to 9 times	0.3	0.5	0.6	0.4	
10 to 19 times	0.1	0.4	0.3	0.4	
20 to 29 times	0.1	0.2	0.3	0.2	
30 to 39 times	0.1	0.1	0.1	0.2	
40+ times	0.3	0.6	0.7	0.6	
N of Valid	4313	4209	3445	2394	
N of Miss	63	55	37	46	

Table 93: How many times in the past year (12 months) have you: carried a handgun?

Response	6	8	10	12	Total
Never	99.6	98.4	94.6	91.5	96.7
1 to 2 times	0.2	0.9	2.8	3.1	1.5
3 to 5 times	0.0	0.3	0.7	1.5	0.5
6 to 9 times	0.0	0.1	0.6	0.7	0.3
10 to 19 times	0.0	0.1	0.4	0.9	0.3
20 to 29 times	0.0	0.0	0.2	0.7	0.2
30 to 39 times	0.0	0.0	0.1	0.2	0.1
40+ times	0.0	0.1	0.5	1.3	0.4
N of Valid	4273	4184	3420	2371	14248
N of Miss	103	80	62	69	314

Table 94: How many times in the past year (12 months) have you: sold illegal drugs?

Table 95: How many times in the past year (12 months) have you: stolen or tried to steal a motor vehicle	e such as a car or motorcycle?

Response	6	8	10	12	Total
Never	99.0	97.9	97.0	98.3	98.1
1 to 2 times	0.7	1.6	1.9	1.0	1.3
3 to 5 times	0.2	0.3	0.4	0.2	0.3
6 to 9 times	0.0	0.1	0.3	0.0	0.1
10 to 19 times	0.0	0.1	0.1	0.1	0.1
20 to 29 times	0.0	0.0	0.1	0.0	0.0
30 to 39 times	0.0	0.0	0.1	0.0	0.0
40+ times	0.0	0.0	0.2	0.4	0.1
N of Valid	4308	4212	3443	2385	14348
N of Miss	68	52	39	55	214

Response	6	8	10	12	Total	
Never	25.3	22.0	22.0	17.6	22.3	
1 to 2 times	28.0	24.1	18.3	12.4	21.9	
3 to 5 times	17.6	15.2	12.6	13.1	14.9	
6 to 9 times	9.0	8.5	7.8	9.5	8.7	
10 to 19 times	6.3	6.9	8.6	9.9	7.6	
20 to 29 times	3.6	5.2	5.3	7.8	5.2	
30 to 39 times	2.0	2.4	2.6	3.8	2.6	
40+ times	8.2	15.6	22.8	25.9	16.8	
N of Valid	4281	4200	3451	2387	14319	
N of Miss	95	64	31	53	243	

Table 96: How many times in the past year (12 months) have you: participated in clubs, organizations or activities at school?

Response	6	8	10	12	Total
Never	98.6	95.4	93.5	94.1	95.7
1 to 2 times	1.1	3.7	5.2	4.9	3.5
3 to 5 times	0.1	0.6	0.9	0.5	0.
6 to 9 times	0.1	0.1	0.1	0.1	
10 to 19 times	0.0	0.1	0.1	0.1	
20 to 29 times	0.0	0.0	0.0	0.0	
30 to 39 times	0.0	0.0	0.1	0.0	
40+ times	0.1	0.1	0.1	0.2	
N of Valid	4304	4215	3452	2388	
N of Miss	72	49	30	52	

Table 97: How many times in the past year (12 months) have you: been arrested?

Response	6	8	10	12	Total	
Never	23.6	29.9	30.1	27.0	27.6	
1 to 2 times	31.4	26.5	21.4	15.9	25.0	
3 to 5 times	17.1	15.5	15.2	13.6	15.6	
6 to 9 times	9.1	10.0	10.3	11.8	10.1	
10 to 19 times	6.1	7.3	8.7	11.3	8.0	
20 to 29 times	3.3	4.0	5.7	7.4	4.7	
30 to 39 times	2.1	1.7	2.5	3.4	2.3	
40+ times	7.3	5.2	6.1	9.7	6.8	
N of Valid	4280	4191	3446	2382	14299	
N of Miss	96	73	36	58	263	

Table 98: How many times in the past year (12 months) have you: done extra work on your own for school?

Table 99: How many times in the past year (12 months) have you: attacked someone with the idea of seriously hurting them?	Table 99: How many times in the past year	(12 months) have you:	attacked someone with the idea o	f seriously hurting them?
---	---	-----------------------	----------------------------------	---------------------------

Response	6	8	10	12	Total
Never	90.6	84.5	85.2	89.7	87.4
1 to 2 times	6.1	9.5	9.2	6.9	8.0
3 to 5 times	1.5	3.2	2.3	1.9	:
6 to 9 times	0.7	1.1	1.4	0.5	
10 to 19 times	0.3	0.9	0.7	0.4	
20 to 29 times	0.2	0.2	0.4	0.1	
30 to 39 times	0.1	0.1	0.2	0.0	
40+ times	0.5	0.5	0.7	0.5	
N of Valid	4305	4210	3452	2391	
N of Miss	71	54	30	49	

Response	6	8	10	12	Total
Never	98.4	93.0	86.5	81.8	91.2
1 to 2 times	1.0	4.3	6.2	7.4	4.3
3 to 5 times	0.3	1.1	2.3	2.6	1.4
6 to 9 times	0.0	0.5	1.4	2.3	0.8
10 to 19 times	0.1	0.4	1.0	1.5	0.
20 to 29 times	0.1	0.2	0.6	1.2	0.
30 to 39 times	0.0	0.0	0.3	0.5	0.
40+ times	0.1	0.6	1.6	2.7	1
N of Valid	4303	4200	3448	2386	14
N of Miss	73	64	34	54	

Table 100: How many times in the past year (12 months) have you: been drunk or high at school?

Response	6	8	10	12	Total	
Never 42	2.2	49.8	46.7	36.7	44.6	
1 to 2 times 27	7.0	21.7	17.7	16.6	21.5	
3 to 5 times 12	2.6	11.7	13.2	14.4	12.8	
6 to 9 times 6	5.4	6.9	8.7	10.7	7.8	
10 to 19 times 4	1.2	4.1	5.6	8.4	5.2	
20 to 29 times 2	2.0	2.3	3.6	4.9	2.9	
30 to 39 times 1	L.2	1.0	1.3	2.0	1.3	
40+ times 4	1.3	2.6	3.3	6.4	3.9	
N of Valid 42	83	4203	3449	2387	14322	
N of Miss	93	61	33	53	240	

Table 101: How many times in the past year (12 months) have you: volunteered to do community service?

Response	6	8	10	12	Total
Never	99.7	99.4	99.2	99.1	99.4
1 to 2 times	0.2	0.4	0.3	0.3	0.3
3 to 5 times	0.0	0.0	0.1	0.1	0.
6 to 9 times	0.0	0.0	0.0	0.1	0.
10 to 19 times	0.0	0.0	0.1	0.1	
20 to 29 times	0.0	0.0	0.0	0.0	
30 to 39 times	0.0	0.0	0.0	0.0	
40+ times	0.0	0.1	0.3	0.3	
N of Valid	4299	4206	3455	2391	1
N of Miss	77	58	27	49	

Table 102: How many times in the past year (12 months) have you: taken a handgun to school?

Table 103: Are you currently on probation, or assigned a probation officer with Juvenile Court?

Response	6	8	10	12	Total
No	98.7	97.0	97.1	97.6	97.6
Yes	1.3	3.0	2.9	2.4	2.4
N of Valid	4197	4159	3434	2371	14161
N of Miss	179	105	48	69	401

Table 104: Have you ever belonged to a gang?

Response	6	8	10	12	Total
No	94.2	90.1	91.6	93.7	92.3
No, but would like to	1.0	1.8	2.1	2.1	1.7
Yes, in the past	3.1	5.4	3.5	2.7	3.8
Yes, belong now	1.3	2.3	2.4	1.3	1.9
Yes, but would like to get out	0.4	0.5	0.3	0.3	0.4
N of Valid	4255	4170	3437	2372	14234
N of Miss	121	94	45	68	328

Table 105: If you have ever belonged to a gang, did that gang have a name?

Response	6	8	10	12	Total
No	6.3	5.3	8.2	8.1	6.8
Yes	3.9	7.4	5.7	4.2	5.4
I have never belonged to a gang	89.9	87.4	86.1	87.7	87.8
N of Valid	4231	4167	3395	2363	14156
N of Miss	145	97	87	77	406

Table 106: You're looking at CD's in a music store with a friend. You look up and see her slip a CD under her coat. She smiles and says 'Which one do you want? Go ahead, take it while nobody's around.' There is nobody in sight, no employees and no other customers. What would you do now?

Response	6	8	10	12	Total
Ignore her	13.4	15.0	22.8	20.7	17.3
Grab a CD and leave the store	2.1	7.7	9.9	7.7	6.6
Tell her to put the CD back	64.1	44.9	35.0	35.8	46.7
Act like it is a joke, and ask her to put	20.5	32.4	32.2	35.8	29.4
the CD back					
N of Valid	4262	4196	3430	2385	14273
N of Miss	114	68	52	55	289

Table 107: You are visiting another part of town, and you don't know any of the people your age there. You are walking down the street, and some teenager you don't know is walking toward you. He is about your size, and as he is about to pass you, he deliberately bumps into you and you almost lose your balance. What would you say or do?

Response	6	8	10	12	Total	
Push the person back	10.4	16.1	14.4	11.0	13.1	
Say 'Excuse me' and keep on walking	55.5	45.8	48.8	53.3	50.7	
Say 'Watch where you are going' and	29.0	26.6	23.1	22.7	25.8	
keep on walking						
Swear at the person and walk away	5.2	11.4	13.7	13.0	10.4	
N of Valid	4250	4166	3407	2361	14184	
N of Miss	126	98	75	79	378	

Table 108: You are at a party at someone's house, and one of your friends offers you a drink containing alcohol. What would you say or do?

Response	6	8	10	12	Total	
Drink it	3.2	18.7	34.1	43.5	21.9	
Tell your friend, 'No thanks, I don't drink'	49.2	39.2	29.8	25.1	37.6	
and suggest that you and your friend go						
and do something else						
Just say, 'No thanks' and walk away	29.3	29.4	26.9	26.5	28.3	
Make up a good excuse, tell your friend	18.3	12.7	9.1	4.9	12.2	
you had something else to do, and leave						
N of Valid	4254	4188	3435	2376	14253	
N of Miss	122	76	47	64	309	

Table 109: It's 8:00 on a weeknight and you are about to go over to a friend's home when your mother asks you where you are going. You say 'Oh, just going to go hang out with some friends.' She says, 'No, you'll just get into trouble if you go out. Stay home tonight.' What would you do now?

Response	6	8	10	12	Total	
Leave the house anyway	3.5	6.4	7.8	8.5	6.2	
Explain what you are going to do with	58.2	68.6	72.3	76.7	67.8	
your friends, tell her when you will get						
home, and ask if you can go out						
Not say anything and start watching TV	33.6	16.3	10.8	7.1	18.6	
Get into an argument with her	4.6	8.6	9.1	7.7	7.4	
N of Valid	4231	4172	3418	2365	14186	
N of Miss	145	92	64	75	376	

Table 110: How often do you attend religious services or activities?

Response	6	8	10	12	Total	
Never	16.6	12.4	14.9	18.8	15.3	
Rarely	22.5	22.1	20.8	25.1	22.4	
1-2 Times a Month	13.7	15.3	14.9	13.8	14.5	
About Once a Week or More	47.2	50.2	49.4	42.3	47.8	
N of Valid	4160	4181	3435	2382	14158	
N of Miss	216	83	47	58	404	

Table 111: I do the opposite of what people tell me, just to get them mad.

Response	6	8	10	12	Total
Very False	53.0	37.3	36.7	42.8	42.7
Somewhat False	27.6	33.3	31.3	29.4	30.4
Somewhat True	16.7	26.1	28.0	25.0	23.6
Very True	2.7	3.3	4.0	2.9	3.2
N of Valid	4211	4173	3432	2380	14196
N of Miss	165	91	50	60	366

Table 112: I like to see how much I can get away with.

Response	6	8	10	12	Total
Very False	59.9	39.8	33.1	32.9	43.0
Somewhat False	22.7	28.8	29.0	27.1	26.8
Somewhat True	13.4	24.3	28.7	31.5	23.3
Very True	4.0	7.2	9.1	8.6	6.9
N of Valid	4203	4177	3430	2380	14190
N of Miss	173	87	52	60	372

Table 113: I ignore rules that get in my way.

Response	6	8	10	12	Total
Very False	66.7	44.3	37.0	36.4	47.8
Somewhat False	21.6	31.0	32.0	32.3	28.7
Somewhat True	9.6	20.0	25.3	25.9	19.2
Very True	2.2	4.7	5.7	5.4	4.3
N of Valid	4133	4136	3392	2363	14024
N of Miss	243	128	90	77	538

Table 114: I think sometimes it's okay to cheat at school.

Response	6	8	10	12	Total
NO!	72.6	44.0	22.5	20.6	43.4
no	21.2	35.5	39.2	36.5	32.3
yes	5.4	17.5	32.5	35.7	20.6
YES!	0.7	3.0	5.8	7.2	3.7
N of Valid	4239	4181	3433	2378	14231
N of Miss	137	83	49	62	331

Table 115: It is important to think before you act.

Response	6	8	10	12	Total		
NO!	2.0	2.4	1.9	1.3	2.0		
no	4.1	6.7	6.0	2.7	5.1		
yes	26.4	40.2	44.5	43.5	37.7		
YES!	67.5	50.7	47.7	52.5	55.3		
N of Valid	4222	4174	3424	2374	14194		
N of Miss	154	90	58	66	368		

Table 116: Sometimes I think that life is not worth it.

Response	6	8	10	12	Total	
NO!	56.5	48.4	43.0	47.2	49.3	
no	22.1	24.1	27.0	27.7	24.8	
yes	15.4	19.4	21.9	19.9	18.9	
YES!	6.0	8.1	8.1	5.2	7.0	
N of Valid	4152	4134	3400	2368	14054	
N of Miss	224	130	82	72	508	

Table 117: At times I think I am no good at all.

Response	6	8	10	12	Total
NO!	33.5	31.8	30.2	33.9	32.3
no	26.7	27.6	30.3	30.2	28.4
yes	29.7	29.8	29.9	28.9	29.6
YES!	10.1	10.8	9.5	6.9	9.6
N of Valid	4172	4149	3418	2367	14106
N of Miss	204	115	64	73	456

Table 118: All in all, I am inclined to think that I am a failure.

Response	6	8	10	12	Total	
NO!	56.6	51.0	45.8	50.0	51.2	
no	25.9	30.7	35.3	34.5	31.1	
yes	13.1	13.0	14.0	12.2	13.1	
YES!	4.3	5.3	4.8	3.3	4.6	
N of Valid	4117	4133	3409	2358	14017	
N of Miss	259	131	73	82	545	

Table 119: In the past year, have you felt depressed or sad MOST days, even if you felt okay sometimes?

Response	6	8	10	12	Total	
NO!	33.4	33.9	31.0	34.2	33.1	
no	25.6	26.0	28.4	30.8	27.3	
yes	27.7	25.2	26.8	24.7	26.3	
YES!	13.2	14.8	13.7	10.3	13.3	
N of Valid	4171	4157	3427	2369	14124	
N of Miss	205	107	55	71	438	

Table 120: It is all right to beat up people if they start the fight.

Response	6	8	10	12	Total	
NO!	58.6	34.4	25.4	27.7	38.3	
no	19.9	23.9	24.6	25.7	23.2	
yes	14.1	24.0	27.3	26.1	22.2	
YES!	7.5	17.6	22.7	20.5	16.3	
N of Valid	4183	4150	3420	2369	14122	
N of Miss	193	114	62	71	440	

Table 121: I think it is okay to take something without asking if you can get away with it.

Response	6	8	10	12	Total	
NO!	80.3	60.0	49.5	54.9	62.6	
no	16.3	31.0	39.5	36.8	29.7	
yes	2.5	6.9	8.5	6.2	5.9	
YES!	0.8	2.1	2.5	2.1	1.8	
N of Valid	4172	4145	3414	2366	14097	
N of Miss	204	119	68	74	465	

Table 122: Sometimes we don't know what we will do as adults, but we may have an idea. Please answer how true these statements may be for you. WHEN I AM AN ADULT I WILL: smoke cigarettes.

Response	6	8	10	12	Total	
NO!	87.4	76.7	72.0	67.9	77.2	
no	10.1	16.9	19.1	19.1	15.8	
yes	2.2	5.0	6.6	9.1	5.2	
YES!	0.3	1.5	2.3	3.8	1.7	
N of Valid	4186	4137	3418	2366	14107	
N of Miss	190	127	64	74	455	

Table 123: Sometimes we don't know what we will do as adults, but we may have an idea. Please answer how true these statements may be for you. WHEN I AM AN ADULT I WILL: drink beer, wine, or liquor.

Response	6	8	10	12	Total
NO!	62.6	39.1	28.3	21.3	40.4
no	20.9	23.8	18.7	18.4	20.8
yes	14.7	30.1	40.0	41.1	29.8
YES!	1.7	7.1	13.1	19.2	9.0
N of Valid	4164	4125	3409	2364	14062
N of Miss	212	139	73	76	500

Table 124: Sometimes we don't know what we will do as adults, but we may have an idea. Please answer how true these statements may be for you. WHEN I AM AN ADULT I WILL: smoke marijuana.

Response 6	8	10	12	Total	
NO! 94.3	84.3	72.3	68.2	81.7	
no 4.8	10.9	16.1	17.3	11.4	
yes 0.6	3.1	8.0	9.3	4.6	
YES! 0.2	1.6	3.6	5.2	2.3	
N of Valid 4163	4132	3414	2362	14071	
N of Miss 213	132	68	78	491	

Table 125: Sometimes we don't know what we will do as adults, but we may have an idea. Please answer how true these statements may be for you. WHEN I AM AN ADULT I WILL: use LSD, cocaine, amphetamines or another illegal drug.

Response	6	8	10	12	Total
NO!	96.0	92.2	88.4	87.3	91.6
no	3.7	7.1	9.9	10.0	7.3
yes	0.1	0.4	1.4	1.8	C
YES!	0.1	0.3	0.3	1.0	
N of Valid	4169	4143	3416	2367	
N of Miss	207	121	66	73	

Table 126: How much do you think people risk harming themselves (physically or in other ways) if they: smoked one or more packs of cigarettes per day?

Response	6	8	10	12	Total		
No risk	9.1	4.5	3.9	3.0	5.5		
Slight risk	5.8	6.0	6.7	5.5	6.1		
Moderate risk	15.9	19.0	20.3	20.6	18.7		
Great risk	69.2	70.4	69.1	70.8	69.8		
N of Valid	4144	4130	3407	2363	14044		
N of Miss	232	134	75	77	518		

Table 127: How much do you think people risk harming themselves (physically or in other ways) if they: try marijuana once or twice?

Response	6	8	10	12	Total		
No risk	10.3	10.7	20.8	29.4	16.2		
Slight risk	15.0	20.4	26.5	28.7	21.7		
Moderate risk	27.8	27.1	23.0	19.7	25.1		
Great risk	46.9	41.9	29.7	22.2	37.1		
N of Valid	4107	4112	3401	2359	13979		
N of Miss	269	152	81	81	583		

Table 128: How much do you think people risk harming themselves (physically or in other ways) if they: smoke marijuana regularly?

Response	6	8	10	12	Total	
No risk	9.6	6.2	9.6	10.9	8.8	
Slight risk	2.8	5.4	12.6	16.7	8.3	
Moderate risk	9.7	11.3	16.9	22.2	14.0	
Great risk	77.9	77.2	61.0	50.2	68.9	
N of Valid	4021	4016	3347	2304	13688	
N of Miss	355	248	135	136	874	

Table 129: How much do you think people risk harming themselves (physically or in other ways) if they: take one or two drinks of an alcoholic beverage (beer, wine, liquor) nearly every day?

Response	6	8	10	12	Total		
No risk	11.9	10.4	12.6	12.4	11.7		
Slight risk	19.2	22.9	24.6	24.4	22.4		
Moderate risk	28.2	32.2	31.0	30.8	30.5		
Great risk	40.8	34.5	31.8	32.4	35.3		
N of Valid	4119	4116	3401	2354	13990		
N of Miss	257	148	81	86	572		

Table 130: How much do you think people risk harming themselves (physically or in other ways) if they: have five or more drinks once or twice each weekend?

Response	6	8	10	12	Total	
No risk	10.6	7.5	8.2	7.8	8.6	
Slight risk	10.1	12.0	14.6	18.0	13.1	
Moderate risk	22.1	26.7	29.1	31.5	26.7	
Great risk	57.2	53.8	48.0	42.7	51.5	
N of Valid	4121	4124	3408	2360	14013	
N of Miss	255	140	74	80	549	

Table 131: On how many occasions have you had alcoholic beverages (beer, wine or hard liquor) to drink in your lifetime - more than just a few sips?

Response	5 8	3	10	12	Total	
0 84.	7 63.2	2 43	3.1	31.4	59.4	
1-2 10.	1 15.9) 16	6.6	11.7	13.7	
3-5 2.	3 7.0	5 11	1.6	9.4	7.3	
6-9 1.	1 4.9) 7	7.3	7.7	4.8	
10-19 0.	3 3.8	3 7	7.7	10.5	5.0	
20-39 0.	5 2.0) [5.4	10.8	3.9	
40+ 0.	5 2.	5 8	8.2	18.4	5.9	
N of Valid 416	9 413	34	120	2363	14091	
N of Miss 20	7 12	5	62	77	471	

Response	6	8	10	12	Total
0	97.1	86.7	74.4	63.9	83.0
1-2	2.1	8.5	13.4	16.0	9.1
3-5	0.4	2.3	6.1	9.8	3.9
6-9	0.1	1.1	2.9	4.9	1.9
10-19	0.2	0.8	1.9	3.4	1.3
20-39	0.0	0.3	0.5	1.0	0.4
40+	0.0	0.3	0.9	1.2	0.5
N of Valid	4161	4125	3397	2349	14032
N of Miss	215	139	85	91	530

Table 132: On how many occasions have you had beer, wine or hard liquor to drink during the past 30 days?

Response	6	8	10	12	Total
0	98.9	92.1	79.0	64.9	86.4
1-2	0.6	3.3	5.5	7.2	3.7
3-5	0.2	1.2	3.2	5.3	2.1
6-9	0.0	1.1	2.6	3.3	1.5
10-19	0.1	0.7	2.4	4.3	1.5
20-39	0.0	0.4	1.9	3.4	1
40+	0.0	1.3	5.5	11.6	
N of Valid	4160	4131	3404	2356	1
N of Miss	216	133	78	84	

Table 133: On how many occasions have you used marijuana (grass, pot) or hashish (hash, hash oil) in your lifetime?

Response	6	8	10	12	Total
0	99.6	96.9	89.5	84.9	93.9
1-2	0.2	1.5	4.1	5.3	2.4
3-5	0.1	0.5	1.9	2.9	1.1
6-9	0.0	0.5	1.5	1.6	0.8
10-19	0.0	0.3	1.2	1.5	0.6
20-39	0.0	0.1	0.7	1.8	0.5
40+	0.0	0.3	1.2	2.1	0.7
N of Valid	4156	4132	3414	2357	14059
N of Miss	220	132	68	83	503

Table 134: On how many occasions have you used marijuana (grass, pot) or hashish (hash, hash oil) during the past 30 days?

Response	6	8	10	12	Total
0	99.8	99.1	97.7	94.0	98.1
1-2	0.1	0.6	1.3	3.4	1.1
3-5	0.0	0.1	0.4	1.2	0.3
6-9	0.0	0.1	0.2	0.6	0.2
10-19	0.0	0.1	0.2	0.6	0.2
20-39	0.0	0.0	0.1	0.2	0.1
40+	0.0	0.0	0.1	0.1	0.0
N of Valid	4136	4142	3414	2359	14051
N of Miss	240	122	68	81	511

Response	6	8	10	12	Total
0	100.0	99.6	99.3	98.2	99.4
1-2	0.0	0.2	0.5	1.4	0.4
3-5	0.0	0.1	0.1	0.3	0.
6-9	0.0	0.0	0.1	0.1	0
10-19	0.0	0.0	0.0	0.0	
20-39	0.0	0.0	0.0	0.0	
40+	0.0	0.0	0.0	0.0	
N of Valid	4139	4134	3418	2359	
N of Miss	237	130	64	81	

Table 136: On how many occasions have you used LSD or other psychedelics during the past 30 days?

Table 137: On how many occasions have you used cocaine or crack in your lifetime?

Response	6	8	10	12	Total
0	99.6	98.8	97.8	94.7	98.1
1-2	0.3	0.9	1.4	2.7	1.1
3-5	0.1	0.1	0.4	1.1	0.3
6-9	0.0	0.1	0.2	0.6	0.2
10-19	0.0	0.1	0.0	0.4	0.1
20-39	0.0	0.0	0.1	0.1	0.0
40+	0.0	0.1	0.1	0.4	0.1
N of Valid	4147	4138	3413	2358	14056
N of Miss	229	126	69	82	506

Response	6	8	10	12	Total
0	99.9	99.7	99.6	98.9	99.6
1-2	0.1	0.2	0.2	0.8	0.3
3-5	0.0	0.1	0.1	0.1	0.1
6-9	0.0	0.0	0.1	0.1	0.0
10-19	0.0	0.0	0.1	0.0	0.0
20-39	0.0	0.0	0.0	0.0	0.
40+	0.0	0.0	0.0	0.1	C
N of Valid	4136	4129	3410	2355	14
N of Miss	240	135	72	85	

Table 138: On how many occasions have you used cocaine or crack during the past 30 days?

Table 139: On how many occasions have you sniffed glue, breathed the contents of an aerosol spray can, or inhaled other gases or sprays, in order to get high in your lifetime?

Response	6	8	10	12	Total
0	92.7	84.5	87.3	88.0	88.2
1-2	5.1	9.0	6.6	6.3	6.
3-5	0.9	2.8	2.7	1.7	
6-9	0.5	1.7	1.3	1.6	
10-19	0.3	0.8	0.9	1.3	
20-39	0.1	0.4	0.4	0.5	
40+	0.3	0.7	0.8	0.7	
N of Valid	4131	4136	3414	2358	
N of Miss	245	128	68	82	

Response	6	8	10	12	Total
0	97.0	94.2	96.7	98.0	96.3
1-2	2.2	4.0	1.9	1.3	2.5
3-5	0.4	0.9	0.8	0.3	0.6
6-9	0.2	0.5	0.4	0.2	0.4
10-19	0.0	0.3	0.1	0.1	0.1
20-39	0.0	0.0	0.0	0.0	0.0
40+	0.0	0.0	0.1	0.0	0.0
N of Valid	4124	4125	3417	2356	14022
N of Miss	252	139	65	84	540

Table 140: On how many occasions have you sniffed glue, breathed the contents of an aerosol spray can, or inhaled other gases or sprays, in order to get high during the past 30 days?

Table 141: On how many occasions have you used phenoxydine (pox, px, breeze) in your lifetime?

Response	6	8	10	12	Total
0	100.0	100.0	100.0	100.0	100.0
1-2	0.0	0.0	0.0	0.0	0.
3-5	0.0	0.0	0.0	0.0	(
6-9	0.0	0.0	0.0	0.0	
10-19	0.0	0.0	0.0	0.0	
20-39	0.0	0.0	0.0	0.0	
40+	0.0	0.0	0.0	0.0	
N of Valid	4096	4123	3411	2354	
N of Miss	280	141	71	86	

Response	6	8	10	12	Total
0	100.0	100.0	100.0	100.0	100.0
1-2	0.0	0.0	0.0	0.0	0.0
3-5	0.0	0.0	0.0	0.0	0.0
6-9	0.0	0.0	0.0	0.0	0.
10-19	0.0	0.0	0.0	0.0	0.
20-39	0.0	0.0	0.0	0.0	
40+	0.0	0.0	0.0	0.0	
N of Valid	4099	4120	3407	2351	1
N of Miss	277	144	75	89	

Table 142: On how many occasions have you used phenoxydine (pox, px, breeze) during the past 30 days?

Table 143: On how many occasions have you used sedatives (tranquilizers, such as Valium or Xanax, barbiturates, or sleeping pills) without a doctor telling you to take them, in your lifetime?

Response	6	8	10	12	Total
0	95.8	90.1	86.4	81.0	89.3
1-2	2.7	4.9	4.5	6.0	4.4
3-5	0.7	1.9	2.9	3.9	2.1
6-9	0.3	1.2	2.1	2.9	1.5
10-19	0.1	0.9	1.5	2.6	1.1
20-39	0.1	0.3	1.1	1.2	0.6
40+	0.2	0.6	1.6	2.4	1.0
N of Valid	4112	4126	3409	2353	14000
N of Miss	264	138	73	87	562

Response 6	8	10	12	Total	
0 98.6	96.1	93.6	93.1	95.7	
1-2 1.0	2.5	3.3	3.8	2.5	
3-5 0.2	0.8	1.3	1.8	0.9	
6-9 0.0	0.4	0.8	0.6	0.4	
10-19 0.0	0.1	0.6	0.3	0.2	
20-39 0.1	0.0	0.4	0.2	0.2	
40+ 0.0	0.1	0.0	0.1	0.1	
N of Valid 4114	4124	3414	2352	14004	
N of Miss 262	140	68	88	558	

Table 144: On how many occasions have you used sedatives (tranquilizers, such as Valium or Xanax, barbiturates, or sleeping pills) without a doctor telling you to take them, during the past 30 days?

Table 145. On how many	occasions have you used	Methamphetamines (meth	n sneed crank	crystal meth) in your lifetime?
Table 145. On now many	occasions have you used	methamphetammes (meth	i, specu, crain,	crystar methy in your methics

Response	6	8	10	12	Total
0	99.6	98.8	98.2	96.3	98.5
1-2	0.3	0.8	0.9	1.6	0.8
3-5	0.0	0.2	0.4	0.8	0.3
6-9	0.0	0.1	0.1	0.4	0.1
10-19	0.0	0.0	0.2	0.3	0.
20-39	0.0	0.0	0.1	0.1	
40+	0.0	0.0	0.1	0.5	
N of Valid	4115	4124	3407	2352	
N of Miss	261	140	75	88	

Response	6	8	10	12	Total
0	99.9	99.6	99.5	99.3	99.6
1-2	0.1	0.2	0.4	0.4	0.3
3-5	0.0	0.0	0.1	0.2	0
6-9	0.0	0.0	0.1	0.0	(
10-19	0.0	0.0	0.0	0.0	
20-39	0.0	0.0	0.0	0.0	
40+	0.0	0.0	0.1	0.0	
N of Valid	4107	4119	3409	2350	
N of Miss	269	145	73	90	

Table 146: On how many occasions have you used Methamphetamines (meth, speed, crank, crystal meth) in the past 30 days?

Table 147: On how many occasions have you used stimulants, other than Methamphetamines (such as amphetamines, Ritalin or Dexedrine) without a doctor telling you to take them, in your lifetime?

Response	6	8	10	12	Total
0	99.7	98.7	96.4	92.9	97.4
1-2	0.1	0.9	1.2	2.3	1.0
3-5	0.1	0.2	0.7	1.4	0.5
6-9	0.0	0.1	0.3	0.8	0.2
10-19	0.0	0.0	0.5	1.3	0.4
20-39	0.0	0.0	0.3	0.5	0.2
40+	0.1	0.0	0.6	0.8	0.3
N of Valid	4092	4118	3408	2351	13969
N of Miss	284	146	74	89	593

Response	6	8	10	12	Total
0	99.9	99.5	98.4	98.1	99.1
1-2	0.1	0.3	0.9	1.1	0.5
3-5	0.0	0.1	0.1	0.5	0.1
6-9	0.0	0.1	0.3	0.2	0.1
10-19	0.0	0.0	0.2	0.1	0.1
20-39	0.0	0.0	0.1	0.0	0.0
40+	0.0	0.0	0.1	0.0	0.0
N of Valid	4088	4115	3410	2353	13966
N of Miss	288	149	72	87	596

Table 148: On how many occasions have you used stimulants, other than Methamphetamines (such as amphetamines, Ritalin or Dexedrine) without a doctor telling you to take them, during the past 30 days?

Table 149: On how many occasions have you used heroin or other opiates in your lifetime?

Response	6	8	10	12	Total
0	99.8	99.5	99.0	97.3	99.1
1-2	0.1	0.2	0.3	1.3	0.4
3-5	0.0	0.2	0.3	0.5	0.2
6-9	0.0	0.0	0.2	0.3	0.1
10-19	0.0	0.0	0.1	0.3	0.1
20-39	0.0	0.0	0.0	0.1	0.0
40+	0.0	0.1	0.1	0.3	0.1
N of Valid	4068	4122	3408	2353	13951
N of Miss	308	142	74	87	611

Response	6	8	10	12	Total
0	99.9	99.7	99.6	99.5	99.7
1-2	0.1	0.1	0.2	0.3	0.1
3-5	0.0	0.1	0.1	0.1	0.1
6-9	0.0	0.0	0.1	0.0	0.0
10-19	0.0	0.0	0.0	0.0	0.
20-39	0.0	0.0	0.0	0.0	
40+	0.0	0.0	0.0	0.0	
N of Valid	4061	4117	3400	2351	
N of Miss	315	147	82	89	

Table 150: On how many occasions have you used heroin or other opiates during the past 30 days?

Response 6 8 10 12 Total 0 95.1 99.0 97.8 98.3 100.0 1-2 0.0 0.6 1.2 3.0 1.0 3-5 0.2 0.6 0.6 0.0 0.3 0.2 6-9 0.0 0.1 0.2 0.6 10-19 0.0 0.0 0.1 0.5 0.1 20-39 0.1 0.0 0.0 0.1 0.1 40+ 0.0 0.0 0.1 0.1 0.1 N of Valid 3403 2345 13891 4043 4100 N of Miss 333 79 95 671 164

Table 151: On how many occasions have you used MDMA ('X', 'E', or ecstasy) in your lifetime?

Response	6	8	10	12	Total
0	100.0	99.6	99.4	99.0	99.5
1-2	0.0	0.3	0.4	0.8	0.3
3-5	0.0	0.1	0.1	0.1	0.1
6-9	0.0	0.0	0.1	0.1	0.1
10-19	0.0	0.0	0.1	0.0	0.0
20-39	0.0	0.0	0.0	0.0	0.0
40+	0.0	0.0	0.0	0.0	0.0
N of Valid	4031	4095	3392	2346	13864
N of Miss	345	169	90	94	698

Table 152: On how many occasions have you used MDMA ('X', 'E', or ecstasy) during the past 30 days?

Table 153: On how many occasions have you taken prescription drugs (such as Valium, Xanax, Ritalin, Adderall, OxyContin, Darvocet, or sleeping pills) on your own-that is, without a doctor telling you to take them in your lifetime?

Response	6	8	10	12	Total
0	96.8	90.1	84.2	77.1	88.4
1-2	1.9	5.1	5.7	7.0	4.6
3-5	0.6	2.1	3.6	4.9	2.5
6-9	0.3	1.0	2.0	3.3	1.4
10-19	0.1	0.6	1.8	3.0	1.2
20-39	0.1	0.4	0.7	1.6	0.6
40+	0.2	0.7	2.1	3.1	1.3
N of Valid	4079	4116	3396	2348	13939
N of Miss	297	148	86	92	623

Response	6	8	10	12	Total		
0	98.8	95.9	92.8	91.2	95.2		
1-2	0.7	2.6	3.9	5.1	2.8		
3-5	0.2	0.8	1.4	2.1	1.0		
6-9	0.0	0.3	0.9	0.6	0.4		
10-19	0.0	0.1	0.5	0.5	0.2		
20-39	0.1	0.1	0.4	0.3	0.2		
40+	0.1	0.2	0.2	0.2	0.2		
N of Valid	4075	4114	3401	2347	13937		
N of Miss	301	150	81	93	625		

Table 154: On how many occasions have you taken prescription drugs (such as Valium, Xanax, Ritalin, Adderall, OxyContin, Darvocet, or sleeping pills) on your own-that is, without a doctor telling you to take them during the past 30 days?

Table 155: On how many occasions have you taken non-prescription medicines such as diet pills (for example, Dietac, Dexatrim or Prolamine), stay-awake pills (for example No-Doz, Vivarin, or Wake), or cough or cold medicines (robos, DXM, etc.) to get high in your lifetime?

Response	6	8	10	12	Total
0	98.0	94.8	92.8	89.6	94.4
1-2	0.9	2.0	2.3	3.7	2.0
3-5	0.5	1.1	1.8	2.0	1.2
6-9	0.2	0.6	1.1	1.3	0.7
10-19	0.1	0.5	0.7	1.2	0.6
20-39	0.1	0.3	0.5	0.8	0.4
40+	0.2	0.6	0.8	1.4	0.7
N of Valid	4071	4113	3407	2346	13937
N of Miss	305	151	75	94	625

Response	6	8	10	12	Total
0	99.2	97.6	96.5	96.6	97.6
1-2	0.4	1.3	1.7	1.7	1.2
3-5	0.1	0.6	1.0	0.8	0.6
6-9	0.1	0.1	0.4	0.5	0.3
10-19	0.0	0.3	0.1	0.3	0.2
20-39	0.1	0.1	0.1	0.0	0.1
40+	0.0	0.0	0.1	0.2	0.1
N of Valid	4067	4111	3400	2345	13923
N of Miss	309	153	82	95	639

Table 156: On how many occasions have you taken non-prescription medicines such as diet pills (for example, Dietac, Dexatrim or Prolamine), stay-awake pills (for example No-Doz, Vivarin, or Wake), or cough or cold medicines (robos, DXM, etc.) to get high during the past 30 days?

Response	6	8	10	12	Total
0	98.8	92.2	84.4	76.5	89.6
1-2	0.8	4.7	7.8	10.8	5.3
3-5	0.1	1.7	3.4	6.5	2.5
6-9	0.0	0.7	1.7	3.1	1.2
10-19	0.1	0.3	1.6	1.2	0.7
20-39	0.0	0.1	0.3	0.8	0.3
40+	0.1	0.3	0.8	1.0	0.5
N of Valid	4085	4113	3405	2344	13947
N of Miss	291	151	77	96	615

Table 157: On how many occasions have you been drunk or very high from drinking alcoholic beverages during the past 30 days?

Response	6	8	10	12	Total
None	97.6	91.5	83.2	76.4	88.7
Once	1.3	3.5	7.0	9.5	4.7
Twice	0.7	2.3	3.5	7.0	2.9
3-5 times	0.2	1.8	3.2	4.7	2.2
6-9 times	0.1	0.4	1.5	1.1	0.7
10 or more times	0.1	0.5	1.6	1.4	0.8
N of Valid	4045	4091	3384	2340	13860
N of Miss	331	173	98	100	702

Table 158: Think back over the last two weeks. How many times have you had five or more alcoholic drinks in a row?

Table 159: Have you ever used smokeless tobacco (chew, snuff, plug, dipping tobacco, or chewing tobacco)?

Response	6	8	10	12	Total
Never	96.0	91.6	86.0	80.6	89.7
Once or Twice	2.9	5.4	6.5	8.4	5
Once in a while but not regularly	0.4	1.5	3.0	3.8	
Regularly in the past	0.5	0.8	2.0	2.5	
Regularly now	0.1	0.8	2.5	4.7	
N of Valid	4024	4087	3380	2336	
N of Miss	352	177	102	104	

Table 160: How often have you taken smokeless tobacco during the past 30 days?

Response	6	8	10	12	Total
Not at all	99.3	96.8	93.6	90.3	95.6
Once or twice	0.5	2.0	2.9	3.3	2.0
Once or twice per week	0.1	0.3	0.6	1.1	0.4
Three to five times per week	0.1	0.1	0.5	0.9	0.
About once a day	0.0	0.3	0.5	0.9	0
More than once a day	0.0	0.5	1.9	3.6	
N of Valid	4016	4084	3377	2340	1
N of Miss	360	180	105	100	

Table 161: Have you ever smoked cigarettes?

Response	6	8	10	12	Total
Never	93.3	80.2	69.2	56.0	77.2
Once or Twice	5.3	11.6	14.3	16.1	11.2
Once in a while but not regularly	0.7	4.1	7.4	12.4	5.3
Regularly in the past	0.5	2.3	4.1	6.2	2.9
Regularly now	0.2	1.8	5.0	9.3	3.4
N of Valid	4009	4071	3374	2338	13792
N of Miss	367	193	108	102	770

Table 162: How frequently have you smoked cigarettes during the past 30 days?

Response	6	8	10	12	Total
Not at all	99.2	94.5	88.9	79.7	92.0
Less than one cigarette per day	0.6	2.8	5.2	9.2	3.8
One to five cigarettes per day	0.1	1.8	3.4	6.7	2.5
About one-half pack per day	0.0	0.4	1.3	2.6	0.9
About one pack per day	0.0	0.3	0.8	1.3	0.5
About one and one-half packs per day	0.0	0.1	0.1	0.3	0.1
Two packs or more per day	0.0	0.1	0.3	0.2	0.2
N of Valid	4017	4074	3382	2336	13809
N of Miss	359	190	100	104	753

Response	6	8	10	12	Total
None	99.1	95.6	89.7	86.0	93.6
Less than 1 a day	0.6	1.7	4.9	6.1	2.9
1 a day	0.1	0.9	1.7	2.1	1.1
2-3 a day	0.0	0.9	2.1	3.3	1.4
4-6 a day	0.0	0.3	0.8	0.9	0.5
7-10 a day	0.0	0.2	0.2	0.6	0.2
11 or more a day	0.1	0.3	0.7	0.9	0.4
N of Valid	4004	4072	3374	2334	13784
N of Miss	372	192	108	106	778

Table 163: During the last month, about how many marijuana cigarettes, or the equivalent, did you smoke a day, on the average?

Table 164: If you drank alcohol (not just a sip or taste) in the past year, how did you usually get it?

Response	6	8	10	12	Total
I did not drink alcohol in the past year	92.4	76.3	57.3	42.8	70.7
I bought it myself with a fake ID	0.1	0.2	0.3	0.5	0.2
I bought it myself without a fake ID	0.0	0.1	0.4	1.0	0.3
I got it from someone I know age 21 or older	0.7	4.7	12.4	26.5	9.1
I got it from someone I know under age 21	0.5	2.4	7.2	8.1	4.0
I got it from my brother or sister	0.3	1.0	1.4	1.7	1.0
I got it from home with my parents' per- mission	2.0	4.8	6.6	6.3	4.7
I got it from home without my parents' permission	0.7	3.0	2.9	1.3	2.0
I got it from another relative	0.4	2.3	2.2	2.1	1.7
A stranger bought it for me	0.1	0.3	0.9	1.3	0.5
I took it from a store or shop	0.1	0.2	0.3	0.1	0.2
Other	2.8	4.7	8.3	8.3	5.6
N of Valid	3949	3991	3310	2287	13537
N of Miss	427	273	172	153	1025

Response	6	8	10	12	Total
I did not drink alcohol in the past year	93.6	76.8	58.4	43.6	71.6
at my home	3.2	10.2	12.5	12.0	9.0
at someone else's home	1.9	9.3	23.6	36.9	15.3
at an open area like a park, beach, field,	0.7	1.5	2.6	4.2	2.0
back road, woods, or a street corner					
at a sporting event or concert	0.1	0.4	0.4	0.4	0.3
at a restaurant, bar, or a nightclub	0.1	0.7	0.9	1.1	0.7
at an empty building or a construction	0.2	0.2	0.2	0.3	0.2
site					
at a hotel/motel	0.1	0.3	0.3	0.6	0.3
in a car	0.1	0.3	0.4	0.7	0.3
at school	0.1	0.2	0.5	0.4	0.3
N of Valid	3919	3958	3267	2259	13403
N of Miss	457	306	215	181	1159

Table 165: If you drank alcohol (not just a sip or taste) in the past year, where did you usually drink it?

Response	6	8	10	12	Total
I did not smoke cigarettes in the past year	96.0	89.2	81.2	70.0	86.0
I bought them myself with a fake ID	0.1	0.0	0.1	0.3	0.1
I bought them myself without a fake ID	0.0	0.1	0.8	5.7	1.2
I got them from someone I know age 18 or older	0.5	1.9	6.6	14.1	4.7
I got them from someone I know under age 18	0.5	2.4	3.8	2.5	2.2
I got them from my brother or sister	0.1	0.7	1.0	0.7	0.6
I got them from home with my parents' permission	0.1	0.3	0.7	0.7	0.4
I got them from home without my par- ents' permission	0.5	1.6	1.2	0.6	1.0
I got them from another relative	0.1	0.8	0.9	0.4	0.6
A stranger bought them for me	0.1	0.3	0.5	0.1	0.2
I took them from a store or shop	0.1	0.2	0.2	0.2	0.2
Other	1.9	2.7	2.9	4.8	2.9
N of Valid	3921	3989	3306	2300	13516
N of Miss	455	275	176	140	1046

Table 166: If you smoked cigarettes (not just a puff or drag) in the past year, how did you usually get them?

Response	6	8	10	12	Total
I did not smoke cigarettes in the past year	97.1	89.8	82.6	71.3	87.0
at my home	0.6	2.9	4.9	6.9	3.4
at someone else's home	1.1	3.4	5.2	6.6	3.7
at an open area like a park, beach, field,	0.8	2.6	4.4	5.8	3.0
back road, woods, or a street corner					
at a sporting event or concert	0.0	0.2	0.2	0.4	0.1
at a restaurant, bar, or a nightclub	0.0	0.1	0.2	0.5	0.2
at an empty building or a construction	0.2	0.3	0.2	0.1	0.2
site					
at a hotel/motel	0.0	0.1	0.0	0.0	0.0
in a car	0.1	0.5	1.9	8.1	2.0
at school	0.1	0.2	0.6	0.4	0.3
N of Valid	3914	3972	3270	2267	13423
N of Miss	462	292	212	173	1139

Table 167: If you smoked cigarettes (not just a puff or drag) in the past year, where did you usually smoke them?

Table 168: During the past 30 days, how many times did you ride in a car or other vehicle driven by someone who had been drinking alcohol?

Response	6	8	10	12	Total
0 times	85.5	75.7	77.2	78.5	79.4
1 time	7.2	10.9	10.1	10.5	9.5
2 or 3 times	4.1	7.2	7.6	7.2	6.4
4 or 5 times	0.9	2.2	2.2	1.9	1.8
6 or more times	2.4	4.1	3.0	1.9	2.9
N of Valid	3954	4033	3353	2330	13670
N of Miss	422	231	129	110	892

Response	6	8	10	12	Total	
I did not drive a car in the past 30 days	64.1	66.6	52.7	28.6	55.9	
0 times	34.2	29.8	43.1	60.2	39.6	
1 time	0.8	1.8	2.0	6.2	2.3	
2 or 3 times	0.5	0.9	1.2	3.5	1.3	
4 or 5 times	0.1	0.4	0.5	0.9	0.4	
6 or more times	0.3	0.6	0.5	0.6	0.5	
N of Valid	3823	3948	3305	2312	13388	
N of Miss	553	316	177	128	1174	

Table 169: During the past 30 days, how many times did you drive a car or other vehicle when you had been drinking alcohol?

Table 170: How wrong would most adults (over 21) in your neighborhood think it is for kids your age: to use marijuana?

Response	6	8	10	12	Total	
Very wrong	92.7	84.1	73.7	69.0	81.5	
Wrong	5.0	10.3	15.9	18.8	11.6	
A little bit wrong	1.6	3.6	7.3	8.4	4.8	
Not wrong at all	0.7	2.0	3.1	3.9	2.2	
N of Valid	3939	4023	3336	2323	13621	
N of Miss	437	241	146	117	941	

Table 171: How wrong would most adults (over 21) in your neighborhood think it is for kids your age: to drink alcohol?

Response	6	8	10	12	Total	
Very wrong	82.4	66.2	52.7	46.3	64.2	
Wrong	11.3	17.9	25.1	24.8	19.0	
A little bit wrong	4.9	11.5	16.7	21.3	12.5	
Not wrong at all	1.4	4.4	5.5	7.6	4.4	
N of Valid	3923	4023	3330	2320	13596	
N of Miss	453	241	152	120	966	

Response	6	8	10	12	Total	
Very wrong	85.2	72.1	60.2	46.4	68.6	
Wrong	9.4	16.6	22.9	25.0	17.5	
A little bit wrong	3.8	7.6	11.4	19.3	9.4	
Not wrong at all	1.6	3.7	5.5	9.4	4.5	
N of Valid	3925	4018	3332	2318	13593	
N of Miss	451	246	150	122	969	

Table 172: How wrong would most adults (over 21) in your neighborhood think it is for kids your age: to smoke cigarettes?

Table 173: How much do each of the following statements describe your neighborhood? crime and/or drug selling

Response	6	8	10	12	Total	
NO! 85	5.1	75.9	71.0	71.4	76.6	
no	9.3	16.4	18.5	18.2	15.2	
yes	3.9	5.3	7.7	7.9	6.0	
YES!	1.6	2.4	2.8	2.5	2.3	
N of Valid 39	912 4	4017	3330	2318	13577	
N of Miss 4	64	247	152	122	985	

Table 174: How much do each of the following statements describe your neighborhood? fights

Response	6	8	10	12	Total	
NO!	72.6	65.7	66.5	69.5	68.5	
no	14.5	19.7	20.8	20.9	18.6	
yes	9.5	11.1	10.1	7.9	9.8	
YES!	3.5	3.6	2.6	1.8	3.0	
N of Valid	3910	4009	3328	2315	13562	
N of Miss	466	255	154	125	1000	

Response	6	8	10	12	Total	
NO! 78.	.2 72	.5	71.4	73.9	74.1	
no 14.	.5 20	.1	22.0	21.4	19.2	
yes 5.	.5 5	.7	5.2	3.5	5.1	
YES! 1.	.7 1	.7	1.5	1.1	1.6	
N of Valid 390	03 40	13	3327	2314	13557	
N of Miss 47	73 2!	51	155	126	1005	

Table 175: How much do each of the following statements describe your neighborhood? lots of empty or abandoned buildings

Table 176: How much do each of the following statements describe your neighborhood? lots of graffiti

Response	6	8	10	12	Total	
NO!	84.0	77.4	75.5	79.7	79.2	
no	10.6	15.9	19.7	17.4	15.5	
yes	3.5	4.6	3.4	1.9	3.5	
YES!	2.0	2.2	1.5	1.1	1.8	
N of Valid	3862	4014	3331	2311	13518	
N of Miss	514	250	151	129	1044	

Table 177: If I had to move, I would miss the neighborhood I now live in.

Response	6	8	10	12	Total	
NO!	12.0	12.5	14.6	14.0	13.1	
no	10.7	15.9	20.8	19.6	16.2	
yes	27.4	32.7	34.2	38.1	32.5	
YES!	49.9	38.9	30.4	28.2	38.2	
N of Valid	3890	3998	3316	2302	13506	
N of Miss	486	266	166	138	1056	

Response	6	8	10	12	Total
NO!	33.3	37.6	37.0	40.5	36.7
no	30.9	33.6	39.1	35.5	34.5
yes	22.2	20.0	16.9	17.7	19.5
YES!	13.6	8.7	7.0	6.3	9.3
N of Valid	3844	3967	3288	2291	13390
N of Miss	532	297	194	149	1172

Table 178: My neighbors notice when I am doing a good job and let me know about it.

Table 179: I like my neighborhood.

Response	6	8	10	12	Total	
NO!	7.4	9.6	11.0	10.1	9.4	
no	8.1	11.9	14.3	12.5	11.5	
yes	33.5	41.6	46.8	51.2	42.2	
YES!	51.0	36.9	27.8	26.2	36.9	
N of Valid	3837	3963	3286	2287	13373	
N of Miss	539	301	196	153	1189	

Table 180: There are lots of adults in my neighborhood I could talk to about something important.

Response	6	8	10	12	Total	
NO!	23.1	27.6	28.8	30.9	27.2	
no	25.2	29.3	32.2	34.2	29.7	
yes	26.7	26.3	26.3	24.6	26.1	
YES!	25.0	16.8	12.8	10.3	17.0	
N of Valid	3812	3951	3283	2277	13323	
N of Miss	564	313	199	163	1239	

Table 181: I'd like to get out of my neighborhood.

Response	6	8	10	12	Total
NO! 5	55.1	42.1	32.4	29.6	41.3
no 2	27.4	34.6	40.6	42.7	35.4
yes 1	L0.1	14.2	17.1	18.0	14.4
YES!	7.3	9.0	9.9	9.6	8.8
N of Valid 38	823	3938	3276	2270	13307
N of Miss 5	553	326	206	170	1255

Table 182: There are people in my neighborhood who are proud of me when I do something well.

Response	6	8	10	12	Total	
NO!	21.4	25.6	25.8	27.8	24.8	
no	22.7	28.4	32.5	30.4	28.1	
yes	34.4	32.2	31.2	32.0	32.6	
YES!	21.5	13.9	10.5	9.7	14.5	
N of Valid	3824	3940	3265	2285	13314	
N of Miss	552	324	217	155	1248	

Table 183: There are people in my neighborhood who encourage me to do my best.

Response	6	8	10	12	Total	
NO!	20.9	24.8	25.9	28.6	24.6	
no	21.1	25.6	30.0	28.9	25.9	
yes	31.3	32.7	31.1	31.5	31.7	
YES!	26.8	16.9	13.0	11.0	17.8	
N of Valid	3828	3946	3258	2282	13314	
N of Miss	548	318	224	158	1248	

Table 184: I feel safe in my neighborhood.

Response	6	8	10	12	Total	
NO! 7	7.2	6.6	7.3	5.6	6.8	
no g	9.2	11.5	10.0	7.5	9.8	
yes 33	3.1 4	40.4	45.3	47.6	40.8	
YES! 50	0.5 4	41.5	37.4	39.3	42.7	
N of Valid 38	338 3	3946	3285	2284	13353	
N of Miss 5	538	318	197	156	1209	

Table 185: Which of the following activities for people your age are available in your community? sports teams?

Response	6	8	10	12	Total
No	14.9	12.2	10.8	9.8	12.2
Yes	85.1	87.8	89.2	90.2	87.8
N of Valid	3811	3962	3294	2296	13363
N of Miss	565	302	188	144	1199

Table 186: Which of the following activities for people your age are available in your community? scouting?

Response	6	8	10	12	Total	
No	40.5	39.9	36.2	31.0	37.6	
Yes	59.5	60.1	63.8	69.0	62.4	
N of Valid	3686	3840	3226	2274	13026	
N of Miss	690	424	256	166	1536	

Response	6	8	10	12	Total	
No	27.4	26.3	24.8	23.9	25.8	
Yes	72.6	73.7	75.2	76.1	74.2	
N of Valid	3754	3893	3254	2273	13174	
N of Miss	622	371	228	167	1388	

Table 187: Which of the following activities for people your age are available in your community? boys and girls clubs?

Table 188: Which of the following activities for people your age are available in your community? 4-H clubs?

Response	6	8	10	12	Total
No	62.6	55.0	44.7	37.5	51.4
Yes	37.4	45.0	55.3	62.5	48.6
N of Valid	3427	3691	3161	2235	12514
N of Miss	949	573	321	205	2048

Table 189: Which of the following activities for people your age are available in your community? service clubs?

Response	6	8	10	12	Total
No	47.1	43.0	32.3	27.0	38.7
Yes	52.9	57.0	67.7	73.0	61.3
N of Valid	3553	3761	3186	2260	12760
N of Miss	823	503	296	180	1802

Response	6	8	10	12	Total	
NO!	10.5	14.0	18.4	21.8	15.4	
no	18.2	31.9	44.1	48.7	33.9	
yes	29.8	30.2	24.9	20.8	27.2	
YES!	41.5	23.9	12.6	8.7	23.5	
N of Valid	3781	3912	3265	2286	13244	
N of Miss	595	352	217	154	1318	

Table 190: If a kid smoked marijuana in your neighborhood would he or she be caught by the police?

Table 191: If a kid drank some beer, wine or hard liquor (for example, vodka, whiskey, or gin) in your neighborhood would he or she be caught by the police?

Response	6	8	10	12	Total	
NO!	12.8	19.0	24.0	27.5	19.9	
no	24.3	39.6	50.5	52.0	40.0	
yes	29.2	24.7	16.9	14.6	22.3	
YES!	33.8	16.7	8.6	5.8	17.7	
N of Valid	3769	3897	3263	2276	13205	
N of Miss	607	367	219	164	1357	

Table 192: If a kid carried a handgun in your neighborhood would he or she be caught by the police?

Response	6	8	10	12	Total	
NO!	10.0	13.0	16.1	17.5	13.7	
no	14.7	24.6	33.3	36.7	26.0	
yes	26.7	30.1	28.9	27.6	28.4	
YES!	48.6	32.2	21.7	18.3	31.9	
N of Valid	3767	3904	3265	2282	13218	
N of Miss	609	360	217	158	1344	

Response	6	8	10	12	Total	
Very hard	75.1	50.3	30.2	11.6	45.5	
Sort of hard	9.6	16.8	14.8	8.9	12.9	
Sort of easy	7.9	17.2	22.4	17.5	15.9	
Very easy	7.4	15.8	32.6	62.1	25.7	
N of Valid	3675	3883	3268	2282	13108	
N of Miss	701	381	214	158	1454	

Table 193: If you wanted to get some cigarettes, how easy would it be for you to get some?

Table 194: If you wanted to get some beer, wine or hard liquor (for example, vodka, whiskey, or gin), how easy would it be for you to get some?

Response	6	8	10	12	Total	
Very hard	69.9	41.1	21.6	11.7	39.2	
Sort of hard	13.4	18.0	16.9	13.3	15.6	
Sort of easy	8.1	20.3	26.7	29.2	20.0	
Very easy	8.5	20.6	34.8	45.9	25.1	
N of Valid	3662	3873	3263	2280	13078	
N of Miss	714	391	219	160	1484	

Table 195: If you wanted to get a drug like cocaine, LSD, or amphetamines, how easy would it be for you to get some?

Response	6	8	10	12	Total	
Very hard	93.4	82.9	62.7	45.3	74.3	
Sort of hard	3.5	8.5	18.4	27.1	12.8	
Sort of easy	1.6	5.0	10.7	15.6	7.3	
Very easy	1.5	3.6	8.2	12.0	5.6	
N of Valid	3657	3871	3254	2273	13055	
N of Miss	719	393	228	167	1507	

Response	6	8	10	12	Total
Very hard	79.5	66.7	58.3	47.3	64.8
Sort of hard	8.7	14.3	19.1	23.4	15.5
Sort of easy	6.1	9.4	10.2	12.6	9.2
Very easy	5.7	9.6	12.4	16.7	10.4
N of Valid	3649	3866	3246	2270	13031
N of Miss	727	398	236	170	1531

Table 196: If you wanted to get a handgun, how easy would it be for you to get one?

Table 197: If you wanted to get some marijuana, how easy would it be for you to get some?

Response	6	8	10	12	Total	
Very hard	92.0	72.5	44.6	23.6	62.5	
Sort of hard	3.4	9.7	11.7	12.7	9.0	
Sort of easy	2.0	7.9	17.3	19.5	10.7	
Very easy	2.5	9.9	26.3	44.2	17.9	
N of Valid	3637	3861	3253	2272	13023	
N of Miss	739	403	229	168	1539	

Table 198: During the past 12 months, have you participated in any alcohol prevention programs or seen any alcohol prevention messages in your school or community? Yes, a school-based program focused on preventing underage drinking and/or drinking and driving.

Response	6	8	10	12	Total
No	62.8	69.6	81.5	86.8	73.3
Yes	37.2	30.4	18.5	13.2	26.7
N of Valid	4376	4264	3482	2440	14562
N of Miss	0	0	0	0	0

Table 199: During the past 12 months, have you participated in any alcohol prevention programs or seen any alcohol prevention messages in your school or community? Yes, a community-based program focused on preventing underage drinking and/or drinking and driving (for example, through your church or temple or through youth groups like Boys and Girls Club or 4-H).

Response	6	8	10	12	Total
No	88.6	90.5	92.4	94.3	91.0
Yes	11.4	9.5	7.6	5.7	9.0
N of Valid	4376	4264	3482	2440	14562
N of Miss	0	0	0	0	0

Table 200: During the past 12 months, have you participated in any alcohol prevention programs or seen any alcohol prevention messages in your school or community? Yes, a media campaign addressing underage drinking and/or drinking and driving (for example, newspaper ads, posters, pamphlets, radio, TV).

Response	6	8	10	12	Total
No	86.0	84.5	83.3	83.4	84.5
Yes	14.0	15.5	16.7	16.6	15.5
N of Valid	4376	4264	3482	2440	14562
N of Miss	0	0	0	0	0

Table 201: During the past 12 months, have you participated in any alcohol prevention programs or seen any alcohol prevention messages in your school or community? No

Response	6	8	10	12	Total
No	62.2	51.8	39.1	35.4	49.1
Yes	37.8	48.2	60.9	64.6	50.9
N of Valid	4376	4264	3482	2440	14562
N of Miss	0	0	0	0	0

Table 202: How wrong do your parents feel it would be for YOU to: drink beer, wine or hard liquor (for example, vodka, whiskey or gin) regularly?

Response	6	8	10	12	Total		
Very wrong	90.2	76.5	64.2	54.6	73.5		
Wrong	6.7	14.2	20.2	22.6	15.0		
A little bit wrong	2.5	7.0	12.2	17.8	8.9		
Not wrong at all	0.6	2.2	3.4	5.0	2.5		
N of Valid	3693	3918	3275	2275	13161		
N of Miss	683	346	207	165	1401		

Table 203: How wrong do your parents feel it would be for YOU to: smoke cigarettes?

Response	6	8	10	12	Total	
Very wrong	94.8	88.1	79.8	66.0	84.1	
Wrong	3.7	8.2	12.8	21.1	10.3	
A little bit wrong	0.9	2.3	5.1	8.7	3.7	
Not wrong at all	0.5	1.4	2.3	4.2	1.9	
N of Valid	3687	3914	3271	2275	13147	
N of Miss	689	350	211	165	1415	

Table 204: How wrong do your parents feel it would be for YOU to: smoke marijuana?

Response	6	8	10	12	Total
Very wrong	98.2	93.8	86.1	82.1	91.1
Wrong	1.0	3.4	7.7	9.8	4.9
A little bit wrong	0.4	1.7	4.0	5.2	2.5
Not wrong at all	0.4	1.1	2.2	3.0	1.5
N of Valid	3647	3892	3246	2271	13056
N of Miss	729	372	236	169	1506

Response	6	8	10	12	Total	
Very wrong 8	38.4	82.5	80.0	82.5	83.5	
Wrong	9.2	13.0	15.0	14.1	12.6	
A little bit wrong	2.0	3.3	3.9	2.0	2.8	
Not wrong at all	0.5	1.2	1.1	1.3	1.0	
N of Valid 30	660	3896	3257	2269	13082	
N of Miss	716	368	225	171	1480	

Table 205: How wrong do your parents feel it would be for YOU to: steal something worth more than \$5?

Table 206: How wrong do your parents feel it would be for YOU to: draw graffiti, write things, or draw pictures on buildings or other property (without the owner's permission)?

Response	6	8	10	12	Total
Very wrong	93.4	86.2	82.4	81.1	86.4
Wrong	4.4	9.2	11.8	14.4	9.4
A little bit wrong	1.6	3.3	3.9	3.0	2.9
Not wrong at all	0.7	1.3	1.9	1.6	1.3
N of Valid	3674	3902	3267	2276	13119
N of Miss	702	362	215	164	1443

Table 207: How wrong do your parents feel it would be for YOU to: pick a fight with someone?

Response	6	8	10	12	Total		
Very wrong	74.9	58.3	53.5	55.1	61.2		
Wrong	17.1	25.2	26.3	26.8	23.5		
A little bit wrong	6.5	13.2	15.9	14.6	12.3		
Not wrong at all	1.6	3.3	4.3	3.4	3.1		
N of Valid	3671	3906	3274	2275	13126		
N of Miss	705	358	208	165	1436		

Table 208: During the past 12 months, have you talked with at least one of your parents about the dangers of underage drinking and/or drinking and driving? By parents, we mean either your biological parents, adoptive parents, stepparents, or adult guardians - whether or not they live with you.

Response	6	8	10	12	Total
No	42.9	50.5	52.0	53.6	49.3
Yes	57.1	49.5	48.0	46.4	50.7
N of Valid	3532	3799	3226	2237	12794
N of Miss	844	465	256	203	1768

Table 209: Have any of your brothers or sisters ever: drunk beer, wine or hard liquor (for example, vodka, whiskey or gin)?

Response	6	8	10	12	Total
No	78.2	60.0	48.4	36.9	58.1
Yes	17.8	35.5	47.5	58.5	37.6
I don't have any brothers or sisters	4.0	4.5	4.1	4.6	4.3
N of Valid	3631	3867	3263	2270	13031
N of Miss	745	397	219	170	1531

Table 210: Have any of your brothers or sisters ever: smoked marijuana?

Response	6	8	10	12	Total	
No	92.3	83.6	72.5	63.7	79.8	
Yes	3.7	12.0	23.4	31.7	16.0	
I don't have any brothers or sisters	4.0	4.4	4.1	4.7	4.2	
N of Valid	3619	3859	3255	2267	13000	
N of Miss	757	405	227	173	1562	

Table 211: Have any of your brothers or sisters ever: smoked cigarettes?

Response	6	8	10	12	Total
No	83.1	71.5	64.8	55.6	70.3
Yes	12.9	24.2	31.2	39.6	25.5
I don't have any brothers or sisters	4.0	4.3	4.0	4.8	4.2
N of Valid	3615	3861	3256	2265	12997
N of Miss	761	403	226	175	1565

Table 212: Have any of your brothers or sisters ever: taken a handgun to school?

Response	6	8	10	12	Total
No	95.5	94.6	94.5	94.4	94.8
Yes	0.6	1.0	1.5	1.0	1.0
I don't have any brothers or sisters	3.9	4.4	4.0	4.6	4.2
N of Valid	3621	3856	3256	2270	13003
N of Miss	755	408	226	170	1559

Table 213: Have any of your brothers or sisters ever: been suspended or expelled from school?

Response	6	8	10	12	Total
No	83.4	76.3	73.8	74.5	77.4
Yes	12.7	19.3	22.1	21.0	18.4
I don't have any brothers or sisters	3.9	4.4	4.1	4.5	4.2
N of Valid	3617	3857	3249	2271	12994
N of Miss	759	407	233	169	1568

Table 214: The rules in my family are clear.

Response	6	8	10	12	Total		
NO!	3.2	3.1	2.8	3.2	3.1		
no	5.7	10.1	10.0	9.2	8.7		
yes	29.5	37.4	43.0	43.6	37.7		
YES!	61.6	49.4	44.1	44.1	50.5		
N of Valid	3593	3860	3262	2270	12985		
N of Miss	783	404	220	170	1577		

Table 215: People in my family often insult or yell at each other.

Response	6	8	10	12	Total	
NO!	37.5	25.9	22.3	22.8	27.7	
no	34.5	38.9	44.1	45.6	40.1	
yes	19.7	24.5	23.7	22.5	22.6	
YES!	8.3	10.8	9.9	9.1	9.6	
N of Valid	3593	3845	3263	2271	12972	
N of Miss	783	419	219	169	1590	

Table 216: When I am not at home, one of my parents knows where I am and who I am with.

Response	6	8	10	12	Total	
NO!	3.3	2.9	3.8	3.7	3.4	
no	3.5	6.5	8.2	11.1	6.9	
yes	23.2	34.1	43.3	45.1	35.3	
YES!	69.9	56.4	44.7	40.1	54.4	
N of Valid	3586	3851	3255	2268	12960	
N of Miss	790	413	227	172	1602	

Table 217: We argue about the same things in my family over and over.

Response	6	8	10	12	Total	
NO!	39.4	23.6	16.6	16.5	24.9	
no	32.0	35.3	37.6	38.9	35.6	
yes	18.7	27.7	32.4	30.5	26.9	
YES!	10.0	13.5	13.4	14.2	12.6	
N of Valid	3575	3845	3259	2268	12947	
N of Miss	801	419	223	172	1615	

Table 218: If you drank some beer or wine or liquor (for example, vodka, whiskey, or gin) without your parents' permission, would you be caught by your parents?

Response	6 8	10	12	Total	
NO! 9.4	11.4	13.9	20.2	13.0	
no 5.4	21.7	37.1	44.1	25.0	
yes 15.0	24.4	25.2	20.5	21.3	
YES! 70.2	2 42.5	23.8	15.3	40.6	
N of Valid 356	. 3852	3262	2272	12947	
N of Miss 815	5 412	220	168	1615	

Table 219: My family has clear rules about alcohol and drug use.

Response	6	8	10	12	Total	
NO!	3.5	4.0	3.3	4.2	3.7	
no	4.0	8.6	12.2	12.6	8.9	
yes	14.5	25.9	35.1	37.8	27.2	
YES!	78.0	61.6	49.4	45.4	60.2	
N of Valid	3553	3858	3258	2274	12943	
N of Miss	823	406	224	166	1619	

Response	6	8	10	12	Total
NO!	5.9	6.6	7.9	9.7	7.3
no	3.0	9.0	15.0	18.6	10.5
yes	11.3	21.8	27.6	29.3	21.7
YES!	79.8	62.6	49.5	42.4	60.5
N of Valid	3544	3841	3251	2268	12904
N of Miss	832	423	231	172	1658

Table 220: If you carried a handgun without your parents' permission, would you be caught by your parents?

Table 221: If you skipped school would you be caught by your parents?

Response	6	8	10	12	Total		
NO!	5.1	6.4	7.4	11.0	7.1		
no	4.7	12.0	18.5	24.6	13.8		
yes	14.5	23.8	31.9	31.2	24.6		
YES!	75.8	57.8	42.2	33.2	54.5		
N of Valid	3544	3837	3256	2270	12907		
N of Miss	832	427	226	170	1655		

Table 222: Do you feel very close to your mother?

Response	6	8	10	12	Total	
NO!	4.5	6.9	7.8	8.0	6.7	
no	5.4	9.8	12.0	11.4	9.4	
yes	16.8	27.1	33.8	32.8	27.0	
YES!	73.4	56.1	46.4	47.8	56.9	
N of Valid	3510	3818	3238	2264	12830	
N of Miss	866	446	244	176	1732	

Table 223: Do you share your thoughts and feelings with your mother?

Response	6 8	10	12	Total	
NO! 9.	3 12.0	11.8	11.2	11.1	
no 14.	2 21.7	25.0	20.6	20.3	
yes 26.	8 30.3	33.2	35.8	31.1	
YES! 49.	7 35.9	30.0	32.4	37.5	
N of Valid 349	3 3812	3242	2261	12808	
N of Miss 88	3 452	240	179	1754	

Table 224: My parents ask me what I think before most family decisions affecting me are made.

Response	6	8	10	12	Total	
NO!	10.3	12.3	11.5	12.8	11.7	
no	13.8	22.4	24.1	22.5	20.5	
yes	32.8	36.4	41.1	42.9	37.8	
YES!	43.1	28.9	23.3	21.7	30.0	
N of Valid	3452	3798	3237	2261	12748	
N of Miss	924	466	245	179	1814	

Table 225: Do you share your thoughts and feelings with your father?

Response	6	8	10	12	Total	
NO!	17.9	21.5	21.6	21.3	20.5	
no	17.7	25.5	27.8	28.4	24.5	
yes	26.7	28.1	30.9	30.8	28.9	
YES!	37.6	24.8	19.7	19.5	26.0	
N of Valid	3472	3798	3232	2256	12758	
N of Miss	904	466	250	184	1804	

Table 226: Do you enjoy spending time with your mother?

Response	6	8	10	12	Total	
NO!	3.5	5.5	5.9	6.1	5.2	
no	3.7	8.0	10.6	9.7	7.8	
yes	22.7	36.7	44.6	43.9	36.1	
YES!	70.1	49.8	38.8	40.2	50.9	
N of Valid	3497	3807	3234	2263	12801	
N of Miss	879	457	248	177	1761	

Table 227: Do you enjoy spending time with your father?

Response	6	8	10	12	Total	
NO!	8.0	11.5	13.1	12.8	11.2	
no	5.0	8.7	12.6	11.9	9.3	
yes 2	22.0	33.1	38.8	42.7	33.2	
YES! 6	65.0	46.7	35.5	32.6	46.4	
N of Valid 3	8459	3774	3209	2251	12693	
N of Miss	917	490	273	189	1869	

Table 228: If I had a personal problem, I could ask my mom or dad for help.

Response	6	8	10	12	Total	
NO!	6.2	8.9	9.2	8.1	8.1	
no	5.5	12.2	14.2	12.5	10.9	
yes	20.5	31.0	36.9	38.9	31.0	
YES!	67.9	47.8	39.7	40.4	49.9	
N of Valid	3484	3798	3241	2260	12783	
N of Miss	892	466	241	180	1779	

Table 229: Do you feel very close to your father?

Response	6	8	10	12	Total	
NO!	9.6	13.6	16.3	15.5	13.5	
no	8.3	14.2	19.0	21.0	15.0	
yes	20.7	28.1	30.9	33.5	27.7	
YES!	61.4	44.1	33.8	30.1	43.7	
N of Valid	3442	3762	3218	2251	12673	
N of Miss	934	502	264	189	1889	

Table 230: My parents give me lots of chances to do fun things with them.

Response	6	8	10	12	Total
NO!	5.3	7.3	8.5	9.7	7.5
no	10.4	17.9	22.3	25.7	18.4
yes	26.2	35.1	41.4	39.4	35.0
YES!	58.1	39.7	27.7	25.2	39.1
N of Valid	3477	3791	3234	2269	12771
N of Miss	899	473	248	171	1791

Table 231: My parents ask if I've gotten my homework done.

Response	6	8	10	12	Total
NO!	2.5	5.1	6.5	10.4	5.7
no	3.2	8.6	14.3	21.6	10.9
yes	17.9	29.8	38.8	38.4	30.4
YES!	76.4	56.5	40.4	29.6	53.1
N of Valid	3489	3785	3240	2268	12782
N of Miss	887	479	242	172	1780

Table 232: People in my family have serious arguments.

Response	6	3 10) 12	Total	
NO! 40.	.6 28.	3 21.6	i 23.0	29.1	
no 34.	.0 42.) 45.0	46.2	41.3	
yes 14.	.5 18.	2 23.3	20.1	18.8	
YES! 10.	.9 11.	l 10.1	. 10.6	10.7	
N of Valid 343	88 375	322	2264	12680	
N of Miss 93	88 51	25	176	1882	

Table 233: Would your parents know if you did not come home on time?

Response	6	8	10	12	Total	
NO!	3.4	4.2	4.3	6.9	4.5	
no	5.9	10.6	12.6	14.9	10.6	
yes	22.2	32.5	41.1	40.0	33.2	
YES!	68.6	52.7	42.0	38.2	51.7	
N of Valid	3450	3766	3229	2261	12706	
N of Miss	926	498	253	179	1856	

Table 234: It is important to be honest with your parents, even if they become upset or you get punished.

Response	6	8	10	12	Total	
NO!	2.7	4.5	5.4	5.3	4.4	
no	2.9	9.8	12.9	14.1	9.5	
yes	19.8	34.9	42.1	42.8	34.0	
YES!	74.7	50.8	39.5	37.7	52.1	
N of Valid	3467	3761	3230	2262	12720	
N of Miss	909	503	252	178	1842	

Response	6	8	10	12	Total	
Never or Almost Never	5.6	8.5	10.1	9.9	8.4	
Sometimes	17.7	25.2	28.2	28.8	24.6	
Often	29.6	31.2	33.6	33.1	31.7	
All the time	47.2	35.1	28.1	28.1	35.4	
N of Valid	3439	3761	3234	2264	12698	
N of Miss	937	503	248	176	1864	

Table 235: My parents notice when I am doing a good job and let me know about it.

Table 236: How often do your parents tell you they're proud of you for something you've done?

Response	6	8	10	12	Total	
Never or Almost Never	5.2	9.2	10.4	11.0	8.7	
Sometimes	15.6	22.7	27.5	28.1	22.9	
Often	30.8	32.8	34.3	31.9	32.5	
All the time	48.4	35.4	27.8	29.0	35.8	
N of Valid	3430	3746	3230	2261	12667	
N of Miss	946	518	252	179	1895	

Table 237: How many brothers and sisters, including stepbrothers and stepsisters, do you have that are younger than you?

Response	6	8	10	12	Total	
0 31	.4 3	31.2	31.3	31.1	31.3	
1 33	.0 3	30.8	29.8	31.4	31.2	
2 18	.6 1	L8.3	18.4	18.7	18.5	
3 8	.3	9.2	8.9	9.2	8.9	
4 4	.3	4.7	5.3	4.3	4.7	
5 1	.9	2.5	2.9	2.2	2.4	
6 or more 2	.6	3.2	3.5	3.2	3.1	
N of Valid 342	27 37	745	3226	2257	12655	
N of Miss 94	49 5	519	256	183	1907	

Response	6	8	10	12	Total	
0	34.7	35.4	34.6	36.2	35.1	
1	27.8	27.6	28.2	28.0	27.9	
2	18.0	17.1	17.5	18.1	17.6	
3	9.3	8.6	8.8	9.0	8.9	
4	4.8	4.6	4.4	4.3	4.6	
5	2.4	2.6	2.8	1.5	2.4	
6 or more	3.0	4.2	3.7	2.9	3.5	
N of Valid	3451	3758	3231	2258	12698	
N of Miss	925	506	251	182	1864	

Table 238: How many brothers and sisters, including stepbrothers and stepsisters, do you have that are older than you?

Table 239: Have you changed homes in the past year (the last 12 months)?

Response	6	8	10	12	Total
No	70.7	72.1	75.1	79.0	73.7
Yes	29.3	27.9	24.9	21.0	26.3
N of Valid	3430	3749	3223	2260	12662
N of Miss	946	515	259	180	1900

Table 240: How many times have you changed homes since kindergarten?

Response	6	8	10	12	Total		
Never	28.0	21.6	20.2	21.4	22.9		
1 or 2 times	36.3	33.4	32.6	31.4	33.6		
3 or 4 times	19.7	24.0	23.7	22.7	22.5		
5 or 6 times	8.1	10.2	11.0	11.8	10.1		
7 or more times	8.0	10.8	12.5	12.6	10.8		
N of Valid	3388	3720	3211	2253	12572		
N of Miss	988	544	271	187	1990		

Table 241: Have you changed schools (including changing from elementary to middle and middle to high school) in the past year?

Response	6	8	10	12	Total	
No	37.7	48.6	48.8	81.0	51.5	
Yes	62.3	51.4	51.2	19.0	48.5	
N of Valid	3369	3683	3201	2249	12502	
N of Miss	1007	581	281	191	2060	

Table 242: How many times have you changed schools since kindergarten (including changing from elementary to middle and middle to high school)?

Response	6	8	10	12	Total
Never	16.2	12.2	13.7	17.0	14.5
1 or 2 times	43.5	30.2	16.5	14.7	27.5
3 or 4 times	27.4	34.1	36.8	34.5	33.1
5 or 6 times	8.6	14.5	20.3	20.1	15.4
7 or more times	4.2	9.0	12.8	13.7	9.5
N of Valid	3367	3703	3213	2253	12536
N of Miss	1009	561	269	187	2026

Table 243: Has anyone in your family ever had severe alcohol or drug problems?

Response	6	8	10	12	Total
No	77.0	67.7	61.3	59.5	67.1
Yes	23.0	32.3	38.7	40.5	32.9
N of Valid	3360	3664	3197	2246	12467
N of Miss	1016	600	285	194	2095

Response	6	8	10	12	Total
0	81.6	71.6	58.8	50.3	67.2
1	9.6	13.1	14.6	16.1	13.1
2	3.8	6.5	9.5	11.1	7.4
3-4	2.5	4.0	7.4	9.0	5
5+	2.5	4.8	9.7	13.6	
N of Valid	3367	3705	3208	2252	
N of Miss	1009	559	274	188	

Table 244: About how many adults (over 21) have you known personally who in the past year have: used marijuana, crack, cocaine, or other drugs?

Table 245: About how many adults (over 21) have you known personally who in the past year have: sold or dealt drugs?

Response	6	8	10	12	Total
0	91.6	82.6	74.4	66.7	80.1
1	5.1	9.2	10.7	13.1	9.2
2	1.5	3.6	6.0	8.1	4.5
3-4	0.8	2.5	4.5	6.2	3.2
5+	0.9	2.2	4.4	5.9	3.
N of Valid	3363	3693	3203	2250	125
N of Miss	1013	571	279	190	205

Table 246: About how many adults (over 21) have you known personally who in the past year have: done other things that could get them in trouble with the police, like stealing, selling stolen goods, mugging or assaulting others, etc.?

Response	6	8	10	12	Total
0	85.6	74.6	67.6	66.6	74.3
1	9.1	13.1	13.4	12.9	12.1
2	2.7	5.0	7.2	7.6	5.4
3-4	1.0	3.1	4.9	5.4	3.4
5+	1.5	4.4	6.9	7.6	4.8
N of Valid	3361	3701	3203	2247	1251
N of Miss	1015	563	279	193	2050

Response 6	i 8	10	12	Total	
0 64.9	9 47.3	35.2	27.6	45.4	
1 18.6	õ 20.4	18.1	16.1	18.6	
2 6.5	5 9.9	11.7	12.7	9.9	
3-4 4.0	8.3	11.5	12.0	8.6	
5+ 6.1	. 14.2	23.6	31.5	17.5	
N of Valid 3366	i 3694	3200	2249	12509	
N of Miss 1010	570	282	191	2053	

Table 247: About how many adults (over 21) have you known personally who in the past year have: gotten drunk or high?

Table 248: How honest were you in filling out this survey?

Response	6	8	10	12	Total
I was very honest	85.0	80.3	77.4	80.4	80.8
I was honest pretty much of the time	13.0	17.1	18.8	16.2	16.3
I was honest some of the time	1.4	2.2	2.9	2.5	2.2
I was honest once in a while	0.5	0.5	1.0	0.9	0.7
I was not honest at all	0.0	0.0	0.0	0.0	0.0
N of Valid	3383	3714	3219	2268	12584
N of Miss	993	550	263	172	1978