2008 APNA



Arkansas Prevention Needs Assessment Student Survey

Region 2 Frequency Distribution Report

Office of Alcohol and Drug Abuse Prevention Division of Behavioral Health Services Arkansas Department of Human Services March 2009

Contents

1 INTRODUCTION

2 PERCENTAGE TABLES

17

12

List of Tables

1	Sex	18
2	Age	18
3	Are you Hispanic or Latino?	18
4	What is your race? Black or African American	19
5	What is your race? Asian	19
6	What is your race? American Indian	19
7	What is your race? Alaska Native	19
8	What is your race? White	20
9	What is your race? Native Hawaiian or Other Pacific Islander	20
10	What is your race? Other	20
11	What is the highest level of schooling completed by your mother or father?	21
12	Think of where you live most of the time. Which of the following people live there with you? Mother	21
13	Think of where you live most of the time. Which of the following people live there with you? Stepmother	21
14	Think of where you live most of the time. Which of the following people live there with you? Foster Mother	22
15	Think of where you live most of the time. Which of the following people live there with you? Grandmother	22
16	Think of where you live most of the time. Which of the following people live there with you? Aunt	22
17	Think of where you live most of the time. Which of the following people live there with you? Father	22

18	Think of where you live most of the time. Which of the following people live there with you? Stepfather	23
19	Think of where you live most of the time. Which of the following people live there with you? Foster Father	23
20	Think of where you live most of the time. Which of the following people live there with you? Grandfather	23
21	Think of where you live most of the time. Which of the following people live there with you? Uncle	23
22	Think of where you live most of the time. Which of the following people live there with you? Other Adults	24
23	Think of where you live most of the time. Which of the following people live there with you? Brother(s)	24
24	Think of where you live most of the time. Which of the following people live there with you? Stepbrother(s)	24
25	Think of where you live most of the time. Which of the following people live there with you? Sister(s)	24
26	Think of where you live most of the time. Which of the following people live there with you? Stepsister(s)	25
27	Think of where you live most of the time. Which of the following people live there with you? Other Children	25
28	In my school, students have lots of chances to help decide things like class activities and rules.	25
29	Teachers ask me to work on special classroom projects	26
30	My teacher(s) notices when I am doing a good job and lets me know about it.	26
31	There are lots of chances for students in my school to get involved in sports, clubs, and other school activities outside of class	26
32	There are lots of chances for students in my school to talk with a teacher one-on-one.	27

33	I feel safe at my school	27
34	The school lets my parents know when I have done something well.	27
35	My teachers praise me when I work hard in school	28
36	Are your school grades better than the grades of most students in your class?	28
37	I have lots of chances to be part of class discussions or activities.	28
38	Now thinking back over the past year in school, how often did you: enjoy being in school?	29
39	Now thinking back over the past year in school, how often did you: hate being in school?	29
40	Now thinking back over the past year in school, how often did you: try to do your best work in school?	29
41	How often do you feel that the school work you are assigned is meaningful and important?	30
42	Putting them all together, what were your grades like last year?	30
43	How important do you think the things you are learning in school are going to be for your later life?	30
44	How interesting are most of your courses to you?	31
45	During the LAST FOUR WEEKS how many whole days of school have you missed because you skipped or 'cut'?	31
46	Think of your four best friends (the friends you feel closest to). In the past year (12 months), how many of your best friends have: participated in clubs, organizations or activities at school?	31
47	Think of your four best friends (the friends you feel closest to). In the past year (12 months), how many of your best friends have: smoked cigarettes?	32

48	Think of your four best friends (the friends you feel closest to). In the past year (12 months), how many of your best friends have: tried beer, wine or hard liquor (for example, vodka, whiskey, or gin) when their parents didn't know about it?	32	58	Think of your four best friends (the friends you feel closest to). In the past year (12 months), how many of your best friends have: stolen or tried to steal a motor vehicle such as a car or motorcycle?	35
49	Think of your four best friends (the friends you feel closest to). In the past year (12 months), how many of your best friends have: made a commitment to stay drug-free?	32	59	Think of your four best friends (the friends you feel closest to). In the past year (12 months), how many of your best friends have: been arrested?	36
50	Think of your four best friends (the friends you feel closest to). In the past year (12 months), how many of your best friends have:	52	60	Think of your four best friends (the friends you feel closest to). In the past year (12 months), how many of your best friends have: dropped out of school?	36
51	used marijuana?	33	61	Think of your four best friends (the friends you feel closest to). In the past year (12 months), how many of your best friends have: been members of a gang?	36
	tried to do well in school?	33	62	What are the chances you would be seen as cool if you: smoked cigarettes?	37
52	Think of your four best friends (the friends you feel closest to). In the past year (12 months), how many of your best friends have: used LSD, cocaine, amphetamines, or other illegal drugs?	33	63	What are the chances you would be seen as cool if you: worked hard at school?	37
53	Think of your four best friends (the friends you feel closest to). In the past year (12 months), how many of your best friends have: been suspended from school?	34	64	What are the chances you would be seen as cool if you: began drinking alcoholic beverages regularly, that is, at least once or twice a month?	37
54	Think of your four best friends (the friends you feel closest to). In the past year (12 months), how many of your best friends have:		65	What are the chances you would be seen as cool if you: defended someone who was being verbally abused at school?	38
55	liked school?	34	66	What are the chances you would be seen as cool if you: smoked marijuana?	38
55	the past year (12 months), how many of your best friends have: carried a handgun?	34	67	What are the chances you would be seen as cool if you: carried a handgun?	38
56	Think of your four best friends (the friends you feel closest to). In the past year (12 months), how many of your best friends have: sold illegal drugs?	35	68	What are the chances you would be seen as cool if you: regularly volunteered to do community service?	39
			69	How old were you when you first: smoked marijuana?	39
57	Think of your four best friends (the friends you feel closest to). In the past year (12 months), how many of your best friends have: regularly attended religious services?	35	70	How old were you when you first: smoked a cigarette, even just a puff?	40

71	How old were you when you first: had more than a sip or two of beer, wine or hard liquor (for example, vodka, whiskey, or gin)? .	40
72	How old were you when you first: began drinking alcoholic beverages regularly, that is, at least once or twice a month?	41
73	How old were you when you first: used phenoxydine (pox, px, breeze)?	41
74	How old were you when you first: got suspended from school? $% \left({{{\left[{{{\left[{{{\left[{{{\left[{{{\left[{{{c}}} \right]}}} \right]_{i}}} \right]_{i}}} \right]_{i}}} \right]_{i}}} \right)} \right)$	42
75	How old were you when you first: got arrested?	42
76	How old were you when you first: carried a handgun?	43
77	How old were you when you first: attacked someone with the idea of seriously hurting them?	43
78	How old were you when you first: belonged to a gang?	44
79	How wrong do you think it is for someone your age to: take a handgun to school?	44
80	How wrong do you think it is for someone your age to: steal anything worth more than \$5?	44
81	How wrong do you think it is for someone your age to: pick a fight with someone?	45
82	How wrong do you think it is for someone your age to: attack someone with the idea of seriously hurting them?	45
83	How wrong do you think it is for someone your age to: stay away from school all day when their parents think they are at school?	45
84	How wrong do you think it is for someone your age to: drink beer, wine or hard liquor (for example, vodka, whiskey, or gin) regularly?	46
85	How wrong do you think it is for someone your age to: smoke cigarettes?	46

86	How wrong do you think it is for someone your age to: smoke marijuana?	46
87	How wrong do you think it is for someone your age to: use LSD, cocaine, amphetamines or another illegal drug?	47
88	At school during the past 12 months, did you receive help from the resource teacher, speech therapist or other special education teacher?	47
89	How many times have you done the following things? done what feels good no matter what.	47
90	How many times have you done the following things? done some- thing dangerous because someone dared you to do it	48
91	How many times have you done the following things? done crazy things even if they are a little dangerous.	48
92	How many times in the past year (12 months) have you: been suspended from school?	49
93	How many times in the past year (12 months) have you: carried a handgun?	49
94	How many times in the past year (12 months) have you: sold illegal drugs?	50
95	How many times in the past year (12 months) have you: stolen or tried to steal a motor vehicle such as a car or motorcycle?	50
96	How many times in the past year (12 months) have you: partic- ipated in clubs, organizations or activities at school?	51
97	How many times in the past year (12 months) have you: been arrested?	51
98	How many times in the past year (12 months) have you: done extra work on your own for school?	52
99	How many times in the past year (12 months) have you: attacked someone with the idea of seriously hurting them?	52

100	How many times in the past year (12 months) have you: been drunk or high at school?	53
101	How many times in the past year (12 months) have you: volun- teered to do community service?	53
102	How many times in the past year (12 months) have you: taken a handgun to school?	54
103	Are you currently on probation, or assigned a probation officer with Juvenile Court?	54
104	Have you ever belonged to a gang?	54
105	If you have ever belonged to a gang, did that gang have a name?	55
106	You're looking at CD's in a music store with a friend. You look up and see her slip a CD under her coat. She smiles and says 'Which one do you want? Go ahead, take it while nobody's around.' There is nobody in sight, no employees and no other customers. What would you do now?	55
107	You are visiting another part of town, and you don't know any of the people your age there. You are walking down the street, and some teenager you don't know is walking toward you. He is about your size, and as he is about to pass you, he deliberately bumps into you and you almost lose your balance. What would you say or do?	55
108	You are at a party at someone's house, and one of your friends offers you a drink containing alcohol. What would you say or do?	56
109	It's 8:00 on a weeknight and you are about to go over to a friend's home when your mother asks you where you are going. You say 'Oh, just going to go hang out with some friends.' She says, 'No, you'll just get into trouble if you go out. Stay home tonight.' What would you do now?	56
110	How often do you attend religious services or activities?	56
111	I do the opposite of what people tell me, just to get them mad.	57
112	I like to see how much I can get away with	57

113	I ignore rules that get in my way	57
114	I think sometimes it's okay to cheat at school	58
115	It is important to think before you act	58
116	Sometimes I think that life is not worth it	58
117	At times I think I am no good at all	59
118	All in all, I am inclined to think that I am a failure. \ldots .	59
119	In the past year, have you felt depressed or sad MOST days, even if you felt okay sometimes?	59
120	It is all right to beat up people if they start the fight	60
121	I think it is okay to take something without asking if you can get away with it	60
122	Sometimes we don't know what we will do as adults, but we may have an idea. Please answer how true these statements may be for you. WHEN I AM AN ADULT I WILL: smoke cigarettes	60
123	Sometimes we don't know what we will do as adults, but we may have an idea. Please answer how true these statements may be for you. WHEN I AM AN ADULT I WILL: drink beer, wine, or liquor.	61
124	Sometimes we don't know what we will do as adults, but we may have an idea. Please answer how true these statements may be for you. WHEN I AM AN ADULT I WILL: smoke marijuana	61
125	Sometimes we don't know what we will do as adults, but we may have an idea. Please answer how true these statements may be for you. WHEN I AM AN ADULT I WILL: use LSD, cocaine, amphetamines or another illegal drug.	61
126	How much do you think people risk harming themselves (phys- ically or in other ways) if they: smoked one or more packs of cigarettes per day?	62

127	How much do you think people risk harming themselves (physically or in other ways) if they: try marijuana once or twice?	62
128	How much do you think people risk harming themselves (physically or in other ways) if they: smoke marijuana regularly?	62
129	How much do you think people risk harming themselves (physically or in other ways) if they: take one or two drinks of an alcoholic beverage (beer, wine, liquor) nearly every day?	63
130	How much do you think people risk harming themselves (physi- cally or in other ways) if they: have five or more drinks once or twice each weekend?	63
131	On how many occasions have you had alcoholic beverages (beer, wine or hard liquor) to drink in your lifetime - more than just a few sips?	63
132	On how many occasions have you had beer, wine or hard liquor to drink during the past 30 days?	64
133	On how many occasions have you used marijuana (grass, pot) or hashish (hash, hash oil) in your lifetime?	64
134	On how many occasions have you used marijuana (grass, pot) or hashish (hash, hash oil) during the past 30 days?	65
135	On how many occasions have you used LSD or other psychedelics in your lifetime?	65
136	On how many occasions have you used LSD or other psychedelics during the past 30 days?	66
137	On how many occasions have you used cocaine or crack in your lifetime?	66
138	On how many occasions have you used cocaine or crack during the past 30 days?	67
139	On how many occasions have you sniffed glue, breathed the con- tents of an aerosol spray can, or inhaled other gases or sprays, in order to get high in your lifetime?	67

140	On how many occasions have you sniffed glue, breathed the con- tents of an aerosol spray can, or inhaled other gases or sprays, in order to get high during the past 30 days?	68
141	On how many occasions have you used phenoxydine (pox, px, breeze) in your lifetime?	68
142	On how many occasions have you used phenoxydine (pox, px, breeze) during the past 30 days?	69
143	On how many occasions have you used sedatives (tranquilizers, such as Valium or Xanax, barbiturates, or sleeping pills) without a doctor telling you to take them, in your lifetime?	69
144	On how many occasions have you used sedatives (tranquilizers, such as Valium or Xanax, barbiturates, or sleeping pills) without a doctor telling you to take them, during the past 30 days?	70
145	On how many occasions have you used Methamphetamines (meth, speed, crank, crystal meth) in your lifetime?	70
146	On how many occasions have you used Methamphetamines (meth, speed, crank, crystal meth) in the past 30 days?	71
147	On how many occasions have you used stimulants, other than Methamphetamines (such as amphetamines, Ritalin or Dexedrine) without a doctor telling you to take them, in your lifetime?	71
148	On how many occasions have you used stimulants, other than Methamphetamines (such as amphetamines, Ritalin or Dexedrine) without a doctor telling you to take them, during the past 30 days?	72
149	On how many occasions have you used heroin or other opiates in your lifetime?	72
150	On how many occasions have you used heroin or other opiates during the past 30 days?	73
151	On how many occasions have you used MDMA ('X', 'E', or ec- stasy) in your lifetime?	73

152	On how many occasions have you used MDMA ('X', 'E', or ec- stasy) during the past 30 days?	74
153	On how many occasions have you taken prescription drugs (such as Valium, Xanax, Ritalin, Adderall, OxyContin, Darvocet, or sleeping pills) on your own-that is, without a doctor telling you to take them in your lifetime?	74
154	On how many occasions have you taken prescription drugs (such as Valium, Xanax, Ritalin, Adderall, OxyContin, Darvocet, or sleeping pills) on your own-that is, without a doctor telling you to take them during the past 30 days?	75
155	On how many occasions have you taken non-prescription medicines such as diet pills (for example, Dietac, Dexatrim or Prolamine), stay-awake pills (for example No-Doz, Vivarin, or Wake), or cough or cold medicines (robos, DXM, etc.) to get high in your lifetime?	75
156	On how many occasions have you taken non-prescription medicines such as diet pills (for example, Dietac, Dexatrim or Prolamine), stay-awake pills (for example No-Doz, Vivarin, or Wake), or cough or cold medicines (robos, DXM, etc.) to get high during the past 30 days?	76
157	On how many occasions have you been drunk or very high from drinking alcoholic beverages during the past 30 days?	76
158	Think back over the last two weeks. How many times have you had five or more alcoholic drinks in a row?	77
159	Have you ever used smokeless tobacco (chew, snuff, plug, dipping tobacco, or chewing tobacco)?	77
160	How often have you taken smokeless tobacco during the past 30 days?	77
161	Have you ever smoked cigarettes?	78
162	How frequently have you smoked cigarettes during the past 30 days?	78

163	During the last month, about how many marijuana cigarettes, or the equivalent, did you smoke a day, on the average?	79
164	If you drank alcohol (not just a sip or taste) in the past year, how did you usually get it?	79
165	If you drank alcohol (not just a sip or taste) in the past year, where did you usually drink it?	80
166	If you smoked cigarettes (not just a puff or drag) in the past year, how did you usually get them?	81
167	If you smoked cigarettes (not just a puff or drag) in the past year, where did you usually smoke them?	82
168	During the past 30 days, how many times did you ride in a car or other vehicle driven by someone who had been drinking alcohol?	82
169	During the past 30 days, how many times did you drive a car or other vehicle when you had been drinking alcohol?	83
170	How wrong would most adults (over 21) in your neighborhood think it is for kids your age: to use marijuana?	83
171	How wrong would most adults (over 21) in your neighborhood think it is for kids your age: to drink alcohol?	83
172	How wrong would most adults (over 21) in your neighborhood think it is for kids your age: to smoke cigarettes?	84
173	How much do each of the following statements describe your neighborhood? crime and/or drug selling	84
174	How much do each of the following statements describe your neighborhood? fights	84
175	How much do each of the following statements describe your neighborhood? lots of empty or abandoned buildings	85
176	How much do each of the following statements describe your neighborhood? lots of graffiti	85
177	If I had to move, I would miss the neighborhood I now live in.	85

178	My neighbors notice when I am doing a good job and let me know about it	86
179	I like my neighborhood.	86
180	There are lots of adults in my neighborhood I could talk to about something important.	86
181	I'd like to get out of my neighborhood	87
182	There are people in my neighborhood who are proud of me when I do something well	87
183	There are people in my neighborhood who encourage me to do my best.	87
184	I feel safe in my neighborhood.	88
185	Which of the following activities for people your age are available in your community? sports teams?	88
186	Which of the following activities for people your age are available in your community? scouting?	88
187	Which of the following activities for people your age are available in your community? boys and girls clubs?	89
188	Which of the following activities for people your age are available in your community? 4-H clubs?	89
189	Which of the following activities for people your age are available in your community? service clubs?	89
190	If a kid smoked marijuana in your neighborhood would he or she be caught by the police?	90
191	If a kid drank some beer, wine or hard liquor (for example, vodka, whiskey, or gin) in your neighborhood would he or she be caught by the police?	90
192	If a kid carried a handgun in your neighborhood would he or she be caught by the police?	90

193	If you wanted to get some cigarettes, how easy would it be for you to get some?	91
194	If you wanted to get some beer, wine or hard liquor (for example, vodka, whiskey, or gin), how easy would it be for you to get some?	91
195	If you wanted to get a drug like cocaine, LSD, or amphetamines, how easy would it be for you to get some?	91
196	If you wanted to get a handgun, how easy would it be for you to get one?	92
197	If you wanted to get some marijuana, how easy would it be for you to get some?	92
198	During the past 12 months, have you participated in any alcohol prevention programs or seen any alcohol prevention messages in your school or community? Yes, a school-based program focused on preventing underage drinking and/or drinking and driving.	92
199	During the past 12 months, have you participated in any alcohol prevention programs or seen any alcohol prevention messages in your school or community? Yes, a community-based program focused on preventing underage drinking and/or drinking and driving (for example, through your church or temple or through youth groups like Boys and Girls Club or 4-H).	93
200	During the past 12 months, have you participated in any alco- hol prevention programs or seen any alcohol prevention messages in your school or community? Yes, a media campaign address- ing underage drinking and/or drinking and driving (for example, newspaper ads, posters, pamphlets, radio, TV).	93
201	During the past 12 months, have you participated in any alcohol prevention programs or seen any alcohol prevention messages in your school or community? No	93
202	How wrong do your parents feel it would be for YOU to: drink beer, wine or hard liquor (for example, vodka, whiskey or gin) regularly?	94
203	How wrong do your parents feel it would be for YOU to: smoke cigarettes?	94

204	How wrong do your parents feel it would be for YOU to: smoke marijuana?	94
205	How wrong do your parents feel it would be for YOU to: steal something worth more than \$5?	95
206	How wrong do your parents feel it would be for YOU to: draw graffiti, write things, or draw pictures on buildings or other property (without the owner's permission)?	95
207	How wrong do your parents feel it would be for YOU to: pick a fight with someone?	95
208	During the past 12 months, have you talked with at least one of your parents about the dangers of underage drinking and/or drinking and driving? By parents, we mean either your biolog- ical parents, adoptive parents, stepparents, or adult guardians - whether or not they live with you.	96
209	Have any of your brothers or sisters ever: drunk beer, wine or hard liquor (for example, vodka, whiskey or gin)?	96
210	Have any of your brothers or sisters ever: smoked marijuana?	96
211	Have any of your brothers or sisters ever: smoked cigarettes?	97
212	Have any of your brothers or sisters ever: taken a handgun to school?	97
213	Have any of your brothers or sisters ever: been suspended or expelled from school?	97
214	The rules in my family are clear.	98
215	People in my family often insult or yell at each other	98
216	When I am not at home, one of my parents knows where I am and who I am with.	98
217	We argue about the same things in my family over and over	99

218	If you drank some beer or wine or liquor (for example, vodka, whiskey, or gin) without your parents' permission, would you be caught by your parents?	99
219	My family has clear rules about alcohol and drug use	99
220	If you carried a handgun without your parents' permission, would you be caught by your parents?	100
221	If you skipped school would you be caught by your parents?	100
222	Do you feel very close to your mother?	100
223	Do you share your thoughts and feelings with your mother?	101
224	My parents ask me what I think before most family decisions affecting me are made.	101
225	Do you share your thoughts and feelings with your father?	101
226	Do you enjoy spending time with your mother?	102
227	Do you enjoy spending time with your father?	102
228	If I had a personal problem, I could ask my mom or dad for help.	102
229	Do you feel very close to your father?	103
230	My parents give me lots of chances to do fun things with them.	103
231	My parents ask if I've gotten my homework done	103
232	People in my family have serious arguments	104
233	Would your parents know if you did not come home on time?	104
234	It is important to be honest with your parents, even if they be- come upset or you get punished.	104
235	My parents notice when I am doing a good job and let me know about it.	105

236	How often do your parents tell you they're proud of you for some- thing you've done?	105
237	How many brothers and sisters, including stepbrothers and step- sisters, do you have that are younger than you?	105
238	How many brothers and sisters, including stepbrothers and step- sisters, do you have that are older than you?	106
239	Have you changed homes in the past year (the last 12 months)?	106
240	How many times have you changed homes since kindergarten? $% \left({{{\left({{{\left({{{\left({{{\left({{{c}}} \right)}} \right)}_{i}}} \right)}_{i}}}} \right)} \right)$	106
241	Have you changed schools (including changing from elementary to middle and middle to high school) in the past year?	107
242	How many times have you changed schools since kindergarten (including changing from elementary to middle and middle to high school)?	107
243	Has anyone in your family ever had severe alcohol or drug problems	2107
243 244	Has anyone in your family ever had severe alcohol or drug problems. About how many adults (over 21) have you known personally who in the past year have: used marijuana, crack, cocaine, or other drugs?	?107 108
	About how many adults (over 21) have you known personally who in the past year have: used marijuana, crack, cocaine, or	
244	About how many adults (over 21) have you known personally who in the past year have: used marijuana, crack, cocaine, or other drugs?	108
244 245 246	About how many adults (over 21) have you known personally who in the past year have: used marijuana, crack, cocaine, or other drugs?	108 108

List of Figures

1	Grade Chart	13
2	Gender Chart	14
3	Age Chart	15
4	Ethnic Origin Chart	16

1 INTRODUCTION

This report was generated from data collected on the 2008 Arkansas Prevention Needs Assessment Student Survey. This report contains basic frequency tables of all data collected and graphs on the selected demographic variables of grade, gender, age and ethnic origin. The graph on ethnic origin is represented as a bar chart rather than as a pie chart. This is because students were allowed to mark more than one response for ethnic origin as opposed to being allowed to mark only one response. The bars represent the percent of students who marked each of the ethnic categories.

Questions regarding the information found in this report can be directed to:

Pride Surveys

160 Vanderbilt Court Bowling Green, KY 42103 1-800-279-6361 www.pridesurveys.com

Grade Chart

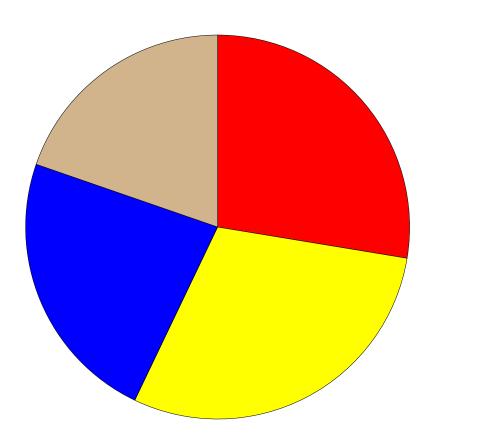
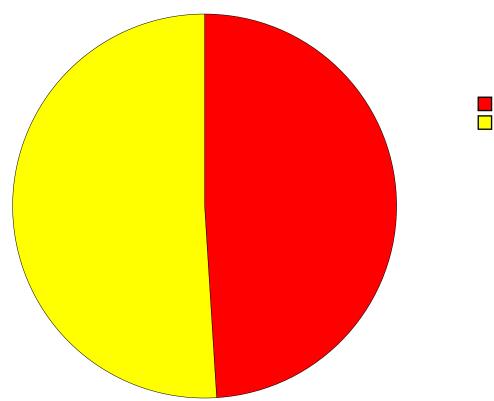




Figure 1: Grade Chart

Gender Chart



Male (49.0) Female (51.0)

Figure 2: Gender Chart

Age Chart

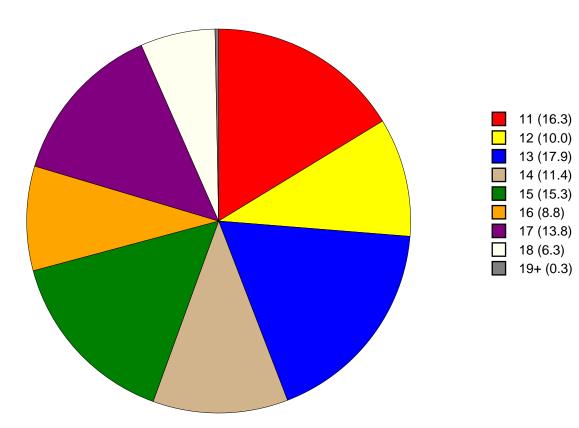


Figure 3: Age Chart

Ethnic Origin Chart

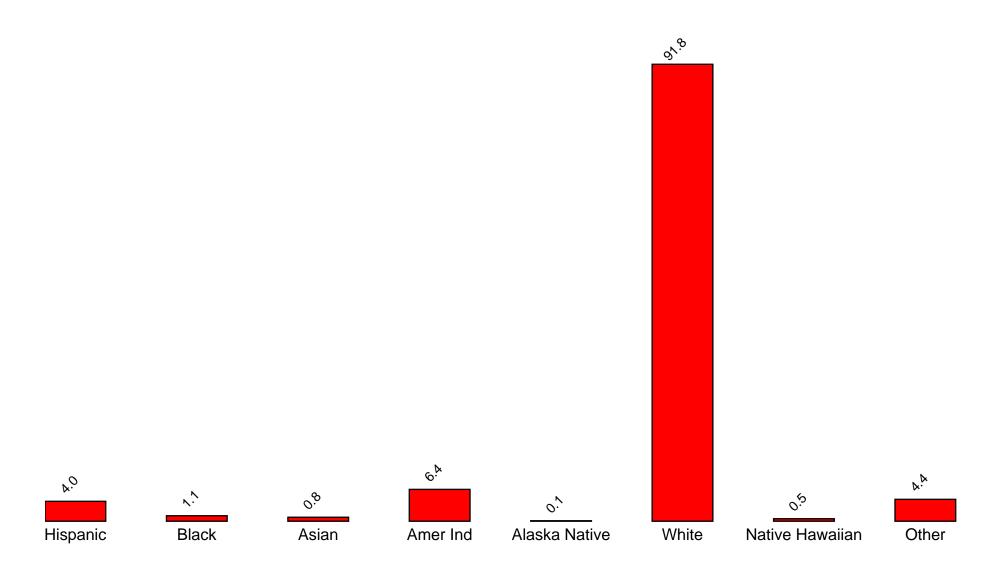


Figure 4: Ethnic Origin Chart

2 PERCENTAGE TABLES

The following tables contain frequency distribution detailing how your students responded to each question on the survey. The tables appear in the same order as the questions on the survey. The tables include breakdowns by grade level as well as overall percentages. The *N* of *Valid* row is a frequency count of the number of valid responses to each question for each grade and overall. The *N* of *Miss* row is a frequency count of the number of invalid(marked more than one response) or missing (i.e. did not respond) responses to each question for each grade and overall.

For the questions that allowed more than one response (i.e. race, live with, etc.) each response becomes a separate table. If a student did not mark the response, that was counted as a NO response, and if they did mark the response, that was counted as a YES response. Since a non response is a valid response for these questions, the *N* of *Miss* will always be zero for these questions.

-		-	<u> </u>
1 2	hlo		Sex
Id	סוע	<u>т</u> .	

Response	6	8	10	12	Total
Male	50.4	48.5	48.6	48.2	49.0
Female	49.6	51.5	51.4	51.8	51.0
N of Valid	841	894	706	599	3040
N of Miss	8	14	8	9	39

Table 2: Age

Response	6	8	10	12	Total	
10 or younger 0	0.0	0.0	0.0	0.0	0.0	
11 59	.3	0.0	0.0	0.0	16.3	
12 36	5.2	0.3	0.0	0.0	10.0	
13 4	.2	56.7	0.0	0.0	17.9	
14 0).4	38.2	0.3	0.0	11.4	
15 0	0.0	4.4	60.1	0.0	15.3	
16 0	0.0	0.3	36.9	0.5	8.8	
17 0	0.0	0.0	2.7	66.4	13.8	
18 0	0.0	0.0	0.0	31.6	6.3	
19 or older 0	0.0	0.0	0.0	1.5	0.3	
N of Valid 84	42	905	712	608	3067	
N of Miss	7	3	2	0	12	

Table 3: Are you Hispanic or Latino?

Response	6	8	10	12	Total
No	96.1	95.9	95.3	96.8	96.0
Yes	3.9	4.1	4.7	3.2	
N of Valid	789	864	701	599	
N of Miss	60	44	13	9	

Table 4: What is your race? Black or African American

Response	6	8	10	12	Total
No	98.8	98.6	99.3	99.2	98.9
Yes	1.2	1.4	0.7	0.8	1.1
N of Valid	849	908	714	608	307
N of Miss	0	0	0	0	

Table 5: What is your race? Asian

Response	6	8	10	12	Total
No	99.4	98.7	99.2	99.5	99.2
Yes	0.6	1.3	0.8	0.5	0.8
N of Valid	849	908	714	608	3079
N of Miss	0	0	0	0	0

Table 6: What is your race? American Indian

Response	6	8	10	12	Total
No	89.8	93.6	96.2	95.9	93.6
Yes	10.2	6.4	3.8	4.1	6.
N of Valid	849	908	714	608	3
N of Miss	0	0	0	0	

Table 7: What is	your race?	Alaska I	Vative
------------------	------------	----------	--------

Response	6	8	10	12	Total
No	100.0	99.8	99.7	100.0	99.9
Yes	0.0	0.2	0.3	0.0	
N of Valid	849	908	714	608	
N of Miss	0	0	0	0	

Table 8: What is your race? White

Response	6	8	10	12	Total
No	11.8	7.3	6.6	6.7	8.2
Yes	88.2	92.7	93.4	93.3	91.8
N of Valid	849	908	714	608	30
N of Miss	0	0	0	0	

Table 9: What is your race? Native Hawaiian or Other Pacific Islander

Response	6	8	10	12	Total
No	99.4	99.7	99.4	99.3	99.5
Yes	0.6	0.3	0.6	0.7	0.5
N of Valid	849	908	714	608	3079
N of Miss	0	0	0	0	0

Table 10: What is your race? Other

Response	6	8	10	12	Total
No	93.6	96.4	96.8	96.1	95.6
Yes	6.4	3.6	3.2	3.9	
N of Valid	849	908	714	608	
N of Miss	0	0	0	0	

Response	6	8	10	12	Total	
Completed grade school or less	2.2	1.1	0.1	0.8	1.1	
Some high school	4.1	7.9	9.5	12.1	8.1	
Completed high school	14.9	20.1	20.1	26.2	19.9	
Some college	13.1	17.0	21.8	19.7	17.6	
Completed college	23.9	23.5	28.5	26.7	25.4	
Graduate or professional school after col-	8.0	10.2	9.9	8.0	9.1	
lege						
Don't know	32.0	18.5	8.6	6.0	17.3	
Does not apply	1.8	1.7	1.6	0.5	1.5	
N of Valid	812	890	708	603	3013	
N of Miss	37	18	6	5	66	

Table 11: What is the highest level of schooling completed by your mother or father?

Table 12: Think of where you live most of the time. Which of the following people live there with you? Mother

Response	6	8	10	12	Total
No 11.	.3 1	15.9	15.4	17.8	14.9
Yes 88.	.7 8	34.1	84.6	82.2	85.1
N of Valid 84	49 <u>9</u>	908	714	608	3079
N of Miss	0	0	0	0	0

Table 13: Think of where you live most of the time. Which of the following people live there with you? Stepmother

Response	6	8	10	12	Total
No	95.4	93.7	93.6	93.6	94.1
Yes	4.6	6.3	6.4	6.4	5.9
N of Valid	849	908	714	608	3079
N of Miss	0	0	0	0	0

Table 14: Think of where you live most of the time. Which of the following people live there with you? Foster Mother

Response	6	8	10	12	Total	
No	99.4	99.6	99.4	99.5	99.5	
Yes	0.6	0.4	0.6	0.5	0.5	
N of Valid	849	908	714	608	3079	
N of Miss	0	0	0	0	0	

Table 15: Think of where you live most of the time. Which of the following people live there with you? Grandmother

Response	6	8	10	12	Total
No	88.0	89.2	91.6	91.9	90.0
Yes	12.0	10.8	8.4	8.1	10.0
N of Valid	849	908	714	608	307
N of Miss	0	0	0	0	

Table 16: Think of where you live most of the time. Which of the following people live there with you? Aunt

Response	6	8	10	12	Total
No	95.8	96.8	97.1	97.9	96.8
Yes	4.2	3.2	2.9	2.1	
N of Valid	849	908	714	608	
N of Miss	0	0	0	0	

Table 17: Think of where you live most of the time. Which of the following people live there with you? Father

Response	6	8	10	12	Total
No	35.8	39.5	40.3	41.1	39.0
Yes	64.2	60.5	59.7	58.9	61.0
N of Valid	849	908	714	608	3079
N of Miss	0	0	0	0	0

Table 18: Think of where you live most of the time. Which of the following people live there with you? Stepfather

Response	6	8	10	12	Total	
No	86.2	83.6	82.4	85.9	84.5	
Yes	13.8	16.4	17.6	14.1	15.5	
N of Valid	849	908	714	608	3079	
N of Miss	0	0	0	0	0	

Table 19: Think of where you live most of the time. Which of the following people live there with you? Foster Father

Response	6	8	10	12	Total
No	99.4	99.8	99.7	99.7	99.6
Yes	0.6	0.2	0.3	0.3	0.4
N of Valid	849	908	714	608	3079
N of Miss	0	0	0	0	C

Table 20: Think of where you live most of the time. Which of the following people live there with you? Grandfather

Response	6	8	10	12	Total
No	91.9	93.2	94.0	95.7	93.5
Yes	8.1	6.8	6.0	4.3	6.5
N of Valid	849	908	714	608	3079
N of Miss	0	0	0	0	0

Table 21: Think of where you live most of the time. Which of the following people live there with you? Uncle

Response	6	8	10	12	Total
No	95.9	95.8	97.6	97.4	96.6
Yes	4.1	4.2	2.4	2.6	3.4
N of Valid	849	908	714	608	30
N of Miss	0	0	0	0	

Table 22: Think of where you live most of the time. Which of the following people live there with you? Other Adults

Response	6	8	10	12	Total
No	96.9	97.0	97.8	96.9	97.1
Yes	3.1	3.0	2.2	3.1	2
N of Valid	849	908	714	608	• •
N of Miss	0	0	0	0	

Table 23: Think of where you live most of the time. Which of the following people live there with you? Brother(s)

Response	6	8	10	12	Total
No	56.8	57.2	61.3	63.7	59.3
Yes	43.2	42.8	38.7	36.3	40.7
N of Valid	849	908	714	608	3079
N of Miss	0	0	0	0	(

Table 24: Think of where you live most of the time. Which of the following people live there with you? Stepbrother(s)

Response	6	8	10	12	Total
No	95.9	95.7	95.9	95.6	95.8
Yes	4.1	4.3	4.1	4.4	
N of Valid	849	908	714	608	
N of Miss	0	0	0	0	

Table 25: Think of where you live most of the time. Which of the following people live there with you? Sister(s)

Response	6	8	10	12	Total
No	60.0	60.5	62.2	66.3	61.9
Yes	40.0	39.5	37.8	33.7	38.1
N of Valid	849	908	714	608	3079
N of Miss	0	0	0	0	(

Response	6	8	10	12	Total		
No	94.9	93.7	95.4	97.0	95.1		
Yes	5.1	6.3	4.6	3.0	4.9		
N of Valid	849	908	714	608	3079		
N of Miss	0	0	0	0	0	 	

Table 26: Think of where you live most of the time. Which of the following people live there with you? Stepsister(s)

Table 27: Think of where you live most of the time. Which of the following people live there with you? Other Children

Response	6	8	10	12	Total
No	95.3	95.8	95.8	95.6	95.6
Yes	4.7	4.2	4.2	4.4	4.4
N of Valid	849	908	714	608	3079
N of Miss	0	0	0	0	C

Table 28: In my school, students have lots of chances to help decide things like class activities and rules.

Response 6	8	10	12	Total
NO! 15.3	13.4	12.1	17.7	14.5
no 42.1	36.5	33.7	36.1	37.3
yes 35.7	43.5	46.9	38.6	41.2
YES! 6.9	6.6	7.3	7.6	7.0
N of Valid 829	891	710	606	3036
N of Miss 20	17	4	2	43

Table 29: Teachers ask me to work on special classroom projects.

Response	6	8	10	12	Total
NO!	7.4	11.8	9.7	8.3	9.4
no	36.5	46.5	46.7	43.5	43.2
yes	45.6	37.4	40.5	44.5	41.8
YES!	10.5	4.2	3.1	3.8	5.6
N of Valid	838	895	709	605	3047
N of Miss	11	13	5	3	32

Table 30: My teacher(s) notices when I am doing a good job and lets me know about it.

Response	6	8	10	12	Total	
NO!	3.6	5.8	4.7	5.6	4.9	
no	12.0	19.1	21.7	21.9	18.3	
yes	48.7	56.8	57.4	59.7	55.3	
YES!	35.8	18.3	16.3	12.8	21.5	
N of Valid	836	895	706	603	3040	
N of Miss	13	13	8	5	39	

Table 31: There are lots of chances for students in my school to get involved in sports, clubs, and other school activities outside of class.

Response	6	8	10	12	Total
NO!	4.9	1.8	1.3	1.5	2.5
no	11.3	5.0	3.4	4.8	6.3
yes	37.4	32.7	34.3	37.5	35.3
YES!	46.4	60.5	61.0	56.3	55.9
N of Valid	840	898	711	606	3055
N of Miss	9	10	3	2	24

Response	6	8	10	12	Total	
NO!	2.6	4.2	4.7	4.3	3.9	
no	15.5	19.2	21.8	17.5	18.4	
yes	47.7	49.3	51.4	55.3	50.5	
YES!	34.2	27.3	22.2	22.9	27.1	
N of Valid	837	897	708	606	3048	
N of Miss	12	11	6	2	31	

Table 32: There are lots of chances for students in my school to talk with a teacher one-on-one.

Table 33: I feel safe at my school.

Response	6	8	10	12	Total		
NO!	3.5	5.2	4.9	5.6	4.8		
no	8.2	10.6	9.3	6.3	8.8		
yes	37.9	50.9	56.3	54.6	49.3		
YES!	50.4	33.2	29.5	33.5	37.1		
N of Valid	837	897	711	606	3051		
N of Miss	12	11	3	2	28		

Table 34: The school lets my parents know when I have done something well.

Response	6	8	10	12	Total
NO! 8.	4 1	7.2	16.9	21.2	15.5
no 27.	34	13.0	50.8	51.6	42.2
yes 45.	0 3	31.4	25.5	22.1	31.9
YES! 19.	3	8.4	6.8	5.1	10.3
N of Valid 83	4 8	895	710	605	3044
N of Miss 1	5	13	4	3	35

Table 35: My teachers praise me when I work hard in school.

Response	6	8	10	12	Total
NO!	10.6	13.5	12.3	11.8	12.1
no	26.0	39.0	43.0	42.2	37.0
yes	44.0	39.5	38.4	40.9	40.7
YES!	19.4	8.0	6.3	5.1	10.2
N of Valid	828	893	709	604	3034
N of Miss	21	15	5	4	45

Table 36: Are your school grades better than the grades of most students in your class?

Response	6	8	10	12	Total
NO!	9.6	10.0	9.6	6.4	9.1
no	29.7	29.4	36.5	27.8	30.8
yes	41.9	43.1	40.8	50.6	43.7
YES!	18.9	17.6	13.1	15.2	16.4
N of Valid	836	894	709	605	3044
N of Miss	13	14	5	3	35

Table 37: I have lots of chances to be part of class discussions or activities.

Response	6	8	10	12	Total	
NO!	3.8	3.3	4.2	4.1	3.8	
no	14.5	16.7	17.2	16.4	16.2	
yes	46.9	57.0	60.2	61.0	55.8	
YES!	34.8	23.0	18.3	18.4	24.2	
N of Valid	840	897	709	603	3049	
N of Miss	9	11	5	5	30	

Response	6	8	10	12	Total	
Never	8.1	9.6	7.5	9.6	8.7	
Seldom	9.2	12.9	16.8	16.1	13.4	
Sometimes	35.4	38.3	39.6	37.7	37.7	
Often	26.9	25.5	24.2	27.3	26.0	
Almost always	20.4	13.8	12.0	9.2	14.3	
N of Valid	839	899	710	607	3055	
N of Miss	10	9	4	1	24	

Table 38: Now thinking back over the past year in school, how often did you: enjoy being in school?

Table 39: Now thinking back over the past year in school, how often did you: hate being in school?

Response	6	8	10	12	Total
Never	17.3	7.5	4.8	3.6	8.8
Seldom	30.9	30.6	26.1	23.5	28.2
Sometimes	29.4	32.8	36.1	33.7	32.8
Often	11.9	15.8	21.0	27.1	18.2
Almost always	10.4	13.3	12.1	12.1	12.0
N of Valid	837	896	710	605	3048
N of Miss	12	12	4	3	31

Table 40: Now thinking back over the past year in school, how often did you: try to do your best work in school?

Response	6	8	10	12	Total	
Never	0.0	1.3	0.8	1.7	0.9	
Seldom	1.6	2.8	4.4	3.8	3.0	
Sometimes	6.6	15.4	20.6	24.5	16.0	
Often	23.0	30.3	37.6	37.4	31.4	
Almost always	68.8	50.2	36.6	32.6	48.6	
N of Valid	833	889	710	601	3033	
N of Miss	16	19	4	7	46	

Response	6	8	10	12	Total
Never	6.3	7.6	8.4	7.4	7.4
Seldom	10.2	16.4	25.3	28.8	19.2
Sometimes	24.3	37.4	36.9	37.9	33.8
Often	33.4	27.1	22.1	21.5	26.5
Almost always	25.8	11.4	7.3	4.5	13.0
N of Valid	836	892	712	605	3045
N of Miss	13	16	2	3	34

Table 41: How often do you feel that the school work you are assigned is meaningful and important?

Table 42: Putting them all together, what were your grades like last year?

Response	6	8	10	12	Total
Mostly F's	1.4	1.8	1.4	0.7	1.4
Mostly D's	3.1	5.0	5.2	2.1	4.0
Mostly C's	12.8	20.4	27.2	23.8	20.6
Mostly B's	36.2	37.8	39.0	45.6	39.2
Mostly A's	46.5	35.1	27.2	27.8	34
N of Valid	810	884	706	605	30
N of Miss	39	24	8	3	7

Table 43: How important do you think the things you are learning in school are going to be for your later life?

Response	6	8	10	12	Total
Very important	47.7	30.7	15.7	11.1	28.0
Quite important	28.5	28.0	25.2	27.6	27.4
Fairly important	16.7	26.8	36.3	36.7	28.2
Slightly important	6.1	11.8	19.2	21.5	13.9
Not at all important	1.1	2.7	3.5	3.1	2.5
N of Valid	839	898	713	605	3055
N of Miss	10	10	1	3	24

Table 44: How interesting are most of your courses to you?

Response	6	8	10	12	Total
Very interesting and stimulating	14.4	7.3	4.8	3.0	7.8
Quite interesting	33.9	23.9	19.4	19.3	24.6
Fairly interesting	32.6	39.0	42.6	44.9	39.3
Slightly dull	13.0	20.0	23.4	24.8	19.8
Very dull	6.2	9.9	9.8	8.1	8.5
N of Valid	826	893	713	606	3038
N of Miss	23	15	1	2	41

Table 45: During the LAST FOUR WEEKS how many whole days of school have you missed because you skipped or 'cut'?

Response	6	8	10	12	Total
None	76.8	76.2	76.3	66.9	74.6
1	11.4	10.9	11.3	12.5	11.5
2	3.9	6.0	5.7	7.2	5.6
3	3.5	2.9	3.3	6.3	3.8
4-5	3.1	2.2	1.7	4.3	2.8
6-10	1.1	0.8	1.0	1.8	1.1
11 or more	0.2	0.9	0.7	0.8	0.
N of Valid	836	895	706	599	303
N of Miss	13	13	8	9	43

Table 46: Think of your four best friends (the friends you feel closest to). In the past year (12 months), how many of your best friends have: participated in clubs, organizations or activities at school?

Response	6	8	10	12	Total	
0	14.3	10.4	10.2	6.2	10.6	
1	13.7	11.6	11.9	10.2	12.0	
2	18.6	17.6	15.5	14.7	16.8	
3	16.7	16.5	16.5	15.2	16.3	
4	36.8	43.8	46.0	53.8	44.4	
N of Valid	834	890	705	599	3028	
N of Miss	15	18	9	9	51	

Response	6	8	10	12	Total	
0	86.6	59.3	41.6	31.7	57.2	
1	7.6	15.7	20.8	19.8	15.5	
2	3.6	8.7	15.4	16.4	10.4	
3	1.2	6.8	9.1	14.1	7.2	
4	1.0	9.6	13.2	18.1	9.7	
N of Valid	827	888	707	597	3019	
N of Miss	22	20	7	11	60	

Table 47: Think of your four best friends (the friends you feel closest to). In the past year (12 months), how many of your best friends have: smoked cigarettes?

Table 48: Think of your four best friends (the friends you feel closest to). In the past year (12 months), how many of your best friends have: tried beer, wine or hard liquor (for example, vodka, whiskey, or gin) when their parents didn't know about it?

Response	6	8	10	12	Total		
0	79.6	51.0	29.3	19.9	47.6		
1	11.6	15.3	14.7	15.5	14.2		
2	4.5	13.7	17.7	13.9	12.1		
3	2.3	8.5	11.9	16.2	9.1		
4	2.1	11.6	26.4	34.6	17.0		
N of Valid	828	885	707	599	3019		
N of Miss	21	23	7	9	60		

Table 49: Think of your four best friends (the friends you feel closest to). In the past year (12 months), how many of your best friends have: made a commitment to stay drug-free?

Response	6	8	10	12	Total	
0	12.5	20.9	26.8	33.9	22.5	
1	5.5	12.3	18.2	15.4	12.4	
2	6.7	12.5	13.3	12.2	11.1	
3	9.6	11.7	10.1	9.2	10.3	
4	65.6	42.6	31.6	29.4	43.7	
N of Valid	831	887	705	599	3022	
N of Miss	18	21	9	9	57	

Response	6	8	10	12	Total
0	94.2	75.6	58.3	48.2	71.2
1	3.3	11.6	13.4	15.4	10.5
2	1.0	5.8	10.5	12.2	6.8
3	1.2	2.9	7.8	9.9	5.0
4	0.4	4.1	10.0	14.3	6.5
N of Valid	822	882	708	596	3008
N of Miss	27	26	6	12	71

Table 50: Think of your four best friends (the friends you feel closest to). In the past year (12 months), how many of your best friends have: used marijuana?

Table 51: Think of your four best friends (the friends you feel closest to). In the past year (12 months), how many of your best friends have: tried to do well in school?

Response	6	8	10	12	Total	
0	2.8	3.6	3.8	3.8	3.5	
1	4.2	7.3	8.4	4.7	6.2	
2	9.6	13.8	15.9	17.7	13.9	
3	18.8	22.2	24.9	24.5	22.4	
4	64.6	53.2	47.0	49.3	54.1	
N of Valid	834	893	706	600	3033	
N of Miss	15	15	8	8	46	

Table 52: Think of your four best friends (the friends you feel closest to). In the past year (12 months), how many of your best friends have: used LSD, cocaine, amphetamines, or other illegal drugs?

Response	6	8	10	12	Total
0	96.1	88.1	83.6	79.8	87.6
1	2.9	7.1	7.5	10.9	6.8
2	0.5	2.3	4.7	3.5	2
3	0.2	0.6	2.3	1.7	
4	0.2	1.9	2.0	4.2	
N of Valid	828	882	709	599	Í
N of Miss	21	26	5	9	

Response	6	8	10	12	Total
0	66.4	57.2	63.6	72.7	64.3
1	19.6	19.5	18.1	15.7	18.5
2	8.2	11.6	10.2	8.0	9.6
3	2.7	5.1	4.5	1.5	3.6
4	3.1	6.6	3.5	2.2	4.1
N of Valid	830	891	707	600	3028
N of Miss	19	17	7	8	51

Table 53: Think of your four best friends (the friends you feel closest to). In the past year (12 months), how many of your best friends have: been suspended from school?

Table 54: Think of your four best friends (the friends you feel closest to). In the past year (12 months), how many of your best friends have: liked school?

Response	ô	8	10	12	Total	
0 18.	1 29	7	27.9	27.5	25.7	
1 12	4 13	5	16.5	16.4	14.5	
2 23.) 21	4	22.7	23.0	22.5	
3 19.	5 16	1	16.2	17.2	17.3	
4 26.	9 19	3	16.7	15.9	20.1	
N of Valid 82	9 88	7	705	599	3020	
N of Miss 24) 2	21	9	9	59	

Table 55: Think of your four best friends (the friends you feel closest to). In the past year (12 months), how many of your best friends have: carried a handgun?

Response	6	8	10	12	Total
0	91.9	92.6	92.0	91.3	92.0
1	3.3	3.8	3.8	4.2	3.7
2	2.3	1.6	1.8	1.5	1.8
3	0.7	0.8	0.6	0.8	C
4	1.8	1.2	1.8	2.2	
N of Valid	826	889	709	599	
N of Miss	23	19	5	9	

Response	6	8	10	12	Total
0	97.1	93.1	85.6	82.4	90.3
1	2.3	4.2	8.1	7.4	5.2
2	0.2	1.4	3.5	5.2	2.3
3	0.2	0.5	1.6	1.5	C
4	0.1	0.9	1.3	3.5	
N of Valid	823	887	707	596	
N of Miss	26	21	7	12	

Table 56: Think of your four best friends (the friends you feel closest to). In the past year (12 months), how many of your best friends have: sold illegal drugs?

Table 57: Think of your four best friends (the friends you feel closest to). In the past year (12 months), how many of your best friends have: regularly attended religious services?

Response	6	8	10	12	Total	
0	21.0	15.5	16.8	20.2	18.2	
1	11.5	14.4	17.5	24.8	16.4	
2	16.1	18.9	24.9	23.3	20.4	
3	17.9	20.1	17.8	14.2	17.8	
4	33.4	31.2	23.0	17.5	27.1	
N of Valid	814	885	708	600	3007	
N of Miss	35	23	6	8	72	

Table 58: Think of your four best friends (the friends you feel closest to). In the past year (12 months), how many of your best friends have: stolen or tried to steal a motor vehicle such as a car or motorcycle?

Response	6	8	10	12	Total
0	95.8	91.7	92.8	94.7	93.7
1	2.8	5.2	5.4	2.7	4.1
2	0.6	1.5	1.1	1.5	1.
3	0.4	0.5	0.1	1.0	C
4	0.5	1.2	0.6	0.2	
N of Valid	830	887	709	599	
N of Miss	19	21	5	9	

Response	6	8	10	12	Total
0	92.0	82.6	77.7	79.1	83.3
1	5.4	10.7	13.0	12.4	10.1
2	1.6	4.1	6.1	5.8	4.2
3	0.6	1.1	1.6	1.2	1.
4	0.4	1.5	1.7	1.5	
N of Valid	830	885	707	599	
N of Miss	19	23	7	9	

Table 59: Think of your four best friends (the friends you feel closest to). In the past year (12 months), how many of your best friends have: been arrested?

Table 60: Think of your four best friends (the friends you feel closest to). In the past year (12 months), how many of your best friends have: dropped out of school?

Response	6	8	10	12	Total
0	93.8	91.7	87.6	83.8	89.7
1	4.1	5.7	8.3	11.0	6.9
2	1.7	1.2	2.8	2.5	2
3	0.4	0.8	1.0	1.8	
4	0.1	0.6	0.3	0.8	
N of Valid	833	887	709	599	ľ
N of Miss	16	21	5	9	

Table 61: Think of your four best friends (the friends you feel closest to). In the past year (12 months), how many of your best friends have: been members of a gang?

Response	6	8	10	12	Total
0	84.8	89.9	93.2	94.2	90.1
1	6.8	5.3	3.5	2.5	4.
2	2.4	2.1	1.3	2.0	
3	1.2	0.6	0.4	0.3	
4	4.8	2.1	1.6	1.0	
N of Valid	829	889	709	599	
N of Miss	20	19	5	9	

Response	6	8	10	12	Total		
No or very little chance	83.4	65.2	52.8	50.8	64.4		
Little chance	8.2	16.4	21.4	25.0	17.0		
Some chance	5.3	9.8	17.6	14.1	11.2		
Pretty good chance	1.7	5.8	5.8	6.0	4.7		
Very good chance	1.4	2.8	2.4	4.2	2.6		
N of Valid	831	890	709	597	3027		
N of Miss	18	18	5	11	52		

Table 62: What are the chances you would be seen as cool if you: smoked cigarettes?

Table 63: What are the chances you would be seen as cool if you: worked hard at school?

Response	6	8	10	12	Total	
No or very little chance 1	10.9	14.5	13.4	15.2	13.4	
Little chance 1	10.0	18.8	24.7	21.2	18.3	
Some chance 1	14.6	23.0	28.1	30.8	23.4	
Pretty good chance 2	25.5	22.8	22.7	24.2	23.8	
Very good chance 3	39.0	20.9	11.0	8.5	21.1	
N of Valid	828	887	708	598	3021	
N of Miss	21	21	6	10	58	

Table 64: What are the chances you would be seen as cool if you: began drinking alcoholic beverages regularly, that is, at least once or twice a month?

Response	6	8	10	12	Total
No or very little chance	81.3	58.7	35.7	26.2	53.1
Little chance	9.5	15.8	18.4	21.5	15.8
Some chance	5.0	13.0	20.4	22.2	14.4
Pretty good chance	2.4	7.2	15.6	19.4	10.3
Very good chance	1.8	5.2	9.8	10.7	6.4
N of Valid	835	884	711	599	3029
N of Miss	14	24	3	9	50

Response	6	8	10	12	Total	
No or very little chance	17.6	16.3	11.4	10.7	14.4	
Little chance	7.6	11.5	15.8	15.7	12.3	
Some chance	16.5	21.9	26.4	29.9	23.1	
Pretty good chance	20.6	25.8	24.0	25.7	23.9	
Very good chance	37.6	24.5	22.4	18.0	26.3	
N of Valid	829	886	709	599	3023	

9

56

20

22

5

N of Miss

Table 65: What are the chances you would be seen as cool if you: defended someone who was being verbally abused at school?

Table 66: What are the chances you would be seen as cool if you: smoked marijuana?

Response	6	8	10	12	Total
No or very little chance	90.2	74.5	54.4	51.9	69.7
Little chance	3.8	10.4	17.7	18.4	11.9
Some chance	3.1	5.9	13.1	14.1	8.4
Pretty good chance	1.1	4.8	7.5	8.0	5.0
Very good chance	1.8	4.4	7.3	7.5	5
N of Valid	833	884	711	597	30
N of Miss	16	24	3	11	5

Table 67: What are the chances you would be seen as cool if you: carried a handgun?

Response	6	8	10	12	Total
No or very little chance	83.1	80.0	77.2	77.4	79.7
Little chance	7.7	9.7	12.0	11.5	10.1
Some chance	4.1	5.3	5.5	6.7	5.3
Pretty good chance	2.1	2.0	2.8	1.5	2.1
Very good chance	3.0	2.9	2.5	2.8	2.8
N of Valid	828	885	710	598	3021
N of Miss	21	23	4	10	58

Response	6	8	10	12	Total
No or very little chance	24.3	34.0	32.5	28.3	29.9
Little chance	16.0	23.2	23.0	29.8	22.5
Some chance	20.6	20.4	25.4	24.4	22.4
Pretty good chance	16.7	12.7	12.4	12.4	13.7
Very good chance	22.5	9.7	6.8	5.2	11.6
N of Valid	832	888	710	598	3028
N of Miss	17	20	4	10	51

Table 68: What are the chances you would be seen as cool if you: regularly volunteered to do community service?

Response	6	8	10	12	Total
Never	98.7	89.7	75.1	63.2	83.6
10 or younger	0.6	1.1	1.8	1.8	1.3
11	0.5	1.6	1.8	2.2	1.
12	0.2	2.6	3.4	2.7	2
13	0.0	4.0	3.7	4.3	
14	0.0	1.0	7.5	4.3	
15	0.0	0.1	5.5	5.2	
16	0.0	0.0	0.8	10.5	
17 or older	0.0	0.0	0.3	5.8	
N of Valid	841	899	708	600	
N of Miss	8	9	6	8	

Table 69: How old were you when you first: smoked marijuana?

Response	6	8	10	12	Total	
Never	85.6	65.8	50.1	39.7	62.4	
10 or younger	9.5	13.5	14.5	12.0	12.3	
11	3.8	7.6	4.1	4.3	5.1	
12	1.0	5.0	6.3	4.7	4.1	
13	0.1	6.0	8.4	8.2	5.4	
14	0.0	2.0	8.7	6.7	3.9	
15	0.0	0.0	6.7	8.3	3.2	
16	0.0	0.0	1.1	9.7	2.2	
17 or older	0.0	0.0	0.0	6.5	1.3	
N of Valid	838	896	712	600	3046	
N of Miss	11	12	2	8	33	

Table 70: How old were you when you first: smoked a cigarette, even just a puff?

Table 71: How old were you when you firs	t: had more than a sip or two of beer	r, wine or hard liquor (for example, vodka, wh	iskey, or gin)?
			,

Response	6	8	10	12	Total	
Never 74	3.3	54.1	35.5	22.2	48.7	
10 or younger 1	6.8	14.1	11.4	9.4	13.3	
11	7.4	6.6	3.4	4.6	5.7	
12	2.3	9.9	7.2	5.5	6.3	
13	0.0	11.6	12.6	8.3	8.0	
14	0.0	3.4	15.8	9.3	6.5	
15	0.0	0.2	11.5	14.6	5.6	
16	0.0	0.1	2.4	16.6	3.9	
17 or older	0.1	0.0	0.3	9.6	2.0	
N of Valid 8	833	895	713	604	3045	
N of Miss	16	13	1	4	34	

Response	6	8	10	12	Total
Never	96.9	87.4	71.0	57.8	80.3
10 or younger	1.4	1.6	0.3	0.3	1.0
11	1.1	1.9	0.7	0.2	1.0
12	0.2	2.2	2.2	1.8	1.6
13	0.2	4.9	5.2	3.3	3.4
14	0.0	1.9	8.4	3.5	3.2
15	0.0	0.1	9.5	7.5	3.7
16	0.0	0.0	2.4	15.7	3.7
17 or older	0.1	0.0	0.3	9.9	2.
N of Valid	837	896	713	604	305
N of Miss	12	12	1	4	

Table 72: How old were you when you first: began drinking alcoholic beverages regularly, that is, at least once or twice a month?

Table 73: How old were you when you first: used phenoxydine (pox, px, breeze)?

Response	6	8	10	12	Total
Never	100.0	100.0	100.0	100.0	100.0
10 or younger	0.0	0.0	0.0	0.0	0.0
11	0.0	0.0	0.0	0.0	0.0
12	0.0	0.0	0.0	0.0	0.0
13	0.0	0.0	0.0	0.0	0.0
14	0.0	0.0	0.0	0.0	0.0
15	0.0	0.0	0.0	0.0	0.0
16	0.0	0.0	0.0	0.0	0.0
17 or older	0.0	0.0	0.0	0.0	0.0
N of Valid	819	894	713	602	3028
N of Miss	30	14	1	6	51

Response	6	8	10	12	Total
Never	88.0	79.2	73.6	76.8	79.8
10 or younger	7.8	6.2	6.9	3.6	6.3
11	3.1	3.6	2.8	1.3	2
12	1.1	4.1	3.8	3.3	
13	0.0	5.7	5.1	3.0	
14	0.0	0.9	4.1	3.0	
15	0.0	0.3	3.2	5.1	
16	0.0	0.0	0.6	2.2	
17 or older	0.0	0.0	0.0	1.7	
N of Valid	833	898	711	603	
N of Miss	16	10	3	5	

Table 74: How old were you when you first: got suspended from school?

Table 75: How old were you when you first: got arrested?

Response	6	8	10	12	Total
Never	98.0	94.1	89.2	91.9	93.6
10 or younger	0.7	1.0	0.7	0.0	0.7
11	0.8	0.7	0.7	0.3	0.7
12	0.4	1.4	1.0	0.7	0.9
13	0.1	1.4	2.8	0.7	1.2
14	0.0	1.0	2.4	0.7	1.0
15	0.0	0.3	2.8	1.7	1.
16	0.0	0.0	0.3	1.5	0.4
17 or older	0.0	0.0	0.1	2.7	0.
N of Valid	835	898	714	602	304
N of Miss	14	10	0	6	3

Response	6	8	10	12	Total
Never	94.2	94.0	92.9	92.5	93.5
10 or younger	2.9	2.0	1.3	1.7	2.0
11	1.8	0.8	1.1	0.5	1.1
12	1.1	1.6	0.4	0.5	1.0
13	0.0	1.0	1.0	0.8	0.7
14	0.0	0.7	1.7	0.7	0.7
15	0.0	0.0	1.3	0.8	0.5
16	0.0	0.0	0.3	0.7	0.2
17 or older	0.0	0.0	0.0	1.8	0.4
N of Valid	831	894	709	603	303
N of Miss	18	14	5	5	4

Table 76: How old were you when you first: carried a handgun?

Table 77: How old	were you when you	ı first: attacked	someone with the id	lea of serious	ly hurting them?
					,

Response	6	8	10	12	Total
Never	83.6	78.9	76.1	80.1	79.8
10 or younger	8.4	5.2	4.8	3.1	5.6
11	6.0	3.1	2.0	1.5	3.3
12	1.8	4.7	2.5	1.0	2.7
13	0.2	6.0	3.2	2.5	3.1
14	0.0	1.7	4.8	3.0	2.2
15	0.0	0.3	5.2	2.8	1.9
16	0.0	0.0	1.4	2.6	0.9
17 or older	0.0	0.0	0.0	3.3	0.7
N of Valid	836	893	712	604	3045
N of Miss	13	15	2	4	34

Response	6	8	10	12	Total
Never	93.2	94.3	96.1	96.4	94.8
10 or younger	3.0	1.0	1.0	0.2	1.
11	2.9	1.0	0.0	0.3	
12	0.8	0.7	0.0	0.2	
13	0.1	2.1	0.6	0.3	
14	0.0	0.9	0.8	0.8	
15	0.0	0.0	1.4	0.3	
16	0.0	0.0	0.1	0.7	
17 or older	0.0	0.0	0.0	0.8	
N of Valid	836	899	714	604	
N of Miss	13	9	0	4	

Table 78: How old were you when you first: belonged to a gang?

Table 79: How wrong do you think it is for someone your age to: take a handgun to school?

Response	6	8	10	12	Total
Very wrong	89.9	84.9	85.6	88.8	87.2
Wrong	7.9	12.7	10.7	7.4	9.8
A little bit wrong	1.7	2.1	2.7	2.3	2.
Not wrong at all	0.6	0.3	1.1	1.5	
N of Valid	840	901	713	605	
N of Miss	9	7	1	3	

Table 80: How wrong do you think it is for someone your age to: steal anything worth more than \$5?

Response	6	8	10	12	Total
Very wrong	64.8	54.4	50.6	55.7	56.6
Wrong	27.0	32.0	36.0	32.2	31.6
A little bit wrong	6.9	12.0	10.4	10.6	9.9
Not wrong at all	1.3	1.7	2.9	1.5	1.8
N of Valid	840	895	713	605	3053
N of Miss	9	13	1	3	26

Response	6	8	10	12	Total
Very wrong	49.1	31.2	26.2	28.1	34.3
Wrong	31.5	34.6	34.3	33.9	33.6
A little bit wrong	14.3	26.3	30.8	30.6	24.9
Not wrong at all	5.1	7.9	8.7	7.3	7.2
N of Valid	835	898	714	604	3051
N of Miss	14	10	0	4	28

Table 81: How wrong do you think it is for someone your age to: pick a fight with someone?

Table 82: How wrong do you think it is for someone your age to: attack someone with the idea of seriously hurting them?

Response	6	8	10	12	Total
Very wrong	77.5	61.2	54.0	54.9	62.7
Wrong	15.6	23.1	27.1	28.7	23.1
A little bit wrong	4.7	12.5	14.3	11.9	10.7
Not wrong at all	2.3	3.2	4.6	4.5	3.5
N of Valid	836	899	713	603	3051
N of Miss	13	9	1	5	28

Table 83: How wrong do you think it is for someone your age to: stay away from school all day when their parents think they are at school?

Response	6	8	10	12	Total
Very wrong	76.1	54.5	37.1	30.7	51.7
Wrong	17.3	26.8	36.1	34.4	27.9
A little bit wrong	5.1	13.4	19.4	28.4	15.5
Not wrong at all	1.4	5.3	7.4	6.5	5.0
N of Valid	838	898	712	602	3050
N of Miss	11	10	2	6	29

Table 84: How wrong do you think it is for someone your age to: drink beer, wine or hard liquor (for example, vodka, whiskey, or gin) regularly?

Response	6	8	10	12	Total	
Very wrong	84.0	59.1	38.3	26.8	54.7	
Wrong	10.9	18.9	21.7	23.8	18.3	
A little bit wrong	3.5	13.3	25.7	31.8	17.2	
Not wrong at all	1.7	8.7	14.3	17.5	9.8	
N of Valid	838	900	711	604	3053	
N of Miss	11	8	3	4	26	

Table 85: How wrong do you think it is for someone your age to: smoke cigarettes?

Response	6	8	10	12	Total	
Very wrong	85.3	62.0	40.0	26.9	56.3	
Wrong	9.4	18.4	24.9	27.1	19.1	
A little bit wrong	4.1	12.1	19.8	22.3	13.7	
Not wrong at all	1.2	7.6	15.3	23.6	10.8	
N of Valid	839	899	712	605	3055	
N of Miss	10	9	2	3	24	

Table 86: How wrong do you think it is for someone your age to: smoke marijuana?

Response	6	8	10	12	Total
Very wrong	94.3	78.8	61.4	53.8	74.0
Wrong	3.3	10.5	15.6	16.6	10.9
A little bit wrong	1.4	6.5	11.9	13.6	7.8
Not wrong at all	1.0	4.1	11.1	16.1	7.2
N of Valid	838	901	712	604	3055
N of Miss	11	7	2	4	24

Response	6	8	10	12	Total
Very wrong	96.5	91.3	87.1	85.8	90.7
Wrong	2.0	6.0	8.4	8.6	6.0
A little bit wrong	1.0	2.0	2.2	3.8	2.1
Not wrong at all	0.5	0.7	2.2	1.8	1
N of Valid	835	899	712	605	30
N of Miss	14	9	2	3	

Table 87: How wrong do you think it is for someone your age to: use LSD, cocaine, amphetamines or another illegal drug?

Table 88: At school during the past 12 months, did you receive help from the resource teacher, speech therapist or other special education teacher?

Response	6	8	10	12	Total
No	82.7	90.1	89.2	90.1	87.9
Yes	17.3	9.9	10.8	9.9	12
N of Valid	751	812	667	567	
N of Miss	98	96	47	41	

Table 89: How many times have you done the following things? done what feels good no matter what.

Response	6	8	10	12	Total	
Never	37.7	27.2	21.4	20.4	27.3	
I've done it, but not in the past year	17.9	13.5	14.0	12.7	14.6	
Less than once a month	8.4	12.9	16.5	14.0	12.8	
About once a month	5.3	10.2	11.6	14.2	10.0	
2 or 3 times a month	10.7	13.4	12.8	12.7	12.4	
Once a week or more	20.0	22.9	23.7	25.9	22.9	
N of Valid	811	875	709	598	2993	
N of Miss	38	33	5	10	86	

Response	6	8	10	12	Total
Never	59.6	40.9	32.1	35.1	42.8
I've done it, but not in the past year	21.8	27.4	26.2	26.6	25.4
Less than once a month	5.8	11.8	17.6	16.3	12.4
About once a month	4.3	8.0	9.6	8.7	7.5
2 or 3 times a month	4.1	6.1	8.0	7.3	6.2
Once a week or more	4.4	5.7	6.6	6.0	5.6
N of Valid	832	887	711	601	3031
N of Miss	17	21	3	7	48

Table 90: How many times have you done the following things? done something dangerous because someone dared you to do it.

Table 91: How many times have you done the following things? done crazy things even if they are a little dangerous.

Response	6	8	10	12	Total	
Never	39.8	28.1	18.7	19.0	27.3	
I've done it, but not in the past year	29.3	25.4	22.2	23.5	25.3	
Less than once a month	9.6	12.7	17.6	16.6	13.8	
About once a month	5.7	10.0	13.1	13.8	10.3	
2 or 3 times a month	4.2	9.7	12.4	15.1	9.9	
Once a week or more	11.5	14.1	16.0	12.0	13.4	
N of Valid	837	887	711	601	3036	
N of Miss	12	21	3	7	43	

Response	6	8	10	12	Total
Never	92.0	87.8	87.7	91.2	89.6
1 to 2 times	6.7	9.6	9.8	6.3	8.2
3 to 5 times	1.1	2.5	1.7	1.7	1.7
6 to 9 times	0.2	0.0	0.3	0.5	0.2
10 to 19 times	0.0	0.0	0.3	0.2	0.1
20 to 29 times	0.0	0.1	0.3	0.0	0.1
30 to 39 times	0.0	0.0	0.0	0.0	0.0
40+ times	0.0	0.0	0.0	0.2	0.0
N of Valid	839	896	713	603	3051
N of Miss	10	12	1	5	2

Table 92: How many times in the past year (12 months) have you: been suspended from school?

Response	6	8	10	12	Total
Never	94.7	94.3	93.5	91.0	93.6
1 to 2 times	2.7	2.8	2.7	2.8	2.8
3 to 5 times	0.8	0.8	1.3	1.7	1.1
6 to 9 times	0.5	0.9	0.6	1.2	0.8
10 to 19 times	0.4	0.1	0.3	1.3	0.5
20 to 29 times	0.2	0.2	0.6	0.3	0.3
30 to 39 times	0.1	0.1	0.0	0.0	0.
40+ times	0.5	0.8	1.1	1.7	1
N of Valid	837	894	713	603	30
N of Miss	12	14	1	5	3

Table 93: How many times in the past year (12 months) have you: carried a handgun?

Response	6	8	10	12	Total
Never	99.5	98.8	95.2	91.2	96.6
1 to 2 times	0.2	0.7	1.8	2.7	1.2
3 to 5 times	0.2	0.2	0.6	1.2	0.5
6 to 9 times	0.0	0.2	0.6	1.2	0.4
10 to 19 times	0.0	0.1	0.4	0.7	0.3
20 to 29 times	0.0	0.0	0.4	1.2	0.3
30 to 39 times	0.0	0.0	0.3	0.0	0.1
40+ times	0.0	0.0	0.7	2.0	0.6
N of Valid	834	887	710	599	3030
N of Miss	15	21	4	9	49

Table 94: How many times in the past year (12 months) have you: sold illegal drugs?

Table 95: How many times in the past yea	r (12 months) have you: stolen or tried to steal	a motor vehicle such as a car or motorcycle?
, , , , , , , , , , , , , , , , , , ,		5

Response	6	8	10	12	Total
Never	98.5	97.2	96.9	97.7	97.6
1 to 2 times	0.8	1.9	2.7	0.8	1.6
3 to 5 times	0.4	0.6	0.1	0.3	0.4
6 to 9 times	0.2	0.1	0.3	0.2	0.2
10 to 19 times	0.0	0.0	0.0	0.2	0.0
20 to 29 times	0.0	0.0	0.0	0.0	0.0
30 to 39 times	0.0	0.0	0.0	0.0	0.0
40+ times	0.1	0.2	0.0	0.8	0.3
N of Valid	840	893	714	601	3048
N of Miss	9	15	0	7	31

Response	6	8	10	12	Total	
Never 23	3.8	21.7	18.7	15.6	20.4	
1 to 2 times 27	7.4	22.8	15.6	11.1	20.1	
3 to 5 times 15	5.9	14.8	14.6	12.0	14.5	
6 to 9 times 8	3.9	8.1	9.7	9.2	8.9	
10 to 19 times 8	3.4	7.6	11.9	11.1	9.5	
20 to 29 times 2	2.6	3.1	5.8	7.8	4.5	
30 to 39 times 1	L.6	2.2	2.4	1.8	2.0	
40+ times 11	L.4	19.6	21.5	31.3	20.1	
N of Valid 83	35	891	713	601	3040	
N of Miss	14	17	1	7	39	

Table 96: How many times in the past year (12 months) have you: participated in clubs, organizations or activities at school?

Response	6	8	10	12	Total
Never	98.2	94.5	92.6	94.0	95.0
1 to 2 times	1.6	4.4	5.2	4.8	3.9
3 to 5 times	0.2	0.6	1.1	0.8	0
6 to 9 times	0.0	0.4	0.4	0.0	
10 to 19 times	0.0	0.0	0.3	0.0	
20 to 29 times	0.0	0.0	0.0	0.0	
30 to 39 times	0.0	0.0	0.0	0.0	
40+ times	0.0	0.1	0.4	0.3	
N of Valid	836	893	714	602	
N of Miss	13	15	0	6	

Table 97: How many times in the past year (12 months) have you: been arrested?

Response	6	8	10	12	Total
Never	23.0	31.4	28.8	28.4	27.9
1 to 2 times	31.8	24.0	20.8	19.7	24.5
3 to 5 times	16.5	16.2	15.8	15.2	16.0
6 to 9 times	10.6	9.3	11.9	11.2	10.7
10 to 19 times	6.9	7.4	9.3	10.5	8.3
20 to 29 times	2.7	4.0	5.9	6.0	4.5
30 to 39 times	1.2	2.0	2.2	2.0	1.8
40+ times	7.2	5.6	5.3	6.9	6.2
N of Valid	829	891	713	598	3031
N of Miss	20	17	1	10	48

Table 98: How many times in the past year (12 months) have you: done extra work on your own for school?

	Table 99: How many time	es in the past year (12 m	nonths) have you: a	attacked someone with t	the idea of seriously hurting them?
--	-------------------------	---------------------------	---------------------	-------------------------	-------------------------------------

Response	6	8	10	12	Total
Never	84.6	82.4	81.6	85.6	83.4
1 to 2 times	9.4	12.2	11.9	8.6	10.7
3 to 5 times	2.5	2.4	3.1	3.3	2
6 to 9 times	1.3	0.9	1.1	0.7	1
10 to 19 times	1.0	1.0	1.1	0.3	
20 to 29 times	0.2	0.2	0.3	0.3	
30 to 39 times	0.1	0.1	0.1	0.0	
40+ times	0.8	0.8	0.7	1.2	
N of Valid	836	892	713	603	
N of Miss	13	16	1	5	

Response	6	8	10	12	Total
Never	97.1	90.9	84.6	81.8	89.3
1 to 2 times	2.4	5.0	7.0	7.5	5.3
3 to 5 times	0.2	1.8	3.5	2.3	1.9
6 to 9 times	0.1	0.6	1.0	2.2	0.9
10 to 19 times	0.0	0.8	1.3	2.3	1.0
20 to 29 times	0.0	0.1	0.1	0.5	0.2
30 to 39 times	0.0	0.1	0.7	0.2	0.2
40+ times	0.1	0.7	1.8	3.3	1.3
N of Valid	836	892	712	603	3043
N of Miss	13	16	2	5	3

Table 100: How many times in the past year (12 months) have you: been drunk or high at school?

Response	6	8	10	12	Total	
Never	47.6	61.7	52.9	42.9	52.0	
1 to 2 times	26.7	18.1	19.8	20.9	21.4	
3 to 5 times	10.0	8.6	11.6	13.6	10.7	
6 to 9 times	7.0	4.7	5.6	7.3	6.1	
10 to 19 times	3.2	2.8	5.2	7.3	4.4	
20 to 29 times	1.4	1.6	2.2	4.8	2.3	

1.2

2.2

604

4

0.1

4.0

832

17

0.8

1.7

891

17

1.1

1.5

713

1

0.8

2.4

39

3040

Table 101: How many times in the past year (12 months) have you: volunteered to do community service?

_

30 to 39 times

40+ times

N of Valid

N of Miss

Response	6	8	10	12	Total
Never	99.3	99.9	99.2	98.3	99.2
1 to 2 times	0.5	0.0	0.4	0.7	0.4
3 to 5 times	0.1	0.0	0.1	0.2	0.1
6 to 9 times	0.0	0.0	0.0	0.0	0.0
10 to 19 times	0.0	0.0	0.1	0.2	0.1
20 to 29 times	0.0	0.0	0.0	0.0	0.0
30 to 39 times	0.0	0.0	0.0	0.0	0.0
40+ times	0.1	0.1	0.1	0.7	0.2
N of Valid	835	893	712	603	3043
N of Miss	14	15	2	5	36

Table 102: How many times in the past year (12 months) have you: taken a handgun to school?

Table 103: Are you currently on probation, or assigned a probation officer with Juvenile Court?

Response	6	8	10	12	Total
No	98.8	97.1	96.1	96.7	97.2
Yes	1.2	2.9	3.9	3.3	2
N of Valid	826	887	713	603	(·)
N of Miss	23	21	1	5	

Table 104: Have you ever belonged to a gang?

Response	6	8	10	12	Total
No	88.6	89.9	93.8	93.9	91.3
No, but would like to	2.2	2.8	1.4	1.8	2.1
Yes, in the past	6.0	4.7	2.2	3.0	4.1
Yes, belong now	2.6	2.2	2.2	1.3	2.
Yes, but would like to get out	0.6	0.3	0.3	0.0	0
N of Valid	835	890	713	603	(1)
N of Miss	14	18	1	5	

Table 105: If you have ever belonged to a gang, did that gang have a name?

Response	6	8	10	12	Total
No	8.9	5.8	5.8	9.7	7.4
Yes	6.6	5.6	5.4	4.2	5.5
I have never belonged to a gang	84.4	88.6	88.9	86.1	87.0
N of Valid	829	880	709	595	3013
N of Miss	20	28	5	13	66

Table 106: You're looking at CD's in a music store with a friend. You look up and see her slip a CD under her coat. She smiles and says 'Which one do you want? Go ahead, take it while nobody's around.' There is nobody in sight, no employees and no other customers. What would you do now?

Response	6	8	10	12	Total	
Ignore her	12.0	17.6	21.0	25.0	18.3	
Grab a CD and leave the store	3.7	9.4	12.8	11.2	9.0	
Tell her to put the CD back	60.4	41.9	33.2	31.8	42.9	
Act like it is a joke, and ask her to put	23.9	31.0	33.1	32.0	29.7	
the CD back						
N of Valid	828	880	711	600	3019	
N of Miss	21	28	3	8	60	

Table 107: You are visiting another part of town, and you don't know any of the people your age there. You are walking down the street, and some teenager you don't know is walking toward you. He is about your size, and as he is about to pass you, he deliberately bumps into you and you almost lose your balance. What would you say or do?

Response	6	8	10	12	Total	
Push the person back	12.3	15.5	15.1	11.6	13.8	
Say 'Excuse me' and keep on walking	51.5	41.8	48.1	51.9	47.9	
Say 'Watch where you are going' and	28.6	28.3	22.6	21.8	25.7	
keep on walking						
Swear at the person and walk away	7.6	14.4	14.2	14.6	12.5	
N of Valid	826	876	709	595	3006	
N of Miss	23	32	5	13	73	

Table 108: You are at a party at someone's house, and one of your friends offers you a drink containing alcohol. What would you say or do?

Response	6	8	10	12	Total	
Drink it	7.1	25.9	41.0	52.1	29.5	
Tell your friend, 'No thanks, I don't drink'	49.2	33.0	26.1	17.5	32.7	
and suggest that you and your friend go and do something else						
Just say, 'No thanks' and walk away	26.2	26.9	26.1	26.0	26.3	
Make up a good excuse, tell your friend you had something else to do, and leave	17.5	14.2	6.9	4.5	11.5	
N of Valid	829	878	710	601	3018	
N of Miss	20	30	4	7	61	

Table 109: It's 8:00 on a weeknight and you are about to go over to a friend's home when your mother asks you where you are going. You say 'Oh, just going to go hang out with some friends.' She says, 'No, you'll just get into trouble if you go out. Stay home tonight.' What would you do now?

Response	6	8	10	12	Total
Leave the house anyway	5.5	6.4	6.8	6.9	6.3
Explain what you are going to do with	61.0	64.4	72.4	78.1	68.1
your friends, tell her when you will get					
home, and ask if you can go out					
Not say anything and start watching TV	27.9	17.8	8.2	7.4	16.2
Get into an argument with her	5.6	11.4	12.6	7.7	9.3
N of Valid	823	871	706	597	2997
N of Miss	26	37	8	11	82

Table 110: How often do you attend religious services or activities?

Response	6	8	10	12	Total	
Never	13.6	13.0	12.3	17.5	13.9	
Rarely	20.1	18.0	22.5	27.5	21.5	
1-2 Times a Month	10.8	12.4	15.1	15.1	13.1	
About Once a Week or More	55.6	56.7	50.1	39.9	51.5	
N of Valid	817	880	710	601	3008	
N of Miss	32	28	4	7	71	

Table 111: I do the opposite of what people tell me, just to get them mad.

Response	6	8	10	12	Total
Very False	48.9	35.9	35.3	44.3	41.0
Somewhat False	28.7	32.4	33.0	29.0	30.8
Somewhat True	19.5	27.2	27.4	24.5	24.6
Very True	2.9	4.5	4.4	2.2	3.6
N of Valid	826	880	709	600	3015
N of Miss	23	28	5	8	64

Table 112: I like to see how much I can get away with.

Response	6	8	10	12	Total
Very False	53.9	37.2	29.0	33.6	39.2
Somewhat False	24.0	28.1	29.4	26.3	26.9
Somewhat True	17.4	25.5	30.4	32.6	25.8
Very True	4.7	9.2	11.1	7.5	8.1
N of Valid	829	879	710	598	3016
N of Miss	20	29	4	10	63

Table 113: I ignore rules that get in my way.

Response	6	8	10	12	Total
Very False	59.4	42.4	34.3	37.1	44.1
Somewhat False	24.1	30.0	32.3	33.1	29.5
Somewhat True	13.6	23.1	26.9	25.5	21.8
Very True	2.9	4.5	6.5	4.4	4.5
N of Valid	825	872	706	593	2996
N of Miss	24	36	8	15	83

Table 114: I think sometimes it's okay to cheat at school.

Response	6	8	10	12	Total
NO!	66.9	34.5	17.8	16.1	35.8
no	24.3	37.5	38.3	35.4	33.7
yes	7.8	23.5	36.6	40.6	25.7
YES!	1.0	4.4	7.3	7.8	4.8
N of Valid	831	879	708	601	3019
N of Miss	18	29	6	7	60

Table 115: It is important to think before you act.

Response	6	8	10	12	Total
NO!	1.6	2.6	1.7	0.8	1.8
no	4.0	8.5	4.8	3.8	5.5
yes	28.8	43.1	48.3	49.7	41.7
YES!	65.7	45.7	45.2	45.6	51.1
N of Valid	831	879	708	599	3017
N of Miss	18	29	6	9	62

Table 116: Sometimes I think that life is not worth it.

Response	6	8	10	12	Total
NO!	54.1	43.9	40.6	38.9	44.9
no	21.8	21.1	28.1	30.7	24.9
yes	18.7	23.7	22.1	24.3	22.1
YES!	5.4	11.4	9.2	6.2	8.2
N of Valid	820	871	705	597	2993
N of Miss	29	37	9	11	86

Table 117: At times I think I am no good at all.

Response	6	8	10	12	Total
NO!	32.4	28.6	28.3	26.3	29.1
no	22.6	26.5	27.9	29.3	26.3
yes	34.1	31.4	32.9	36.2	33.4
YES!	10.9	13.5	10.9	8.2	11.1
N of Valid	824	874	706	600	3004
N of Miss	25	34	8	8	75

Table 118: All in all, I am inclined to think that I am a failure.

Response	6	8	10	12	Total
NO!	50.9	45.2	43.0	44.5	46.1
no	30.1	31.6	36.7	38.3	33.7
yes	14.7	15.1	15.0	13.3	14.6
YES!	4.3	8.1	5.2	4.0	5.6
N of Valid	817	866	705	596	2984
N of Miss	32	42	9	12	95

Table 119: In the past year, have you felt depressed or sad MOST days, even if you felt okay sometimes?

Response	6	8	10	12	Total
NO!	27.9	32.8	28.9	29.4	29.9
no	26.1	25.2	28.5	29.9	27.2
yes	32.6	24.2	28.9	28.1	28.4
YES!	13.5	17.8	13.7	12.5	14.6
N of Valid	825	876	709	598	3008
N of Miss	24	32	5	10	71

Table 120: It is all right to beat up people if they start the fight.

Response	6	8	10	12	Total	
NO!	52.2	27.0	23.3	24.0	32.5	
no	20.9	23.1	20.5	22.7	21.8	
yes	16.7	25.3	31.1	30.2	25.3	
YES!	10.3	24.6	25.0	23.0	20.5	
N of Valid	828	878	707	599	3012	
N of Miss	21	30	7	9	67	

Table 121: I think it is okay to take something without asking if you can get away with it.

Response	6	8	10	12	Total
NO!	77.2	56.1	49.9	50.5	59.3
no	18.6	34.6	38.6	39.1	32.0
yes	3.3	7.3	9.3	8.4	6.9
YES!	1.0	1.9	2.3	2.0	1.
N of Valid	823	875	708	596	3
N of Miss	26	33	6	12	

Table 122: Sometimes we don't know what we will do as adults, but we may have an idea. Please answer how true these statements may be for you. WHEN I AM AN ADULT I WILL: smoke cigarettes.

Response	6	8	10	12	Total
NO!	80.4	66.9	62.1	55.8	67.3
no	16.1	19.9	21.0	26.1	20.4
yes	2.9	9.0	12.0	12.1	8.6
YES!	0.6	4.1	4.9	6.0	3.7
N of Valid	825	874	710	597	3006
N of Miss	24	34	4	11	73

Table 123: Sometimes we don't know what we will do as adults, but we may have an idea. Please answer how true these statements may be for you. WHEN I AM AN ADULT I WILL: drink beer, wine, or liquor.

Response	6	8	10	12	Total	
NO!	57.6	36.1	27.2	17.4	36.2	
no	21.1	22.6	18.1	18.0	20.2	
yes	18.5	33.0	37.9	45.5	32.7	
YES!	2.8	8.3	16.8	19.1	10.9	
N of Valid	823	872	709	596	3000	
N of Miss	26	36	5	12	79	

Table 124: Sometimes we don't know what we will do as adults, but we may have an idea. Please answer how true these statements may be for you. WHEN I AM AN ADULT I WILL: smoke marijuana.

Response 6	8	10	12	Total	
NO! 90.9	80.0	71.8	65.4	78.1	
no 7.9	14.0	17.6	19.7	14.3	
yes 0.9	3.7	5.6	9.1	4.4	
YES! 0.4	2.3	4.9	5.9	3.1	
N of Valid 822	871	709	595	2997	
N of Miss 27	37	5	13	82	

Table 125: Sometimes we don't know what we will do as adults, but we may have an idea. Please answer how true these statements may be for you. WHEN I AM AN ADULT I WILL: use LSD, cocaine, amphetamines or another illegal drug.

Response	6	8	10	12	Total
NO!	93.1	90.1	89.2	89.3	90.5
no	6.8	8.7	9.0	8.0	8.1
yes	0.0	0.7	1.0	1.8	0
YES!	0.1	0.6	0.8	0.8	
N of Valid	825	876	710	597	
N of Miss	24	32	4	11	

Table 126: How much do you think people risk harming themselves (physically or in other ways) if they: smoked one or more packs of cigarettes per day?

Response	6	8	10	12	Total	
No risk	4.9	3.0	2.1	4.2	3.5	
Slight risk	7.2	5.7	8.6	7.4	7.1	
Moderate risk	18.7	22.4	26.1	26.8	23.1	
Great risk	69.2	68.9	63.2	61.6	66.2	
N of Valid	819	870	709	596	2994	
N of Miss	30	38	5	12	85	

Table 127: How much do you think people risk harming themselves (physically or in other ways) if they: try marijuana once or twice?

Response	6	8	10	12	Total	
No risk	7.7	11.8	22.6	29.0	16.6	
Slight risk	19.2	24.8	30.2	29.0	25.4	
Moderate risk	31.5	26.9	22.0	21.5	26.0	
Great risk	41.5	36.4	25.2	20.5	32.0	
N of Valid	821	862	703	594	2980	
N of Miss	28	46	11	14	99	

Table 128: How much do you think people risk harming themselves (physically or in other ways) if they: smoke marijuana regularly?

Response	6	8	10	12	Total	
No risk 6	6.2	6.3	7.8	13.1	8.0	
Slight risk 4	4.7	7.0	14.1	17.2	10.1	
Moderate risk 9	9.2	12.0	19.9	19.1	14.5	
Great risk 79	9.8	74.7	58.3	50.7	67.4	
N of Valid 8	302	842	690	582	2916	
N of Miss	47	66	24	26	163	

Table 129: How much do you think people risk harming themselves (physically or in other ways) if they: take one or two drinks of an alcoholic beverage (beer, wine, liquor) nearly every day?

Response	6	8	10	12	Total	
No risk	10.5	12.4	12.1	13.1	12.0	
Slight risk	22.9	26.4	31.6	29.1	27.2	
Moderate risk	30.9	32.6	30.9	33.0	31.8	
Great risk	35.7	28.6	25.3	24.7	29.0	
N of Valid	820	863	708	594	2985	
N of Miss	29	45	6	14	94	

Table 130: How much do you think people risk harming themselves (physically or in other ways) if they: have five or more drinks once or twice each weekend?

Response	6	8	10	12	Total
No risk	7.3	6.8	7.1	11.4	7.9
Slight risk	11.4	17.2	20.2	20.8	17.0
Moderate risk	26.1	28.0	30.7	28.7	28.3
Great risk	55.2	48.0	42.0	39.1	46.8
N of Valid	823	868	709	596	2996
N of Miss	26	40	5	12	83

Table 131: On how many occasions have you had alcoholic beverages (beer, wine or hard liquor) to drink in your lifetime - more than just a few sips?

Response 6	8	10	12	Total
0 78.1	58.7	37.1	25.4	52.4
1-2 13.0	13.3	16.5	13.4	14.0
3-5 5.2	9.8	11.1	10.4	9.0
6-9 1.4	6.2	7.6	8.4	5.6
10-19 0.6	5.2	9.0	10.3	5.8
20-39 0.5	3.2	6.6	8.9	4.4
40+ 1.1	3.6	12.1	23.2	8.8
N of Valid 828	878	711	595	3012
N of Miss 21	30	3	13	67

Response	6	8	10	12	Total
0	95.5	83.3	67.8	57.5	77.9
1-2	3.1	9.4	17.7	18.5	11.4
3-5	0.2	3.4	6.9	10.5	4.8
6-9	0.4	1.8	3.9	5.7	2.7
10-19	0.5	1.4	2.3	4.2	1.9
20-39	0.0	0.2	0.7	1.3	0.5
40+	0.2	0.5	0.7	2.2	0.8
N of Valid	827	876	711	593	300
N of Miss	22	32	3	15	

Table 132: On how many occasions have you had beer, wine or hard liquor to drink during the past 30 days?

Response	6	8	10	12	Total
0	98.8	89.5	73.7	64.5	83.4
1-2	0.9	4.2	8.5	9.4	5.3
3-5	0.2	1.5	2.7	5.4	2.2
6-9	0.0	1.7	3.1	2.2	1.7
10-19	0.0	1.0	2.4	3.0	1.5
20-39	0.0	0.5	2.8	3.0	1.4
40+	0.1	1.6	6.8	12.4	4.6
N of Valid	822	875	708	595	3000
N of Miss	27	33	6	13	79

Table 133: On how many occasions have you used marijuana (grass, pot) or hashish (hash, hash oil) in your lifetime?

Response	6	8	10	12	Total
0	99.5	96.5	88.6	85.1	93.2
1-2	0.2	1.8	4.8	2.9	2.3
3-5	0.1	0.7	1.7	2.7	1.2
6-9	0.0	0.2	1.7	1.7	0.8
10-19	0.0	0.3	1.0	1.8	0.7
20-39	0.0	0.3	0.7	0.8	0.4
40+	0.1	0.1	1.6	5.0	1.4
N of Valid	825	878	709	596	3008
N of Miss	24	30	5	12	71

Table 134: On how many occasions have you used marijuana (grass, pot) or hashish (hash, hash oil) during the past 30 days?

Response	6	8	10	12	Total
0	99.5	99.1	96.3	95.1	97.8
1-2	0.4	0.6	2.3	1.2	1.0
3-5	0.0	0.2	1.0	1.8	0.7
6-9	0.1	0.0	0.3	0.7	0.2
10-19	0.0	0.0	0.0	0.5	0.1
20-39	0.0	0.0	0.0	0.3	0.1
40+	0.0	0.1	0.1	0.3	0.1
N of Valid	822	878	711	597	3008
N of Miss	27	30	3	11	71

Table 135: On how many occasions have you used LSD or other psychedelics in your lifetime?

Response	6	8	10	12	Total
0	99.9	99.8	99.9	98.5	99.6
1-2	0.1	0.1	0.1	1.2	0.3
3-5	0.0	0.0	0.0	0.0	0.0
6-9	0.0	0.0	0.0	0.0	0.0
10-19	0.0	0.1	0.0	0.3	0.1
20-39	0.0	0.0	0.0	0.0	0.0
40+	0.0	0.0	0.0	0.0	0.0
N of Valid	821	879	710	597	3007
N of Miss	28	29	4	11	72

Table 136: On how many occasions have you used LSD or other psychedelics during the past 30 days?

Table 137: On how many occasions have you used cocaine or crack in your lifetime?

Response	6	8	10	12	Total
0	99.4	98.3	96.9	95.5	97.7
1-2	0.4	1.1	1.6	2.0	1.2
3-5	0.1	0.2	0.7	0.5	0.4
6-9	0.0	0.0	0.1	1.2	0.3
10-19	0.1	0.0	0.4	0.2	0.2
20-39	0.0	0.3	0.0	0.0	0.1
40+	0.0	0.0	0.3	0.7	0.2
N of Valid	824	879	709	597	3009
N of Miss	25	29	5	11	70

Response	6	8	10	12	Total
0	99.9	99.2	99.9	98.8	99.5
1-2	0.0	0.5	0.1	0.3	0.2
3-5	0.1	0.2	0.0	0.5	0.2
6-9	0.0	0.0	0.0	0.0	0.0
10-19	0.0	0.1	0.0	0.2	0.1
20-39	0.0	0.0	0.0	0.0	0.0
40+	0.0	0.0	0.0	0.2	0.0
N of Valid	822	877	710	597	3006
N of Miss	27	31	4	11	73

Table 138: On how many occasions have you used cocaine or crack during the past 30 days?

Table 139: On how many occasions have you sniffed glue, breathed the contents of an aerosol spray can, or inhaled other gases or sprays, in order to get high in your lifetime?

Response	6	8	10	12	Total
0	88.8	81.9	84.5	85.1	85.1
1-2	6.7	9.5	8.2	7.4	
3-5	2.7	3.6	3.2	3.4	
6-9	0.6	1.5	1.7	1.7	
10-19	0.4	1.6	0.8	0.5	
20-39	0.1	0.7	0.6	0.7	
40+	0.7	1.1	1.0	1.3	
N of Valid	825	880	710	596	
N of Miss	24	28	4	12	

Response	6	8	10	12	Total	
0	94.9	92.5	95.6	96.8	94.8	
1-2	3.5	4.8	3.1	2.3	3.6	
3-5	0.8	1.4	0.4	0.3	0.8	
6-9	0.1	0.8	0.1	0.3	0.4	
10-19	0.2	0.5	0.1	0.0	0.2	
20-39	0.1	0.0	0.0	0.2	0.1	
40+	0.2	0.1	0.6	0.0	0.2	
N of Valid	824	879	710	597	3010	
N of Miss	25	29	4	11	69	

Table 140: On how many occasions have you sniffed glue, breathed the contents of an aerosol spray can, or inhaled other gases or sprays, in order to get high during the past 30 days?

Table 141: On how many occasions have you used phenoxydine (pox, px, breeze) in your lifetime?

Response	6	8	10	12	Total
0	100.0	100.0	100.0	100.0	100.0
1-2	0.0	0.0	0.0	0.0	0.0
3-5	0.0	0.0	0.0	0.0	0.0
6-9	0.0	0.0	0.0	0.0	0.0
10-19	0.0	0.0	0.0	0.0	0.0
20-39	0.0	0.0	0.0	0.0	0.0
40+	0.0	0.0	0.0	0.0	0.0
N of Valid	817	878	709	597	3001
N of Miss	32	30	5	11	78

Response	6	8	10	12	Total
0	100.0	100.0	100.0	100.0	100.0
1-2	0.0	0.0	0.0	0.0	0.0
3-5	0.0	0.0	0.0	0.0	0.
6-9	0.0	0.0	0.0	0.0	0.
10-19	0.0	0.0	0.0	0.0	0.
20-39	0.0	0.0	0.0	0.0	(
40+	0.0	0.0	0.0	0.0	
N of Valid	816	877	708	595	
N of Miss	33	31	6	13	

Table 142: On how many occasions have you used phenoxydine (pox, px, breeze) during the past 30 days?

Table 143: On how many occasions have you used sedatives (tranquilizers, such as Valium or Xanax, barbiturates, or sleeping pills) without a doctor telling you to take them, in your lifetime?

Response	6	8	10	12	Total
0	94.4	88.7	78.6	79.0	85.9
1-2	3.0	5.7	7.0	6.1	5.4
3-5	1.5	1.9	3.7	4.0	2.6
6-9	0.2	1.3	2.5	2.4	1.5
10-19	0.4	0.9	3.2	2.7	1.
20-39	0.2	0.9	2.1	1.8	1
40+	0.2	0.6	2.8	4.0	
N of Valid	821	877	710	595	
N of Miss	28	31	4	13	

Response	6	8	10	12	Total
0	97.7	94.2	90.8	90.9	93.7
1-2	1.5	3.5	5.5	3.0	3.3
3-5	0.4	1.3	1.5	2.2	1.3
6-9	0.1	0.3	1.3	1.5	0.7
10-19	0.1	0.2	0.4	1.8	0.6
20-39	0.2	0.1	0.3	0.3	0.
40+	0.0	0.3	0.1	0.2	0
N of Valid	821	880	710	595	3
N of Miss	28	28	4	13	

Table 144: On how many occasions have you used sedatives (tranquilizers, such as Valium or Xanax, barbiturates, or sleeping pills) without a doctor telling you to take them, during the past 30 days?

Response	6	8	10	12	Total
0	99.5	98.2	96.8	96.5	97.9
1-2	0.2	1.3	2.0	1.7	1
3-5	0.1	0.2	0.3	0.2	
6-9	0.0	0.0	0.3	0.0	
10-19	0.0	0.0	0.6	0.5	
20-39	0.0	0.1	0.1	0.0	
40+	0.1	0.2	0.0	1.2	
N of Valid	819	878	708	593	
N of Miss	30	30	6	15	

Table 145: On how many occasions have you used Methamphetamines (meth, speed, crank, crystal meth) in your lifetime?

Response	6	8	10	12	Total
0	99.6	99.1	99.3	98.8	99.2
1-2	0.2	0.7	0.4	0.5	0.5
3-5	0.1	0.0	0.3	0.2	0.1
6-9	0.0	0.1	0.0	0.2	0.1
10-19	0.0	0.0	0.0	0.3	0.1
20-39	0.0	0.0	0.0	0.0	0.0
40+	0.0	0.1	0.0	0.0	0.
N of Valid	819	880	710	594	300
N of Miss	30	28	4	14	-

Table 146: On how many occasions have you used Methamphetamines (meth, speed, crank, crystal meth) in the past 30 days?

Table 147: On how many occasions have you used stimulants, other than Methamphetamines (such as amphetamines, Ritalin or Dexedrine) without a doctor telling you to take them, in your lifetime?

Response	6	8	10	12	Total
0	99.5	98.0	94.6	92.6	96.5
1-2	0.4	1.4	2.7	1.7	1.
3-5	0.0	0.3	0.8	1.2	
6-9	0.0	0.1	0.6	1.8	
10-19	0.0	0.0	0.3	0.7	
20-39	0.0	0.2	0.3	0.3	
40+	0.1	0.0	0.7	1.7	
N of Valid	821	879	709	596	
N of Miss	28	29	5	12	

Response	6	8	10	12	Total	
0	99.9	99.7	98.5	97.3	99.0	
1-2	0.0	0.2	1.0	1.8	0.7	
3-5	0.0	0.0	0.0	0.3	0.1	
6-9	0.1	0.0	0.0	0.2	0.1	
10-19	0.0	0.1	0.3	0.0	0.1	
20-39	0.0	0.0	0.1	0.3	0.1	
40+	0.0	0.0	0.1	0.0	0.0	
N of Valid	821	880	710	596	3007	
N of Miss	28	28	4	12	72	

Table 148: On how many occasions have you used stimulants, other than Methamphetamines (such as amphetamines, Ritalin or Dexedrine) without a doctor telling you to take them, during the past 30 days?

Table 149: On how many occasions have you used heroin or other opiates in your lifetime?

Response	6	8	10	12	Total
0	99.8	99.1	98.5	96.6	98.6
1-2	0.2	0.6	0.6	1.5	0.7
3-5	0.0	0.0	0.3	0.3	0.1
6-9	0.0	0.1	0.1	0.2	0.1
10-19	0.0	0.1	0.0	0.5	0.1
20-39	0.0	0.1	0.1	0.0	0.
40+	0.0	0.0	0.4	0.8	0.
N of Valid	813	880	710	594	299
N of Miss	36	28	4	14	8

Response	6	8	10	12	Total
0	99.9	99.7	99.3	99.3	99.6
1-2	0.1	0.2	0.3	0.3	0.2
3-5	0.0	0.0	0.1	0.0	0.0
6-9	0.0	0.0	0.0	0.2	0.0
10-19	0.0	0.1	0.3	0.2	0.1
20-39	0.0	0.0	0.0	0.0	0.0
40+	0.0	0.0	0.0	0.0	0.
N of Valid	816	879	709	593	299
N of Miss	33	29	5	15	8

Table 150: On how many occasions have you used heroin or other opiates during the past 30 days?

Response	6	8	10	12	Total
0	99.5	98.7	95.9	96.0	97.7
1-2	0.5	0.3	2.1	1.5	1.0
3-5	0.0	0.7	1.3	1.0	0.
6-9	0.0	0.1	0.3	0.5	0.
10-19	0.0	0.0	0.1	0.2	C
20-39	0.0	0.0	0.3	0.5	
40+	0.0	0.1	0.0	0.3	
N of Valid	812	877	709	595	
N of Miss	37	31	5	13	

Table 151: On how many occasions have you used MDMA ('X', 'E', or ecstasy) in your lifetime?

Response	6	8	10	12	Total
0	100.0	99.0	98.7	98.3	99.1
1-2	0.0	0.8	1.0	1.2	C
3-5	0.0	0.0	0.3	0.3	
6-9	0.0	0.1	0.0	0.2	
10-19	0.0	0.0	0.0	0.0	
20-39	0.0	0.0	0.0	0.0	
40+	0.0	0.1	0.0	0.0	
N of Valid	809	875	708	595	
N of Miss	40	33	6	13	

Table 152: On how many occasions have you used MDMA ('X', 'E', or ecstasy) during the past 30 days?

Table 153: On how many occasions have you taken prescription drugs (such as Valium, Xanax, Ritalin, Adderall, OxyContin, Darvocet, or sleeping pills) on your own-that is, without a doctor telling you to take them in your lifetime?

Response	6	8	10	12	Total
0	94.8	88.5	77.6	76.4	85.2
1-2	3.3	5.7	8.9	6.7	(
3-5	0.7	2.3	3.5	4.2	
6-9	0.2	1.6	2.5	2.7	
10-19	0.4	0.8	2.5	3.0	
20-39	0.1	0.8	2.0	2.4	
40+	0.5	0.3	3.0	4.6	
N of Valid	820	877	709	593	
N of Miss	29	31	5	15	

Response	6	8	10	12	Total
0	98.8	94.4	91.0	89.1	93.7
1-2	0.6	3.8	4.7	5.2	3.4
3-5	0.4	1.4	2.1	2.5	1.5
6-9	0.0	0.1	1.1	1.3	0.6
10-19	0.1	0.1	0.3	1.3	0.4
20-39	0.0	0.2	0.7	0.3	0.3
40+	0.1	0.0	0.1	0.2	0.
N of Valid	821	877	709	595	3002
N of Miss	28	31	5	13	77

Table 154: On how many occasions have you taken prescription drugs (such as Valium, Xanax, Ritalin, Adderall, OxyContin, Darvocet, or sleeping pills) on your own-that is, without a doctor telling you to take them during the past 30 days?

Table 155: On how many occasions have you taken non-prescription medicines such as diet pills (for example, Dietac, Dexatrim or Prolamine), stay-awake pills (for example No-Doz, Vivarin, or Wake), or cough or cold medicines (robos, DXM, etc.) to get high in your lifetime?

Response	6	8	10	12	Total
0	95.8	93.4	88.8	87.9	91.9
1-2	2.6	2.9	4.2	4.7	3.
3-5	0.4	1.1	1.4	2.2	1
6-9	0.1	0.2	1.3	1.9	
10-19	0.4	0.6	1.8	1.3	
20-39	0.1	0.5	0.7	0.8	
40+	0.6	1.4	1.7	1.2	
N of Valid	819	875	708	593	
N of Miss	30	33	6	15	

Response	6	8	10	12	Total
0	98.2	97.1	95.4	96.5	96.9
1-2	1.1	1.0	2.0	1.3	1.3
3-5	0.4	0.7	1.1	1.0	0.8
6-9	0.0	0.6	1.0	0.3	0.5
10-19	0.0	0.3	0.3	0.2	0.2
20-39	0.2	0.0	0.1	0.5	0.2
40+	0.1	0.2	0.1	0.2	0.2
N of Valid	817	876	710	593	2996
N of Miss	32	32	4	15	83

Table 156: On how many occasions have you taken non-prescription medicines such as diet pills (for example, Dietac, Dexatrim or Prolamine), stay-awake pills (for example No-Doz, Vivarin, or Wake), or cough or cold medicines (robos, DXM, etc.) to get high during the past 30 days?

Response	6	8	10	12	Total
0	96.8	89.9	78.3	68.7	84.9
1-2	2.4	6.2	12.2	15.5	8
3-5	0.2	2.5	4.9	7.2	
6-9	0.0	0.2	2.7	3.4	
10-19	0.0	0.3	1.1	2.7	
20-39	0.1	0.0	0.3	1.0	
40+	0.4	0.8	0.4	1.5	
N of Valid	821	873	711	594	
N of Miss	28	35	3	14	

Table 157: On how many occasions have you been drunk or very high from drinking alcoholic beverages during the past 30 days?

Response	6	8	10	12	Total
None	97.1	88.6	80.1	70.4	85.3
Once	1.5	4.7	8.3	8.4	5.5
Twice	0.7	3.1	5.2	8.8	4.1
3-5 times	0.4	2.3	4.0	7.6	3.2
6-9 times	0.1	0.5	0.8	2.0	0.8
10 or more times	0.1	0.8	1.6	2.7	1.
N of Valid	807	865	708	592	297
N of Miss	42	43	6	16	107

Table 158: Think back over the last two weeks. How many times have you had five or more alcoholic drinks in a row?

Table 159: Have you ever used smokeless tobacco (chew, snuff, plug, dipping tobacco, or chewing tobacco)?

Response	6	8	10	12	Total
Never	93.7	82.5	74.4	71.1	81.3
Once or Twice	4.7	9.6	10.7	11.3	8.9
Once in a while but not regularly	0.9	4.3	6.8	6.4	4.4
Regularly in the past	0.5	1.6	3.3	3.7	2.1
Regularly now	0.2	2.0	4.8	7.4	3.3
N of Valid	805	864	707	592	2968
N of Miss	44	44	7	16	111

Table 160: How often have you taken smokeless tobacco during the past 30 days?

Response	6	8	10	12	Total
Not at all	98.1	94.4	87.3	86.2	92.1
Once or twice	1.1	2.9	5.4	3.7	3.2
Once or twice per week	0.5	0.8	1.6	1.5	1.0
Three to five times per week	0.0	0.3	0.8	1.0	0.5
About once a day	0.2	0.3	1.0	1.7	0.7
More than once a day	0.0	1.2	4.0	5.9	2.5
N of Valid	805	862	706	593	2966
N of Miss	44	46	8	15	113

Table 161: Have you ever smoked cigarettes?

Response	6	8	10	12	Total
Never	87.1	68.2	53.1	44.1	64.9
Once or Twice	9.8	15.5	19.1	17.4	15.2
Once in a while but not regularly	1.4	7.9	11.6	14.2	8.3
Regularly in the past	1.1	4.0	7.5	8.6	5.0
Regularly now	0.6	4.4	8.6	15.7	6.7
N of Valid	804	859	706	592	2961
N of Miss	45	49	8	16	118

Table 162: How freq	uently have you	smoked cigarettes	during the p	bast 30 davs?
			~~~~ ~~ ~~ ~~ ~~ ~~ ~~ ~~ ~~ ~~ ~~ ~~ ~	act co aajo.

Response	6	8	10	12	Total
Not at all	97.6	88.8	80.0	70.4	85.4
Less than one cigarette per day	1.5	5.4	9.5	11.0	6.4
One to five cigarettes per day	0.6	4.1	5.4	9.3	4.
About one-half pack per day	0.1	0.8	3.5	5.1	2
About one pack per day	0.1	0.7	1.6	2.7	1.
About one and one-half packs per day	0.0	0.2	0.0	1.2	(
Two packs or more per day	0.0	0.0	0.0	0.3	
N of Valid	805	859	705	591	2
N of Miss	44	49	9	17	

Response	6	8	10	12	Total
None	98.9	94.7	88.2	86.0	92.5
Less than 1 a day	0.5	2.9	5.8	4.1	3.2
1 a day	0.4	0.6	2.0	2.0	1.1
2-3 a day	0.1	1.2	2.3	3.7	1.7
4-6 a day	0.0	0.6	0.7	2.5	0.8
7-10 a day	0.0	0.0	0.4	1.0	0.
11 or more a day	0.1	0.1	0.6	0.7	0
N of Valid	803	860	706	592	2
N of Miss	46	48	8	16	1

Table 163: During the last month, about how many marijuana cigarettes, or the equivalent, did you smoke a day, on the average?

Table 164: If you drank alcohol (not just a sip or taste) in the past year, how did you usually get it?

Response	6	8	10	12	Total	
I did not drink alcohol in the past year	88.7	71.8	49.4	39.9	64.6	
I bought it myself with a fake ID	0.3	0.2	0.4	0.5	0.3	
I bought it myself without a fake ID	0.1	0.0	0.3	0.5	0.2	
l got it from someone l know age 21 or older	1.6	6.0	17.2	33.9	13.1	
I got it from someone I know under age 21	0.8	3.1	8.5	7.4	4.6	
I got it from my brother or sister	0.6	1.3	1.4	1.7	1.2	
I got it from home with my parents' per- mission	2.3	4.5	4.6	4.8	4.0	
l got it from home without my parents' permission	1.3	3.9	4.0	0.5	2.5	
I got it from another relative	1.4	2.0	2.7	0.9	1.8	
A stranger bought it for me	0.1	0.7	1.4	1.0	0.8	
I took it from a store or shop	0.0	0.1	0.0	0.2	0.1	
Other	2.8	6.3	9.9	8.7	6.7	
N of Valid	789	840	696	584	2909	
N of Miss	60	68	18	24	170	

Response	6	8	10	12	Total
I did not drink alcohol in the past year	89.8	71.9	50.3	40.3	65.2
at my home	4.8	11.0	11.5	9.0	9.0
at someone else's home	3.0	12.4	30.6	38.6	19.5
at an open area like a park, beach, field,	1.4	2.8	5.0	7.4	3.9
back road, woods, or a street corner					
at a sporting event or concert	0.0	0.1	0.3	0.7	0.2
at a restaurant, bar, or a nightclub	0.4	0.1	0.4	1.2	0.5
at an empty building or a construction	0.0	0.1	0.4	0.5	0.2
site					
at a hotel/motel	0.4	0.5	0.6	1.0	0.6
in a car	0.3	0.5	0.7	1.0	0.6
at school	0.0	0.6	0.1	0.2	0.2
N of Valid	774	830	684	580	2868
N of Miss	75	78	30	28	211

Table 165: If you drank alcohol (not just a sip or taste) in the past year, where did you usually drink it?

Response	6	8	10	12	Total
I did not smoke cigarettes in the past year	92.9	79.6	70.5	59.8	77.0
I bought them myself with a fake ID	0.3	0.1	0.6	0.2	0.3
I bought them myself without a fake ID	0.0	0.2	1.4	6.8	1.8
I got them from someone I know age 18 $$	0.8	5.5	11.7	19.1	8.4
or older					
I got them from someone I know under	1.7	3.9	5.0	3.8	3.5
age 18					
I got them from my brother or sister	0.5	1.1	1.2	0.3	0.8
I got them from home with my parents'	0.1	0.5	1.4	0.9	0.7
permission					
I got them from home without my par-	1.1	3.0	2.6	0.3	1.9
ents' permission					
I got them from another relative	0.1	1.4	1.4	0.3	0.9
A stranger bought them for me	0.0	0.4	0.6	0.3	0.3
I took them from a store or shop	0.0	0.5	0.0	0.0	0.1
Other	2.5	3.8	3.6	8.0	4.3
N of Valid	787	838	694	585	2904
N of Miss	62	70	20	23	175

Table 166: If you smoked cigarettes (not just a puff or drag) in the past year, how did you usually get them?

Response	6	8	10	12	Total
I did not smoke cigarettes in the past year	94.1	80.6	71.7	61.5	78.3
at my home	1.7	5.7	8.6	9.7	6.1
at someone else's home	1.9	5.1	6.0	8.8	5.2
at an open area like a park, beach, field,	1.4	6.9	7.7	8.8	6.0
back road, woods, or a street corner					
at a sporting event or concert	0.0	0.1	0.3	0.2	0.1
at a restaurant, bar, or a nightclub	0.0	0.1	0.0	0.5	0.1
at an empty building or a construction	0.1	0.4	0.3	0.9	0.4
site					
at a hotel/motel	0.1	0.2	0.0	0.0	0.1
in a car	0.6	1.0	5.0	9.4	3.5
at school	0.0	0.0	0.4	0.2	0.
N of Valid	780	828	686	577	28
N of Miss	69	80	28	31	2

Table 167: If you smoked cigarettes (not just a puff or drag) in the past year, where did you usually smoke them?

Table 168: During the past 30 days, how many times did you ride in a car or other vehicle driven by someone who had been drinking alcohol?

Response	6	8	10	12	Total
0 times	78.1	76.6	76.2	78.7	77.3
1 time	10.7	11.2	13.0	9.4	11.1
2 or 3 times	6.3	7.1	7.1	8.7	7.2
4 or 5 times	1.8	1.5	1.6	1.4	1.6
6 or more times	3.1	3.7	2.1	1.9	2.
N of Valid	794	849	705	587	29
N of Miss	55	59	9	21	14

Response	6	8	10	12	Total
I did not drive a car in the past 30 days	57.7	62.4	41.7	23.1	48.2
0 times	39.2	34.4	53.2	66.5	46.7
1 time	1.3	1.7	3.2	4.4	2.5
2 or 3 times	0.8	1.1	1.7	3.6	1.7
4 or 5 times	0.1	0.1	0.0	1.0	0.3
6 or more times	0.9	0.4	0.3	1.4	0.7
N of Valid	775	834	698	585	2892
N of Miss	74	74	16	23	187

Table 169: During the past 30 days, how many times did you drive a car or other vehicle when you had been drinking alcohol?

Table 170: How wrong would most adults (over 21) in your neighborhood think it is for kids your age: to use marijuana?

Response	6	8	10	12	Total
Very wrong	89.8	80.6	72.5	63.9	77.8
Wrong	6.8	12.4	14.1	18.0	12.4
A little bit wrong	2.6	4.7	8.6	12.1	6.6
Not wrong at all	0.8	2.2	4.9	6.0	3.2
N of Valid	793	845	701	588	2927
N of Miss	56	63	13	20	152

Table 171: How wrong would most adults (over 21) in your neighborhood think it is for kids your age: to drink alcohol?

Response	6	8	10	12	Total		
Very wrong	75.9	64.0	48.6	36.2	57.9		
Wrong	13.0	20.1	24.0	26.9	20.5		
A little bit wrong	8.7	11.7	18.4	26.9	15.6		
Not wrong at all	2.4	4.1	9.0	10.0	6.0		
N of Valid	791	845	700	588	2924		
N of Miss	58	63	14	20	155		

6 8 12 Total Response 10 Very wrong 78.2 65.0 48.6 32.5 58.1 Wrong 20.0 12.9 18.8 23.7 26.6 A little bit wrong 16.7 24.2 13.7 6.3 10.8 Not wrong at all 2.5 5.4 11.0 16.7 8.2 N of Valid 700 587 790 845 2922

157

21

59

63

14

N of Miss

Table 172: How wrong would most adults (over 21) in your neighborhood think it is for kids your age: to smoke cigarettes?

Table 173: How much do each of the following statements describe your neighborhood? crime and/or drug selling

Response	6	8	10	12	Total
NO!	83.4	72.9	67.8	63.9	72.7
no	11.3	18.7	20.5	22.3	17.9
yes	4.1	6.9	9.5	10.6	7.5
YES!	1.3	1.5	2.1	3.2	2
N of Valid	787	841	702	587	2
N of Miss	62	67	12	21	

Table 174: How much do each of the following statements describe your neighborhood? fights

Response	5 8	10	12	Total
NO! 67.0	) 62.3	62.3	58.4	62.7
no 19.4	4 23.2	23.1	26.8	22.9
yes 9.6	5 11.3	11.1	12.1	10.9
YES! 3.9	9 3.6	3.6	2.7	3.5
N of Valid 788	3 840	702	586	2916
N of Miss 62	1 68	12	22	163

Response	6	8	10	12	Total		
NO!	71.1	67.0	64.2	63.4	66.7		
no	17.5	22.6	27.7	27.7	23.5		
yes	9.6	7.9	7.0	6.1	7.8		
YES!	1.8	2.5	1.1	2.7	2.0		
N of Valid	789	839	701	588	2917		
N of Miss	60	69	13	20	162		

Table 175: How much do each of the following statements describe your neighborhood? lots of empty or abandoned buildings

Table 176: How much do each of the following statements describe your neighborhood? lots of graffiti

Response	6	8	10	12	Total
NO!	84.1	76.5	74.6	78.2	78.4
no	11.4	19.9	22.5	19.7	18.2
yes	2.8	2.3	2.3	0.9	2.1
YES!	1.7	1.3	0.6	1.2	1.2
N of Valid	782	838	701	588	2909
N of Miss	67	70	13	20	170

Table 177: If I had to move, I would miss the neighborhood I now live in.

Response	6	8	10	12	Total	
NO!	13.6	15.6	13.2	13.8	14.1	
no	11.0	16.6	20.7	21.0	16.9	
yes	24.4	30.2	34.2	38.5	31.2	
YES!	51.0	37.6	31.9	26.7	37.7	
N of Valid	792	845	702	587	2926	
N of Miss	57	63	12	21	153	

Response	6	8	10	12	Total	
NO!	35.1	34.2	37.5	38.7	36.2	
no	27.9	35.9	37.7	39.9	35.0	
yes	21.1	20.3	16.4	15.4	18.6	
YES!	15.9	9.6	8.4	6.0	10.3	
N of Valid	786	842	701	586	2915	
N of Miss	63	66	13	22	164	

Table 178: My neighbors notice when I am doing a good job and let me know about it.

Table 179: I like my neighborhood.

Response	6	8	10	12	Total		
NO!	9.0	12.9	9.7	11.1	10.7		
no	6.8	13.3	16.6	15.7	12.8		
yes	34.8	39.8	47.2	50.6	42.4		
YES!	49.5	34.0	26.6	22.6	34.1		
N of Valid	782	839	693	585	2899		
N of Miss	67	69	21	23	180		

Table 180: There are lots of adults in my neighborhood I could talk to about something important.

Response	6	8	10	12	Total	
NO! 2:	1.9	26.7	30.0	31.5	27.2	
no 2	7.8	32.4	36.0	36.5	32.8	
yes 24	4.3	24.2	22.2	22.6	23.4	
YES! 20	6.0	16.8	11.8	9.4	16.6	
N of Valid 7	781	840	697	584	2902	
N of Miss	68	68	17	24	177	

Table 181: I'd like to get out of my neighborhood.

Response	6	8	10	12	Total	
NO! 53.	4 39	.0	28.6	25.8	37.7	
no 27.	6 33	.4	37.9	40.3	34.3	
yes 11.	3 15	.2	20.0	23.0	16.9	
YES! 7.	6 12	.4	13.4	10.9	11.1	
N of Valid 78	5 83	36	699	586	2906	
N of Miss 6	4	72	15	22	173	

Table 182: There are people in my neighborhood who are proud of me when I do something well.

Response	6	8	10	12	Total	
NO!	20.0	24.7	24.7	26.8	23.9	
no	20.3	28.6	33.0	32.8	28.3	
yes	32.9	31.5	31.3	30.9	31.7	
YES!	26.8	15.2	11.0	9.6	16.2	
N of Valid	780	838	700	586	2904	
N of Miss	69	70	14	22	175	

Table 183: There are people in my neighborhood who encourage me to do my best.

Response	6	8	10	12	Total	
NO! 17	.9 2	24.9	26.5	26.7	23.8	
no 19	.2 2	26.5	32.4	30.8	26.8	
yes 32	.7 3	30.4	28.5	31.7	30.8	
YES! 30	.2 1	18.2	12.6	10.8	18.6	
N of Valid 78	36	840	701	584	2911	
N of Miss 6	53	68	13	24	168	

Table 184: I feel safe in my neighborhood.

Response	6	8	10	12	Total
NO!	8.7	7.4	5.1	5.0	6.7
no	10.3	11.3	7.7	8.4	9.6
yes	34.1	41.2	47.1	49.7	42.4
YES!	46.9	40.1	40.0	37.0	41.3
N of Valid	783	840	700	584	2907
N of Miss	66	68	14	24	172

Table 185: Which of the following activities for people your age are available in your community? sports teams?

Response	6	8	10	12	Total	
No	12.3	9.4	9.8	9.9	10.4	
Yes	87.7	90.6	90.2	90.1	89.6	
N of Valid	781	834	703	586	2904	
N of Miss	68	74	11	22	175	

Table 186: Which of the following activities for people your age are available in your community? scouting?

Response	6	8	10	12	Total	
No	29.5	36.9	37.4	36.4	34.9	
Yes	70.5	63.1	62.6	63.6	65.1	
N of Valid	773	813	695	585	2866	
N of Miss	76	95	19	23	213	

Response	6	8	10	12	Total	
No	43.5	38.2	42.9	44.1	42.0	
Yes	56.5	61.8	57.1	55.9	58.0	
N of Valid	766	807	695	583	2851	
N of Miss	83	101	19	25	228	

Table 187: Which of the following activities for people your age are available in your community? boys and girls clubs?

Table 188: Which of the following activities for people your age are available in your community? 4-H clubs?

Response	6	8	10	12	Total
No	38.8	37.8	30.2	29.4	34.5
Yes	61.2	62.2	69.8	70.6	65.5
N of Valid	747	794	696	581	2818
N of Miss	102	114	18	27	261

Table 189: Which of the following activities for people your age are available in your community? service clubs?

Response	6	8	10	12	Total
No	45.9	41.4	33.6	30.9	38.5
Yes	54.1	58.6	66.4	69.1	61.5
N of Valid	753	792	694	583	2822
N of Miss	96	116	20	25	257

Response	6	8	10	12	Total	
NO!	13.1	19.5	25.5	23.4	20.0	
no	26.8	41.1	47.9	54.5	41.6	
yes	26.4	23.9	17.5	17.2	21.7	
YES!	33.7	15.5	9.2	5.0	16.8	
N of Valid	780	827	698	582	2887	
N of Miss	69	81	16	26	192	

Table 190: If a kid smoked marijuana in your neighborhood would he or she be caught by the police?

Table 191: If a kid drank some beer, wine or hard liquor (for example, vodka, whiskey, or gin) in your neighborhood would he or she be caught by the police?

Response	6	8	10	12	Total		
NO!	16.5	24.6	33.2	30.4	25.7		
no	34.4	46.1	48.4	56.9	45.7		
yes	23.3	19.0	11.3	9.5	16.4		
YES!	25.8	10.3	7.0	3.3	12.3		
N of Valid	778	828	698	582	2886		
N of Miss	71	80	16	26	193		

Table 192: If a kid carried a handgun in your neighborhood would he or she be caught by the police?

Response	6	8	10	12	Total	
NO!	14.7	18.3	23.4	22.5	19.4	
no	22.8	32.9	36.8	43.7	33.3	
yes	28.4	27.6	23.9	22.4	25.9	
YES!	34.1	21.1	15.9	11.4	21.4	
N of Valid	777	829	698	581	2885	
N of Miss	72	79	16	27	194	

Response	6	8	10	12	Total	
Very hard	65.9	37.9	19.3	6.7	34.5	
Sort of hard	11.5	15.6	12.6	4.8	11.6	
Sort of easy	11.1	22.0	23.9	17.7	18.6	
Very easy	11.6	24.5	44.2	70.8	35.2	
N of Valid	768	820	699	582	2869	
N of Miss	81	88	15	26	210	

Table 193: If you wanted to get some cigarettes, how easy would it be for you to get some?

Table 194: If you wanted to get some beer, wine or hard liquor (for example, vodka, whiskey, or gin), how easy would it be for you to get some?

Response	6	8	10	12	Total	
Very hard	61.4	36.4	18.9	8.3	33.1	
Sort of hard	14.7	17.0	15.9	11.6	15.0	
Sort of easy	11.9	23.1	28.0	33.4	23.4	
Very easy	12.0	23.5	37.3	46.7	28.5	
N of Valid	767	817	700	580	2864	
N of Miss	82	91	14	28	215	

Table 195: If you wanted to get a drug like cocaine, LSD, or amphetamines, how easy would it be for you to get some?

Response	6	8	10	12	Total
Very hard 9	92.0	80.9	58.7	49.8	72.1
Sort of hard	4.7	10.4	23.9	28.3	15.8
Sort of easy	2.4	4.4	10.0	13.8	7.1
Very easy	0.9	4.3	7.4	8.1	4.9
N of Valid 7	761	816	699	580	2856
N of Miss	88	92	15	28	223

Response	6	8	10	12	Total
Very hard	62.1	53.3	46.4	35.6	50.4
Sort of hard	14.4	18.0	19.6	20.4	17.9
Sort of easy	10.6	12.6	15.1	20.9	14.4
Very easy	12.9	16.1	18.9	23.1	17.4
N of Valid	766	818	700	579	2863
N of Miss	83	90	14	29	216

Table 196: If you wanted to get a handgun, how easy would it be for you to get one?

Table 197: If you wanted to get some marijuana, how easy would it be for you to get some?

Response	6	8	10	12	Total		
Very hard	90.4	67.2	35.9	22.2	56.6		
Sort of hard	3.9	9.8	13.2	13.4	9.8		
Sort of easy	2.6	9.3	19.6	24.3	13.1		
Very easy	3.0	13.7	31.3	40.0	20.5		
N of Valid	762	816	699	580	2857		
N of Miss	87	92	15	28	222		

Table 198: During the past 12 months, have you participated in any alcohol prevention programs or seen any alcohol prevention messages in your school or community? Yes, a school-based program focused on preventing underage drinking and/or drinking and driving.

Response	6	8	10	12	Total	
No	49.5	69.2	78.6	77.6	67.6	
Yes	50.5	30.8	21.4	22.4	32.4	
N of Valid	849	908	714	608	3079	
N of Miss	0	0	0	0	0	

Table 199: During the past 12 months, have you participated in any alcohol prevention programs or seen any alcohol prevention messages in your school or community? Yes, a community-based program focused on preventing underage drinking and/or drinking and driving (for example, through your church or temple or through youth groups like Boys and Girls Club or 4-H).

Response	6	8	10	12	Total
No	88.3	92.3	94.4	95.6	92.3
Yes	11.7	7.7	5.6	4.4	7.7
N of Valid	849	908	714	608	3079
N of Miss	0	0	0	0	0

Table 200: During the past 12 months, have you participated in any alcohol prevention programs or seen any alcohol prevention messages in your school or community? Yes, a media campaign addressing underage drinking and/or drinking and driving (for example, newspaper ads, posters, pamphlets, radio, TV).

Response	6	8	10	12	Total
No	86.2	85.0	86.3	87.7	86.2
Yes	13.8	15.0	13.7	12.3	13.8
N of Valid	849	908	714	608	3079
N of Miss	0	0	0	0	0

Table 201: During the past 12 months, have you participated in any alcohol prevention programs or seen any alcohol prevention messages in your school or community? No

Response	6	8	10	12	Total	
No	65.4	52.9	34.5	37.5	49.0	
Yes	34.6	47.1	65.5	62.5	51.0	
N of Valid	849	908	714	608	3079	
N of Miss	0	0	0	0	0	

Table 202: How wrong do your parents feel it would be for YOU to: drink beer, wine or hard liquor (for example, vodka, whiskey or gin) regularly?

Response	6	8	10	12	Total	
Very wrong	85.1	76.5	63.4	48.3	69.9	
Wrong	10.3	12.4	19.4	25.9	16.3	
A little bit wrong	3.0	9.2	12.9	20.9	10.8	
Not wrong at all	1.6	1.8	4.3	5.0	3.0	
N of Valid	773	822	696	580	2871	
N of Miss	76	86	18	28	208	

Table 203: How wrong do your parents feel it would be for YOU to: smoke cigarettes?

Response	6	8	10	12	Total
Very wrong	89.9	83.2	72.5	54.7	76.7
Wrong	7.2	9.6	16.6	23.0	13.4
A little bit wrong	1.9	5.4	7.2	14.2	6.
Not wrong at all	0.9	1.8	3.7	8.1	(°.)
N of Valid	775	822	698	579	
N of Miss	74	86	16	29	

Table 204: How wrong do your parents feel it would be for YOU to: smoke marijuana?

Response	6	8	10	12	Total
Very wrong	96.3	91.5	85.2	76.4	88.2
Wrong	2.5	5.1	8.6	12.7	6.8
A little bit wrong	0.7	2.5	2.6	6.9	2.9
Not wrong at all	0.5	0.9	3.6	4.0	2.1
N of Valid	763	816	696	577	2852
N of Miss	86	92	18	31	227

Response	6	8	10	12	Total
Very wrong	87.7	83.8	82.7	84.8	84.8
Wrong	8.4	12.7	13.5	11.1	11.4
A little bit wrong	2.9	2.7	2.3	2.4	2.6
Not wrong at all	1.0	0.7	1.4	1.7	1.2
N of Valid	764	817	695	578	2854
N of Miss	85	91	19	30	225

Table 205: How wrong do your parents feel it would be for YOU to: steal something worth more than \$5?

Table 206: How wrong do your parents feel it would be for YOU to: draw graffiti, write things, or draw pictures on buildings or other property (without the owner's permission)?

Response	6	8	10	12	Total
Very wrong	90.1	81.0	76.6	77.0	81.6
Wrong	5.8	12.8	16.8	16.6	12.7
A little bit wrong	2.5	4.9	4.7	4.5	4.1
Not wrong at all	1.6	1.3	1.9	1.9	1.6
N of Valid	770	821	696	579	2866
N of Miss	79	87	18	29	213

Table 207: How wrong do your parents feel it would be for YOU to: pick a fight with someone?

Response	6	8	10	12	Total
Very wrong	67.3	55.7	49.0	48.0	55.6
Wrong	20.4	22.8	27.2	31.3	24.9
A little bit wrong	8.4	16.6	18.5	16.6	14.8
Not wrong at all	3.9	5.0	5.3	4.1	4.6
N of Valid	773	821	696	579	2869
N of Miss	76	87	18	29	210

Table 208: During the past 12 months, have you talked with at least one of your parents about the dangers of underage drinking and/or drinking and driving? By parents, we mean either your biological parents, adoptive parents, stepparents, or adult guardians - whether or not they live with you.

Response	6	8	10	12	Total	
No	53.8	58.1	55.8	54.4	55.6	
Yes	46.2	41.9	44.2	45.6	44.4	
N of Valid	757	809	695	570	2831	
N of Miss	92	99	19	38	248	

Table 209: Have any of your brothers or sisters ever: drunk beer, wine or hard liquor (for example, vodka, whiskey or gin)?

Response	6	8	10	12	Total
No	68.4	52.9	35.1	34.5	49.0
Yes	25.8	42.6	59.6	58.4	45.4
I don't have any brothers or sisters	5.8	4.5	5.3	7.1	5.6
N of Valid	763	819	695	577	2854
N of Miss	86	89	19	31	225

Table 210: Have any of your brothers or sisters ever: smoked marijuana?

Response	6	8	10	12	Total		
No	88.9	78.1	62.9	61.5	73.9		
Yes	5.5	17.4	31.6	31.7	20.6		
I don't have any brothers or sisters	5.6	4.5	5.5	6.8	5.5		
N of Valid	763	816	692	577	2848		
N of Miss	86	92	22	31	231		

Table 211: Have any of your brothers or sisters ever: smoked cigarettes?

Response	6	8	10	12	Total
No	71.7	60.1	47.4	45.2	57.1
Yes	22.4	35.4	47.1	48.2	37.3
I don't have any brothers or sisters	5.9	4.5	5.5	6.6	5.5
N of Valid	764	819	692	577	2852
N of Miss	85	89	22	31	227

Table 212: Have any of your brothers or sisters ever: taken a handgun to school?

Response	6	8	10	12	Total
No	93.3	94.2	93.5	91.1	93.2
Yes	0.9	1.1	1.0	2.1	1.2
I don't have any brothers or sisters	5.8	4.7	5.5	6.8	5.6
N of Valid	763	817	693	576	2849
N of Miss	86	91	21	32	230

Table 213: Have any of your brothers or sisters ever: been suspended or expelled from school?

Response	6	8	10	12	Total
No	74.8	69.1	65.0	68.6	69.6
Yes	19.4	26.3	29.5	24.8	24.9
I don't have any brothers or sisters	5.8	4.5	5.5	6.6	5.5
N of Valid	763	816	695	577	2851
N of Miss	86	92	19	31	228

Table 214: The rules in my family are clear.

Response	6	8	10	12	Total
NO!	3.2	2.8	2.2	2.3	2.6
no	8.0	11.5	8.9	10.2	9.7
yes	30.7	37.6	47.8	50.4	40.8
YES!	58.1	48.2	41.2	37.1	46.9
N of Valid	761	820	695	577	2853
N of Miss	88	88	19	31	226

Table 215: People in my family often insult or yell at each other.

Response	6	8	10	12	Total	
NO!	32.9	24.4	18.2	18.4	24.0	
no	36.7	38.0	43.0	48.4	41.0	
yes	21.4	24.9	25.4	24.3	24.0	
YES!	8.9	12.6	13.4	8.9	11.1	
N of Valid	760	818	693	576	2847	
N of Miss	89	90	21	32	232	

Table 216: When I am not at home, one of my parents knows where I am and who I am with.

Response	6	8	10	12	Total
NO!	3.3	3.2	2.6	4.2	3.3
no	3.4	6.5	8.9	9.7	6.9
yes	26.3	34.8	44.1	48.4	37.6
YES!	67.0	55.5	44.4	37.8	52.3
N of Valid	763	818	694	577	2852
N of Miss	86	90	20	31	227

Table 217: We argue about the same things in my family over and over.

Response 6	8	10	12	Total	
NO! 33.6	23.2	14.7	16.1	22.5	
no 33.1	33.2	36.0	36.7	34.6	
yes 20.3	28.7	32.9	34.5	28.6	
YES! 13.0	15.0	16.4	12.7	14.3	
N of Valid 764	816	695	577	2852	
N of Miss 85	92	19	31	227	

Table 218: If you drank some beer or wine or liquor (for example, vodka, whiskey, or gin) without your parents' permission, would you be caught by your parents?

Response	6	8	10	12	Total	
NO!	10.2	11.6	13.6	17.9	13.0	
no	9.2	24.8	40.6	48.1	29.1	
yes	17.0	23.7	26.5	20.1	21.8	
YES!	63.6	40.0	19.2	13.9	36.1	
N of Valid	772	820	697	576	2865	
N of Miss	77	88	17	32	214	

Table 219: My family has clear rules about alcohol and drug use.

Response	6	8	10	12	Total	
NO!	3.4	3.8	2.4	4.2	3.4	
no	6.9	10.6	11.5	11.1	9.9	
yes	16.8	26.6	37.5	47.0	30.7	
YES!	72.9	59.0	48.6	37.8	55.9	
N of Valid	772	819	698	577	2866	
N of Miss	77	89	16	31	213	

Response	6	8	10	12	Total	
NO!	6.2	6.5	7.0	9.6	7.2	
no	4.9	10.3	16.5	23.5	13.0	
yes	15.0	25.0	29.0	30.7	24.4	
YES!	73.9	58.2	47.5	36.2	55.4	
N of Valid	769	815	697	574	2855	
N of Miss	80	93	17	34	224	

Table 220: If you carried a handgun without your parents' permission, would you be caught by your parents?

Table 221: If you skipped school would you be caught by your parents?

Response	6	8	10	12	Total	
NO!	5.9	7.4	4.6	10.3	6.9	
no	6.8	14.8	15.8	25.6	15.1	
yes	16.6	26.5	33.9	32.2	26.8	
YES!	70.7	51.3	45.7	32.0	51.2	
N of Valid	765	815	696	575	2851	
N of Miss	84	93	18	33	228	

Table 222: Do you feel very close to your mother?

Response	6	8	10	12	Total	
NO!	4.8	8.6	8.5	9.1	7.6	
no	6.0	11.0	11.5	12.0	10.0	
yes	18.1	29.8	34.6	35.9	29.0	
YES!	71.2	50.6	45.4	43.0	53.4	
N of Valid	770	816	694	574	2854	
N of Miss	79	92	20	34	225	

Table 223: Do you share your thoughts and feelings with your mother?

Response	6	8	10	12	Total	
NO!	9.2	13.7	11.9	12.1	11.7	
no	15.4	21.8	23.0	24.9	21.0	
yes	22.3	31.0	34.6	35.0	30.4	
YES!	53.1	33.6	30.5	28.0	36.9	
N of Valid	762	813	696	571	2842	
N of Miss	87	95	18	37	237	

Table 224: My parents ask me what I think before most family decisions affecting me are made.

Response	6	8	10	12	Total	
NO!	9.9	14.8	14.1	11.6	12.7	
no	17.5	22.5	26.4	27.1	23.0	
yes	33.1	35.6	37.6	43.1	36.9	
YES!	39.6	27.1	21.9	18.2	27.3	
N of Valid	756	812	694	576	2838	
N of Miss	93	96	20	32	241	

Table 225: Do you share your thoughts and feelings with your father?

Response	6	8	10	12	Total		
NO!	17.4	24.1	22.7	23.1	21.8		
no	22.4	25.4	30.9	33.1	27.5		
yes	23.5	27.2	26.0	28.0	26.1		
YES!	36.7	23.3	20.3	15.8	24.6		
N of Valid	754	808	695	571	2828		
N of Miss	95	100	19	37	251		

Table 226: Do you enjoy spending time with your mother?

Response	6	8	10	12	Total
NO!	4.2	7.4	7.2	7.3	6.5
no	3.4	8.6	8.6	8.9	7.3
yes	24.2	37.2	45.0	48.1	37.8
YES!	68.3	46.8	39.2	35.7	48.5
N of Valid	766	807	694	574	2841
N of Miss	83	101	20	34	238

Table 227: Do you enjoy spending time with your father?

Response	6	8	10	12	Total
NO!	7.4	13.6	12.6	14.0	11.8
no	3.8	9.5	10.8	10.7	8.5
yes	24.6	34.4	41.8	46.7	36.1
YES!	64.2	42.5	34.8	28.7	43.6
N of Valid	756	800	693	572	2821
N of Miss	93	108	21	36	258

Table 228: If I had a personal problem, I could ask my mom or dad for help.

Response	6	8	10	12	Total		
NO!	5.9	10.4	9.6	8.0	8.5		
no	6.7	11.1	11.5	11.1	10.0		
yes	22.4	32.4	39.8	44.4	33.9		
YES!	65.1	46.1	39.1	36.6	47.6		
N of Valid	765	811	696	577	2849	 	
N of Miss	84	97	18	31	230		

Table 229: Do you feel very close to your father?

Response	6	8	10	12	Total		
NO!	9.9	16.9	16.0	15.9	14.6		
no	9.4	16.1	20.2	21.3	16.4		
yes	21.9	27.0	30.0	35.1	28.0		
YES!	58.8	40.0	33.8	27.6	41.0		
N of Valid	755	806	689	572	2822		
N of Miss	94	102	25	36	257		

Table 230: My parents give me lots of chances to do fun things with them.

Response	6	8	10	12	Total
NO!	5.0	10.1	8.9	9.8	8.4
no	10.9	17.2	26.5	29.1	20.2
yes	29.5	36.2	36.5	39.7	35.2
YES!	54.6	36.5	28.1	21.4	36.3
N of Valid	762	813	695	574	2844
N of Miss	87	95	19	34	235

Table 231: My parents ask if I've gotten my homework done.

Response	6	8	10	12	Total	
NO!	2.7	5.6	6.3	9.2	5.8	
no	3.0	10.1	12.6	22.2	11.3	
yes	21.3	30.8	39.7	41.0	32.5	
YES!	72.9	53.5	41.4	27.6	50.5	
N of Valid	764	815	696	576	2851	
N of Miss	85	93	18	32	228	

Table 232: People in my family have serious arguments.

Response	6	8	10	12	Total	
NO!	38.3	28.0	19.4	21.4	27.3	
no	34.0	39.7	45.4	46.2	40.9	
yes	15.3	20.5	23.8	23.6	20.6	
YES!	12.5	11.7	11.4	8.9	11.3	
N of Valid	754	803	692	576	2825	
N of Miss	95	105	22	32	254	

Table 233: Would your parents know if you did not come home on time?

Response	6	8	10	12	Total
NO!	4.5	5.2	3.2	6.3	4.7
no	8.2	10.1	11.5	12.9	10.5
yes	24.0	33.1	42.1	43.0	34.9
YES!	63.3	51.7	43.1	37.8	49.9
N of Valid	754	813	693	574	2834
N of Miss	95	95	21	34	245

Table 234: It is important to be honest with your parents, even if they become upset or you get punished.

Response	6	8	10	12	Total
NO! 2.	5 6	5.0	5.6	4.4	4.7
no 3.	7 8	3.9	12.2	12.2	9.0
yes 22.	3 36	5.5	39.9	50.1	36.3
YES! 71.	5 48	3.6	42.2	33.3	50.1
N of Valid 75	7 8	13	694	573	2837
N of Miss 9	2	95	20	35	242

Response	6	8	10	12	Total
Never or Almost Never	5.8	9.6	8.8	8.5	8.2
Sometimes	17.2	26.0	32.8	32.8	26.7
Often	31.8	29.7	31.3	33.9	31.5
All the time	45.1	34.8	27.1	24.8	33.7
N of Valid	760	805	693	576	2834
N of Miss	89	103	21	32	245

Table 235: My parents notice when I am doing a good job and let me know about it.

Table 236: How often do your parents tell you they're proud of you for something you've done?

Response	6	8	10	12	Total	
Never or Almost Never	4.9	9.7	8.9	9.6	8.2	
Sometimes	16.0	22.8	31.4	32.1	25.0	
Often	31.5	32.7	33.3	34.1	32.8	
All the time	47.6	34.8	26.4	24.2	34.0	
N of Valid	761	802	694	574	2831	
N of Miss	88	106	20	34	248	

Table 237: How many brothers and sisters, including stepbrothers and stepsisters, do you have that are younger than you?

Response	6	8	10	12	Total
0	39.2	34.8	37.4	37.5	37.2
1	29.7	30.1	31.6	30.8	30.5
2	14.8	18.0	14.6	15.9	15.9
3	7.2	7.4	5.8	6.8	6.8
4	3.9	4.4	4.9	5.7	4.7
5	3.3	2.0	2.5	1.4	2.3
6 or more	1.8	3.4	3.3	1.9	2.7
N of Valid	761	801	693	574	2829
N of Miss	88	107	21	34	250

Response	6	8	10	12	Total	
0	33.2	31.1	29.0	37.5	32.4	
1	27.8	27.5	32.4	28.0	28.9	
2	16.2	18.2	17.7	15.8	17.1	
3	9.7	9.0	9.7	8.9	9.3	
4	5.6	5.8	4.3	4.9	5.2	
5	2.2	4.3	3.3	1.9	3.0	
6 or more	5.2	4.0	3.6	3.0	4.0	
N of Valid	765	807	694	571	2837	
N of Miss	84	101	20	37	242	

Table 238: How many brothers and sisters, including stepbrothers and stepsisters, do you have that are older than you?

Table 239: Have you changed homes in the past year (the last 12 months)?

Response	6	8	10	12	Total
No 73	3.8	73.3	76.3	76.6	74.8
Yes 26	6.2	26.7	23.7	23.4	25.2
N of Valid 7	757	804	693	569	2823
N of Miss	92	104	21	39	256

Table 240: How many times have you changed homes since kindergarten?

Response	6	8	10	12	Total	
Never	31.8	24.8	22.8	23.7	26.0	
1 or 2 times	32.7	31.1	31.5	30.9	31.6	
3 or 4 times	18.1	21.3	20.1	21.1	20.1	
5 or 6 times	8.4	12.2	12.1	11.6	11.1	
7 or more times	9.0	10.7	13.4	12.7	11.3	
N of Valid	758	804	692	569	2823	
N of Miss	91	104	22	39	256	

Table 241: Have you changed schools (including changing from elementary to middle and middle to high school) in the past year?

Response	6	8	10	12	Total	
No	65.8	59.7	52.0	82.8	64.1	
Yes	34.2	40.3	48.0	17.2	35.9	
N of Valid	749	795	687	569	2800	
N of Miss	100	113	27	39	279	

Table 242: How many times have you changed schools since kindergarten (including changing from elementary to middle and middle to high school)?

Response	6	8	10	12	Total	
Never	29.3	20.5	20.2	26.8	24.0	
1 or 2 times	39.4	30.4	20.4	22.2	28.7	
3 or 4 times	21.1	28.9	30.2	24.5	26.3	
5 or 6 times	6.3	11.0	16.6	17.3	12.4	
7 or more times	4.0	9.3	12.6	9.1	8.6	
N of Valid	752	800	692	571	2815	
N of Miss	97	108	22	37	264	

Table 243: Has anyone in your family ever had severe alcohol or drug problems?

Response	6	8	10	12	Total
No	70.0	59.0	55.1	57.4	60.7
Yes	30.0	41.0	44.9	42.6	39.3
N of Valid	747	791	691	570	2799
N of Miss	102	117	23	38	280

Response	6	8	10	12	Total	
0	76.6	62.5	51.7	43.4	59.7	
1	12.0	16.0	16.5	14.2	14.7	
2	4.5	8.8	8.1	13.0	8.3	
3-4	3.9	5.0	10.2	12.7	7.5	
5+	3.1	7.6	13.6	16.7	9.7	
N of Valid	751	798	693	569	2811	
N of Miss	98	110	21	39	268	

Table 244: About how many adults (over 21) have you known personally who in the past year have: used marijuana, crack, cocaine, or other drugs?

Table 245: About how many adults (over 21) have you known personally who in the past year have: sold or dealt drugs?

Response	6	8	10	12	Total
0	88.9	80.5	69.5	66.3	77.2
1	7.2	9.4	11.9	11.4	9.8
2	2.1	4.1	8.5	7.9	5.5
3-4	0.8	2.0	4.9	7.7	3.6
5+	0.9	3.9	5.2	6.7	4.
N of Valid	750	796	691	569	280
N of Miss	99	112	23	39	273

Table 246: About how many adults (over 21) have you known personally who in the past year have: done other things that could get them in trouble with the police, like stealing, selling stolen goods, mugging or assaulting others, etc.?

Response	6	8	10	12	Total
0	82.9	71.3	63.6	63.6	71.0
1	10.1	14.0	12.8	11.4	12.1
2	2.5	5.0	7.2	9.5	5.8
3-4	2.3	3.9	5.9	7.6	4.7
5+	2.3	5.8	10.4	7.9	6.4
N of Valid	753	794	693	569	2809
N of Miss	96	114	21	39	270

Response	6	8	10	12	Total
0	56.1	42.5	28.7	22.8	38.7
1	22.1	20.7	17.7	15.2	19.2
2	7.7	11.3	13.4	11.5	10.9
3-4	5.1	7.0	10.2	14.8	8.9
5+	9.1	18.5	29.9	35.8	22.3
N of Valid	751	796	693	567	2807
N of Miss	98	112	21	41	272

Table 247: About how many adults (over 21) have you known personally who in the past year have: gotten drunk or high?

Table 248: How honest were you in filling out this survey?

Response	6	8	10	12	Total
I was very honest	86.4	84.4	83.7	81.4	84.2
I was honest pretty much of the time	11.8	13.3	14.0	14.2	13.3
I was honest some of the time	1.5	1.6	1.6	2.8	1.8
I was honest once in a while	0.4	0.6	0.7	1.6	0.
I was not honest at all	0.0	0.0	0.0	0.0	
N of Valid	756	797	698	570	2
N of Miss	93	111	16	38	2