# APNA



Arkansas Prevention Needs Assessment Student Survey

**Region 3 Frequency Distribution Report** 

Office of Alcohol and Drug Abuse Prevention Division of Behavioral Health Services Arkansas Department of Human Services March 2009

#### Contents

1	INTRODUCTION	12
2	PERCENTAGE TABLES	17

#### List of Tables

1	Sex	18
2	Age	18
3	Are you Hispanic or Latino?	18
4	What is your race? Black or African American	19
5	What is your race? Asian	19
6	What is your race? American Indian	19
7	What is your race? Alaska Native	19
8	What is your race? White	20
9	What is your race? Native Hawaiian or Other Pacific Islander	20
10	What is your race? Other	20
11	What is the highest level of schooling completed by your mother or father?	21
12	Think of where you live most of the time. Which of the following people live there with you? Mother	21
13	Think of where you live most of the time. Which of the following people live there with you? Stepmother	21
14	Think of where you live most of the time. Which of the following people live there with you? Foster Mother	22
15	Think of where you live most of the time. Which of the following people live there with you? Grandmother	22
16	Think of where you live most of the time. Which of the following people live there with you? Aunt	22
17	Think of where you live most of the time. Which of the following	22

18	Think of where you live most of the time. Which of the following people live there with you? Stepfather	23	33	I feel safe at my school	27
19	Think of where you live most of the time. Which of the following		34	The school lets my parents know when I have done something well.	27
	people live there with you? Foster Father	23	35	My teachers praise me when I work hard in school	28
20	Think of where you live most of the time. Which of the following people live there with you? Grandfather	23	36	Are your school grades better than the grades of most students in your class?	28
21	Think of where you live most of the time. Which of the following people live there with you? Uncle	23	37	I have lots of chances to be part of class discussions or activities.	28
22	Think of where you live most of the time. Which of the following people live there with you? Other Adults	24	38	Now thinking back over the past year in school, how often did you: enjoy being in school?	29
23	Think of where you live most of the time. Which of the following people live there with you? Brother(s) $\dots$	24	39	Now thinking back over the past year in school, how often did you: hate being in school?	29
24	Think of where you live most of the time. Which of the following people live there with you? Stepbrother(s) $\dots$	24	40	Now thinking back over the past year in school, how often did you: try to do your best work in school?	29
25	Think of where you live most of the time. Which of the following people live there with you? Sister(s)	24	41	How often do you feel that the school work you are assigned is meaningful and important?	30
26	Think of where you live most of the time. Which of the following people live there with you? Stepsister(s)	25	42	Putting them all together, what were your grades like last year?	30
27	Think of where you live most of the time. Which of the following people live there with you? Other Children	25	43	How important do you think the things you are learning in school are going to be for your later life?	30
28	In my school, students have lots of chances to help decide things like class activities and rules.	25	44	How interesting are most of your courses to you?	31
29	Teachers ask me to work on special classroom projects	26	45	During the LAST FOUR WEEKS how many whole days of school have you missed because you skipped or 'cut'?	31
30	My teacher(s) notices when I am doing a good job and lets me know about it	26	46	Think of your four best friends (the friends you feel closest to). In the past year (12 months), how many of your best friends have:	
31	There are lots of chances for students in my school to get involved in sports, clubs, and other school activities outside of class	26		participated in clubs, organizations or activities at school?	31
32	There are lots of chances for students in my school to talk with a teacher one-on-one.	27	47	Think of your four best friends (the friends you feel closest to). In the past year (12 months), how many of your best friends have: smoked cigarettes?	32

48	Think of your four best friends (the friends you feel closest to). In the past year (12 months), how many of your best friends have: tried beer, wine or hard liquor (for example, vodka, whiskey, or gin) when their parents didn't know about it?	32	58	Think of your four best friends (the friends you feel closest to). In the past year (12 months), how many of your best friends have: stolen or tried to steal a motor vehicle such as a car or motorcycle?	35
49	Think of your four best friends (the friends you feel closest to). In the past year (12 months), how many of your best friends have:		59	Think of your four best friends (the friends you feel closest to). In the past year (12 months), how many of your best friends have: been arrested?	36
<b>50</b>	made a commitment to stay drug-free?	32	60	Think of your four best friends (the friends you feel closest to). In the past year (12 months), how many of your best friends have:	
50	Think of your four best friends (the friends you feel closest to). In the past year (12 months), how many of your best friends have: used marijuana?	33		dropped out of school?	36
51	Think of your four best friends (the friends you feel closest to). In the past year (12 months), how many of your best friends have:	33	61	Think of your four best friends (the friends you feel closest to). In the past year (12 months), how many of your best friends have: been members of a gang?	36
	tried to do well in school?	33	62	What are the chances you would be seen as cool if you: smoked cigarettes?	37
52	Think of your four best friends (the friends you feel closest to). In the past year (12 months), how many of your best friends have: used LSD, cocaine, amphetamines, or other illegal drugs?	33	63	What are the chances you would be seen as cool if you: worked hard at school?	37
53	Think of your four best friends (the friends you feel closest to). In the past year (12 months), how many of your best friends have: been suspended from school?	34	64	What are the chances you would be seen as cool if you: began drinking alcoholic beverages regularly, that is, at least once or twice a month?	37
54	Think of your four best friends (the friends you feel closest to). In the past year (12 months), how many of your best friends have:		65	What are the chances you would be seen as cool if you: defended someone who was being verbally abused at school?	38
	liked school?	34	66	What are the chances you would be seen as cool if you: smoked marijuana?	38
55	Think of your four best friends (the friends you feel closest to). In the past year (12 months), how many of your best friends have: carried a handgun?	34	67	What are the chances you would be seen as cool if you: carried a handgun?	38
56	Think of your four best friends (the friends you feel closest to). In the past year (12 months), how many of your best friends have: sold illegal drugs?	35	68	What are the chances you would be seen as cool if you: regularly volunteered to do community service?	39
57	Think of your four best friends (the friends you feel closest to). In		69	How old were you when you first: smoked marijuana?	39
	the past year (12 months), how many of your best friends have: regularly attended religious services?	35	70	How old were you when you first: smoked a cigarette, even just a puff?	40

71	How old were you when you first: had more than a sip or two of beer, wine or hard liquor (for example, vodka, whiskey, or gin)? .	40	86	How wrong do you think it is for someone your age to: smoke marijuana?	46
72	How old were you when you first: began drinking alcoholic beverages regularly, that is, at least once or twice a month?	41	87	How wrong do you think it is for someone your age to: use LSD, cocaine, amphetamines or another illegal drug?	47
73	How old were you when you first: used phenoxydine (pox, px, breeze)?	41	88	At school during the past 12 months, did you receive help from the resource teacher, speech therapist or other special education teacher?	47
74	How old were you when you first: got suspended from school? .	42	89	How many times have you done the following things? done what	
75	How old were you when you first: got arrested?	42	03	feels good no matter what.	47
76	How old were you when you first: carried a handgun?	43	90	How many times have you done the following things? done something dangerous because someone dared you to do it	48
77	How old were you when you first: attacked someone with the idea of seriously hurting them?	43	91	How many times have you done the following things? done crazy things even if they are a little dangerous	48
<b>7</b> 8	How old were you when you first: belonged to a gang?	44	92	How many times in the past year (12 months) have you: been suspended from school?	49
79	How wrong do you think it is for someone your age to: take a handgun to school?	44	93	How many times in the past year (12 months) have you: carried a handgun?	49
80	How wrong do you think it is for someone your age to: steal anything worth more than \$5?	44	94	How many times in the past year (12 months) have you: sold illegal drugs?	50
81	How wrong do you think it is for someone your age to: pick a				
	fight with someone?	45	95	How many times in the past year (12 months) have you: stolen or tried to steal a motor vehicle such as a car or motorcycle?	50
82	How wrong do you think it is for someone your age to: attack someone with the idea of seriously hurting them?	45	96	How many times in the past year (12 months) have you: participated in clubs, organizations or activities at school?	51
83	How wrong do you think it is for someone your age to: stay away from school all day when their parents think they are at school?	45	97	How many times in the past year (12 months) have you: been arrested?	51
84	How wrong do you think it is for someone your age to: drink beer, wine or hard liquor (for example, vodka, whiskey, or gin) regularly?	46	98	How many times in the past year (12 months) have you: done extra work on your own for school?	
85	How wrong do you think it is for someone your age to: smoke cigarettes?	46	99	How many times in the past year (12 months) have you: attacked someone with the idea of seriously hurting them?	52

100	How many times in the past year (12 months) have you: been drunk or high at school?	53	113	I ignore rules that get in my way	57
101	How many times in the past year (12 months) have you: volun-		114	I think sometimes it's okay to cheat at school	58
101	teered to do community service?	53	115	It is important to think before you act	58
102	How many times in the past year (12 months) have you: taken a handgun to school?	54	116	Sometimes I think that life is not worth it	58
103	Are you currently on probation, or assigned a probation officer with Juvenile Court?	54	117	At times I think I am no good at all	59
			118	All in all, I am inclined to think that I am a failure	59
	Have you ever belonged to a gang?	54 55	119	In the past year, have you felt depressed or sad MOST days, even if you felt okay sometimes?	59
106	You're looking at CD's in a music store with a friend. You look up and see her slip a CD under her coat. She smiles and says		120	It is all right to beat up people if they start the fight	60
	'Which one do you want? Go ahead, take it while nobody's around.' There is nobody in sight, no employees and no other customers. What would you do now?	55	121	I think it is okay to take something without asking if you can get away with it	60
107	You are visiting another part of town, and you don't know any of the people your age there. You are walking down the street, and some teenager you don't know is walking toward you. He is		122	Sometimes we don't know what we will do as adults, but we may have an idea. Please answer how true these statements may be for you. WHEN I AM AN ADULT I WILL: smoke cigarettes	60
	about your size, and as he is about to pass you, he deliberately bumps into you and you almost lose your balance. What would you say or do?	55	123	Sometimes we don't know what we will do as adults, but we may have an idea. Please answer how true these statements may be for you. WHEN I AM AN ADULT I WILL: drink beer, wine, or	61
108	You are at a party at someone's house, and one of your friends offers you a drink containing alcohol. What would you say or do?	56		liquor	61
109	It's 8:00 on a weeknight and you are about to go over to a friend's home when your mother asks you where you are going.	30	124	Sometimes we don't know what we will do as adults, but we may have an idea. Please answer how true these statements may be for you. WHEN I AM AN ADULT I WILL: smoke marijuana	61
	You say 'Oh, just going to go hang out with some friends.' She says, 'No, you'll just get into trouble if you go out. Stay home	56	125	Sometimes we don't know what we will do as adults, but we may have an idea. Please answer how true these statements may be	
	tonight.' What would you do now?			for you. WHEN I AM AN ADULT I WILL: use LSD, cocaine,	<b>.</b>
110	How often do you attend religious services or activities?	56		amphetamines or another illegal drug.	61
	I do the opposite of what people tell me, just to get them mad.	57	126	How much do you think people risk harming themselves (physically or in other ways) if they: smoked one or more packs of	
112	I like to see how much I can get away with.	57		cigarettes per day?	62

127	How much do you think people risk harming themselves (physically or in other ways) if they: try marijuana once or twice?	62	140	On how many occasions have you sniffed glue, breathed the contents of an aerosol spray can, or inhaled other gases or sprays, in order to get high during the past 30 days?	68
128	How much do you think people risk harming themselves (physi-				
	cally or in other ways) if they: smoke marijuana regularly?	62	141	On how many occasions have you used phenoxydine (pox, px, breeze) in your lifetime?	68
129	How much do you think people risk harming themselves (physically or in other ways) if they: take one or two drinks of an alcoholic beverage (beer, wine, liquor) nearly every day?	63	142	On how many occasions have you used phenoxydine (pox, px, breeze) during the past 30 days?	69
130	How much do you think people risk harming themselves (physically or in other ways) if they: have five or more drinks once or twice each weekend?	63	143	On how many occasions have you used sedatives (tranquilizers, such as Valium or Xanax, barbiturates, or sleeping pills) without a doctor telling you to take them, in your lifetime?	69
131	On how many occasions have you had alcoholic beverages (beer, wine or hard liquor) to drink in your lifetime - more than just a few sips?	63	144	On how many occasions have you used sedatives (tranquilizers, such as Valium or Xanax, barbiturates, or sleeping pills) without a doctor telling you to take them, during the past 30 days?	70
132	On how many occasions have you had beer, wine or hard liquor to drink during the past 30 days?	64	145	On how many occasions have you used Methamphetamines (meth, speed, crank, crystal meth) in your lifetime?	70
133	On how many occasions have you used marijuana (grass, pot) or hashish (hash, hash oil) in your lifetime?	64	146	On how many occasions have you used Methamphetamines (meth, speed, crank, crystal meth) in the past 30 days?	71
134	On how many occasions have you used marijuana (grass, pot) or hashish (hash, hash oil) during the past 30 days?	65	147	On how many occasions have you used stimulants, other than Methamphetamines (such as amphetamines, Ritalin or Dexedrine) without a doctor telling you to take them, in your	
135	On how many occasions have you used LSD or other psychedelics in your lifetime?	65		lifetime?	71
136	On how many occasions have you used LSD or other psychedelics during the past 30 days?	66	148	On how many occasions have you used stimulants, other than Methamphetamines (such as amphetamines, Ritalin or Dexedrine) without a doctor telling you to take them, during	
137	On how many occasions have you used cocaine or crack in your			the past 30 days?	72
	lifetime?	66	149	On how many occasions have you used heroin or other opiates in your lifetime?	72
138	On how many occasions have you used cocaine or crack during				
	the past 30 days?	67	150	On how many occasions have you used heroin or other opiates during the past 30 days?	73
139	On how many occasions have you sniffed glue, breathed the con-		4.54	0.1	
	tents of an aerosol spray can, or inhaled other gases or sprays, in order to get high in your lifetime?	67	151	On how many occasions have you used MDMA ('X', 'E', or ecstasy) in your lifetime?	73
	order to get high in your metallie:	01 1		stasy in your metime:	13

152	On how many occasions have you used MDMA ('X', 'E', or ecstasy) during the past 30 days?	74	During the last month, about how many marijuana cigarettes, or the equivalent, did you smoke a day, on the average?	79
153	On how many occasions have you taken prescription drugs (such as Valium, Xanax, Ritalin, Adderall, OxyContin, Darvocet, or	164	If you drank alcohol (not just a sip or taste) in the past year, how did you usually get it?	79
	sleeping pills) on your own-that is, without a doctor telling you to take them in your lifetime?	74 165	If you drank alcohol (not just a sip or taste) in the past year, where did you usually drink it?	80
154	On how many occasions have you taken prescription drugs (such as Valium, Xanax, Ritalin, Adderall, OxyContin, Darvocet, or sleeping pills) on your own-that is, without a doctor telling you	166	If you smoked cigarettes (not just a puff or drag) in the past year, how did you usually get them?	81
155	to take them during the past 30 days?	75 167	If you smoked cigarettes (not just a puff or drag) in the past year, where did you usually smoke them?	82
155	medicines such as diet pills (for example, Dietac, Dexatrim or Prolamine), stay-awake pills (for example No-Doz, Vivarin, or Wake), or cough or cold medicines (robos, DXM, etc.) to get		During the past 30 days, how many times did you ride in a car or other vehicle driven by someone who had been drinking alcohol?	82
	high in your lifetime?	75 169	During the past 30 days, how many times did you drive a car or other vehicle when you had been drinking alcohol?	83
156	On how many occasions have you taken non-prescription medicines such as diet pills (for example, Dietac, Dexatrim or Prolamine), stay-awake pills (for example No-Doz, Vivarin, or Wake), or cough or cold medicines (robos, DXM, etc.) to get	170	How wrong would most adults (over 21) in your neighborhood think it is for kids your age: to use marijuana?	83
	high during the past 30 days?	76 171	How wrong would most adults (over 21) in your neighborhood think it is for kids your age: to drink alcohol?	83
L57	On how many occasions have you been drunk or very high from drinking alcoholic beverages during the past 30 days?	76 172	How wrong would most adults (over 21) in your neighborhood think it is for kids your age: to smoke cigarettes?	84
158	Think back over the last two weeks. How many times have you had five or more alcoholic drinks in a row?	77 173	How much do each of the following statements describe your neighborhood? crime and/or drug selling	84
159	Have you ever used smokeless tobacco (chew, snuff, plug, dipping tobacco, or chewing tobacco)?	77 174	How much do each of the following statements describe your neighborhood? fights	84
160	How often have you taken smokeless tobacco during the past 30 days?	77	How much do each of the following statements describe your neighborhood? lots of empty or abandoned buildings	85
	Have you ever smoked cigarettes?	78 176	How much do each of the following statements describe your neighborhood? lots of graffiti	85
162	How frequently have you smoked cigarettes during the past 30 days?	78 177	If I had to move, I would miss the neighborhood I now live in	85

178	My neighbors notice when I am doing a good job and let me know about it	86
179	I like my neighborhood.	86
180	There are lots of adults in my neighborhood I could talk to about something important.	86
181	I'd like to get out of my neighborhood	87
182	There are people in my neighborhood who are proud of me when I do something well	87
183	There are people in my neighborhood who encourage me to do my best	87
184	I feel safe in my neighborhood	88
185	Which of the following activities for people your age are available in your community? sports teams?	88
186	Which of the following activities for people your age are available in your community? scouting?	88
187	Which of the following activities for people your age are available in your community? boys and girls clubs?	89
188	Which of the following activities for people your age are available in your community? 4-H clubs?	89
189	Which of the following activities for people your age are available in your community? service clubs?	89
190	If a kid smoked marijuana in your neighborhood would he or she be caught by the police?	90
191	If a kid drank some beer, wine or hard liquor (for example, vodka, whiskey, or gin) in your neighborhood would he or she be caught by the police?	90
192	If a kid carried a handgun in your neighborhood would he or she be caught by the police?	90

193	If you wanted to get some cigarettes, how easy would it be for you to get some?	91
194	If you wanted to get some beer, wine or hard liquor (for example, vodka, whiskey, or gin), how easy would it be for you to get some?	91
195	If you wanted to get a drug like cocaine, LSD, or amphetamines, how easy would it be for you to get some?	91
196	If you wanted to get a handgun, how easy would it be for you to get one?	92
197	If you wanted to get some marijuana, how easy would it be for you to get some?	92
198	During the past 12 months, have you participated in any alcohol prevention programs or seen any alcohol prevention messages in your school or community? Yes, a school-based program focused on preventing underage drinking and/or drinking and driving	92
199	During the past 12 months, have you participated in any alcohol prevention programs or seen any alcohol prevention messages in your school or community? Yes, a community-based program focused on preventing underage drinking and/or drinking and driving (for example, through your church or temple or through youth groups like Boys and Girls Club or 4-H)	93
200	During the past 12 months, have you participated in any alcohol prevention programs or seen any alcohol prevention messages in your school or community? Yes, a media campaign addressing underage drinking and/or drinking and driving (for example, newspaper ads, posters, pamphlets, radio, TV)	93
201	During the past 12 months, have you participated in any alcohol prevention programs or seen any alcohol prevention messages in your school or community? No	93
202	How wrong do your parents feel it would be for YOU to: drink beer, wine or hard liquor (for example, vodka, whiskey or gin) regularly?	94
203	How wrong do your parents feel it would be for YOU to: smoke cigarettes?	94

204	How wrong do your parents feel it would be for YOU to: smoke marijuana?	94	218	If you drank some beer or wine or liquor (for example, vodka, whiskey, or gin) without your parents' permission, would you be caught by your parents?	99
205	How wrong do your parents feel it would be for YOU to: steal something worth more than \$5?	95	219	My family has clear rules about alcohol and drug use	99
206	How wrong do your parents feel it would be for YOU to: draw graffiti, write things, or draw pictures on buildings or other property (without the owner's permission)?	95	220	If you carried a handgun without your parents' permission, would you be caught by your parents?	100
	city (without the owner's permission):	33	221	If you skipped school would you be caught by your parents? $\ \ .$ .	100
207	How wrong do your parents feel it would be for YOU to: pick a fight with someone?	95	222	Do you feel very close to your mother?	100
208	During the past 12 months, have you talked with at least one		223	Do you share your thoughts and feelings with your mother?	101
	of your parents about the dangers of underage drinking and/or drinking and driving? By parents, we mean either your biological parents, adoptive parents, stepparents, or adult guardians -	0.6	224	My parents ask me what I think before most family decisions affecting me are made	101
	whether or not they live with you.	96	225	Do you share your thoughts and feelings with your father?	101
209	Have any of your brothers or sisters ever: drunk beer, wine or hard liquor (for example, vodka, whiskey or gin)?	96	226	Do you enjoy spending time with your mother?	102
210	Have any of your brothers or sisters ever: smoked marijuana?	96	227	Do you enjoy spending time with your father?	102
211	Have any of your brothers or sisters ever: smoked cigarettes?	97	228	If I had a personal problem, I could ask my mom or dad for help.	102
212	Have any of your brothers or sisters ever: taken a handgun to		229	Do you feel very close to your father?	103
212	school?	97	230	My parents give me lots of chances to do fun things with them.	103
213	Have any of your brothers or sisters ever: been suspended or expelled from school?	97	231	My parents ask if I've gotten my homework done	103
214	The rules in my family are clear.	98	232	People in my family have serious arguments	104
215	People in my family often insult or yell at each other	98	233	Would your parents know if you did not come home on time?	104
216	When I am not at home, one of my parents knows where I am and who I am with	98	234	It is important to be honest with your parents, even if they become upset or you get punished.	104
217	We argue about the same things in my family over and over	99	235	My parents notice when I am doing a good job and let me know about it	105

236	How often do your parents tell you they're proud of you for something you've done?	105
237	How many brothers and sisters, including stepbrothers and stepsisters, do you have that are younger than you?	105
238	How many brothers and sisters, including stepbrothers and stepsisters, do you have that are older than you?	106
239	Have you changed homes in the past year (the last 12 months)?	106
240	How many times have you changed homes since kindergarten? .	106
241	Have you changed schools (including changing from elementary to middle and middle to high school) in the past year?	107
242	How many times have you changed schools since kindergarten (including changing from elementary to middle and middle to high school)?	107
243	Has anyone in your family ever had severe alcohol or drug problems?	?107
244	About how many adults (over 21) have you known personally who in the past year have: used marijuana, crack, cocaine, or other drugs?	108
245	About how many adults (over 21) have you known personally who in the past year have: sold or dealt drugs?	108
246	About how many adults (over 21) have you known personally who in the past year have: done other things that could get them in trouble with the police, like stealing, selling stolen goods, mugging or assaulting others, etc.?	108
247	About how many adults (over 21) have you known personally who in the past year have: gotten drunk or high?	109
248	How honest were you in filling out this survey?	100

### List of Figures

1	Grade Chart	13
2	Gender Chart	14
3	Age Chart	15
4	Ethnic Origin Chart	16

#### 1 INTRODUCTION

This report was generated from data collected on the 2008 Arkansas Prevention Needs Assessment Student Survey. This report contains basic frequency tables of all data collected and graphs on the selected demographic variables of grade, gender, age and ethnic origin. The graph on ethnic origin is represented as a bar chart rather than as a pie chart. This is because students were allowed to mark more than one response for ethnic origin as opposed to being allowed to mark only one response. The bars represent the percent of students who marked each of the ethnic categories.

Questions regarding the information found in this report can be directed to:

Pride Surveys
160 Vanderbilt Court

Bowling Green, KY 42103 1-800-279-6361 www.pridesurveys.com

## **Grade Chart**

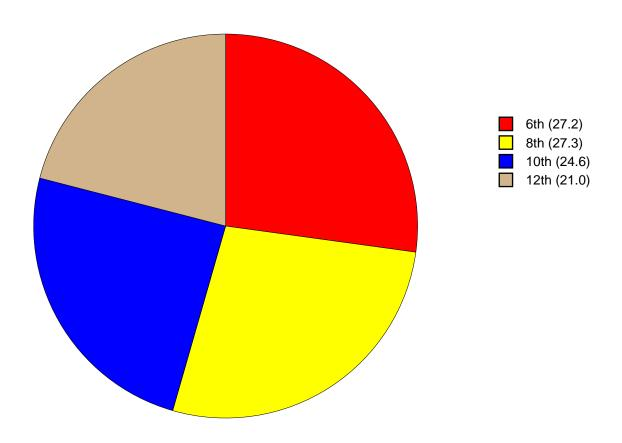


Figure 1: Grade Chart

## **Gender Chart**

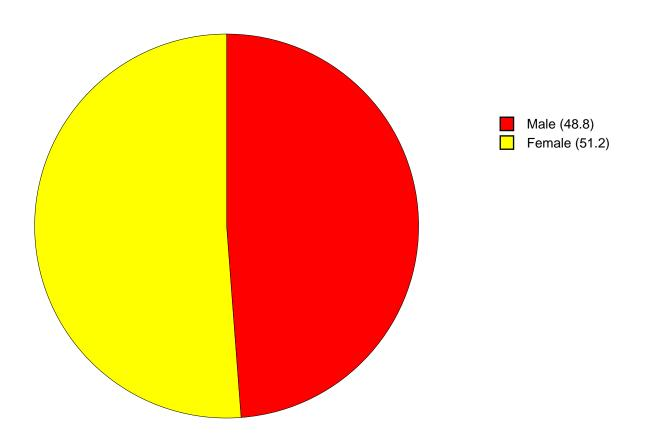


Figure 2: Gender Chart

# Age Chart

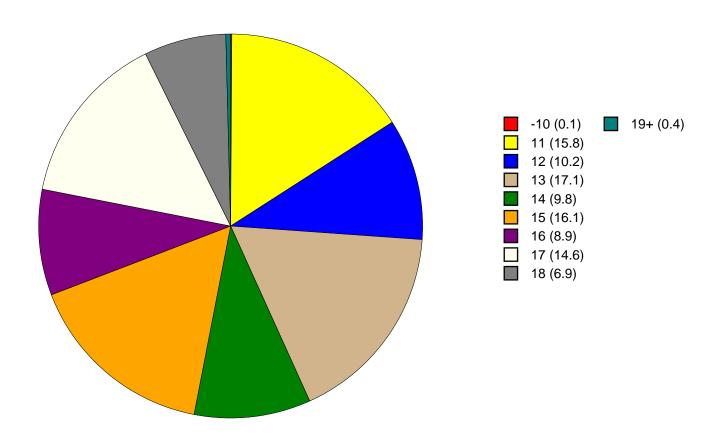


Figure 3: Age Chart

# **Ethnic Origin Chart**

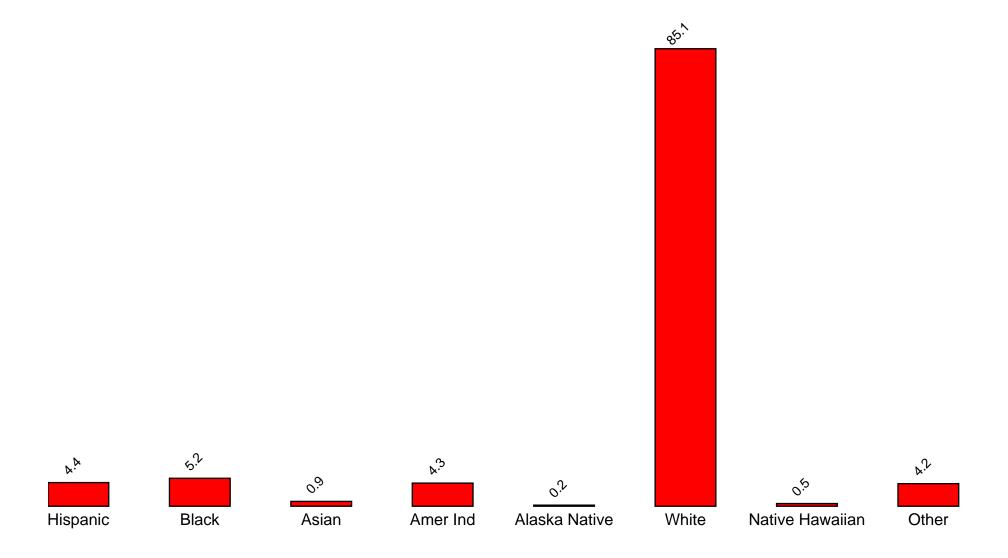


Figure 4: Ethnic Origin Chart

#### 2 PERCENTAGE TABLES

The following tables contain frequency distribution detailing how your students responded to each question on the survey. The tables appear in the same order as the questions on the survey. The tables include breakdowns by grade level as well as overall percentages. The *N* of *Valid* row is a frequency count of the number of valid responses to each question for each grade and overall. The *N* of *Miss* row is a frequency count of the number of invalid(marked more than one response) or missing (i.e. did not respond) responses to each question for each grade and overall.

For the questions that allowed more than one response (i.e. race, live with, etc.) each response becomes a separate table. If a student did not mark the response, that was counted as a NO response, and if they did mark the response, that was counted as a YES response. Since a non response is a valid response for these questions, the *N of Miss* will always be zero for these questions.

Table 1: Sex

Response	6	8	10	12	Total	
Male	48.4	49.8	48.2	49.1	48.8	
Female	51.6	50.2	51.8	50.9	51.2	
N of Valid	2008	2014	1823	1555	7400	
N of Miss	32	34	24	20	110	

Table 2: Age

Response	6	8	10	12	Total		
10 or younger	0.2	0.0	0.0	0.0	0.1		
11	58.3	0.0	0.0	0.0	15.8		
12	37.3	0.4	0.0	0.0	10.2		
13	4.1	59.1	0.0	0.0	17.1		
14	0.1	35.7	0.3	0.0	9.8		
15	0.0	4.6	60.5	0.0	16.1		
16	0.0	0.2	35.3	0.6	8.9		
17	0.0	0.0	3.6	65.0	14.6		
18	0.0	0.0	0.2	32.4	6.9		
19 or older	0.0	0.0	0.0	2.0	0.4		
N of Valid	2024	2023	1836	1570	7453		
N of Miss	16	25	11	5	57		

Table 3: Are you Hispanic or Latino?

Response	6	8	10	12	Total	
No	95.5	94.8	95.8	96.7	95.6	
Yes	4.5	5.2	4.2	3.3	4.4	
N of Valid	1829	1893	1730	1503	6955	
N of Miss	211	155	117	72	555	

Table 4: What is your race? Black or African American

Response	6	8	10	12	Total
No	95.3	93.6	95.0	95.6	94.8
Yes	4.7	6.4	5.0	4.4	5.2
N of Valid	2040	2048	1847	1575	7510
N of Miss	0	0	0	0	0

Table 5: What is your race? Asian

Response	6	8	10	12	Total
No	99.6	98.9	99.0	98.9	99.1
Yes	0.4	1.1	1.0	1.1	0.9
N of Valid	2040	2048	1847	1575	7510
N of Miss	0	0	0	0	0

Table 6: What is your race? American Indian

Response	6	8	10	12	Total
No	93.5	94.7	97.2	98.0	95.7
Yes	6.5	5.3	2.8	2.0	4.3
N of Valid	2040	2048	1847	1575	7510
N of Miss	0	0	0	0	0

Table 7: What is your race? Alaska Native

Response	6	8	10	12	Total	
No	99.9	99.8	99.6	99.9	99.8	
Yes	0.1	0.2	0.4	0.1	0.2	
N of Valid	2040	2048	1847	1575	7510	
N of Miss	0	0	0	0	0	

Table 8: What is your race? White

Response	6	8	10	12	Total	
No	16.3	17.4	13.9	11.2	14.9	
Yes	83.7	82.6	86.1	88.8	85.1	
N of Valid	2040	2048	1847	1575	7510	
N of Miss	0	0	0	0	0	

Table 9: What is your race? Native Hawaiian or Other Pacific Islander

Response	6	8	10	12	Total		
No	99.6	99.5	99.4	99.4	99.5		
Yes	0.4	0.5	0.6	0.6	0.5		
N of Valid	2040	2048	1847	1575	7510		
N of Miss	0	0	0	0	0		

Table 10: What is your race? Other

Response	6	8	10	12	Total	
No	95.3	95.3	95.6	97.1	95.8	
Yes	4.7	4.7	4.4	2.9	4.2	
N of Valid	2040	2048	1847	1575	7510	
N of Miss	0	0	0	0	0	

Table 11: What is the highest level of schooling completed by your mother or father?

Response	6	8	10	12	Total
Completed grade school or less	2.3	1.6	8.0	1.2	1.5
Some high school	5.3	9.1	9.4	11.0	8.6
Completed high school	17.3	22.3	23.5	27.2	22.3
Some college	14.1	16.5	19.8	23.5	18.2
Completed college	23.2	22.6	24.4	22.7	23.2
Graduate or professional school after col-	7.3	7.7	9.0	8.5	8.1
lege					
Don't know	29.4	19.1	11.6	4.7	16.9
Does not apply	1.0	1.2	1.5	1.2	1.2
N of Valid	1947	1998	1821	1560	7326
N of Miss	93	50	26	15	184

Table 12: Think of where you live most of the time. Which of the following people live there with you? Mother

Response	6	8	10	12	Total	
No	14.5	16.2	18.2	21.4	17.3	
Yes	85.5	83.8	81.8	78.6	82.7	
N of Valid	2040	2048	1847	1575	7510	
N of Miss	0	0	0	0	0	

Table 13: Think of where you live most of the time. Which of the following people live there with you? Stepmother

Response	6	8	10	12	Total	
No	94.7	93.6	92.5	93.3	93.6	
Yes	5.3	6.4	7.5	6.7	6.4	
N of Valid	2040	2048	1847	1575	7510	
N of Miss	0	0	0	0	0	

Table 14: Think of where you live most of the time. Which of the following people live there with you? Foster Mother

Response	6	8	10	12	Total
No	99.3	99.3	99.7	99.6	99.5
Yes	0.7	0.7	0.3	0.4	0.5
N of Valid	2040	2048	1847	1575	7510
N of Miss	0	0	0	0	0

Table 15: Think of where you live most of the time. Which of the following people live there with you? Grandmother

Response	6	8	10	12	Total	
No	88.3	89.0	90.2	91.0	89.5	
Yes	11.7	11.0	9.8	9.0	10.5	
N of Valid	2040	2048	1847	1575	7510	
N of Miss	0	0	0	0	0	

Table 16: Think of where you live most of the time. Which of the following people live there with you? Aunt

Response	6	8	10	12	Total	
No	96.3	96.9	97.8	98.0	97.2	
Yes	3.7	3.1	2.2	2.0	2.8	
N of Valid	2040	2048	1847	1575	7510	
N of Miss	0	0	0	0	0	

Table 17: Think of where you live most of the time. Which of the following people live there with you? Father

Response	6	8	10	12	Total	
No	38.5	40.3	42.0	41.8	40.6	
Yes	61.5	59.7	58.0	58.2	59.4	
N of Valid	2040	2048	1847	1575	7510	
N of Miss	0	0	0	0	0	

Table 18: Think of where you live most of the time. Which of the following people live there with you? Stepfather

Response	6	8	10	12	Total	
No	84.2	82.0	80.8	84.4	82.8	
Yes	15.8	18.0	19.2	15.6	17.2	
N of Valid	2040	2048	1847	1575	7510	
N of Miss	0	0	0	0	0	

Table 19: Think of where you live most of the time. Which of the following people live there with you? Foster Father

Response	6	8	10	12	Total	
No	99.7	99.3	99.6	99.6	99.5	
Yes	0.3	0.7	0.4	0.4	0.5	
N of Valid	2040	2048	1847	1575	7510	
N of Miss	0	0	0	0	0	

Table 20: Think of where you live most of the time. Which of the following people live there with you? Grandfather

Response	6	8	10	12	Total	
No	92.6	93.6	94.4	95.7	94.0	
Yes	7.4	6.4	5.6	4.3	6.0	
N of Valid	2040	2048	1847	1575	7510	
N of Miss	0	0	0	0	0	

Table 21: Think of where you live most of the time. Which of the following people live there with you? Uncle

Response	6	8	10	12	Total	
No	95.0	96.5	97.5	97.5	96.5	
Yes	5.0	3.5	2.5	2.5	3.5	
N of Valid	2040	2048	1847	1575	7510	
N of Miss	0	0	0	0	0	

Table 22: Think of where you live most of the time. Which of the following people live there with you? Other Adults

Response	6	8	10	12	Total
No	97.7	97.2	97.1	96.4	97.2
Yes	2.3	2.8	2.9	3.6	2.8
N of Valid	2040	2048	1847	1575	7510
N of Miss	0	0	0	0	0

Table 23: Think of where you live most of the time. Which of the following people live there with you? Brother(s)

Response	6	8	10	12	Total	
No	55.7	57.0	59.7	64.1	58.8	
Yes	44.3	43.0	40.3	35.9	41.2	
N of Valid	2040	2048	1847	1575	7510	
N of Miss	0	0	0	0	0	

Table 24: Think of where you live most of the time. Which of the following people live there with you? Stepbrother(s)

Response	6	8	10	12	Total	
No	95.2	93.3	94.9	95.9	94.7	
Yes	4.8	6.7	5.1	4.1	5.3	
N of Valid	2040	2048	1847	1575	7510	
N of Miss	0	0	0	0	0	

Table 25: Think of where you live most of the time. Which of the following people live there with you? Sister(s)

Response	6	8	10	12	Total	
No	57.3	58.0	58.5	65.8	59.6	
Yes	42.7	42.0	41.5	34.2	40.4	
N of Valid	2040	2048	1847	1575	7510	
N of Miss	0	0	0	0	0	

Table 26: Think of where you live most of the time. Which of the following people live there with you? Stepsister(s)

Response	6	8	10	12	Total
No	95.1	94.5	95.0	96.1	95.1
Yes	4.9	5.5	5.0	3.9	4.9
N of Valid	2040	2048	1847	1575	7510
N of Miss	0	0	0	0	0

Table 27: Think of where you live most of the time. Which of the following people live there with you? Other Children

Response	6	8	10	12	Total
No	95.9	95.5	94.8	94.7	95.3
Yes	4.1	4.5	5.2	5.3	4.7
N of Valid	2040	2048	1847	1575	7510
N of Miss	0	0	0	0	0

Table 28: In my school, students have lots of chances to help decide things like class activities and rules.

Response	6	8	10	12	Total	
NO!	17.8	14.3	13.5	16.5	15.5	
no	41.1	36.1	36.3	33.8	37.0	
yes	34.0	41.6	41.7	40.8	39.4	
YES!	7.1	8.0	8.4	8.9	8.0	
N of Valid	1998	2020	1840	1571	7429	
N of Miss	42	28	7	4	81	

Table 29: Teachers ask me to work on special classroom projects.

Response	6	8	10	12	Total
NO!	9.9	11.3	9.2	7.5	9.6
no	36.5	44.7	42.4	39.3	40.8
yes	41.1	37.5	42.3	44.9	4
YES!	12.5	6.5	6.1	8.3	
N of Valid	2003	2026	1838	1569	
N of Miss	37	22	9	6	

Table 30: My teacher(s) notices when I am doing a good job and lets me know about it.

Response	6	8	10	12	Total	
NO!	3.7	5.2	4.8	4.5	4.6	
no	11.3	18.7	20.8	19.1	17.3	
yes	51.0	51.5	55.9	57.4	53.7	
YES!	34.0	24.6	18.5	19.0	24.4	
N of Valid	2016	2012	1840	1566	7434	
N of Miss	24	36	7	9	76	

Table 31: There are lots of chances for students in my school to get involved in sports, clubs, and other school activities outside of class.

Response	6	8	10	12	Total	
NO!	2.0	2.0	1.1	1.5	1.7	
no	8.6	4.8	4.1	3.7	5.4	
yes	36.1	31.8	32.0	37.1	34.1	
YES!	53.3	61.5	62.8	57.7	58.8	
N of Valid	2017	2028	1840	1572	7457	
N of Miss	23	20	7	3	53	

Table 32: There are lots of chances for students in my school to talk with a teacher one-on-one.

Response	6	8	10	12	Total	
NO!	3.7	3.8	3.5	2.9	3.5	
no	15.2	17.2	18.6	16.5	16.8	
yes	46.8	48.7	52.8	55.9	50.7	
YES!	34.3	30.3	25.1	24.7	28.9	
N of Valid	2012	2023	1838	1569	7442	
N of Miss	28	25	9	6	68	

Table 33: I feel safe at my school.

Response	6	8	10	12	Total
NO!	3.1	6.2	5.2	4.7	4.8
no	8.0	12.3	10.7	9.5	10.2
yes	37.2	49.3	54.4	55.2	48.5
YES!	51.7	32.1	29.7	30.6	36.5
N of Valid	2012	2018	1839	1567	7436
N of Miss	28	30	8	8	74

Table 34: The school lets my parents know when I have done something well.

Response	6	8	10	12	Total	
NO!	8.6	14.6	17.5	20.3	14.9	
no	28.5	41.0	47.1	46.8	40.3	
yes	41.5	34.1	27.3	26.8	32.9	
YES!	21.5	10.3	8.2	6.1	11.9	
N of Valid	2009	2013	1837	1563	7422	
N of Miss	31	35	10	12	88	

Table 35: My teachers praise me when I work hard in school.

Response	6	8	10	12	Total	
NO!	10.9	12.4	12.0	10.1	11.4	
no 2	26.6	36.2	37.2	37.2	34.1	
yes	43.6	40.9	42.0	43.7	42.5	
YES!	18.9	10.6	8.8	8.9	12.0	
N of Valid 1	1984	2007	1833	1567	7391	
N of Miss	56	41	14	8	119	

Table 36: Are your school grades better than the grades of most students in your class?

Response	6	8	10	12	Total	
NO!	9.9	9.7	8.9	6.3	8.8	
no	33.1	30.9	30.9	27.8	30.9	
yes	39.3	43.0	44.5	49.2	43.7	
YES!	17.7	16.4	15.6	16.6	16.6	
N of Valid	1979	2023	1832	1566	7400	
N of Miss	61	25	15	9	110	

Table 37: I have lots of chances to be part of class discussions or activities.

Response	6	8	10	12	Total	
NO!	3.2	3.4	2.3	2.4	2.8	
no	14.6	15.5	13.7	12.8	14.3	
yes	49.9	54.3	60.2	63.0	56.4	
YES!	32.3	26.8	23.8	21.8	26.5	
N of Valid	1994	2013	1826	1567	7400	
N of Miss	46	35	21	8	110	

Table 38: Now thinking back over the past year in school, how often did you: enjoy being in school?

Response	6	8	10	12	Total	
Never	7.7	9.1	7.4	6.8	7.8	
Seldom	9.0	12.0	14.7	15.1	12.5	
Sometimes	36.9	36.8	39.8	41.9	38.7	
Often	25.2	26.7	27.0	27.1	26.4	
Almost always	21.2	15.5	11.0	9.2	14.6	
N of Valid	2011	2018	1840	1569	7438	
N of Miss	29	30	7	6	72	

Table 39: Now thinking back over the past year in school, how often did you: hate being in school?

Response	6	8	10	12	Total	
Never	17.1	7.7	4.6	4.1	8.7	
Seldom	26.8	30.9	27.0	25.7	27.7	
Sometimes	32.0	32.6	35.5	37.1	34.1	
Often	13.7	16.4	22.0	23.0	18.5	
Almost always	10.3	12.4	10.8	10.2	11.0	
N of Valid	1995	2014	1835	1566	7410	
N of Miss	45	34	12	9	100	

Table 40: Now thinking back over the past year in school, how often did you: try to do your best work in school?

Response	6	8	10	12	Total	
Never	0.3	0.9	0.9	0.5	0.6	
Seldom	1.3	3.1	4.2	5.1	3.3	
Sometimes	7.2	12.4	18.0	22.1	14.4	
Often	18.6	27.7	34.4	37.7	29.0	
Almost always	72.5	55.9	42.5	34.7	52.6	
N of Valid	2001	2009	1832	1564	7406	
N of Miss	39	39	15	11	104	

Table 41: How often do you feel that the school work you are assigned is meaningful and important?

Response	6	8	10	12	Total		
Never	5.3	7.8	7.3	7.7	7.0		
Seldom	9.0	15.4	23.2	25.0	17.6		
Sometimes	23.0	32.1	37.9	39.5	32.6		
Often	31.0	28.9	22.9	21.5	26.4		
Almost always	31.8	15.8	8.7	6.3	16.3		
N of Valid	1999	2015	1832	1563	7409		
N of Miss	41	33	15	12	101		

Table 42: Putting them all together, what were your grades like last year?

Response	6	8	10	12	Total	
Mostly F's	1.3	2.0	1.1	0.3	1.2	
Mostly D's	2.6	5.2	5.9	2.6	4.1	
Mostly C's	16.3	22.3	22.9	21.3	20.6	
Mostly B's	39.9	37.8	41.6	44.9	40.8	
Mostly A's	39.9	32.7	28.6	30.8	33.2	
N of Valid	1931	1954	1824	1560	7269	
N of Miss	109	94	23	15	241	

Table 43: How important do you think the things you are learning in school are going to be for your later life?

Response	6	8	10	12	Total	
Very important	55.0	35.2	19.8	14.5	32.4	
Quite important	25.5	27.3	29.0	26.5	27.1	
Fairly important	13.2	24.9	30.8	37.3	25.8	
Slightly important	5.1	10.0	17.1	18.0	12.1	
Not at all important	1.2	2.7	3.3	3.7	2.6	
N of Valid	2009	2019	1839	1569	7436	
N of Miss	31	29	8	6	74	

Table 44: How interesting are most of your courses to you?

Response	6	8	10	12	Total
Very interesting and stimulating	17.3	7.6	4.6	5.0	8.9
Quite interesting	33.4	26.2	19.9	19.7	25.2
Fairly interesting	32.9	36.2	44.2	44.3	39.0
Slightly dull	10.8	20.0	23.1	23.1	19.0
Very dull	5.6	10.0	8.2	7.9	7.9
N of Valid	1964	2010	1836	1569	7379
N of Miss	76	38	11	6	131

Table 45: During the LAST FOUR WEEKS how many whole days of school have you missed because you skipped or 'cut'?

Response 6	8	10	12	Total	
None 74.0	75.6	74.4	63.2	72.2	
1 11.4	11.2	11.7	14.8	12.2	
2 6.3	5.4	6.6	9.0	6.7	
3 4.0	3.6	3.6	6.4	4.3	
4-5 2.8	2.9	2.1	4.5	3.0	
6-10 1.1	0.7	1.1	1.7	1.1	
11 or more 0.4	0.6	0.5	0.4	0.5	
N of Valid 1961	1992	1825	1562	7340	
N of Miss 79	56	22	13	170	

Table 46: Think of your four best friends (the friends you feel closest to). In the past year (12 months), how many of your best friends have: participated in clubs, organizations or activities at school?

Response	6	8	10	12	Total	
0	11.7	9.7	6.7	7.1	8.9	
1	12.9	10.8	10.0	7.4	10.4	
2	18.4	17.2	15.8	18.3	17.4	
3	15.1	17.6	18.1	16.1	16.7	
4	41.9	44.8	49.3	51.2	46.5	
N of Valid	1981	2009	1833	1561	7384	
N of Miss	59	39	14	14	126	

Table 47: Think of your four best friends (the friends you feel closest to). In the past year (12 months), how many of your best friends have: smoked cigarettes?

Response	6	8	10	12	Total	
0	89.5	66.8	46.3	35.2	61.2	
1	6.7	14.8	19.1	19.1	14.6	
2	1.9	7.7	13.5	18.2	9.8	
3	1.0	4.5	8.4	10.2	5.7	
4	1.0	6.2	12.8	17.3	8.7	
N of Valid	1991	2011	1827	1562	7391	
N of Miss	49	37	20	13	119	

Table 48: Think of your four best friends (the friends you feel closest to). In the past year (12 months), how many of your best friends have: tried beer, wine or hard liquor (for example, vodka, whiskey, or gin) when their parents didn't know about it?

Response	6	8	10	12	Total	
0	82.2	52.9	29.3	23.2	48.7	
1	9.6	16.7	15.8	14.2	14.1	
2	3.9	10.8	14.9	15.8	11.0	
3	1.9	7.1	12.2	12.4	8.1	
4	2.4	12.5	27.8	34.4	18.2	
N of Valid	1990	2008	1832	1560	7390	
N of Miss	50	40	15	15	120	

Table 49: Think of your four best friends (the friends you feel closest to). In the past year (12 months), how many of your best friends have: made a commitment to stay drug-free?

Response	6	8	10	12	Total	
0	10.3	18.3	23.5	26.0	19.1	
1	4.7	10.1	15.4	16.8	11.4	
2	6.1	9.3	12.9	14.0	10.3	
3	10.1	12.2	12.1	9.9	11.1	
4	68.9	50.1	36.1	33.3	48.1	
N of Valid	1978	2006	1824	1564	7372	
N of Miss	62	42	23	11	138	

Table 50: Think of your four best friends (the friends you feel closest to). In the past year (12 months), how many of your best friends have: used marijuana?

Response	6	8	10	12	Total
0	96.5	80.4	61.2	50.5	73.6
1	2.2	8.3	13.7	17.0	9.9
2	0.5	4.9	10.4	11.3	6.4
3	0.4	2.7	6.7	8.9	4.4
4	0.4	3.6	8.0	12.3	5.7
N of Valid	1968	2006	1820	1556	7350
N of Miss	72	42	27	19	160

Table 51: Think of your four best friends (the friends you feel closest to). In the past year (12 months), how many of your best friends have: tried to do well in school?

Response	6	8	10	12	Total	
0	2.0	4.3	3.5	3.7	3.4	
1	4.0	5.6	6.4	6.9	5.7	
2	8.1	12.6	15.5	16.8	13.0	
3	15.7	21.0	23.5	22.2	20.5	
4	70.1	56.5	51.1	50.4	57.5	
N of Valid	1995	2007	1825	1557	7384	
N of Miss	45	41	22	18	126	

Table 52: Think of your four best friends (the friends you feel closest to). In the past year (12 months), how many of your best friends have: used LSD, cocaine, amphetamines, or other illegal drugs?

Response	6	8	10	12	Total		
0	97.5	88.8	84.5	80.8	88.4		
1	1.4	6.1	8.3	9.5	6.1		
2	0.5	2.9	3.3	4.3	2.6		
3	0.4	8.0	2.0	2.1	1.2		
4	0.2	1.5	1.9	3.3	1.6		
N of Valid	1984	2010	1824	1562	7380		
N of Miss	56	38	23	13	130		

Table 53: Think of your four best friends (the friends you feel closest to). In the past year (12 months), how many of your best friends have: been suspended from school?

Response	6	8	10	12	Total
0	73.8	61.1	66.9	74.6	68.8
1	16.3	18.7	15.7	14.1	16.4
2	5.3	9.2	9.2	5.9	7
3	1.8	5.3	3.7	2.6	
4	2.8	5.6	4.4	2.8	
N of Valid	1982	2011	1830	1561	
N of Miss	58	37	17	14	

Table 54: Think of your four best friends (the friends you feel closest to). In the past year (12 months), how many of your best friends have: liked school?

Response	6	8	10	12	Total	
0	17.4	26.6	27.6	29.0	24.9	
1	10.5	12.3	13.8	14.9	12.8	
2	20.1	22.9	25.6	24.0	23.0	
3	22.4	17.1	15.7	15.3	17.8	
4	29.6	21.1	17.3	16.7	21.5	
N of Valid	1985	2010	1825	1556	7376	
N of Miss	55	38	22	19	134	

Table 55: Think of your four best friends (the friends you feel closest to). In the past year (12 months), how many of your best friends have: carried a handgun?

Response	6	8	10	12	Total
0	93.7	91.8	90.3	87.9	91.1
1	3.2	4.1	4.9	6.7	4.6
2	0.9	1.6	2.1	2.6	1.7
3	0.7	0.9	1.0	1.2	0
4	1.5	1.5	1.8	1.7	
N of Valid	1981	2010	1825	1564	
N of Miss	59	38	22	11	

Table 56: Think of your four best friends (the friends you feel closest to). In the past year (12 months), how many of your best friends have: sold illegal drugs?

Response	6	8	10	12	Total
0	98.0	92.3	85.8	80.8	89.8
1	1.3	4.4	7.2	9.0	
2	0.3	1.3	3.6	5.0	
3	0.1	0.9	1.5	2.2	
4	0.3	1.0	1.8	2.9	
N of Valid	1983	2004	1821	1561	
N of Miss	57	44	26	14	

Table 57: Think of your four best friends (the friends you feel closest to). In the past year (12 months), how many of your best friends have: regularly attended religious services?

Response	6	8	10	12	Total	
0	23.1	16.8	13.9	17.3	17.8	
1	9.5	13.6	14.6	19.2	14.0	
2	12.8	19.2	22.6	22.5	19.1	
3	19.3	20.1	22.3	19.2	20.2	
4	35.3	30.3	26.7	21.9	28.9	
N of Valid	1906	1995	1827	1559	7287	
N of Miss	134	53	20	16	223	

Table 58: Think of your four best friends (the friends you feel closest to). In the past year (12 months), how many of your best friends have: stolen or tried to steal a motor vehicle such as a car or motorcycle?

Response	6	8	10	12	Total
0	95.9	92.2	91.2	93.4	93.2
1	2.5	4.3	5.6	3.8	4.0
2	0.9	2.0	1.6	1.7	1.6
3	0.2	8.0	0.7	0.3	
4	0.5	0.7	0.9	8.0	
N of Valid	1991	2015	1828	1564	
N of Miss	49	33	19	11	

Table 59: Think of your four best friends (the friends you feel closest to). In the past year (12 months), how many of your best friends have: been arrested?

Response	6	8	10	12	Total
0	95.3	83.0	78.8	79.7	84.6
1	3.5	10.2	11.6	10.9	8.
2	0.5	2.9	5.4	5.9	
3	0.3	2.1	2.0	1.6	
4	0.5	1.8	2.2	1.9	
N of Valid	1987	2014	1829	1563	
N of Miss	53	34	18	12	

Table 60: Think of your four best friends (the friends you feel closest to). In the past year (12 months), how many of your best friends have: dropped out of school?

Response	6	8	10	12	Total	
0	95.3	92.2	88.4	82.6	90.1	
1	3.5	4.8	7.8	12.3	6.8	
2	0.7	2.0	2.3	3.6	2.1	
3	0.3	0.3	0.8	0.7	0.5	
4	0.3	0.6	0.8	0.8	0.6	
N of Valid	1997	2012	1829	1565	7403	
N of Miss	43	36	18	10	107	

Table 61: Think of your four best friends (the friends you feel closest to). In the past year (12 months), how many of your best friends have: been members of a gang?

Response	6	8	10	12	Total
0	90.2	86.4	87.1	91.9	88.8
1	5.5	6.5	6.3	3.3	5.5
2	1.5	2.5	2.4	1.3	
3	0.7	1.2	1.1	1.2	
4	2.0	3.4	3.1	2.3	
N of Valid	1986	2009	1831	1563	
N of Miss	54	39	16	12	I

Table 62: What are the chances you would be seen as cool if you: smoked cigarettes?

Response	6	8	10	12	Total
No or very little chance	87.0	67.7	57.5	53.4	67.4
Little chance	7.2	14.5	21.9	25.0	16.6
Some chance	3.1	10.2	12.5	13.8	9.6
Pretty good chance	1.6	3.8	5.7	4.9	3.9
Very good chance	1.2	3.7	2.4	2.9	2.5
N of Valid	1986	2009	1829	1563	7387
N of Miss	54	39	18	12	123

Table 63: What are the chances you would be seen as cool if you: worked hard at school?

Response	6	8	10	12	Total	
No or very little chance	7.9	13.6	13.5	14.2	12.2	
Little chance	8.0	15.2	19.8	23.2	16.1	
Some chance	14.7	21.2	28.8	30.6	23.3	
Pretty good chance	23.1	25.6	22.8	20.2	23.1	
Very good chance	46.2	24.4	15.1	11.8	25.3	
N of Valid	1994	2009	1825	1562	7390	
N of Miss	46	39	22	13	120	

Table 64: What are the chances you would be seen as cool if you: began drinking alcoholic beverages regularly, that is, at least once or twice a month?

Response	6	8	10	12	Total	
No or very little chance	84.1	56.8	35.7	27.6	52.8	
Little chance	8.2	16.3	18.4	17.9	15.0	
Some chance	3.9	12.5	20.6	24.0	14.6	
Pretty good chance	1.8	8.1	16.6	19.5	10.9	
Very good chance	2.0	6.2	8.7	11.0	6.7	
N of Valid	1987	2011	1826	1561	7385	
N of Miss	53	37	21	14	125	

Table 65: What are the chances you would be seen as cool if you: defended someone who was being verbally abused at school?

Response	6	8	10	12	Total	
No or very little chance	17.7	14.9	11.5	10.2	13.8	
Little chance	8.9	13.5	15.0	16.7	13.3	
Some chance	14.1	19.8	27.4	29.9	22.3	
Pretty good chance	20.2	24.1	25.7	26.0	23.9	
Very good chance	39.2	27.6	20.4	17.2	26.7	
N of Valid	1970	2009	1830	1561	7370	
N of Miss	70	39	17	14	140	

Table 66: What are the chances you would be seen as cool if you: smoked marijuana?

Response	6	8	10	12	Total		
No or very little chance	93.0	74.7	59.5	52.0	71.1		
Little chance	2.9	9.8	16.0	16.5	10.9		
Some chance	1.3	6.2	11.5	16.1	8.3		
Pretty good chance	1.4	3.5	7.7	8.1	5.0		
Very good chance	1.4	5.8	5.2	7.2	4.8		
N of Valid	1984	2011	1822	1561	7378		
N of Miss	56	37	25	14	132		

Table 67: What are the chances you would be seen as cool if you: carried a handgun?

Response	6	8	10	12	Total	
No or very little chance	87.0	80.3	76.7	74.4	80.0	
Little chance	6.3	7.9	11.4	12.7	9.3	
Some chance	2.8	5.2	6.5	6.6	5.2	
Pretty good chance	1.8	2.9	2.8	3.2	2.7	
Very good chance	2.2	3.6	2.5	3.1	2.9	
N of Valid	1980	2009	1826	1565	7380	
N of Miss	60	39	21	10	130	

Table 68: What are the chances you would be seen as cool if you: regularly volunteered to do community service?

Response	6	8	10	12	Total	
No or very little chance	24.5	34.1	32.6	31.1	30.5	
Little chance	13.2	19.6	24.5	25.2	20.3	
Some chance	19.0	21.2	24.3	24.8	22.2	
Pretty good chance	17.4	14.3	11.9	11.8	14.0	
Very good chance	25.8	10.8	6.7	7.0	13.0	
N of Valid	1978	2008	1829	1565	7380	
N of Miss	62	40	18	10	130	

Table 69: How old were you when you first: smoked marijuana?

Response	6	8	10	12	Total
Never	99.1	90.7	77.0	64.9	84.2
10 or younger	0.4	2.3	1.7	1.6	1.5
11	0.3	1.4	1.2	2.1	1.2
12	0.1	2.5	3.2	2.8	2.1
13	0.0	2.4	4.5	4.5	2.7
14	0.0	0.8	5.7	5.9	2.9
15	0.0	0.0	5.4	6.0	2.6
16	0.0	0.0	1.3	7.3	1.9
17 or older	0.0	0.0	0.2	4.8	1.0
N of Valid	2024	2030	1831	1565	7450
N of Miss	16	18	16	10	60

Table 70: How old were you when you first: smoked a cigarette, even just a puff?

Response	6	8	10	12	Total	
Never 8	7.1	69.3	52.7	41.9	64.3	
10 or younger	9.5	14.0	14.9	14.2	13.1	
11	2.6	4.9	6.1	5.8	4.7	
12	8.0	5.4	6.8	6.4	4.7	
13	0.0	5.0	7.1	6.1	4.4	
14	0.0	1.3	6.5	6.1	3.2	
15	0.0	0.1	4.8	6.4	2.5	
16	0.0	0.0	1.0	6.9	1.7	
17 or older	0.0	0.0	0.2	6.1	1.3	
N of Valid 20	014	2019	1827	1565	7425	
N of Miss	26	29	20	10	85	

Table 71: How old were you when you first: had more than a sip or two of beer, wine or hard liquor (for example, vodka, whiskey, or gin)?

Response	6	8	10	12	Total	
Never	75.7	53.5	34.5	24.5	48.7	
10 or younger	15.3	14.6	12.0	9.7	13.1	
11	6.9	7.3	4.9	3.1	5.7	
12	1.9	9.3	8.0	6.4	6.4	
13	0.2	11.8	11.1	8.1	7.7	
14	0.0	3.3	15.6	10.8	7.0	
15	0.0	0.2	11.5	14.0	5.8	
16	0.0	0.0	2.1	15.1	3.7	
17 or older	0.0	0.0	0.3	8.1	1.8	
N of Valid	2010	2022	1829	1560	7421	
N of Miss	30	26	18	15	89	

Table 72: How old were you when you first: began drinking alcoholic beverages regularly, that is, at least once or twice a month?

Response	6	8	10	12	Total
Never	97.7	86.2	71.1	57.5	79.6
10 or younger	0.9	2.0	1.2	0.6	1.2
11	1.0	1.5	1.0	0.6	1.1
12	0.3	3.2	2.2	1.5	1.8
13	0.0	5.0	4.6	3.1	3.1
14	0.0	1.8	7.5	5.0	3.4
15	0.0	0.4	9.9	7.6	4.1
16	0.0	0.0	2.4	13.8	3.5
17 or older	0.0	0.0	0.1	10.3	2.2
N of Valid	2016	2028	1832	1562	7438
N of Miss	24	20	15	13	72

Table 73: How old were you when you first: used phenoxydine (pox, px, breeze)?

Response	6	8	10	12	Total
Never	100.0	100.0	100.0	100.0	100.0
10 or younger	0.0	0.0	0.0	0.0	0.0
11	0.0	0.0	0.0	0.0	0.0
12	0.0	0.0	0.0	0.0	0.0
13	0.0	0.0	0.0	0.0	0.0
14	0.0	0.0	0.0	0.0	0.0
15	0.0	0.0	0.0	0.0	0.0
16	0.0	0.0	0.0	0.0	0.0
17 or older	0.0	0.0	0.0	0.0	0.0
N of Valid	1976	2021	1823	1557	7377
N of Miss	64	27	24	18	133

Table 74: How old were you when you first: got suspended from school?

Response	6	8	10	12	Total
Never	91.7	82.0	79.5	80.6	83.7
10 or younger	5.3	6.6	4.2	3.5	5.0
11	2.1	2.8	1.8	1.8	2.1
12	0.9	3.0	3.3	1.7	2.2
13	0.0	3.8	4.4	3.3	2.9
14	0.0	1.5	4.1	2.6	2.0
15	0.0	0.1	2.1	2.6	1.1
16	0.0	0.0	0.6	2.6	0.7
17 or older	0.0	0.1	0.1	1.3	0.3
N of Valid	2017	2026	1828	1564	7435
N of Miss	23	22	19	11	7

Table 75: How old were you when you first: got arrested?

Response	6	8	10	12	Total
Never	99.1	95.2	91.4	91.1	94.5
10 or younger	0.3	0.6	0.4	0.4	0.4
11	0.4	0.8	0.6	0.3	0.6
12	0.0	1.3	1.1	0.3	0.7
13	0.0	1.5	1.4	0.4	0.8
14	0.0	0.4	1.8	1.1	0.8
15	0.0	0.1	2.5	1.4	0.9
16	0.0	0.0	0.8	2.7	0.8
17 or older	0.0	0.0	0.0	2.4	0.5
N of Valid	2013	2024	1832	1559	7428
N of Miss	27	24	15	16	82

Table 76: How old were you when you first: carried a handgun?

Response	6	8	10	12	Total
Never	94.9	93.8	92.6	92.2	93.5
10 or younger	2.8	2.2	1.8	1.4	2.1
11	1.7	8.0	8.0	0.3	0.9
12	0.3	1.0	8.0	0.6	0.7
13	0.2	1.4	1.4	0.5	0.9
14	0.0	0.4	1.2	1.3	0.7
15	0.0	0.3	0.9	0.9	0.5
16	0.0	0.0	0.7	1.1	0.4
17 or older	0.0	0.0	0.0	1.7	0.4
N of Valid	2006	2010	1826	1554	7396
N of Miss	34	38	21	21	114

Table 77: How old were you when you first: attacked someone with the idea of seriously hurting them?

Response 6	8	10	12	Total
Never 86.7	80.6	77.9	76.0	80.6
10 or younger 5.8	5.0	4.5	4.5	5.0
11 5.8	2.9	1.6	1.2	3.0
12 1.4	4.1	2.1	1.7	2.4
13 0.2	5.3	3.8	2.3	2.9
14 0.0	1.9	4.5	2.7	2.2
15 0.0	0.1	3.7	3.2	1.6
16 0.0	0.0	1.5	5.0	1.4
17 or older 0.0	0.0	0.3	3.4	0.8
N of Valid 2008	2021	1831	1564	7424
N of Miss 32	27	16	11	86

Table 78: How old were you when you first: belonged to a gang?

Response	6	8	10	12	Total
Never	96.6	93.9	94.3	95.5	95.1
10 or younger	1.1	1.1	0.9	0.8	1.0
11	1.3	0.7	0.3	0.3	0.7
12	0.9	1.4	8.0	0.3	0.9
13	0.1	1.8	1.1	0.3	0.9
14	0.0	1.0	0.9	0.3	0.6
15	0.0	0.1	1.5	1.0	0.6
16	0.0	0.0	0.3	0.7	0.2
17 or older	0.0	0.0	0.0	0.7	0.1
N of Valid	2008	2019	1833	1561	7421
N of Miss	32	29	14	14	89

Table 79: How wrong do you think it is for someone your age to: take a handgun to school?

Response	6	8	10	12	Total
Very wrong	91.8	86.0	87.7	89.9	88.8
Wrong	6.4	11.2	8.8	6.9	8.4
A little bit wrong	1.2	1.9	2.8	2.4	2.0
Not wrong at all	0.5	1.0	0.7	0.8	0.8
N of Valid	2020	2033	1836	1566	7455
N of Miss	20	15	11	9	55

Table 80: How wrong do you think it is for someone your age to: steal anything worth more than \$5?

Response	6	8	10	12	Total	
Very wrong	67.5	59.7	54.8	61.7	61.0	
Wrong	26.3	29.1	32.1	28.2	28.9	
A little bit wrong	5.0	9.6	11.6	8.4	8.6	
Not wrong at all	1.1	1.6	1.5	1.7	1.5	
N of Valid	2021	2024	1833	1558	7436	
N of Miss	19	24	14	17	74	

Table 81: How wrong do you think it is for someone your age to: pick a fight with someone?

Response	6	8	10	12	Total	
Very wrong	52.2	35.7	29.9	34.7	38.5	
Wrong	30.0	32.5	34.6	33.7	32.6	
A little bit wrong	14.7	24.6	28.1	25.7	23.0	
Not wrong at all	3.1	7.1	7.4	5.8	5.8	
N of Valid	2009	2028	1822	1558	7417	
N of Miss	31	20	25	17	93	

Table 82: How wrong do you think it is for someone your age to: attack someone with the idea of seriously hurting them?

Response	6	8	10	12	Total
Very wrong	80.3	64.1	57.5	57.9	65.6
Wrong	13.0	22.0	25.8	25.6	21.2
A little bit wrong	4.8	10.1	12.7	12.4	9.8
Not wrong at all	1.9	3.8	3.9	4.1	3.4
N of Valid	2013	2023	1832	1561	7429
N of Miss	27	25	15	14	81

Table 83: How wrong do you think it is for someone your age to: stay away from school all day when their parents think they are at school?

Response	6	8	10	12	Total	
Very wrong	81.6	61.3	43.7	36.1	57.2	
Wrong	12.7	23.2	33.0	32.0	24.6	
A little bit wrong	4.1	11.3	19.4	24.7	14.2	
Not wrong at all	1.6	4.2	4.0	7.2	4.1	
N of Valid	2010	2030	1833	1565	7438	
N of Miss	30	18	14	10	72	

Table 84: How wrong do you think it is for someone your age to: drink beer, wine or hard liquor (for example, vodka, whiskey, or gin) regularly?

Response	6	8	10	12	Total	
Very wrong	86.4	60.8	40.2	32.6	56.7	
Wrong	7.9	17.8	22.8	23.5	17.5	
A little bit wrong	4.3	13.7	24.8	27.2	16.7	
Not wrong at all	1.3	7.7	12.2	16.8	9.0	
N of Valid	2015	2027	1831	1564	7437	
N of Miss	25	21	16	11	73	

Table 85: How wrong do you think it is for someone your age to: smoke cigarettes?

Response	6	8	10	12	Total	
Very wrong	87.2	66.7	49.5	33.5	61.0	
Wrong	9.2	18.1	22.6	22.9	17.8	
A little bit wrong	2.6	9.0	16.2	22.9	12.0	
Not wrong at all	1.0	6.2	11.7	20.7	9.2	
N of Valid	2015	2021	1834	1565	7435	
N of Miss	25	27	13	10	75	

Table 86: How wrong do you think it is for someone your age to: smoke marijuana?

Response	6	8	10	12	Total	
Very wrong	95.7	83.2	69.0	56.8	77.5	
Wrong	2.7	7.6	13.5	17.6	9.8	
A little bit wrong	0.9	4.5	10.0	12.1	6.5	
Not wrong at all	0.6	4.7	7.5	13.6	6.1	
N of Valid	2018	2022	1833	1564	7437	
N of Miss	22	26	14	11	73	

Table 87: How wrong do you think it is for someone your age to: use LSD, cocaine, amphetamines or another illegal drug?

Response	6	8	10	12	Total
Very wrong	97.4	92.9	91.1	87.3	92.5
Wrong	1.8	4.7	5.9	7.4	4.8
A little bit wrong	0.3	1.5	1.7	3.3	1.
Not wrong at all	0.5	0.9	1.3	2.0	
N of Valid	2015	2029	1834	1564	I
N of Miss	25	19	13	11	I

Table 88: At school during the past 12 months, did you receive help from the resource teacher, speech therapist or other special education teacher?

Response	6	8	10	12	Total	
No	78.9	86.1	91.3	91.3	86.7	
Yes	21.1	13.9	8.7	8.7	13.3	
N of Valid	1701	1778	1670	1428	6577	
N of Miss	339	270	177	147	933	

Table 89: How many times have you done the following things? done what feels good no matter what.

Response	6	8	10	12	Total	
Never	41.2	34.0	24.7	23.5	31.4	
I've done it, but not in the past year	16.9	13.9	13.4	12.9	14.4	
Less than once a month	7.1	12.2	13.9	15.4	11.9	
About once a month	5.2	9.0	11.9	11.4	9.2	
2 or 3 times a month	9.5	10.5	13.8	13.6	11.7	
Once a week or more	20.2	20.3	22.4	23.2	21.4	
N of Valid	1954	2003	1825	1554	7336	
N of Miss	86	45	22	21	174	

Table 90: How many times have you done the following things? done something dangerous because someone dared you to do it.

Response	6	8	10	12	Total
Never	64.9	45.8	35.8	36.3	46.5
I've done it, but not in the past year	19.9	25.0	26.3	26.6	24.3
Less than once a month	6.3	9.3	16.2	15.4	11.5
About once a month	2.9	6.9	8.0	9.4	6.6
2 or 3 times a month	2.6	6.0	8.1	7.0	5.8
Once a week or more	3.4	6.9	5.7	5.3	5.3
N of Valid	2003	2022	1836	1561	7422
N of Miss	37	26	11	14	88

Table 91: How many times have you done the following things? done crazy things even if they are a little dangerous.

Response	6	8	10	12	Total	
Never	50.8	32.3	21.0	23.1	32.6	
I've done it, but not in the past year	24.3	23.0	22.5	20.7	22.7	
Less than once a month	8.7	11.5	16.8	16.7	13.1	
About once a month	4.3	8.1	12.4	13.3	9.2	
2 or 3 times a month	4.1	9.9	12.8	12.1	9.5	
Once a week or more	7.8	15.1	14.6	14.1	12.8	
N of Valid	2005	2022	1835	1561	7423	
N of Miss	35	26	12	14	87	

Table 92: How many times in the past year (12 months) have you: been suspended from school?

Response	6	8	10	12	Total
Never	95.1	89.0	89.2	93.5	91.7
1 to 2 times	4.0	8.3	8.4	5.8	6
3 to 5 times	0.8	2.0	1.7	0.4	
6 to 9 times	0.0	0.5	0.4	0.1	
10 to 19 times	0.0	0.0	0.3	0.1	
20 to 29 times	0.0	0.1	0.0	0.0	
30 to 39 times	0.0	0.0	0.0	0.0	
40+ times	0.0	0.0	0.0	0.0	
N of Valid	2023	2027	1840	1563	
N of Miss	17	21	7	12	

Table 93: How many times in the past year (12 months) have you: carried a handgun?

Response	6	8	10	12	Total
Never	95.7	94.7	93.1	93.5	94.3
1 to 2 times	2.8	2.5	2.6	2.4	2.6
3 to 5 times	0.7	1.1	1.5	1.0	1.1
6 to 9 times	0.2	0.2	0.5	0.7	0.4
10 to 19 times	0.3	0.3	0.5	0.5	0.4
20 to 29 times	0.0	0.1	0.5	0.4	0.3
30 to 39 times	0.0	0.0	0.2	0.3	0.1
40+ times	0.2	0.9	1.1	1.2	8.0
N of Valid	2023	2024	1837	1561	7445
N of Miss	17	24	10	14	65

Table 94: How many times in the past year (12 months) have you: sold illegal drugs?

Response	6	8	10	12	Total
Never	99.8	98.1	94.9	91.1	96.3
1 to 2 times	0.1	0.9	2.3	2.6	1.4
3 to 5 times	0.0	0.1	1.0	1.3	0.6
6 to 9 times	0.0	0.1	0.5	1.1	0.4
10 to 19 times	0.0	0.1	0.5	1.7	0.5
20 to 29 times	0.0	0.2	0.3	0.6	0.3
30 to 39 times	0.0	0.0	0.0	0.3	0.1
40+ times	0.0	0.5	0.5	1.4	0.6
N of Valid	2002	2010	1830	1561	7403
N of Miss	38	38	17	14	107

Table 95: How many times in the past year (12 months) have you: stolen or tried to steal a motor vehicle such as a car or motorcycle?

Response	6	8	10	12	Total
Never	99.1	97.2	96.8	98.1	97.8
1 to 2 times	0.7	1.9	2.2	1.2	1.5
3 to 5 times	0.1	0.4	0.5	0.2	0.3
6 to 9 times	0.0	0.2	0.1	0.1	0.1
10 to 19 times	0.0	0.1	0.1	0.1	0.1
20 to 29 times	0.0	0.0	0.1	0.1	0.0
30 to 39 times	0.0	0.0	0.0	0.0	0.0
40+ times	0.0	0.1	0.2	0.2	0.1
N of Valid	2020	2024	1834	1561	7439
N of Miss	20	24	13	14	71

Table 96: How many times in the past year (12 months) have you: participated in clubs, organizations or activities at school?

Response	8	10	12	Total	
Never 21.0	19.8	14.3	13.8	17.5	
1 to 2 times 26.3	21.1	15.8	12.5	19.4	
3 to 5 times 17.7	17.3	15.4	12.9	16.0	
6 to 9 times 9.5	8.9	10.9	10.7	9.9	
10 to 19 times 6.9	8.6	9.7	10.7	8.8	
20 to 29 times 4.0	4.8	6.9	9.2	6.0	
30 to 39 times 2.0	2.1	3.6	3.8	2.8	
40+ times 12.6	17.5	23.4	26.4	19.5	
N of Valid 1998	2020	1834	1562	7414	
N of Miss 42	28	13	13	96	

Table 97: How many times in the past year (12 months) have you: been arrested?

Response	6	8	10	12	Total
Never	98.9	96.1	93.9	93.7	95.8
1 to 2 times	1.0	2.8	4.7	5.0	3.2
3 to 5 times	0.1	0.4	0.7	0.9	0.5
6 to 9 times	0.0	0.4	0.3	0.3	0.3
10 to 19 times	0.0	0.1	0.1	0.1	0.1
20 to 29 times	0.0	0.1	0.1	0.0	0.0
30 to 39 times	0.0	0.0	0.1	0.0	0.0
40+ times	0.0	0.0	0.1	0.0	0.0
N of Valid	2009	2022	1832	1561	7424
N of Miss	31	26	15	14	86

Table 98: How many times in the past year (12 months) have you: done extra work on your own for school?

Response	6	8	10	12	Total	
Never 29	9.0	34.6	30.4	28.7	30.8	
1 to 2 times 28	3.9	23.5	21.0	19.2	23.4	
3 to 5 times 16	5.1	14.9	16.8	16.0	15.9	
6 to 9 times	3.3	9.5	11.3	12.0	10.1	
10 to 19 times 5	5.3	6.1	9.1	9.6	7.4	
20 to 29 times	2.9	4.4	5.0	5.9	4.4	
30 to 39 times	2.2	2.4	1.9	2.3	2.2	
40+ times 7	7.4	4.5	4.5	6.4	5.7	
N of Valid 19	97 2	2007	1828	1559	7391	
N of Miss	43	41	19	16	119	

Table 99: How many times in the past year (12 months) have you: attacked someone with the idea of seriously hurting them?

Response	6	8	10	12	Total
Never	87.6	82.0	81.8	84.0	83.9
1 to 2 times	8.3	10.3	11.8	9.6	10.0
3 to 5 times	2.0	2.8	3.2	3.5	2.9
6 to 9 times	1.0	2.0	1.6	1.3	1.5
10 to 19 times	0.4	0.8	0.9	0.8	0.7
20 to 29 times	0.2	0.7	0.4	0.3	0.4
30 to 39 times	0.0	0.2	0.2	0.1	0.1
40+ times	0.4	1.2	0.2	0.4	0.6
N of Valid	2010	2024	1837	1560	7431
N of Miss	30	24	10	15	79

Table 100: How many times in the past year (12 months) have you: been drunk or high at school?

Response	6	8	10	12	Total
Never	98.1	91.7	86.1	81.9	90.0
1 to 2 times	1.3	4.0	7.2	7.2	4.7
3 to 5 times	0.4	1.2	2.9	3.3	1
6 to 9 times	0.0	0.9	1.4	1.9	
10 to 19 times	0.1	8.0	0.9	1.2	
20 to 29 times	0.0	0.5	0.4	1.3	
30 to 39 times	0.0	0.1	0.3	0.6	I
40+ times	0.0	0.7	8.0	2.5	
N of Valid	2007	2027	1835	1560	
N of Miss	33	21	12	15	

Table 101: How many times in the past year (12 months) have you: volunteered to do community service?

Response	6	8	10	12	Total	
Never	50.3	57.8	54.4	48.0	52.9	
1 to 2 times	22.2	19.5	17.7	17.5	19.4	
3 to 5 times	11.1	9.4	11.9	11.8	11.0	
6 to 9 times	6.3	5.5	6.8	7.6	6.5	
10 to 19 times	3.6	3.0	4.0	6.5	4.1	
20 to 29 times	1.9	1.8	2.5	3.4	2.3	
30 to 39 times	0.9	0.7	1.1	1.4	1.0	
40+ times	3.8	2.2	1.6	3.7	2.8	
N of Valid	1992	2022	1837	1563	7414	
N of Miss	48	26	10	12	96	

Table 102: How many times in the past year (12 months) have you: taken a handgun to school?

Response	6	8	10	12	Total
Never	99.8	99.6	99.3	99.0	99.4
1 to 2 times	0.2	0.3	0.4	0.3	0.
3 to 5 times	0.0	0.0	0.1	0.3	
6 to 9 times	0.0	0.0	0.0	0.3	
10 to 19 times	0.0	0.0	0.0	0.1	
20 to 29 times	0.0	0.0	0.0	0.0	
30 to 39 times	0.0	0.0	0.1	0.0	I
40+ times	0.0	0.0	0.1	0.1	I
N of Valid	2016	2020	1835	1561	1
N of Miss	24	28	12	14	

Table 103: Are you currently on probation, or assigned a probation officer with Juvenile Court?

Response	6	8	10	12	Total
No	99.1	96.7	96.1	95.7	97.0
Yes	0.9	3.3	3.9	4.3	3.0
N of Valid	1930	1957	1790	1537	7214
N of Miss	110	91	57	38	296

Table 104: Have you ever belonged to a gang?

Response	6	8	10	12	Total
No	93.5	89.9	90.8	93.5	91.8
No, but would like to	1.6	2.1	1.7	1.5	1.7
Yes, in the past	3.3	4.4	4.3	3.2	3.8
Yes, belong now	1.4	3.3	3.0	1.6	2.4
Yes, but would like to get out	0.3	0.3	0.2	0.1	0.2
N of Valid	1997	2018	1833	1562	7410
N of Miss	43	30	14	13	100

Table 105: If you have ever belonged to a gang, did that gang have a name?

Response	6	8	10	12	Total
No	8.0	6.7	6.8	7.6	7.2
Yes	4.0	7.1	7.3	4.8	5.8
I have never belonged to a gang	88.0	86.2	85.9	87.7	86.9
N of Valid	1983	2013	1817	1549	7362
N of Miss	57	35	30	26	148

Table 106: You're looking at CD's in a music store with a friend. You look up and see her slip a CD under her coat. She smiles and says 'Which one do you want? Go ahead, take it while nobody's around.' There is nobody in sight, no employees and no other customers. What would you do now?

Response	6	8	10	12	Total	
Ignore her	12.3	17.1	18.9	23.8	17.7	
Grab a CD and leave the store	2.5	8.5	11.5	10.3	8.0	
Tell her to put the CD back	65.8	45.8	35.3	31.9	45.7	
Act like it is a joke, and ask her to put	19.4	28.6	34.3	33.9	28.7	
the CD back						
N of Valid	1994	2015	1826	1556	7391	
N of Miss	46	33	21	19	119	

Table 107: You are visiting another part of town, and you don't know any of the people your age there. You are walking down the street, and some teenager you don't know is walking toward you. He is about your size, and as he is about to pass you, he deliberately bumps into you and you almost lose your balance. What would you say or do?

Response	6	8	10	12	Total	
Push the person back	11.8	18.4	15.6	14.5	15.1	
Say 'Excuse me' and keep on walking	54.3	46.5	46.3	51.2	49.5	
Say 'Watch where you are going' and	28.3	24.9	26.0	22.4	25.5	
keep on walking						
Swear at the person and walk away	5.6	10.4	12.0	11.9	9.8	
N of Valid	1973	2000	1818	1551	7342	
N of Miss	67	48	29	24	168	

Table 108: You are at a party at someone's house, and one of your friends offers you a drink containing alcohol. What would you say or do?

Response	6	8	10	12	Total
Drink it	5.6	23.1	40.3	46.9	27.6
Tell your friend, 'No thanks, I don't drink'	49.4	36.7	26.5	20.9	34.3
and suggest that you and your friend go					
and do something else					
Just say, 'No thanks' and walk away	28.1	28.4	25.1	26.8	27.2
Make up a good excuse, tell your friend	17.0	11.8	8.1	5.5	10.9
you had something else to do, and leave					
N of Valid	1987	2014	1821	1558	7380
N of Miss	53	34	26	17	130

Table 109: It's 8:00 on a weeknight and you are about to go over to a friend's home when your mother asks you where you are going. You say 'Oh, just going to go hang out with some friends.' She says, 'No, you'll just get into trouble if you go out. Stay home tonight.' What would you do now?

Response	6	8	10	12	Total	
Leave the house anyway	4.4	7.0	6.8	7.9	6.4	
Explain what you are going to do with	55.1	66.3	73.4	73.8	66.6	
your friends, tell her when you will get						
home, and ask if you can go out						
Not say anything and start watching TV	35.4	17.0	10.6	9.2	18.7	
Get into an argument with her	5.1	9.7	9.2	9.2	8.2	
N of Valid	1975	2011	1809	1551	7346	
N of Miss	65	37	38	24	164	

Table 110: How often do you attend religious services or activities?

Response	6	8	10	12	Total	
Never	14.6	10.6	9.4	14.3	12.2	
Rarely	18.1	21.8	23.4	26.9	22.3	
1-2 Times a Month	12.1	13.4	13.4	13.3	13.0	
About Once a Week or More	55.2	54.1	53.7	45.5	52.5	
N of Valid	1962	2010	1822	1558	7352	
N of Miss	78	38	25	17	158	

Table 111: I do the opposite of what people tell me, just to get them mad.

Response	6	8	10	12	Total	
Very False	53.0	37.5	35.8	39.8	41.7	
Somewhat False	25.6	29.9	31.8	31.0	29.5	
Somewhat True	18.5	28.0	29.4	26.9	25.6	
Very True	2.9	4.6	3.1	2.3	3.3	
N of Valid	1973	2005	1817	1556	7351	
N of Miss	67	43	30	19	159	

Table 112: I like to see how much I can get away with.

Response	6	8	10	12	Total	
Very False	58.7	39.5	30.8	31.5	40.9	
Somewhat False	20.9	26.3	28.2	29.0	25.9	
Somewhat True	15.6	24.7	30.7	30.7	25.0	
Very True	4.8	9.5	10.2	8.7	8.3	
N of Valid	1985	2009	1819	1557	7370	
N of Miss	55	39	28	18	140	

Table 113: I ignore rules that get in my way.

Response	6	8	10	12	Total	
Very False	63.6	44.1	36.4	34.5	45.3	
Somewhat False	22.3	28.5	31.6	29.4	27.8	
Somewhat True	10.8	21.4	26.4	29.3	21.5	
Very True	3.3	6.1	5.7	6.8	5.4	
N of Valid	1950	1984	1814	1549	7297	
N of Miss	90	64	33	26	213	

Table 114: I think sometimes it's okay to cheat at school.

Response	6	8	10	12	Total
NO! 70	0.1	38.5	21.2	15.8	37.9
no 2	1.7	32.5	32.7	31.8	29.5
yes	7.4	24.0	37.3	42.0	26.6
YES!	0.9	5.0	8.8	10.4	6.0
N of Valid	984	2006	1825	1555	7370
N of Miss	56	42	22	20	140

Table 115: It is important to think before you act.

Response	6	8	10	12	Total	
NO!	2.7	2.2	1.5	1.1	1.9	
no	4.2	6.8	5.3	3.3	5.0	
yes	27.5	38.0	41.8	41.8	36.9	
YES!	65.6	53.1	51.4	53.8	56.2	
N of Valid	1975	2000	1822	1551	7348	
N of Miss	65	48	25	24	162	

Table 116: Sometimes I think that life is not worth it.

Response	6	8	10	12	Total	
NO!	55.7	46.0	43.5	47.0	48.2	
no	20.9	22.8	25.2	27.2	23.8	
yes	16.6	21.5	23.1	19.6	20.2	
YES!	6.8	9.7	8.2	6.3	7.8	
N of Valid	1950	1994	1815	1548	7307	
N of Miss	90	54	32	27	203	

Table 117: At times I think I am no good at all.

Response	6	8	10	12	Total
NO!	33.6	29.9	27.5	31.4	30.6
no	23.7	26.5	29.7	28.9	27.1
yes	30.9	29.6	32.7	31.3	31.1
YES!	11.8	14.0	10.1	8.5	11.3
N of Valid	1960	1983	1824	1548	7315
N of Miss	80	65	23	27	195

Table 118: All in all, I am inclined to think that I am a failure.

Response	6	8	10	12	Total
NO!	54.0	47.9	45.1	47.3	48.7
no	26.9	30.7	34.7	36.5	31.9
yes	13.9	14.4	15.2	12.2	14.0
YES!	5.2	7.1	5.0	3.9	5.4
N of Valid	1938	1985	1820	1546	7289
N of Miss	102	63	27	29	221

Table 119: In the past year, have you felt depressed or sad MOST days, even if you felt okay sometimes?

Response	6	8	10	12	Total	
NO!	27.7	30.3	28.3	30.7	29.2	
no	23.4	24.9	26.2	29.6	25.8	
yes	32.6	26.9	29.9	26.6	29.1	
YES!	16.4	17.9	15.6	13.1	15.9	
N of Valid	1963	1988	1822	1548	7321	
N of Miss	77	60	25	27	189	

Table 120: It is all right to beat up people if they start the fight.

Response	6	8	10	12	Total	
NO!	52.5	27.6	20.0	20.1	30.8	
no	18.9	21.8	22.3	24.6	21.7	
yes	16.1	25.3	30.4	29.4	24.9	
YES!	12.6	25.4	27.3	25.9	22.5	
N of Valid	1973	1992	1820	1546	7331	
N of Miss	67	56	27	29	179	

Table 121: I think it is okay to take something without asking if you can get away with it.

Response	6	8	10	12	Total	
NO! 79.	.0	61.7	53.2	55.1	62.8	
no 17.	.4	28.9	36.5	36.3	29.3	
yes 2.	.6	7.0	8.1	6.5	6.0	
YES! 1.	.0	2.4	2.3	2.1	1.9	
N of Valid 196	57 1	1991	1816	1549	7323	
N of Miss 7	73	57	31	26	187	

Table 122: Sometimes we don't know what we will do as adults, but we may have an idea. Please answer how true these statements may be for you. WHEN I AM AN ADULT I WILL: smoke cigarettes.

Response	6	8	10	12	Total	
NO!	82.4	72.3	68.0	62.3	71.9	
no	13.9	17.3	18.2	20.6	17.3	
yes	3.1	7.2	9.5	11.2	7.5	
YES!	0.6	3.2	4.2	5.8	3.3	
N of Valid	1968	1988	1815	1550	7321	
N of Miss	72	60	32	25	189	

Table 123: Sometimes we don't know what we will do as adults, but we may have an idea. Please answer how true these statements may be for you. WHEN I AM AN ADULT I WILL: drink beer, wine, or liquor.

Response	6	8	10	12	Total
NO!	63.4	42.3	26.1	24.1	40.1
no	20.0	19.5	20.3	15.7	19.0
yes	14.4	27.7	38.3	42.5	29.9
YES!	2.2	10.5	15.3	17.7	11.0
N of Valid	1968	1985	1814	1550	7317
N of Miss	72	63	33	25	193

Table 124: Sometimes we don't know what we will do as adults, but we may have an idea. Please answer how true these statements may be for you. WHEN I AM AN ADULT I WILL: smoke marijuana.

Response	6	8	10	12	Total	
NO!	92.6	83.8	75.5	71.7	81.6	
no	6.8	10.6	15.7	16.0	12.0	
yes	0.4	3.3	5.9	7.6	4.1	
YES!	0.3	2.3	2.9	4.6	2.4	
N of Valid	1962	1987	1813	1549	7311	
N of Miss	78	61	34	26	199	

Table 125: Sometimes we don't know what we will do as adults, but we may have an idea. Please answer how true these statements may be for you. WHEN I AM AN ADULT I WILL: use LSD, cocaine, amphetamines or another illegal drug.

Response	6	8	10	12	Total
NO!	94.1	92.0	91.8	90.6	92.2
no	5.5	6.9	7.2	7.4	6.
yes	0.2	8.0	0.6	1.2	
YES!	0.2	0.3	0.4	8.0	
N of Valid	1965	1987	1815	1552	
N of Miss	75	61	32	23	

Table 126: How much do you think people risk harming themselves (physically or in other ways) if they: smoked one or more packs of cigarettes per day?

Response	6	8	10	12	Total		
No risk	8.2	5.9	3.5	2.6	5.2		
Slight risk	5.8	8.1	6.5	7.1	6.9		
Moderate risk	20.5	20.7	23.2	23.2	21.8		
Great risk	65.5	65.3	66.8	67.1	66.1		
N of Valid	1964	1996	1819	1549	7328		
N of Miss	76	52	28	26	182		

Table 127: How much do you think people risk harming themselves (physically or in other ways) if they: try marijuana once or twice?

Response	6	8	10	12	Total	
No risk	9.4	11.8	16.4	25.5	15.2	
Slight risk	16.8	20.5	27.2	28.8	22.9	
Moderate risk	29.1	24.5	23.5	19.2	24.3	
Great risk	44.6	43.3	32.9	26.5	37.5	
N of Valid	1950	1982	1815	1543	7290	
N of Miss	90	66	32	32	220	

Table 128: How much do you think people risk harming themselves (physically or in other ways) if they: smoke marijuana regularly?

Response	6	8	10	12	Total	
No risk	8.6	7.3	7.1	10.2	8.2	
Slight risk	2.0	5.9	10.4	14.7	7.8	
Moderate risk	9.0	10.9	17.1	20.1	13.9	
Great risk	80.3	75.9	65.4	55.0	70.1	
N of Valid	1923	1947	1767	1515	7152	
N of Miss	117	101	80	60	358	

Table 129: How much do you think people risk harming themselves (physically or in other ways) if they: take one or two drinks of an alcoholic beverage (beer, wine, liquor) nearly every day?

Response	6	8	10	12	Total
No risk	10.9	12.7	11.3	11.0	11.5
Slight risk	21.0	26.5	29.1	29.2	26.3
Moderate risk	29.2	29.3	32.3	31.6	30.5
Great risk	38.9	31.5	27.2	28.2	31.7
N of Valid	1956	1985	1815	1539	7295
N of Miss	84	63	32	36	215

Table 130: How much do you think people risk harming themselves (physically or in other ways) if they: have five or more drinks once or twice each weekend?

Response	6	8	10	12	Total
No risk	9.3	9.6	8.4	8.4	9.0
Slight risk	10.6	15.6	18.6	20.3	16.0
Moderate risk	24.5	24.8	28.4	28.7	26.4
Great risk	55.5	50.0	44.6	42.6	48.6
N of Valid	1963	1994	1818	1547	7322
N of Miss	77	54	29	28	188

Table 131: On how many occasions have you had alcoholic beverages (beer, wine or hard liquor) to drink in your lifetime - more than just a few sips?

Response	6	8	10	12	Total	
0	79.4	55.9	37.1	27.1	51.6	
1-2	13.2	17.7	15.0	11.5	14.5	
3-5	3.1	8.6	11.0	10.1	8.0	
6-9	1.9	4.8	9.5	8.0	5.8	
10-19	1.4	5.0	9.1	10.3	6.1	
20-39	0.6	2.6	6.1	10.6	4.6	
40+	0.5	5.4	12.2	22.4	9.3	
N of Valid	1984	2000	1808	1543	7335	
N of Miss	56	48	39	32	175	

Table 132: On how many occasions have you had beer, wine or hard liquor to drink during the past 30 days?

Response	6	8	10	12	Total
0	96.2	83.6	68.8	59.0	78.2
1-2	2.8	9.2	16.8	18.2	11.2
3-5	0.6	3.2	6.1	9.0	4.4
6-9	0.2	1.8	3.9	6.0	2.8
10-19	0.2	1.2	2.9	4.9	2.1
20-39	0.0	0.3	0.8	1.6	0.6
40+	0.1	0.8	0.7	1.4	0.7
N of Valid	1978	1987	1807	1541	7313
N of Miss	62	61	40	34	197

Table 133: On how many occasions have you used marijuana (grass, pot) or hashish (hash, hash oil) in your lifetime?

Response	i 8	10	12	Total
0 98.7	90.2	77.3	66.5	84.4
1-2 0.8	3.5	6.6	7.8	4.4
3-5 0.2	1.5	3.1	4.2	2.1
6-9 0.0	0.7	2.4	3.5	1.5
10-19 0.3	1.3	3.1	3.3	1.8
20-39 0.3	0.9	2.0	2.9	1.4
40+ 0.2	2.0	5.5	11.8	4.4
N of Valid 1983	1994	1803	1534	7314
N of Miss 57	54	44	41	196

Table 134: On how many occasions have you used marijuana (grass, pot) or hashish (hash, hash oil) during the past 30 days?

Response	6	8	10	12	Total
0	99.6	96.2	90.5	87.2	93.8
1-2	0.2	1.7	4.3	4.4	2.
3-5	0.0	0.8	1.6	2.4	
6-9	0.1	0.6	1.3	1.8	
10-19	0.0	0.4	1.3	1.8	
20-39	0.1	0.2	0.7	1.0	I
40+	0.0	0.2	0.4	1.5	
N of Valid	1983	1992	1805	1542	
N of Miss	57	56	42	33	

Table 135: On how many occasions have you used LSD or other psychedelics in your lifetime?

Response	6	8	10	12	Total
0	99.8	99.4	97.6	96.1	98.4
1-2	0.1	0.4	1.3	2.0	0.9
3-5	0.0	0.1	0.2	8.0	0.2
6-9	0.0	0.1	0.3	0.5	0.2
10-19	0.0	0.1	0.2	0.3	0.1
20-39	0.0	0.0	0.2	0.3	0.1
40+	0.1	0.1	0.2	0.1	0.1
N of Valid	1965	1998	1811	1538	7312
N of Miss	75	50	36	37	198

Table 136: On how many occasions have you used LSD or other psychedelics during the past 30 days?

Response	6	8	10	12	Total
0	99.9	99.7	99.3	98.8	99.5
1-2	0.0	0.1	0.3	0.6	
3-5	0.0	0.1	0.1	0.5	
6-9	0.0	0.0	0.1	0.1	
10-19	0.0	0.0	0.0	0.0	
20-39	0.0	0.0	0.1	0.0	
40+	0.1	0.0	0.0	0.0	
N of Valid	1966	2001	1812	1541	
N of Miss	74	47	35	34	

Table 137: On how many occasions have you used cocaine or crack in your lifetime?

Response	8	10	12	Total
0 99.5	98.9	97.4	95.0	97.9
1-2 0.3	0.7	1.6	2.4	1.2
3-5 0.1	0.2	0.3	1.0	0.3
6-9 0.0	0.1	0.3	0.5	0.2
10-19 0.0	0.1	0.2	0.3	0.1
20-39 0.0	0.1	0.2	0.3	0.1
40+ 0.1	0.0	0.1	0.5	0.2
N of Valid 1974	1999	1812	1544	7329
N of Miss 66	49	35	31	181

Table 138: On how many occasions have you used cocaine or crack during the past 30 days?

Response	6	8	10	12	Total
0	100.0	99.4	99.6	99.4	99.6
1-2	0.0	0.4	0.3	0.3	0.2
3-5	0.0	0.1	0.0	0.1	0.1
6-9	0.0	0.1	0.1	0.1	0.1
10-19	0.0	0.0	0.0	0.0	0.0
20-39	0.0	0.1	0.0	0.1	0.0
40+	0.0	0.0	0.0	0.0	0.
N of Valid	1971	1994	1810	1539	73
N of Miss	69	54	37	36	

Table 139: On how many occasions have you sniffed glue, breathed the contents of an aerosol spray can, or inhaled other gases or sprays, in order to get high in your lifetime?

Response	6	8	10	12	Total
0 8	39.1	84.2	84.5	85.0	85.7
1-2	7.8	7.6	7.8	6.7	7.5
3-5	1.2	2.9	3.1	3.5	2.6
6-9	0.6	1.6	1.9	1.6	1.4
10-19	0.6	1.5	0.9	1.3	1.1
20-39	0.3	0.5	1.1	0.7	0.6
40+	0.5	1.8	0.7	1.2	1.0
N of Valid	.971	1994	1812	1544	7321
N of Miss	69	54	35	31	189

Table 140: On how many occasions have you sniffed glue, breathed the contents of an aerosol spray can, or inhaled other gases or sprays, in order to get high during the past 30 days?

Response 6	8	10	12	Total
0 96.1	93.3	96.5	97.9	95.8
1-2 2.6	3.1	2.5	1.6	2.5
3-5 0.8	1.5	0.3	0.1	0.7
6-9 0.2	8.0	0.3	0.3	0.4
10-19 0.3	1.0	0.2	0.0	0.4
20-39 0.0	0.1	0.1	0.0	0.0
40+ 0.1	0.3	0.2	0.1	0.2
N of Valid 1968	1994	1808	1544	7314
N of Miss 72	54	39	31	196

Table 141: On how many occasions have you used phenoxydine (pox, px, breeze) in your lifetime?

Response	6	8	10	12	Total
0	100.0	100.0	100.0	100.0	100.0
1-2	0.0	0.0	0.0	0.0	0.0
3-5	0.0	0.0	0.0	0.0	0.0
6-9	0.0	0.0	0.0	0.0	0.0
10-19	0.0	0.0	0.0	0.0	0.0
20-39	0.0	0.0	0.0	0.0	0.0
40+	0.0	0.0	0.0	0.0	0.0
N of Valid	1954	1996	1802	1542	7294
N of Miss	86	52	45	33	216

Table 142: On how many occasions have you used phenoxydine (pox, px, breeze) during the past 30 days?

Response	6	8	10	12	Total
0	100.0	100.0	100.0	100.0	100.0
1-2	0.0	0.0	0.0	0.0	0.0
3-5	0.0	0.0	0.0	0.0	0.0
6-9	0.0	0.0	0.0	0.0	0.0
10-19	0.0	0.0	0.0	0.0	0.0
20-39	0.0	0.0	0.0	0.0	0.0
40+	0.0	0.0	0.0	0.0	0.0
N of Valid	1952	1992	1799	1541	7284
N of Miss	88	56	48	34	226

Table 143: On how many occasions have you used sedatives (tranquilizers, such as Valium or Xanax, barbiturates, or sleeping pills) without a doctor telling you to take them, in your lifetime?

Response 6	8	10	12	Total
0 94.1	89.1	82.2	76.9	86.1
1-2 4.1	5.4	6.4	5.5	5.3
3-5 0.9	1.7	3.7	4.0	2.5
6-9 0.2	1.1	2.3	2.3	1.4
10-19 0.4	0.8	2.2	3.5	1.6
20-39 0.1	0.6	1.8	2.5	1.1
40+ 0.4	1.4	1.5	5.4	2.0
N of Valid 1958	1987	1806	1543	7294
N of Miss 82	61	41	32	216

Table 144: On how many occasions have you used sedatives (tranquilizers, such as Valium or Xanax, barbiturates, or sleeping pills) without a doctor telling you to take them, during the past 30 days?

Response 6	8	10	12	Total	
0 98.2	95.2	92.1	89.2	94.0	
1-2 1.3	2.6	4.7	4.8	3.2	
3-5 0.2	0.8	1.8	2.3	1.2	
6-9 0.1	0.6	0.6	1.8	0.7	
10-19 0.1	0.4	0.4	1.0	0.5	
20-39 0.1	0.4	0.3	0.3	0.2	
40+ 0.2	0.1	0.1	0.5	0.2	
N of Valid 1962	1992	1805	1543	7302	
N of Miss 78	56	42	32	208	

Table 145: On how many occasions have you used Methamphetamines (meth, speed, crank, crystal meth) in your lifetime?

Response	6	8	10	12	Total
0	99.5	98.8	97.8	96.4	98.2
1-2	0.5	0.7	1.2	1.4	0.9
3-5	0.1	0.3	0.3	0.4	0.2
6-9	0.0	0.1	0.3	0.5	0.2
10-19	0.0	0.1	0.1	0.2	0.1
20-39	0.0	0.1	0.2	0.3	0.1
40+	0.0	0.1	0.1	8.0	0.2
N of Valid	1964	1989	1808	1542	730
N of Miss	76	59	39	33	2

Table 146: On how many occasions have you used Methamphetamines (meth, speed, crank, crystal meth) in the past 30 days?

Response	6	8	10	12	Total
0	99.9	99.5	99.5	99.3	99.6
1-2	0.1	0.3	0.2	0.4	C
3-5	0.0	0.2	0.1	0.1	
6-9	0.0	0.0	0.1	0.1	
10-19	0.0	0.0	0.0	0.1	I
20-39	0.0	0.0	0.1	0.0	
40+	0.0	0.0	0.1	0.0	
N of Valid	1958	1990	1807	1542	
N of Miss	82	58	40	33	

Table 147: On how many occasions have you used stimulants, other than Methamphetamines (such as amphetamines, Ritalin or Dexedrine) without a doctor telling you to take them, in your lifetime?

Response	6	8	10	12	Total
0 99	.3	98.0	97.3	93.7	97.3
1-2 0	.4	1.2	0.9	2.5	1.2
3-5	.2	0.3	0.6	1.7	0.6
6-9	.1	0.1	0.4	8.0	0.3
10-19 0	.1	0.2	0.3	0.5	0.2
20-39 0	.0	0.1	0.1	0.3	0.1
40+	.1	0.2	0.3	0.5	0.3
N of Valid 195	53	1982	1804	1545	7284
N of Miss	87	66	43	30	226

Table 148: On how many occasions have you used stimulants, other than Methamphetamines (such as amphetamines, Ritalin or Dexedrine) without a doctor telling you to take them, during the past 30 days?

Response	6	8	10	12	Total
0	99.9	99.1	99.2	99.0	99.3
1-2	0.0	0.4	0.3	0.6	0.3
3-5	0.1	0.3	0.3	0.3	0.2
6-9	0.0	0.1	0.1	0.0	0.
10-19	0.0	0.1	0.1	0.0	0
20-39	0.0	0.1	0.0	0.0	
40+	0.0	0.1	0.1	0.1	
N of Valid	1951	1985	1807	1543	
N of Miss	89	63	40	32	

Table 149: On how many occasions have you used heroin or other opiates in your lifetime?

Response	6	8	10	12	Total
0	99.8	99.2	98.2	97.6	98.8
1-2	0.1	0.6	0.7	0.6	0.5
3-5	0.1	0.2	0.3	0.5	0.2
6-9	0.0	0.0	0.5	0.4	0.2
10-19	0.0	0.0	0.2	0.2	0.1
20-39	0.0	0.0	0.0	0.1	0.0
40+	0.0	0.0	0.1	0.6	0.2
N of Valid	1942	1985	1807	1543	7277
N of Miss	98	63	40	32	233

Table 150: On how many occasions have you used heroin or other opiates during the past 30 days?

Response	6	8	10	12	Total
0	99.9	99.7	99.6	99.0	99.6
1-2	0.1	0.3	0.3	0.3	
3-5	0.0	0.0	0.1	0.1	
6-9	0.0	0.0	0.1	0.1	
10-19	0.0	0.0	0.0	0.0	
20-39	0.0	0.0	0.0	0.3	
40+	0.0	0.0	0.0	0.2	
N of Valid	1947	1986	1807	1542	
N of Miss	93	62	40	33	

Table 151: On how many occasions have you used MDMA ('X', 'E', or ecstasy) in your lifetime?

Response	6	8	10	12	Total
0	99.9	99.2	96.5	94.5	97.7
1-2	0.1	0.5	2.4	3.6	1.5
3-5	0.0	0.1	0.2	1.0	0.3
6-9	0.0	0.1	0.3	0.1	0.1
10-19	0.0	0.1	0.3	0.5	0.2
20-39	0.0	0.0	0.1	0.1	0.0
40+	0.0	0.0	0.2	0.1	0.1
N of Valid	1931	1986	1804	1544	7265
N of Miss	109	62	43	31	245

Table 152: On how many occasions have you used MDMA ('X', 'E', or ecstasy) during the past 30 days?

Response	6	8	10	12	Total
0	99.9	99.7	99.4	99.5	99.6
1-2	0.1	0.1	0.2	0.4	0.2
3-5	0.0	0.1	0.2	0.1	0
6-9	0.0	0.0	0.1	0.1	
10-19	0.0	0.1	0.1	0.0	
20-39	0.1	0.0	0.0	0.0	
40+	0.0	0.0	0.0	0.0	
N of Valid	1927	1978	1800	1537	
N of Miss	113	70	47	38	

Table 153: On how many occasions have you taken prescription drugs (such as Valium, Xanax, Ritalin, Adderall, OxyContin, Darvocet, or sleeping pills) on your own-that is, without a doctor telling you to take them in your lifetime?

Response	6	8	10	12	Total
0	95.5	88.4	80.3	74.6	85.4
1-2	2.7	6.0	7.4	6.6	5.6
3-5	0.8	2.0	4.0	4.3	2.
6-9	0.5	1.0	2.3	2.6	1
10-19	0.2	0.7	2.1	3.7	
20-39	0.1	0.6	1.5	2.2	
40+	0.3	1.3	2.4	6.1	
N of Valid	1948	1979	1803	1541	I
N of Miss	92	69	44	34	

Table 154: On how many occasions have you taken prescription drugs (such as Valium, Xanax, Ritalin, Adderall, OxyContin, Darvocet, or sleeping pills) on your own-that is, without a doctor telling you to take them during the past 30 days?

Response 6	8	10	12	Total	
0 98.3	95.3	91.8	88.9	93.9	
1-2	2.7	4.8	4.7	3.2	
3-5 0.4	0.7	1.6	2.7	1.3	
6-9 0.0	0.6	0.8	1.6	0.7	
10-19 0.1	0.3	0.6	1.2	0.5	
20-39 0.0	0.2	0.2	0.4	0.2	
40+ 0.1	0.3	0.2	0.6	0.2	
N of Valid 1946	1981	1804	1539	7270	
N of Miss 94	67	43	36	240	

Table 155: On how many occasions have you taken non-prescription medicines such as diet pills (for example, Dietac, Dexatrim or Prolamine), stay-awake pills (for example No-Doz, Vivarin, or Wake), or cough or cold medicines (robos, DXM, etc.) to get high in your lifetime?

Response	6	8	10	12	Total
0	97.3	92.8	88.8	86.5	91.7
1-2	1.0	2.7	4.1	3.5	2.8
3-5	0.6	1.5	2.1	2.5	1.6
6-9	0.5	1.0	1.6	2.3	1.3
10-19	0.1	0.4	1.4	1.6	0
20-39	0.1	0.8	1.0	1.2	
40+	0.4	8.0	0.9	2.4	
N of Valid	1947	1982	1802	1539	
N of Miss	93	66	45	36	

Table 156: On how many occasions have you taken non-prescription medicines such as diet pills (for example, Dietac, Dexatrim or Prolamine), stay-awake pills (for example No-Doz, Vivarin, or Wake), or cough or cold medicines (robos, DXM, etc.) to get high during the past 30 days?

Response	6	8	10	12	Total
0	98.6	96.2	95.4	95.1	96.4
1-2	1.0	2.2	2.3	2.3	1.9
3-5	0.3	0.6	1.4	1.0	0.8
6-9	0.0	0.4	0.6	1.0	0.5
10-19	0.1	0.4	0.2	0.5	0.3
20-39	0.0	0.2	0.1	0.1	0.1
40+	0.0	0.1	0.1	0.1	0.1
N of Valid	1947	1985	1802	1541	7275
N of Miss	93	63	45	34	2

Table 157: On how many occasions have you been drunk or very high from drinking alcoholic beverages during the past 30 days?

Response	6	8	10	12	Total
0	98.0	90.3	80.3	72.7	86.2
1-2	1.5	4.9	10.8	12.8	7.1
3-5	0.3	1.7	3.9	6.0	2.8
6-9	0.1	1.3	2.8	4.4	2.0
10-19	0.1	0.5	1.3	2.2	0.9
20-39	0.1	0.5	0.3	1.0	0.4
40+	0.1	8.0	0.6	0.9	0.6
N of Valid	1957	1984	1801	1544	7286
N of Miss	83	64	46	31	224

Table 158: Think back over the last two weeks. How many times have you had five or more alcoholic drinks in a row?

Response	6	8	10	12	Total
None	96.8	88.0	81.4	73.0	85.5
Once	2.1	4.7	7.8	9.0	5.7
Twice	0.7	3.1	3.8	7.3	3.5
3-5 times	0.2	2.1	4.1	6.3	3.0
6-9 times	0.0	0.8	1.4	2.0	1.0
10 or more times	0.2	1.3	1.4	2.4	1.3
N of Valid	1928	1964	1797	1525	72
N of Miss	112	84	50	50	29

Table 159: Have you ever used smokeless tobacco (chew, snuff, plug, dipping tobacco, or chewing tobacco)?

Response	6	8	10	12	Total	
Never	90.1	81.5	71.5	69.6	78.8	
Once or Twice	6.8	9.3	11.8	10.9	9.6	
Once in a while but not regularly	1.7	4.6	5.5	6.6	4.5	
Regularly in the past	1.0	2.0	3.7	3.7	2.5	
Regularly now	0.4	2.7	7.6	9.2	4.7	
N of Valid	1923	1959	1795	1524	7201	
N of Miss	117	89	52	51	309	

Table 160: How often have you taken smokeless tobacco during the past 30 days?

Response	6	8	10	12	Total	
Not at all	97.7	91.7	86.6	84.1	90.4	
Once or twice	1.8	4.1	4.1	4.4	3.6	
Once or twice per week	0.2	0.8	1.4	1.8	1.0	
Three to five times per week	0.1	0.8	1.2	1.2	0.8	
About once a day	0.1	0.9	1.1	1.2	0.8	
More than once a day	0.1	1.7	5.6	7.3	3.4	
N of Valid	1918	1954	1797	1522	7191	
N of Miss	122	94	50	53	319	

Table 161: Have you ever smoked cigarettes?

Response	6	8	10	12	Total		
Never	87.9	71.7	56.2	46.2	66.7		
Once or Twice	9.4	14.1	17.7	18.5	14.7		
Once in a while but not regularly	1.3	5.7	10.5	14.3	7.6		
Regularly in the past	1.3	4.2	6.5	7.1	4.6		
Regularly now	0.1	4.3	9.0	13.8	6.4		
N of Valid	1912	1951	1794	1521	7178		
N of Miss	128	97	53	54	332		

Table 162: How frequently have you smoked cigarettes during the past 30 days?

Response	6	8	10	12	Total
Not at all	98.4	90.3	82.7	72.8	86.9
Less than one cigarette per day	1.4	4.8	5.5	9.6	5.1
One to five cigarettes per day	0.2	3.0	6.6	8.0	4.2
About one-half pack per day	0.1	1.0	3.0	5.4	2.2
About one pack per day	0.0	0.4	1.1	3.1	1.0
About one and one-half packs per day	0.0	0.5	0.9	0.6	0.5
Two packs or more per day	0.0	0.1	0.2	0.5	0.2
N of Valid	1922	1955	1793	1523	7193
N of Miss	118	93	54	52	317

Table 163: During the last month, about how many marijuana cigarettes, or the equivalent, did you smoke a day, on the average?

Response	6	8	10	12	Total
None	99.2	94.7	90.2	86.9	93.1
Less than 1 a day	0.7	1.9	4.5	6.1	3.1
1 a day	0.1	1.0	1.5	2.2	1.1
2-3 a day	0.1	1.0	2.2	2.8	1.4
4-6 a day	0.0	0.5	0.9	1.2	0.6
7-10 a day	0.0	0.4	0.4	0.4	0.3
11 or more a day	0.1	0.5	0.3	0.5	0.3
N of Valid	1921	1951	1790	1520	7182
N of Miss	119	97	57	55	328

Table 164: If you drank alcohol (not just a sip or taste) in the past year, how did you usually get it?

Response	6	8	10	12	Total	
I did not drink alcohol in the past year	89.8	71.5	49.6	39.7	64.2	
I bought it myself with a fake ID	0.0	0.2	0.3	0.6	0.2	
I bought it myself without a fake ID	0.0	0.3	0.2	1.5	0.4	
I got it from someone I know age 21 or older	2.1	6.3	17.3	31.3	13.2	
I got it from someone I know under age $21$	0.5	3.2	8.5	9.0	5.1	
I got it from my brother or sister	0.5	1.0	1.8	1.3	1.2	
I got it from home with my parents' permission	2.4	4.9	5.8	5.3	4.5	
I got it from home without my parents' permission	1.0	4.2	3.8	0.9	2.5	
I got it from another relative	0.9	2.3	3.5	1.8	2.1	
A stranger bought it for me	0.0	0.4	1.0	8.0	0.5	
I took it from a store or shop	0.1	0.3	0.3	0.2	0.2	
Other	2.7	5.5	8.0	7.5	5.8	
N of Valid	1870	1908	1754	1493	7025	
N of Miss	170	140	93	82	485	

Table 165: If you drank alcohol (not just a sip or taste) in the past year, where did you usually drink it?

Response	6	8	10	12	Total	
I did not drink alcohol in the past year	90.8	72.4	50.3	40.0	64.9	
at my home	4.4	11.2	13.0	12.3	10.1	
at someone else's home	2.9	10.8	26.3	33.7	17.4	
at an open area like a park, beach, field,	1.1	3.3	7.6	10.6	5.3	
back road, woods, or a street corner						
at a sporting event or concert	0.1	0.4	0.8	0.5	0.4	
at a restaurant, bar, or a nightclub	0.2	0.5	0.6	8.0	0.5	
at an empty building or a construction	0.2	0.4	0.1	0.1	0.2	
site						
at a hotel/motel	0.2	0.3	0.3	0.9	0.4	
in a car	0.2	0.4	0.7	1.0	0.5	
at school	0.1	0.5	0.2	0.1	0.2	
N of Valid	1854	1888	1733	1471	6946	
N of Miss	186	160	114	104	564	

Table 166: If you smoked cigarettes (not just a puff or drag) in the past year, how did you usually get them?

Response	6	8	10	12	Total
I did not smoke cigarettes in the past year	94.9	82.1	72.7	63.1	79.1
I bought them myself with a fake ID	0.0	0.1	0.3	0.2	0.1
I bought them myself without a fake ID	0.0	0.2	1.1	10.5	2.6
I got them from someone I know age 18	8.0	4.5	10.4	14.9	7.2
or older					
I got them from someone I know under	0.6	2.2	3.3	3.1	2.3
age 18					
I got them from my brother or sister	0.3	1.0	1.3	8.0	0.8
I got them from home with my parents'	0.2	0.9	1.7	1.1	0.9
permission					
I got them from home without my par-	8.0	2.6	2.2	0.6	1.6
ents' permission					
I got them from another relative	0.3	1.4	2.1	0.6	1.1
A stranger bought them for me	0.2	0.3	0.8	0.3	0.4
I took them from a store or shop	0.0	0.2	0.2	0.1	0.1
Other	1.9	4.6	3.9	4.8	3.7
N of Valid	1867	1913	1751	1494	7025
N of Miss	173	135	96	81	485

Table 167: If you smoked cigarettes (not just a puff or drag) in the past year, where did you usually smoke them?

Response	6	8	10	12	Total
I did not smoke cigarettes in the past year	95.9	84.0	74.4	64.2	80.6
at my home	1.3	5.5	9.3	10.5	6.4
at someone else's home	1.2	5.1	6.6	5.9	4.6
at an open area like a park, beach, field,	1.0	3.7	6.0	7.3	4.3
back road, woods, or a street corner					
at a sporting event or concert	0.1	0.1	0.1	0.2	0.1
at a restaurant, bar, or a nightclub	0.1	0.1	0.3	0.2	0.2
at an empty building or a construction	0.1	0.6	0.2	0.1	0.3
site					
at a hotel/motel	0.1	0.1	0.1	0.1	0.1
in a car	0.2	0.6	2.7	11.1	3.2
at school	0.0	0.2	0.2	0.4	0.2
N of Valid	1854	1896	1733	1471	6954
N of Miss	186	152	114	104	556

Table 168: During the past 30 days, how many times did you ride in a car or other vehicle driven by someone who had been drinking alcohol?

Response	6	8	10	12	Total	
0 times	82.3	76.1	75.0	75.0	77.3	
1 time	8.1	8.5	10.1	10.4	9.2	
2 or 3 times	4.8	7.5	8.9	9.4	7.5	
4 or 5 times	1.6	2.5	2.0	2.0	2.0	
6 or more times	3.2	5.4	4.0	3.0	4.0	
N of Valid	1902	1934	1779	1515	7130	
N of Miss	138	114	68	60	380	

Table 169: During the past 30 days, how many times did you drive a car or other vehicle when you had been drinking alcohol?

Response	6	8	10	12	Total
I did not drive a car in the past 30 days	56.1	56.4	41.5	24.4	45.7
0 times	42.5	39.3	52.0	62.1	48.2
1 time	0.6	1.3	2.9	6.8	2.7
2 or 3 times	0.4	1.3	2.3	4.8	2.1
4 or 5 times	0.2	0.5	0.7	0.7	0.5
6 or more times	0.2	1.3	0.6	1.2	0.8
N of Valid	1849	1890	1764	1509	7012
N of Miss	191	158	83	66	498

Table 170: How wrong would most adults (over 21) in your neighborhood think it is for kids your age: to use marijuana?

Response	6	8	10	12	Total
Very wrong 92.	2	82.7	73.4	66.9	79.6
Wrong 4.	7	10.2	15.2	18.8	11.8
A little bit wrong 2.	0	4.7	8.0	10.6	6.0
Not wrong at all 1.	1	2.3	3.4	3.7	2.6
N of Valid 190	1 :	1924	1765	1503	7093
N of Miss	9	124	82	72	417

Table 171: How wrong would most adults (over 21) in your neighborhood think it is for kids your age: to drink alcohol?

Response	6	8	10	12	Total	
Very wrong	79.5	62.3	46.8	38.9	58.1	
Wrong	11.7	18.7	24.9	25.6	19.8	
A little bit wrong	5.9	13.4	20.7	25.7	15.8	
Not wrong at all	2.8	5.7	7.6	9.7	6.2	
N of Valid	1900	1921	1764	1503	7088	
N of Miss	140	127	83	72	422	

Table 172: How wrong would most adults (over 21) in your neighborhood think it is for kids your age: to smoke cigarettes?

Response	6	8	10	12	Total	
Very wrong	80.8	66.8	50.2	35.8	59.9	
Wrong	11.7	16.6	23.4	25.6	18.9	
A little bit wrong	4.9	10.5	18.2	24.3	13.8	
Not wrong at all	2.5	6.1	8.2	14.4	7.4	
N of Valid	1893	1920	1759	1499	7071	
N of Miss	147	128	88	76	439	

Table 173: How much do each of the following statements describe your neighborhood? crime and/or drug selling

Response	6	8	10	12	Total	
NO!	78.6	69.6	59.8	58.8	67.3	
no	13.2	17.1	24.1	22.3	18.9	
yes	5.8	9.3	12.0	14.2	10.1	
YES!	2.4	4.0	4.1	4.7	3.7	
N of Valid	1887	1914	1765	1501	7067	
N of Miss	153	134	82	74	443	

Table 174: How much do each of the following statements describe your neighborhood? fights

Response	6	8	10	12	Total	
NO!	66.6	58.6	53.2	54.4	58.5	
no	16.1	20.2	24.6	27.6	21.8	
yes	13.1	13.7	17.0	14.1	14.5	
YES!	4.1	7.5	5.2	3.9	5.3	
N of Valid	1883	1911	1761	1499	7054	
N of Miss	157	137	86	76	456	

Table 175: How much do each of the following statements describe your neighborhood? lots of empty or abandoned buildings

Response	6	8	10	12	Total	
NO!	69.3	65.5	61.7	61.6	64.7	
no	18.8	22.8	29.0	31.3	25.1	
yes	8.6	8.9	7.8	5.7	7.9	
YES!	3.3	2.8	1.5	1.4	2.3	
N of Valid	1887	1913	1761	1500	7061	
N of Miss	153	135	86	75	449	

Table 176: How much do each of the following statements describe your neighborhood? lots of graffiti

Response	6	8	10	12	Total	
NO!	79.6	76.3	74.5	74.6	76.4	
no	14.4	18.2	21.2	23.5	19.1	
yes	3.2	3.6	2.8	1.1	2.7	
YES!	2.7	2.0	1.5	0.9	1.8	
N of Valid	1855	1909	1763	1501	7028	
N of Miss	185	139	84	74	482	

Table 177: If I had to move, I would miss the neighborhood I now live in.

Response	6	8	10	12	Total	
NO!	10.8	13.5	14.1	13.5	13.0	
no	10.0	11.9	16.5	18.8	14.0	
yes	25.5	29.1	31.2	37.7	30.5	
YES!	53.6	45.5	38.1	30.0	42.5	
N of Valid	1881	1915	1767	1503	7066	
N of Miss	159	133	80	72	444	

Table 178: My neighbors notice when I am doing a good job and let me know about it.

Response	6	8	10	12	Total	
NO!	33.3	37.1	34.7	35.3	35.1	
no	29.4	30.5	39.9	37.4	34.0	
yes	21.4	20.4	18.3	19.7	20.0	
YES!	15.9	12.0	7.1	7.5	10.8	
N of Valid	1866	1896	1757	1494	7013	
N of Miss	174	152	90	81	497	

Table 179: I like my neighborhood.

Response	6	8	10	12	Total	
NO!	7.0	10.5	10.9	9.8	9.5	
no	7.9	10.6	13.9	14.0	11.4	
yes	32.2	37.9	43.5	49.6	40.3	
YES!	52.8	41.1	31.7	26.6	38.8	
N of Valid	1860	1893	1753	1496	7002	
N of Miss	180	155	94	79	508	

Table 180: There are lots of adults in my neighborhood I could talk to about something important.

Response	6	8	10	12	Total	
NO!	21.4	25.3	27.4	26.4	25.0	
no	24.4	26.5	31.4	33.5	28.7	
yes	26.0	25.6	25.5	27.0	26.0	
YES!	28.3	22.5	15.7	13.1	20.3	
N of Valid	1868	1895	1750	1495	7008	
N of Miss	172	153	97	80	502	

Table 181: I'd like to get out of my neighborhood.

Response	6	8	10	12	Total
NO! 56	5.3	43.3	36.0	29.6	42.0
no 27	7.7	30.7	35.1	38.6	32.7
yes 9	9.2	15.5	17.7	20.7	15.5
YES! 6	5.8	10.5	11.2	11.1	9.8
N of Valid 186	63 1	1895	1756	1494	7008
N of Miss	77	153	91	81	502

Table 182: There are people in my neighborhood who are proud of me when I do something well.

Response	6	8	10	12	Total	
NO!	17.7	23.0	21.9	20.9	20.9	
no	21.6	22.9	27.3	28.3	24.8	
yes	33.0	34.3	36.8	38.1	35.4	
YES!	27.7	19.8	14.0	12.7	18.9	
N of Valid	1842	1889	1752	1491	6974	
N of Miss	198	159	95	84	536	

Table 183: There are people in my neighborhood who encourage me to do my best.

Response	6	8	10	12	Total	
NO!	16.4	20.9	22.4	20.7	20.0	
no	18.6	21.7	25.5	28.4	23.3	
yes	31.6	33.5	35.3	36.7	34.1	
YES!	33.4	23.9	16.8	14.1	22.6	
N of Valid	1862	1897	1756	1494	7009	
N of Miss	178	151	91	81	501	

Table 184: I feel safe in my neighborhood.

Response	6	8	10	12	Total
NO!	8.4	9.0	7.0	5.3	7.5
no	10.0	11.2	10.5	9.4	10.3
yes	33.1	36.8	46.0	50.0	40.9
YES!	48.5	43.0	36.6	35.2	41.2
N of Valid	1865	1895	1756	1499	7015
N of Miss	175	153	91	76	495

Table 185: Which of the following activities for people your age are available in your community? sports teams?

Response	6	8	10	12	Total	
No	13.8	13.5	12.5	12.3	13.1	
Yes	86.2	86.5	87.5	87.7	86.9	
N of Valid	1862	1887	1759	1495	7003	
N of Miss	178	161	88	80	507	

Table 186: Which of the following activities for people your age are available in your community? scouting?

Response	6	8	10	12	Total	
No	37.6	47.9	49.2	46.1	45.1	
Yes	62.4	52.1	50.8	53.9	54.9	
N of Valid	1813	1857	1729	1482	6881	
N of Miss	227	191	118	93	629	

Table 187: Which of the following activities for people your age are available in your community? boys and girls clubs?

Response	6	8	10	12	Total	
No	47.8	46.5	51.0	52.1	49.2	
Yes	52.2	53.5	49.0	47.9	50.8	
N of Valid	1808	1860	1729	1482	6879	
N of Miss	232	188	118	93	631	

Table 188: Which of the following activities for people your age are available in your community? 4-H clubs?

Response	6	8	10	12	Total	
No	39.3	42.7	36.4	33.6	38.2	
Yes	60.7	57.3	63.6	66.4	61.8	
N of Valid	1773	1854	1726	1485	6838	
N of Miss	267	194	121	90	672	

Table 189: Which of the following activities for people your age are available in your community? service clubs?

Response	6	8	10	12	Total	
No	49.5	46.7	39.7	35.4	43.2	
Yes	50.5	53.3	60.3	64.6	56.8	
N of Valid	1753	1841	1721	1482	6797	
N of Miss	287	207	126	93	713	

Table 190: If a kid smoked marijuana in your neighborhood would he or she be caught by the police?

Response	6	8	10	12	Total	
NO!	12.7	20.3	22.9	26.2	20.2	
no	22.6	35.5	49.2	52.3	39.2	
yes	30.1	23.8	18.9	14.6	22.3	
YES!	34.6	20.3	9.0	6.9	18.4	
N of Valid	1838	1869	1747	1491	6945	
N of Miss	202	179	100	84	565	

Table 191: If a kid drank some beer, wine or hard liquor (for example, vodka, whiskey, or gin) in your neighborhood would he or she be caught by the police?

Response	6	8	10	12	Total	
NO!	16.2	28.1	30.4	31.9	26.3	
no	30.4	39.6	52.8	52.8	43.3	
yes	27.6	18.7	11.9	11.5	17.8	
YES!	25.7	13.7	4.9	3.8	12.6	
N of Valid	1837	1868	1747	1487	6939	
N of Miss	203	180	100	88	571	

Table 192: If a kid carried a handgun in your neighborhood would he or she be caught by the police?

Response	6	8	10	12	Total	
NO!	13.3	18.6	20.3	21.4	18.2	
no	21.1	27.2	38.6	39.8	31.1	
yes	28.0	28.2	25.2	25.2	26.8	
YES!	37.6	26.0	15.9	13.6	23.9	
N of Valid	1838	1859	1742	1488	6927	
N of Miss	202	189	105	87	583	

Table 193: If you wanted to get some cigarettes, how easy would it be for you to get some?

Response	6	8	10	12	Total		
Very hard	66.8	43.2	19.4	6.8	35.5		
Sort of hard	11.7	15.4	12.7	6.0	11.7		
Sort of easy	10.6	17.1	23.8	18.0	17.3		
Very easy	10.9	24.2	44.2	69.2	35.5		
N of Valid	1803	1873	1739	1492	6907	_	
N of Miss	237	175	108	83	603		

Table 194: If you wanted to get some beer, wine or hard liquor (for example, vodka, whiskey, or gin), how easy would it be for you to get some?

Response	6	8	10	12	Total	
Very hard	67.1	39.9	17.5	9.5	34.8	
Sort of hard	12.2	16.3	13.4	10.4	13.2	
Sort of easy	10.3	18.6	26.6	30.4	21.0	
Very easy	10.4	25.2	42.4	49.7	31.0	
N of Valid	1802	1872	1738	1490	6902	
N of Miss	238	176	109	85	608	

Table 195: If you wanted to get a drug like cocaine, LSD, or amphetamines, how easy would it be for you to get some?

Response	6	8	10	12	Total	
Very hard	92.9	77.8	57.6	44.9	69.6	
Sort of hard	3.9	10.5	21.3	26.1	14.9	
Sort of easy	1.2	5.9	11.5	16.6	8.4	
Very easy	1.9	5.7	9.6	12.4	7.2	
N of Valid	1798	1869	1732	1487	6886	
N of Miss	242	179	115	88	624	

Table 196: If you wanted to get a handgun, how easy would it be for you to get one?

Response	6	8	10	12	Total		
Very hard	66.3	55.5	42.7	33.7	50.4		
Sort of hard	12.6	15.2	20.7	23.6	17.7		
Sort of easy	9.6	13.6	16.4	20.0	14.6	ì	
Very easy	11.4	15.7	20.2	22.7	17.2		
N of Valid	1803	1865	1736	1488	6892		
N of Miss	237	183	111	87	618		

Table 197: If you wanted to get some marijuana, how easy would it be for you to get some?

Response	<u> </u>	10	12	Total	
Very hard 90.:	2 69.1	38.4	22.6	56.8	
Sort of hard 4.:	9.2	14.0	12.0	9.7	
Sort of easy 2.5	5 9.3	18.6	23.0	12.8	
Very easy 3.	1 12.4	29.0	42.4	20.6	
N of Valid 179	7 1858	1738	1489	6882	
N of Miss 24	3 190	109	86	628	

Table 198: During the past 12 months, have you participated in any alcohol prevention programs or seen any alcohol prevention messages in your school or community? Yes, a school-based program focused on preventing underage drinking and/or drinking and driving.

Response	6	8	10	12	Total	
No	57.0	68.4	73.0	73.2	67.4	
Yes	43.0	31.6	27.0	26.8	32.6	
N of Valid	2040	2048	1847	1575	7510	
N of Miss	0	0	0	0	0	

Table 199: During the past 12 months, have you participated in any alcohol prevention programs or seen any alcohol prevention messages in your school or community? Yes, a community-based program focused on preventing underage drinking and/or drinking and driving (for example, through your church or temple or through youth groups like Boys and Girls Club or 4-H).

Response	6	8	10	12	Total
No	87.7	91.4	93.1	94.2	91.4
Yes	12.3	8.6	6.9	5.8	8.6
N of Valid	2040	2048	1847	1575	7510
N of Miss	0	0	0	0	0

Table 200: During the past 12 months, have you participated in any alcohol prevention programs or seen any alcohol prevention messages in your school or community? Yes, a media campaign addressing underage drinking and/or drinking and driving (for example, newspaper ads, posters, pamphlets, radio, TV).

Response	6	8	10	12	Total	
No	88.3	87.1	85.8	85.9	86.8	
Yes	11.7	12.9	14.2	14.1	13.2	
N of Valid	2040	2048	1847	1575	7510	
N of Miss	0	0	0	0	0	

Table 201: During the past 12 months, have you participated in any alcohol prevention programs or seen any alcohol prevention messages in your school or community? No

Response	6	8	10	12	Total	
No	62.9	51.9	45.1	44.2	51.6	
Yes	37.1	48.1	54.9	55.8	48.4	
N of Valid	2040	2048	1847	1575	7510	
N of Miss	0	0	0	0	0	

Table 202: How wrong do your parents feel it would be for YOU to: drink beer, wine or hard liquor (for example, vodka, whiskey or gin) regularly?

Response	6	8	10	12	Total	
Very wrong	88.6	74.4	61.1	49.2	69.4	
Wrong	7.6	13.9	21.8	24.5	16.5	
A little bit wrong	3.0	8.2	13.0	19.4	10.4	
Not wrong at all	0.8	3.6	4.1	6.8	3.7	
N of Valid	1831	1852	1734	1477	6894	
N of Miss	209	196	113	98	616	

Table 203: How wrong do your parents feel it would be for YOU to: smoke cigarettes?

Response	6	8	10	12	Total	
Very wrong	93.0	83.3	73.9	57.4	78.0	
Wrong	5.1	10.5	15.4	23.2	13.0	
A little bit wrong	1.4	4.0	7.6	12.0	5.9	
Not wrong at all	0.4	2.2	3.1	7.4	3.1	
N of Valid	1826	1854	1734	1473	6887	
N of Miss	214	194	113	102	623	

Table 204: How wrong do your parents feel it would be for YOU to: smoke marijuana?

Response	6	8	10	12	Total	
Very wrong	98.1	92.6	88.1	80.5	90.3	
Wrong	1.5	3.9	7.0	10.8	5.5	
A little bit wrong	0.2	2.0	2.8	5.4	2.5	
Not wrong at all	0.2	1.5	2.1	3.3	1.7	
N of Valid	1810	1842	1732	1467	6851	
N of Miss	230	206	115	108	659	

Table 205: How wrong do your parents feel it would be for YOU to: steal something worth more than \$5?

Response	6	8	10	12	Total
Very wrong	88.1	84.8	84.6	83.6	85.4
Wrong	9.8	10.9	11.4	12.8	11.2
A little bit wrong	1.8	3.3	2.9	2.5	2.6
Not wrong at all	0.3	1.0	1.0	1.0	0.8
N of Valid	1819	1840	1725	1471	6855
N of Miss	221	208	122	104	655

Table 206: How wrong do your parents feel it would be for YOU to: draw graffiti, write things, or draw pictures on buildings or other property (without the owner's permission)?

Response	6	8	10	12	Total	
Very wrong	91.4	85.7	80.1	77.5	84.0	
Wrong	6.2	8.5	13.9	16.0	10.8	
A little bit wrong	1.6	4.0	4.4	4.4	3.6	
Not wrong at all	0.8	1.8	1.7	2.0	1.6	
N of Valid	1819	1847	1732	1471	6869	
N of Miss	221	201	115	104	641	

Table 207: How wrong do your parents feel it would be for YOU to: pick a fight with someone?

Response	6	8	10	12	Total	
Very wrong	70.7	58.2	48.8	49.5	57.2	
Wrong	18.5	22.7	29.0	29.0	24.5	
A little bit wrong	9.0	14.5	17.4	17.2	14.4	
Not wrong at all	1.9	4.6	4.8	4.3	3.9	
N of Valid	1818	1852	1734	1473	6877	
N of Miss	222	196	113	102	633	

Table 208: During the past 12 months, have you talked with at least one of your parents about the dangers of underage drinking and/or drinking and driving? By parents, we mean either your biological parents, adoptive parents, or adult guardians - whether or not they live with you.

Response	6	8	10	12	Total	
No	53.0	55.7	54.2	54.3	54.3	
Yes	47.0	44.3	45.8	45.7	45.7	
N of Valid	1756	1800	1712	1452	6720	
N of Miss	284	248	135	123	790	

Table 209: Have any of your brothers or sisters ever: drunk beer, wine or hard liquor (for example, vodka, whiskey or gin)?

Response	6	8	10	12	Total	
No	70.1	55.0	40.2	31.9	50.4	
Yes	25.1	40.7	54.8	62.7	44.8	
I don't have any brothers or sisters	4.7	4.3	5.0	5.5	4.8	
N of Valid	1819	1846	1730	1462	6857	
N of Miss	221	202	117	113	653	

Table 210: Have any of your brothers or sisters ever: smoked marijuana?

Response	6	8	10	12	Total		
No	90.7	80.8	69.1	58.2	75.6		
Yes	4.6	15.1	25.8	36.3	19.5		
I don't have any brothers or sisters	4.7	4.2	5.0	5.6	4.8		
N of Valid	1818	1830	1730	1458	6836		
N of Miss	222	218	117	117	674		

Table 211: Have any of your brothers or sisters ever: smoked cigarettes?

Response	6	8	10	12	Total
No	74.5	63.9	53.3	44.4	59.9
Yes	20.7	31.8	41.6	50.0	35.2
I don't have any brothers or sisters	4.8	4.3	5.1	5.5	4.9
N of Valid	1806	1840	1725	1461	6832
N of Miss	234	208	122	114	678

Table 212: Have any of your brothers or sisters ever: taken a handgun to school?

Response	6	8	10	12	Total	
No	94.7	94.7	93.5	92.7	94.0	
Yes	0.6	0.9	1.4	1.9	1.2	
I don't have any brothers or sisters	4.7	4.4	5.0	5.4	4.9	
N of Valid	1814	1837	1728	1460	6839	
N of Miss	226	211	119	115	671	

Table 213: Have any of your brothers or sisters ever: been suspended or expelled from school?

Response	6	8	10	12	Total	
No	79.3	74.4	71.1	69.5	73.8	
Yes	15.9	21.3	23.7	25.0	21.3	
I don't have any brothers or sisters	4.7	4.3	5.2	5.5	4.9	
N of Valid	1806	1847	1727	1461	6841	
N of Miss	234	201	120	114	669	

Table 214: The rules in my family are clear.

Response	6	8	10	12	Total
NO!	3.0	4.1	3.1	3.5	3.4
no	7.6	9.1	10.9	7.6	8.9
yes	30.7	37.7	43.5	47.6	39.4
YES!	58.7	49.2	42.5	41.2	48.3
N of Valid	1807	1835	1734	1466	6842
N of Miss	233	213	113	109	668

Table 215: People in my family often insult or yell at each other.

Response	6	8	10	12	Total	
NO!	35.9	26.1	20.5	19.8	25.9	
no	34.1	37.6	41.0	47.0	39.6	
yes	20.1	22.7	27.1	23.7	23.3	
YES!	9.8	13.6	11.4	9.5	11.2	
N of Valid	1793	1836	1730	1462	6821	
N of Miss	247	212	117	113	689	

Table 216: When I am not at home, one of my parents knows where I am and who I am with.

Response	6	8	10	12	Total	
NO!	3.4	3.8	3.6	3.3	3.5	
no	3.3	6.8	8.1	11.4	7.2	
yes	23.1	32.8	40.3	46.2	35.0	
YES!	70.2	56.7	47.9	39.1	54.3	
N of Valid	1802	1828	1729	1464	6823	
N of Miss	238	220	118	111	687	

Table 217: We argue about the same things in my family over and over.

Response	6 8	10	12	Total	
NO! 35.	5 24.1	15.9	15.4	23.2	
no 33.	6 34.9	37.0	38.7	35.9	
yes 19.	9 24.6	32.3	32.2	26.9	
YES! 11.	1 16.4	14.9	13.7	14.0	
N of Valid 179	4 1831	1727	1464	6816	
N of Miss 24	6 217	120	111	694	

Table 218: If you drank some beer or wine or liquor (for example, vodka, whiskey, or gin) without your parents' permission, would you be caught by your parents?

Response	6	8	10	12	Total	
NO!	10.8	16.3	16.0	19.2	15.3	
no	7.3	21.7	37.7	47.4	27.4	
yes	17.0	22.4	24.6	20.3	21.1	
YES!	64.9	39.6	21.8	13.1	36.1	
N of Valid	1824	1827	1724	1472	6847	
N of Miss	216	221	123	103	663	

Table 219: My family has clear rules about alcohol and drug use.

Response	6	8	10	12	Total	
NO!	4.1	5.5	3.5	3.5	4.2	
no	4.4	8.1	11.2	11.8	8.7	
yes	16.8	25.3	34.5	41.7	28.9	
YES!	74.6	61.2	50.8	43.0	58.2	
N of Valid	1812	1828	1720	1473	6833	
N of Miss	228	220	127	102	677	

Table 220: If you carried a handgun without your parents' permission, would you be caught by your parents?

Response	6	8	10	12	Total	
NO!	6.3	8.4	7.4	9.9	7.9	
no	3.8	8.9	15.1	22.2	12.0	
yes	15.2	21.8	27.1	26.7	22.4	
YES!	74.7	60.9	50.4	41.2	57.7	
N of Valid	1805	1827	1719	1469	6820	
N of Miss	235	221	128	106	690	

Table 221: If you skipped school would you be caught by your parents?

Response	6	8	10	12	Total	
NO!	5.3	8.5	7.6	11.2	8.0	
no	5.2	11.5	18.4	27.0	14.9	
yes	17.3	23.4	30.3	30.7	25.1	
YES!	72.2	56.7	43.7	31.1	52.0	
N of Valid	1810	1823	1720	1468	6821	
N of Miss	230	225	127	107	689	

Table 222: Do you feel very close to your mother?

Response	6	8	10	12	Total	
NO!	6.3	9.6	9.2	8.3	8.3	
no	6.5	10.5	12.5	14.4	10.8	
yes	17.1	24.7	31.3	33.1	26.2	
YES!	70.1	55.3	47.0	44.1	54.7	
N of Valid	1795	1809	1711	1468	6783	
N of Miss	245	239	136	107	727	

Table 223: Do you share your thoughts and feelings with your mother?

Response	6	8	10	12	Total		
NO!	12.2	15.2	13.3	9.9	12.8		
no	13.2	21.4	23.8	24.5	20.5		
yes	24.1	25.6	31.9	36.0	29.0		
YES!	50.5	37.8	31.0	29.6	37.7		
N of Valid	1790	1802	1713	1462	6767		
N of Miss	250	246	134	113	743		

Table 224: My parents ask me what I think before most family decisions affecting me are made.

Response	6	8	10	12	Total	
NO!	12.7	14.6	15.1	12.6	13.8	
no	16.5	20.9	24.5	25.4	21.6	
yes	30.4	33.7	40.1	39.9	35.8	
YES!	40.5	30.8	20.3	22.1	28.8	
N of Valid	1762	1801	1704	1463	6730	
N of Miss	278	247	143	112	780	

Table 225: Do you share your thoughts and feelings with your father?

Response	6	8	10	12	Total	
NO!	19.6	23.2	24.1	22.0	22.2	
no	18.8	25.4	26.3	28.4	24.5	
yes	25.4	25.2	28.7	31.3	27.4	
YES!	36.3	26.2	20.9	18.2	25.8	
N of Valid	1781	1793	1705	1459	6738	
N of Miss	259	255	142	116	772	

Table 226: Do you enjoy spending time with your mother?

Response	6	8	10	12	Total	
NO!	5.1	8.1	7.0	6.1	6.6	
no	4.8	8.5	9.5	11.1	8.3	
yes	22.3	32.9	42.3	44.3	34.9	
YES!	67.8	50.5	41.3	38.5	50.2	
N of Valid	1795	1799	1711	1453	6758	
N of Miss	245	249	136	122	752	

Table 227: Do you enjoy spending time with your father?

Response	6	8	10	12	Total		
NO!	8.2	12.2	13.9	13.8	11.9		
no	4.8	8.6	10.2	12.7	8.9		
yes	21.6	31.0	38.6	41.9	32.8		
YES!	65.4	48.1	37.3	31.5	46.4		
N of Valid	1776	1776	1693	1455	6700		
N of Miss	264	272	154	120	810		

Table 228: If I had a personal problem, I could ask my mom or dad for help.

Response	6	8	10	12	Total	
NO!	7.8	10.7	9.0	7.7	8.9	
no	6.1	10.7	13.1	13.4	10.7	
yes	21.3	28.6	36.6	40.4	31.3	
YES!	64.8	50.1	41.2	38.5	49.2	
N of Valid	1777	1790	1706	1460	6733	
N of Miss	263	258	141	115	777	

Table 229: Do you feel very close to your father?

Response	6	8	10	12	Total		
NO!	10.8	15.4	16.9	17.4	15.0		
no	7.5	14.5	18.4	20.3	14.9		
yes	21.5	26.3	29.5	32.9	27.3		
YES!	60.3	43.8	35.3	29.4	42.8		
N of Valid	1767	1775	1704	1457	6703		
N of Miss	273	273	143	118	807		

Table 230: My parents give me lots of chances to do fun things with them.

Response	6	8	10	12	Total	
NO!	6.2	9.5	9.4	9.9	8.7	
no	11.8	16.0	22.7	26.6	18.9	
yes	27.0	32.3	38.6	39.6	34.1	
YES!	54.9	42.2	29.3	23.9	38.3	
N of Valid	1793	1784	1706	1456	6739	
N of Miss	247	264	141	119	771	

Table 231: My parents ask if I've gotten my homework done.

Response	6	8	10	12	Total	
NO!	2.7	6.8	8.1	12.0	7.2	
no	3.0	9.6	14.1	23.4	12.0	
yes	20.0	27.8	37.2	39.2	30.6	
YES!	74.2	55.9	40.6	25.4	50.3	
N of Valid	1790	1786	1709	1458	6743	
N of Miss	250	262	138	117	767	

Table 232: People in my family have serious arguments.

Response	6	8	10	12	Total
NO! 37	.5 2	26.0	19.9	20.0	26.2
no 34	.7	41.9	45.9	48.2	42.4
yes 16	.0 1	17.0	21.7	20.6	18.7
YES! 11	.9 1	15.1	12.5	11.1	12.7
N of Valid 176	57 1	1781	1700	1453	6701
N of Miss 27	73	267	147	122	809

Table 233: Would your parents know if you did not come home on time?

Response	6	8	10	12	Total	
NO!	4.1	5.6	3.9	5.7	4.8	
no	6.4	9.6	10.7	15.1	10.2	
yes	22.4	32.5	38.1	40.5	33.0	
YES!	67.2	52.2	47.3	38.7	52.0	
N of Valid	1775	1776	1702	1458	6711	
N of Miss	265	272	145	117	799	

Table 234: It is important to be honest with your parents, even if they become upset or you get punished.

Response	6	8	10	12	Total	
NO!	3.8	6.6	5.2	5.2	5.2	
no	3.8	8.4	10.3	11.8	8.4	
yes	21.2	31.5	40.1	45.6	34.0	
YES!	71.2	53.5	44.4	37.3	52.4	
N of Valid	1776	1780	1700	1455	6711	
N of Miss	264	268	147	120	799	

Table 235: My parents notice when I am doing a good job and let me know about it.

Response	6	8	10	12	Total
Never or Almost Never	6.0	9.0	7.8	8.6	7.8
Sometimes	19.1	25.3	29.1	31.3	25.9
Often	27.8	29.6	33.2	33.4	30.9
All the time	47.1	36.1	29.9	26.6	35.4
N of Valid	1772	1771	1695	1456	6694
N of Miss	268	277	152	119	816

Table 236: How often do your parents tell you they're proud of you for something you've done?

Response	6	8	10	12	Total
Never or Almost Never	5.2	8.4	8.6	9.4	7.8
Sometimes	17.9	23.9	27.4	30.6	24.7
Often	28.7	32.5	34.1	32.0	31.8
All the time	48.2	35.2	29.8	28.0	35.7
N of Valid	1766	1758	1688	1454	6666
N of Miss	274	290	159	121	844

Table 237: How many brothers and sisters, including stepbrothers and stepsisters, do you have that are younger than you?

Response	6	8	10	12	Total	
0	36.5	32.2	32.5	35.1	34.1	
1	28.4	29.2	29.8	30.3	29.4	
2	17.3	17.5	16.9	16.0	17.0	
3	8.1	8.5	8.8	8.6	8.5	
4	3.5	4.8	5.2	3.9	4.4	
5	2.3	3.3	3.0	2.4	2.8	
6 or more	3.8	4.4	3.7	3.6	3.9	
N of Valid	1765	1763	1688	1454	6670	
N of Miss	275	285	159	121	840	

Table 238: How many brothers and sisters, including stepbrothers and stepsisters, do you have that are older than you?

Response	6	8	10	12	Total
0	29.7	31.1	32.0	33.7	31.5
1	28.7	27.8	29.3	29.1	28.7
2	16.9	18.3	16.5	15.1	16.8
3	9.8	9.4	9.3	9.6	9.
4	5.7	5.3	5.1	5.3	5.
5	3.5	3.4	3.3	3.2	3
6 or more	5.7	4.7	4.5	4.0	4
N of Valid	1794	1781	1698	1455	6
N of Miss	246	267	149	120	

Table 239: Have you changed homes in the past year (the last 12 months)?

Response	6	8	10	12	Total	
No	72.2	72.6	76.7	78.1	74.7	
Yes	27.8	27.4	23.3	21.9	25.3	
N of Valid	1779	1767	1693	1454	6693	
N of Miss	261	281	154	121	817	

Table 240: How many times have you changed homes since kindergarten?

Response	6	8	10	12	Total	
Never	30.8	29.1	25.8	26.1	28.1	
1 or 2 times	35.2	30.6	31.0	32.1	32.2	
3 or 4 times	18.1	19.8	20.6	18.1	19.2	
5 or 6 times	7.9	9.6	9.6	10.8	9.4	
7 or more times	8.0	10.9	13.1	12.9	11.1	
N of Valid	1766	1760	1685	1455	6666	
N of Miss	274	288	162	120	844	

Table 241: Have you changed schools (including changing from elementary to middle and middle to high school) in the past year?

Response	6	8	10	12	Total	
No	68.5	65.4	71.3	82.1	71.4	
Yes	31.5	34.6	28.7	17.9	28.6	
N of Valid	1740	1742	1674	1448	6604	
N of Miss	300	306	173	127	906	

Table 242: How many times have you changed schools since kindergarten (including changing from elementary to middle and middle to high school)?

Response	6	8	10	12	Total	
Never	35.2	28.1	24.5	27.9	29.0	
1 or 2 times	41.8	33.5	25.7	26.3	32.1	
3 or 4 times	13.8	23.4	28.1	24.4	22.3	
5 or 6 times	5.0	8.2	11.5	12.6	9.1	
7 or more times	4.3	6.7	10.3	8.8	7.4	
N of Valid	1755	1750	1680	1447	6632	
N of Miss	285	298	167	128	878	

Table 243: Has anyone in your family ever had severe alcohol or drug problems?

Response	6	8	10	12	Total	
No	68.7	61.3	52.8	51.6	59.0	
Yes	31.3	38.7	47.2	48.4	41.0	
N of Valid	1752	1739	1667	1444	6602	
N of Miss	288	309	180	131	908	

Table 244: About how many adults (over 21) have you known personally who in the past year have: used marijuana, crack, cocaine, or other drugs?

Response	6	8	10	12	Total	
0 7	'5.0	61.6	46.8	41.1	56.9	
1 1	.4.2	16.7	18.7	14.6	16.1	
2	4.4	8.3	12.0	13.2	9.3	
3-4	3.6	5.5	7.3	10.9	6.6	
5+	2.8	7.8	15.3	20.2	11.1	
N of Valid	763	1739	1678	1454	6634	
N of Miss	277	309	169	121	876	

Table 245: About how many adults (over 21) have you known personally who in the past year have: sold or dealt drugs?

Response	6	8	10	12	Total	
0	87.8	74.7	63.6	57.0	71.5	
1	7.1	11.1	14.3	13.3	11.3	
2	2.6	5.0	8.0	10.8	6.4	
3-4	1.3	4.1	5.7	7.7	4.6	
5+	1.2	5.2	8.4	11.2	6.2	
N of Valid	1760	1724	1677	1451	6612	
N of Miss	280	324	170	124	898	

Table 246: About how many adults (over 21) have you known personally who in the past year have: done other things that could get them in trouble with the police, like stealing, selling stolen goods, mugging or assaulting others, etc.?

Response	6	8	10	12	Total		
0	81.7	68.7	59.4	57.6	67.4		
1	11.4	13.2	15.7	12.8	13.3		
2	3.4	6.4	8.2	10.5	6.9		
3-4	1.4	4.8	5.5	7.1	4.6		
5+	2.0	6.9	11.1	12.0	7.8		
N of Valid	1765	1735	1679	1450	6629		
N of Miss	275	313	168	125	881		

Table 247: About how many adults (over 21) have you known personally who in the past year have: gotten drunk or high?

Response	6	8	10	12	Total	
0 57	7.2	42.3	27.6	22.8	38.2	
1 22	2.3	19.9	17.4	13.5	18.5	
2	3.6	11.2	13.9	12.9	11.6	
3-4	1.2	8.0	10.7	13.6	8.9	
3-4 4 5+ 7	7.7	18.5	30.4	37.2	22.8	
N of Valid 17	53 1	1736	1675	1453	6617	
N of Miss 2	87	312	172	122	893	

Table 248: How honest were you in filling out this survey?

Response	6	8	10	12	Total
I was very honest	87.6	82.8	83.3	84.4	84.6
I was honest pretty much of the time	10.9	13.9	14.2	13.5	13.1
I was honest some of the time	1.2	2.2	2.0	2.0	1.8
I was honest once in a while	0.2	1.0	0.5	0.1	0.5
I was not honest at all	0.0	0.0	0.0	0.0	0.0
N of Valid	1767	1754	1685	1464	6670
N of Miss	273	294	162	111	840