2008 APNA



Arkansas Prevention Needs Assessment Student Survey

Region 4 Frequency Distribution Report

Office of Alcohol and Drug Abuse Prevention Division of Behavioral Health Services Arkansas Department of Human Services March 2009

Contents

1 INTRODUCTION

2 PERCENTAGE TABLES

17

12

List of Tables

1	Sex	18
2	Age	18
3	Are you Hispanic or Latino?	18
4	What is your race? Black or African American	19
5	What is your race? Asian	19
6	What is your race? American Indian	19
7	What is your race? Alaska Native	19
8	What is your race? White	20
9	What is your race? Native Hawaiian or Other Pacific Islander	20
10	What is your race? Other	20
11	What is the highest level of schooling completed by your mother or father?	21
12	Think of where you live most of the time. Which of the following people live there with you? Mother	21
13	Think of where you live most of the time. Which of the following people live there with you? Stepmother	21
14	Think of where you live most of the time. Which of the following people live there with you? Foster Mother	22
15	Think of where you live most of the time. Which of the following people live there with you? Grandmother	22
16	Think of where you live most of the time. Which of the following people live there with you? Aunt	22
17	Think of where you live most of the time. Which of the following people live there with you? Father	22

18	Think of where you live most of the time. Which of the following people live there with you? Stepfather	23
19	Think of where you live most of the time. Which of the following people live there with you? Foster Father	23
20	Think of where you live most of the time. Which of the following people live there with you? Grandfather	23
21	Think of where you live most of the time. Which of the following people live there with you? Uncle	23
22	Think of where you live most of the time. Which of the following people live there with you? Other Adults	24
23	Think of where you live most of the time. Which of the following people live there with you? Brother(s)	24
24	Think of where you live most of the time. Which of the following people live there with you? Stepbrother(s)	24
25	Think of where you live most of the time. Which of the following people live there with you? Sister(s)	24
26	Think of where you live most of the time. Which of the following people live there with you? Stepsister(s)	25
27	Think of where you live most of the time. Which of the following people live there with you? Other Children	25
28	In my school, students have lots of chances to help decide things like class activities and rules.	25
29	Teachers ask me to work on special classroom projects	26
30	My teacher(s) notices when I am doing a good job and lets me know about it.	26
31	There are lots of chances for students in my school to get involved in sports, clubs, and other school activities outside of class	26
32	There are lots of chances for students in my school to talk with a teacher one-on-one.	27

33	I feel safe at my school	27
34	The school lets my parents know when I have done something well.	27
35	My teachers praise me when I work hard in school	28
36	Are your school grades better than the grades of most students in your class?	28
37	I have lots of chances to be part of class discussions or activities.	28
38	Now thinking back over the past year in school, how often did you: enjoy being in school?	29
39	Now thinking back over the past year in school, how often did you: hate being in school?	29
40	Now thinking back over the past year in school, how often did you: try to do your best work in school?	29
41	How often do you feel that the school work you are assigned is meaningful and important?	30
42	Putting them all together, what were your grades like last year?	30
43	How important do you think the things you are learning in school are going to be for your later life?	30
44	How interesting are most of your courses to you?	31
45	During the LAST FOUR WEEKS how many whole days of school have you missed because you skipped or 'cut'?	31
46	Think of your four best friends (the friends you feel closest to). In the past year (12 months), how many of your best friends have: participated in clubs, organizations or activities at school?	31
47	Think of your four best friends (the friends you feel closest to). In the past year (12 months), how many of your best friends have: smoked cigarettes?	32

48	Think of your four best friends (the friends you feel closest to). In the past year (12 months), how many of your best friends have: tried beer, wine or hard liquor (for example, vodka, whiskey, or gin) when their parents didn't know about it?	32	58	Think of your four best friends (the friends you feel closest to). In the past year (12 months), how many of your best friends have: stolen or tried to steal a motor vehicle such as a car or motorcycle?	35
49	Think of your four best friends (the friends you feel closest to). In the past year (12 months), how many of your best friends have: made a commitment to stay drug-free?	32	59	Think of your four best friends (the friends you feel closest to). In the past year (12 months), how many of your best friends have: been arrested?	36
50	Think of your four best friends (the friends you feel closest to). In the past year (12 months), how many of your best friends have:	52	60	Think of your four best friends (the friends you feel closest to). In the past year (12 months), how many of your best friends have: dropped out of school?	36
51	used marijuana?	33	61	Think of your four best friends (the friends you feel closest to). In the past year (12 months), how many of your best friends have: been members of a gang?	36
	tried to do well in school?	33	62	What are the chances you would be seen as cool if you: smoked cigarettes?	37
52	Think of your four best friends (the friends you feel closest to). In the past year (12 months), how many of your best friends have: used LSD, cocaine, amphetamines, or other illegal drugs?	33	63	What are the chances you would be seen as cool if you: worked hard at school?	37
53	Think of your four best friends (the friends you feel closest to). In the past year (12 months), how many of your best friends have: been suspended from school?	34	64	What are the chances you would be seen as cool if you: began drinking alcoholic beverages regularly, that is, at least once or twice a month?	37
54	Think of your four best friends (the friends you feel closest to). In the past year (12 months), how many of your best friends have:		65	What are the chances you would be seen as cool if you: defended someone who was being verbally abused at school?	38
55	liked school?	34	66	What are the chances you would be seen as cool if you: smoked marijuana?	38
55	the past year (12 months), how many of your best friends have: carried a handgun?	34	67	What are the chances you would be seen as cool if you: carried a handgun?	38
56	Think of your four best friends (the friends you feel closest to). In the past year (12 months), how many of your best friends have: sold illegal drugs?	35	68	What are the chances you would be seen as cool if you: regularly volunteered to do community service?	39
			69	How old were you when you first: smoked marijuana?	39
57	Think of your four best friends (the friends you feel closest to). In the past year (12 months), how many of your best friends have: regularly attended religious services?	35	70	How old were you when you first: smoked a cigarette, even just a puff?	40

71	How old were you when you first: had more than a sip or two of beer, wine or hard liquor (for example, vodka, whiskey, or gin)? .	40
72	How old were you when you first: began drinking alcoholic beverages regularly, that is, at least once or twice a month?	41
73	How old were you when you first: used phenoxydine (pox, px, breeze)?	41
74	How old were you when you first: got suspended from school? $% \left({{{\left[{{{\left[{{{\left[{{{\left[{{{\left[{{{c}}} \right]}}} \right]_{i}}} \right]_{i}}} \right]_{i}}} \right]_{i}}} \right)} \right)$	42
75	How old were you when you first: got arrested?	42
76	How old were you when you first: carried a handgun?	43
77	How old were you when you first: attacked someone with the idea of seriously hurting them?	43
78	How old were you when you first: belonged to a gang?	44
79	How wrong do you think it is for someone your age to: take a handgun to school?	44
80	How wrong do you think it is for someone your age to: steal anything worth more than \$5?	44
81	How wrong do you think it is for someone your age to: pick a fight with someone?	45
82	How wrong do you think it is for someone your age to: attack someone with the idea of seriously hurting them?	45
83	How wrong do you think it is for someone your age to: stay away from school all day when their parents think they are at school?	45
84	How wrong do you think it is for someone your age to: drink beer, wine or hard liquor (for example, vodka, whiskey, or gin) regularly?	46
85	How wrong do you think it is for someone your age to: smoke cigarettes?	46

86	How wrong do you think it is for someone your age to: smoke marijuana?	46
87	How wrong do you think it is for someone your age to: use LSD, cocaine, amphetamines or another illegal drug?	47
88	At school during the past 12 months, did you receive help from the resource teacher, speech therapist or other special education teacher?	47
89	How many times have you done the following things? done what feels good no matter what.	47
90	How many times have you done the following things? done some- thing dangerous because someone dared you to do it	48
91	How many times have you done the following things? done crazy things even if they are a little dangerous.	48
92	How many times in the past year (12 months) have you: been suspended from school?	49
93	How many times in the past year (12 months) have you: carried a handgun?	49
94	How many times in the past year (12 months) have you: sold illegal drugs?	50
95	How many times in the past year (12 months) have you: stolen or tried to steal a motor vehicle such as a car or motorcycle?	50
96	How many times in the past year (12 months) have you: partic- ipated in clubs, organizations or activities at school?	51
97	How many times in the past year (12 months) have you: been arrested?	51
98	How many times in the past year (12 months) have you: done extra work on your own for school?	52
99	How many times in the past year (12 months) have you: attacked someone with the idea of seriously hurting them?	52

100	How many times in the past year (12 months) have you: been drunk or high at school?	53
101	How many times in the past year (12 months) have you: volun- teered to do community service?	53
102	How many times in the past year (12 months) have you: taken a handgun to school?	54
103	Are you currently on probation, or assigned a probation officer with Juvenile Court?	54
104	Have you ever belonged to a gang?	54
105	If you have ever belonged to a gang, did that gang have a name?	55
106	You're looking at CD's in a music store with a friend. You look up and see her slip a CD under her coat. She smiles and says 'Which one do you want? Go ahead, take it while nobody's around.' There is nobody in sight, no employees and no other customers. What would you do now?	55
107	You are visiting another part of town, and you don't know any of the people your age there. You are walking down the street, and some teenager you don't know is walking toward you. He is about your size, and as he is about to pass you, he deliberately bumps into you and you almost lose your balance. What would you say or do?	55
108	You are at a party at someone's house, and one of your friends offers you a drink containing alcohol. What would you say or do?	56
109	It's 8:00 on a weeknight and you are about to go over to a friend's home when your mother asks you where you are going. You say 'Oh, just going to go hang out with some friends.' She says, 'No, you'll just get into trouble if you go out. Stay home tonight.' What would you do now?	56
110	How often do you attend religious services or activities?	56
111	I do the opposite of what people tell me, just to get them mad.	57
112	I like to see how much I can get away with	57

113	I ignore rules that get in my way	57
114	I think sometimes it's okay to cheat at school	58
115	It is important to think before you act	58
116	Sometimes I think that life is not worth it	58
117	At times I think I am no good at all	59
118	All in all, I am inclined to think that I am a failure. \ldots .	59
119	In the past year, have you felt depressed or sad MOST days, even if you felt okay sometimes?	59
120	It is all right to beat up people if they start the fight	60
121	I think it is okay to take something without asking if you can get away with it	60
122	Sometimes we don't know what we will do as adults, but we may have an idea. Please answer how true these statements may be for you. WHEN I AM AN ADULT I WILL: smoke cigarettes	60
123	Sometimes we don't know what we will do as adults, but we may have an idea. Please answer how true these statements may be for you. WHEN I AM AN ADULT I WILL: drink beer, wine, or liquor.	61
124	Sometimes we don't know what we will do as adults, but we may have an idea. Please answer how true these statements may be for you. WHEN I AM AN ADULT I WILL: smoke marijuana	61
125	Sometimes we don't know what we will do as adults, but we may have an idea. Please answer how true these statements may be for you. WHEN I AM AN ADULT I WILL: use LSD, cocaine, amphetamines or another illegal drug.	61
126	How much do you think people risk harming themselves (phys- ically or in other ways) if they: smoked one or more packs of cigarettes per day?	62

127	How much do you think people risk harming themselves (physically or in other ways) if they: try marijuana once or twice?	62
128	How much do you think people risk harming themselves (physically or in other ways) if they: smoke marijuana regularly?	62
129	How much do you think people risk harming themselves (physically or in other ways) if they: take one or two drinks of an alcoholic beverage (beer, wine, liquor) nearly every day?	63
130	How much do you think people risk harming themselves (physi- cally or in other ways) if they: have five or more drinks once or twice each weekend?	63
131	On how many occasions have you had alcoholic beverages (beer, wine or hard liquor) to drink in your lifetime - more than just a few sips?	63
132	On how many occasions have you had beer, wine or hard liquor to drink during the past 30 days?	64
133	On how many occasions have you used marijuana (grass, pot) or hashish (hash, hash oil) in your lifetime?	64
134	On how many occasions have you used marijuana (grass, pot) or hashish (hash, hash oil) during the past 30 days?	65
135	On how many occasions have you used LSD or other psychedelics in your lifetime?	65
136	On how many occasions have you used LSD or other psychedelics during the past 30 days?	66
137	On how many occasions have you used cocaine or crack in your lifetime?	66
138	On how many occasions have you used cocaine or crack during the past 30 days?	67
139	On how many occasions have you sniffed glue, breathed the con- tents of an aerosol spray can, or inhaled other gases or sprays, in order to get high in your lifetime?	67

140	On how many occasions have you sniffed glue, breathed the con- tents of an aerosol spray can, or inhaled other gases or sprays, in order to get high during the past 30 days?	68
141	On how many occasions have you used phenoxydine (pox, px, breeze) in your lifetime?	68
142	On how many occasions have you used phenoxydine (pox, px, breeze) during the past 30 days?	69
143	On how many occasions have you used sedatives (tranquilizers, such as Valium or Xanax, barbiturates, or sleeping pills) without a doctor telling you to take them, in your lifetime?	69
144	On how many occasions have you used sedatives (tranquilizers, such as Valium or Xanax, barbiturates, or sleeping pills) without a doctor telling you to take them, during the past 30 days?	70
145	On how many occasions have you used Methamphetamines (meth, speed, crank, crystal meth) in your lifetime?	70
146	On how many occasions have you used Methamphetamines (meth, speed, crank, crystal meth) in the past 30 days?	71
147	On how many occasions have you used stimulants, other than Methamphetamines (such as amphetamines, Ritalin or Dexedrine) without a doctor telling you to take them, in your lifetime?	71
148	On how many occasions have you used stimulants, other than Methamphetamines (such as amphetamines, Ritalin or Dexedrine) without a doctor telling you to take them, during the past 30 days?	72
149	On how many occasions have you used heroin or other opiates in your lifetime?	72
150	On how many occasions have you used heroin or other opiates during the past 30 days?	73
151	On how many occasions have you used MDMA ('X', 'E', or ec- stasy) in your lifetime?	73

152	On how many occasions have you used MDMA ('X', 'E', or ec- stasy) during the past 30 days?	74
153	On how many occasions have you taken prescription drugs (such as Valium, Xanax, Ritalin, Adderall, OxyContin, Darvocet, or sleeping pills) on your own-that is, without a doctor telling you to take them in your lifetime?	74
154	On how many occasions have you taken prescription drugs (such as Valium, Xanax, Ritalin, Adderall, OxyContin, Darvocet, or sleeping pills) on your own-that is, without a doctor telling you to take them during the past 30 days?	75
155	On how many occasions have you taken non-prescription medicines such as diet pills (for example, Dietac, Dexatrim or Prolamine), stay-awake pills (for example No-Doz, Vivarin, or Wake), or cough or cold medicines (robos, DXM, etc.) to get high in your lifetime?	75
156	On how many occasions have you taken non-prescription medicines such as diet pills (for example, Dietac, Dexatrim or Prolamine), stay-awake pills (for example No-Doz, Vivarin, or Wake), or cough or cold medicines (robos, DXM, etc.) to get high during the past 30 days?	76
157	On how many occasions have you been drunk or very high from drinking alcoholic beverages during the past 30 days?	76
158	Think back over the last two weeks. How many times have you had five or more alcoholic drinks in a row?	77
159	Have you ever used smokeless tobacco (chew, snuff, plug, dipping tobacco, or chewing tobacco)?	77
160	How often have you taken smokeless tobacco during the past 30 days?	77
161	Have you ever smoked cigarettes?	78
162	How frequently have you smoked cigarettes during the past 30 days?	78

163	During the last month, about how many marijuana cigarettes, or the equivalent, did you smoke a day, on the average?	79
164	If you drank alcohol (not just a sip or taste) in the past year, how did you usually get it?	79
165	If you drank alcohol (not just a sip or taste) in the past year, where did you usually drink it?	80
166	If you smoked cigarettes (not just a puff or drag) in the past year, how did you usually get them?	81
167	If you smoked cigarettes (not just a puff or drag) in the past year, where did you usually smoke them?	82
168	During the past 30 days, how many times did you ride in a car or other vehicle driven by someone who had been drinking alcohol?	82
169	During the past 30 days, how many times did you drive a car or other vehicle when you had been drinking alcohol?	83
170	How wrong would most adults (over 21) in your neighborhood think it is for kids your age: to use marijuana?	83
171	How wrong would most adults (over 21) in your neighborhood think it is for kids your age: to drink alcohol?	83
172	How wrong would most adults (over 21) in your neighborhood think it is for kids your age: to smoke cigarettes?	84
173	How much do each of the following statements describe your neighborhood? crime and/or drug selling	84
174	How much do each of the following statements describe your neighborhood? fights	84
175	How much do each of the following statements describe your neighborhood? lots of empty or abandoned buildings	85
176	How much do each of the following statements describe your neighborhood? lots of graffiti	85
177	If I had to move, I would miss the neighborhood I now live in.	85

178	My neighbors notice when I am doing a good job and let me know about it	86
179	I like my neighborhood.	86
180	There are lots of adults in my neighborhood I could talk to about something important.	86
181	I'd like to get out of my neighborhood	87
182	There are people in my neighborhood who are proud of me when I do something well	87
183	There are people in my neighborhood who encourage me to do my best.	87
184	I feel safe in my neighborhood.	88
185	Which of the following activities for people your age are available in your community? sports teams?	88
186	Which of the following activities for people your age are available in your community? scouting?	88
187	Which of the following activities for people your age are available in your community? boys and girls clubs?	89
188	Which of the following activities for people your age are available in your community? 4-H clubs?	89
189	Which of the following activities for people your age are available in your community? service clubs?	89
190	If a kid smoked marijuana in your neighborhood would he or she be caught by the police?	90
191	If a kid drank some beer, wine or hard liquor (for example, vodka, whiskey, or gin) in your neighborhood would he or she be caught by the police?	90
192	If a kid carried a handgun in your neighborhood would he or she be caught by the police?	90

193	If you wanted to get some cigarettes, how easy would it be for you to get some?	91
194	If you wanted to get some beer, wine or hard liquor (for example, vodka, whiskey, or gin), how easy would it be for you to get some?	91
195	If you wanted to get a drug like cocaine, LSD, or amphetamines, how easy would it be for you to get some?	91
196	If you wanted to get a handgun, how easy would it be for you to get one?	92
197	If you wanted to get some marijuana, how easy would it be for you to get some?	92
198	During the past 12 months, have you participated in any alcohol prevention programs or seen any alcohol prevention messages in your school or community? Yes, a school-based program focused on preventing underage drinking and/or drinking and driving.	92
199	During the past 12 months, have you participated in any alcohol prevention programs or seen any alcohol prevention messages in your school or community? Yes, a community-based program focused on preventing underage drinking and/or drinking and driving (for example, through your church or temple or through youth groups like Boys and Girls Club or 4-H).	93
200	During the past 12 months, have you participated in any alco- hol prevention programs or seen any alcohol prevention messages in your school or community? Yes, a media campaign address- ing underage drinking and/or drinking and driving (for example, newspaper ads, posters, pamphlets, radio, TV).	93
201	During the past 12 months, have you participated in any alcohol prevention programs or seen any alcohol prevention messages in your school or community? No	93
202	How wrong do your parents feel it would be for YOU to: drink beer, wine or hard liquor (for example, vodka, whiskey or gin) regularly?	94
203	How wrong do your parents feel it would be for YOU to: smoke cigarettes?	94

204	How wrong do your parents feel it would be for YOU to: smoke marijuana?	94
205	How wrong do your parents feel it would be for YOU to: steal something worth more than \$5?	95
206	How wrong do your parents feel it would be for YOU to: draw graffiti, write things, or draw pictures on buildings or other property (without the owner's permission)?	95
207	How wrong do your parents feel it would be for YOU to: pick a fight with someone?	95
208	During the past 12 months, have you talked with at least one of your parents about the dangers of underage drinking and/or drinking and driving? By parents, we mean either your biolog- ical parents, adoptive parents, stepparents, or adult guardians - whether or not they live with you.	96
209	Have any of your brothers or sisters ever: drunk beer, wine or hard liquor (for example, vodka, whiskey or gin)?	96
210	Have any of your brothers or sisters ever: smoked marijuana?	96
211	Have any of your brothers or sisters ever: smoked cigarettes?	97
212	Have any of your brothers or sisters ever: taken a handgun to school?	97
213	Have any of your brothers or sisters ever: been suspended or expelled from school?	97
214	The rules in my family are clear.	98
215	People in my family often insult or yell at each other	98
216	When I am not at home, one of my parents knows where I am and who I am with.	98
217	We argue about the same things in my family over and over	99

218	If you drank some beer or wine or liquor (for example, vodka, whiskey, or gin) without your parents' permission, would you be caught by your parents?	99
219	My family has clear rules about alcohol and drug use	99
220	If you carried a handgun without your parents' permission, would you be caught by your parents?	100
221	If you skipped school would you be caught by your parents?	100
222	Do you feel very close to your mother?	100
223	Do you share your thoughts and feelings with your mother?	101
224	My parents ask me what I think before most family decisions affecting me are made.	101
225	Do you share your thoughts and feelings with your father?	101
226	Do you enjoy spending time with your mother?	102
227	Do you enjoy spending time with your father?	102
228	If I had a personal problem, I could ask my mom or dad for help.	102
229	Do you feel very close to your father?	103
230	My parents give me lots of chances to do fun things with them.	103
231	My parents ask if I've gotten my homework done	103
232	People in my family have serious arguments	104
233	Would your parents know if you did not come home on time?	104
234	It is important to be honest with your parents, even if they be- come upset or you get punished.	104
235	My parents notice when I am doing a good job and let me know about it.	105

236	How often do your parents tell you they're proud of you for some- thing you've done?	105
237	How many brothers and sisters, including stepbrothers and step- sisters, do you have that are younger than you?	105
238	How many brothers and sisters, including stepbrothers and step- sisters, do you have that are older than you?	106
239	Have you changed homes in the past year (the last 12 months)?	106
240	How many times have you changed homes since kindergarten? $% \left({{{\left({{{\left({{{\left({{{\left({{{c}}} \right)}} \right)}_{i}}} \right)}_{i}}}} \right)} \right)$	106
241	Have you changed schools (including changing from elementary to middle and middle to high school) in the past year?	107
242	How many times have you changed schools since kindergarten (including changing from elementary to middle and middle to high school)?	107
243	Has anyone in your family ever had severe alcohol or drug problems	2107
243 244	Has anyone in your family ever had severe alcohol or drug problems. About how many adults (over 21) have you known personally who in the past year have: used marijuana, crack, cocaine, or other drugs?	?107 108
	About how many adults (over 21) have you known personally who in the past year have: used marijuana, crack, cocaine, or	
244	About how many adults (over 21) have you known personally who in the past year have: used marijuana, crack, cocaine, or other drugs?	108
244 245 246	About how many adults (over 21) have you known personally who in the past year have: used marijuana, crack, cocaine, or other drugs?	108 108

List of Figures

1	Grade Chart	13
2	Gender Chart	14
3	Age Chart	15
4	Ethnic Origin Chart	16

1 INTRODUCTION

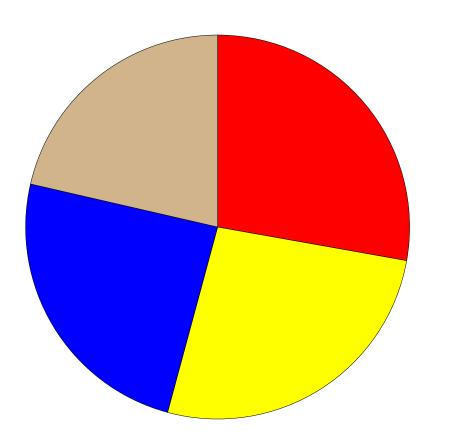
This report was generated from data collected on the 2008 Arkansas Prevention Needs Assessment Student Survey. This report contains basic frequency tables of all data collected and graphs on the selected demographic variables of grade, gender, age and ethnic origin. The graph on ethnic origin is represented as a bar chart rather than as a pie chart. This is because students were allowed to mark more than one response for ethnic origin as opposed to being allowed to mark only one response. The bars represent the percent of students who marked each of the ethnic categories.

Questions regarding the information found in this report can be directed to:

Pride Surveys

160 Vanderbilt Court Bowling Green, KY 42103 1-800-279-6361 www.pridesurveys.com

Grade Chart






Figure 1: Grade Chart

Gender Chart



Figure 2: Gender Chart

Age Chart

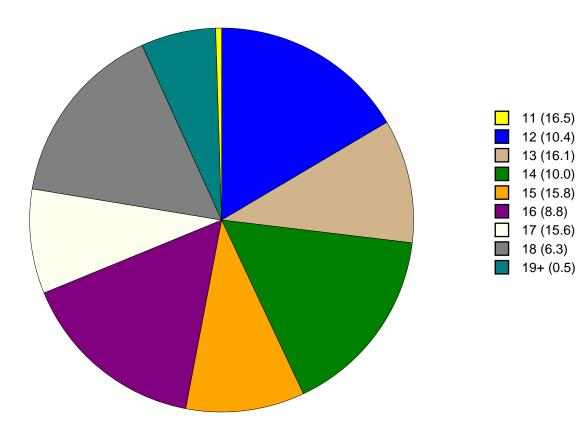


Figure 3: Age Chart



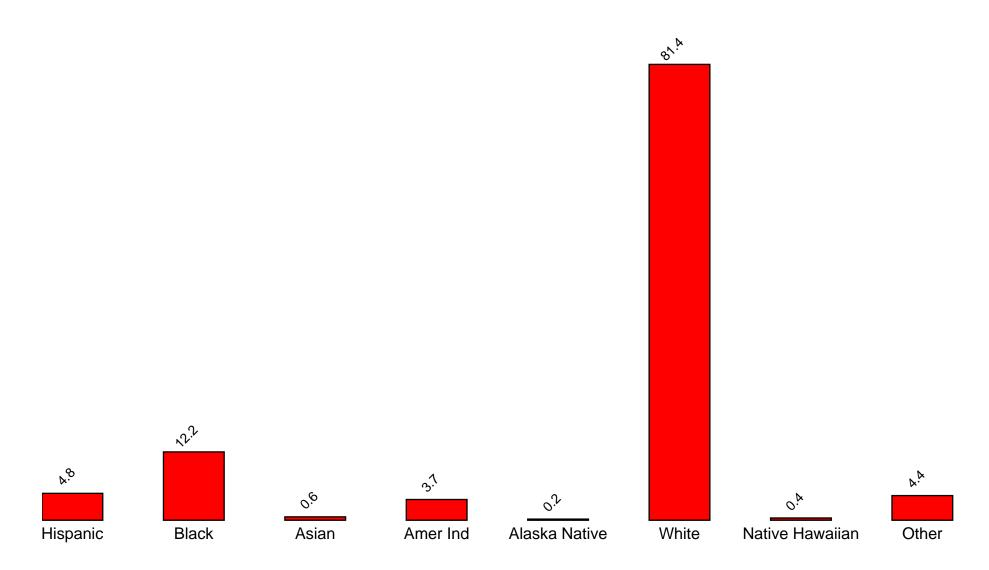


Figure 4: Ethnic Origin Chart

2 PERCENTAGE TABLES

The following tables contain frequency distribution detailing how your students responded to each question on the survey. The tables appear in the same order as the questions on the survey. The tables include breakdowns by grade level as well as overall percentages. The *N* of *Valid* row is a frequency count of the number of valid responses to each question for each grade and overall. The *N* of *Miss* row is a frequency count of the number of invalid(marked more than one response) or missing (i.e. did not respond) responses to each question for each grade and overall.

For the questions that allowed more than one response (i.e. race, live with, etc.) each response becomes a separate table. If a student did not mark the response, that was counted as a NO response, and if they did mark the response, that was counted as a YES response. Since a non response is a valid response for these questions, the *N* of *Miss* will always be zero for these questions.

Table 1: Sex

Response	6	8	10	12	Total
Male	50.2	48.9	47.9	46.5	48.5
Female	49.8	51.1	52.1	53.5	51.5
N of Valid	2254	2141	1993	1743	8131
N of Miss	42	44	27	27	140

Table 2: Age

Response	58	10	12	Total	
10 or younger 0.2	0.0	0.0	0.0	0.0	
11 59.5	5 0.0	0.0	0.0	16.5	
12 37.2	3 0.1	0.0	0.0	10.4	
13 2.8	3 58.1	0.0	0.0	16.1	
14 0.2	2 37.3	0.4	0.0	10.0	
15 0.0) 4.2	60.4	0.0	15.8	
16 0.0	0.3	35.2	0.6	8.8	
17 0.0	0.0	3.8	68.1	15.6	
18 0.0	0.0	0.2	29.0	6.3	
19 or older 0.0	0.0	0.0	2.2	0.5	
N of Valid 2279	9 2169	2006	1764	8218	
N of Miss 1	7 16	14	6	53	

Table 3: Are you Hispanic or Latino?

Response	6	8	10	12	Total
No	95.3	94.4	94.5	96.7	95.2
Yes	4.7	5.6	5.5	3.3	4
N of Valid	2061	2109	1972	1734	-
N of Miss	235	76	48	36	

Table 4: What is your race? Black or African American

Response	6	8	10	12	Total
No	87.6	86.6	87.3	90.3	87.8
Yes	12.4	13.4	12.7	9.7	12.2
N of Valid	2296	2185	2020	1770	8271
N of Miss	0	0	0	0	0

Table 5: What is your race? Asian

Response	6	8	10	12	Total
No	99.6	99.3	99.2	99.5	99.4
Yes	0.4	0.7	0.8	0.5	0
N of Valid	2296	2185	2020	1770	82
N of Miss	0	0	0	0	

Table 6: What is your race? American Indian

Response	6	8	10	12	Total
No	94.1	96.2	97.1	98.3	96.3
Yes	5.9	3.8	2.9	1.7	3.7
N of Valid	2296	2185	2020	1770	8271
N of Miss	0	0	0	0	0

Table 7: What is your race? Alaska Native

Response	6	8	10	12	Total
No	99.8	99.9	99.8	99.7	99.8
Yes	0.2	0.1	0.2	0.3	
N of Valid	2296	2185	2020	1770	
N of Miss	0	0	0	0	

Table 8: What is your race? White

Response	6	8	10	12	Total		
No	21.1	20.0	18.7	13.6	18.6		
Yes	78.9	80.0	81.3	86.4	81.4		
N of Valid	2296	2185	2020	1770	8271		
N of Miss	0	0	0	0	0		

Table 9: What is your race? Native Hawaiian or Other Pacific Islander

Response	6	8	10	12	Total
No	99.7	99.5	99.6	99.6	99.6
Yes	0.3	0.5	0.4	0.4	0.4
N of Valid	2296	2185	2020	1770	8271
N of Miss	0	0	0	0	C

Table 10: What is your race? Other

Response	6	8	10	12	Total
No	94.7	95.4	95.4	97.3	95.6
Yes	5.3	4.6	4.6	2.7	4.4
N of Valid	2296	2185	2020	1770	827
N of Miss	0	0	0	0	

Response	6	8	10	12	Total
Completed grade school or less	1.7	1.9	0.8	0.9	1.4
Some high school	4.8	7.3	12.6	10.9	8.7
Completed high school	17.4	21.8	22.4	25.8	21.6
Some college	14.8	16.4	17.7	20.6	17.2
Completed college	21.9	21.7	22.5	24.9	22.6
Graduate or professional school after col-	8.3	8.7	9.2	8.7	8.7
lege					
Don't know	29.7	20.9	13.4	6.9	18.3
Does not apply	1.4	1.4	1.5	1.3	1.4
N of Valid	2155	2135	1995	1750	8035
N of Miss	141	50	25	20	236

Table 11: What is the highest level of schooling completed by your mother or father?

Table 12: Think of where you live most of the time. Which of the following people live there with you? Mother

Response	6	8	10	12	Total
No	13.2	15.8	17.5	19.4	16.3
Yes	86.8	84.2	82.5	80.6	83.7
N of Valid	2296	2185	2020	1770	8271
N of Miss	0	0	0	0	0

Table 13: Think of where you live most of the time. Which of the following people live there with you? Stepmother

Response	6	8	10	12	Total
No	95.3	93.1	92.9	93.3	93.7
Yes	4.7	6.9	7.1	6.7	6.3
N of Valid	2296	2185	2020	1770	827
N of Miss	0	0	0	0	

Table 14: Think of where you live most of the time. Which of the following people live there with you? Foster Mother

Response	6	8	10	12	Total	
No	99.3	99.7	99.4	99.7	99.5	
Yes	0.7	0.3	0.6	0.3	0.5	
N of Valid	2296	2185	2020	1770	8271	
N of Miss	0	0	0	0	0	

Table 15: Think of where you live most of the time. Which of the following people live there with you? Grandmother

Response	6	8	10	12	Total	
No	86.8	89.7	90.0	91.8	89.4	
Yes	13.2	10.3	10.0	8.2	10.6	
N of Valid	2296	2185	2020	1770	8271	
N of Miss	0	0	0	0	0	

Table 16: Think of where you live most of the time. Which of the following people live there with you? Aunt

Response	6	8	10	12	Total
No	95.3	96.6	97.0	96.9	96.4
Yes	4.7	3.4	3.0	3.1	3.6
N of Valid	2296	2185	2020	1770	8271
N of Miss	0	0	0	0	0

Table 17: Think of where you live most of the time. Which of the following people live there with you? Father

Response	6	8	10	12	Total
No	41.0	43.2	44.3	45.7	43.4
Yes	59.0	56.8	55.7	54.3	56.6
N of Valid	2296	2185	2020	1770	8271
N of Miss	0	0	0	0	0

Table 18: Think of where you live most of the time. Which of the following people live there with you? Stepfather

Response	6	8	10	12	Total	
No	84.7	82.7	83.1	84.2	83.7	
Yes	15.3	17.3	16.9	15.8	16.3	
N of Valid	2296	2185	2020	1770	8271	
N of Miss	0	0	0	0	0	

Table 19: Think of where you live most of the time. Which of the following people live there with you? Foster Father

Response	6	8	10	12	Total
No	99.3	99.9	99.5	99.9	99.6
Yes	0.7	0.1	0.5	0.1	0.4
N of Valid	2296	2185	2020	1770	827
N of Miss	0	0	0	0	

Table 20: Think of where you live most of the time. Which of the following people live there with you? Grandfather

Response	6	8	10	12	Total
No	91.5	94.6	94.9	95.4	94.0
Yes	8.5	5.4	5.1	4.6	6.0
N of Valid	2296	2185	2020	1770	8271
N of Miss	0	0	0	0	0

Table 21: Think of where you live most of the time. Which of the following people live there with you? Uncle

Response	6	8	10	12	Total
No	95.0	96.8	96.6	97.6	96.4
Yes	5.0	3.2	3.4	2.4	3.6
N of Valid	2296	2185	2020	1770	8271
N of Miss	0	0	0	0	0

Table 22: Think of where you live most of the time. Which of the following people live there with you? Other Adults

Response	6	8	10	12	Total
No	97.9	98.4	97.4	95.7	97.4
Yes	2.1	1.6	2.6	4.3	2.6
N of Valid	2296	2185	2020	1770	8271
N of Miss	0	0	0	0	0

Table 23: Think of where you live most of the time. Which of the following people live there with you? Brother(s)

Response	6	8	10	12	Total	
No	53.7	55.4	58.3	64.1	57.5	
Yes	46.3	44.6	41.7	35.9	42.5	
N of Valid	2296	2185	2020	1770	8271	
N of Miss	0	0	0	0	0	

Table 24: Think of where you live most of the time. Which of the following people live there with you? Stepbrother(s)

Response	6	8	10	12	Total
No	94.8	95.6	95.1	96.9	95.5
Yes	5.2	4.4	4.9	3.1	4.5
N of Valid	2296	2185	2020	1770	8271
N of Miss	0	0	0	0	0

Table 25: Think of where you live most of the time. Which of the following people live there with you? Sister(s)

Response	6	8	10	12	Total
No	57.6	58.9	62.4	66.2	61.0
Yes	42.4	41.1	37.6	33.8	39.0
N of Valid	2296	2185	2020	1770	8271
N of Miss	0	0	0	0	0

Response	6	8	10	12	Total
No	95.3	95.4	95.7	97.0	95.8
Yes	4.7	4.6	4.3	3.0	4.2
N of Valid	2296	2185	2020	1770	8271
N of Miss	0	0	0	0	0

Table 26: Think of where you live most of the time. Which of the following people live there with you? Stepsister(s)

Table 27: Think of where you live most of the time. Which of the following people live there with you? Other Children

Response	6	8	10	12	Total
No	96.1	95.3	94.8	94.5	95.2
Yes	3.9	4.7	5.2	5.5	4.8
N of Valid	2296	2185	2020	1770	8271
N of Miss	0	0	0	0	0

Table 28: In my school, students have lots of chances to help decide things like class activities and rules.

Response	6	8	10	12	Total
NO!	20.5	14.0	14.0	17.9	16.6
no	39.9	35.7	31.4	32.6	35.1
yes	32.0	42.3	44.7	38.0	39.2
YES!	7.6	8.1	10.0	11.4	9.1
N of Valid	2218	2160	2006	1759	8143
N of Miss	78	25	14	11	128

Table 29: Teachers ask me to work on special classroom projects.

Response	6	8	10	12	Total
NO!	13.0	10.6	10.5	10.9	11.3
no	37.1	42.4	42.9	39.7	40.5
yes	38.0	40.5	40.8	41.5	40.1
YES!	11.9	6.6	5.8	7.9	8.1
N of Valid	2238	2167	1996	1763	8164
N of Miss	58	18	24	7	107

Table 30: My teacher(s) notices when I am doing a good job and lets me know about it.

Response	6	8	10	12	Total	
NO!	4.2	6.0	7.8	7.0	6.1	
no	12.0	18.9	22.8	22.9	18.8	
yes	46.7	49.8	52.5	52.3	50.1	
YES!	37.1	25.3	16.9	17.9	24.9	
N of Valid	2250	2171	2003	1755	8179	
N of Miss	46	14	17	15	92	

Table 31: There are lots of chances for students in my school to get involved in sports, clubs, and other school activities outside of class.

Response	6	8	10	12	Total
NO!	3.6	1.7	1.9	2.6	2.5
no	9.8	3.9	4.6	5.9	6.1
yes	39.6	33.7	38.2	37.1	37.1
YES!	47.0	60.7	55.3	54.5	54.3
N of Valid	2259	2175	2007	1762	8203
N of Miss	37	10	13	8	68

Response	6	8	10	12	Total	
NO!	3.9	5.2	5.8	6.0	5.2	
no	15.6	17.5	20.1	17.4	17.6	
yes	46.0	51.4	52.4	50.3	49.9	
YES!	34.5	25.9	21.6	26.3	27.3	
N of Valid	2245	2163	2005	1758	8171	
N of Miss	51	22	15	12	100	

Table 32: There are lots of chances for students in my school to talk with a teacher one-on-one.

Table 33: I feel safe at my school.

Response	6	8	10	12	Total		
NO!	4.7	6.7	8.4	7.2	6.7		
no	7.5	13.0	14.7	12.2	11.7		
yes	37.5	52.2	53.7	54.3	49.0		
YES!	50.3	28.1	23.2	26.3	32.6		
N of Valid	2254	2160	1995	1759	8168		
N of Miss	42	25	25	11	103		

Table 34: The school lets my parents know when I have done something well.

Response	6	8	10	12	Total	
NO!	9.2	16.7	21.2	23.9	17.3	
no	26.7	42.0	47.3	44.3	39.5	
yes	41.9	30.5	23.8	26.1	31.1	
YES!	22.3	10.9	7.7	5.7	12.1	
N of Valid	2250	2162	1993	1752	8157	
N of Miss	46	23	27	18	114	

Table 35: My teachers praise me when I work hard in school.

Response	6	8	10	12	Total
NO! 1:	1.8	14.5	15.8	13.0	13.8
no 2	7.8	38.3	41.6	39.0	36.4
yes 43	3.4	36.3	34.7	39.8	38.6
YES! 1	7.0	10.9	7.8	8.2	11.2
N of Valid 22	213	2160	1994	1750	8117
N of Miss	83	25	26	20	154

Table 36: Are your school grades better than the grades of most students in your class?

Response	6	8	10	12	Total
NO! 10).2	9.4	8.2	6.0	8.6
no 30).8 2	29.8	30.6	26.4	29.5
yes 41	L.4 4	44.6	45.5	48.3	44.7
YES! 17	7.6	16.3	15.7	19.3	17.1
N of Valid 22	06 2	2159	1997	1755	8117
N of Miss	90	26	23	15	154

Table 37: I have lots of chances to be part of class discussions or activities.

Response	6	8	10	12	Total	
NO!	5.7	4.3	4.2	3.9	4.6	
no	13.7	18.0	16.9	14.7	15.9	
yes	47.9	52.6	59.5	58.0	54.2	
YES!	32.6	25.0	19.4	23.4	25.4	
N of Valid	2219	2160	1996	1756	8131	
N of Miss	77	25	24	14	140	

Response	6	8	10	12	Total	
Never	9.1	8.6	7.6	9.1	8.6	
Seldom	7.7	9.9	14.2	14.1	11.3	
Sometimes	37.6	40.5	38.7	40.0	39.2	
Often	24.1	25.7	26.8	27.3	25.9	
Almost always	21.4	15.2	12.7	9.4	15.1	
N of Valid	2245	2173	2003	1762	8183	
N of Miss	51	12	17	8	88	

Table 38: Now thinking back over the past year in school, how often did you: enjoy being in school?

Table 39: Now thinking back over the past year in school, how often did you: hate being in school?

Response	6	8	10	12	Total
Never	18.4	9.4	6.3	4.3	10.0
Seldom	25.2	28.1	28.6	26.8	27.2
Sometimes	31.6	33.7	33.7	35.7	33.5
Often	13.5	17.4	20.0	21.3	17.8
Almost always	11.3	11.4	11.4	12.0	11.5
N of Valid	2236	2165	1997	1755	8153
N of Miss	60	20	23	15	118

Table 40: Now thinking back over the past year in school, how often did you: try to do your best work in school?

Response	6	8	10	12	Total	
Never	0.5	0.9	0.8	0.9	0.8	
Seldom	1.0	2.1	2.4	3.8	2.2	
Sometimes	6.5	11.2	17.8	18.4	13.1	
Often	18.4	28.6	34.2	35.9	28.8	
Almost always	73.6	57.1	44.8	41.0	55.2	
N of Valid	2226	2157	1996	1752	8131	
N of Miss	70	28	24	18	140	

Response	6	8	10	12	Total	
Never	5.7	7.5	6.9	7.2	6.8	
Seldom	9.1	14.0	21.7	22.6	16.4	
Sometimes	24.8	31.9	37.3	35.8	32.1	
Often	28.4	29.9	24.2	25.5	27.1	
Almost always	32.1	16.7	10.0	8.9	17.6	
N of Valid	2249	2166	1996	1750	8161	
N of Miss	47	19	24	20	110	

Table 41: How often do you feel that the school work you are assigned is meaningful and important?

Table 42: Putting them all together, what were your grades like last year?

Response	6	8	10	12	Total	
Mostly F's	1.4	1.8	1.1	0.3	1.2	
Mostly D's	2.4	5.1	5.3	2.7	3.9	
Mostly C's	15.2	22.8	22.7	21.7	20.5	
Mostly B's	36.3	37.3	40.9	41.8	38.9	
Mostly A's	44.8	33.1	30.0	33.5	35.6	
N of Valid	2125	2093	1973	1745	7936	
N of Miss	171	92	47	25	335	

Table 43: How important do you think the things you are learning in school are going to be for your later life?

Response	6	8	10	12	Total
Very important	55.4	38.1	22.1	18.5	34.7
Quite important	24.4	28.8	27.1	25.9	26.6
Fairly important	13.7	22.2	30.8	32.6	24.2
Slightly important	5.2	8.6	16.1	19.4	11.8
Not at all important	1.3	2.3	3.9	3.6	2.7
N of Valid	2244	2163	1996	1756	8159
N of Miss	52	22	24	14	112

Table 44: How interesting are most of your courses to you?

Response	6	8	10	12	Total
Very interesting and stimulating	15.9	10.4	6.9	6.5	10.2
Quite interesting	35.3	26.8	21.5	23.3	27.0
Fairly interesting	31.9	37.2	41.0	39.4	37.2
Slightly dull	11.5	17.6	21.5	21.6	17.8
Very dull	5.3	7.9	9.2	9.2	7.8
N of Valid	2158	2155	1998	1756	8067
N of Miss	138	30	22	14	204

Table 45: During the LAST FOUR WEEKS how many whole days of school have you missed because you skipped or 'cut'?

Response	6	8	10	12	Total
None	74.3	77.9	75.6	63.4	73.2
1	11.8	9.9	11.8	16.3	12.3
2	5.7	5.3	4.3	8.9	6.0
3	3.9	3.6	3.8	5.6	4.2
4-5	3.1	2.5	2.9	3.7	3.0
6-10	1.0	0.4	0.9	1.5	0.9
11 or more	0.2	0.4	0.6	0.6	0.4
N of Valid	2174	2144	1975	1745	8038
N of Miss	122	41	45	25	233

Table 46: Think of your four best friends (the friends you feel closest to). In the past year (12 months), how many of your best friends have: participated in clubs, organizations or activities at school?

Response	6	8	10	12	Total	
0	15.2	10.3	9.6	7.6	10.9	
1	13.0	9.6	9.8	9.5	10.5	
2	17.5	17.9	17.9	16.4	17.5	
3	18.6	16.0	14.4	14.3	15.9	
4	35.7	46.2	48.4	52.1	45.1	
N of Valid	2207	2149	1969	1742	8067	
N of Miss	89	36	51	28	204	

Response	6	8	10	12	Total	
0	87.8	67.2	48.2	36.0	61.5	
1	6.9	13.6	17.0	18.0	13.5	
2	2.8	8.3	12.9	17.6	9.9	
3	1.3	4.7	7.7	10.1	5.7	
4	1.2	6.2	14.2	18.4	9.4	
N of Valid	2216	2150	1969	1743	8078	
N of Miss	80	35	51	27	193	

Table 47: Think of your four best friends (the friends you feel closest to). In the past year (12 months), how many of your best friends have: smoked cigarettes?

Table 48: Think of your four best friends (the friends you feel closest to). In the past year (12 months), how many of your best friends have: tried beer, wine or hard liquor (for example, vodka, whiskey, or gin) when their parents didn't know about it?

Response	6	8	10	12	Total	
0 8	32.8	54.7	32.0	22.3	49.9	
1	9.9	14.5	16.2	12.2	13.1	
2	3.5	12.1	15.2	16.9	11.5	
3	1.7	6.9	12.7	12.8	8.2	
4	2.2	11.8	23.9	35.8	17.3	
N of Valid 22	211	2154	1973	1747	8085	
N of Miss	85	31	47	23	186	

Table 49: Think of your four best friends (the friends you feel closest to). In the past year (12 months), how many of your best friends have: made a commitment to stay drug-free?

Response	6	8	10	12	Total	
0	8.3	18.0	25.1	28.3	19.3	
1	4.9	9.6	16.1	17.5	11.6	
2	5.7	9.5	11.9	15.0	10.2	
3	8.4	11.5	11.7	10.5	10.5	
4	72.6	51.4	35.2	28.7	48.4	
N of Valid	2214	2147	1968	1741	8070	
N of Miss	82	38	52	29	201	

Response	6	8	10	12	Total	
0	95.1	80.4	60.0	50.3	72.9	
1	2.6	8.3	13.3	15.9	9.6	
2	0.9	4.2	8.7	12.7	6.2	
3	0.5	3.0	7.3	7.9	4.5	
4	0.8	4.0	10.7	13.2	6.7	
N of Valid	2201	2146	1976	1739	8062	
N of Miss	95	39	44	31	209	

Table 50: Think of your four best friends (the friends you feel closest to). In the past year (12 months), how many of your best friends have: used marijuana?

Table 51: Think of your four best friends (the friends you feel closest to). In the past year (12 months), how many of your best friends have: tried to do well in school?

Response	6	8	10	12	Total		
0	2.1	3.3	4.3	4.0	3.4		
1	3.1	4.9	6.4	6.1	5.0		
2	8.3	11.7	15.3	16.0	12.6		
3	17.2	19.1	20.9	22.1	19.7		
4	69.4	61.0	53.1	51.9	59.4		
N of Valid	2217	2143	1968	1745	8073		
N of Miss	79	42	52	25	198		

Table 52: Think of your four best friends (the friends you feel closest to). In the past year (12 months), how many of your best friends have: used LSD, cocaine, amphetamines, or other illegal drugs?

Response	6	8	10	12	Total
0	96.8	90.1	83.4	81.1	88.4
1	1.9	5.0	8.5	9.4	6.0
2	0.5	2.6	3.6	4.4	2.
3	0.3	0.8	2.0	2.1	1
4	0.5	1.6	2.5	3.1	
N of Valid	2207	2152	1977	1742	
N of Miss	89	33	43	28	

Response	ô	8	10	12	Total	 	
0 69.	1 5	8.2	60.9	71.0	64.6		
1 17.	7 18	8.2	17.6	14.5	17.1		
2 6.	7 10	0.8	10.8	7.9	9.1		
3 2.	5!	5.3	4.4	3.3	3.9		
4 3.	9.	7.4	6.4	3.3	5.3		
N of Valid 221	2 21	157	1972	1737	8078		
N of Miss 8	4	28	48	33	193		

Table 53: Think of your four best friends (the friends you feel closest to). In the past year (12 months), how many of your best friends have: been suspended from school?

Table 54: Think of your four best friends (the friends you feel closest to). In the past year (12 months), how many of your best friends have: liked school?

Response	6	8	10	12	Total	
0 19.	0 25	9 2	28.5	30.5	25.6	
1 11.	1 14	4 3	14.2	13.6	13.3	
2 20.	0 18	8 2	22.7	22.7	21.0	
3 20.	2 18	8 3	15.2	14.9	17.5	
4 29.	6 22	1 3	19.3	18.2	22.7	
N of Valid 221	8 215	0 1	1970	1738	8076	
N of Miss 7	8 3	5	50	32	195	

Table 55: Think of your four best friends (the friends you feel closest to). In the past year (12 months), how many of your best friends have: carried a handgun?

Response	6	8	10	12	Total
0	92.5	91.5	90.6	90.3	91.3
1	3.4	4.4	4.1	4.4	4.1
2	1.3	1.4	2.1	2.4	1.8
3	0.9	1.3	0.9	1.0	1.0
4	1.8	1.4	2.3	1.9	1.9
N of Valid	2211	2157	1971	1747	8086
N of Miss	85	28	49	23	185

Response	6	8	10	12	Total
0	98.3	92.3	83.2	79.3	88.9
1	1.0	4.1	9.1	10.7	5.9
2	0.1	2.0	4.4	4.8	2.7
3	0.4	0.6	1.4	1.7	1.0
4	0.2	1.1	2.0	3.4	1
N of Valid	2195	2143	1965	1740	80
N of Miss	101	42	55	30	22

Table 56: Think of your four best friends (the friends you feel closest to). In the past year (12 months), how many of your best friends have: sold illegal drugs?

Table 57: Think of your four best friends (the friends you feel closest to). In the past year (12 months), how many of your best friends have: regularly attended religious services?

Response	6	8	10	12	Total		
0	25.5	17.6	19.3	21.0	20.9		
1	10.6	12.9	17.1	19.4	14.8		
2	14.5	18.4	20.9	23.7	19.2		
3	16.8	21.1	17.4	16.4	18.0		
4	32.5	30.0	25.4	19.5	27.2		
N of Valid	2108	2132	1976	1741	7957		
N of Miss	188	53	44	29	314		

Table 58: Think of your four best friends (the friends you feel closest to). In the past year (12 months), how many of your best friends have: stolen or tried to steal a motor vehicle such as a car or motorcycle?

Response	6	8	10	12	Total
0	96.4	93.2	90.6	92.8	93.4
1	2.4	4.1	5.4	3.9	3.9
2	0.7	1.1	1.7	1.7	1
3	0.1	0.6	1.1	0.5	
4	0.4	0.9	1.3	1.0	
N of Valid	2210	2159	1976	1744	
N of Miss	86	26	44	26	

Response	6	8	10	12	Total	
0	92.5	82.5	76.8	78.9	83.1	
1	5.3	10.1	12.3	11.6	9.7	
2	1.3	3.5	5.6	6.1	4.0	
3	0.4	1.8	2.1	1.7	1.5	
4	0.5	2.0	3.2	1.7	1.8	
N of Valid	2213	2153	1972	1748	8086	
N of Miss	83	32	48	22	185	

Table 59: Think of your four best friends (the friends you feel closest to). In the past year (12 months), how many of your best friends have: been arrested?

Table 60: Think of your four best friends (the friends you feel closest to). In the past year (12 months), how many of your best friends have: dropped out of school?

Response	6	8	10	12	Total
0	94.6	93.2	86.3	82.6	89.6
1	3.8	4.1	9.2	12.5	7.
2	1.1	1.7	2.0	3.0	
3	0.2	0.6	1.0	0.9	
4	0.4	0.4	1.5	1.0	
N of Valid	2213	2158	1975	1746	
N of Miss	83	27	45	24	

Table 61: Think of your four best friends (the friends you feel closest to). In the past year (12 months), how many of your best friends have: been members of a gang?

Response	6	8	10	12	Total
0	88.5	82.3	83.0	89.5	85.7
1	5.5	7.1	6.5	3.8	5.8
2	2.4	3.8	3.2	2.3	3.
3	0.7	1.8	2.4	1.3	1
4	2.8	4.9	4.9	3.1	
N of Valid	2213	2157	1973	1747	
N of Miss	83	28	47	23	

Response	6	8	10	12	Total
No or very little chance	86.9	70.0	60.7	55.5	69.2
Little chance	6.2	16.1	18.7	22.0	15.3
Some chance	3.1	7.5	13.0	14.7	9.2
Pretty good chance	1.9	3.8	4.6	4.9	3.7
Very good chance	1.9	2.6	3.1	2.9	2.6
N of Valid	2198	2151	1973	1747	8069
N of Miss	98	34	47	23	202

Table 62: What are the chances you would be seen as cool if you: smoked cigarettes?

Table 63: What are the chances you would be seen as cool if you: worked hard at school?

Response	6	8	10	12	Total		
No or very little chance	8.5	12.3	15.9	16.0	12.9		
Little chance	9.4	13.7	17.4	20.0	14.8		
Some chance	15.2	22.7	25.9	27.8	22.5		
Pretty good chance	21.8	24.1	23.0	20.8	22.5		
Very good chance	45.2	27.3	17.8	15.4	27.3		
N of Valid	2217	2149	1970	1743	8079		
N of Miss	79	36	50	27	192		

Table 64: What are the chances you would be seen as cool if you: began drinking alcoholic beverages regularly, that is, at least once or twice a month?

Response	6	8	10	12	Total		
No or very little chance	85.0	62.6	41.3	32.7	57.1		
Little chance	6.6	15.5	17.8	18.3	14.2		
Some chance	3.9	11.3	18.4	20.1	12.9		
Pretty good chance	2.3	6.3	13.9	17.1	9.4		
Very good chance	2.3	4.3	8.6	11.7	6.4		
N of Valid	2200	2161	1971	1744	8076		
N of Miss	96	24	49	26	195		

Response	6	8	10	12	Total	
No or very little chance	19.7	15.5	14.1	15.1	16.2	
Little chance	8.2	12.9	14.1	15.5	12.5	
Some chance	14.8	19.7	26.2	27.8	21.7	
Pretty good chance	19.3	22.6	24.4	22.9	22.2	
Very good chance	38.0	29.3	21.1	18.8	27.4	
N of Valid	2188	2157	1972	1745	8062	
N of Miss	108	28	48	25	209	

Table 65: What are the chances you would be seen as cool if you: defended someone who was being verbally abused at school?

Table 66: What are the chances you would be seen as cool if you: smoked marijuana?

Response	6	8	10	12	Total
No or very little chance	92.5	78.8	62.2	54.8	73.3
Little chance	2.7	9.0	13.8	17.5	10.3
Some chance	1.4	4.9	10.9	14.1	7.4
Pretty good chance	1.4	3.4	6.0	6.9	4.2
Very good chance	2.0	3.9	7.1	6.7	4.8
N of Valid	2193	2159	1965	1743	8060
N of Miss	103	26	55	27	211

Table 67: What are the chances you would be seen as cool if you: carried a handgun?

Response	6	8	10	12	Total
No or very little chance	86.3	82.3	77.6	80.0	81.7
Little chance	5.4	7.5	10.1	10.5	8.2
Some chance	2.9	4.3	5.8	4.5	4.3
Pretty good chance	1.6	2.9	3.2	2.6	2
Very good chance	3.7	3.1	3.4	2.5	
N of Valid	2188	2153	1970	1746	
N of Miss	108	32	50	24	

Response	6	8	10	12	Total	
No or very little chance	26.8	34.7	35.9	34.1	32.7	
Little chance	14.3	19.5	22.6	21.7	19.3	
Some chance	19.1	21.1	20.6	23.8	21.0	
Pretty good chance	17.5	13.0	10.8	11.6	13.4	
Very good chance	22.2	11.7	10.2	8.9	13.6	
N of Valid	2185	2152	1977	1747	8061	
N of Miss	111	33	43	23	210	

Table 68: What are the chances you would be seen as cool if you: regularly volunteered to do community service?

Response	6	8	10	12	Total
Never	99.0	91.7	77.3	66.6	84.8
10 or younger	0.4	1.2	2.2	1.4	1.3
11	0.4	1.2	1.9	0.9	1.1
12	0.1	2.0	2.3	2.1	1.5
13	0.0	2.8	4.4	3.5	2.6
14	0.0	0.9	5.8	4.9	2.7
15	0.0	0.1	5.6	6.9	2.9
16	0.0	0.0	0.7	8.5	2.0
17 or older	0.0	0.0	0.1	5.1	1.1
N of Valid	2255	2165	1995	1747	8162
N of Miss	41	20	25	23	109

Table 69: How old were you when you first: smoked marijuana?

Response	6	8	10	12	Total
Never	85.0	68.9	53.4	43.9	64.2
10 or younger	10.7	13.1	15.9	11.1	12.7
11	3.4	5.8	4.5	4.8	4.6
12	0.8	5.7	5.4	6.3	4.4
13	0.1	5.4	7.4	6.4	4.6
14	0.0	1.0	5.8	6.3	3.0
15	0.0	0.1	6.1	8.8	3.4
16	0.0	0.0	1.4	7.2	1.9
17 or older	0.0	0.0	0.1	5.2	1.2
N of Valid	2246	2167	1983	1747	814
N of Miss	50	18	37	23	12

Table 70: How old were you when you first: smoked a cigarette, even just a puff?

Response	6	8	10	12	Tota
Never	77.8	57.1	37.5	27.4	51.6
10 or younger	13.8	13.2	11.3	7.7	11.7
11	6.4	6.9	4.3	3.3	5.3
12	1.8	8.5	5.8	4.9	5.
13	0.2	10.6	10.3	8.0	7.
14	0.0	3.2	14.6	11.0	6
15	0.0	0.2	13.1	13.7	
16	0.0	0.0	2.9	14.9	
17 or older	0.1	0.1	0.2	9.0	
N of Valid	2239	2161	1984	1749	81

Table 71: How old were you when you first: had more than a sip or two of beer, wine or hard liquor (for example, vodka, whiskey, or gin)?

N of Miss

Response	6	8	10	12	Total
Never	98.1	88.2	75.2	61.1	81.9
10 or younger	0.8	1.8	1.3	0.6	1.2
11	0.8	1.4	0.8	0.6	0.9
12	0.1	2.5	1.6	1.3	1.3
13	0.0	4.1	4.2	2.1	2.6
14	0.0	1.8	5.8	5.3	3.0
15	0.0	0.2	8.0	7.2	3.6
16	0.0	0.0	3.0	11.8	3.3
17 or older	0.0	0.1	0.2	10.2	2.3
N of Valid	2242	2167	1988	1752	8149
N of Miss	54	18	32	18	122

Table 72: How old were you when you first: began drinking alcoholic beverages regularly, that is, at least once or twice a month?

Table 73: How old were you when you first: used phenoxydine (pox, px, breeze)?

Response	6	8	10	12	Total
Never	100.0	100.0	100.0	100.0	100.0
10 or younger	0.0	0.0	0.0	0.0	0.0
11	0.0	0.0	0.0	0.0	0.0
12	0.0	0.0	0.0	0.0	0.0
13	0.0	0.0	0.0	0.0	0.0
14	0.0	0.0	0.0	0.0	0.0
15	0.0	0.0	0.0	0.0	0.0
16	0.0	0.0	0.0	0.0	0.0
17 or older	0.0	0.0	0.0	0.0	0.0
N of Valid	2163	2166	1985	1748	8062
N of Miss	133	19	35	22	209

Response	6	8	10	12	Total
Never	88.6	78.7	74.4	77.8	80.2
10 or younger	6.4	6.0	5.8	3.8	5.6
11	3.8	3.9	2.4	1.3	2.9
12	1.0	4.9	3.3	1.9	2.8
13	0.2	4.7	4.4	3.0	3.0
14	0.0	1.6	4.8	3.0	2.2
15	0.0	0.2	3.6	3.3	1.
16	0.0	0.0	1.0	3.5	1.0
17 or older	0.0	0.0	0.2	2.5	0
N of Valid	2236	2167	1987	1750	814
N of Miss	60	18	33	20	1

Table 74: How old were you when you first: got suspended from school?

Table 75: How old were you when you first: got arrested?	
--	--

Response	6	8	10	12	Total
Never	98.1	93.8	88.7	90.2	92.9
10 or younger	0.8	0.8	0.7	0.3	0.7
11	0.8	0.7	0.9	0.2	0.7
12	0.2	1.5	0.8	0.4	0.7
13	0.0	2.1	2.0	0.6	1.2
14	0.0	1.0	2.9	1.5	1.3
15	0.0	0.1	2.9	1.7	1.1
16	0.0	0.0	1.0	2.7	0.8
17 or older	0.0	0.0	0.3	2.5	0.6
N of Valid	2239	2171	1989	1748	8147
N of Miss	57	14	31	22	124

Response	6	8	10	12	Total
Never	94.2	94.3	94.4	93.7	94.2
10 or younger	2.5	1.8	1.4	1.1	1.7
11	2.1	0.6	0.7	0.5	1.0
12	1.1	1.2	0.7	0.7	0.9
13	0.0	1.3	0.7	0.5	0.6
14	0.0	0.7	0.7	1.0	0.6
15	0.0	0.0	1.0	0.6	0.4
16	0.0	0.0	0.5	0.9	0.3
17 or older	0.1	0.0	0.0	1.1	0.3
N of Valid	2231	2160	1980	1746	8117
N of Miss	65	25	40	24	154

Table 76: How old were you when you first: carried a handgun?

Table 77: How old were you when you first: attacked someone with the idea of seriously hurting them?	
--	--

Response	6	8	10	12	Total	
Never	85.4	79.9	76.4	78.4	80.3	
10 or younger	6.8	5.5	5.3	3.8	5.4	
11	6.0	2.4	2.2	1.0	3.0	
12	1.6	4.4	2.2	1.8	2.5	
13	0.1	5.5	3.8	2.5	3.0	
14	0.0	2.0	4.7	2.3	2.2	
15	0.0	0.2	3.8	3.4	1.7	
16	0.0	0.0	1.5	4.3	1.3	
17 or older	0.0	0.0	0.2	2.5	0.6	
N of Valid	2243	2165	1985	1752	8145	
N of Miss	53	20	35	18	126	

Response	6	8	10	12	Total
Never	96.0	94.7	93.0	95.7	94.9
10 or younger	1.1	0.6	1.2	0.6	0.9
11	1.8	0.5	0.3	0.2	0.7
12	0.8	1.3	0.8	0.2	0.8
13	0.1	1.5	1.4	0.2	0.8
14	0.0	1.1	1.0	0.6	0.7
15	0.0	0.4	1.8	0.7	0.7
16	0.0	0.0	0.5	1.0	0.3
17 or older	0.1	0.0	0.2	0.8	0.2
N of Valid	2245	2165	1989	1753	8152
N of Miss	51	20	31	17	119

Table 78: How old were you when you first: belonged to a gang?

Table 79: How wrong do you think it is for someone your age to: take a handgun to school?

Response	6	8	10	12	Total
Very wrong	93.8	88.3	88.8	92.0	90.7
Wrong	4.8	9.0	7.9	5.8	6.9
A little bit wrong	0.7	1.9	2.4	1.5	1.6
Not wrong at all	0.7	0.8	1.0	0.8	0.8
N of Valid	2263	2170	1983	1752	8168
N of Miss	33	15	37	18	103

Table 80: How wrong do you think it is for someone your age to: steal anything worth more than \$5?

Response	6	8	10	12	Total
Very wrong	67.7	59.6	56.2	64.9	62.1
Wrong	26.0	28.8	30.9	25.2	27.8
A little bit wrong	5.3	9.5	10.7	7.9	8.3
Not wrong at all	1.1	2.1	2.2	2.0	1.8
N of Valid	2238	2161	1975	1748	8122
N of Miss	58	24	45	22	149

Response	6	8	10	12	Total
Very wrong	50.9	39.5	36.4	40.6	42.1
Wrong	30.2	32.1	33.2	32.0	31.8
A little bit wrong	14.8	22.5	23.2	22.5	20.6
Not wrong at all	4.0	6.0	7.2	4.9	5.5
N of Valid	2236	2159	1972	1744	8111
N of Miss	60	26	48	26	160

Table 81: How wrong do you think it is for someone your age to: pick a fight with someone?

Table 82: How wrong do you think it is for someone your age to: attack someone with the idea of seriously hurting them?

Response	6	8	10	12	Total
Very wrong	80.1	67.6	58.3	60.8	67.3
Wrong	12.7	19.9	24.9	23.5	19.9
A little bit wrong	4.7	8.1	11.7	11.7	8.8
Not wrong at all	2.4	4.4	5.2	4.0	3.9
N of Valid	2237	2164	1979	1753	813
N of Miss	59	21	41	17	13

Table 83: How wrong do you think it is for someone your age to: stay away from school all day when their parents think they are at school?

Response	6	8	10	12	Total
Very wrong	80.7	60.7	46.9	40.3	58.5
Wrong	13.6	24.0	30.0	29.0	23.7
A little bit wrong	4.3	11.3	18.0	24.1	13.8
Not wrong at all	1.4	4.0	5.1	6.6	4.1
N of Valid	2246	2165	1978	1749	8138
N of Miss	50	20	42	21	133

Table 84: How wrong do you think it is for someone your age to: drink beer, wine or hard liquor (for example, vodka, whiskey, or gin) regularly?

Response	6	8	10	12	Total	
Very wrong	88.0	63.8	45.4	34.6	59.7	
Wrong	7.6	17.4	22.9	22.8	17.2	
A little bit wrong	3.0	12.6	18.8	27.3	14.6	
Not wrong at all	1.4	6.2	12.9	15.3	8.5	
N of Valid	2244	2168	1982	1752	8146	
N of Miss	52	17	38	18	125	

Table 85: How wrong do you think it is for someone your age to: smoke cigarettes?

Response	6	8	10	12	Total
Very wrong	86.8	68.1	49.9	38.8	62.5
Wrong	9.1	17.9	22.1	21.4	17.3
A little bit wrong	2.8	8.5	15.1	21.0	11.2
Not wrong at all	1.3	5.5	12.9	18.7	9.0
N of Valid	2233	2163	1979	1746	8121
N of Miss	63	22	41	24	150

Table 86: How wrong do you think it is for someone your age to: smoke marijuana?

Response	6	8	10	12	Total
Very wrong	96.1	83.4	66.6	59.9	77.8
Wrong	2.4	8.6	13.2	16.3	9.7
A little bit wrong	0.9	4.4	10.9	12.0	6.6
Not wrong at all	0.6	3.6	9.3	11.8	5.9
N of Valid	2242	2163	1980	1748	8133
N of Miss	54	22	40	22	138

Response	6	8	10	12	Total
Very wrong	97.5	93.8	89.6	87.8	92.5
Wrong	1.7	3.9	6.0	6.9	4.5
A little bit wrong	0.4	1.2	2.4	3.1	1.7
Not wrong at all	0.4	1.1	2.0	2.2	1.4
N of Valid	2238	2167	1977	1749	8131
N of Miss	58	18	43	21	140

Table 87: How wrong do you think it is for someone your age to: use LSD, cocaine, amphetamines or another illegal drug?

Table 88: At school during the past 12 months, did you receive help from the resource teacher, speech therapist or other special education teacher?

Response	6	8	10	12	Total
No	79.7	86.2	89.6	90.4	86.3
Yes	20.3	13.8	10.4	9.6	13.7
N of Valid	1947	1961	1843	1648	7399
N of Miss	349	224	177	122	872

Table 89: How many times have you done the following things? done what feels good no matter what.

Response	6	8	10	12	Total	
Never	38.6	32.6	25.8	20.8	30.0	
I've done it, but not in the past year	16.2	16.5	13.7	10.8	14.5	
Less than once a month	7.9	9.3	13.5	14.0	11.0	
About once a month	6.3	9.8	11.3	11.6	9.6	
2 or 3 times a month	9.5	11.7	12.4	13.8	11.7	
Once a week or more	21.6	20.0	23.3	29.0	23.2	
N of Valid	2175	2131	1955	1744	8005	
N of Miss	121	54	65	26	266	

Response	6	8	10	12	Total	
Never	65.6	50.2	41.2	39.1	49.8	
I've done it, but not in the past year	20.0	23.6	24.4	24.0	22.9	
Less than once a month	4.7	9.2	13.1	16.1	10.4	
About once a month	3.3	5.6	8.2	8.7	6.3	
2 or 3 times a month	2.5	5.6	7.3	6.7	5.4	
Once a week or more	3.9	5.8	5.9	5.4	5.2	
N of Valid	2222	2151	1963	1749	8085	
N of Miss	74	34	57	21	186	

Table 90: How many times have you done the following things? done something dangerous because someone dared you to do it.

Table 91: How many times have you done the following things? done crazy things even if they are a little dangerous.

Response	6	8	10	12	Total
Never	51.9	33.9	25.8	22.7	34.5
I've done it, but not in the past year	24.0	24.0	21.4	20.8	22.7
Less than once a month	7.9	11.2	13.8	18.7	12.6
About once a month	3.7	7.8	11.6	13.1	8.7
2 or 3 times a month	4.7	9.8	10.8	11.9	9.1
Once a week or more	7.7	13.3	16.5	12.8	12.5
N of Valid	2222	2152	1965	1749	8088
N of Miss	74	33	55	21	183

Response	6	8	10	12	Total
Never	91.8	87.2	86.2	90.3	88.9
1 to 2 times	6.1	10.0	10.3	8.4	8.
3 to 5 times	1.2	1.9	2.1	1.0	
6 to 9 times	0.7	0.4	0.9	0.1	
10 to 19 times	0.2	0.1	0.2	0.1	
20 to 29 times	0.0	0.1	0.1	0.0	
30 to 39 times	0.0	0.0	0.1	0.0	
40+ times	0.0	0.2	0.2	0.1	
N of Valid	2254	2165	1971	1752	
N of Miss	42	20	49	18	

Table 92: How many times in the past year (12 months) have you: been suspended from school?

Response	6	8	10	12	Total
Never	94.5	95.1	95.7	95.5	95.2
1 to 2 times	2.1	2.3	2.0	1.7	2.0
3 to 5 times	1.2	0.9	0.8	0.7	0.9
6 to 9 times	0.7	0.4	0.5	0.3	0.5
10 to 19 times	0.4	0.3	0.2	0.6	0.4
20 to 29 times	0.2	0.2	0.0	0.4	0.2
30 to 39 times	0.1	0.0	0.1	0.1	0.1
40+ times	0.8	0.7	0.8	0.7	0.7
N of Valid	2238	2163	1971	1752	8124
N of Miss	58	22	49	18	147

Table 93: How many times in the past year (12 months) have you: carried a handgun?

Response	6	8	10	12	Total
Never	99.5	98.5	95.0	92.4	96.6
1 to 2 times	0.3	0.5	2.1	2.9	1.3
3 to 5 times	0.0	0.3	0.9	1.8	0.7
6 to 9 times	0.0	0.2	0.3	0.8	0.3
10 to 19 times	0.0	0.2	0.5	0.5	0.
20 to 29 times	0.0	0.1	0.2	0.5	0.
30 to 39 times	0.0	0.0	0.2	0.3	0.1
40+ times	0.1	0.2	0.8	0.9	0.
N of Valid	2208	2140	1954	1739	804
N of Miss	88	45	66	31	2

Table 94: How many times in the past year (12 months) have you: sold illegal drugs?

Table 95: How many times in the past year (12 months) have you: stolen or tried to steal a motor vehicle such as a car or motorcycle?

Response	6	8	10	12	Total
Never	98.9	98.3	96.6	98.3	98.1
1 to 2 times	0.9	1.2	2.7	0.6	1.4
3 to 5 times	0.1	0.2	0.3	0.5	C
6 to 9 times	0.0	0.1	0.2	0.1	
10 to 19 times	0.0	0.0	0.1	0.2	
20 to 29 times	0.0	0.0	0.1	0.1	
30 to 39 times	0.0	0.0	0.0	0.0	
40+ times	0.0	0.0	0.2	0.2	
N of Valid	2238	2162	1968	1748	
N of Miss	58	23	52	22	

Response 6	8	10	12	Total	
Never 26.4	19.3	17.7	15.2	20.0	
1 to 2 times 27.2	21.6	17.0	14.1	20.4	
3 to 5 times 16.3	17.9	13.9	13.2	15.5	
6 to 9 times 9.2	9.6	11.0	12.6	10.5	
10 to 19 times 6.0	7.4	9.4	10.5	8.2	
20 to 29 times 3.2	4.6	6.5	8.6	5.5	
30 to 39 times 2.2	2.4	3.0	3.1	2.7	
40+ times 9.6	17.2	21.7	22.7	17.4	
N of Valid 2230	2156	1963	1748	8097	
N of Miss 66	29	57	22	174	

Table 96: How many times in the past year (12 months) have you: participated in clubs, organizations or activities at school?

Response	6	8	10	12	Total
Never	98.3	94.2	91.8	93.9	94.7
1 to 2 times	1.4	4.6	6.2	5.4	4.3
3 to 5 times	0.2	0.8	1.2	0.5	0.7
6 to 9 times	0.1	0.0	0.5	0.1	0.2
10 to 19 times	0.0	0.1	0.1	0.1	0.1
20 to 29 times	0.0	0.0	0.1	0.1	0.0
30 to 39 times	0.0	0.0	0.1	0.0	0.0
40+ times	0.0	0.1	0.2	0.1	0.1
N of Valid	2238	2163	1963	1747	8111
N of Miss	58	22	57	23	160

Table 97: How many times in the past year (12 months) have you: been arrested?

Response	6	8	10	12	Total	
Never	31.5	33.1	31.7	31.1	31.9	
1 to 2 times	27.8	25.6	22.1	19.1	23.9	
3 to 5 times	14.1	13.9	15.3	15.2	14.6	
6 to 9 times	8.0	9.4	10.5	11.6	9.8	
10 to 19 times	6.5	6.8	7.5	8.9	7.3	
20 to 29 times	3.3	4.7	4.7	5.8	4.6	
30 to 39 times	1.8	1.7	2.2	2.8	2.1	
40+ times	6.9	4.7	6.0	5.5	5.8	
N of Valid	2218	2151	1958	1747	8074	
N of Miss	78	34	62	23	197	

Table 98: How many times in the past year (12 months) have you: done extra work on your own for school?

Table 99: How many times in the past year (12 months) have you: attacked someone with the idea of seriously hurting them?

Response	6	8	10	12	Total
Never	85.8	82.5	81.3	84.1	83.4
1 to 2 times	9.7	10.6	11.2	9.8	10.3
3 to 5 times	1.9	3.4	3.8	3.0	3.0
6 to 9 times	1.3	1.4	1.6	1.5	1.5
10 to 19 times	0.5	0.9	0.7	0.6	0.7
20 to 29 times	0.2	0.2	0.2	0.3	0.2
30 to 39 times	0.1	0.0	0.2	0.1	0.1
40+ times	0.5	0.9	1.1	0.6	0.8
N of Valid	2227	2164	1965	1750	8106
N of Miss	69	21	55	20	165

Response	6	8	10	12	Total
Never	98.3	93.0	87.2	83.4	91.0
1 to 2 times	1.2	4.2	7.2	7.0	4.7
3 to 5 times	0.3	1.0	1.8	3.1	1.5
6 to 9 times	0.0	0.8	0.8	1.5	0.8
10 to 19 times	0.1	0.4	0.9	1.6	0.7
20 to 29 times	0.1	0.2	0.3	1.0	0.4
30 to 39 times	0.0	0.1	0.2	0.2	0.1
40+ times	0.0	0.4	1.5	2.1	0.9
N of Valid	2231	2162	1966	1751	811
N of Miss	65	23	54	19	16

Table 100: How many times in the past year (12 months) have you: been drunk or high at school?

Table 101: How many times in the past year (12 months) have you: volunteered to do co	ommunity service?
---	-------------------

Response	6	8	10	12	Total	
Never	56.2	58.6	53.9	47.1	54.3	
1 to 2 times	21.3	19.3	17.3	16.2	18.7	
3 to 5 times	10.0	9.6	10.0	12.9	10.5	
6 to 9 times	4.6	5.0	6.8	9.1	6.2	
10 to 19 times	3.4	3.2	5.4	6.3	4.5	
20 to 29 times	1.6	1.8	2.5	3.3	2.2	
30 to 39 times	0.4	0.9	1.0	1.3	0.9	
40+ times	2.6	1.5	3.2	3.8	2.7	
N of Valid	2211	2156	1961	1749	8077	
N of Miss	85	29	59	21	194	

Response	6	8	10	12	Total
Never	99.5	99.5	99.5	99.1	99.4
1 to 2 times	0.4	0.2	0.2	0.5	
3 to 5 times	0.0	0.0	0.1	0.0	
6 to 9 times	0.0	0.1	0.1	0.1	
10 to 19 times	0.0	0.0	0.0	0.1	
20 to 29 times	0.0	0.0	0.0	0.0	
30 to 39 times	0.0	0.0	0.0	0.1	
40+ times	0.0	0.1	0.3	0.2	
N of Valid	2232	2161	1964	1749	
N of Miss	64	24	56	21	

Table 102: How many times in the past year (12 months) have you: taken a handgun to school?

Table 103: Are you currently on probation, or assigned a probation officer with Juvenile Court?

Response	6	8	10	12	Total
No	98.9	96.0	95.5	96.8	96.8
Yes	1.1	4.0	4.5	3.2	3
N of Valid	2203	2145	1962	1743	8
N of Miss	93	40	58	27	

Table 104: Have you ever belonged to a gang?

Response	6	8	10	12	Total
No	92.7	90.5	90.4	93.2	91.6
No, but would like to	1.7	1.9	1.6	2.1	1.8
Yes, in the past	3.5	4.5	3.9	2.4	3.6
Yes, belong now	1.8	2.9	3.7	2.1	2.6
Yes, but would like to get out	0.4	0.2	0.4	0.2	0.3
N of Valid	2239	2155	1961	1747	8102
N of Miss	57	30	59	23	169

Table 105: If you have ever belonged to a gang, did that gang have a name?

Response	6	8	10	12	Total
No	7.5	6.5	8.1	10.1	7.9
Yes	4.6	7.5	8.0	4.8	6.2
I have never belonged to a gang	87.9	85.9	83.9	85.1	85.8
N of Valid	2215	2142	1940	1724	8021
N of Miss	81	43	80	46	250

Table 106: You're looking at CD's in a music store with a friend. You look up and see her slip a CD under her coat. She smiles and says 'Which one do you want? Go ahead, take it while nobody's around.' There is nobody in sight, no employees and no other customers. What would you do now?

Response	6	8	10	12	Total
Ignore her	15.3	17.4	22.4	23.1	19.3
Grab a CD and leave the store	3.0	6.3	9.4	10.5	7.1
Tell her to put the CD back	60.7	47.5	34.8	35.6	45.4
Act like it is a joke, and ask her to put	21.0	28.9	33.4	30.8	28
the CD back					
N of Valid	2211	2141	1961	1742	
N of Miss	85	44	59	28	

Table 107: You are visiting another part of town, and you don't know any of the people your age there. You are walking down the street, and some teenager you don't know is walking toward you. He is about your size, and as he is about to pass you, he deliberately bumps into you and you almost lose your balance. What would you say or do?

Response	6	8	10	12	Total	
Push the person back	13.9	19.1	18.4	16.6	17.0	
Say 'Excuse me' and keep on walking	52.6	44.7	44.6	48.8	47.7	
Say 'Watch where you are going' and	27.9	26.5	23.9	21.5	25.2	
keep on walking						
Swear at the person and walk away	5.6	9.7	13.1	13.1	10.1	
N of Valid	2202	2127	1946	1732	8007	
N of Miss	94	58	74	38	264	

Table 108: You are at a party at someone's house, and one of your friends offers you a drink containing alcohol. What would you say or do?

Response	6	8	10	12	Total	
Drink it	5.6	21.1	35.1	44.8	25.4	
Tell your friend, 'No thanks, I don't drink'	45.2	34.7	27.6	22.8	33.3	
and suggest that you and your friend go						
and do something else						
Just say, 'No thanks' and walk away	30.2	31.1	28.6	27.0	29.4	
Make up a good excuse, tell your friend	19.0	13.0	8.7	5.5	12.0	
you had something else to do, and leave						
N of Valid	2203	2128	1953	1736	8020	
N of Miss	93	57	67	34	251	

Table 109: It's 8:00 on a weeknight and you are about to go over to a friend's home when your mother asks you where you are going. You say 'Oh, just going to go hang out with some friends.' She says, 'No, you'll just get into trouble if you go out. Stay home tonight.' What would you do now?

Response	6	8	10	12	Total
Leave the house anyway	4.8	8.1	8.4	9.9	7.7
Explain what you are going to do with	53.9	62.3	68.1	71.3	63.3
your friends, tell her when you will get					
home, and ask if you can go out					
Not say anything and start watching TV	35.3	19.5	12.9	8.8	19.9
Get into an argument with her	5.9	10.1	10.7	10.0	9.1
N of Valid	2202	2123	1942	1730	7997
N of Miss	94	62	78	40	274

Table 110: How often do you attend religious services or activities?

Response	6	8	10	12	Total	
Never	17.9	11.3	12.5	15.1	14.2	
Rarely	19.3	21.1	25.4	28.3	23.3	
1-2 Times a Month	13.3	14.9	13.7	13.8	13.9	
About Once a Week or More	49.5	52.7	48.4	42.8	48.6	
N of Valid	2144	2122	1949	1737	7952	
N of Miss	152	63	71	33	319	

Table 111: I do the opposite of what people tell me, just to get them mad.

Response	6	8	10	12	Total
Very False	48.5	36.3	33.8	40.2	39.9
Somewhat False	27.1	29.5	29.9	30.5	29.2
Somewhat True	20.8	29.3	31.4	26.2	26.8
Very True	3.5	4.9	4.8	3.2	4.1
N of Valid	2181	2128	1947	1735	7991
N of Miss	115	57	73	35	280

Table 112: I like to see how much I can get away with.

Response	6	8	10	12	Total	
Very False 5	54.4	37.6	30.8	28.0	38.4	
Somewhat False 2	22.9	25.3	27.9	26.9	25.6	
Somewhat True 1	16.6	25.5	31.9	35.1	26.7	
Very True	6.1	11.7	9.4	10.0	9.2	
N of Valid 2	184	2124	1946	1734	7988	
N of Miss	112	61	74	36	283	

Table 113: I ignore rules that get in my way.

Response	6	8	10	12	Total
Very False	62.2	45.4	36.9	33.4	45.3
Somewhat False	23.0	26.9	31.4	33.0	28.3
Somewhat True	11.3	21.4	25.1	27.7	20.9
Very True	3.6	6.2	6.6	5.9	5.5
N of Valid	2148	2075	1917	1712	7852
N of Miss	148	110	103	58	419

Table 114: I think sometimes it's okay to cheat at school.

Response	6	8	10	12	Total	
NO!	71.7	36.9	22.0	19.0	39.0	
no	19.4	34.5	34.1	30.8	29.4	
yes	7.8	24.1	36.1	40.6	26.1	
YES!	1.1	4.5	7.8	9.6	5.5	
N of Valid	2201	2121	1944	1723	7989	
N of Miss	95	64	76	47	282	

Table 115: It is important to think before you act.

Response	6	8	10	12	Total	
NO!	2.6	2.9	2.7	2.1	2.6	
no	4.0	5.8	5.3	3.6	4.7	
yes	27.1	38.4	42.9	40.9	36.9	
YES!	66.3	52.9	49.1	53.4	55.8	
N of Valid	2193	2119	1938	1721	7971	
N of Miss	103	66	82	49	300	

Table 116: Sometimes I think that life is not worth it.

Response	6	8	10	12	Total
NO!	57.2	47.5	40.5	51.2	49.3
no	21.2	21.2	26.8	22.4	22.8
yes	15.1	19.8	23.3	20.0	19.4
YES!	6.5	11.5	9.4	6.4	8.5
N of Valid	2149	2091	1920	1708	7868
N of Miss	147	94	100	62	403

Table 117: At times I think I am no good at all.

Response	6	8	10	12	Total	
NO! 3	34.7	31.4	29.8	36.5	33.0	
no 2	22.5	23.1	27.1	27.3	24.8	
yes 3	30.4	31.8	31.4	28.7	30.6	
YES! 1	2.4	13.8	11.8	7.4	11.5	
N of Valid 2	158	2091	1929	1719	7897	
N of Miss	138	94	91	51	374	

Table 118: All in all, I am inclined to think that I am a failure.

Response 6	8	10	12	Total
NO! 54.0	47.8	44.4	52.9	49.8
no 28.1	30.4	35.7	30.8	31.2
yes 12.3	15.0	14.3	12.7	13.6
YES! 5.7	6.8	5.6	3.6	5.5
N of Valid 2124	2086	1921	1710	7841
N of Miss 172	99	99	60	430

Table 119: In the past year, have you felt depressed or sad MOST days, even if you felt okay sometimes?

Response	6	8	10	12	Total
NO! 30	0.6 29	9.7	25.7	32.4	29.5
no 22	2.0 22	2.4	27.3	27.1	24.5
yes 29	9.7 2	7.9	29.2	26.1	28.3
YES! 17	7.7 20	0.0	17.8	14.4	17.6
N of Valid 21	55 20)99	1932	1720	7906
N of Miss 1	41	86	88	50	365

Table 120: It is all right to beat up people if they start the fight.

Response	6	8	10	12	Total		
NO!	51.3	29.9	24.0	24.0	33.0		
no	19.5	21.2	19.7	20.1	20.1		
yes	15.6	25.7	29.2	28.5	24.4		
YES!	13.6	23.3	27.1	27.4	22.5		
N of Valid	2168	2100	1930	1718	7916		
N of Miss	128	85	90	52	355		

Table 121: I think it is okay to take something without asking if you can get away with it.

Response	6	8	10	12	Total	
NO!	79.9	62.5	52.5	58.9	64.1	
no	16.4	29.6	37.7	32.0	28.5	
yes	2.6	6.0	7.6	7.2	5.7	
YES!	1.0	1.9	2.2	1.9	1.7	
N of Valid	2165	2093	1929	1713	7900	
N of Miss	131	92	91	57	371	

Table 122: Sometimes we don't know what we will do as adults, but we may have an idea. Please answer how true these statements may be for you. WHEN I AM AN ADULT I WILL: smoke cigarettes.

Response	6	8	10	12	Total
NO!	83.3	73.3	67.7	62.8	72.4
no	11.9	17.4	18.1	19.4	16.5
yes	3.9	6.2	9.3	12.1	7.6
YES!	1.0	3.1	4.9	5.6	3.5
N of Valid	2181	2109	1933	1714	7937
N of Miss	115	76	87	56	334

Table 123: Sometimes we don't know what we will do as adults, but we may have an idea. Please answer how true these statements may be for you. WHEN I AM AN ADULT I WILL: drink beer, wine, or liquor.

Response	6	8	10	12	Total
NO!	68.6	44.4	33.0	25.9	44.3
no	16.2	19.9	20.8	18.4	18.8
yes	12.6	27.7	34.2	38.6	27.5
YES!	2.5	8.0	12.0	17.1	9.5
N of Valid	2165	2104	1920	1712	7901
N of Miss	131	81	100	58	370

Table 124: Sometimes we don't know what we will do as adults, but we may have an idea. Please answer how true these statements may be for you. WHEN I AM AN ADULT I WILL: smoke marijuana.

Response	6	8	10	12	Total
NO!	94.6	85.1	75.2	72.4	82.6
no	4.8	9.9	15.0	15.5	10
yes	0.5	3.1	6.3	7.3	
YES!	0.1	1.9	3.6	4.8	
N of Valid	2173	2098	1925	1709	
N of Miss	123	87	95	61	

Table 125: Sometimes we don't know what we will do as adults, but we may have an idea. Please answer how true these statements may be for you. WHEN I AM AN ADULT I WILL: use LSD, cocaine, amphetamines or another illegal drug.

Response	6	8	10	12	Total
NO!	95.8	92.3	90.9	89.9	92.4
no	3.9	6.9	8.1	8.1	6.6
yes	0.1	0.4	0.5	1.4	0.5
YES!	0.1	0.5	0.5	0.6	0.4
N of Valid	2178	2110	1929	1713	7930
N of Miss	118	75	91	57	341

Table 126: How much do you think people risk harming themselves (physically or in other ways) if they: smoked one or more packs of cigarettes per day?

Response	6	8	10	12	Total	
No risk	11.9	7.7	5.3	4.2	7.5	
Slight risk	7.2	7.5	9.1	8.5	8.0	
Moderate risk	15.4	20.2	23.0	24.7	20.5	
Great risk	65.5	64.6	62.6	62.6	63.9	
N of Valid	2170	2092	1921	1713	7896	
N of Miss	126	93	99	57	375	

Table 127: How much do you think people risk harming themselves (physically or in other ways) if they: try marijuana once or twice?

Response	6	8	10	12	Total	
No risk	12.0	12.6	17.9	26.2	16.7	
Slight risk	15.3	20.5	28.0	27.0	22.3	
Moderate risk	27.5	24.5	21.2	20.0	23.5	
Great risk	45.2	42.5	32.8	26.9	37.5	
N of Valid 2	2152	2085	1919	1708	7864	
N of Miss	144	100	101	62	407	

Table 128: How much do you think people risk harming themselves (physically or in other ways) if they: smoke marijuana regularly?

Response	6	8	10	12	Total		
No risk	11.4	8.7	9.8	11.1	10.2		
Slight risk	2.5	5.2	9.1	14.5	7.5		
Moderate risk	8.5	10.4	16.9	19.6	13.5		
Great risk	77.5	75.7	64.2	54.8	68.8		
N of Valid	2098	2045	1872	1687	7702		
N of Miss	198	140	148	83	569		

Table 129: How much do you think people risk harming themselves (physically or in other ways) if they: take one or two drinks of an alcoholic beverage (beer, wine, liquor) nearly every day?

Response	6	8	10	12	Total	
No risk	13.7	12.9	12.9	14.1	13.4	
Slight risk	18.6	23.8	25.2	25.5	23.1	
Moderate risk	27.5	30.5	31.3	30.5	29.9	
Great risk	40.1	32.9	30.7	29.9	33.7	
N of Valid	2147	2083	1916	1711	7857	
N of Miss	149	102	104	59	414	

Table 130: How much do you think people risk harming themselves (physically or in other ways) if they: have five or more drinks once or twice each weekend?

Response	6	8	10	12	Total	
No risk	12.5	10.0	10.0	9.6	10.6	
Slight risk	9.9	12.8	16.5	19.6	14.4	
Moderate risk	23.4	25.5	26.6	29.2	26.0	
Great risk	54.1	51.7	46.9	41.5	49.0	
N of Valid	2163	2094	1926	1710	7893	
N of Miss	133	91	94	60	378	

Table 131: On how many occasions have you had alcoholic beverages (beer, wine or hard liquor) to drink in your lifetime - more than just a few sips?

Response	6	8	10	12	Total	
0 82.	.1	60.9	42.5	30.1	55.6	
1-2 11.	.8	16.1	16.7	12.5	14.3	
3-5 2.	.7	8.4	11.5	9.8	7.9	
6-9 1.	.4	4.2	6.9	8.6	5.1	
10-19 1.	.1	3.9	7.4	10.5	5.4	
20-39 0.	.2	2.8	5.4	9.4	4.1	
40+ 0.	.5	3.7	9.6	19.2	7.6	
N of Valid 218	32 2	2104	1933	1711	7930	
N of Miss 11	L4	81	87	59	341	

Response	6	8	10	12	Total
0	96.7	85.4	73.5	62.0	80.6
1-2	2.1	8.2	14.4	17.0	9.9
3-5	0.6	2.8	5.1	8.1	3.9
6-9	0.2	1.2	2.8	5.9	2.3
10-19	0.1	1.3	2.4	3.5	1.7
20-39	0.1	0.5	0.4	1.6	0.
40+	0.1	0.6	1.4	2.0	
N of Valid	2182	2095	1921	1709	7
N of Miss	114	90	99	61	

Table 132: On how many occasions have you had beer, wine or hard liquor to drink during the past 30 days?

Response	6	8	10	12	Total
0	98.7	91.5	78.8	69.6	85.7
1-2	0.7	3.6	6.0	6.8	4.1
3-5	0.2	0.9	3.0	4.7	2.0
6-9	0.2	1.1	2.3	3.0	1.6
10-19	0.0	0.9	2.6	3.8	1.7
20-39	0.0	0.6	1.4	2.5	1.0
40+	0.1	1.5	5.9	9.7	3.9
N of Valid	2178	2094	1919	1709	7900
N of Miss	118	91	101	61	37

Table 133: On how many occasions have you used marijuana (grass, pot) or hashish (hash, hash oil) in your lifetime?

Response	6	8	10	12	Total
0	99.6	97.3	91.5	88.1	94.6
1-2	0.3	1.3	3.2	4.2	2.1
3-5	0.0	0.4	1.6	1.5	0.8
6-9	0.0	0.4	1.2	1.7	0.8
10-19	0.0	0.3	0.6	1.5	0.6
20-39	0.0	0.0	0.7	1.3	0.
40+	0.0	0.2	1.1	1.8	
N of Valid	2181	2100	1923	1708	
N of Miss	115	85	97	62	

Table 134: On how many occasions have you used marijuana (grass, pot) or hashish (hash, hash oil) during the past 30 days?

Table 135: On how many occasions have you used LSD or other psychedelics in your lifetime?

Response	6	8	10	12	Total
0	99.9	99.5	98.3	97.1	98.8
1-2	0.1	0.4	0.7	1.6	0.6
3-5	0.0	0.0	0.5	0.5	0.2
6-9	0.0	0.1	0.3	0.4	0.2
10-19	0.0	0.0	0.1	0.2	0.1
20-39	0.0	0.0	0.1	0.2	0.1
40+	0.0	0.0	0.1	0.1	0.0
N of Valid	2169	2099	1926	1712	7906
N of Miss	127	86	94	58	365

Response	6	8	10	12	Total
0	99.9	99.7	99.5	99.1	99.6
1-2	0.1	0.2	0.3	0.6	0.3
3-5	0.0	0.0	0.1	0.1	0.
6-9	0.0	0.0	0.2	0.1	(
10-19	0.0	0.0	0.0	0.0	
20-39	0.0	0.0	0.0	0.0	
40+	0.0	0.0	0.1	0.1	
N of Valid	2168	2099	1926	1712	
N of Miss	128	86	94	58	

Table 136: On how many occasions have you used LSD or other psychedelics during the past 30 days?

Table 137: On how many occasions have you used cocaine or crack in your lifetime?

Response	6	8	10	12	Total
0	99.7	99.2	97.5	95.8	98.2
1-2	0.3	0.7	1.6	2.2	1.1
3-5	0.0	0.0	0.5	0.8	0.3
6-9	0.0	0.0	0.1	0.5	0.2
10-19	0.0	0.0	0.2	0.2	0.
20-39	0.0	0.0	0.0	0.3	C
40+	0.0	0.0	0.2	0.2	
N of Valid	2174	2101	1928	1712	
N of Miss	122	84	92	58	

Response	6	8	10	12	Total
0	99.8	99.7	99.5	99.6	99.7
1-2	0.2	0.2	0.3	0.3	0.3
3-5	0.0	0.0	0.2	0.1	0.
6-9	0.0	0.0	0.0	0.0	0
10-19	0.0	0.0	0.0	0.0	
20-39	0.0	0.0	0.0	0.1	
40+	0.0	0.0	0.0	0.0	
N of Valid	2167	2095	1923	1707	I
N of Miss	129	90	97	63	

Table 138: On how many occasions have you used cocaine or crack during the past 30 days?

Table 139: On how many occasions have you sniffed glue, breathed the contents of an aerosol spray can, or inhaled other gases or sprays, in order to get high in your lifetime?

Response	6	8	10	12	Total
0	91.0	86.5	86.1	85.7	87.5
1-2	5.2	7.3	7.3	5.7	6.
3-5	1.6	2.2	2.6	3.4	2
6-9	0.6	1.2	1.8	1.8	
10-19	0.4	0.8	0.6	1.5	
20-39	0.5	0.7	0.6	1.1	
40+	0.6	1.3	0.9	0.9	
N of Valid	2164	2097	1927	1710	ſ
N of Miss	132	88	93	60	

Response	6	8	10	12	Total
0	95.7	94.9	96.7	96.6	95.9
1-2	2.9	2.9	2.0	2.5	2.6
3-5	0.6	1.0	0.6	0.6	0.7
6-9	0.6	0.5	0.5	0.1	0.4
10-19	0.1	0.4	0.2	0.1	0.2
20-39	0.1	0.2	0.1	0.1	0.1
40+	0.0	0.1	0.1	0.1	0.1
N of Valid	2166	2096	1924	1711	7897
N of Miss	130	89	96	59	374

Table 140: On how many occasions have you sniffed glue, breathed the contents of an aerosol spray can, or inhaled other gases or sprays, in order to get high during the past 30 days?

Table 141: On how many occasions have you used phenoxydine (pox, px, breeze) in your lifetime?

Response	6	8	10	12	Total
0	100.0	100.0	100.0	100.0	100.0
1-2	0.0	0.0	0.0	0.0	0.0
3-5	0.0	0.0	0.0	0.0	0.0
6-9	0.0	0.0	0.0	0.0	0.0
10-19	0.0	0.0	0.0	0.0	0.0
20-39	0.0	0.0	0.0	0.0	0.0
40+	0.0	0.0	0.0	0.0	0.0
N of Valid	2149	2093	1925	1711	7878
N of Miss	147	92	95	59	393

Response	6	8	10	12	Total
0	100.0	100.0	100.0	100.0	100.0
1-2	0.0	0.0	0.0	0.0	0.0
3-5	0.0	0.0	0.0	0.0	0.0
6-9	0.0	0.0	0.0	0.0	0.0
10-19	0.0	0.0	0.0	0.0	0.0
20-39	0.0	0.0	0.0	0.0	0
40+	0.0	0.0	0.0	0.0	(
N of Valid	2143	2092	1922	1708	7
N of Miss	153	93	98	62	

Table 142: On how many occasions have you used phenoxydine (pox, px, breeze) during the past 30 days?

Table 143: On how many occasions have you used sedatives (tranquilizers, such as Valium or Xanax, barbiturates, or sleeping pills) without a doctor telling you to take them, in your lifetime?

Response	6	8	10	12	Total
0	95.5	89.9	84.3	79.0	87.7
1-2	3.2	4.2	4.9	5.2	4.3
3-5	0.6	2.3	3.3	3.7	2.4
6-9	0.1	0.8	2.2	2.9	1.4
10-19	0.2	1.0	1.5	2.9	1.3
20-39	0.2	0.2	1.4	1.8	0.9
40+	0.3	1.6	2.3	4.7	2.1
N of Valid	2155	2091	1923	1706	787
N of Miss	141	94	97	64	39

Response	6	8	10	12	Total
0	98.4	95.5	92.6	89.3	94.2
1-2	1.1	2.3	3.4	5.0	2.8
3-5	0.1	0.9	1.7	2.2	1.2
6-9	0.1	0.6	0.9	1.8	0.8
10-19	0.1	0.4	0.9	1.2	0.6
20-39	0.1	0.1	0.3	0.3	0.2
40+	0.1	0.2	0.3	0.2	0.2
N of Valid	2153	2091	1922	1706	7872
N of Miss	143	94	98	64	399

Table 144: On how many occasions have you used sedatives (tranquilizers, such as Valium or Xanax, barbiturates, or sleeping pills) without a doctor telling you to take them, during the past 30 days?

Table 145: On how many	occasions have you used	Methamphetamines (meth, speed, cran	crystal meth) in your lifetime?

Response	6	8	10	12	Total
0 99	9.7	98.9	98.1	97.7	98.7
1-2	0.2	1.0	1.0	1.1	0.8
3-5	0.0	0.0	0.3	0.4	0.2
6-9	0.0	0.0	0.1	0.5	0.1
10-19	0.0	0.0	0.0	0.1	0.0
20-39	0.0	0.0	0.2	0.1	0.1
40+	0.1	0.0	0.3	0.2	0.2
N of Valid 21	154	2095	1925	1707	7881
N of Miss 1	142	90	95	63	390

Response	6	8	10	12	Total
0	99.9	99.8	99.6	99.4	99.7
1-2	0.0	0.1	0.1	0.2	0.1
3-5	0.0	0.0	0.2	0.2	0.1
6-9	0.0	0.1	0.1	0.2	0
10-19	0.0	0.0	0.0	0.0	
20-39	0.1	0.0	0.0	0.0	
40+	0.0	0.0	0.1	0.0	
N of Valid	2151	2093	1923	1706	
N of Miss	145	92	97	64	

Table 146: On how many occasions have you used Methamphetamines (meth, speed, crank, crystal meth) in the past 30 days?

Table 147: On how many occasions have you used stimulants, other than Methamphetamines (such as amphetamines, Ritalin or Dexedrine) without a doctor telling you to take them, in your lifetime?

Response	6	8	10	12	Total
0	99.3	98.3	95.9	94.1	97.1
1-2	0.5	0.8	1.8	2.2	1.3
3-5	0.1	0.2	1.0	1.2	0.6
6-9	0.0	0.2	0.4	0.7	0.3
10-19	0.0	0.0	0.1	0.7	0.2
20-39	0.0	0.1	0.2	0.5	(
40+	0.0	0.3	0.5	0.7	
N of Valid	2144	2092	1923	1703	
N of Miss	152	93	97	67	

Response	6	8	10	12	Total
0	99.6	99.2	98.9	98.1	99.0
1-2	0.2	0.5	0.6	0.9	(
3-5	0.1	0.1	0.2	0.6	
6-9	0.0	0.0	0.2	0.2	
10-19	0.0	0.0	0.1	0.2	
20-39	0.0	0.1	0.0	0.1	
40+	0.0	0.0	0.1	0.0	
N of Valid	2146	2092	1923	1706	
N of Miss	150	93	97	64	

Table 148: On how many occasions have you used stimulants, other than Methamphetamines (such as amphetamines, Ritalin or Dexedrine) without a doctor telling you to take them, during the past 30 days?

Table 149: On how many occasions have you used heroin or other opiates in your lifetime?

Response	6	8	10	12	Total
0	99.8	99.3	99.2	98.2	99.2
1-2	0.1	0.5	0.3	0.8	0.4
3-5	0.0	0.0	0.2	0.4	0.2
6-9	0.0	0.1	0.1	0.2	0.1
10-19	0.0	0.0	0.0	0.1	0.0
20-39	0.0	0.0	0.1	0.1	0.
40+	0.0	0.0	0.1	0.3	0.
N of Valid	2132	2088	1922	1706	784
N of Miss	164	97	98	64	42

Response	6	8	10	12	Total
0	100.0	99.7	99.5	99.5	99.7
1-2	0.0	0.2	0.3	0.2	0.
3-5	0.0	0.0	0.2	0.1	(
6-9	0.0	0.0	0.0	0.1	
10-19	0.0	0.0	0.0	0.1	
20-39	0.0	0.0	0.1	0.0	
40+	0.0	0.0	0.0	0.0	
N of Valid	2135	2086	1921	1705	
N of Miss	161	99	99	65	

Table 150: On how many occasions have you used heroin or other opiates during the past 30 days?

Response	6	8	10	12	Total
0	99.9	99.0	97.0	95.3	97.9
1-2	0.1	0.7	1.5	2.0	1.0
3-5	0.0	0.1	0.8	1.2	0.5
6-9	0.0	0.1	0.2	0.6	0.2
10-19	0.0	0.0	0.2	0.5	0.2
20-39	0.0	0.0	0.1	0.1	0.1
40+	0.0	0.0	0.3	0.4	0.1
N of Valid	2112	2087	1921	1706	7826
N of Miss	184	98	99	64	445

Table 151: On how many occasions have you used MDMA ('X', 'E', or ecstasy) in your lifetime?

Response	6	8	10	12	Total
0	100.0	99.6	99.3	99.2	99.5
1-2	0.0	0.3	0.4	0.6	0
3-5	0.0	0.0	0.2	0.1	
6-9	0.0	0.0	0.1	0.1	
10-19	0.0	0.0	0.1	0.0	
20-39	0.0	0.0	0.0	0.0	
40+	0.0	0.0	0.0	0.0	
N of Valid	2108	2082	1913	1701	
N of Miss	188	103	107	69	

Table 152: On how many occasions have you used MDMA ('X', 'E', or ecstasy) during the past 30 days?

Table 153: On how many occasions have you taken prescription drugs (such as Valium, Xanax, Ritalin, Adderall, OxyContin, Darvocet, or sleeping pills) on your own-that is, without a doctor telling you to take them in your lifetime?

Response	6	8	10	12	Total
0	95.9	89.7	80.9	75.4	86.2
1-2	2.4	4.3	7.0	6.8	5.0
3-5	0.7	2.3	4.0	5.2	2.9
6-9	0.3	1.1	2.4	2.6	1.5
10-19	0.2	0.8	2.1	3.4	1.5
20-39	0.1	0.4	1.3	1.9	0.9
40+	0.3	1.4	2.2	4.5	2.
N of Valid	2150	2087	1914	1700	78
N of Miss	146	98	106	70	4

Response	6	8	10	12	Total
0	98.3	95.0	91.9	89.3	93.9
1-2	1.2	2.7	4.5	5.3	3.3
3-5	0.2	0.9	1.6	2.4	1.2
6-9	0.0	0.5	0.7	1.4	0.6
10-19	0.1	0.2	0.5	1.3	0.5
20-39	0.1	0.2	0.5	0.2	0.3
40+	0.0	0.4	0.3	0.1	0
N of Valid	2146	2088	1922	1703	78
N of Miss	150	97	98	67	

Table 154: On how many occasions have you taken prescription drugs (such as Valium, Xanax, Ritalin, Adderall, OxyContin, Darvocet, or sleeping pills) on your own-that is, without a doctor telling you to take them during the past 30 days?

Table 155: On how many occasions have you taken non-prescription medicines such as diet pills (for example, Dietac, Dexatrim or Prolamine), stay-awake pills (for example No-Doz, Vivarin, or Wake), or cough or cold medicines (robos, DXM, etc.) to get high in your lifetime?

Response	6	8	10	12	Total
0	97.5	93.5	89.9	88.1	92.5
1-2	1.4	2.3	3.6	3.2	2.6
3-5	0.4	1.2	2.0	2.5	1.5
6-9	0.1	0.9	1.3	1.6	0.9
10-19	0.2	0.8	0.7	1.1	0.7
20-39	0.1	0.3	0.6	1.0	0.5
40+	0.2	0.9	1.8	2.5	1
N of Valid	2146	2082	1923	1700	78
N of Miss	150	103	97	70	4

Response	6	8	10	12	Total
0	98.7	96.4	95.6	95.4	96.6
1-2	0.8	1.6	2.5	2.1	1.7
3-5	0.2	1.1	0.7	1.5	0.8
6-9	0.1	0.4	0.5	0.3	0.3
10-19	0.1	0.2	0.2	0.2	0.2
20-39	0.0	0.1	0.1	0.3	0.1
40+	0.0	0.3	0.4	0.2	0.2
N of Valid	2145	2083	1920	1704	7852
N of Miss	151	102	100	66	419

Table 156: On how many occasions have you taken non-prescription medicines such as diet pills (for example, Dietac, Dexatrim or Prolamine), stay-awake pills (for example No-Doz, Vivarin, or Wake), or cough or cold medicines (robos, DXM, etc.) to get high during the past 30 days?

Response	6	8	10	12	Total
0	98.4	92.2	83.9	73.6	87.8
1-2	1.1	4.1	8.4	13.3	6.3
3-5	0.1	1.5	3.6	5.0	2.4
6-9	0.1	0.6	1.5	3.6	1.3
10-19	0.0	0.7	1.0	2.2	0.9
20-39	0.0	0.1	0.6	1.0	0
40+	0.2	0.8	1.0	1.2	0
N of Valid	2151	2084	1923	1703	78
N of Miss	145	101	97	67	4

Table 157: On how many occasions have you been drunk or very high from drinking alcoholic beverages during the past 30 days?

Response	6	8	10	12	Total
None	97.0	90.3	83.0	74.7	87.0
Once	1.6	4.0	6.0	8.0	4.7
Twice	0.8	2.4	5.1	7.0	3.6
3-5 times	0.4	1.4	2.6	5.7	2.4
6-9 times	0.1	0.8	1.4	2.7	1.2
10 or more times	0.1	1.1	1.8	1.8	1.2
N of Valid	2119	2071	1905	1690	7785
N of Miss	177	114	115	80	486

Table 158: Think back over the last two weeks. How many times have you had five or more alcoholic drinks in a row?

Table 159: Have you ever used smokeless tobacco (chew, snuff, plug, dipping tobacco, or chewing tobacco)?

Response	6	8	10	12	Total
Never	93.8	84.6	77.8	72.4	82.8
Once or Twice	4.5	7.4	9.7	11.1	8.0
Once in a while but not regularly	1.0	3.6	4.2	5.2	3.4
Regularly in the past	0.3	2.1	3.0	4.1	2.
Regularly now	0.3	2.3	5.3	7.2	
N of Valid	2113	2065	1904	1687	
N of Miss	183	120	116	83	

Table 160: How often have you taken smokeless tobacco during the past 30 days?

Response	6	8	10	12	Total
Not at all	98.4	92.7	89.3	87.5	92.3
Once or twice	1.1	3.4	3.7	3.7	2.9
Once or twice per week	0.3	0.9	1.3	0.9	0.8
Three to five times per week	0.0	0.8	0.9	0.9	0.6
About once a day	0.0	0.6	1.1	1.0	0.7
More than once a day	0.1	1.6	3.7	6.1	2.7
N of Valid	2109	2066	1904	1690	7769
N of Miss	187	119	116	80	502

Table 161: Have you ever smoked cigarettes?

Response	6	8	10	12	Total
Never	87.7	72.7	58.1	48.8	68.0
Once or Twice	8.5	14.2	17.7	16.7	14.1
Once in a while but not regularly	2.2	6.2	9.2	13.3	7.4
Regularly in the past	1.1	3.2	6.5	7.0	4.3
Regularly now	0.4	3.6	8.6	14.2	6.3
N of Valid	2106	2062	1905	1688	7761
N of Miss	190	123	115	82	510

Table 162: How frequently have you smoked cigarettes during the past 30 days?

Response	6	8	10	12	Total
Not at all	97.5	91.4	82.4	73.1	86.9
Less than one cigarette per day	1.7	4.1	6.8	9.4	5.2
One to five cigarettes per day	0.3	2.4	5.7	8.0	3.9
About one-half pack per day	0.3	1.0	2.2	5.9	2.2
About one pack per day	0.1	0.7	1.5	2.4	1.1
About one and one-half packs per day	0.0	0.3	1.0	0.7	0.5
Two packs or more per day	0.1	0.2	0.4	0.4	0.3
N of Valid	2111	2063	1898	1690	7762
N of Miss	185	122	122	80	509

Response	6	8	10	12	Total
None	99.0	96.3	90.5	87.7	93.7
Less than 1 a day	0.6	1.6	3.6	5.5	2.6
1 a day	0.1	0.6	1.8	1.7	1.0
2-3 a day	0.1	0.7	1.8	2.7	1.
4-6 a day	0.0	0.4	0.9	1.4	0.
7-10 a day	0.0	0.1	0.3	0.4	0
11 or more a day	0.1	0.3	1.2	0.8	
N of Valid	2109	2062	1902	1687	
N of Miss	187	123	118	83	

Table 163: During the last month, about how many marijuana cigarettes, or the equivalent, did you smoke a day, on the average?

Table 164: If you drank alcohol (not just a sip or taste) in the past year, how did you usually get it?

Response	6	8	10	12	Total
I did not drink alcohol in the past year	90.1	73.3	55.9	41.7	66.6
I bought it myself with a fake ID	0.1	0.3	0.4	0.3	0.3
I bought it myself without a fake ID	0.0	0.2	0.6	1.6	0.6
I got it from someone I know age 21 or older	1.8	6.7	17.3	31.7	13.5
I got it from someone I know under age 21	0.5	2.3	6.0	6.6	3.7
I got it from my brother or sister	0.1	1.3	1.5	1.5	1.1
I got it from home with my parents' per- mission	1.7	3.6	5.3	3.3	3.4
I got it from home without my parents' permission	1.1	3.3	2.4	0.7	1.9
I got it from another relative	1.0	2.9	2.2	2.1	2.1
A stranger bought it for me	0.0	0.3	1.2	1.7	0.8
I took it from a store or shop	0.0	0.1	0.1	0.2	0.1
Other	3.5	5.6	7.0	8.6	6.0
N of Valid	2050	2014	1856	1663	7583
N of Miss	246	171	164	107	688

Response	6	8	10	12	Total
I did not drink alcohol in the past year	91.8	74.4	56.9	42.8	67.9
at my home	3.5	10.1	11.4	10.3	8.7
at someone else's home	2.7	11.0	23.9	36.2	17.4
at an open area like a park, beach, field,	0.8	2.4	4.5	7.1	3.5
back road, woods, or a street corner					
at a sporting event or concert	0.1	0.4	0.5	0.3	0.3
at a restaurant, bar, or a nightclub	0.3	0.5	0.8	0.7	0.6
at an empty building or a construction	0.2	0.1	0.1	0.2	0.2
site					
at a hotel/motel	0.2	0.3	0.4	0.8	0.4
in a car	0.1	0.6	1.1	1.1	0.7
at school	0.1	0.3	0.5	0.5	0.3
N of Valid	2022	1993	1838	1639	7492
N of Miss	274	192	182	131	779

Table 165: If you drank alcohol (not just a sip or taste) in the past year, where did you usually drink it?

Response	6	8	10	12	Total
I did not smoke cigarettes in the past year	92.5	84.0	73.2	63.2	79.1
I bought them myself with a fake ID	0.1	0.2	0.3	0.5	0.3
I bought them myself without a fake ID	0.0	0.1	1.8	8.8	2.4
I got them from someone I know age 18	0.8	3.7	10.5	14.1	6.9
or older					
I got them from someone I know under	1.2	2.9	3.5	3.6	2.7
age 18					
I got them from my brother or sister	0.2	1.0	1.1	0.6	0.7
I got them from home with my parents'	0.4	0.6	1.8	1.0	0.9
permission					
I got them from home without my par-	0.6	2.0	1.9	0.6	1.3
ents' permission					
I got them from another relative	0.8	1.4	1.3	0.8	1.1
A stranger bought them for me	0.1	0.2	0.4	0.3	0.2
I took them from a store or shop	0.1	0.1	0.0	0.1	0.1
Other	3.1	3.6	4.2	6.5	4.2
N of Valid	2046	2013	1854	1663	7576
N of Miss	250	172	166	107	695

Table 166: If you smoked cigarettes (not just a puff or drag) in the past year, how did you usually get them?

Response	6	8	10	12	Total
I did not smoke cigarettes in the past year	94.0	84.9	75.2	65.9	80.9
at my home	1.3	5.5	8.8	8.9	5.9
at someone else's home	2.0	4.9	6.3	5.8	4.6
at an open area like a park, beach, field,	1.3	3.7	5.8	6.1	4.1
back road, woods, or a street corner					
at a sporting event or concert	0.2	0.1	0.3	0.3	0.2
at a restaurant, bar, or a nightclub	0.5	0.0	0.1	0.4	0.2
at an empty building or a construction	0.3	0.3	0.1	0.1	0
site					
at a hotel/motel	0.0	0.0	0.0	0.2	0
in a car	0.2	0.6	3.0	11.9	
at school	0.2	0.2	0.3	0.5	
N of Valid	2034	1999	1825	1617	
N of Miss	262	186	195	153	

Table 167: If you smoked cigarettes (not just a puff or drag) in the past year, where did you usually smoke them?

Table 168: During the past 30 days, how many times did you ride in a car or other vehicle driven by someone who had been drinking alcohol?

Response	6	8	10	12	Total
0 times	83.6	77.6	76.8	76.0	78.7
1 time	7.6	9.5	11.2	10.0	9.5
2 or 3 times	4.8	6.6	7.5	8.9	6
4 or 5 times	1.2	2.5	1.3	2.6	
6 or more times	2.8	3.8	3.3	2.6	
N of Valid	2086	2036	1878	1680	
N of Miss	210	149	142	90	

Response	6	8	10	12	Total	
I did not drive a car in the past 30 days	56.0	56.4	41.9	25.5	45.9	
0 times	41.7	39.3	51.3	62.7	48.1	
1 time	1.0	1.4	3.4	4.8	2.6	
2 or 3 times	0.6	1.2	1.8	4.5	1.9	
4 or 5 times	0.3	0.7	0.5	1.2	0.6	
6 or more times	0.3	0.9	1.1	1.3	0.9	
N of Valid	2016	2009	1861	1673	7559	
N of Miss	280	176	159	97	712	

Table 169: During the past 30 days, how many times did you drive a car or other vehicle when you had been drinking alcohol?

Table 170: How wrong would most adults (over 21) in your neighborhood think it is for kids your age: to use marijuana?

Response	6	8	10	12	Total
Very wrong	92.1	83.1	73.0	70.7	80.4
Wrong	4.6	9.7	14.9	15.9	11.0
A little bit wrong	1.8	4.4	8.6	9.2	5.8
Not wrong at all	1.5	2.8	3.5	4.2	2.9
N of Valid	2071	2039	1868	1673	7651
N of Miss	225	146	152	97	620

Table 171: How wrong would most adults (over 21) in your neighborhood think it is for kids your age: to drink alcohol?

Response	6	8	10	12	Total
Very wrong	81.0	64.8	54.2	44.7	62.2
Wrong	11.2	17.1	20.0	24.3	17.8
A little bit wrong	4.9	12.1	18.2	22.2	13.9
Not wrong at all	3.0	5.9	7.5	8.8	6.2
N of Valid	2060	2034	1866	1673	7633
N of Miss	236	151	154	97	638

6 8 12 Total Response 10 Very wrong 80.4 67.5 55.0 41.7 62.3 Wrong 10.9 16.119.2 23.5 17.1A little bit wrong 16.3 21.9 13.0 5.5 10.4 Not wrong at all 3.3 6.0 9.5 12.8 7.6 N of Valid 2026 1862 2055 1674 7617 N of Miss 241 159 158 96 654

Table 172: How wrong would most adults (over 21) in your neighborhood think it is for kids your age: to smoke cigarettes?

Table 173: How much do each of the following statements describe your neighborhood? crime and/or drug selling

Response 6	8	10	12	Total	
NO! 79.7	68.8	61.1	62.1	68.4	
no 10.7	16.4	20.3	20.4	16.7	
yes 6.3	9.5	12.5	13.1	10.1	
YES! 3.4	5.3	6.2	4.4	4.8	
N of Valid 2059	2028	1861	1674	7622	
N of Miss 237	157	159	96	649	

Table 174: How much do each of the following statements describe your neighborhood? fights

Response	6	8	10	12	Total	
NO!	64.1	57.2	54.9	57.9	58.7	
no	15.0	19.1	23.8	24.5	20.4	
yes	13.8	16.3	14.7	12.9	14.5	
YES!	7.1	7.3	6.7	4.7	6.5	
N of Valid	2048	2018	1860	1671	7597	
N of Miss	248	167	160	99	674	

Response	6	8	10	12	Total	
NO!	72.5	66.7	62.5	65.4	66.9	
no	16.5	20.9	25.7	24.4	21.7	
yes	7.4	8.5	9.1	7.2	8.1	
YES!	3.6	4.0	2.7	3.1	3.4	
N of Valid	2044	2019	1863	1672	7598	
N of Miss	252	166	157	98	673	

Table 175: How much do each of the following statements describe your neighborhood? lots of empty or abandoned buildings

Table 176: How much do each of the following statements describe your neighborhood? lots of graffiti

Response	6	8	10	12	Total
NO!	80.2	74.4	71.5	75.5	75.4
no	13.3	18.8	23.9	21.7	19.2
yes	3.9	4.4	3.0	1.9	3.4
YES!	2.6	2.4	1.7	0.9	1.9
N of Valid	2006	2022	1861	1668	7557
N of Miss	290	163	159	102	714

Table 177: If I had to move, I would miss the neighborhood I now live in.

Response	6	8	10	12	Total
NO!	15.3	15.0	17.1	15.5	15.7
no	10.3	15.0	18.0	21.7	15.9
yes	26.0	29.0	34.0	34.1	30.5
YES!	48.3	41.1	30.8	28.8	37.8
N of Valid 2	2058	2029	1863	1671	7621
N of Miss	238	156	157	99	650

Response	6	8	10	12	Total
NO!	36.1	35.0	39.4	39.3	37.3
no	29.0	36.3	36.0	35.2	34.0
yes	20.7	18.8	17.5	18.7	19.0
YES!	14.1	10.0	7.1	6.8	9.7
N of Valid	2036	2016	1859	1665	7576
N of Miss	260	169	161	105	695

Table 178: My neighbors notice when I am doing a good job and let me know about it.

Table 179: I like my neighborhood.

Response	6	8	10	12	Total	
NO! 10).8	12.3	14.3	11.4	12.2	
no 8	8.6	10.9	13.3	14.1	11.6	
yes 31	L.6	39.3	43.9	48.1	40.3	
YES! 49	9.0	37.5	28.5	26.3	35.9	
N of Valid 20	29	2012	1849	1663	7553	
N of Miss 20	67	173	171	107	718	

Table 180: There are lots of adults in my neighborhood I could talk to about something important.

Response	6	8	10	12	Total	
NO! 26.	0 27	1 3	30.1	30.5	28.3	
no 24.	5 27	3 3	30.8	32.2	28.5	
yes 24.	6 25	0 2	25.9	25.0	25.1	
YES! 25.	0 20	7	13.3	12.3	18.2	
N of Valid 201	6 200	6 1	1846	1661	7529	
N of Miss 28	0 17	'9	174	109	742	

Table 181: I'd like to get out of my neighborhood.

Response	6	8	10	12	Total
NO! 52	52.1	42.6	33.2	29.6	40.0
no 20	26.2	31.0	35.6	38.3	32.5
yes 1	L1.6	15.2	18.9	20.3	16.3
YES! 10	L0.1	11.2	12.2	11.7	11.3
N of Valid 20	015	2014	1854	1662	7545
N of Miss 2	281	171	166	108	726

Table 182: There are people in my neighborhood who are proud of me when I do something well.

Response	58	10	12	Total
NO! 22.0) 24.1	26.7	24.6	24.3
no 22.3	3 27.9	28.6	28.9	26.8
yes 30.9	9 30.5	32.4	33.5	31.7
YES! 24.8	3 17.5	12.4	13.0	17.2
N of Valid 2026	5 2008	1852	1663	7549
N of Miss 270) 177	168	107	722

Table 183: There are people in my neighborhood who encourage me to do my best.

Response	6	8	10	12	Total
NO! 2	1.0	23.2	25.9	24.4	23.5
no 19	9.9	23.9	27.7	28.3	24.7
yes 29	9.8	32.3	32.3	33.3	31.8
YES! 29	9.4	20.6	14.1	14.1	19.9
N of Valid 20)23	2012	1854	1663	7552
N of Miss 2	273	173	166	107	719

Table 184: I feel safe in my neighborhood.

Response	6	8	10	12	Total		
NO! 12	2.2	11.8	10.2	7.6	10.6		
no	9.7	11.2	10.6	9.8	10.4		
yes 31	1.0	36.1	43.5	45.1	38.5		
YES! 4	7.1	40.9	35.7	37.5	40.5		
N of Valid 20)26	2009	1855	1667	7557		
N of Miss 2	270	176	165	103	714		

Table 185: Which of the following activities for people your age are available in your community? sports teams?

Response	6	8	10	12	Total
No	14.0	14.8	15.6	13.2	14.4
Yes	86.0	85.2	84.4	86.8	85.6
N of Valid	2035	2010	1851	1666	7562
N of Miss	261	175	169	104	709

Table 186: Which of the following activities for people your age are available in your community? scouting?

Response	6	8	10	12	Total
No	37.9	46.3	45.6	42.2	43.0
Yes	62.1	53.7	54.4	57.8	57.0
N of Valid	1982	1977	1829	1647	7435
N of Miss	314	208	191	123	836

Response	6	8	10	12	Total
No	42.0	41.2	42.2	43.0	42.0
Yes	58.0	58.8	57.8	57.0	58.0
N of Valid	1979	1988	1824	1646	7437
N of Miss	317	197	196	124	834

Table 187: Which of the following activities for people your age are available in your community? boys and girls clubs?

Table 188: Which of the following activities for people your age are available in your community? 4-H clubs?

Response	6	8	10	12	Total
No	60.2	56.9	50.0	44.8	53.3
Yes	39.8	43.1	50.0	55.2	46.7
N of Valid	1870	1939	1809	1650	726
N of Miss	426	246	211	120	1

Table 189: Which of the following activities for people your age are available in your community? service clubs?

Response	6	8	10	12	Total
No	57.7	50.9	43.0	41.4	48.6
Yes	42.3	49.1	57.0	58.6	51.4
N of Valid	1891	1955	1804	1643	7293
N of Miss	405	230	216	127	978

Response	6	8	10	12	Total
NO!	12.6	18.5	21.8	24.4	19.0
no	20.7	32.1	44.4	49.4	35.9
yes	27.6	26.6	21.2	17.7	23.6
YES!	39.2	22.8	12.6	8.5	21.5
N of Valid	1989	1984	1834	1655	7462
N of Miss	307	201	186	115	809

Table 190: If a kid smoked marijuana in your neighborhood would he or she be caught by the police?

Table 191: If a kid drank some beer, wine or hard liquor (for example, vodka, whiskey, or gin) in your neighborhood would he or she be caught by the police?

Response	6	8	10	12	Total	
NO! 1	15.4	23.4	27.8	29.2	23.6	
no 2	26.7	40.0	48.3	52.5	41.3	
yes 2	26.4	20.3	15.8	12.3	19.1	
YES! 3	31.5	16.3	8.2	6.0	16.1	
N of Valid 1	.993	1987	1834	1655	7469	
N of Miss	303	198	186	115	802	

Table 192: If a kid carried a handgun in your neighborhood would he or she be caught by the police?

Response	6	8	10	12	Total	
NO! 12	2.1	16.1	19.8	19.8	16.8	
no 16	i.2 :	24.3	32.9	37.6	27.2	
yes 26	i.6	30.1	27.2	27.3	27.8	
YES! 45	5.1 3	29.5	20.2	15.3	28.2	
N of Valid 19	87 1	1980	1834	1654	7455	
N of Miss 30	09	205	186	116	816	

Response	6	8	10	12	Total
Very hard	68.3	43.6	24.9	10.3	37.9
Sort of hard	9.8	14.7	11.9	6.0	10.8
Sort of easy	10.4	19.4	21.6	15.9	16.8
Very easy	11.5	22.3	41.6	67.8	34.5
N of Valid	1926	1975	1832	1657	7390
N of Miss	370	210	188	113	881

Table 193: If you wanted to get some cigarettes, how easy would it be for you to get some?

Table 194: If you wanted to get some beer, wine or hard liquor (for example, vodka, whiskey, or gin), how easy would it be for you to get some?

Response	6	8	10	12	Total	
Very hard	68.4	41.1	22.8	10.6	36.8	
Sort of hard	12.4	17.1	13.8	10.7	13.6	
Sort of easy	9.1	19.8	24.1	28.2	20.0	
Very easy	10.1	22.0	39.4	50.5	29.6	
N of Valid	1921	1970	1832	1657	7380	
N of Miss	375	215	188	113	891	

Table 195: If you wanted to get a drug like cocaine, LSD, or amphetamines, how easy would it be for you to get some?

Response	6	8	10	12	Total
Very hard 91	1	79.9	60.6	47.0	70.6
Sort of hard 4	1.4	8.2	18.3	24.0	13.3
Sort of easy 2	2.1	6.7	10.8	15.1	8.4
Very easy 2	2.4	5.2	10.3	13.9	7.7
N of Valid 192	13	1966	1831	1657	7367
N of Miss 38	83	219	189	113	904

Response	6	8	10	12	Total
Very hard	72.3	60.0	49.4	39.3	55.9
Sort of hard	11.0	14.6	19.7	21.2	16.4
Sort of easy	8.2	10.7	12.6	16.1	11.7
Very easy	8.5	14.7	18.3	23.4	15.9
N of Valid	1921	1970	1833	1656	7380
N of Miss	375	215	187	114	891

Table 196: If you wanted to get a handgun, how easy would it be for you to get one?

Table 197: If you wanted to get some marijuana, how easy would it be for you to get some?

Response	6	8	10	12	Total		
Very hard 88	.5 6	69.9	40.1	23.6	56.9		
Sort of hard 5	.0	9.1	13.9	14.5	10.4		
Sort of easy 2	.7	9.2	16.0	21.3	11.9		
Very easy 3	.8 1	11.8	30.0	40.5	20.7		
N of Valid 191	l2 1	.970	1831	1655	7368		
N of Miss 38	34	215	189	115	903		

Table 198: During the past 12 months, have you participated in any alcohol prevention programs or seen any alcohol prevention messages in your school or community? Yes, a school-based program focused on preventing underage drinking and/or drinking and driving.

Response	6	8	10	12	Total	
No	59.1	66.6	68.7	69.8	65.7	
Yes	40.9	33.4	31.3	30.2	34.3	
N of Valid	2296	2185	2020	1770	8271	
N of Miss	0	0	0	0	0	

Table 199: During the past 12 months, have you participated in any alcohol prevention programs or seen any alcohol prevention messages in your school or community? Yes, a community-based program focused on preventing underage drinking and/or drinking and driving (for example, through your church or temple or through youth groups like Boys and Girls Club or 4-H).

Response	6	8	10	12	Total
No	89.9	93.4	93.3	93.5	92.4
Yes	10.1	6.6	6.7	6.5	7.6
N of Valid	2296	2185	2020	1770	8271
N of Miss	0	0	0	0	0

Table 200: During the past 12 months, have you participated in any alcohol prevention programs or seen any alcohol prevention messages in your school or community? Yes, a media campaign addressing underage drinking and/or drinking and driving (for example, newspaper ads, posters, pamphlets, radio, TV).

Response	6	8	10	12	Total
No	89.0	89.2	90.3	88.9	89.3
Yes	11.0	10.8	9.7	11.1	10.7
N of Valid	2296	2185	2020	1770	8271
N of Miss	0	0	0	0	0

Table 201: During the past 12 months, have you participated in any alcohol prevention programs or seen any alcohol prevention messages in your school or community? No

Response	6	8	10	12	Total	
No	64.2	52.2	49.7	45.5	53.5	
Yes	35.8	47.8	50.3	54.5	46.5	
N of Valid	2296	2185	2020	1770	8271	
N of Miss	0	0	0	0	0	

Table 202: How wrong do your parents feel it would be for YOU to: drink beer, wine or hard liquor (for example, vodka, whiskey or gin) regularly?

Response	6	8	10	12	Total	
Very wrong	90.0	77.7	66.4	55.8	73.2	
Wrong	6.7	12.5	18.2	22.3	14.5	
A little bit wrong	2.7	7.5	12.0	16.9	9.4	
Not wrong at all	0.7	2.3	3.4	5.0	2.8	
N of Valid	1952	1960	1821	1652	7385	
N of Miss	344	225	199	118	886	

Table 203: How wrong do your parents feel it would be for YOU to: smoke cigarettes?

Response	6	8	10	12	Total
Very wrong 91	1.7	85.1	73.8	59.9	78.4
Wrong	5.7	8.3	16.0	21.2	12.4
A little bit wrong	1.8	3.8	6.2	11.2	5.5
Not wrong at all (0.8	2.7	4.1	7.7	3.7
N of Valid 19	948	1959	1821	1654	7382
N of Miss 3	348	226	199	116	889

Table 204: How wrong do your parents feel it would be for YOU to: smoke marijuana?

Response	6	8	10	12	Total
Very wrong	98.0	93.7	86.3	81.5	90.3
Wrong	1.3	3.2	8.2	10.0	5.5
A little bit wrong	0.4	1.7	3.1	5.3	2.5
Not wrong at all	0.3	1.4	2.4	3.2	1.8
N of Valid	1925	1945	1817	1647	7334
N of Miss	371	240	203	123	937

Response	6	8	10	12	Total
Very wrong	89.0	87.2	84.7	85.4	86.7
Wrong	8.4	9.5	12.1	11.0	10.2
A little bit wrong	1.9	2.2	2.2	2.4	2.1
Not wrong at all	0.6	1.1	1.0	1.2	1.0
N of Valid	1942	1950	1817	1645	7354
N of Miss	354	235	203	125	917

Table 205: How wrong do your parents feel it would be for YOU to: steal something worth more than \$5?

Table 206: How wrong do your parents feel it would be for YOU to: draw graffiti, write things, or draw pictures on buildings or other property (without the owner's permission)?

Response 6	8	10	12	Total
Very wrong 90.7	86.3	80.4	79.5	84.5
Wrong 5.8	8.4	12.8	13.9	10.0
A little bit wrong 2.4	3.4	5.2	4.6	3.8
Not wrong at all 1.1	1.8	1.6	2.1	1.6
N of Valid 1945	1959	1821	1652	7377
N of Miss 351	226	199	118	894

Table 207: How wrong do your parents feel it would be for YOU to: pick a fight with someone?

Response	6	8	10	12	Total
Very wrong	70.6	61.4	56.3	56.9	61.6
Wrong	18.0	21.9	23.0	24.2	21.7
A little bit wrong	8.4	13.0	16.1	14.9	13.0
Not wrong at all	2.9	3.6	4.6	4.0	3.8
N of Valid	1945	1958	1822	1651	7376
N of Miss	351	227	198	119	895

Table 208: During the past 12 months, have you talked with at least one of your parents about the dangers of underage drinking and/or drinking and driving? By parents, we mean either your biological parents, adoptive parents, stepparents, or adult guardians - whether or not they live with you.

Response	6	8	10	12	Total	
No	50.3	58.6	57.3	56.7	55.7	
Yes	49.7	41.4	42.7	43.3	44.3	
N of Valid	1875	1900	1776	1618	7169	
N of Miss	421	285	244	152	1102	

Table 209: Have any of your brothers or sisters ever: drunk beer, wine or hard liquor (for example, vodka, whiskey or gin)?

Response	6	8	10	12	Total
No	74.9	56.6	45.1	36.1	54.0
Yes	21.2	39.2	50.0	58.6	41.5
I don't have any brothers or sisters	3.9	4.2	4.9	5.3	4.6
N of Valid	1934	1941	1809	1648	7332
N of Miss	362	244	211	122	939

Table 210: Have any of your brothers or sisters ever: smoked marijuana?

Response	6	8	10	12	Total
No	92.1	81.6	68.5	61.5	76.6
Yes	3.7	14.2	26.7	33.2	18.8
I don't have any brothers or sisters	4.2	4.2	4.8	5.3	4.6
N of Valid	1923	1938	1809	1639	7309
N of Miss	373	247	211	131	962

Table 211: Have any of your brothers or sisters ever: smoked cigarettes?

Response	6	8	10	12	Total
No	79.3	66.1	54.7	48.5	62.8
Yes	16.6	29.8	40.2	46.2	32.6
I don't have any brothers or sisters	4.1	4.1	5.0	5.3	4.6
N of Valid	1924	1938	1803	1636	7301
N of Miss	372	247	217	134	970

Table 212: Have any of your brothers or sisters ever: taken a handgun to school?

Response	6	8	10	12	Total
No	95.3	94.0	93.9	92.5	94.0
Yes	0.7	1.8	1.1	2.1	1.4
I don't have any brothers or sisters	4.0	4.2	4.9	5.4	4.6
N of Valid	1924	1937	1800	1636	7297
N of Miss	372	248	220	134	974

Table 213: Have any of your brothers or sisters ever: been suspended or expelled from school?

Response	6	8	10	12	Total
No	79.8	72.9	67.8	67.8	72.3
Yes	16.0	22.9	27.4	26.6	23.0
I don't have any brothers or sisters	4.2	4.2	4.8	5.6	4.7
N of Valid	1922	1942	1805	1633	7302
N of Miss	374	243	215	137	969

Table 214: The rules in my family are clear.

Response	6	8	10	12	Total	
NO! 4	.8 4	4.7	5.6	4.1	4.8	
no 7	.4 13	1.2	11.3	8.8	9.7	
yes 29	.5 3	5.1	42.3	46.4	37.9	
YES! 58	.4 48	8.9	40.8	40.7	47.6	
N of Valid 194	0 19	938	1800	1645	7323	
N of Miss 35	56 2	247	220	125	948	

Table 215: People in my family often insult or yell at each other.

Response 6	5 8	10	12	Total
NO! 36.1	L 25.6	20.2	21.7	26.2
no 31.3	3 36.0	40.3	42.0	37.2
yes 21.8	3 24.2	25.7	25.0	24.1
YES! 10.8	3 14.2	13.8	11.4	12.5
N of Valid 1932	2 1929	1802	1647	7310
N of Miss 364	1 256	218	123	961

Table 216: When I am not at home, one of my parents knows where I am and who I am with.

Response	6	8	10	12	Total
NO!	3.9	4.2	4.6	4.9	4.4
no	4.5	7.1	8.8	11.1	7.7
yes	22.4	32.5	41.1	43.1	34.4
YES!	69.2	56.1	45.4	40.9	53.5
N of Valid	1929	1931	1801	1649	7310
N of Miss	367	254	219	121	961

Table 217: We argue about the same things in my family over and over.

Response	6	8	10	12	Total		
NO!	38.2	24.5	16.4	18.6	24.8		
no	28.9	32.8	35.9	35.4	33.1		
yes	21.4	27.2	29.8	30.4	27.0		
YES!	11.6	15.5	17.8	15.5	15.0		
N of Valid	1920	1932	1795	1647	7294		
N of Miss	376	253	225	123	977		

Table 218: If you drank some beer or wine or liquor (for example, vodka, whiskey, or gin) without your parents' permission, would you be caught by your parents?

Response	6	8	10	12	Total	
NO!	12.8	16.5	19.0	20.9	17.1	
no	6.7	20.8	33.9	43.7	25.5	
yes	13.8	20.8	22.4	20.2	19.2	
YES!	66.8	41.8	24.8	15.2	38.1	
N of Valid	1918	1910	1810	1654	7292	
N of Miss	378	275	210	116	979	

Table 219: My family has clear rules about alcohol and drug use.

Response	6	8	10	12	Total
NO!	5.6	6.6	5.9	5.8	6.0
no	5.5	9.0	12.9	13.3	10.0
yes	13.8	24.3	31.5	38.8	26.6
YES!	75.1	60.0	49.7	42.1	57.4
N of Valid	1915	1918	1805	1650	7288
N of Miss	381	267	215	120	983

Response	6	8	10	12	Total	
NO!	8.7	10.3	10.4	11.1	10.1	
no	3.1	7.0	13.6	19.3	10.4	
yes	11.7	19.6	23.7	28.8	20.6	
YES!	76.4	63.0	52.3	40.7	58.8	
N of Valid	1902	1907	1800	1644	7253	
N of Miss	394	278	220	126	1018	

Table 220: If you carried a handgun without your parents' permission, would you be caught by your parents?

Table 221: If you skipped school would you be caught by your parents?

Response	6	8	10	12	Total		
NO!	6.8	9.2	9.0	12.9	9.4		
no	4.2	11.6	15.9	24.3	13.6		
yes	15.1	21.1	30.0	30.0	23.8		
YES!	74.0	58.0	45.1	32.7	53.2		
N of Valid	1899	1907	1797	1649	7252		
N of Miss	397	278	223	121	1019		

Table 222: Do you feel very close to your mother?

Response	6	8	10	12	Total
NO!	6.1	9.7	10.0	10.8	9.1
no	5.4	10.8	11.9	12.0	10.0
yes	16.9	23.9	32.2	31.9	25.9
YES!	71.6	55.6	45.9	45.3	55.0
N of Valid	1892	1885	1791	1637	7205
N of Miss	404	300	229	133	1066

Table 223: Do you share your thoughts and feelings with your mother?

Response	6	8	10	12	Total		
NO!	11.9	14.7	14.7	13.9	13.8		
no	14.4	21.4	24.6	22.3	20.5		
yes	25.3	26.6	29.4	32.6	28.3		
YES!	48.4	37.3	31.3	31.2	37.3		
N of Valid	1889	1880	1787	1638	7194		
N of Miss	407	305	233	132	1077		

Table 224: My parents ask me what I think before most family decisions affecting me are made.

Response	6	8	10	12	Total	
NO!	13.2	15.0	15.9	14.5	14.6	
no	16.3	22.3	25.7	24.3	22.0	
yes	29.3	32.5	34.6	39.9	33.9	
YES!	41.3	30.3	23.8	21.3	29.4	
N of Valid	1852	1892	1790	1641	7175	
N of Miss	444	293	230	129	1096	

Table 225: Do you share your thoughts and feelings with your father?

Response	6	8	10	12	Total	
NO!	19.8	26.0	28.7	24.5	24.7	
no	20.1	24.8	25.6	29.4	24.8	
yes	23.5	24.1	26.0	27.2	25.1	
YES!	36.7	25.1	19.7	18.9	25.3	
N of Valid	1871	1893	1786	1630	7180	
N of Miss	425	292	234	140	1091	

Table 226: Do you enjoy spending time with your mother?

Response	6	8	10	12	Total		
NO!	5.1	8.3	8.6	8.5	7.6		
no	3.4	7.8	9.1	10.3	7.5		
yes	23.5	32.1	41.4	42.2	34.4		
YES!	68.0	51.8	40.9	39.0	50.5		
N of Valid	1894	1891	1785	1632	7202		
N of Miss	402	294	235	138	1069		

Table 227: Do you enjoy spending time with your father?

Response	5 8	10	12	Total	
NO! 8.	3 14.0	17.3	14.9	13.7	
no 5.	3 9.0	10.3	13.1	9.4	
yes 21.2	2 29.2	36.1	39.4	31.1	
YES! 64.	7 47.2	36.3	32.6	45.7	
N of Valid 185	7 1883	1778	1615	7133	
N of Miss 43	9 302	242	155	1138	

Table 228: If I had a personal problem, I could ask my mom or dad for help.

Response	6	8	10	12	Total	
NO!	7.5	11.7	11.6	10.2	10.2	
no	5.7	11.2	11.4	11.0	9.7	
yes	20.4	28.8	37.2	38.1	30.8	
YES!	66.4	48.3	39.8	40.7	49.2	
N of Valid	1884	1899	1791	1638	7212	
N of Miss	412	286	229	132	1059	

Table 229: Do you feel very close to your father?

Response	6	8	10	12	Total	
NO! 10	0.6	16.3	20.3	18.8	16.4	
no	9.7	15.6	18.3	19.9	15.7	
yes 20	0.0	24.5	28.8	29.6	25.5	
YES! 5!	9.7	43.5	32.6	31.7	42.4	
N of Valid 18	370	1882	1774	1613	7139	
N of Miss 4	126	303	246	157	1132	

Table 230: My parents give me lots of chances to do fun things with them.

Response 6	8	10	12	Total	
NO! 6.6	9.9	11.6	12.1	9.9	
no 10.2	18.0	22.5	24.7	18.6	
yes 26.0	31.9	38.3	39.3	33.6	
YES! 57.2	40.2	27.7	23.9	37.8	
N of Valid 1893	1884	1789	1641	7207	
N of Miss 403	301	231	129	1064	

Table 231: My parents ask if I've gotten my homework done.

Response	6	8	10	12	Total	
NO!	4.2	7.7	9.8	14.4	8.8	
no	3.2	9.9	14.9	21.7	12.1	
yes 1	16.9	27.6	36.4	36.1	28.9	
YES! 7	75.8	54.8	38.9	27.7	50.2	
N of Valid 1	896	1877	1788	1638	7199	
N of Miss	400	308	232	132	1072	

Table 232: People in my family have serious arguments.

Response	6	8	10	12	Total		
NO! 3	36.9	28.5	23.6	23.8	28.4		
no 3	33.9	40.3	42.7	44.1	40.1		
yes 1	l6.7	18.1	19.8	21.5	19.0		
YES! 1	L2.5	13.0	13.9	10.5	12.5		
N of Valid 1	869	1874	1782	1632	7157		
N of Miss	427	311	238	138	1114		

Table 233: Would your parents know if you did not come home on time?

Response	6	8	10	12	Total	
NO!	5.2	6.8	6.3	8.6	6.7	
no	5.8	9.7	11.2	16.0	10.5	
yes	22.1	32.3	37.2	37.5	32.0	
YES!	66.9	51.2	45.3	38.0	50.8	
N of Valid	1875	1872	1782	1636	7165	
N of Miss	421	313	238	134	1106	

Table 234: It is important to be honest with your parents, even if they become upset or you get punished.

Response	6	8	10	12	Total
NO!	4.3	6.9	7.2	6.8	6.3
no	3.4	8.5	11.9	11.3	8.6
yes	19.5	30.4	38.2	40.4	31.8
YES!	72.8	54.2	42.7	41.5	53.3
N of Valid	1876	1866	1782	1633	7157
N of Miss	420	319	238	137	1114

Response	6	8	10	12	Total	
Never or Almost Never	6.1	10.1	10.7	10.0	9.1	
Sometimes	19.2	23.3	30.4	29.2	25.3	
Often	27.7	30.9	31.0	31.0	30.1	
All the time	47.1	35.7	27.9	29.9	35.4	
N of Valid	1883	1865	1775	1628	7151	
N of Miss	413	320	245	142	1120	

Table 235: My parents notice when I am doing a good job and let me know about it.

Table 236: How often do your parents tell you they're proud of you for something you've done?

Response	6	8	10	12	Total	
Never or Almost Never	5.3	9.3	10.9	10.0	8.8	
Sometimes	17.3	23.0	28.9	26.6	23.8	
Often	28.8	32.8	31.7	33.3	31.6	
All the time	48.5	34.9	28.5	30.2	35.8	
N of Valid	1879	1858	1768	1627	7132	
N of Miss	417	327	252	143	1139	

Table 237: How many brothers and sisters, including stepbrothers and stepsisters, do you have that are younger than you?

Response	6	8	10	12	Total
0	32.6	33.8	30.5	33.2	32.5
1	28.3	28.1	26.5	28.0	27.7
2	18.1	16.0	18.7	16.2	17.3
3	8.9	8.6	9.0	8.9	8.8
4	4.6	5.0	6.4	5.8	5.4
5	2.5	3.3	3.5	3.6	3.2
6 or more	5.1	5.1	5.5	4.3	5.0
N of Valid	1872	1851	1772	1625	7120
N of Miss	424	334	248	145	1151

Response 6	8	10	12	Total	
0 32.9	31.3	33.5	34.0	32.9	
1 27.7	27.3	27.1	28.7	27.7	
2 16.7	17.7	17.8	17.1	17.3	
3 9.7	9.2	8.7	9.2	9.2	
4 5.4	6.0	5.7	4.1	5.3	
5 2.8	2.6	2.7	3.3	2.8	
6 or more 4.8	5.8	4.6	3.5	4.7	
N of Valid 1890	1860	1779	1633	7162	
N of Miss 406	325	241	137	1109	

Table 238: How many brothers and sisters, including stepbrothers and stepsisters, do you have that are older than you?

Table 239: Have you changed homes in the past year (the last 12 months)?

Response	6	8	10	12	Total
No	69.0	71.3	73.3	76.1	72.3
Yes	31.0	28.7	26.7	23.9	27.7
N of Valid	1879	1856	1775	1631	7141
N of Miss	417	329	245	139	1130

Table 240: How many times have you changed homes since kindergarten?

Response	6	8	10	12	Total
Never 30	0.8	28.6	24.3	25.4	27.4
1 or 2 times 34	4.0	29.2	30.3	30.6	31.0
3 or 4 times 19	9.2	20.7	20.0	19.8	19.9
5 or 6 times	7.2	10.0	11.5	11.1	9.9
7 or more times 8	8.8	11.5	13.9	13.1	11.8
N of Valid 18	58	1853	1769	1628	7108
N of Miss 4	38	332	251	142	1163

Table 241: Have you changed schools (including changing from elementary to middle and middle to high school) in the past year?

Response	6	8	10	12	Total
No	64.1	64.8	59.5	80.5	66.9
Yes	35.9	35.2	40.5	19.5	33.1
N of Valid	1858	1833	1766	1623	7080
N of Miss	438	352	254	147	1191

Table 242: How many times have you changed schools since kindergarten (including changing from elementary to middle and middle to high school)?

Response	6	8	10	12	Total	
Never	34.1	28.3	27.3	28.5	29.6	
1 or 2 times	39.4	30.5	25.2	28.4	31.0	
3 or 4 times	16.3	26.1	27.2	24.3	23.4	
5 or 6 times	5.9	8.5	10.5	11.1	8.9	
7 or more times	4.4	6.6	9.8	7.7	7.1	
N of Valid	1856	1842	1767	1628	7093	
N of Miss	440	343	253	142	1178	

Table 243: Has anyone in your family ever had severe alcohol or drug problems?

Response	6	8	10	12	Total
No	68.1	63.3	54.7	53.5	60.1
Yes	31.9	36.7	45.3	46.5	39
N of Valid	1820	1817	1749	1618	7
N of Miss	476	368	271	152	

Response	6	8	10	12	Total	
0	75.3	64.0	51.1	43.1	59.0	
1	12.6	15.5	16.1	16.5	15.1	
2	5.4	7.5	11.5	12.2	9.0	
3-4	3.0	5.2	8.9	9.8	6.6	
5+	3.7	7.8	12.4	18.3	10.3	
N of Valid	1862	1834	1759	1617	7072	
N of Miss	434	351	261	153	1199	

Table 244: About how many adults (over 21) have you known personally who in the past year have: used marijuana, crack, cocaine, or other drugs?

Table 245: About how many adults (over 21) have you known personally who in the past year have: sold or dealt drugs?

Response	6	8	10	12	Total		
0	86.1	74.6	64.7	58.5	71.5		
1	7.3	11.2	13.1	13.0	11.1		
2	2.6	5.2	8.6	10.4	6.6		
3-4	1.8	3.9	5.5	6.4	4.3		
5+	2.2	5.1	8.0	11.7	6.6		
N of Valid	1854	1831	1758	1610	7053		
N of Miss	442	354	262	160	1218		

Table 246: About how many adults (over 21) have you known personally who in the past year have: done other things that could get them in trouble with the police, like stealing, selling stolen goods, mugging or assaulting others, etc.?

Response	6	8	10	12	Total	
0 7	79.2	67.4	60.0	58.9	66.7	
1 1	12.1	14.2	14.5	12.6	13.4	
2	3.8	6.8	9.3	10.1	7.4	
3-4	2.2	4.8	6.0	5.8	4.6	
5+	2.8	6.8	10.2	12.6	7.9	
N of Valid 1	852	1836	1760	1616	7064	
N of Miss	444	349	260	154	1207	

Response	6	8	10	12	Total	
0	59.4	45.9	32.3	26.4	41.6	
1	21.2	18.6	16.9	14.4	17.9	
2	6.9	9.9	12.3	12.5	10.3	
3-4	5.3	8.3	11.3	11.1	8.9	
5+	7.2	17.3	27.2	35.6	21.3	
N of Valid	1842	1837	1755	1612	7046	
N of Miss	454	348	265	158	1225	

Table 247: About how many adults (over 21) have you known personally who in the past year have: gotten drunk or high?

Table 248: How honest were you in filling out this survey?

Response	6	8	10	12	Total
I was very honest	86.4	82.8	81.1	81.5	83.1
I was honest pretty much of the time	11.8	14.3	14.2	15.2	13.8
I was honest some of the time	1.4	2.3	3.3	2.3	2.3
I was honest once in a while	0.4	0.6	1.3	1.0	0.8
l was not honest at all	0.0	0.0	0.0	0.0	0.0
N of Valid	1872	1854	1771	1626	7123
N of Miss	424	331	249	144	1148