APNA



Arkansas Prevention Needs Assessment Student Survey

Region 5 Frequency Distribution Report

Office of Alcohol and Drug Abuse Prevention Division of Behavioral Health Services Arkansas Department of Human Services March 2009

Contents

1	INTRODUCTION	12
2	PERCENTAGE TABLES	17

List of Tables

1	Sex	18
2	Age	18
3	Are you Hispanic or Latino?	18
4	What is your race? Black or African American	19
5	What is your race? Asian	19
6	What is your race? American Indian	19
7	What is your race? Alaska Native	19
8	What is your race? White	20
9	What is your race? Native Hawaiian or Other Pacific Islander	20
10	What is your race? Other	20
11	What is the highest level of schooling completed by your mother or father?	21
12	Think of where you live most of the time. Which of the following people live there with you? Mother	21
13	Think of where you live most of the time. Which of the following people live there with you? Stepmother	21
14	Think of where you live most of the time. Which of the following people live there with you? Foster Mother	22
15	Think of where you live most of the time. Which of the following people live there with you? Grandmother	22
16	Think of where you live most of the time. Which of the following people live there with you? Aunt	22
17	Think of where you live most of the time. Which of the following	22

18	Think of where you live most of the time. Which of the following people live there with you? Stepfather	23	33	I feel safe at my school	27
19	Think of where you live most of the time. Which of the following		34	The school lets my parents know when I have done something well.	27
	people live there with you? Foster Father	23	35	My teachers praise me when I work hard in school	28
20	Think of where you live most of the time. Which of the following people live there with you? Grandfather	23	36	Are your school grades better than the grades of most students in your class?	28
21	Think of where you live most of the time. Which of the following people live there with you? Uncle	23	37	I have lots of chances to be part of class discussions or activities.	28
22	Think of where you live most of the time. Which of the following people live there with you? Other Adults	24	38	Now thinking back over the past year in school, how often did you: enjoy being in school?	29
23	Think of where you live most of the time. Which of the following people live there with you? Brother(s) \dots	24	39	Now thinking back over the past year in school, how often did you: hate being in school?	29
24	Think of where you live most of the time. Which of the following people live there with you? Stepbrother(s) \dots	24	40	Now thinking back over the past year in school, how often did you: try to do your best work in school?	29
25	Think of where you live most of the time. Which of the following people live there with you? Sister(s)	24	41	How often do you feel that the school work you are assigned is meaningful and important?	30
26	Think of where you live most of the time. Which of the following people live there with you? Stepsister(s)	25	42	Putting them all together, what were your grades like last year?	30
27	Think of where you live most of the time. Which of the following people live there with you? Other Children	25	43	How important do you think the things you are learning in school are going to be for your later life?	30
28	In my school, students have lots of chances to help decide things like class activities and rules.	25	44	How interesting are most of your courses to you?	31
29	Teachers ask me to work on special classroom projects	26	45	During the LAST FOUR WEEKS how many whole days of school have you missed because you skipped or 'cut'?	31
30	My teacher(s) notices when I am doing a good job and lets me know about it	26	46	Think of your four best friends (the friends you feel closest to). In the past year (12 months), how many of your best friends have:	
31	There are lots of chances for students in my school to get involved in sports, clubs, and other school activities outside of class	26		participated in clubs, organizations or activities at school?	31
32	There are lots of chances for students in my school to talk with a teacher one-on-one.	27	47	Think of your four best friends (the friends you feel closest to). In the past year (12 months), how many of your best friends have: smoked cigarettes?	32

48	Think of your four best friends (the friends you feel closest to). In the past year (12 months), how many of your best friends have: tried beer, wine or hard liquor (for example, vodka, whiskey, or gin) when their parents didn't know about it?	32	58	Think of your four best friends (the friends you feel closest to). In the past year (12 months), how many of your best friends have: stolen or tried to steal a motor vehicle such as a car or motorcycle?	35
49	Think of your four best friends (the friends you feel closest to). In the past year (12 months), how many of your best friends have:		59	Think of your four best friends (the friends you feel closest to). In the past year (12 months), how many of your best friends have: been arrested?	36
50	made a commitment to stay drug-free?	32	60	Think of your four best friends (the friends you feel closest to). In the past year (12 months), how many of your best friends have:	
50	Think of your four best friends (the friends you feel closest to). In the past year (12 months), how many of your best friends have: used marijuana?	33		dropped out of school?	36
51	Think of your four best friends (the friends you feel closest to). In the past year (12 months), how many of your best friends have:	33	61	Think of your four best friends (the friends you feel closest to). In the past year (12 months), how many of your best friends have: been members of a gang?	36
	tried to do well in school?	33	62	What are the chances you would be seen as cool if you: smoked cigarettes?	37
52	Think of your four best friends (the friends you feel closest to). In the past year (12 months), how many of your best friends have: used LSD, cocaine, amphetamines, or other illegal drugs?	33	63	What are the chances you would be seen as cool if you: worked hard at school?	37
53	Think of your four best friends (the friends you feel closest to). In the past year (12 months), how many of your best friends have: been suspended from school?	34	64	What are the chances you would be seen as cool if you: began drinking alcoholic beverages regularly, that is, at least once or twice a month?	37
54	Think of your four best friends (the friends you feel closest to). In the past year (12 months), how many of your best friends have:		65	What are the chances you would be seen as cool if you: defended someone who was being verbally abused at school?	38
	liked school?	34	66	What are the chances you would be seen as cool if you: smoked marijuana?	38
55	Think of your four best friends (the friends you feel closest to). In the past year (12 months), how many of your best friends have: carried a handgun?	34	67	What are the chances you would be seen as cool if you: carried a handgun?	38
56	Think of your four best friends (the friends you feel closest to). In the past year (12 months), how many of your best friends have: sold illegal drugs?	35	68	What are the chances you would be seen as cool if you: regularly volunteered to do community service?	39
57	Think of your four best friends (the friends you feel closest to). In		69	How old were you when you first: smoked marijuana?	39
	the past year (12 months), how many of your best friends have: regularly attended religious services?	35	70	How old were you when you first: smoked a cigarette, even just a puff?	40

71	How old were you when you first: had more than a sip or two of beer, wine or hard liquor (for example, vodka, whiskey, or gin)? .	40	86	How wrong do you think it is for someone your age to: smoke marijuana?	46
72	How old were you when you first: began drinking alcoholic beverages regularly, that is, at least once or twice a month?	41	87	How wrong do you think it is for someone your age to: use LSD, cocaine, amphetamines or another illegal drug?	47
73	How old were you when you first: used phenoxydine (pox, px, breeze)?	41	88	At school during the past 12 months, did you receive help from the resource teacher, speech therapist or other special education teacher?	47
74	How old were you when you first: got suspended from school? .	42	89	How many times have you done the following things? done what	
75	How old were you when you first: got arrested?	42	03	feels good no matter what.	47
76	How old were you when you first: carried a handgun?	43	90	How many times have you done the following things? done something dangerous because someone dared you to do it	48
77	How old were you when you first: attacked someone with the idea of seriously hurting them?	43	91	How many times have you done the following things? done crazy things even if they are a little dangerous	48
7 8	How old were you when you first: belonged to a gang?	44	92	How many times in the past year (12 months) have you: been suspended from school?	49
79	How wrong do you think it is for someone your age to: take a handgun to school?	44	93	How many times in the past year (12 months) have you: carried a handgun?	49
80	How wrong do you think it is for someone your age to: steal anything worth more than \$5?	44	94	How many times in the past year (12 months) have you: sold illegal drugs?	50
81	How wrong do you think it is for someone your age to: pick a				
	fight with someone?	45	95	How many times in the past year (12 months) have you: stolen or tried to steal a motor vehicle such as a car or motorcycle?	50
82	How wrong do you think it is for someone your age to: attack someone with the idea of seriously hurting them?	45	96	How many times in the past year (12 months) have you: participated in clubs, organizations or activities at school?	51
83	How wrong do you think it is for someone your age to: stay away from school all day when their parents think they are at school?	45	97	How many times in the past year (12 months) have you: been arrested?	51
84	How wrong do you think it is for someone your age to: drink beer, wine or hard liquor (for example, vodka, whiskey, or gin) regularly?	46	98	How many times in the past year (12 months) have you: done extra work on your own for school?	
85	How wrong do you think it is for someone your age to: smoke cigarettes?	46	99	How many times in the past year (12 months) have you: attacked someone with the idea of seriously hurting them?	52

100	How many times in the past year (12 months) have you: been drunk or high at school?	53	113	I ignore rules that get in my way	57
101	How many times in the past year (12 months) have you: volun-		114	I think sometimes it's okay to cheat at school	58
101	teered to do community service?	53	115	It is important to think before you act	58
102	How many times in the past year (12 months) have you: taken a handgun to school?	54	116	Sometimes I think that life is not worth it	58
103	Are you currently on probation, or assigned a probation officer with Juvenile Court?	54	117	At times I think I am no good at all	59
			118	All in all, I am inclined to think that I am a failure	59
	Have you ever belonged to a gang?	54 55	119	In the past year, have you felt depressed or sad MOST days, even if you felt okay sometimes?	59
106	You're looking at CD's in a music store with a friend. You look up and see her slip a CD under her coat. She smiles and says		120	It is all right to beat up people if they start the fight	60
	'Which one do you want? Go ahead, take it while nobody's around.' There is nobody in sight, no employees and no other customers. What would you do now?	55	121	I think it is okay to take something without asking if you can get away with it	60
107	You are visiting another part of town, and you don't know any of the people your age there. You are walking down the street, and some teenager you don't know is walking toward you. He is		122	Sometimes we don't know what we will do as adults, but we may have an idea. Please answer how true these statements may be for you. WHEN I AM AN ADULT I WILL: smoke cigarettes	60
	about your size, and as he is about to pass you, he deliberately bumps into you and you almost lose your balance. What would you say or do?	55	123	Sometimes we don't know what we will do as adults, but we may have an idea. Please answer how true these statements may be for you. WHEN I AM AN ADULT I WILL: drink beer, wine, or	61
108	You are at a party at someone's house, and one of your friends offers you a drink containing alcohol. What would you say or do?	56		liquor	61
109	It's 8:00 on a weeknight and you are about to go over to a friend's home when your mother asks you where you are going.	30	124	Sometimes we don't know what we will do as adults, but we may have an idea. Please answer how true these statements may be for you. WHEN I AM AN ADULT I WILL: smoke marijuana	61
	You say 'Oh, just going to go hang out with some friends.' She says, 'No, you'll just get into trouble if you go out. Stay home	56	125	Sometimes we don't know what we will do as adults, but we may have an idea. Please answer how true these statements may be	
	tonight.' What would you do now?			for you. WHEN I AM AN ADULT I WILL: use LSD, cocaine,	.
110	How often do you attend religious services or activities?	56		amphetamines or another illegal drug.	61
	I do the opposite of what people tell me, just to get them mad.	57	126	How much do you think people risk harming themselves (physically or in other ways) if they: smoked one or more packs of	
112	I like to see how much I can get away with.	57		cigarettes per day?	62

127	How much do you think people risk harming themselves (physically or in other ways) if they: try marijuana once or twice?	62	140	On how many occasions have you sniffed glue, breathed the contents of an aerosol spray can, or inhaled other gases or sprays, in order to get high during the past 30 days?	68
128	How much do you think people risk harming themselves (physi-				
	cally or in other ways) if they: smoke marijuana regularly?	62	141	On how many occasions have you used phenoxydine (pox, px, breeze) in your lifetime?	68
129	How much do you think people risk harming themselves (physically or in other ways) if they: take one or two drinks of an alcoholic beverage (beer, wine, liquor) nearly every day?	63	142	On how many occasions have you used phenoxydine (pox, px, breeze) during the past 30 days?	69
130	How much do you think people risk harming themselves (physically or in other ways) if they: have five or more drinks once or twice each weekend?	63	143	On how many occasions have you used sedatives (tranquilizers, such as Valium or Xanax, barbiturates, or sleeping pills) without a doctor telling you to take them, in your lifetime?	69
131	On how many occasions have you had alcoholic beverages (beer, wine or hard liquor) to drink in your lifetime - more than just a few sips?	63	144	On how many occasions have you used sedatives (tranquilizers, such as Valium or Xanax, barbiturates, or sleeping pills) without a doctor telling you to take them, during the past 30 days?	70
132	On how many occasions have you had beer, wine or hard liquor to drink during the past 30 days?	64	145	On how many occasions have you used Methamphetamines (meth, speed, crank, crystal meth) in your lifetime?	70
133	On how many occasions have you used marijuana (grass, pot) or hashish (hash, hash oil) in your lifetime?	64	146	On how many occasions have you used Methamphetamines (meth, speed, crank, crystal meth) in the past 30 days?	71
134	On how many occasions have you used marijuana (grass, pot) or hashish (hash, hash oil) during the past 30 days?	65	147	On how many occasions have you used stimulants, other than Methamphetamines (such as amphetamines, Ritalin or Dexedrine) without a doctor telling you to take them, in your	
135	On how many occasions have you used LSD or other psychedelics in your lifetime?	65		lifetime?	71
136	On how many occasions have you used LSD or other psychedelics during the past 30 days?	66	148	On how many occasions have you used stimulants, other than Methamphetamines (such as amphetamines, Ritalin or Dexedrine) without a doctor telling you to take them, during	
137	On how many occasions have you used cocaine or crack in your			the past 30 days?	72
	lifetime?	66	149	On how many occasions have you used heroin or other opiates in your lifetime?	72
138	On how many occasions have you used cocaine or crack during				
	the past 30 days?	67	150	On how many occasions have you used heroin or other opiates during the past 30 days?	73
139	On how many occasions have you sniffed glue, breathed the con-		4.54	0.1	
	tents of an aerosol spray can, or inhaled other gases or sprays, in order to get high in your lifetime?	67	151	On how many occasions have you used MDMA ('X', 'E', or ecstasy) in your lifetime?	73
	order to get high in your metallie:	01 1		stasy, in your metime:	13

152	On how many occasions have you used MDMA ('X', 'E', or ecstasy) during the past 30 days?	74	During the last month, about how many marijuana cigarettes, or the equivalent, did you smoke a day, on the average?	79
153	On how many occasions have you taken prescription drugs (such as Valium, Xanax, Ritalin, Adderall, OxyContin, Darvocet, or	164	If you drank alcohol (not just a sip or taste) in the past year, how did you usually get it?	79
	sleeping pills) on your own-that is, without a doctor telling you to take them in your lifetime?	74 165	If you drank alcohol (not just a sip or taste) in the past year, where did you usually drink it?	80
154	On how many occasions have you taken prescription drugs (such as Valium, Xanax, Ritalin, Adderall, OxyContin, Darvocet, or sleeping pills) on your own-that is, without a doctor telling you	166	If you smoked cigarettes (not just a puff or drag) in the past year, how did you usually get them?	81
155	to take them during the past 30 days?	75 167	If you smoked cigarettes (not just a puff or drag) in the past year, where did you usually smoke them?	82
155	medicines such as diet pills (for example, Dietac, Dexatrim or Prolamine), stay-awake pills (for example No-Doz, Vivarin, or Wake), or cough or cold medicines (robos, DXM, etc.) to get		During the past 30 days, how many times did you ride in a car or other vehicle driven by someone who had been drinking alcohol?	82
	high in your lifetime?	75 169	During the past 30 days, how many times did you drive a car or other vehicle when you had been drinking alcohol?	83
156	On how many occasions have you taken non-prescription medicines such as diet pills (for example, Dietac, Dexatrim or Prolamine), stay-awake pills (for example No-Doz, Vivarin, or Wake), or cough or cold medicines (robos, DXM, etc.) to get	170	How wrong would most adults (over 21) in your neighborhood think it is for kids your age: to use marijuana?	83
	high during the past 30 days?	76 171	How wrong would most adults (over 21) in your neighborhood think it is for kids your age: to drink alcohol?	83
L57	On how many occasions have you been drunk or very high from drinking alcoholic beverages during the past 30 days?	76 172	How wrong would most adults (over 21) in your neighborhood think it is for kids your age: to smoke cigarettes?	84
158	Think back over the last two weeks. How many times have you had five or more alcoholic drinks in a row?	77 173	How much do each of the following statements describe your neighborhood? crime and/or drug selling	84
159	Have you ever used smokeless tobacco (chew, snuff, plug, dipping tobacco, or chewing tobacco)?	77 174	How much do each of the following statements describe your neighborhood? fights	84
160	How often have you taken smokeless tobacco during the past 30 days?	77	How much do each of the following statements describe your neighborhood? lots of empty or abandoned buildings	85
	Have you ever smoked cigarettes?	78 176	How much do each of the following statements describe your neighborhood? lots of graffiti	85
162	How frequently have you smoked cigarettes during the past 30 days?	78 177	If I had to move, I would miss the neighborhood I now live in	85

178	My neighbors notice when I am doing a good job and let me know about it	86
179	I like my neighborhood.	86
180	There are lots of adults in my neighborhood I could talk to about something important.	86
181	I'd like to get out of my neighborhood	87
182	There are people in my neighborhood who are proud of me when I do something well	87
183	There are people in my neighborhood who encourage me to do my best	87
184	I feel safe in my neighborhood	88
185	Which of the following activities for people your age are available in your community? sports teams?	88
186	Which of the following activities for people your age are available in your community? scouting?	88
187	Which of the following activities for people your age are available in your community? boys and girls clubs?	89
188	Which of the following activities for people your age are available in your community? 4-H clubs?	89
189	Which of the following activities for people your age are available in your community? service clubs?	89
190	If a kid smoked marijuana in your neighborhood would he or she be caught by the police?	90
191	If a kid drank some beer, wine or hard liquor (for example, vodka, whiskey, or gin) in your neighborhood would he or she be caught by the police?	90
192	If a kid carried a handgun in your neighborhood would he or she be caught by the police?	90

193	If you wanted to get some cigarettes, how easy would it be for you to get some?	91
194	If you wanted to get some beer, wine or hard liquor (for example, vodka, whiskey, or gin), how easy would it be for you to get some?	91
195	If you wanted to get a drug like cocaine, LSD, or amphetamines, how easy would it be for you to get some?	91
196	If you wanted to get a handgun, how easy would it be for you to get one?	92
197	If you wanted to get some marijuana, how easy would it be for you to get some?	92
198	During the past 12 months, have you participated in any alcohol prevention programs or seen any alcohol prevention messages in your school or community? Yes, a school-based program focused on preventing underage drinking and/or drinking and driving	92
199	During the past 12 months, have you participated in any alcohol prevention programs or seen any alcohol prevention messages in your school or community? Yes, a community-based program focused on preventing underage drinking and/or drinking and driving (for example, through your church or temple or through youth groups like Boys and Girls Club or 4-H)	93
200	During the past 12 months, have you participated in any alcohol prevention programs or seen any alcohol prevention messages in your school or community? Yes, a media campaign addressing underage drinking and/or drinking and driving (for example, newspaper ads, posters, pamphlets, radio, TV)	93
201	During the past 12 months, have you participated in any alcohol prevention programs or seen any alcohol prevention messages in your school or community? No	93
202	How wrong do your parents feel it would be for YOU to: drink beer, wine or hard liquor (for example, vodka, whiskey or gin) regularly?	94
203	How wrong do your parents feel it would be for YOU to: smoke cigarettes?	94

204	How wrong do your parents feel it would be for YOU to: smoke marijuana?	94	218	If you drank some beer or wine or liquor (for example, vodka, whiskey, or gin) without your parents' permission, would you be caught by your parents?	99
205	How wrong do your parents feel it would be for YOU to: steal something worth more than \$5?	95	219	My family has clear rules about alcohol and drug use	99
206	How wrong do your parents feel it would be for YOU to: draw graffiti, write things, or draw pictures on buildings or other property (without the owner's permission)?	95	220	If you carried a handgun without your parents' permission, would you be caught by your parents?	100
	city (without the owner's permission):	33	221	If you skipped school would you be caught by your parents? $\ \ .$.	100
207	How wrong do your parents feel it would be for YOU to: pick a fight with someone?	95	222	Do you feel very close to your mother?	100
208	During the past 12 months, have you talked with at least one		223	Do you share your thoughts and feelings with your mother?	101
	of your parents about the dangers of underage drinking and/or drinking and driving? By parents, we mean either your biological parents, adoptive parents, stepparents, or adult guardians -	0.6	224	My parents ask me what I think before most family decisions affecting me are made	101
	whether or not they live with you.	96	225	Do you share your thoughts and feelings with your father?	101
209	Have any of your brothers or sisters ever: drunk beer, wine or hard liquor (for example, vodka, whiskey or gin)?	96	226	Do you enjoy spending time with your mother?	102
210	Have any of your brothers or sisters ever: smoked marijuana?	96	227	Do you enjoy spending time with your father?	102
211	Have any of your brothers or sisters ever: smoked cigarettes?	97	228	If I had a personal problem, I could ask my mom or dad for help.	102
212	Have any of your brothers or sisters ever: taken a handgun to		229	Do you feel very close to your father?	103
212	school?	97	230	My parents give me lots of chances to do fun things with them.	103
213	Have any of your brothers or sisters ever: been suspended or expelled from school?	97	231	My parents ask if I've gotten my homework done	103
214	The rules in my family are clear.	98	232	People in my family have serious arguments	104
215	People in my family often insult or yell at each other	98	233	Would your parents know if you did not come home on time?	104
216	When I am not at home, one of my parents knows where I am and who I am with	98	234	It is important to be honest with your parents, even if they become upset or you get punished.	104
217	We argue about the same things in my family over and over	99	235	My parents notice when I am doing a good job and let me know about it	105

236	How often do your parents tell you they're proud of you for something you've done?	105
237	How many brothers and sisters, including stepbrothers and stepsisters, do you have that are younger than you?	105
238	How many brothers and sisters, including stepbrothers and stepsisters, do you have that are older than you?	106
239	Have you changed homes in the past year (the last 12 months)?	106
240	How many times have you changed homes since kindergarten? .	106
241	Have you changed schools (including changing from elementary to middle and middle to high school) in the past year?	107
242	How many times have you changed schools since kindergarten (including changing from elementary to middle and middle to high school)?	107
243	Has anyone in your family ever had severe alcohol or drug problems?	?107
244	About how many adults (over 21) have you known personally who in the past year have: used marijuana, crack, cocaine, or other drugs?	108
245	About how many adults (over 21) have you known personally who in the past year have: sold or dealt drugs?	108
246	About how many adults (over 21) have you known personally who in the past year have: done other things that could get them in trouble with the police, like stealing, selling stolen goods, mugging or assaulting others, etc.?	108
247	About how many adults (over 21) have you known personally who in the past year have: gotten drunk or high?	109
248	How honest were you in filling out this survey?	100

List of Figures

1	Grade Chart	13
2	Gender Chart	14
3	Age Chart	15
4	Ethnic Origin Chart	16

1 INTRODUCTION

This report was generated from data collected on the 2008 Arkansas Prevention Needs Assessment Student Survey. This report contains basic frequency tables of all data collected and graphs on the selected demographic variables of grade, gender, age and ethnic origin. The graph on ethnic origin is represented as a bar chart rather than as a pie chart. This is because students were allowed to mark more than one response for ethnic origin as opposed to being allowed to mark only one response. The bars represent the percent of students who marked each of the ethnic categories.

Questions regarding the information found in this report can be directed to:

Pride Surveys
160 Vanderbilt Court

Bowling Green, KY 42103 1-800-279-6361 www.pridesurveys.com

Grade Chart

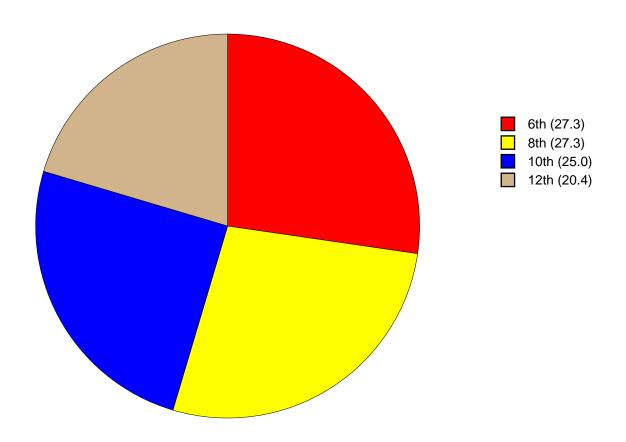


Figure 1: Grade Chart

Gender Chart

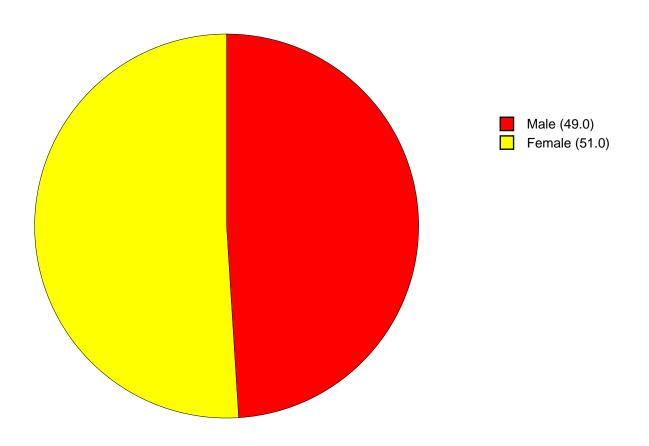


Figure 2: Gender Chart

Age Chart

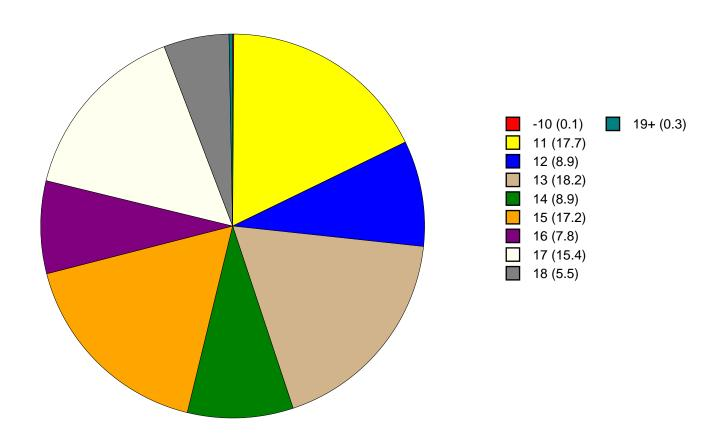


Figure 3: Age Chart

Ethnic Origin Chart

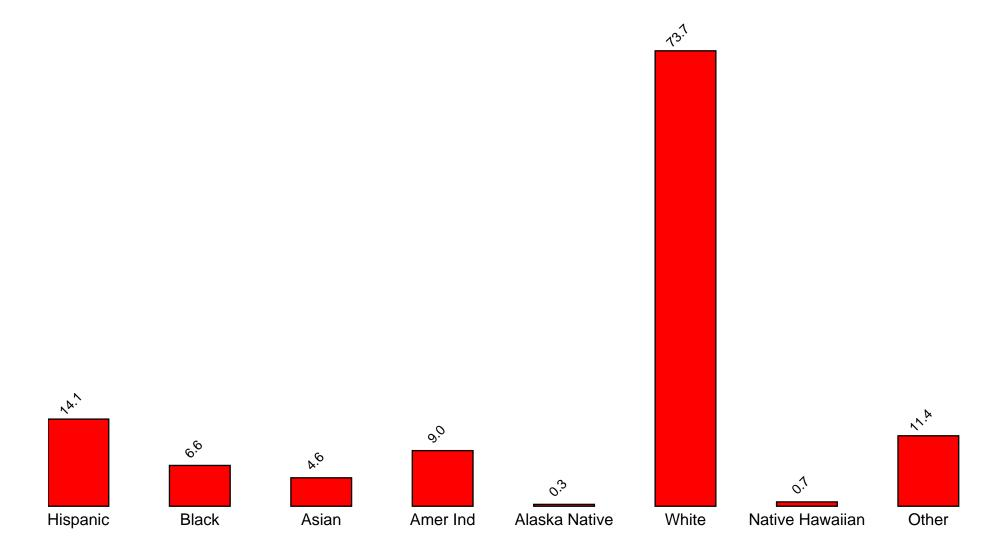


Figure 4: Ethnic Origin Chart

2 PERCENTAGE TABLES

The following tables contain frequency distribution detailing how your students responded to each question on the survey. The tables appear in the same order as the questions on the survey. The tables include breakdowns by grade level as well as overall percentages. The *N* of *Valid* row is a frequency count of the number of valid responses to each question for each grade and overall. The *N* of *Miss* row is a frequency count of the number of invalid(marked more than one response) or missing (i.e. did not respond) responses to each question for each grade and overall.

For the questions that allowed more than one response (i.e. race, live with, etc.) each response becomes a separate table. If a student did not mark the response, that was counted as a NO response, and if they did mark the response, that was counted as a YES response. Since a non response is a valid response for these questions, the *N of Miss* will always be zero for these questions.

Table 1: Sex

Response	6	8	10	12	Total	
Male	48.9	51.3	47.4	47.8	49.0	
Female	51.1	48.7	52.6	52.2	51.0	
N of Valid	2339	2329	2144	1756	8568	
N of Miss	31	42	20	12	105	

Table 2: Age

Response	6	8	10	12	Total	
10 or younger	0.3	0.0	0.0	0.0	0.1	
11	64.6	0.0	0.0	0.0	17.7	
12	32.3	0.2	0.0	0.0	8.9	
13	2.8	64.0	0.0	0.0	18.2	
14	0.0	32.3	0.3	0.0	8.9	
15	0.0	3.1	65.5	0.0	17.2	
16	0.0	0.4	30.3	0.6	7.8	
17	0.0	0.0	3.6	71.2	15.4	
18	0.0	0.0	0.3	26.8	5.5	
19 or older	0.0	0.0	0.0	1.5	0.3	
N of Valid	2362	2359	2155	1762	8638	
N of Miss	8	12	9	6	35	

Table 3: Are you Hispanic or Latino?

Response	6	8	10	12	Total	
No	82.3	85.6	86.8	89.6	85.9	
Yes	17.7	14.4	13.2	10.4	14.1	
N of Valid	2205	2296	2113	1727	8341	
N of Miss	165	75	51	41	332	

Table 4: What is your race? Black or African American

Response	6	8	10	12	Total	
No	93.2	93.2	93.5	93.7	93.4	
Yes	6.8	6.8	6.5	6.3	6.6	
N of Valid	2370	2371	2164	1768	8673	
N of Miss	0	0	0	0	0	

Table 5: What is your race? Asian

Response	6	8	10	12	Total
No	95.9	95.5	95.1	95.0	95.4
Yes	4.1	4.5	4.9	5.0	4.6
N of Valid	2370	2371	2164	1768	8673
N of Miss	0	0	0	0	0

Table 6: What is your race? American Indian

Response	6	8	10	12	Total	
No	87.1	89.8	93.4	94.7	91.0	
Yes	12.9	10.2	6.6	5.3	9.0	
N of Valid	2370	2371	2164	1768	8673	
N of Miss	0	0	0	0	0	

Table 7: What is your race? Alaska Native

Response	6	8	10	12	Total	
No	99.8	99.8	99.8	99.3	99.7	
Yes	0.2	0.2	0.2	0.7	0.3	
N of Valid	2370	2371	2164	1768	8673	
N of Miss	0	0	0	0	0	

Table 8: What is your race? White

Response	6	8	10	12	Total	
No	30.6	27.4	24.4	21.7	26.3	
Yes	69.4	72.6	75.6	78.3	73.7	
N of Valid	2370	2371	2164	1768	8673	
N of Miss	0	0	0	0	0	

Table 9: What is your race? Native Hawaiian or Other Pacific Islander

Response	6	8	10	12	Total	
No	99.6	99.1	99.5	99.0	99.3	
Yes	0.4	0.9	0.5	1.0	0.7	
N of Valid	2370	2371	2164	1768	8673	
N of Miss	0	0	0	0	0	

Table 10: What is your race? Other

Response	6	8	10	12	Total	
No	85.2	87.2	90.7	92.6	88.6	
Yes	14.8	12.8	9.3	7.4	11.4	
N of Valid	2370	2371	2164	1768	8673	
N of Miss	0	0	0	0	0	

Table 11: What is the highest level of schooling completed by your mother or father?

Response	6	8	10	12	Total	
Completed grade school or less	2.8	3.3	2.9	2.8	2.9	
Some high school	5.9	7.2	10.6	11.3	8.5	
Completed high school	14.1	18.0	21.1	25.3	19.2	
Some college	12.2	16.5	19.5	19.6	16.7	
Completed college	19.9	22.0	23.4	25.0	22.4	
Graduate or professional school after col-	7.3	8.3	8.7	8.7	8.2	
lege						
Don't know	36.5	23.5	12.9	6.1	20.7	
Does not apply	1.4	1.3	1.1	1.3	1.3	
N of Valid	2273	2306	2132	1742	8453	
N of Miss	97	65	32	26	220	

Table 12: Think of where you live most of the time. Which of the following people live there with you? Mother

Response	6	8	10	12	Total	
No	11.8	14.9	14.8	17.3	14.5	
Yes	88.2	85.1	85.2	82.7	85.5	
N of Valid	2370	2371	2164	1768	8673	
N of Miss	0	0	0	0	0	

Table 13: Think of where you live most of the time. Which of the following people live there with you? Stepmother

Response	6	8	10	12	Total
No	94.9	92.7	93.8	94.4	93.9
Yes	5.1	7.3	6.2	5.6	6.1
N of Valid	2370	2371	2164	1768	8673
N of Miss	0	0	0	0	0

Table 14: Think of where you live most of the time. Which of the following people live there with you? Foster Mother

Response	6	8	10	12	Total
No	99.5	99.6	99.6	99.5	99.5
Yes	0.5	0.4	0.4	0.5	
N of Valid	2370	2371	2164	1768	
N of Miss	0	0	0	0	

Table 15: Think of where you live most of the time. Which of the following people live there with you? Grandmother

Response	6	8	10	12	Total	
No	87.0	89.8	92.4	92.3	90.2	
Yes	13.0	10.2	7.6	7.7	9.8	
N of Valid	2370	2371	2164	1768	8673	
N of Miss	0	0	0	0	0	

Table 16: Think of where you live most of the time. Which of the following people live there with you? Aunt

Response	6	8	10	12	Total		
No	95.2	96.0	97.2	97.8	96.5		
Yes	4.8	4.0	2.8	2.2	3.5		
N of Valid	2370	2371	2164	1768	8673		
N of Miss	0	0	0	0	0		

Table 17: Think of where you live most of the time. Which of the following people live there with you? Father

Response	6	8	10	12	Total	
No	37.1	40.6	39.3	39.9	39.2	
Yes	62.9	59.4	60.7	60.1	60.8	
N of Valid	2370	2371	2164	1768	8673	
N of Miss	0	0	0	0	0	

Table 18: Think of where you live most of the time. Which of the following people live there with you? Stepfather

Response	6	8	10	12	Total
No	84.9	83.0	83.8	84.7	84.1
Yes	15.1	17.0	16.2	15.3	15.9
N of Valid	2370	2371	2164	1768	8673
N of Miss	0	0	0	0	0

Table 19: Think of where you live most of the time. Which of the following people live there with you? Foster Father

Response	6	8	10	12	Total	
No	99.7	99.5	99.6	99.6	99.6	
Yes	0.3	0.5	0.4	0.4	0.4	
N of Valid	2370	2371	2164	1768	8673	
N of Miss	0	0	0	0	0	

Table 20: Think of where you live most of the time. Which of the following people live there with you? Grandfather

Response	6	8	10	12	Total	
No	91.7	93.9	95.6	96.1	94.2	
Yes	8.3	6.1	4.4	3.9	5.8	
N of Valid	2370	2371	2164	1768	8673	
N of Miss	0	0	0	0	0	

Table 21: Think of where you live most of the time. Which of the following people live there with you? Uncle

Response	6	8	10	12	Total	
No	94.6	96.6	97.0	97.1	96.3	
Yes	5.4	3.4	3.0	2.9	3.7	
N of Valid	2370	2371	2164	1768	8673	
N of Miss	0	0	0	0	0	

Table 22: Think of where you live most of the time. Which of the following people live there with you? Other Adults

Response	6	8	10	12	Total
No	97.6	97.3	98.1	97.1	97.5
Yes	2.4	2.7	1.9	2.9	2.5
N of Valid	2370	2371	2164	1768	8673
N of Miss	0	0	0	0	0

Table 23: Think of where you live most of the time. Which of the following people live there with you? Brother(s)

Response	6	8	10	12	Total	
No	50.6	52.9	54.1	61.5	54.3	
Yes	49.4	47.1	45.9	38.5	45.7	
N of Valid	2370	2371	2164	1768	8673	
N of Miss	0	0	0	0	0	

Table 24: Think of where you live most of the time. Which of the following people live there with you? Stepbrother(s)

Response	6	8	10	12	Total	
No	94.6	94.5	96.1	96.9	95.4	
Yes	5.4	5.5	3.9	3.1	4.6	
N of Valid	2370	2371	2164	1768	8673	
N of Miss	0	0	0	0	0	

Table 25: Think of where you live most of the time. Which of the following people live there with you? Sister(s)

Response	6	8	10	12	Total	
No	51.8	52.8	58.0	64.1	56.1	
Yes	48.2	47.2	42.0	35.9	43.9	
N of Valid	2370	2371	2164	1768	8673	
N of Miss	0	0	0	0	0	

Table 26: Think of where you live most of the time. Which of the following people live there with you? Stepsister(s)

Response	6	8	10	12	Total
No	95.8	95.4	96.1	96.7	96.0
Yes	4.2	4.6	3.9	3.3	4.0
N of Valid	2370	2371	2164	1768	8673
N of Miss	0	0	0	0	0

Table 27: Think of where you live most of the time. Which of the following people live there with you? Other Children

Response	6	8	10	12	Total
No	94.8	95.1	94.9	94.7	94.9
Yes	5.2	4.9	5.1	5.3	5.1
N of Valid	2370	2371	2164	1768	8673
N of Miss	0	0	0	0	0

Table 28: In my school, students have lots of chances to help decide things like class activities and rules.

Response	6	8	10	12	Total	
NO!	17.8	13.1	9.9	16.4	14.2	
no	36.7	35.1	31.5	33.6	34.3	
yes	37.2	43.0	47.1	36.4	41.1	
YES!	8.3	8.7	11.5	13.6	10.3	
N of Valid	2306	2347	2146	1760	8559	
N of Miss	64	24	18	8	114	

Table 29: Teachers ask me to work on special classroom projects.

Response	6	8	10	12	Total
NO!	11.7	10.8	8.7	8.9	10.1
no	36.3	43.7	46.8	37.5	41.2
yes	40.1	37.7	39.1	45.4	40.3
YES!	11.9	7.7	5.4	8.2	8.4
N of Valid	2326	2342	2143	1761	8572
N of Miss	44	29	21	7	101

Table 30: My teacher(s) notices when I am doing a good job and lets me know about it.

Response	6	8	10	12	Total	
NO!	4.9	6.0	5.5	5.5	5.4	
no	13.6	19.4	21.5	21.5	18.8	
yes	47.9	50.4	55.6	55.8	52.1	
YES!	33.6	24.3	17.4	17.3	23.7	
N of Valid	2345	2349	2135	1761	8590	
N of Miss	25	22	29	7	83	

Table 31: There are lots of chances for students in my school to get involved in sports, clubs, and other school activities outside of class.

Response	6	8	10	12	Total	
NO!	5.6	1.5	1.3	1.2	2.5	
no	14.7	5.8	4.2	4.0	7.4	
yes	38.8	35.8	35.1	34.9	36.2	
YES!	40.9	56.9	59.5	59.9	53.8	
N of Valid	2336	2360	2144	1762	8602	
N of Miss	34	11	20	6	71	

Table 32: There are lots of chances for students in my school to talk with a teacher one-on-one.

Response	6	8	10	12	Total		
NO!	2.9	4.2	3.7	3.4	3.6		
no	13.1	17.9	17.7	16.9	16.4		
yes	47.3	50.7	55.2	51.6	51.1		
YES!	36.7	27.3	23.3	28.2	29.0		
N of Valid	2323	2360	2137	1761	8581		
N of Miss	47	11	27	7	92		

Table 33: I feel safe at my school.

Response	6	8	10	12	Total
NO!	4.4	5.3	5.1	4.8	4.9
no	8.5	11.9	9.4	7.5	9.5
yes	35.3	49.3	60.1	57.1	49.8
YES!	51.8	33.5	25.4	30.7	35.9
N of Valid	2334	2350	2141	1752	8577
N of Miss	36	21	23	16	96

Table 34: The school lets my parents know when I have done something well.

Response	6	8	10	12	Total	
NO!	10.0	15.6	15.4	19.9	14.9	
no	27.4	40.5	48.5	47.9	40.5	
yes	40.0	34.3	28.8	25.5	32.6	
YES!	22.6	9.6	7.3	6.7	11.9	
N of Valid	2319	2344	2128	1755	8546	
N of Miss	51	27	36	13	127	

Table 35: My teachers praise me when I work hard in school.

Response	6	8	10	12	Total
NO!	11.3	11.8	10.4	10.8	11.1
no 2	28.8	36.9	40.0	36.6	35.4
yes 4	41.9	40.5	42.4	43.5	42.0
YES! 1	18.0	10.9	7.2	9.1	11.5
N of Valid 2	2305	2340	2127	1756	8528
N of Miss	65	31	37	12	145

Table 36: Are your school grades better than the grades of most students in your class?

Response	6	8	10	12	Total	
NO!	9.6	9.0	8.2	6.1	8.3	
no 3	1.3	32.1	30.8	26.7	30.4	
yes 4	1.1	42.6	46.2	49.4	44.5	
YES! 1	8.0	16.3	14.9	17.8	16.7	
N of Valid 22	284	2340	2129	1756	8509	
N of Miss	86	31	35	12	164	

Table 37: I have lots of chances to be part of class discussions or activities.

Response	6	8	10	12	Total	
NO!	3.8	3.3	2.3	2.6	3.1	
no	15.3	14.6	13.1	13.1	14.1	
yes	49.5	55.6	64.1	60.6	57.1	
YES!	31.5	26.5	20.5	23.7	25.8	
N of Valid	2325	2332	2137	1758	8552	
N of Miss	45	39	27	10	121	

Table 38: Now thinking back over the past year in school, how often did you: enjoy being in school?

Response	6	8	10	12	Total	
Never	8.6	8.4	6.5	7.9	7.9	
Seldom	7.5	10.1	11.9	13.4	10.5	
Sometimes	35.7	37.4	36.7	37.3	36.7	
Often	24.8	27.3	31.0	30.1	28.1	
Almost always	23.5	16.8	13.9	11.3	16.7	
N of Valid	2322	2348	2143	1758	8571	
N of Miss	48	23	21	10	102	

Table 39: Now thinking back over the past year in school, how often did you: hate being in school?

Response	6	8	10	12	Total	
Never	21.6	10.7	5.7	4.9	11.2	
Seldom	25.2	28.3	30.0	28.2	27.9	
Sometimes	30.1	33.8	37.0	36.9	34.2	
Often	12.1	15.7	17.2	19.4	15.9	
Almost always	11.0	11.5	10.0	10.6	10.8	
N of Valid	2300	2343	2140	1753	8536	
N of Miss	70	28	24	15	137	

Table 40: Now thinking back over the past year in school, how often did you: try to do your best work in school?

Response	6	8	10	12	Total	
Never	0.6	1.1	0.7	1.3	0.9	
Seldom	1.2	2.1	3.8	4.5	2.8	
Sometimes	7.1	12.1	17.5	17.7	13.2	
Often	20.9	31.1	36.2	39.0	31.3	
Almost always	70.1	53.6	41.8	37.6	51.8	
N of Valid	2308	2340	2139	1749	8536	
N of Miss	62	31	25	19	137	

Table 41: How often do you feel that the school work you are assigned is meaningful and important?

Response	6	8	10	12	Total	
Never	5.7	6.5	5.3	7.1	6.1	
Seldom	7.8	14.9	20.3	23.4	16.1	
Sometimes	23.1	31.0	36.4	36.7	31.3	
Often	30.9	31.2	27.3	24.8	28.8	
Almost always	32.5	16.4	10.7	8.1	17.7	
N of Valid	2320	2341	2132	1753	8546	
N of Miss	50	30	32	15	127	

Table 42: Putting them all together, what were your grades like last year?

Response	6	8	10	12	Total	
Mostly F's	1.6	2.1	1.8	0.2	1.5	
Mostly D's	3.2	4.5	4.9	3.5	4.0	
Mostly C's	15.0	18.3	23.8	22.2	19.6	
Mostly B's	38.0	36.9	36.2	42.3	38.1	
Mostly A's	42.2	38.3	33.3	31.8	36.7	
N of Valid	2245	2278	2115	1744	8382	
N of Miss	125	93	49	24	291	

Table 43: How important do you think the things you are learning in school are going to be for your later life?

Response	6	8	10	12	Total	
Very important 5	6.1	36.8	25.7	19.2	35.7	
Quite important 2	5.0	30.0	28.5	26.1	27.4	
Fairly important 1:	3.1	22.7	29.1	33.6	23.9	
Slightly important	4.1	8.3	14.0	17.3	10.4	
Not at all important	1.7	2.2	2.8	3.8	2.5	
N of Valid 23	341	2356	2136	1754	8587	
N of Miss	29	15	28	14	86	

Table 44: How interesting are most of your courses to you?

Response	6	8	10	12	Total
Very interesting and stimulating	18.6	10.2	6.8	7.3	11.0
Quite interesting	34.5	28.8	24.8	25.5	28.6
Fairly interesting	30.6	36.6	41.8	40.3	37.0
Slightly dull	10.5	16.9	20.0	18.9	16.4
Very dull	5.8	7.6	6.6	8.1	7.0
N of Valid	2290	2339	2132	1759	8520
N of Miss	80	32	32	9	153

Table 45: During the LAST FOUR WEEKS how many whole days of school have you missed because you skipped or 'cut'?

Response	8	10	12	Total
None 75.5	76.1	79.5	70.6	75.7
1 11.3	10.3	9.1	12.1	10.6
2 5.0	5.2	4.7	6.4	5.3
3.7	3.7	3.0	4.0	3.6
4-5 3.1	2.9	1.9	4.5	3.0
6-10 1.2	1.3	1.1	1.5	1.3
11 or more 0.4	0.6	0.7	0.9	0.6
N of Valid 2308	2317	2119	1747	8491
N of Miss 62	54	45	21	182

Table 46: Think of your four best friends (the friends you feel closest to). In the past year (12 months), how many of your best friends have: participated in clubs, organizations or activities at school?

Response	6	8	10	12	Total	
0	18.0	10.3	7.9	8.1	11.3	
1	15.9	10.0	9.4	8.3	11.1	
2	18.3	16.5	16.7	16.0	16.9	
3	17.6	15.1	15.5	15.4	15.9	
4	30.2	48.0	50.5	52.2	44.7	
N of Valid	2290	2322	2124	1749	8485	
N of Miss	80	49	40	19	188	

Table 47: Think of your four best friends (the friends you feel closest to). In the past year (12 months), how many of your best friends have: smoked cigarettes?

Response	6	8	10	12	Total		
0	89.4	70.0	55.0	42.3	65.9		
1	5.9	14.0	16.6	19.6	13.6		
2	2.7	6.6	11.6	13.8	8.3		
3	0.9	3.4	6.8	8.6	4.7		
4	1.1	5.9	9.9	15.6	7.6		
N of Valid	2303	2326	2117	1747	8493		
N of Miss	67	45	47	21	180		

Table 48: Think of your four best friends (the friends you feel closest to). In the past year (12 months), how many of your best friends have: tried beer, wine or hard liquor (for example, vodka, whiskey, or gin) when their parents didn't know about it?

Response	6	8	10	12	Total	
0	83.7	56.1	31.9	21.9	50.5	
1	9.4	16.8	18.3	13.4	14.4	
2	3.7	8.9	14.8	15.3	10.3	
3	1.5	7.0	11.6	13.8	8.0	
4	1.7	11.3	23.4	35.7	16.7	
N of Valid	2305	2327	2119	1750	8501	
N of Miss	65	44	45	18	172	

Table 49: Think of your four best friends (the friends you feel closest to). In the past year (12 months), how many of your best friends have: made a commitment to stay drug-free?

Response	6	8	10	12	Total	
0	10.8	19.0	26.6	32.1	21.4	
1	7.0	9.8	14.7	16.3	11.6	
2	7.1	8.6	12.5	13.1	10.1	
3	8.1	11.9	10.6	10.9	10.3	
4	67.1	50.6	35.5	27.6	46.6	
N of Valid	2292	2315	2117	1741	8465	
N of Miss	78	56	47	27	208	

Table 50: Think of your four best friends (the friends you feel closest to). In the past year (12 months), how many of your best friends have: used marijuana?

Response	6	8	10	12	Total
0	95.4	76.9	59.2	47.3	71.3
1	2.6	9.4	13.5	17.8	10.3
2	0.8	5.0	9.1	11.9	6.3
3	0.6	3.4	7.1	8.4	4.6
4	0.7	5.3	11.1	14.7	7.4
N of Valid	2292	2320	2109	1750	8471
N of Miss	78	51	55	18	202

Table 51: Think of your four best friends (the friends you feel closest to). In the past year (12 months), how many of your best friends have: tried to do well in school?

Response	6	8	10	12	Total	
0	2.7	4.3	2.7	4.5	3.5	
1	5.4	6.5	6.6	5.5	6.0	
2	7.5	12.3	12.9	14.9	11.7	
3	17.1	18.7	22.7	21.3	19.8	
4	67.3	58.2	55.1	53.9	59.0	
N of Valid	2300	2323	2114	1747	8484	
N of Miss	70	48	50	21	189	

Table 52: Think of your four best friends (the friends you feel closest to). In the past year (12 months), how many of your best friends have: used LSD, cocaine, amphetamines, or other illegal drugs?

Response	6	8	10	12	Total
0	96.4	86.5	81.5	77.2	86.0
1	2.7	7.2	8.8	10.9	7.1
2	0.4	2.8	3.7	4.5	2.7
3	0.1	1.5	2.5	3.0	1.7
4	0.3	2.1	3.5	4.5	2.4
N of Valid	2310	2323	2119	1750	8502
N of Miss	60	48	45	18	171

Table 53: Think of your four best friends (the friends you feel closest to). In the past year (12 months), how many of your best friends have: been suspended from school?

Response	6	8	10	12	Total		
0	69.9	57.7	66.1	74.6	66.6		
1	18.1	19.5	15.7	13.7	17.0		
2	6.9	10.5	9.1	6.2	8.3		
3	2.1	4.7	3.5	2.1	3.2		
4	3.0	7.5	5.6	3.4	4.9		
N of Valid	2296	2316	2117	1748	8477		
N of Miss	74	55	47	20	196		

Table 54: Think of your four best friends (the friends you feel closest to). In the past year (12 months), how many of your best friends have: liked school?

Response	6	8	10	12	Total	
0	18.2	25.6	22.3	25.4	22.7	
1	12.5	12.4	13.0	12.4	12.6	
2	18.0	18.7	24.1	25.6	21.3	
3	20.1	18.7	18.9	17.5	18.9	
4	31.2	24.5	21.7	19.1	24.5	
N of Valid	2292	2316	2118	1750	8476	
N of Miss	78	55	46	18	197	

Table 55: Think of your four best friends (the friends you feel closest to). In the past year (12 months), how many of your best friends have: carried a handgun?

Response 6	8	10	12	Total
0 93.8	90.4	91.2	89.4	91.3
1 3.0	4.7	4.3	5.2	4.3
2 1.2	1.8	1.8	1.9	1.7
3 0.7	1.4	0.9	1.2	1.0
4 1.2	1.8	1.7	2.3	1.7
N of Valid 2307	2325	2122	1751	8505
N of Miss 63	46	42	17	168

Table 56: Think of your four best friends (the friends you feel closest to). In the past year (12 months), how many of your best friends have: sold illegal drugs?

Response	6	8	10	12	Total
0	97.7	91.2	82.8	77.5	88.0
1	1.6	4.4	8.0	11.0	į
2	0.2	1.8	4.4	5.0	
3	0.1	1.0	1.8	1.9	
4	0.3	1.6	2.9	4.6	
N of Valid	2295	2318	2113	1747	
N of Miss	75	53	51	21	

Table 57: Think of your four best friends (the friends you feel closest to). In the past year (12 months), how many of your best friends have: regularly attended religious services?

Response	6	8	10	12	Total	
0	22.0	17.1	15.6	18.6	18.3	
1	11.5	13.6	16.1	19.6	14.9	
2	13.9	18.3	21.0	24.0	19.0	
3	18.1	18.4	21.2	17.0	18.7	
4	34.5	32.6	26.1	20.8	29.0	
N of Valid	2221	2300	2120	1751	8392	
N of Miss	149	71	44	17	281	

Table 58: Think of your four best friends (the friends you feel closest to). In the past year (12 months), how many of your best friends have: stolen or tried to steal a motor vehicle such as a car or motorcycle?

Response	6	8	10	12	Total
0	94.8	92.3	91.3	93.7	93.0
1	3.3	4.0	5.6	3.5	4.1
2	0.9	1.4	1.4	1.4	1.3
3	0.4	0.8	0.6	0.6	0.
4	0.6	1.5	1.1	0.9	
N of Valid	2308	2328	2123	1752	
N of Miss	62	43	41	16	

Table 59: Think of your four best friends (the friends you feel closest to). In the past year (12 months), how many of your best friends have: been arrested?

Response	6	8	10	12	Total		
0	90.5	79.9	74.1	73.1	79.9		
1	6.6	10.1	13.4	14.7	10.9		
2	1.9	4.6	5.9	7.6	4.8		
3	0.3	1.7	3.1	1.7	1.7		
4	0.7	3.7	3.5	2.9	2.6		
N of Valid	2305	2323	2121	1747	8496		
N of Miss	65	48	43	21	177		

Table 60: Think of your four best friends (the friends you feel closest to). In the past year (12 months), how many of your best friends have: dropped out of school?

Response	6	8	10	12	Total	
0	93.9	92.7	87.9	83.2	89.9	
1	4.1	4.6	8.0	11.2	6.7	
2	1.3	1.2	2.3	3.4	1.9	
3	0.2	0.7	0.9	0.9	0.7	
4	0.5	0.8	0.8	1.3	0.8	
N of Valid	2309	2325	2124	1749	8507	
N of Miss	61	46	40	19	166	

Table 61: Think of your four best friends (the friends you feel closest to). In the past year (12 months), how many of your best friends have: been members of a gang?

Response	6	8	10	12	Total
0	85.5	79.8	84.7	90.8	84.8
1	7.2	8.6	6.4	3.5	
2	2.6	3.6	3.3	2.3	
3	1.3	1.8	1.7	0.7	
4	3.4	6.3	3.8	2.7	
N of Valid	2308	2323	2122	1752	
N of Miss	62	48	42	16	

Table 62: What are the chances you would be seen as cool if you: smoked cigarettes?

Response	6	8	10	12	Total
No or very little chance	86.0	71.8	62.5	59.6	70.8
Little chance	8.0	14.1	20.7	21.5	15.6
Some chance	2.7	8.1	11.2	11.8	8.2
Pretty good chance	1.4	3.4	3.7	3.9	3.1
Very good chance	1.8	2.6	1.9	3.3	2.4
N of Valid	2296	2319	2117	1756	8488
N of Miss	74	52	47	12	185

Table 63: What are the chances you would be seen as cool if you: worked hard at school?

Response	6	8	10	12	Total	
No or very little chance	7.8	13.1	10.9	14.4	11.4	
Little chance	8.0	13.8	18.9	18.6	14.5	
Some chance	14.0	23.4	28.9	29.3	23.4	
Pretty good chance	21.5	22.8	23.6	21.1	22.3	
Very good chance	48.7	26.8	17.6	16.6	28.3	
N of Valid	2300	2316	2106	1749	8471	
N of Miss	70	55	58	19	202	

Table 64: What are the chances you would be seen as cool if you: began drinking alcoholic beverages regularly, that is, at least once or twice a month?

Response	6	8	10	12	Total	
No or very little chance	86.1	62.4	39.8	33.7	57.3	
Little chance	7.2	16.4	20.1	16.8	14.9	
Some chance	3.2	10.4	19.5	20.4	12.8	
Pretty good chance	1.6	6.8	14.4	17.5	9.5	
Very good chance	1.9	4.0	6.2	11.6	5.5	
N of Valid	2304	2317	2112	1756	8489	
N of Miss	66	54	52	12	184	

Table 65: What are the chances you would be seen as cool if you: defended someone who was being verbally abused at school?

Response	6	8	10	12	Total	
No or very little chance	18.1	14.3	10.7	11.5	13.8	
Little chance	8.2	12.7	13.8	13.7	12.0	
Some chance	14.2	19.8	25.6	28.9	21.6	
Pretty good chance	20.8	24.7	26.2	27.2	24.5	
Very good chance	38.6	28.5	23.7	18.8	28.0	
N of Valid	2276	2318	2114	1755	8463	
N of Miss	94	53	50	13	210	

Table 66: What are the chances you would be seen as cool if you: smoked marijuana?

Response	6	8	10	12	Total	
No or very little chance	92.5	75.4	58.7	51.9	71.0	
Little chance	3.4	8.8	15.5	16.6	10.6	
Some chance	1.5	7.0	11.4	15.5	8.3	
Pretty good chance	0.7	3.8	8.4	7.8	4.9	
Very good chance	1.9	5.1	6.0	8.2	5.1	
N of Valid	2299	2315	2104	1750	8468	
N of Miss	71	56	60	18	205	

Table 67: What are the chances you would be seen as cool if you: carried a handgun?

Response	6	8	10	12	Total	
No or very little chance	86.7	79.0	79.0	78.9	81.1	
Little chance	5.8	9.5	11.0	10.9	9.1	
Some chance	3.2	5.3	4.9	4.9	4.5	
Pretty good chance	2.0	2.9	2.7	2.1	2.4	
Very good chance	2.4	3.5	2.4	3.2	2.8	
N of Valid	2294	2314	2104	1750	8462	
N of Miss	76	57	60	18	211	

Table 68: What are the chances you would be seen as cool if you: regularly volunteered to do community service?

Response	6	8	10	12	Total
No or very little chance	24.1	32.1	28.5	28.1	28.2
Little chance	13.4	21.4	24.2	21.4	19.9
Some chance	17.9	20.5	23.6	26.6	21.8
Pretty good chance	17.0	13.4	13.7	14.2	14.6
Very good chance	27.7	12.6	10.0	9.7	15.4
N of Valid	2291	2312	2111	1755	8469
N of Miss	79	59	53	13	204

Table 69: How old were you when you first: smoked marijuana?

Response	6	8	10	12	Total
Never	98.8	88.9	76.1	63.2	83.2
10 or younger	0.6	2.0	1.5	1.5	1.4
11	0.4	1.7	1.6	1.0	1.2
12	0.1	2.8	2.6	2.6	2.0
13	0.0	3.9	4.6	4.3	3.1
14	0.0	0.6	6.4	4.8	2.8
15	0.0	0.1	5.8	7.4	3.0
16	0.0	0.0	1.1	10.1	2.3
17 or older	0.0	0.0	0.3	5.1	1.1
N of Valid	2344	2345	2128	1755	8572
N of Miss	26	26	36	13	101

Table 70: How old were you when you first: smoked a cigarette, even just a puff?

Response	6	8	10	12	Total
Never	88.3	70.3	57.7	45.1	66.9
10 or younger	7.5	12.9	14.2	12.2	11.6
11	3.6	4.3	4.4	4.1	4.1
12	0.5	5.1	5.7	4.7	3.9
13	0.1	5.9	6.8	5.8	4.5
14	0.0	1.2	5.7	6.8	3.1
15	0.0	0.1	4.5	7.1	2.6
16	0.0	0.0	8.0	8.7	2.0
17 or older	0.0	0.1	0.3	5.5	1.3
N of Valid	2337	2337	2123	1753	8550
N of Miss	33	34	41	15	12

Table 71: How old were you when you first: had more than a sip or two of beer, wine or hard liquor (for example, vodka, whiskey, or gin)?

Response	6	8	10	12	Total		
Never	78.2	54.9	37.1	25.1	50.7		
10 or younger	13.5	14.4	10.8	9.3	12.2		
11	7.0	7.2	4.7	2.9	5.6		
12	1.3	8.9	6.9	6.0	5.7		
13	0.0	11.9	11.0	7.5	7.6		
14	0.0	2.4	14.6	10.1	6.4		
15	0.0	0.1	12.2	14.7	6.1		
16	0.0	0.0	2.4	16.6	4.0		
17 or older	0.0	0.1	0.4	7.9	1.7		
N of Valid	2332	2339	2127	1754	8552		
N of Miss	38	32	37	14	121		

Table 72: How old were you when you first: began drinking alcoholic beverages regularly, that is, at least once or twice a month?

Response	6	8	10	12	Total
Never	97.9	88.1	75.4	60.8	82.0
10 or younger	1.0	1.4	0.9	0.5	1.0
11	0.8	1.7	0.6	0.4	0.9
12	0.3	3.2	1.5	1.4	1.6
13	0.0	4.1	2.5	2.5	2.3
14	0.0	1.1	6.7	4.3	2.8
15	0.0	0.2	9.9	7.9	4.1
16	0.0	0.0	2.1	12.9	3.2
17 or older	0.0	0.1	0.5	9.3	2.1
N of Valid	2342	2349	2128	1756	8575
N of Miss	28	22	36	12	98

Table 73: How old were you when you first: used phenoxydine (pox, px, breeze)?

Response	6	8	10	12	Total
Never	100.0	100.0	100.0	100.0	100.0
10 or younger	0.0	0.0	0.0	0.0	0.0
11	0.0	0.0	0.0	0.0	0.0
12	0.0	0.0	0.0	0.0	0.0
13	0.0	0.0	0.0	0.0	0.0
14	0.0	0.0	0.0	0.0	0.0
15	0.0	0.0	0.0	0.0	0.0
16	0.0	0.0	0.0	0.0	0.0
17 or older	0.0	0.0	0.0	0.0	0.0
N of Valid	2274	2326	2125	1752	8477
N of Miss	96	45	39	16	196

Table 74: How old were you when you first: got suspended from school?

Response	6	8	10	12	Total
Never	89.5	79.6	78.1	79.6	81.9
10 or younger	6.8	6.8	4.1	3.5	5.4
11	3.0	2.8	2.0	1.7	2.4
12	0.7	4.6	2.8	2.5	2.6
13	0.0	4.9	3.6	2.7	2.8
14	0.0	1.2	5.5	2.9	2.3
15	0.0	0.1	2.8	2.7	1.3
16	0.0	0.0	1.0	3.3	0.9
17 or older	0.0	0.0	0.1	1.1	0.2
N of Valid	2338	2335	2126	1752	8551
N of Miss	32	36	38	16	122

Table 75: How old were you when you first: got arrested?

Response	6	8	10	12	Total
Never	98.0	92.3	89.4	85.6	91.7
10 or younger	1.0	1.0	0.7	0.2	0.8
11	0.8	1.4	0.5	0.2	0.8
12	0.2	1.8	0.8	0.7	0.9
13	0.0	2.3	2.3	0.8	1.4
14	0.0	1.0	2.8	1.8	1.4
15	0.0	0.2	2.4	3.4	1.4
16	0.0	0.0	1.0	3.5	1.0
17 or older	0.0	0.0	0.1	3.7	8.0
N of Valid	2333	2340	2126	1750	8549
N of Miss	37	31	38	18	124

Table 76: How old were you when you first: carried a handgun?

Response	6	8	10	12	Total
Never	95.6	93.4	93.8	93.4	94.1
10 or younger	2.1	2.3	1.2	1.1	1.7
11	1.7	1.2	0.8	0.3	1.1
12	0.6	1.0	0.6	0.7	0.7
13	0.0	1.4	0.8	0.9	0.7
14	0.0	0.5	1.1	0.6	0.6
15	0.0	0.1	1.3	0.9	0.5
16	0.0	0.0	0.4	1.2	0.4
17 or older	0.0	0.0	0.0	1.0	0.2
N of Valid	2326	2343	2121	1752	8542
N of Miss	44	28	43	16	131

Table 77: How old were you when you first: attacked someone with the idea of seriously hurting them?

Response	6	8	10	12	Total
Never	85.5	79.6	80.5	81.1	81.7
10 or younger	7.4	6.1	4.5	3.6	5.5
11	5.4	3.0	1.6	0.9	2.9
12	1.7	4.1	2.8	1.4	2.6
13	0.0	5.0	2.5	2.2	2.4
14	0.0	1.7	3.8	2.5	1.9
15	0.0	0.4	3.1	3.5	1.6
16	0.0	0.0	1.2	2.7	0.9
17 or older	0.0	0.0	0.1	2.0	0.5
N of Valid	2331	2343	2128	1755	8557
N of Miss	39	28	36	13	116

Table 78: How old were you when you first: belonged to a gang?

Response	6	8	10	12	Total
Never	95.5	92.3	93.1	95.6	94.1
10 or younger	1.5	1.2	0.6	8.0	1.0
11	2.1	1.1	0.2	0.2	1.0
12	0.8	1.6	0.5	0.6	0.9
13	0.2	2.7	2.0	0.4	1.3
14	0.0	1.0	1.4	0.6	0.7
15	0.0	0.1	1.5	0.5	0.5
16	0.0	0.0	0.7	0.7	0.3
17 or older	0.0	0.0	0.1	0.5	0.1
N of Valid	2337	2339	2125	1757	8558
N of Miss	33	32	39	11	11

Table 79: How wrong do you think it is for someone your age to: take a handgun to school?

Response	6	8	10	12	Total
Very wrong	93.4	86.7	88.0	91.0	89.7
Wrong	5.0	9.8	9.4	5.9	7.6
A little bit wrong	1.2	2.2	2.1	1.8	1.8
Not wrong at all	0.4	1.3	0.6	1.3	0.9
N of Valid	2347	2346	2133	1757	8583
N of Miss	23	25	31	11	90

Table 80: How wrong do you think it is for someone your age to: steal anything worth more than \$5?

Response	6	8	10	12	Total	
Very wrong	69.1	57.5	53.1	63.5	60.8	
Wrong	25.0	29.8	32.8	26.8	28.6	
A little bit wrong	4.8	10.7	12.2	8.1	8.9	
Not wrong at all	1.1	2.0	1.9	1.5	1.6	
N of Valid	2338	2340	2129	1755	8562	
N of Miss	32	31	35	13	111	

Table 81: How wrong do you think it is for someone your age to: pick a fight with someone?

Response	6	8	10	12	Total
Very wrong	56.1	37.9	30.9	38.5	41.2
Wrong	29.8	31.9	37.9	34.0	33.3
A little bit wrong	11.5	23.1	24.6	22.4	20.2
Not wrong at all	2.7	7.1	6.6	5.0	5.3
N of Valid	2329	2328	2129	1749	8535
N of Miss	41	43	35	19	138

Table 82: How wrong do you think it is for someone your age to: attack someone with the idea of seriously hurting them?

Response	6	8	10	12	Total	
Very wrong	81.5	67.4	62.1	64.3	69.3	
Wrong	13.6	20.5	24.2	22.2	19.9	
A little bit wrong	3.2	7.6	10.9	10.3	7.8	
Not wrong at all	1.7	4.5	2.8	3.2	3.1	
N of Valid	2341	2341	2130	1754	8566	
N of Miss	29	30	34	14	107	

Table 83: How wrong do you think it is for someone your age to: stay away from school all day when their parents think they are at school?

Response	6	8	10	12	Total	
Very wrong	82.7	61.0	45.6	39.7	58.7	
Wrong	12.3	24.7	31.5	32.2	24.5	
A little bit wrong	3.7	10.6	17.8	22.3	12.9	
Not wrong at all	1.3	3.7	5.1	5.9	3.8	
N of Valid	2341	2339	2131	1757	8568	
N of Miss	29	32	33	11	105	

Table 84: How wrong do you think it is for someone your age to: drink beer, wine or hard liquor (for example, vodka, whiskey, or gin) regularly?

Response	6	8	10	12	Total	
Very wrong 88	88.3	65.3	43.9	35.6	60.1	
Wrong	7.4	17.2	23.0	21.5	16.9	
A little bit wrong	3.6	10.8	22.6	27.1	15.1	
Not wrong at all	0.7	6.7	10.5	15.8	7.9	
N of Valid 23	334	2344	2131	1755	8564	
N of Miss	36	27	33	13	109	

Table 85: How wrong do you think it is for someone your age to: smoke cigarettes?

Response	6	8	10	12	Total		
Very wrong	89.5	70.4	54.6	39.9	65.5		
Wrong	7.8	16.1	21.3	22.9	16.5		
A little bit wrong	1.8	8.3	14.5	19.1	10.3		
Not wrong at all	0.9	5.2	9.5	18.1	7.7		
N of Valid	2339	2337	2127	1753	8556		
N of Miss	31	34	37	15	117		

Table 86: How wrong do you think it is for someone your age to: smoke marijuana?

Response	6	8	10	12	Total	
Very wrong	96.1	81.8	64.2	55.8	76.0	
Wrong	2.7	8.7	15.9	17.2	10.6	
A little bit wrong	0.6	4.9	9.9	12.0	6.4	
Not wrong at all	0.6	4.6	9.9	15.0	7.0	
N of Valid	2341	2333	2131	1754	8559	
N of Miss	29	38	33	14	114	

Table 87: How wrong do you think it is for someone your age to: use LSD, cocaine, amphetamines or another illegal drug?

Response	6	8	10	12	Total
Very wrong	97.6	92.6	87.2	85.0	91.1
Wrong	1.7	4.4	7.6	8.1	5.2
A little bit wrong	0.3	1.7	2.9	3.5	2.0
Not wrong at all	0.4	1.2	2.3	3.3	1.7
N of Valid	2335	2336	2131	1755	8557
N of Miss	35	35	33	13	116

Table 88: At school during the past 12 months, did you receive help from the resource teacher, speech therapist or other special education teacher?

Response	6	8	10	12	Total	
No	79.7	87.3	90.6	90.4	86.8	
Yes	20.3	12.7	9.4	9.6	13.2	
N of Valid	2079	2063	1975	1620	7737	
N of Miss	291	308	189	148	936	

Table 89: How many times have you done the following things? done what feels good no matter what.

Response	6	8	10	12	Total	
Never	44.1	32.4	26.4	21.0	31.7	
I've done it, but not in the past year	16.8	17.2	14.0	10.3	14.9	
Less than once a month	6.2	9.6	13.0	13.6	10.4	
About once a month	4.9	8.6	11.6	12.4	9.2	
2 or 3 times a month	7.4	10.2	12.8	15.3	11.1	
Once a week or more	20.6	22.0	22.2	27.4	22.8	
N of Valid	2257	2292	2111	1744	8404	
N of Miss	113	79	53	24	269	

Table 90: How many times have you done the following things? done something dangerous because someone dared you to do it.

Response	6	8	10	12	Total	
Never	68.2	49.1	41.3	38.6	50.2	
I've done it, but not in the past year	18.6	24.8	25.7	24.1	23.2	
Less than once a month	5.0	9.0	14.9	15.7	10.7	
About once a month	2.6	5.8	8.1	9.2	6.2	
2 or 3 times a month	2.8	4.9	5.7	7.3	5.0	
Once a week or more	2.8	6.4	4.4	5.2	4.7	
N of Valid	2327	2322	2126	1747	8522	
N of Miss	43	49	38	21	151	

Table 91: How many times have you done the following things? done crazy things even if they are a little dangerous.

Response	6	8	10	12	Total	
Never	56.5	34.4	25.6	23.0	35.9	
I've done it, but not in the past year	22.3	23.2	21.4	21.3	22.1	
Less than once a month	6.0	12.5	15.8	17.3	12.6	
About once a month	4.2	7.8	12.5	12.9	9.0	
2 or 3 times a month	3.6	7.9	11.3	12.8	8.6	
Once a week or more	7.3	14.2	13.4	12.7	11.8	
N of Valid	2325	2322	2128	1748	8523	
N of Miss	45	49	36	20	150	

Table 92: How many times in the past year (12 months) have you: been suspended from school?

Response	6	8	10	12	Total
Never	92.9	85.9	88.8	93.2	90.0
1 to 2 times	5.7	10.4	9.2	5.9	7.9
3 to 5 times	0.8	1.9	1.3	0.6	1.
6 to 9 times	0.2	1.1	0.4	0.2	(
10 to 19 times	0.3	0.4	0.1	0.1	
20 to 29 times	0.0	0.1	0.0	0.1	
30 to 39 times	0.0	0.0	0.0	0.0	
40+ times	0.1	0.2	0.1	0.1	
N of Valid	2345	2336	2131	1755	
N of Miss	25	35	33	13	

Table 93: How many times in the past year (12 months) have you: carried a handgun?

Response	6	8	10	12	Total
Never 95	5.8	93.9	94.4	94.3	94.6
1 to 2 times	2.4	2.9	2.2	1.6	2.3
3 to 5 times	1.2	0.9	0.9	1.4	1.1
6 to 9 times	0.3	0.5	0.6	0.5	0.5
10 to 19 times	0.1	0.6	0.7	0.6	0.5
20 to 29 times	0.1	0.2	0.1	0.3	0.2
30 to 39 times	0.0	0.1	0.1	0.2	0.1
40+ times	0.1	0.8	0.9	1.1	0.7
N of Valid 23	345	2333	2131	1755	8564
N of Miss	25	38	33	13	109

Table 94: How many times in the past year (12 months) have you: sold illegal drugs?

Response	6	8	10	12	Total
Never	99.7	97.7	93.4	91.3	95.9
1 to 2 times	0.3	0.9	2.6	2.5	1.5
3 to 5 times	0.0	0.5	1.0	1.3	0.6
6 to 9 times	0.0	0.3	1.0	1.0	0.5
10 to 19 times	0.0	0.0	0.3	1.2	0.3
20 to 29 times	0.0	0.1	0.4	0.7	0.3
30 to 39 times	0.0	0.0	0.1	0.2	0.1
40+ times	0.0	0.4	1.1	1.8	0.8
N of Valid	2320	2313	2112	1744	8489
N of Miss	50	58	52	24	184

Table 95: How many times in the past year (12 months) have you: stolen or tried to steal a motor vehicle such as a car or motorcycle?

Response	6	8	10	12	Total
Never	98.5	97.7	97.2	98.3	97.9
1 to 2 times	1.2	1.5	1.6	0.7	1.3
3 to 5 times	0.1	0.2	0.3	0.4	0.2
6 to 9 times	0.0	0.3	0.4	0.2	0.2
10 to 19 times	0.0	0.2	0.1	0.2	0.1
20 to 29 times	0.0	0.0	0.0	0.0	0.0
30 to 39 times	0.0	0.0	0.0	0.0	0.0
40+ times	0.1	0.1	0.3	0.1	0.2
N of Valid	2340	2327	2125	1751	8543
N of Miss	30	44	39	17	130

Table 96: How many times in the past year (12 months) have you: participated in clubs, organizations or activities at school?

Response	6	8	10	12	Total	
Never 2	28.1	20.3	16.9	14.7	20.4	
1 to 2 times	27.2	21.5	16.8	13.6	20.3	
3 to 5 times	15.9	15.7	12.2	11.3	14.0	
6 to 9 times	8.8	7.9	9.0	9.7	8.8	
10 to 19 times	5.3	7.4	9.6	10.8	8.1	
20 to 29 times	3.1	4.3	7.0	8.2	5.4	
30 to 39 times	1.9	2.5	3.1	3.9	2.8	
40+ times	9.7	20.5	25.3	27.8	20.3	
N of Valid 2	2320	2329	2124	1749	8522	
N of Miss	50	42	40	19	151	

Table 97: How many times in the past year (12 months) have you: been arrested?

Response	6	8	10	12	Total
Never	98.2	93.4	92.0	91.1	93.9
1 to 2 times	1.5	4.8	6.1	7.8	4.8
3 to 5 times	0.2	1.0	0.9	0.6	0.7
6 to 9 times	0.1	0.3	0.5	0.3	0.3
10 to 19 times	0.0	0.3	0.3	0.1	0.2
20 to 29 times	0.0	0.0	0.0	0.1	0.0
30 to 39 times	0.0	0.0	0.0	0.0	0.0
40+ times	0.0	0.1	0.1	0.1	0.1
N of Valid	2328	2325	2125	1749	8527
N of Miss	42	46	39	19	146

Table 98: How many times in the past year (12 months) have you: done extra work on your own for school?

Response	6	8	10	12	Total	
Never	28.3	32.4	26.8	27.5	28.9	
1 to 2 times	29.3	25.0	23.6	18.0	24.4	
3 to 5 times	16.1	14.1	14.9	13.9	14.8	
6 to 9 times	7.8	9.7	11.6	12.0	10.1	
10 to 19 times	6.3	8.6	9.3	12.0	8.8	
20 to 29 times	2.7	2.9	5.9	6.3	4.3	
30 to 39 times	1.8	1.9	2.6	2.2	2.1	
40+ times	7.7	5.3	5.4	8.2	6.6	
N of Valid	2309	2321	2123	1752	8505	
N of Miss	61	50	41	16	168	

Table 99: How many times in the past year (12 months) have you: attacked someone with the idea of seriously hurting them?

Response	6	8	10	12	Total
Never	86.1	81.7	85.3	87.2	84.9
1 to 2 times	8.5	11.4	9.0	7.8	9.3
3 to 5 times	2.8	3.4	2.9	2.6	3.0
6 to 9 times	1.2	1.4	1.0	0.9	1.1
10 to 19 times	0.6	0.8	0.8	0.7	0.7
20 to 29 times	0.2	0.2	0.2	0.2	0.2
30 to 39 times	0.1	0.2	0.1	0.2	0.2
40+ times	0.5	0.9	0.6	0.3	0.6
N of Valid	2336	2323	2128	1749	8536
N of Miss	34	48	36	19	137

Table 100: How many times in the past year (12 months) have you: been drunk or high at school?

Response	6	8	10	12	Total
Never	97.8	91.0	86.7	80.9	89.7
1 to 2 times	1.8	5.0	6.1	7.6	4.9
3 to 5 times	0.3	1.3	2.3	3.0	1.6
6 to 9 times	0.1	1.0	1.5	2.0	1.1
10 to 19 times	0.0	0.5	1.2	1.7	0.
20 to 29 times	0.0	0.2	0.8	1.0	0.
30 to 39 times	0.0	0.0	0.2	0.5	0
40+ times	0.1	0.9	1.3	3.4	
N of Valid	2335	2325	2123	1754	
N of Miss	35	46	41	14	

Table 101: How many times in the past year (12 months) have you: volunteered to do community service?

Response	6	8	10	12	Total	
Never	52.7	60.6	50.1	39.9	51.6	
1 to 2 times	22.3	18.3	19.8	16.6	19.4	
3 to 5 times	9.5	7.4	11.2	14.1	10.3	
6 to 9 times	5.4	5.8	7.0	8.3	6.5	
10 to 19 times	4.0	3.4	5.4	8.9	5.2	
20 to 29 times	1.5	1.9	2.7	5.4	2.7	
30 to 39 times	1.1	0.8	0.9	1.6	1.1	
40+ times	3.5	1.8	2.7	5.1	3.2	
N of Valid	2314	2325	2122	1755	8516	
N of Miss	56	46	42	13	157	

Table 102: How many times in the past year (12 months) have you: taken a handgun to school?

Response	6	8	10	12	Total
Never	99.8	99.3	99.1	98.8	99.3
1 to 2 times	0.2	0.3	0.3	0.7	0
3 to 5 times	0.0	0.1	0.2	0.1	
6 to 9 times	0.0	0.1	0.0	0.0	
10 to 19 times	0.0	0.0	0.0	0.2	
20 to 29 times	0.0	0.0	0.0	0.0	
30 to 39 times	0.0	0.0	0.0	0.1	
40+ times	0.0	0.1	0.2	0.1	
N of Valid	2339	2327	2126	1755	
N of Miss	31	44	38	13	

Table 103: Are you currently on probation, or assigned a probation officer with Juvenile Court?

Response	6	8	10	12	Total	
No	98.4	95.2	95.7	95.9	96.3	
Yes	1.6	4.8	4.3	4.1	3.7	
N of Valid	2315	2323	2125	1749	8512	
N of Miss	55	48	39	19	161	

Table 104: Have you ever belonged to a gang?

Response	6	8	10	12	Total	
No	92.0	87.5	89.8	93.2	90.5	
No, but would like to	1.2	2.5	1.5	1.7	1.7	
Yes, in the past	4.4	5.6	5.0	2.7	4.5	
Yes, belong now	1.9	3.7	3.5	2.3	2.9	
Yes, but would like to get out	0.6	0.7	0.2	0.1	0.4	
N of Valid	2330	2328	2125	1753	8536	
N of Miss	40	43	39	15	137	

Table 105: If you have ever belonged to a gang, did that gang have a name?

Response	6	8	10	12	Total
No	7.4	5.4	5.6	7.9	6.5
Yes	5.5	9.8	8.3	5.1	7.3
I have never belonged to a gang	87.1	84.8	86.1	87.0	86.2
N of Valid	2318	2310	2099	1721	8448
N of Miss	52	61	65	47	2

Table 106: You're looking at CD's in a music store with a friend. You look up and see her slip a CD under her coat. She smiles and says 'Which one do you want? Go ahead, take it while nobody's around.' There is nobody in sight, no employees and no other customers. What would you do now?

Response	6	8	10	12	Total
Ignore her	12.9	16.2	20.2	23.3	17.8
Grab a CD and leave the store	2.8	8.3	10.5	8.7	7.4
Tell her to put the CD back	64.0	45.4	34.2	34.1	45.4
Act like it is a joke, and ask her to put	20.2	30.1	35.1	33.8	29.4
the CD back					
N of Valid	2317	2292	2112	1749	8470
N of Miss	53	79	52	19	203

Table 107: You are visiting another part of town, and you don't know any of the people your age there. You are walking down the street, and some teenager you don't know is walking toward you. He is about your size, and as he is about to pass you, he deliberately bumps into you and you almost lose your balance. What would you say or do?

Response	6	8	10	12	Total	
Push the person back	11.1	17.1	14.6	14.1	14.2	
Say 'Excuse me' and keep on walking	56.0	43.6	49.0	51.0	49.9	
Say 'Watch where you are going' and	27.0	28.7	25.0	23.9	26.3	
keep on walking						
Swear at the person and walk away	5.8	10.6	11.4	11.0	9.6	
N of Valid	2305	2281	2098	1743	8427	
N of Miss	65	90	66	25	246	

Table 108: You are at a party at someone's house, and one of your friends offers you a drink containing alcohol. What would you say or do?

Response	6	8	10	12	Total
Drink it	5.0	21.6	35.7	45.0	25.4
Tell your friend, 'No thanks, I don't drink'	49.0	37.4	28.0	22.2	35.1
and suggest that you and your friend go					
and do something else					
Just say, 'No thanks' and walk away	26.8	28.8	27.8	27.3	27.7
Make up a good excuse, tell your friend	19.3	12.3	8.5	5.5	11.8
you had something else to do, and leave					
N of Valid	2302	2285	2107	1745	8439
N of Miss	68	86	57	23	234

Table 109: It's 8:00 on a weeknight and you are about to go over to a friend's home when your mother asks you where you are going. You say 'Oh, just going to go hang out with some friends.' She says, 'No, you'll just get into trouble if you go out. Stay home tonight.' What would you do now?

Response	6	8	10	12	Total	
Leave the house anyway	3.8	7.9	6.6	6.5	6.2	
Explain what you are going to do with	56.4	64.2	71.5	74.9	66.1	
your friends, tell her when you will get						
home, and ask if you can go out						
Not say anything and start watching TV	34.4	19.0	11.6	9.2	19.3	
Get into an argument with her	5.4	8.9	10.3	9.3	8.4	
N of Valid	2288	2270	2103	1745	8406	
N of Miss	82	101	61	23	267	

Table 110: How often do you attend religious services or activities?

Response	6	8	10	12	Total	
Never	16.0	11.7	12.7	15.8	14.0	
Rarely	19.9	20.8	22.7	26.4	22.2	
1-2 Times a Month	12.5	14.5	13.1	15.4	13.8	
About Once a Week or More	51.7	53.0	51.5	42.4	50.1	
N of Valid	2260	2283	2111	1747	8401	
N of Miss	110	88	53	21	272	

Table 111: I do the opposite of what people tell me, just to get them mad.

Response	6	8	10	12	Total
Very False	53.9	39.2	37.5	40.3	43.0
Somewhat False	24.5	31.0	30.7	31.4	29.2
Somewhat True	18.0	25.6	29.2	25.5	24.4
Very True	3.6	4.2	2.6	2.9	3.4
N of Valid	2281	2272	2108	1746	8407
N of Miss	89	99	56	22	266

Table 112: I like to see how much I can get away with.

Response	6	8	10	12	Total	
Very False	58.5	39.9	34.3	33.9	42.3	
Somewhat False	22.2	26.4	26.7	26.8	25.4	
Somewhat True	14.8	26.0	31.1	30.5	25.2	
Very True	4.5	7.6	7.9	8.8	7.1	
N of Valid	2280	2278	2108	1747	8413	
N of Miss	90	93	56	21	260	

Table 113: I ignore rules that get in my way.

Response	6	8	10	12	Total	
Very False	63.9	44.0	37.4	35.4	45.9	
Somewhat False	21.9	28.6	30.6	31.8	27.9	
Somewhat True	11.2	21.4	26.9	27.4	21.3	
Very True	2.9	5.9	5.1	5.4	4.8	
N of Valid	2249	2239	2100	1725	8313	
N of Miss	121	132	64	43	360	

Table 114: I think sometimes it's okay to cheat at school.

Response	6	8	10	12	Total	
NO!	69.3	38.0	21.7	17.7	38.3	
no	22.3	35.9	36.9	34.0	32.1	
yes	7.3	21.4	36.0	39.6	25.0	
YES!	1.0	4.8	5.4	8.7	4.7	
N of Valid	2295	2274	2106	1742	8417	
N of Miss	75	97	58	26	256	

Table 115: It is important to think before you act.

Response	6	8	10	12	Total	
NO!	2.0	2.5	1.3	1.2	1.8	
no	4.1	6.7	4.3	2.7	4.6	
yes	25.3	39.0	42.8	40.6	36.5	
YES!	68.7	51.7	51.7	55.5	57.1	
N of Valid	2284	2265	2106	1737	8392	
N of Miss	86	106	58	31	281	

Table 116: Sometimes I think that life is not worth it.

Response	6	8	10	12	Total	
NO!	53.7	44.6	42.0	44.9	46.4	
no	21.4	24.2	25.1	27.7	24.4	
yes	17.9	20.1	24.6	19.5	20.5	
YES!	7.0	11.1	8.3	8.0	8.6	
N of Valid	2239	2249	2103	1735	8326	
N of Miss	131	122	61	33	347	

Table 117: At times I think I am no good at all.

Response	6	8	10	12	Total	
NO!	32.7	29.4	27.6	31.2	30.2	
no	25.2	26.8	28.3	28.6	27.1	
yes	29.1	30.4	32.5	30.7	30.7	
YES!	12.9	13.4	11.5	9.5	12.0	
N of Valid	2258	2249	2097	1735	8339	
N of Miss	112	122	67	33	334	

Table 118: All in all, I am inclined to think that I am a failure.

Response	6	8	10	12	Total
NO!	54.1	46.5	43.9	48.9	48.4
no	27.9	32.6	35.2	33.4	32.2
yes	12.7	13.6	15.3	12.8	13.6
YES!	5.3	7.3	5.6	4.9	5.8
N of Valid	2235	2246	2089	1731	83
N of Miss	135	125	75	37	37

Table 119: In the past year, have you felt depressed or sad MOST days, even if you felt okay sometimes?

Response	6	8	10	12	Total	
NO!	28.1	30.1	27.1	28.7	28.5	
no	24.6	24.4	27.8	29.7	26.4	
yes	30.8	27.2	27.6	27.9	28.4	
YES!	16.4	18.3	17.5	13.8	16.7	
N of Valid	2257	2252	2104	1740	8353	
N of Miss	113	119	60	28	320	

Table 120: It is all right to beat up people if they start the fight.

Response	6	8	10	12	Total	
NO!	52.8	31.4	26.3	28.4	35.3	
no	20.8	22.9	24.5	21.5	22.5	
yes	14.9	24.5	27.7	27.3	23.3	
YES!	11.5	21.1	21.6	22.7	18.9	
N of Valid	2277	2258	2102	1737	8374	
N of Miss	93	113	62	31	299	

Table 121: I think it is okay to take something without asking if you can get away with it.

Response	6	8	10	12	Total	
NO!	78.3	59.3	54.3	58.3	63.0	
no	17.6	30.3	36.7	34.1	29.3	
yes	2.9	7.8	6.9	6.0	5.9	
YES!	1.1	2.6	2.1	1.6	1.9	
N of Valid	2272	2254	2105	1739	8370	
N of Miss	98	117	59	29	303	

Table 122: Sometimes we don't know what we will do as adults, but we may have an idea. Please answer how true these statements may be for you. WHEN I AM AN ADULT I WILL: smoke cigarettes.

Response	6	8	10	12	Total	
NO!	85.2	75.9	70.8	66.5	75.2	
no	11.3	15.9	18.7	19.0	16.0	
yes	2.7	6.0	7.9	10.4	6.5	
YES!	8.0	2.2	2.6	4.1	2.3	
N of Valid	2281	2244	2094	1741	8360	
N of Miss	89	127	70	27	313	

Table 123: Sometimes we don't know what we will do as adults, but we may have an idea. Please answer how true these statements may be for you. WHEN I AM AN ADULT I WILL: drink beer, wine, or liquor.

Response	6	8	10	12	Total
NO!	68.3	41.6	30.3	23.7	42.3
no	15.9	22.4	19.7	15.5	18.5
yes	13.3	28.3	37.1	42.5	29.4
YES!	2.5	7.7	12.8	18.4	9.8
N of Valid	2278	2240	2097	1736	8351
N of Miss	92	131	67	32	322

Table 124: Sometimes we don't know what we will do as adults, but we may have an idea. Please answer how true these statements may be for you. WHEN I AM AN ADULT I WILL: smoke marijuana.

Response	6	8	10	12	Total	
NO!	93.2	81.6	74.2	69.8	80.5	
no	5.8	11.9	15.5	16.5	12.1	
yes	0.7	4.4	7.0	8.4	4.9	
YES!	0.4	2.1	3.3	5.3	2.6	
N of Valid	2274	2239	2094	1738	8345	
N of Miss	96	132	70	30	328	

Table 125: Sometimes we don't know what we will do as adults, but we may have an idea. Please answer how true these statements may be for you. WHEN I AM AN ADULT I WILL: use LSD, cocaine, amphetamines or another illegal drug.

Response	6	8	10	12	Total	
NO!	95.1	91.0	89.1	89.2	91.3	
no	4.4	8.1	9.0	8.8	7.5	
yes	0.3	0.5	1.4	1.5	0.9	
YES!	0.3	0.4	0.5	0.6	0.4	
N of Valid 2	277	2245	2098	1736	8356	
N of Miss	93	126	66	32	317	

Table 126: How much do you think people risk harming themselves (physically or in other ways) if they: smoked one or more packs of cigarettes per day?

Response	6	8	10	12	Total	
No risk	10.8	5.8	3.1	3.5	6.0	
Slight risk	6.4	6.8	6.3	6.8	6.6	
Moderate risk	17.1	20.3	20.8	19.4	19.4	
Great risk	65.7	67.0	69.8	70.3	68.0	
N of Valid	2263	2250	2101	1738	8352	
N of Miss	107	121	63	30	321	

Table 127: How much do you think people risk harming themselves (physically or in other ways) if they: try marijuana once or twice?

Response	6	8	10	12	Total	
No risk	12.3	12.9	18.9	27.1	17.2	
Slight risk	16.7	21.3	29.8	30.8	24.2	
Moderate risk	29.0	26.3	22.3	19.2	24.6	
Great risk	42.0	39.5	29.0	22.9	34.1	
N of Valid	2250	2233	2091	1735	8309	
N of Miss	120	138	73	33	364	

Table 128: How much do you think people risk harming themselves (physically or in other ways) if they: smoke marijuana regularly?

Response	6	8	10	12	Total	
No risk	11.0	7.7	7.5	10.7	9.2	
Slight risk	3.3	6.3	10.6	14.8	8.3	
Moderate risk	10.1	12.2	19.7	23.0	15.7	
Great risk	75.7	73.9	62.3	51.5	66.7	
N of Valid	2214	2180	2054	1708	8156	
N of Miss	156	191	110	60	517	

Table 129: How much do you think people risk harming themselves (physically or in other ways) if they: take one or two drinks of an alcoholic beverage (beer, wine, liquor) nearly every day?

Response	6	8	10	12	Total	
No risk	13.6	11.7	9.6	11.5	11.6	
Slight risk	18.1	24.8	26.8	25.3	23.6	
Moderate risk	27.6	30.0	32.8	31.8	30.4	
Great risk	40.8	33.5	30.8	31.4	34.4	
N of Valid	2249	2232	2088	1737	8306	
N of Miss	121	139	76	31	367	

Table 130: How much do you think people risk harming themselves (physically or in other ways) if they: have five or more drinks once or twice each weekend?

Response	6	8	10	12	Total	
No risk	12.5	8.8	6.6	8.2	9.1	
Slight risk	9.8	13.3	16.1	17.6	14.0	
Moderate risk	21.9	26.2	29.6	32.1	27.1	
Great risk	55.7	51.8	47.7	42.1	49.8	
N of Valid	2255	2236	2095	1736	8322	
N of Miss	115	135	69	32	351	

Table 131: On how many occasions have you had alcoholic beverages (beer, wine or hard liquor) to drink in your lifetime - more than just a few sips?

Response	6	8	10	12	Total		
0	80.1	60.8	40.6	27.9	54.2		
1-2	12.3	16.9	15.6	12.5	14.4		
3-5	4.0	8.9	12.2	13.1	9.3		
6-9	1.8	4.2	8.4	8.5	5.5		
10-19	0.8	3.4	9.3	10.4	5.6		
20-39	0.4	2.1	5.8	8.1	3.8		
40+	0.5	3.6	8.0	19.4	7.2		
N of Valid	2277	2237	2092	1736	8342		
N of Miss	93	134	72	32	331		

Table 132: On how many occasions have you had beer, wine or hard liquor to drink during the past 30 days?

Response	6	8	10	12	Total
0	96.1	86.0	71.9	59.7	79.8
1-2	3.2	8.0	15.5	18.1	10.7
3-5	0.4	2.9	6.0	9.9	4.5
6-9	0.1	1.7	3.0	5.8	2.5
10-19	0.1	0.9	2.0	3.2	1.4
20-39	0.0	0.2	0.6	1.3	0.5
40+	0.0	0.3	1.0	1.9	0.7
N of Valid	2271	2233	2089	1730	8323
N of Miss	99	138	75	38	350

Table 133: On how many occasions have you used marijuana (grass, pot) or hashish (hash, hash oil) in your lifetime?

Response	6	8	10	12	Total
0 98	.2	88.9	77.2	64.9	83.6
1-2	.1	4.2	6.0	8.3	4.7
3-5 0	.3	1.6	3.5	5.9	2.6
6-9 0	.1	1.4	2.6	3.5	1.8
10-19 0	.2	1.2	2.3	3.4	1.7
20-39 0	.0	0.9	1.9	2.8	1.3
40+ 0	.1	1.7	6.3	11.2	4.4
N of Valid 227	70 2	2233	2087	1727	8317
N of Miss	00	138	77	41	356

Table 134: On how many occasions have you used marijuana (grass, pot) or hashish (hash, hash oil) during the past 30 days?

Response	6	8	10	12	Total
0	99.6	95.4	89.3	85.0	92.8
1-2	0.2	2.1	3.6	4.5	2.5
3-5	0.1	0.9	2.2	2.9	1.
6-9	0.1	0.5	1.1	1.6	0
10-19	0.0	0.4	1.5	1.6	
20-39	0.0	0.3	0.7	1.7	
40+	0.0	0.4	1.5	2.8	
N of Valid	2268	2234	2092	1733	I
N of Miss	102	137	72	35	

Table 135: On how many occasions have you used LSD or other psychedelics in your lifetime?

Response	6	8	10	12	Total
0	99.6	99.1	96.7	94.5	97.7
1-2	0.2	0.5	1.7	2.4	1.1
3-5	0.0	0.2	0.7	1.3	0.5
6-9	0.0	0.1	0.3	0.9	0.3
10-19	0.0	0.0	0.2	0.3	0.1
20-39	0.0	0.0	0.2	0.3	0.1
40+	0.0	0.0	0.1	0.3	0.1
N of Valid	2264	2229	2092	1735	8320
N of Miss	106	142	72	33	353

Table 136: On how many occasions have you used LSD or other psychedelics during the past 30 days?

Response	6	8	10	12	Total
0	99.9	99.7	98.7	98.8	99.3
1-2	0.0	0.2	1.0	0.9	0.5
3-5	0.0	0.0	0.2	0.2	(
6-9	0.1	0.1	0.0	0.0	
10-19	0.0	0.0	0.0	0.0	
20-39	0.0	0.0	0.0	0.0	
40+	0.0	0.0	0.1	0.1	
N of Valid	2260	2228	2093	1737	
N of Miss	110	143	71	31	

Table 137: On how many occasions have you used cocaine or crack in your lifetime?

Response	6	8	10	12	Total
0	99.5	98.1	97.3	95.4	97.7
1-2	0.4	1.4	1.7	2.2	1.4
3-5	0.0	0.2	0.4	0.8	0.3
6-9	0.0	0.2	0.3	0.6	0.3
10-19	0.0	0.0	0.2	0.3	0.1
20-39	0.0	0.0	0.0	0.4	0.1
40+	0.0	0.0	0.1	0.3	0.1
N of Valid	2268	2229	2094	1738	8329
N of Miss	102	142	70	30	344

Table 138: On how many occasions have you used cocaine or crack during the past 30 days?

Response	6	8	10	12	Total
0	99.8	99.2	99.4	99.3	99.4
1-2	0.2	0.6	0.6	0.5	0.5
3-5	0.0	0.0	0.0	0.0	0.0
6-9	0.0	0.1	0.0	0.2	0.:
10-19	0.0	0.0	0.0	0.0	0
20-39	0.0	0.0	0.0	0.0	
40+	0.0	0.0	0.0	0.1	
N of Valid	2259	2224	2088	1733	
N of Miss	111	147	76	35	

Table 139: On how many occasions have you sniffed glue, breathed the contents of an aerosol spray can, or inhaled other gases or sprays, in order to get high in your lifetime?

Response	6	8	10	12	Total
0 9	90.7	84.2	85.1	88.4	87.1
1-2	5.8	8.2	8.3	5.4	7.0
3-5	1.6	2.9	2.7	2.5	2.4
6-9	0.9	1.4	1.4	1.2	1.2
10-19	0.4	0.9	1.1	1.1	0.8
20-39	0.2	1.0	0.5	0.6	0.6
40+	0.4	1.3	1.0	0.9	0.9
N of Valid 22	262	2227	2094	1736	8319
N of Miss	108	144	70	32	354

Table 140: On how many occasions have you sniffed glue, breathed the contents of an aerosol spray can, or inhaled other gases or sprays, in order to get high during the past 30 days?

Response	8	10	12	Total
0 95.4	92.8	96.2	97.8	95.4
1-2 3.3	4.4	2.7	1.4	3.1
3-5 0.5	1.3	0.5	0.6	0.7
6-9 0.4	0.7	0.3	0.1	0.4
10-19 0.3	0.4	0.1	0.1	0.2
20-39 0.0	0.0	0.0	0.0	0.0
40+	0.3	0.1	0.1	0.1
N of Valid 2263	2231	2092	1734	8320
N of Miss 10	140	72	34	353

Table 141: On how many occasions have you used phenoxydine (pox, px, breeze) in your lifetime?

Response	6	8	10	12	Total
0	100.0	100.0	100.0	100.0	100.0
1-2	0.0	0.0	0.0	0.0	0.0
3-5	0.0	0.0	0.0	0.0	0.0
6-9	0.0	0.0	0.0	0.0	0.0
10-19	0.0	0.0	0.0	0.0	0.0
20-39	0.0	0.0	0.0	0.0	0.0
40+	0.0	0.0	0.0	0.0	0.0
N of Valid	2235	2223	2087	1734	8279
N of Miss	135	148	77	34	394

Table 142: On how many occasions have you used phenoxydine (pox, px, breeze) during the past 30 days?

Response	6	8	10	12	Total
0	100.0	100.0	100.0	100.0	100.0
1-2	0.0	0.0	0.0	0.0	0.0
3-5	0.0	0.0	0.0	0.0	0.0
6-9	0.0	0.0	0.0	0.0	0.0
10-19	0.0	0.0	0.0	0.0	0.0
20-39	0.0	0.0	0.0	0.0	0.0
40+	0.0	0.0	0.0	0.0	0.0
N of Valid	2228	2225	2080	1730	8263
N of Miss	142	146	84	38	410

Table 143: On how many occasions have you used sedatives (tranquilizers, such as Valium or Xanax, barbiturates, or sleeping pills) without a doctor telling you to take them, in your lifetime?

Response	6	8	10	12	Total
0	94.5	90.0	84.5	81.2	88.0
1-2	3.6	4.6	5.7	4.9	4.7
3-5	0.9	1.9	3.9	3.5	2.5
6-9	0.5	1.4	1.8	2.8	1.
10-19	0.3	0.9	1.5	2.9	1
20-39	0.0	0.3	8.0	1.5	(
40+	0.3	8.0	1.9	3.3	
N of Valid	2246	2220	2086	1734	
N of Miss	124	151	78	34	

Table 144: On how many occasions have you used sedatives (tranquilizers, such as Valium or Xanax, barbiturates, or sleeping pills) without a doctor telling you to take them, during the past 30 days?

Response	8	10	12	Total	
0 98.1	95.8	93.2	91.9	95.0	
1-2 1.5	2.3	3.5	3.9	2.7	
3-5 0.2	1.1	1.7	1.6	1.1	
6-9 0.0	0.5	8.0	1.2	0.6	
10-19 0.0	0.2	0.5	0.9	0.4	
20-39 0.1	0.0	0.2	0.2	0.1	
40+ 0.0	0.1	0.0	0.2	0.1	
N of Valid 2243	2225	2084	1734	8286	
N of Miss 127	146	80	34	387	

Table 145: On how many occasions have you used Methamphetamines (meth, speed, crank, crystal meth) in your lifetime?

Response	6	8	10	12	Total
0	99.5	98.2	97.4	96.0	97.9
1-2	0.4	1.2	1.7	1.7	1.2
3-5	0.0	0.4	0.3	0.9	0.4
6-9	0.0	0.1	0.1	0.3	0.1
10-19	0.0	0.0	0.2	0.1	0.1
20-39	0.0	0.0	0.1	0.2	0.1
40+	0.0	0.0	0.1	0.7	0.2
N of Valid	2242	2219	2085	1734	8280
N of Miss	128	152	79	34	393

Table 146: On how many occasions have you used Methamphetamines (meth, speed, crank, crystal meth) in the past 30 days?

Response	6	8	10	12	Total
0	99.9	99.4	99.4	99.3	99.5
1-2	0.1	0.5	0.4	0.4	
3-5	0.0	0.1	0.0	0.1	
6-9	0.0	0.0	0.1	0.1	
10-19	0.0	0.0	0.0	0.1	
20-39	0.0	0.0	0.0	0.1	
40+	0.0	0.0	0.0	0.0	
N of Valid	2239	2215	2085	1732	I
N of Miss	131	156	79	36	I

Table 147: On how many occasions have you used stimulants, other than Methamphetamines (such as amphetamines, Ritalin or Dexedrine) without a doctor telling you to take them, in your lifetime?

Response	6	8	10	12	Total
0 99	9.5	98.5	96.2	92.9	97.0
1-2	0.2	1.2	1.8	2.4	1.3
3-5	0.2	0.2	8.0	1.3	0.6
6-9	0.0	0.1	0.2	1.0	0.3
10-19	0.0	0.0	0.4	8.0	0.3
20-39	0.0	0.0	0.1	0.4	0.1
40+	0.0	0.0	0.5	1.3	0.4
N of Valid 223	:32	2215	2085	1733	8265
N of Miss	.38	156	79	35	408

Table 148: On how many occasions have you used stimulants, other than Methamphetamines (such as amphetamines, Ritalin or Dexedrine) without a doctor telling you to take them, during the past 30 days?

Response	6	8	10	12	Total
0	99.8	99.8	98.7	97.8	99.1
1-2	0.2	0.2	8.0	1.4	0.6
3-5	0.0	0.0	0.2	0.3	0.1
6-9	0.0	0.0	0.1	0.2	0.1
10-19	0.0	0.0	0.0	0.1	0.0
20-39	0.0	0.0	0.1	0.1	0.0
40+	0.0	0.0	0.1	0.2	0.1
N of Valid	2231	2211	2085	1733	8260
N of Miss	139	160	79	35	413

Table 149: On how many occasions have you used heroin or other opiates in your lifetime?

Response	6	8	10	12	Total
0	99.8	99.2	98.4	97.5	98.8
1-2	0.2	0.5	0.7	0.9	0.5
3-5	0.0	0.2	0.4	0.5	0.3
6-9	0.0	0.0	0.1	0.3	0.1
10-19	0.0	0.1	0.2	0.3	0.1
20-39	0.0	0.0	0.0	0.1	0.
40+	0.0	0.0	0.0	0.4	0
N of Valid	2224	2209	2085	1735	82
N of Miss	146	162	79	33	

Table 150: On how many occasions have you used heroin or other opiates during the past 30 days?

Response	6	8	10	12	Total
0	99.9	99.5	99.5	99.2	99.6
1-2	0.0	0.3	0.2	0.5	C
3-5	0.0	0.0	0.0	0.2	
6-9	0.0	0.0	0.2	0.1	
10-19	0.0	0.0	0.0	0.0	
20-39	0.0	0.0	0.0	0.0	
40+	0.0	0.0	0.0	0.1	
N of Valid	2222	2209	2085	1734	1
N of Miss	148	162	79	34	

Table 151: On how many occasions have you used MDMA ('X', 'E', or ecstasy) in your lifetime?

Response	6	8	10	12	Total
0	99.7	98.6	95.4	91.4	96.6
1-2	0.2	8.0	2.3	3.4	1.6
3-5	0.0	0.3	0.8	1.6	0.6
6-9	0.0	0.1	0.4	1.2	0.4
10-19	0.0	0.2	0.5	1.0	0.4
20-39	0.0	0.0	0.1	0.5	0.2
40+	0.0	0.0	0.4	0.9	0.3
N of Valid	2215	2210	2081	1732	8238
N of Miss	155	161	83	36	435

Table 152: On how many occasions have you used MDMA ('X', 'E', or ecstasy) during the past 30 days?

Response	6	8	10	12	Total
0	100.0	99.5	98.7	98.1	99.1
1-2	0.0	0.4	1.0	1.3	0.6
3-5	0.0	0.1	0.1	0.2	0.1
6-9	0.0	0.0	0.1	0.2	0.1
10-19	0.0	0.0	0.0	0.1	0.0
20-39	0.0	0.0	0.0	0.1	0.0
40+	0.0	0.0	0.0	0.0	0.0
N of Valid	2210	2202	2076	1728	821
N of Miss	160	169	88	40	4

Table 153: On how many occasions have you taken prescription drugs (such as Valium, Xanax, Ritalin, Adderall, OxyContin, Darvocet, or sleeping pills) on your own-that is, without a doctor telling you to take them in your lifetime?

Response 6	8	10	12	Total
0 95.4	89.0	82.7	78.6	87.0
1-2 3.0	5.1	6.8	6.4	5.2
3-5 0.9	2.4	3.3	4.2	2.6
6-9 0.3	1.4	2.2	2.8	1.6
10-19 0.1	0.8	1.4	2.3	1.1
20-39 0.1	0.3	0.9	1.9	0.7
40+ 0.3	1.0	2.7	3.8	1.8
N of Valid 2230	2208	2085	1730	8253
N of Miss 140	163	79	38	420

Table 154: On how many occasions have you taken prescription drugs (such as Valium, Xanax, Ritalin, Adderall, OxyContin, Darvocet, or sleeping pills) on your own-that is, without a doctor telling you to take them during the past 30 days?

Response	8	10	12	Total
0 98.6	95.2	92.7	91.2	94.6
1-2	3.0	3.7	4.6	3.0
3-5 0	0.9	1.5	2.0	1.1
6-9 0.0	0.5	1.0	0.9	0.6
10-19 0.0	0.0	0.4	0.9	0.3
20-39 0.0	0.2	0.4	0.2	0.2
40+	0.3	0.3	0.3	0.2
N of Valid 2227	2207	2086	1732	8252
N of Miss 143	164	78	36	421

Table 155: On how many occasions have you taken non-prescription medicines such as diet pills (for example, Dietac, Dexatrim or Prolamine), stay-awake pills (for example No-Doz, Vivarin, or Wake), or cough or cold medicines (robos, DXM, etc.) to get high in your lifetime?

Response	6	8	10	12	Total
0	98.1	94.6	90.7	89.0	93.4
1-2	0.8	2.5	3.1	3.0	2.3
3-5	0.5	0.7	2.0	1.9	1.2
6-9	0.1	0.8	1.2	1.9	1.0
10-19	0.2	0.4	1.0	1.4	0.7
20-39	0.0	0.5	0.7	0.6	0.4
40+	0.2	0.6	1.2	2.1	1.0
N of Valid	2220	2202	2086	1734	8242
N of Miss	150	169	78	34	431

Table 156: On how many occasions have you taken non-prescription medicines such as diet pills (for example, Dietac, Dexatrim or Prolamine), stay-awake pills (for example No-Doz, Vivarin, or Wake), or cough or cold medicines (robos, DXM, etc.) to get high during the past 30 days?

Response	6	8	10	12	Total
0	98.7	97.8	95.5	95.4	97.0
1-2	0.8	1.5	2.1	2.1	1.6
3-5	0.1	0.2	1.3	1.1	0.7
6-9	0.1	0.2	0.7	0.5	0.3
10-19	0.1	0.2	0.2	0.5	0.2
20-39	0.0	0.0	0.1	0.3	0.1
40+	0.1	0.1	0.1	0.1	0.1
N of Valid	2223	2202	2084	1733	8242
N of Miss	147	169	80	35	431

Table 157: On how many occasions have you been drunk or very high from drinking alcoholic beverages during the past 30 days?

Response	6	8	10	12	Total
0	97.3	90.9	82.0	71.9	86.4
1-2	2.0	5.2	9.0	14.1	7.2
3-5	0.4	1.8	4.5	5.9	3.0
6-9	0.1	0.7	1.8	3.2	1.4
10-19	0.0	0.6	1.0	2.4	0.9
20-39	0.1	0.2	0.5	1.0	0.4
40+	0.1	0.5	1.3	1.6	0.8
N of Valid	2230	2201	2082	1735	8248
N of Miss	140	170	82	33	425

Table 158: Think back over the last two weeks. How many times have you had five or more alcoholic drinks in a row?

Response	6	8	10	12	Total
None	96.6	88.8	82.7	74.0	86.2
Once	1.7	5.2	7.6	9.3	5.7
Twice	0.7	2.8	4.3	6.9	3.5
3-5 times	0.5	1.9	3.0	6.5	2.8
6-9 times	0.2	0.5	1.0	1.6	0.8
10 or more times	0.3	0.8	1.4	1.7	1.0
N of Valid	2203	2166	2074	1729	8172
N of Miss	167	205	90	39	501

Table 159: Have you ever used smokeless tobacco (chew, snuff, plug, dipping tobacco, or chewing tobacco)?

Response	6	8	10	12	Total		
Never	93.9	86.0	81.5	76.1	84.9		
Once or Twice	4.6	7.8	9.1	10.1	7.8		
Once in a while but not regularly	0.9	2.7	3.7	4.5	2.9		
Regularly in the past	0.2	1.8	1.9	3.0	1.7		
Regularly now	0.3	1.7	3.7	6.3	2.8		
N of Valid	2195	2163	2075	1728	8161		
N of Miss	175	208	89	40	512		

Table 160: How often have you taken smokeless tobacco during the past 30 days?

Response	6	8	10	12	Total
Not at all	98.5	94.2	92.2	89.6	93.9
Once or twice	1.0	3.0	2.8	2.7	2.3
Once or twice per week	0.1	0.7	1.1	0.6	0.6
Three to five times per week	0.0	0.3	0.7	0.5	0.4
About once a day	0.0	0.4	0.3	0.9	0.4
More than once a day	0.3	1.3	3.0	5.7	2.4
N of Valid	2197	2162	2066	1727	8152
N of Miss	173	209	98	41	521

Table 161: Have you ever smoked cigarettes?

Response	6	8	10	12	Total
Never	89.9	74.9	62.6	50.1	70.5
Once or Twice	7.2	15.1	17.6	19.8	14.6
Once in a while but not regularly	1.6	4.6	8.9	13.2	6.7
Regularly in the past	0.8	2.7	4.9	6.2	3.5
Regularly now	0.5	2.6	5.9	10.7	4.6
N of Valid	2186	2152	2068	1726	8132
N of Miss	184	219	96	42	541

Table 162: How frequently have you smoked cigarettes during the past 30 days?

Response	6	8	10	12	Total
Not at all	98.0	91.8	86.4	78.4	89.3
Less than one cigarette per day	1.2	4.4	6.1	9.0	5.0
One to five cigarettes per day	0.6	2.0	4.3	5.3	2.9
About one-half pack per day	0.1	0.9	1.4	3.9	1.4
About one pack per day	0.0	0.5	0.9	2.3	0.8
About one and one-half packs per day	0.0	0.2	0.5	0.7	0.3
Two packs or more per day	0.1	0.1	0.3	0.4	0.2
N of Valid	2191	2154	2069	1729	8143
N of Miss	179	217	95	39	530

Table 163: During the last month, about how many marijuana cigarettes, or the equivalent, did you smoke a day, on the average?

Response	6	8	10	12	Total
None	98.5	93.2	89.2	86.1	92.1
Less than 1 a day	0.9	2.8	4.3	6.4	3.4
1 a day	0.2	1.2	1.6	2.0	1.2
2-3 a day	0.1	1.8	2.3	2.7	1.7
4-6 a day	0.0	0.4	1.3	1.4	0.8
7-10 a day	0.0	0.3	0.3	0.5	0.3
11 or more a day	0.2	0.3	0.9	0.9	0.6
N of Valid	2188	2151	2066	1723	8128
N of Miss	182	220	98	45	545

Table 164: If you drank alcohol (not just a sip or taste) in the past year, how did you usually get it?

Response	6	8	10	12	Total	
I did not drink alcohol in the past year	90.3	75.4	54.4	40.4	66.6	
I bought it myself with a fake ID	0.2	0.4	0.3	1.0	0.5	
I bought it myself without a fake ID	0.0	0.3	0.2	1.8	0.5	
I got it from someone I know age 21 or older $$	1.9	5.1	14.9	25.9	11.2	
I got it from someone I know under age 21	0.5	2.0	7.2	11.2	4.9	
I got it from my brother or sister	0.5	1.4	2.0	2.1	1.4	
I got it from home with my parents' permission $ \\$	2.1	3.8	5.8	4.9	4.1	
I got it from home without my parents' permission	0.8	3.6	4.4	1.1	2.5	
I got it from another relative	0.9	2.4	2.7	1.8	2.0	
A stranger bought it for me	0.1	0.4	8.0	1.2	0.6	
I took it from a store or shop	0.0	0.1	0.2	0.1	0.1	
Other	2.5	5.0	7.0	8.5	5.6	
N of Valid	2130	2101	2009	1692	7932	
N of Miss	240	270	155	76	741	

Table 165: If you drank alcohol (not just a sip or taste) in the past year, where did you usually drink it?

Response	6	8	10	12	Total
I did not drink alcohol in the past year	91.1	75.9	54.8	41.1	67.2
at my home	4.1	9.9	13.7	12.0	9.8
at someone else's home	2.8	10.1	23.2	36.7	17.1
at an open area like a park, beach, field,	1.1	2.1	4.8	5.8	3.3
back road, woods, or a street corner					
at a sporting event or concert	0.0	0.3	1.0	1.1	0.6
at a restaurant, bar, or a nightclub	0.1	0.5	1.1	1.1	0.7
at an empty building or a construction	0.1	0.3	0.3	0.4	0.3
site					
at a hotel/motel	0.1	0.1	0.4	0.5	0.3
in a car	0.4	0.3	0.4	8.0	0.5
at school	0.1	0.3	0.3	0.5	0.3
N of Valid	2107	2072	1994	1666	7839
N of Miss	263	299	170	102	834

Table 166: If you smoked cigarettes (not just a puff or drag) in the past year, how did you usually get them?

Response	6	8	10	12	Total	
I did not smoke cigarettes in the past year	93.7	84.8	77.5	67.3	81.5	
I bought them myself with a fake ID	0.1	0.2	0.2	0.4	0.2	
I bought them myself without a fake ID	0.0	0.2	0.9	7.5	1.9	
I got them from someone I know age 18 or older	0.6	3.4	8.7	13.9	6.3	
I got them from someone I know under age 18	0.7	2.9	4.2	2.9	2.6	
I got them from my brother or sister	0.4	0.6	8.0	0.6	0.6	
I got them from home with my parents' permission	0.2	0.6	0.8	1.0	0.6	
I got them from home without my parents' permission	0.9	1.9	2.0	0.8	1.4	
I got them from another relative	0.5	0.9	0.9	0.6	0.7	
A stranger bought them for me	0.1	0.4	0.4	0.2	0.3	
I took them from a store or shop	0.2	0.2	0.4	0.1	0.3	
Other	2.5	3.9	3.1	4.8	3.5	
N of Valid	2112	2097	2020	1700	7929	
N of Miss	258	274	144	68	744	

Table 167: If you smoked cigarettes (not just a puff or drag) in the past year, where did you usually smoke them?

Response	6	8	10	12	Total
I did not smoke cigarettes in the past year	94.4	86.7	79.2	68.8	83.1
at my home	1.5	3.9	6.8	8.0	4.9
at someone else's home	1.6	3.8	6.6	7.8	4.8
at an open area like a park, beach, field,	1.5	3.8	4.1	5.6	3.7
back road, woods, or a street corner					
at a sporting event or concert	0.1	0.3	0.2	0.3	0.2
at a restaurant, bar, or a nightclub	0.1	0.2	0.2	0.5	0.2
at an empty building or a construction	0.3	0.0	0.4	0.1	0.2
site					
at a hotel/motel	0.0	0.0	0.0	0.3	0.1
in a car	0.1	0.9	2.3	8.3	2.6
at school	0.2	0.3	0.3	0.3	0.3
N of Valid	2104	2065	1993	1671	7833
N of Miss	266	306	171	97	840

Table 168: During the past 30 days, how many times did you ride in a car or other vehicle driven by someone who had been drinking alcohol?

Response	6	8	10	12	Total	
0 times	79.8	76.6	75.2	76.6	77.1	
1 time	9.5	9.7	10.7	10.3	10.1	
2 or 3 times	5.1	8.1	8.2	9.0	7.5	
4 or 5 times	2.0	2.1	2.2	2.1	2.1	
6 or more times	3.5	3.5	3.7	2.0	3.2	
N of Valid	2160	2114	2048	1711	8033	
N of Miss	210	257	116	57	640	

Table 169: During the past 30 days, how many times did you drive a car or other vehicle when you had been drinking alcohol?

Response	6	8	10	12	Total	
I did not drive a car in the past 30 days	60.3	61.6	44.1	27.3	49.3	
0 times	37.6	34.7	50.9	60.5	45.2	
1 time	1.0	1.8	2.8	6.5	2.8	
2 or 3 times	0.6	1.0	1.2	3.8	1.6	
4 or 5 times	0.1	0.4	0.3	0.9	0.4	
6 or more times	0.4	0.5	0.6	0.9	0.6	
N of Valid	2084	2064	2028	1702	7878	
N of Miss	286	307	136	66	795	

Table 170: How wrong would most adults (over 21) in your neighborhood think it is for kids your age: to use marijuana?

Response	6	8	10	12	Total
Very wrong	91.6	81.4	72.6	66.1	78.6
Wrong	5.4	10.9	17.0	17.9	12.5
A little bit wrong	1.7	5.7	8.0	11.5	6.4
Not wrong at all	1.4	2.0	2.4	4.5	2.5
N of Valid	2147	2098	2045	1706	7996
N of Miss	223	273	119	62	677

Table 171: How wrong would most adults (over 21) in your neighborhood think it is for kids your age: to drink alcohol?

Response	6	8	10	12	Total	
Very wrong	82.0	66.0	50.0	41.8	61.1	
Wrong	10.1	17.0	25.6	24.7	19.0	
A little bit wrong	5.6	12.3	18.6	23.5	14.5	
Not wrong at all	2.2	4.6	5.7	9.9	5.4	
N of Valid	2142	2097	2043	1704	7986	
N of Miss	228	274	121	64	687	

Table 172: How wrong would most adults (over 21) in your neighborhood think it is for kids your age: to smoke cigarettes?

Response	6	8	10	12	Total	
Very wrong	82.0	69.9	56.8	40.4	63.5	
Wrong	11.2	15.8	21.8	24.3	17.9	
A little bit wrong	4.2	8.8	14.8	21.5	11.8	
Not wrong at all	2.7	5.4	6.7	13.8	6.8	
N of Valid	2139	2091	2042	1704	7976	
N of Miss	231	280	122	64	697	

Table 173: How much do each of the following statements describe your neighborhood? crime and/or drug selling

Response	6	8	10	12	Total	
NO!	80.8	70.6	62.4	62.0	69.4	
no	12.1	17.4	24.0	22.1	18.7	
yes	4.8	8.1	9.9	12.2	8.6	
YES!	2.3	3.9	3.7	3.8	3.4	
N of Valid	2130	2079	2032	1703	7944	
N of Miss	240	292	132	65	729	

Table 174: How much do each of the following statements describe your neighborhood? fights

Response	6	8	10	12	Total	
NO!	65.6	57.8	56.9	59.2	60.0	
no	15.9	22.2	24.6	25.5	21.8	
yes	13.3	13.8	14.0	11.5	13.2	
YES!	5.2	6.2	4.5	3.8	5.0	
N of Valid	2129	2081	2027	1703	7940	
N of Miss	241	290	137	65	733	

Table 175: How much do each of the following statements describe your neighborhood? lots of empty or abandoned buildings

Response	6	8	10	12	Total	
NO!	74.3	66.5	64.3	66.6	68.0	
no	18.0	24.3	27.8	27.2	24.1	
yes	5.2	7.3	6.0	4.8	5.9	
YES!	2.5	1.9	1.9	1.5	2.0	
N of Valid	2122	2069	2028	1703	7922	
N of Miss	248	302	136	65	751	

Table 176: How much do each of the following statements describe your neighborhood? lots of graffiti

Response	6	8	10	12	Total		
NO!	78.2	72.2	70.6	72.4	73.4		
no	13.2	20.0	23.6	23.3	19.8		
yes	5.7	4.9	3.8	2.9	4.4		
YES!	3.0	2.9	1.9	1.3	2.3		
N of Valid	2100	2073	2030	1702	7905		
N of Miss	270	298	134	66	768		

Table 177: If I had to move, I would miss the neighborhood I now live in.

Response	6	8	10	12	Total	
NO!	15.4	13.9	12.3	14.3	14.0	
no	10.5	14.9	20.0	20.9	16.3	
yes	25.2	29.0	33.2	33.5	30.0	
YES!	48.9	42.3	34.4	31.3	39.7	
N of Valid	2105	2078	2026	1700	7909	
N of Miss	265	293	138	68	764	

Table 178: My neighbors notice when I am doing a good job and let me know about it.

Response	6	8	10	12	Total	
NO!	34.2	37.4	36.1	38.6	36.5	
no	27.1	35.2	39.3	38.2	34.8	
yes	22.2	17.1	17.7	17.0	18.6	
YES!	16.5	10.2	6.9	6.1	10.2	
N of Valid	2092	2062	2019	1697	7870	
N of Miss	278	309	145	71	803	

Table 179: I like my neighborhood.

Response	6	8	10	12	Total	
NO!	10.2	11.3	9.5	9.8	10.2	
no	9.5	11.1	14.8	14.3	12.3	
yes	32.4	39.8	47.2	48.8	41.7	
YES!	48.0	37.8	28.5	27.0	35.8	
N of Valid	2084	2049	2011	1691	7835	
N of Miss	286	322	153	77	838	

Table 180: There are lots of adults in my neighborhood I could talk to about something important.

Response	6	8	10	12	Total	
NO!	27.2	28.2	26.9	29.5	27.9	
no	24.9	28.1	34.7	33.7	30.1	
yes	23.1	24.5	25.6	24.9	24.5	
YES!	24.8	19.2	12.8	11.8	17.5	
N of Valid	2081	2055	2010	1692	7838	
N of Miss	289	316	154	76	835	

Table 181: I'd like to get out of my neighborhood.

Response	6	8	10	12	Total
NO! 5	52.9	42.6	31.4	28.6	39.4
no 2	25.6	34.0	39.2	38.8	34.1
yes 1	11.8	14.2	19.2	22.2	16.6
YES!	9.7	9.2	10.1	10.4	9.8
N of Valid 2	2085	2053	2013	1694	7845
N of Miss	285	318	151	74	828

Table 182: There are people in my neighborhood who are proud of me when I do something well.

Response	6	8	10	12	Total	
NO!	22.5	24.5	22.7	24.3	23.5	
no	20.6	27.9	31.9	31.1	27.7	
yes	30.6	30.0	34.2	33.6	32.0	
YES!	26.3	17.6	11.1	10.9	16.8	
N of Valid	2070	2041	2009	1692	7812	
N of Miss	300	330	155	76	861	

Table 183: There are people in my neighborhood who encourage me to do my best.

Response	6	8	10	12	Total	
NO!	21.3	24.2	22.6	25.1	23.2	
no	19.1	25.1	30.8	30.5	26.1	
yes	29.8	29.7	31.9	31.6	30.7	
YES!	29.8	21.0	14.8	12.7	20.0	
N of Valid	2082	2044	2013	1695	7834	
N of Miss	288	327	151	73	839	

Table 184: I feel safe in my neighborhood.

Response	6	8	10	12	Total
NO!	9.9	9.8	6.8	6.7	8.4
no	12.0	11.7	11.5	8.6	11.1
yes	31.0	39.4	46.4	47.4	40.7
YES!	47.1	39.0	35.3	37.3	39
N of Valid	2081	2041	2015	1694	-
N of Miss	289	330	149	74	

Table 185: Which of the following activities for people your age are available in your community? sports teams?

Response	6	8	10	12	Total	
No	14.6	12.2	9.6	10.6	11.8	
Yes	85.4	87.8	90.4	89.4	88.2	
N of Valid	2076	2043	2013	1692	7824	
N of Miss	294	328	151	76	849	

Table 186: Which of the following activities for people your age are available in your community? scouting?

Response	6	8	10	12	Total	
No	43.8	44.0	41.1	36.9	41.7	
Yes	56.2	56.0	58.9	63.1	58.3	
N of Valid	2025	1992	1979	1682	7678	
N of Miss	345	379	185	86	995	

Table 187: Which of the following activities for people your age are available in your community? boys and girls clubs?

Response	6	8	10	12	Total	
No	25.0	25.5	26.1	26.4	25.7	
Yes	75.0	74.5	73.9	73.6	74.3	
N of Valid	2054	2015	1998	1686	7753	
N of Miss	316	356	166	82	920	

Table 188: Which of the following activities for people your age are available in your community? 4-H clubs?

Response	6	8	10	12	Total	
No	54.8	50.4	42.6	42.5	47.8	
Yes	45.2	49.6	57.4	57.5	52.2	
N of Valid	1967	1967	1951	1665	7550	
N of Miss	403	404	213	103	1123	

Table 189: Which of the following activities for people your age are available in your community? service clubs?

Response	6	8	10	12	Total	
No	55.2	49.4	38.6	34.5	44.8	
Yes	44.8	50.6	61.4	65.5	55.2	
N of Valid	1973	1951	1960	1671	7555	
N of Miss	397	420	204	97	1118	

Table 190: If a kid smoked marijuana in your neighborhood would he or she be caught by the police?

Response	6	8	10	12	Total	
NO!	12.7	17.7	20.5	23.2	18.3	
no	19.1	34.3	47.2	52.7	37.7	
yes	28.5	27.2	22.3	17.2	24.1	
YES!	39.8	20.8	10.1	6.9	20.0	
N of Valid	2031	2013	1995	1687	7726	
N of Miss	339	358	169	81	947	

Table 191: If a kid drank some beer, wine or hard liquor (for example, vodka, whiskey, or gin) in your neighborhood would he or she be caught by the police?

Response	6	8	10	12	Total	
NO!	14.7	22.9	25.1	28.6	22.6	
no	24.4	40.9	53.0	54.1	42.6	
yes	26.9	22.2	15.8	13.0	19.7	
YES!	34.0	14.0	6.2	4.3	15.1	
N of Valid	2029	2011	1997	1688	7725	
N of Miss	341	360	167	80	948	

Table 192: If a kid carried a handgun in your neighborhood would he or she be caught by the police?

Response	6	8	10	12	Total	
NO!	11.2	16.3	17.6	18.6	15.8	
no	15.7	26.7	35.8	38.2	28.7	
yes	25.9	29.8	27.0	27.3	27.5	
YES!	47.2	27.2	19.5	16.0	28.0	
N of Valid	2029	2009	1991	1686	7715	
N of Miss	341	362	173	82	958	

Table 193: If you wanted to get some cigarettes, how easy would it be for you to get some?

Response	6	8	10	12	Total	
Very hard	70.5	45.9	23.6	10.2	38.6	
Sort of hard	10.1	15.6	14.3	7.9	12.1	
Sort of easy	9.5	18.8	24.3	17.8	17.6	
Very easy	9.9	19.7	37.7	64.1	31.7	
N of Valid	1974	1991	1988	1686	7639	
N of Miss	396	380	176	82	1034	

Table 194: If you wanted to get some beer, wine or hard liquor (for example, vodka, whiskey, or gin), how easy would it be for you to get some?

Response	6	8	10	12	Total	
Very hard	69.1	42.9	18.8	9.5	36.0	
Sort of hard	11.9	16.8	15.3	14.1	14.5	
Sort of easy	8.7	20.5	26.2	29.0	20.8	
Very easy	10.3	19.8	39.7	47.4	28.6	
N of Valid	1976	1984	1986	1684	7630	
N of Miss	394	387	178	84	1043	

Table 195: If you wanted to get a drug like cocaine, LSD, or amphetamines, how easy would it be for you to get some?

Response	6	8	10	12	Total	
Very hard	92.0	80.2	57.2	43.0	69.0	
Sort of hard	4.3	9.3	19.8	25.2	14.3	
Sort of easy	1.8	5.2	12.4	18.5	9.1	
Very easy	1.9	5.2	10.6	13.3	7.6	
N of Valid	1966	1982	1982	1679	7609	
N of Miss	404	389	182	89	1064	

Table 196: If you wanted to get a handgun, how easy would it be for you to get one?

Response	6	8	10	12	Total		
Very hard	74.8	61.7	51.7	41.1	57.9		
Sort of hard	10.3	15.4	19.1	21.3	16.3		
Sort of easy	6.7	10.9	13.1	16.5	11.6		
Very easy	8.2	12.0	16.1	21.1	14.1		
N of Valid 1	1966	1978	1983	1678	7605		
N of Miss	404	393	181	90	1068		

Table 197: If you wanted to get some marijuana, how easy would it be for you to get some?

Response	6	8	10	12	Total	
Very hard	88.0	69.5	38.3	21.3	55.5	
Sort of hard	5.8	9.2	12.6	12.4	9.9	
Sort of easy	2.5	7.8	16.2	19.8	11.3	
Very easy	3.7	13.5	32.9	46.6	23.3	
N of Valid	1967	1980	1982	1680	7609	
N of Miss	403	391	182	88	1064	

Table 198: During the past 12 months, have you participated in any alcohol prevention programs or seen any alcohol prevention messages in your school or community? Yes, a school-based program focused on preventing underage drinking and/or drinking and driving.

Response	6	8	10	12	Total	
No	58.3	69.9	73.9	76.5	69.1	
Yes	41.7	30.1	26.1	23.5	30.9	
N of Valid	2370	2371	2164	1768	8673	
N of Miss	0	0	0	0	0	

Table 199: During the past 12 months, have you participated in any alcohol prevention programs or seen any alcohol prevention messages in your school or community? Yes, a community-based program focused on preventing underage drinking and/or drinking and driving (for example, through your church or temple or through youth groups like Boys and Girls Club or 4-H).

Response	6	8	10	12	Total
No	87.4	90.8	92.9	92.1	90.7
Yes	12.6	9.2	7.1	7.9	9.3
N of Valid	2370	2371	2164	1768	8673
N of Miss	0	0	0	0	0

Table 200: During the past 12 months, have you participated in any alcohol prevention programs or seen any alcohol prevention messages in your school or community? Yes, a media campaign addressing underage drinking and/or drinking and driving (for example, newspaper ads, posters, pamphlets, radio, TV).

Response	6	8	10	12	Total	
No	87.6	87.4	86.6	84.8	86.7	
Yes	12.4	12.6	13.4	15.2	13.3	
N of Valid	2370	2371	2164	1768	8673	
N of Miss	0	0	0	0	0	

Table 201: During the past 12 months, have you participated in any alcohol prevention programs or seen any alcohol prevention messages in your school or community? No

Response	6	8	10	12	Total	
No	64.5	57.7	46.1	42.1	53.5	
Yes	35.5	42.3	53.9	57.9	46.5	
N of Valid	2370	2371	2164	1768	8673	
N of Miss	0	0	0	0	0	

Table 202: How wrong do your parents feel it would be for YOU to: drink beer, wine or hard liquor (for example, vodka, whiskey or gin) regularly?

Response	6	8	10	12	Total	
Very wrong	89.7	77.3	63.9	55.9	72.4	
Wrong	6.5	12.9	20.0	21.9	15.0	
A little bit wrong	3.1	7.9	13.4	16.6	10.0	
Not wrong at all	0.7	1.9	2.7	5.6	2.6	
N of Valid	2006	1956	1967	1673	7602	
N of Miss	364	415	197	95	1071	

Table 203: How wrong do your parents feel it would be for YOU to: smoke cigarettes?

Response	6	8	10	12	Total	
Very wrong	93.0	86.7	77.9	64.4	81.2	
Wrong	5.0	8.6	13.4	20.0	11.4	
A little bit wrong	1.3	3.0	6.1	9.7	4.8	
Not wrong at all	0.8	1.7	2.5	5.9	2.6	
N of Valid	2000	1950	1968	1675	7593	
N of Miss	370	421	196	93	1080	

Table 204: How wrong do your parents feel it would be for YOU to: smoke marijuana?

Response	6	8	10	12	Total	
Very wrong	98.3	92.9	86.6	82.7	90.4	
Wrong	1.0	3.9	7.7	9.4	5.3	
A little bit wrong	0.3	1.9	3.5	4.2	2.4	
Not wrong at all	0.4	1.3	2.1	3.8	1.8	
N of Valid	1980	1936	1956	1668	7540	
N of Miss	390	435	208	100	1133	

Table 205: How wrong do your parents feel it would be for YOU to: steal something worth more than \$5?

Response	6	8	10	12	Total
Very wrong	89.5	84.2	84.7	85.2	86.0
Wrong	7.7	11.4	11.5	11.3	10.4
A little bit wrong	2.1	3.3	2.8	2.0	2.6
Not wrong at all	0.7	1.1	1.0	1.4	1.0
N of Valid	1987	1945	1961	1667	7560
N of Miss	383	426	203	101	1113

Table 206: How wrong do your parents feel it would be for YOU to: draw graffiti, write things, or draw pictures on buildings or other property (without the owner's permission)?

Response	6	8	10	12	Total	
Very wrong	91.7	85.2	82.2	82.4	85.5	
Wrong	5.4	8.9	13.2	12.1	9.8	
A little bit wrong	2.1	3.9	3.3	3.6	3.2	
Not wrong at all	0.8	2.0	1.4	1.9	1.5	
N of Valid	1993	1948	1966	1673	7580	
N of Miss	377	423	198	95	1093	

Table 207: How wrong do your parents feel it would be for YOU to: pick a fight with someone?

Response	6	8	10	12	Total	
Very wrong	70.8	59.5	53.5	55.7	60.1	
Wrong	17.6	22.6	27.6	27.4	23.7	
A little bit wrong	8.7	12.4	15.8	13.4	12.5	
Not wrong at all	2.9	5.5	3.1	3.5	3.8	
N of Valid	1995	1950	1968	1672	7585	
N of Miss	375	421	196	96	1088	

Table 208: During the past 12 months, have you talked with at least one of your parents about the dangers of underage drinking and/or drinking and driving? By parents, we mean either your biological parents, adoptive parents, or adult guardians - whether or not they live with you.

Response	6	8	10	12	Total	
No	48.4	57.1	55.8	57.6	54.6	
Yes	51.6	42.9	44.2	42.4	45.4	
N of Valid	1940	1894	1943	1647	7424	
N of Miss	430	477	221	121	1249	

Table 209: Have any of your brothers or sisters ever: drunk beer, wine or hard liquor (for example, vodka, whiskey or gin)?

Response	6	8	10	12	Total	
No	73.6	56.6	42.6	35.3	52.7	
Yes	21.9	39.3	53.3	60.4	43.1	
I don't have any brothers or sisters	4.4	4.1	4.1	4.3	4.2	
N of Valid	1982	1934	1961	1670	7547	
N of Miss	388	437	203	98	1126	

Table 210: Have any of your brothers or sisters ever: smoked marijuana?

Response	6	8	10	12	Total			
No	90.7	80.9	69.5	62.4	76.4			
Yes	4.9	15.1	26.4	33.5	19.4			
I don't have any brothers or sisters	4.4	4.0	4.1	4.1	4.2			
N of Valid	1981	1932	1956	1669	7538			
N of Miss	389	439	208	99	1135			

Table 211: Have any of your brothers or sisters ever: smoked cigarettes?

Response	6	8	10	12	Total
No	78.7	67.2	59.5	52.4	64.9
Yes	16.9	28.6	36.2	43.1	30.7
I don't have any brothers or sisters	4.4	4.2	4.3	4.6	4.3
N of Valid	1979	1926	1958	1669	75
N of Miss	391	445	206	99	

Table 212: Have any of your brothers or sisters ever: taken a handgun to school?

Response	6	8	10	12	Total
No	94.5	94.0	94.9	94.7	94.5
Yes	1.1	1.9	1.0	1.1	1.3
I don't have any brothers or sisters	4.4	4.1	4.0	4.1	4.2
N of Valid	1977	1929	1959	1670	7535
N of Miss	393	442	205	98	1138

Table 213: Have any of your brothers or sisters ever: been suspended or expelled from school?

Response	6	8	10	12	Total	
No	78.2	72.9	71.2	73.2	73.9	
Yes	17.4	22.9	24.7	22.7	21.9	
I don't have any brothers or sisters	4.4	4.2	4.1	4.1	4.2	
N of Valid	1975	1927	1959	1669	7530	
N of Miss	395	444	205	99	1143	

Table 214: The rules in my family are clear.

Response	6	8	10	12	Total		
NO!	4.0	4.5	2.8	2.8	3.5		
no	7.9	10.2	10.5	8.3	9.3	1	
yes	28.2	36.9	44.3	46.3	38.6		
YES!	59.9	48.5	42.4	42.6	48.6		
N of Valid	1957	1910	1961	1666	7494		
N of Miss	413	461	203	102	1179		

Table 215: People in my family often insult or yell at each other.

Response	6	8	10	12	Total	
NO!	37.4	27.6	21.8	23.5	27.7	
no :	30.4	35.6	42.1	43.6	37.7	
yes :	21.3	25.0	25.1	22.8	23.5	
YES!	11.0	11.8	11.0	10.1	11.0	
N of Valid	1940	1911	1955	1664	7470	
N of Miss	430	460	209	104	1203	

Table 216: When I am not at home, one of my parents knows where I am and who I am with.

Response	6	8	10	12	Total	
NO!	3.3	4.0	2.8	3.8	3.5	
no	3.1	7.2	7.7	11.6	7.2	
yes	21.9	32.9	42.5	45.4	35.3	
YES!	71.7	55.9	47.0	39.3	53.9	
N of Valid	1941	1908	1955	1661	7465	
N of Miss	429	463	209	107	1208	

Table 217: We argue about the same things in my family over and over.

Response	6	8	10	12	Total	
NO!	38.8	23.5	15.2	16.3	23.7	
no	30.8	34.3	38.1	37.4	35.1	
yes	17.1	26.3	31.5	31.7	26.5	
YES!	13.3	16.0	15.2	14.6	14.8	
N of Valid	1941	1905	1952	1661	7459	
N of Miss	429	466	212	107	1214	

Table 218: If you drank some beer or wine or liquor (for example, vodka, whiskey, or gin) without your parents' permission, would you be caught by your parents?

Response	6	8	10	12	Total	
NO!	8.9	13.5	15.9	21.3	14.7	
no	6.9	21.5	39.4	45.3	27.6	
yes	16.2	23.6	22.5	21.0	20.8	
YES!	68.0	41.3	22.2	12.4	36.9	
N of Valid	1955	1892	1939	1654	7440	
N of Miss	415	479	225	114	1233	

Table 219: My family has clear rules about alcohol and drug use.

Response	6	8	10	12	Total	
NO!	4.0	4.8	3.4	4.4	4.1	
no	5.4	9.6	13.3	12.2	10.1	
yes	16.0	24.9	34.6	40.2	28.5	
YES!	74.5	60.7	48.8	43.2	57.3	
N of Valid	1946	1887	1939	1650	7422	
N of Miss	424	484	225	118	1251	

Table 220: If you carried a handgun without your parents' permission, would you be caught by your parents?

Response	6	8	10	12	Total	
NO!	5.5	7.4	7.9	11.5	8.0	
no	4.1	9.1	14.8	20.6	11.8	
yes	13.6	21.5	27.5	26.9	22.2	
YES!	76.8	62.0	49.8	40.9	58.0	
N of Valid	1944	1881	1934	1646	7405	
N of Miss	426	490	230	122	1268	

Table 221: If you skipped school would you be caught by your parents?

Response	6	8	10	12	Total	
NO!	5.7	7.6	7.8	9.8	7.6	
no	5.3	11.8	15.5	21.3	13.2	
yes	15.3	23.4	30.8	33.2	25.4	
YES!	73.7	57.2	45.9	35.8	53.8	
N of Valid	1947	1876	1930	1650	7403	
N of Miss	423	495	234	118	1270	

Table 222: Do you feel very close to your mother?

Response	6	8	10	12	Total	
NO!	5.9	9.1	9.7	8.7	8.3	
no	4.8	12.8	12.6	12.7	10.6	
yes	18.0	24.6	33.0	35.3	27.4	
YES!	71.3	53.5	44.7	43.3	53.6	
N of Valid	1936	1877	1925	1643	7381	
N of Miss	434	494	239	125	1292	

Table 223: Do you share your thoughts and feelings with your mother?

Response	6	8	10	12	Total	
NO!	11.0	15.3	14.2	12.2	13.2	
no	14.8	23.3	24.5	23.5	21.4	
yes	23.8	25.6	32.3	34.4	28.8	
YES!	50.4	35.8	29.0	30.0	36.6	
N of Valid	1943	1876	1924	1641	7384	
N of Miss	427	495	240	127	1289	

Table 224: My parents ask me what I think before most family decisions affecting me are made.

Response	6	8	10	12	Total	
NO!	12.7	15.3	14.2	13.7	13.9	
no	15.6	22.5	25.7	24.8	22.1	
yes	29.6	31.0	38.9	39.4	34.6	
YES!	42.1	31.2	21.3	22.1	29.4	
N of Valid	1903	1855	1927	1646	7331	
N of Miss	467	516	237	122	1342	

Table 225: Do you share your thoughts and feelings with your father?

Response	6	8	10	12	Total			
NO!	20.9	24.2	24.9	23.3	23.3			
no	18.6	25.3	28.4	28.8	25.2			
yes	24.4	23.4	28.4	30.1	26.5			
YES!	36.0	27.1	18.3	17.8	25.0			
N of Valid	1920	1851	1918	1645	7334			
N of Miss	450	520	246	123	1339			

Table 226: Do you enjoy spending time with your mother?

Response	6	8	10	12	Total	
NO!	5.1	7.8	7.3	7.1	6.8	
no	3.7	8.7	9.9	10.1	8.0	
yes	22.2	35.4	43.1	43.9	35.9	
YES!	69.0	48.1	39.6	38.9	49.3	
N of Valid	1931	1854	1925	1640	7350	
N of Miss	439	517	239	128	1323	

Table 227: Do you enjoy spending time with your father?

Response	8	10	12	Total	
NO! 9.8	12.8	14.8	13.8	12.7	
no 4.8	11.3	11.6	12.2	9.9	
yes 22.3	30.7	39.4	41.6	33.2	
YES! 63.1	45.3	34.2	32.5	44.1	
N of Valid 1903	1838	1909	1635	7285	
N of Miss 467	533	255	133	1388	

Table 228: If I had a personal problem, I could ask my mom or dad for help.

Response	6	8	10	12	Total	
NO!	7.2	11.1	10.8	8.4	9.4	
no	6.4	12.5	14.3	13.0	11.5	
yes	22.1	29.1	37.3	40.1	31.9	
YES!	64.3	47.4	37.6	38.4	47.2	
N of Valid	1910	1845	1919	1649	7323	
N of Miss	460	526	245	119	1350	

Table 229: Do you feel very close to your father?

Response	6	8	10	12	Total	
NO!	11.3	15.9	19.0	18.2	16.0	
no	8.9	16.5	18.7	20.6	16.0	
yes	21.6	25.5	30.8	32.6	27.5	
YES!	58.2	42.0	31.5	28.7	40.5	
N of Valid	1902	1832	1904	1640	7278	
N of Miss	468	539	260	128	1395	

Table 230: My parents give me lots of chances to do fun things with them.

Response	6	8	10	12	Total	
NO!	6.1	9.7	9.8	10.5	9.0	
no	11.6	18.9	23.5	26.0	19.8	
yes 2	27.3	31.1	38.6	37.5	33.5	
YES!	55.0	40.2	28.1	26.0	37.7	
N of Valid 1	1920	1837	1917	1644	7318	
N of Miss	450	534	247	124	1355	

Table 231: My parents ask if I've gotten my homework done.

Response	6	8	10	12	Total	
NO!	4.4	6.5	7.3	11.5	7.3	
no	3.4	9.7	13.8	21.9	11.8	
yes	17.0	29.6	35.9	36.8	29.6	
YES!	75.3	54.3	42.9	29.8	51.4	
N of Valid	1928	1841	1914	1643	7326	
N of Miss	442	530	250	125	1347	

Table 232: People in my family have serious arguments.

Response	6	8	10	12	Total	
NO! 38	3.5	29.4	23.5	23.2	28.9	
no 31	1.8	38.8	42.7	43.9	39.1	
yes 16	5.5	17.9	21.3	22.1	19.4	
YES! 13	3.1	13.8	12.5	10.8	12.6	
N of Valid 19	00 1	1833	1908	1635	7276	
N of Miss 4	70	538	256	133	1397	

Table 233: Would your parents know if you did not come home on time?

Response	6	8	10	12	Total	
NO!	3.7	5.5	4.2	5.5	4.7	
no	6.8	10.5	11.9	13.4	10.5	
yes	21.6	30.8	36.4	41.1	32.2	
YES!	67.9	53.3	47.5	40.0	52.6	
N of Valid	1903	1827	1907	1637	7274	
N of Miss	467	544	257	131	1399	

Table 234: It is important to be honest with your parents, even if they become upset or you get punished.

Response	6	8	10	12	Total	
NO!	3.1	6.2	5.7	5.2	5.1	
no	3.6	8.5	12.3	13.7	9.3	
yes	19.3	31.0	41.9	43.7	33.6	
YES!	74.0	54.2	40.1	37.5	52.0	
N of Valid	1913	1827	1906	1641	7287	
N of Miss	457	544	258	127	1386	

Table 235: My parents notice when I am doing a good job and let me know about it.

Response	6	8	10	12	Total
Never or Almost Never	6.4	10.7	9.0	9.1	8.8
Sometimes	20.2	25.7	30.8	30.6	26.7
Often	27.7	30.2	31.8	29.7	29.9
All the time	45.6	33.4	28.4	30.7	34.7
N of Valid	1911	1817	1895	1641	7264
N of Miss	459	554	269	127	1409

Table 236: How often do your parents tell you they're proud of you for something you've done?

Response	6	8	10	12	Total	
Never or Almost Never	6.2	10.6	10.1	10.0	9.1	
Sometimes	17.6	23.7	28.8	29.2	24.7	
Often	29.4	31.8	33.1	30.5	31.2	
All the time	46.9	34.0	28.0	30.3	35.0	
N of Valid	1895	1810	1897	1638	7240	
N of Miss	475	561	267	130	1433	

Table 237: How many brothers and sisters, including stepbrothers and stepsisters, do you have that are younger than you?

Response	6	8	10	12	Total	
0	31.5	29.1	31.9	32.7	31.3	
1	29.6	29.5	29.9	30.5	29.9	
2	18.2	17.9	17.3	16.1	17.4	
3	8.9	9.4	9.3	9.0	9.2	
4	5.2	5.1	5.1	4.6	5.0	
5	3.2	3.8	2.5	3.4	3.2	
6 or more	3.4	5.2	3.9	3.8	4.1	
N of Valid	1897	1808	1894	1638	7237	
N of Miss	473	563	270	130	1436	

Table 238: How many brothers and sisters, including stepbrothers and stepsisters, do you have that are older than you?

Response	6	8	10	12	Total
0	31.0	31.8	33.5	33.2	32.3
1	25.3	27.6	26.9	28.0	26.9
2	18.0	17.7	16.9	16.9	17.4
3	9.4	8.2	9.8	11.2	9.6
4	6.2	6.5	5.8	4.5	5.8
5	4.2	3.7	2.7	3.1	3
6 or more	5.9	4.5	4.3	3.1	
N of Valid	1906	1803	1897	1637	
N of Miss	464	568	267	131	

Table 239: Have you changed homes in the past year (the last 12 months)?

Response	6	8	10	12	Total	
No	72.1	72.3	76.6	79.7	75.1	
Yes	27.9	27.7	23.4	20.3	24.9	
N of Valid	1895	1790	1893	1634	7212	
N of Miss	475	581	271	134	1461	

Table 240: How many times have you changed homes since kindergarten?

Response	6	8	10	12	Total	
Never	32.6	28.3	27.2	25.4	28.5	
1 or 2 times	31.4	32.4	30.3	32.7	31.7	
3 or 4 times	17.7	18.6	20.1	18.0	18.6	
5 or 6 times	8.2	9.9	10.3	10.7	9.7	
7 or more times	10.1	10.8	12.2	13.1	11.5	
N of Valid	1875	1776	1884	1635	7170	
N of Miss	495	595	280	133	1503	

Table 241: Have you changed schools (including changing from elementary to middle and middle to high school) in the past year?

Response	6	8	10	12	Total
No	65.2	62.6	43.8	81.1	62.6
Yes	34.8	37.4	56.2	18.9	37.4
N of Valid	1867	1763	1877	1630	7137
N of Miss	503	608	287	138	1536

Table 242: How many times have you changed schools since kindergarten (including changing from elementary to middle and middle to high school)?

Response	6	8	10	12	Total	
Never	36.5	18.9	15.9	17.8	22.5	
1 or 2 times	34.8	34.4	26.7	25.1	30.4	
3 or 4 times	16.6	29.3	32.2	32.6	27.5	
5 or 6 times	7.5	10.2	14.5	13.1	11.2	
7 or more times	4.5	7.2	10.7	11.5	8.4	
N of Valid	1877	1779	1881	1631	7168	
N of Miss	493	592	283	137	1505	

Table 243: Has anyone in your family ever had severe alcohol or drug problems?

Response	6	8	10	12	Total	
No	71.3	63.2	56.1	54.8	61.5	
Yes	28.7	36.8	43.9	45.2	38.5	
N of Valid	1874	1757	1862	1625	7118	
N of Miss	496	614	302	143	1555	

Table 244: About how many adults (over 21) have you known personally who in the past year have: used marijuana, crack, cocaine, or other drugs?

Response	6	8	10	12	Total		
0	75.8	68.1	50.9	44.7	60.3		
1	13.0	14.7	17.3	16.1	15.2		
2	5.3	6.4	11.1	11.3	8.4		
3-4	3.5	5.1	8.7	11.5	7.1		
5+	2.4	5.8	12.0	16.4	9.0		
N of Valid	1880	1767	1872	1631	7150		
N of Miss	490	604	292	137	1523		

Table 245: About how many adults (over 21) have you known personally who in the past year have: sold or dealt drugs?

Response	6	8	10	12	Total	
0	88.2	79.5	67.2	61.8	74.5	
1	7.1	9.6	13.0	14.4	10.9	
2	2.6	4.3	8.6	8.5	5.9	
3-4	0.9	2.6	4.1	6.6	3.5	
5+	1.3	4.0	7.1	8.7	5.2	
N of Valid	1870	1763	1867	1630	7130	
N of Miss	500	608	297	138	1543	

Table 246: About how many adults (over 21) have you known personally who in the past year have: done other things that could get them in trouble with the police, like stealing, selling stolen goods, mugging or assaulting others, etc.?

Response	6	8	10	12	Total		
0	81.0	72.1	63.3	61.8	69.8		
1	11.2	12.9	14.6	13.6	13.1		
2	3.2	6.1	8.7	7.8	6.4		
3-4	2.5	3.4	5.1	5.9	4.2		
5+	2.0	5.4	8.2	11.0	6.5		
N of Valid	1877	1763	1869	1629	7138		
N of Miss	493	608	295	139	1535		

Table 247: About how many adults (over 21) have you known personally who in the past year have: gotten drunk or high?

Response	6	8	10	12	Total
0	59.6	44.6	28.2	24.0	39.6
1	20.0	21.3	17.7	16.5	18.9
2	8.6	10.5	13.2	11.7	11.0
3-4	4.7	8.6	13.2	12.3	9.6
5+	7.0	15.0	27.7	35.5	20.9
N of Valid	1876	1755	1870	1627	7128
N of Miss	494	616	294	141	1545

Table 248: How honest were you in filling out this survey?

Response	6	8	10	12	Total	
I was very honest	86.1	81.0	83.8	82.4	83.4	
I was honest pretty much of the time	11.5	15.1	14.1	14.9	13.8	
I was honest some of the time	1.6	3.0	1.6	2.5	2.2	
I was honest once in a while	0.8	0.8	0.4	0.2	0.6	
I was not honest at all	0.0	0.0	0.0	0.0	0.0	
N of Valid	1894	1783	1879	1634	7190	
N of Miss	476	588	285	134	1483	