# 2008 APNA



Arkansas Prevention Needs Assessment Student Survey

**Region 7 Frequency Distribution Report** 

Office of Alcohol and Drug Abuse Prevention Division of Behavioral Health Services Arkansas Department of Human Services March 2009

## Contents

1 INTRODUCTION

#### 2 PERCENTAGE TABLES

17

12

## List of Tables

1	Sex	18
2	Age	18
3	Are you Hispanic or Latino?	18
4	What is your race? Black or African American	19
5	What is your race? Asian	19
6	What is your race? American Indian	19
7	What is your race? Alaska Native	19
8	What is your race? White	20
9	What is your race? Native Hawaiian or Other Pacific Islander	20
10	What is your race? Other	20
11	What is the highest level of schooling completed by your mother or father?	21
12	Think of where you live most of the time. Which of the following people live there with you? Mother	21
13	Think of where you live most of the time. Which of the following people live there with you? Stepmother	21
14	Think of where you live most of the time. Which of the following people live there with you? Foster Mother	22
15	Think of where you live most of the time. Which of the following people live there with you? Grandmother	22
16	Think of where you live most of the time. Which of the following people live there with you? Aunt	22
17	Think of where you live most of the time. Which of the following people live there with you? Father	22

18	Think of where you live most of the time. Which of the following people live there with you? Stepfather	23
19	Think of where you live most of the time. Which of the following people live there with you? Foster Father	23
20	Think of where you live most of the time. Which of the following people live there with you? Grandfather	23
21	Think of where you live most of the time. Which of the following people live there with you? Uncle	23
22	Think of where you live most of the time. Which of the following people live there with you? Other Adults	24
23	Think of where you live most of the time. Which of the following people live there with you? Brother(s)	24
24	Think of where you live most of the time. Which of the following people live there with you? Stepbrother(s)	24
25	Think of where you live most of the time. Which of the following people live there with you? Sister(s)	24
26	Think of where you live most of the time. Which of the following people live there with you? Stepsister(s)	25
27	Think of where you live most of the time. Which of the following people live there with you? Other Children	25
28	In my school, students have lots of chances to help decide things like class activities and rules.	25
29	Teachers ask me to work on special classroom projects	26
30	My teacher(s) notices when I am doing a good job and lets me know about it.	26
31	There are lots of chances for students in my school to get involved in sports, clubs, and other school activities outside of class	26
32	There are lots of chances for students in my school to talk with a teacher one-on-one.	27

33	I feel safe at my school	27
34	The school lets my parents know when I have done something well.	27
35	My teachers praise me when I work hard in school	28
36	Are your school grades better than the grades of most students in your class?	28
37	I have lots of chances to be part of class discussions or activities.	28
38	Now thinking back over the past year in school, how often did you: enjoy being in school?	29
39	Now thinking back over the past year in school, how often did you: hate being in school?	29
40	Now thinking back over the past year in school, how often did you: try to do your best work in school?	29
41	How often do you feel that the school work you are assigned is meaningful and important?	30
42	Putting them all together, what were your grades like last year?	30
43	How important do you think the things you are learning in school are going to be for your later life?	30
44	How interesting are most of your courses to you?	31
45	During the LAST FOUR WEEKS how many whole days of school have you missed because you skipped or 'cut'?	31
46	Think of your four best friends (the friends you feel closest to). In the past year (12 months), how many of your best friends have: participated in clubs, organizations or activities at school?	31
47	Think of your four best friends (the friends you feel closest to). In the past year (12 months), how many of your best friends have: smoked cigarettes?	32

48	Think of your four best friends (the friends you feel closest to). In the past year (12 months), how many of your best friends have: tried beer, wine or hard liquor (for example, vodka, whiskey, or gin) when their parents didn't know about it?	32	58	Think of your four best friends (the friends you feel closest to). In the past year (12 months), how many of your best friends have: stolen or tried to steal a motor vehicle such as a car or motorcycle?	35
49	Think of your four best friends (the friends you feel closest to). In the past year (12 months), how many of your best friends have: made a commitment to stay drug-free?	32	59	Think of your four best friends (the friends you feel closest to). In the past year (12 months), how many of your best friends have: been arrested?	36
50	Think of your four best friends (the friends you feel closest to). In the past year (12 months), how many of your best friends have:	52	60	Think of your four best friends (the friends you feel closest to). In the past year (12 months), how many of your best friends have: dropped out of school?	36
51	used marijuana?	33	61	Think of your four best friends (the friends you feel closest to). In the past year (12 months), how many of your best friends have: been members of a gang?	36
	tried to do well in school?	33	62	What are the chances you would be seen as cool if you: smoked cigarettes?	37
52	Think of your four best friends (the friends you feel closest to). In the past year (12 months), how many of your best friends have: used LSD, cocaine, amphetamines, or other illegal drugs?	33	63	What are the chances you would be seen as cool if you: worked hard at school?	37
53	Think of your four best friends (the friends you feel closest to). In the past year (12 months), how many of your best friends have: been suspended from school?	34	64	What are the chances you would be seen as cool if you: began drinking alcoholic beverages regularly, that is, at least once or twice a month?	37
54	Think of your four best friends (the friends you feel closest to). In the past year (12 months), how many of your best friends have:		65	What are the chances you would be seen as cool if you: defended someone who was being verbally abused at school?	38
55	liked school?	34	66	What are the chances you would be seen as cool if you: smoked marijuana?	38
55	the past year (12 months), how many of your best friends have: carried a handgun?	34	67	What are the chances you would be seen as cool if you: carried a handgun?	38
56	Think of your four best friends (the friends you feel closest to). In the past year (12 months), how many of your best friends have: sold illegal drugs?	35	68	What are the chances you would be seen as cool if you: regularly volunteered to do community service?	39
			69	How old were you when you first: smoked marijuana?	39
57	Think of your four best friends (the friends you feel closest to). In the past year (12 months), how many of your best friends have: regularly attended religious services?	35	70	How old were you when you first: smoked a cigarette, even just a puff?	40

71	How old were you when you first: had more than a sip or two of beer, wine or hard liquor (for example, vodka, whiskey, or gin)? .	40
72	How old were you when you first: began drinking alcoholic beverages regularly, that is, at least once or twice a month?	41
73	How old were you when you first: used phenoxydine (pox, px, breeze)?	41
74	How old were you when you first: got suspended from school? $% \left( {{{\left[ {{{\left[ {{{\left[ {{{\left[ {{{\left[ {{{c}}} \right]}}} \right]_{i}}} \right]_{i}}} \right]_{i}}} \right]_{i}}} \right)} \right)$	42
75	How old were you when you first: got arrested?	42
76	How old were you when you first: carried a handgun?	43
77	How old were you when you first: attacked someone with the idea of seriously hurting them?	43
78	How old were you when you first: belonged to a gang?	44
79	How wrong do you think it is for someone your age to: take a handgun to school?	44
80	How wrong do you think it is for someone your age to: steal anything worth more than \$5?	44
81	How wrong do you think it is for someone your age to: pick a fight with someone?	45
82	How wrong do you think it is for someone your age to: attack someone with the idea of seriously hurting them?	45
83	How wrong do you think it is for someone your age to: stay away from school all day when their parents think they are at school?	45
84	How wrong do you think it is for someone your age to: drink beer, wine or hard liquor (for example, vodka, whiskey, or gin) regularly?	46
85	How wrong do you think it is for someone your age to: smoke cigarettes?	46

86	How wrong do you think it is for someone your age to: smoke marijuana?	46
87	How wrong do you think it is for someone your age to: use LSD, cocaine, amphetamines or another illegal drug?	47
88	At school during the past 12 months, did you receive help from the resource teacher, speech therapist or other special education teacher?	47
89	How many times have you done the following things? done what feels good no matter what.	47
90	How many times have you done the following things? done some- thing dangerous because someone dared you to do it	48
91	How many times have you done the following things? done crazy things even if they are a little dangerous.	48
92	How many times in the past year (12 months) have you: been suspended from school?	49
93	How many times in the past year (12 months) have you: carried a handgun?	49
94	How many times in the past year (12 months) have you: sold illegal drugs?	50
95	How many times in the past year (12 months) have you: stolen or tried to steal a motor vehicle such as a car or motorcycle?	50
96	How many times in the past year (12 months) have you: partic- ipated in clubs, organizations or activities at school?	51
97	How many times in the past year (12 months) have you: been arrested?	51
98	How many times in the past year (12 months) have you: done extra work on your own for school?	52
99	How many times in the past year (12 months) have you: attacked someone with the idea of seriously hurting them?	52

100	How many times in the past year (12 months) have you: been drunk or high at school?	53
101	How many times in the past year (12 months) have you: volun- teered to do community service?	53
102	How many times in the past year (12 months) have you: taken a handgun to school?	54
103	Are you currently on probation, or assigned a probation officer with Juvenile Court?	54
104	Have you ever belonged to a gang?	54
105	If you have ever belonged to a gang, did that gang have a name?	55
106	You're looking at CD's in a music store with a friend. You look up and see her slip a CD under her coat. She smiles and says 'Which one do you want? Go ahead, take it while nobody's around.' There is nobody in sight, no employees and no other customers. What would you do now?	55
107	You are visiting another part of town, and you don't know any of the people your age there. You are walking down the street, and some teenager you don't know is walking toward you. He is about your size, and as he is about to pass you, he deliberately bumps into you and you almost lose your balance. What would you say or do?	55
108	You are at a party at someone's house, and one of your friends offers you a drink containing alcohol. What would you say or do?	56
109	It's 8:00 on a weeknight and you are about to go over to a friend's home when your mother asks you where you are going. You say 'Oh, just going to go hang out with some friends.' She says, 'No, you'll just get into trouble if you go out. Stay home tonight.' What would you do now?	56
110	How often do you attend religious services or activities?	56
111	I do the opposite of what people tell me, just to get them mad.	57
112	I like to see how much I can get away with	57

113	I ignore rules that get in my way	57
114	I think sometimes it's okay to cheat at school	58
115	It is important to think before you act	58
116	Sometimes I think that life is not worth it	58
117	At times I think I am no good at all	59
118	All in all, I am inclined to think that I am a failure. $\ldots$ .	59
119	In the past year, have you felt depressed or sad MOST days, even if you felt okay sometimes?	59
120	It is all right to beat up people if they start the fight	60
121	I think it is okay to take something without asking if you can get away with it	60
122	Sometimes we don't know what we will do as adults, but we may have an idea. Please answer how true these statements may be for you. WHEN I AM AN ADULT I WILL: smoke cigarettes	60
123	Sometimes we don't know what we will do as adults, but we may have an idea. Please answer how true these statements may be for you. WHEN I AM AN ADULT I WILL: drink beer, wine, or liquor.	61
124	Sometimes we don't know what we will do as adults, but we may have an idea. Please answer how true these statements may be for you. WHEN I AM AN ADULT I WILL: smoke marijuana	61
125	Sometimes we don't know what we will do as adults, but we may have an idea. Please answer how true these statements may be for you. WHEN I AM AN ADULT I WILL: use LSD, cocaine, amphetamines or another illegal drug.	61
126	How much do you think people risk harming themselves (phys- ically or in other ways) if they: smoked one or more packs of cigarettes per day?	62

127	How much do you think people risk harming themselves (physically or in other ways) if they: try marijuana once or twice?	62
128	How much do you think people risk harming themselves (physically or in other ways) if they: smoke marijuana regularly?	62
129	How much do you think people risk harming themselves (physically or in other ways) if they: take one or two drinks of an alcoholic beverage (beer, wine, liquor) nearly every day?	63
130	How much do you think people risk harming themselves (physi- cally or in other ways) if they: have five or more drinks once or twice each weekend?	63
131	On how many occasions have you had alcoholic beverages (beer, wine or hard liquor) to drink in your lifetime - more than just a few sips?	63
132	On how many occasions have you had beer, wine or hard liquor to drink during the past 30 days?	64
133	On how many occasions have you used marijuana (grass, pot) or hashish (hash, hash oil) in your lifetime?	64
134	On how many occasions have you used marijuana (grass, pot) or hashish (hash, hash oil) during the past 30 days?	65
135	On how many occasions have you used LSD or other psychedelics in your lifetime?	65
136	On how many occasions have you used LSD or other psychedelics during the past 30 days?	66
137	On how many occasions have you used cocaine or crack in your lifetime?	66
138	On how many occasions have you used cocaine or crack during the past 30 days?	67
139	On how many occasions have you sniffed glue, breathed the con- tents of an aerosol spray can, or inhaled other gases or sprays, in order to get high in your lifetime?	67

140	On how many occasions have you sniffed glue, breathed the con- tents of an aerosol spray can, or inhaled other gases or sprays, in order to get high during the past 30 days?	68
141	On how many occasions have you used phenoxydine (pox, px, breeze) in your lifetime?	68
142	On how many occasions have you used phenoxydine (pox, px, breeze) during the past 30 days?	69
143	On how many occasions have you used sedatives (tranquilizers, such as Valium or Xanax, barbiturates, or sleeping pills) without a doctor telling you to take them, in your lifetime?	69
144	On how many occasions have you used sedatives (tranquilizers, such as Valium or Xanax, barbiturates, or sleeping pills) without a doctor telling you to take them, during the past 30 days?	70
145	On how many occasions have you used Methamphetamines (meth, speed, crank, crystal meth) in your lifetime?	70
146	On how many occasions have you used Methamphetamines (meth, speed, crank, crystal meth) in the past 30 days?	71
147	On how many occasions have you used stimulants, other than Methamphetamines (such as amphetamines, Ritalin or Dexedrine) without a doctor telling you to take them, in your lifetime?	71
148	On how many occasions have you used stimulants, other than Methamphetamines (such as amphetamines, Ritalin or Dexedrine) without a doctor telling you to take them, during the past 30 days?	72
149	On how many occasions have you used heroin or other opiates in your lifetime?	72
150	On how many occasions have you used heroin or other opiates during the past 30 days?	73
151	On how many occasions have you used MDMA ('X', 'E', or ec- stasy) in your lifetime?	73

152	On how many occasions have you used MDMA ('X', 'E', or ec- stasy) during the past 30 days?	74
153	On how many occasions have you taken prescription drugs (such as Valium, Xanax, Ritalin, Adderall, OxyContin, Darvocet, or sleeping pills) on your own-that is, without a doctor telling you to take them in your lifetime?	74
154	On how many occasions have you taken prescription drugs (such as Valium, Xanax, Ritalin, Adderall, OxyContin, Darvocet, or sleeping pills) on your own-that is, without a doctor telling you to take them during the past 30 days?	75
155	On how many occasions have you taken non-prescription medicines such as diet pills (for example, Dietac, Dexatrim or Prolamine), stay-awake pills (for example No-Doz, Vivarin, or Wake), or cough or cold medicines (robos, DXM, etc.) to get high in your lifetime?	75
156	On how many occasions have you taken non-prescription medicines such as diet pills (for example, Dietac, Dexatrim or Prolamine), stay-awake pills (for example No-Doz, Vivarin, or Wake), or cough or cold medicines (robos, DXM, etc.) to get high during the past 30 days?	76
157	On how many occasions have you been drunk or very high from drinking alcoholic beverages during the past 30 days?	76
158	Think back over the last two weeks. How many times have you had five or more alcoholic drinks in a row?	77
159	Have you ever used smokeless tobacco (chew, snuff, plug, dipping tobacco, or chewing tobacco)?	77
160	How often have you taken smokeless tobacco during the past 30 days?	77
161	Have you ever smoked cigarettes?	78
162	How frequently have you smoked cigarettes during the past 30 days?	78

163	During the last month, about how many marijuana cigarettes, or the equivalent, did you smoke a day, on the average?	79
164	If you drank alcohol (not just a sip or taste) in the past year, how did you usually get it?	79
165	If you drank alcohol (not just a sip or taste) in the past year, where did you usually drink it?	80
166	If you smoked cigarettes (not just a puff or drag) in the past year, how did you usually get them?	81
167	If you smoked cigarettes (not just a puff or drag) in the past year, where did you usually smoke them?	82
168	During the past 30 days, how many times did you ride in a car or other vehicle driven by someone who had been drinking alcohol?	82
169	During the past 30 days, how many times did you drive a car or other vehicle when you had been drinking alcohol?	83
170	How wrong would most adults (over 21) in your neighborhood think it is for kids your age: to use marijuana?	83
171	How wrong would most adults (over 21) in your neighborhood think it is for kids your age: to drink alcohol?	83
172	How wrong would most adults (over 21) in your neighborhood think it is for kids your age: to smoke cigarettes?	84
173	How much do each of the following statements describe your neighborhood? crime and/or drug selling	84
174	How much do each of the following statements describe your neighborhood? fights	84
175	How much do each of the following statements describe your neighborhood? lots of empty or abandoned buildings	85
176	How much do each of the following statements describe your neighborhood? lots of graffiti	85
177	If I had to move, I would miss the neighborhood I now live in.	85

178	My neighbors notice when I am doing a good job and let me know about it	86
179	I like my neighborhood.	86
180	There are lots of adults in my neighborhood I could talk to about something important.	86
181	I'd like to get out of my neighborhood	87
182	There are people in my neighborhood who are proud of me when I do something well	87
183	There are people in my neighborhood who encourage me to do my best.	87
184	I feel safe in my neighborhood.	88
185	Which of the following activities for people your age are available in your community? sports teams?	88
186	Which of the following activities for people your age are available in your community? scouting?	88
187	Which of the following activities for people your age are available in your community? boys and girls clubs?	89
188	Which of the following activities for people your age are available in your community? 4-H clubs?	89
189	Which of the following activities for people your age are available in your community? service clubs?	89
190	If a kid smoked marijuana in your neighborhood would he or she be caught by the police?	90
191	If a kid drank some beer, wine or hard liquor (for example, vodka, whiskey, or gin) in your neighborhood would he or she be caught by the police?	90
192	If a kid carried a handgun in your neighborhood would he or she be caught by the police?	90

193	If you wanted to get some cigarettes, how easy would it be for you to get some?	91
194	If you wanted to get some beer, wine or hard liquor (for example, vodka, whiskey, or gin), how easy would it be for you to get some?	91
195	If you wanted to get a drug like cocaine, LSD, or amphetamines, how easy would it be for you to get some?	91
196	If you wanted to get a handgun, how easy would it be for you to get one?	92
197	If you wanted to get some marijuana, how easy would it be for you to get some?	92
198	During the past 12 months, have you participated in any alcohol prevention programs or seen any alcohol prevention messages in your school or community? Yes, a school-based program focused on preventing underage drinking and/or drinking and driving.	92
199	During the past 12 months, have you participated in any alcohol prevention programs or seen any alcohol prevention messages in your school or community? Yes, a community-based program focused on preventing underage drinking and/or drinking and driving (for example, through your church or temple or through youth groups like Boys and Girls Club or 4-H).	93
200	During the past 12 months, have you participated in any alco- hol prevention programs or seen any alcohol prevention messages in your school or community? Yes, a media campaign address- ing underage drinking and/or drinking and driving (for example, newspaper ads, posters, pamphlets, radio, TV).	93
201	During the past 12 months, have you participated in any alcohol prevention programs or seen any alcohol prevention messages in your school or community? No	93
202	How wrong do your parents feel it would be for YOU to: drink beer, wine or hard liquor (for example, vodka, whiskey or gin) regularly?	94
203	How wrong do your parents feel it would be for YOU to: smoke cigarettes?	94

204	How wrong do your parents feel it would be for YOU to: smoke marijuana?	94
205	How wrong do your parents feel it would be for YOU to: steal something worth more than \$5?	95
206	How wrong do your parents feel it would be for YOU to: draw graffiti, write things, or draw pictures on buildings or other property (without the owner's permission)?	95
207	How wrong do your parents feel it would be for YOU to: pick a fight with someone?	95
208	During the past 12 months, have you talked with at least one of your parents about the dangers of underage drinking and/or drinking and driving? By parents, we mean either your biolog- ical parents, adoptive parents, stepparents, or adult guardians - whether or not they live with you.	96
209	Have any of your brothers or sisters ever: drunk beer, wine or hard liquor (for example, vodka, whiskey or gin)?	96
210	Have any of your brothers or sisters ever: smoked marijuana?	96
211	Have any of your brothers or sisters ever: smoked cigarettes?	97
212	Have any of your brothers or sisters ever: taken a handgun to school?	97
213	Have any of your brothers or sisters ever: been suspended or expelled from school?	97
214	The rules in my family are clear.	98
215	People in my family often insult or yell at each other	98
216	When I am not at home, one of my parents knows where I am and who I am with.	98
217	We argue about the same things in my family over and over	99

218	If you drank some beer or wine or liquor (for example, vodka, whiskey, or gin) without your parents' permission, would you be caught by your parents?	99
219	My family has clear rules about alcohol and drug use	99
220	If you carried a handgun without your parents' permission, would you be caught by your parents?	100
221	If you skipped school would you be caught by your parents?	100
222	Do you feel very close to your mother?	100
223	Do you share your thoughts and feelings with your mother?	101
224	My parents ask me what I think before most family decisions affecting me are made.	101
225	Do you share your thoughts and feelings with your father?	101
226	Do you enjoy spending time with your mother?	102
227	Do you enjoy spending time with your father?	102
228	If I had a personal problem, I could ask my mom or dad for help.	102
229	Do you feel very close to your father?	103
230	My parents give me lots of chances to do fun things with them.	103
231	My parents ask if I've gotten my homework done	103
232	People in my family have serious arguments	104
233	Would your parents know if you did not come home on time?	104
234	It is important to be honest with your parents, even if they be- come upset or you get punished.	104
235	My parents notice when I am doing a good job and let me know about it.	105

236	How often do your parents tell you they're proud of you for some- thing you've done?	105
237	How many brothers and sisters, including stepbrothers and step- sisters, do you have that are younger than you?	105
238	How many brothers and sisters, including stepbrothers and step- sisters, do you have that are older than you?	106
239	Have you changed homes in the past year (the last 12 months)?	106
240	How many times have you changed homes since kindergarten? $% \left( {{{\left( {{{\left( {{{\left( {{{\left( {{{c}}} \right)}} \right)}_{i}}} \right)}_{i}}}} \right)} \right)$	106
241	Have you changed schools (including changing from elementary to middle and middle to high school) in the past year?	107
242	How many times have you changed schools since kindergarten (including changing from elementary to middle and middle to high school)?	107
243	Has anyone in your family ever had severe alcohol or drug problems	2107
243 244	Has anyone in your family ever had severe alcohol or drug problems. About how many adults (over 21) have you known personally who in the past year have: used marijuana, crack, cocaine, or other drugs?	?107 108
	About how many adults (over 21) have you known personally who in the past year have: used marijuana, crack, cocaine, or	
244	About how many adults (over 21) have you known personally who in the past year have: used marijuana, crack, cocaine, or other drugs?	108
244 245 246	About how many adults (over 21) have you known personally who in the past year have: used marijuana, crack, cocaine, or other drugs?	108 108

## List of Figures

1	Grade Chart	13
2	Gender Chart	14
3	Age Chart	15
4	Ethnic Origin Chart	16

## **1 INTRODUCTION**

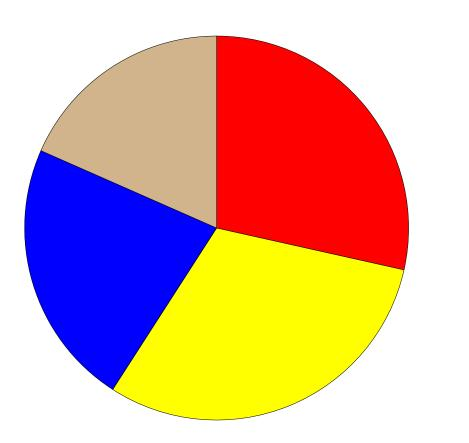
This report was generated from data collected on the 2008 Arkansas Prevention Needs Assessment Student Survey. This report contains basic frequency tables of all data collected and graphs on the selected demographic variables of grade, gender, age and ethnic origin. The graph on ethnic origin is represented as a bar chart rather than as a pie chart. This is because students were allowed to mark more than one response for ethnic origin as opposed to being allowed to mark only one response. The bars represent the percent of students who marked each of the ethnic categories.

Questions regarding the information found in this report can be directed to:

#### **Pride Surveys**

160 Vanderbilt Court Bowling Green, KY 42103 1-800-279-6361 www.pridesurveys.com

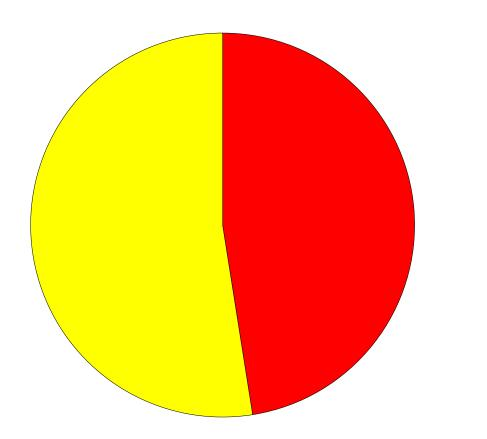
# Grade Chart



6th (28.5)
8th (30.6)
10th (22.5)
12th (18.4)

Figure 1: Grade Chart

# Gender Chart



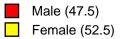
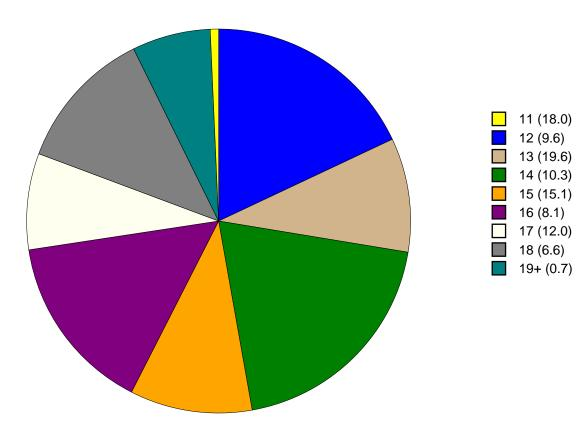
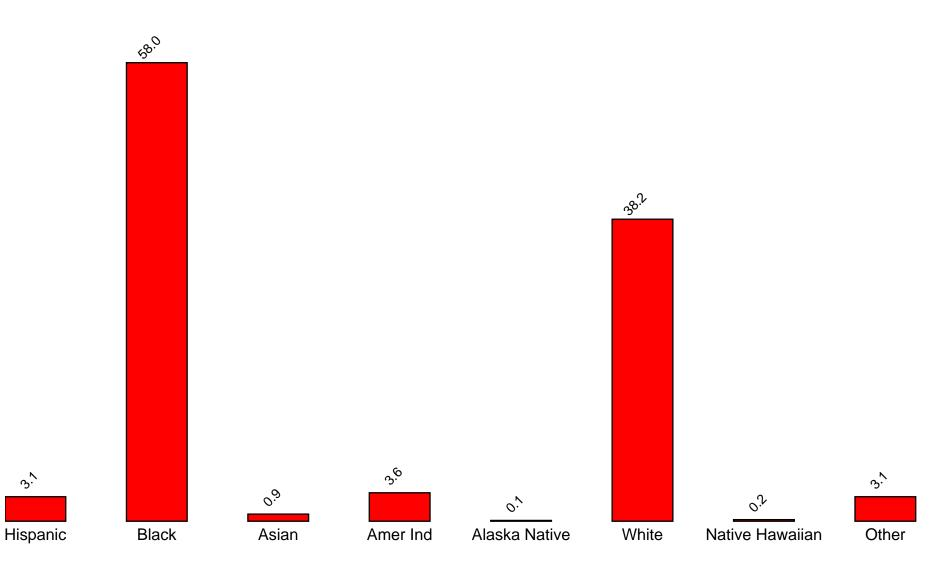


Figure 2: Gender Chart

# Age Chart



# Ethnic Origin Chart



## 2 PERCENTAGE TABLES

The following tables contain frequency distribution detailing how your students responded to each question on the survey. The tables appear in the same order as the questions on the survey. The tables include breakdowns by grade level as well as overall percentages. The *N* of *Valid* row is a frequency count of the number of valid responses to each question for each grade and overall. The *N* of *Miss* row is a frequency count of the number of invalid(marked more than one response) or missing (i.e. did not respond) responses to each question for each grade and overall.

For the questions that allowed more than one response (i.e. race, live with, etc.) each response becomes a separate table. If a student did not mark the response, that was counted as a NO response, and if they did mark the response, that was counted as a YES response. Since a non response is a valid response for these questions, the *N* of *Miss* will always be zero for these questions.

_		-	<u> </u>
1 2	hlo		Sex
Id	סוע	<u>т</u> .	

Response	6	8	10	12	Total
Male	47.5	47.0	46.0	49.9	47.5
Female	52.5	53.0	54.0	50.1	52.5
N of Valid	938	1002	744	605	3289
N of Miss	16	23	8	11	Ĺ

Table 2: Age

Response	6	8	10	12	Total	
10 or younger	0.1	0.0	0.0	0.0	0.0	
11	62.9	0.0	0.0	0.0	18.0	
12	33.3	0.1	0.0	0.0	9.6	
13	3.6	60.7	0.0	0.0	19.6	
14	0.1	33.3	0.4	0.0	10.3	
15	0.0	5.5	60.0	0.0	15.1	
16	0.0	0.4	35.3	0.5	8.1	
17	0.0	0.0	4.2	60.1	12.0	
18	0.0	0.0	0.1	35.7	6.6	
19 or older	0.0	0.0	0.0	3.8	0.7	
N of Valid	951	1019	745	611	3326	
N of Miss	3	6	7	5	21	

Table 3: Are you Hispanic or Latino?

Response	6	8	10	12	Total
No	97.4	96.8	96.5	97.0	96.9
Yes	2.6	3.2	3.5	3.0	3.1
N of Valid	887	975	717	594	317
N of Miss	67	50	35	22	1

Table 4: What is your race? Black or African American

Response	6	8	10	12	Total	
No	41.4	42.3	40.2	44.5	42.0	
Yes	58.6	57.7	59.8	55.5	58.0	
N of Valid	954	1025	752	616	3347	
N of Miss	0	0	0	0	0	

Table 5: What is your race? Asian

Response	6	8	10	12	Total
No	99.4	99.3	98.8	98.7	99.1
Yes	0.6	0.7	1.2	1.3	0.9
N of Valid	954	1025	752	616	334
N of Miss	0	0	0	0	

Table 6: What is your race? American Indian

Response	6	8	10	12	Total
No	95.5	96.8	96.1	97.4	96.4
Yes	4.5	3.2	3.9	2.6	3.
N of Valid	954	1025	752	616	3
N of Miss	0	0	0	0	

Table 7: What	is your	race?	Alaska	Native
---------------	---------	-------	--------	--------

Response	6	8	10	12	Total
No	100.0	100.0	99.7	99.8	99.9
Yes	0.0	0.0	0.3	0.2	
N of Valid	954	1025	752	616	
N of Miss	0	0	0	0	

Table 8: What is your race? White

Response	6	8	10	12	Total
No	63.0	61.4	62.5	59.7	61.8
Yes	37.0	38.6	37.5	40.3	38.2
N of Valid	954	1025	752	616	3347
N of Miss	0	0	0	0	0

Table 9: What is your race? Native Hawaiian or Other Pacific Islander

Response	6	8	10	12	Total
No	99.8	99.8	99.7	99.7	99.8
Yes	0.2	0.2	0.3	0.3	0.2
N of Valid	954	1025	752	616	3347
N of Miss	0	0	0	0	0

Table 10: What is your race? Other

Response	6	8	10	12	Total
No	97.0	96.6	96.9	97.1	96.9
Yes	3.0	3.4	3.1	2.9	
N of Valid	954	1025	752	616	
N of Miss	0	0	0	0	

Response	6	8	10	12	Total	
Completed grade school or less	2.0	2.7	0.7	1.0	1.7	
Some high school	6.4	5.6	11.3	10.4	8.0	
Completed high school	19.0	21.9	22.9	27.1	22.2	
Some college	11.8	14.5	16.5	21.0	15.4	
Completed college	28.8	25.2	27.3	25.3	26.7	
Graduate or professional school after col-	8.2	10.0	7.5	6.9	8.4	
lege						
Don't know	22.7	18.8	12.7	6.1	16.1	
Does not apply	1.2	1.3	1.2	2.1	1.4	
N of Valid	927	997	735	605	3264	
N of Miss	27	28	17	11	83	

Table 11: What is the highest level of schooling completed by your mother or father?

Table 12: Think of where you live most of the time. Which of the following people live there with you? Mother

Response	6	8	10	12	Total
No	14.0	16.0	13.6	18.0	15.3
Yes	86.0	84.0	86.4	82.0	84.7
N of Valid	954	1025	752	616	3347
N of Miss	0	0	0	0	0

Table 13: Think of where you live most of the time. Which of the following people live there with you? Stepmother

Response	6	8	10	12	Total
No	96.1	95.2	96.0	95.8	95.8
Yes	3.9	4.8	4.0	4.2	
N of Valid	954	1025	752	616	
N of Miss	0	0	0	0	

Response 6 8 10 12 Total No 99.1 99.5 99.6 99.5 99.4 Yes 0.9 0.5 0.4 0.5 0.6 N of Valid 954 1025 752 616 3347 N of Miss 0 0 0 0 0

Table 14: Think of where you live most of the time. Which of the following people live there with you? Foster Mother

Table 15: Think of where you live most of the time. Which of the following people live there with you? Grandmother

Response 6	8	10	12	Total
No 80.5	83.7	88.4	88.3	84.7
Yes 19.5	16.3	11.6	11.7	15.3
N of Valid 954	1025	752	616	3347
N of Miss 0	0	0	0	0

Table 16: Think of where you live most of the time. Which of the following people live there with you? Aunt

Response	6	8	10	12	Total
No	90.8	93.4	93.2	95.5	93.0
Yes	9.2	6.6	6.8	4.5	7.0
N of Valid	954	1025	752	616	3347
N of Miss	0	0	0	0	0

Table 17: Think of where you live most of the time. Which of the following people live there with you? Father

Response	6	8	10	12	Total
No	54.2	57.9	61.6	59.4	57.9
Yes	45.8	42.1	38.4	40.6	42.1
N of Valid	954	1025	752	616	3347
N of Miss	0	0	0	0	0

8 12 Response 6 10 Total No 84.6 85.0 80.3 83.9 83.6 Yes 15.4 15.0 19.7 16.116.4 N of Valid 954 1025 752 616 3347 N of Miss 0 0 0 0 0

Table 18: Think of where you live most of the time. Which of the following people live there with you? Stepfather

Table 19: Think of where you live most of the time. Which of the following people live there with you? Foster Father

Response	6	8	10	12	Total
No	99.4	99.8	99.7	100.0	99.7
Yes	0.6	0.2	0.3	0.0	0.
N of Valid	954	1025	752	616	3
N of Miss	0	0	0	0	

Table 20: Think of where you live most of the time. Which of the following people live there with you? Grandfather

Response	6	8	10	12	Total
No	89.5	92.1	94.3	95.0	92.4
Yes	10.5	7.9	5.7	5.0	7.6
N of Valid	954	1025	752	616	334
N of Miss	0	0	0	0	

Table 21: Think of where you live most of the time. Which of the following people live there with you? Uncle

Response	6	8	10	12	Total
No	92.9	93.8	95.6	95.8	94.3
Yes	7.1	6.2	4.4	4.2	í
N of Valid	954	1025	752	616	
N of Miss	0	0	0	0	

Table 22: Think of where you live most of the time. Which of the following people live there with you? Other Adults

Response	6	8	10	12	Total	
No	98.2	97.3	97.1	96.3	97.3	
Yes	1.8	2.7	2.9	3.7	2.7	
N of Valid	954	1025	752	616	3347	
N of Miss	0	0	0	0	0	

Table 23: Think of where you live most of the time. Which of the following people live there with you? Brother(s)

Response	6	8	10	12	Total	
No	52.6	56.6	56.0	64.1	56.7	
Yes	47.4	43.4	44.0	35.9	43.3	
N of Valid	954	1025	752	616	3347	
N of Miss	0	0	0	0	0	

Table 24: Think of where you live most of the time. Which of the following people live there with you? Stepbrother(s)

Response	6	8	10	12	Total
No	95.8	97.1	96.3	97.7	96.7
Yes	4.2	2.9	3.7	2.3	3
N of Valid	954	1025	752	616	
N of Miss	0	0	0	0	

Table 25: Think of where you live most of the time. Which of the following people live there with you? Sister(s)

Response	6	8	10	12	Total
No	54.4	59.0	56.4	63.1	57.9
Yes	45.6	41.0	43.6	36.9	42.1
N of Valid	954	1025	752	616	3347
N of Miss	0	0	0	0	0

Response	6	8	10	12	Total
No	95.9	97.3	96.8	97.7	96.9
Yes	4.1	2.7	3.2	2.3	(T)
N of Valid	954	1025	752	616	
N of Miss	0	0	0	0	

Table 26: Think of where you live most of the time. Which of the following people live there with you? Stepsister(s)

Table 27: Think of where you live most of the time. Which of the following people live there with you? Other Children

Response	6	8	10	12	Total
No	93.2	93.0	91.5	91.2	92.4
Yes	6.8	7.0	8.5	8.8	7.
N of Valid	954	1025	752	616	334
N of Miss	0	0	0	0	

Table 28: In my school, students have lots of chances to help decide things like class activities and rules.

Response	6	8	10	12	Total
NO!	34.0	25.0	23.7	26.4	27.5
no	31.2	34.8	31.9	32.7	32.7
yes	23.8	30.9	34.9	32.7	30.1
YES!	10.9	9.3	9.5	8.2	9.
N of Valid	941	1008	750	609	3
N of Miss	13	17	2	7	

Table 29: Teachers ask me to work on special classroom projects.

Response	6	8	10	12	Total	
NO!	10.9	12.1	12.3	13.4	12.0	
no	18.8	32.1	38.5	39.3	31.1	
yes	41.6	42.4	39.4	39.0	40.9	
YES!	28.7	13.4	9.8	8.3	16.0	
N of Valid	937	1007	748	613	3305	
N of Miss	17	18	4	3	42	

Table 30: My teacher(s) notices when I am doing a good job and lets me know about it.

Response	6	8	10	12	Total
NO!	4.5	7.0	7.5	6.2	6.2
no	8.8	13.5	17.3	21.1	14.5
yes	44.1	45.2	44.9	48.5	45.4
YES!	42.6	34.3	30.2	24.2	33.9
N of Valid	939	1004	744	612	3299
N of Miss	15	21	8	4	48

Table 31: There are lots of chances for students in my school to get involved in sports, clubs, and other school activities outside of class.

Response	6	8	10	12	Total
NO!	7.7	4.3	3.3	2.4	4.7
no 1	12.4	7.4	3.9	9.5	8.4
yes 4	41.7	37.5	34.6	38.3	38.2
YES! 3	38.2	50.8	58.2	49.8	48.7
N of Valid	945	1012	751	613	3321
N of Miss	9	13	1	3	26

Response	6	8	10	12	Total	
NO!	5.1	5.5	6.8	6.5	5.9	
no	12.4	17.9	18.8	20.8	17.1	
yes	42.5	46.0	49.5	48.1	46.2	
YES!	40.0	30.6	24.8	24.5	30.8	
N of Valid	937	1011	749	611	3308	
N of Miss	17	14	3	5	39	

Table 32: There are lots of chances for students in my school to talk with a teacher one-on-one.

Table 33: I feel safe at my school.

Response	6	8	10	12	Total	
NO! 11	7	15.1	17.8	16.9	15.1	
no 14	.2	18.3	22.5	18.4	18.1	
yes 40	).1	45.7	45.8	48.8	44.7	
YES! 34	l.0	20.9	13.9	15.9	22.1	
N of Valid 93	38	1005	747	609	3299	
N of Miss	16	20	5	7	48	

Table 34: The school lets my parents know when I have done something well.

Response	6	8	10	12	Total
NO! 9	.9	19.0	26.4	29.0	19.9
no 18	.1	34.9	39.1	40.4	32.1
yes 41	.7	31.6	24.7	24.4	31.5
YES! 30	.3	14.6	9.7	6.2	16.4
N of Valid 93	33 :	1001	749	611	3294
N of Miss	21	24	3	5	53

Table 35: My teachers praise me when I work hard in school.

Response	6	8	10	12	Total
NO!	12.7	16.4	16.1	16.9	15.4
no	22.4	32.5	38.3	34.9	31.4
yes	40.6	36.7	34.1	40.1	37.8
YES!	24.4	14.5	11.4	8.2	15.4
N of Valid	932	995	744	611	3282
N of Miss	22	30	8	5	65

Table 36: Are your school grades better than the grades of most students in your class?

Response	6	8	10	12	Total
NO!	8.5	6.7	6.7	4.3	6.7
no	25.5	24.4	24.3	23.6	24.5
yes	44.1	46.8	49.1	52.2	47.6
YES!	21.9	22.1	20.0	19.9	21.1
N of Valid	929	1004	750	609	3292
N of Miss	25	21	2	7	55

Table 37: I have lots of chances to be part of class discussions or activities.

Response	6	8	10	12	Total	
NO!	7.6	6.4	3.3	3.9	5.6	
no 16	6.5	16.1	14.6	15.9	15.8	
yes 42	2.5	49.4	57.2	57.3	50.7	
YES! 33	3.4	28.2	24.9	22.9	27.9	
N of Valid 9	929	1005	748	611	3293	
N of Miss	25	20	4	5	54	

Response	6	8	10	12	Total	
Never	8.6	9.1	9.0	7.9	8.7	
Seldom	8.0	8.7	9.6	12.2	9.4	
Sometimes	42.9	43.8	42.7	46.1	43.7	
Often 2	20.1	24.0	24.0	23.7	22.8	
Almost always	20.4	14.3	14.7	10.2	15.4	
N of Valid	932	1008	747	608	3295	
N of Miss	22	17	5	8	52	

Table 38: Now thinking back over the past year in school, how often did you: enjoy being in school?

Table 39: Now thinking back over the past year in school, how often did you: hate being in school?

Response	6	8	10	12	Total	
Never 20	.6	10.6	10.7	7.2	12.8	
Seldom 19	.1	19.4	21.6	21.6	20.2	
Sometimes 34	.1	39.9	36.4	37.2	37.0	
Often 13	.3	18.1	19.2	21.5	17.6	
Almost always 12	.9	12.1	12.1	12.5	12.4	
N of Valid 92	27	1002	745	610	3284	
N of Miss 2	27	23	7	6	63	

Table 40: Now thinking back over the past year in school, how often did you: try to do your best work in school?

Response	6	8	10	12	Total
Never	1.2	0.8	0.5	1.3	0.9
Seldom	1.8	0.9	2.8	2.0	1.8
Sometimes	6.9	9.7	11.4	15.9	10.5
Often	15.6	23.7	27.8	34.8	24.4
Almost always	74.4	64.9	57.4	46.0	62.4
N of Valid	927	997	744	609	3277
N of Miss	27	28	8	7	70

Response	6	8	10	12	Total	
Never	5.9	5.1	5.2	5.4	5.4	
Seldom	6.6	12.5	13.9	16.8	11.9	
Sometimes	22.7	27.4	33.2	34.9	28.8	
Often	27.7	29.9	28.6	27.0	28.4	
Almost always	37.1	25.1	19.0	16.0	25.4	
N of Valid	928	1000	746	608	3282	
N of Miss	26	25	6	8	65	

Table 41: How often do you feel that the school work you are assigned is meaningful and important?

Table 42: Putting them all together, what were your grades like last year?

Response	6	8	10	12	Total
Mostly F's	1.5	1.5	1.1	1.0	1.3
Mostly D's	3.6	5.0	5.9	5.5	4.9
Mostly C's	18.0	23.2	27.1	33.2	24.5
Mostly B's	40.0	38.7	43.5	41.0	40.6
Mostly A's	36.9	31.7	22.4	19.3	28.6
N of Valid	878	946	728	597	3149
N of Miss	76	79	24	19	198

Table 43: How important do you think the things you are learning in school are going to be for your later life?

Response	6	8	10	12	Total
Very important	70.2	52.2	39.8	28.6	50.1
Quite important	15.6	23.3	21.8	26.1	21.3
Fairly important	9.4	16.6	22.5	28.2	18.1
Slightly important	3.4	6.1	12.9	14.1	8.4
Not at all important	1.3	1.8	2.9	3.0	2.1
N of Valid	933	1010	751	609	3303
N of Miss	21	15	1	7	44

Table 44: How interesting are most of your courses to you?

Response	6	8	10	12	Total
Very interesting and stimulating	29.4	17.5	11.2	8.5	17.7
Quite interesting	29.0	27.6	25.2	23.0	26.6
Fairly interesting	26.3	32.5	36.8	37.3	32.7
Slightly dull	9.8	15.6	20.4	23.3	16.5
Very dull	5.5	6.8	6.3	7.9	6.5
N of Valid	916	1003	749	609	3277
N of Miss	38	22	3	7	70

Table 45: During the LAST FOUR WEEKS how many whole days of school have you missed because you skipped or 'cut'?

Response	6	8	10	12	Total
None	77.2	75.7	79.3	58.5	73.8
1	7.8	8.8	7.0	17.5	(
2	5.9	5.5	4.4	8.0	
3	3.6	4.8	4.8	7.0	
4-5	3.8	3.8	3.2	7.0	
6-10	0.9	0.8	0.7	2.0	
11 or more	0.8	0.5	0.5	0.0	
N of Valid	914	991	743	600	
N of Miss	40	34	9	16	

Table 46: Think of your four best friends (the friends you feel closest to). In the past year (12 months), how many of your best friends have: participated in clubs, organizations or activities at school?

Response	6	8	10	12	Total
0 15	.5 1	15.9	11.7	14.1	14.5
1 13	.3 1	13.2	13.7	14.6	13.6
2 18	.1 1	19.7	17.0	20.4	18.8
3 14	.0 1	16.2	17.8	14.1	15.6
4 39	.2 3	35.1	39.8	36.8	37.6
N of Valid 91	19 1	L001	746	603	3269
N of Miss 3	35	24	6	13	78

Response	58	10	12	Total	
0 88.	l 69.0	56.1	45.7	67.1	
1 6.	7 14.0	14.0	15.6	12.3	
2 2.2	6.8	10.1	12.5	7.3	
3 1.:	2 4.3	7.7	7.5	4.8	
4 1.	7 5.9	12.1	18.8	8.5	
N of Valid 90	9 1000	743	602	3254	
N of Miss 4	5 25	9	14	93	

Table 47: Think of your four best friends (the friends you feel closest to). In the past year (12 months), how many of your best friends have: smoked cigarettes?

Table 48: Think of your four best friends (the friends you feel closest to). In the past year (12 months), how many of your best friends have: tried beer, wine or hard liquor (for example, vodka, whiskey, or gin) when their parents didn't know about it?

Response	6	8	10	12	Total	
0	80.7	56.1	29.0	25.1	51.1	
1	8.7	14.3	18.3	11.3	13.1	
2	5.2	10.2	13.2	15.8	10.5	
3	1.6	5.3	11.4	9.8	6.5	
4	3.8	14.1	28.1	38.0	18.8	
N of Valid	912	996	744	602	3254	
N of Miss	42	29	8	14	93	

Table 49: Think of your four best friends (the friends you feel closest to). In the past year (12 months), how many of your best friends have: made a commitment to stay drug-free?

Response	6	8	10	12	Total		
0	11.4	19.9	27.6	30.6	21.2		
1	5.3	9.0	14.2	18.5	10.9		
2	5.5	8.9	11.3	12.0	9.1		
3	8.8	10.2	9.4	10.9	9.7		
4	69.1	51.9	37.5	28.0	49.1		
N of Valid	914	996	744	599	3253		
N of Miss	40	29	8	17	94		

Response	6	8	10	12	Total
0	94.5	78.1	58.6	46.1	72.3
1	2.5	7.9	13.3	13.8	8.7
2	1.2	5.1	9.4	12.6	6.4
3	0.5	3.7	5.7	8.5	4.2
4	1.2	5.1	12.9	19.0	:
N of Valid	910	991	742	601	
N of Miss	44	34	10	15	

Table 50: Think of your four best friends (the friends you feel closest to). In the past year (12 months), how many of your best friends have: used marijuana?

Table 51: Think of your four best friends (the friends you feel closest to). In the past year (12 months), how many of your best friends have: tried to do well in school?

Response	6	8	10	12	Total		
0	3.2	4.3	3.4	4.0	3.7		
1	4.2	4.5	6.2	5.9	5.1		
2	6.2	9.7	13.5	13.2	10.2		
3	13.5	15.1	16.9	21.1	16.1		
4	72.9	66.3	60.1	55.8	64.8		
N of Valid	920	995	741	597	3253		
N of Miss	34	30	11	19	94		

Table 52: Think of your four best friends (the friends you feel closest to). In the past year (12 months), how many of your best friends have: used LSD, cocaine, amphetamines, or other illegal drugs?

Response	6	8	10	12	Total
0	96.4	91.1	86.0	86.8	90.6
1	1.5	4.2	7.1	6.2	4.5
2	0.8	1.6	3.4	3.0	2
3	0.0	1.3	1.5	0.8	
4	1.3	1.8	2.0	3.2	
N of Valid	909	1000	745	600	
N of Miss	45	25	7	16	

Response 6	8	10	12	Total
0 52.5	41.2	40.7	56.7	47.1
1 23.0	19.9	21.3	14.5	20.1
2 11.2	14.4	15.0	13.0	13.4
3 3.9	8.8	6.6	5.7	6.3
4 9.5	15.6	16.4	10.2	13.1
N of Valid 909	999	742	600	3250
N of Miss 45	26	10	16	97

Table 53: Think of your four best friends (the friends you feel closest to). In the past year (12 months), how many of your best friends have: been suspended from school?

Table 54: Think of your four best friends (the friends you feel closest to). In the past year (12 months), how many of your best friends have: liked school?

Response	6	8	10	12	Total		
0	20.5	25.8	25.5	30.5	25.1		
1	11.9	12.2	14.4	11.9	12.6		
2	15.0	20.6	21.6	21.6	19.4		
3	16.1	15.7	15.9	14.4	15.7		
4	36.4	25.7	22.5	21.5	27.2		
N of Valid	917	997	741	596	3251		
N of Miss	37	28	11	20	96		

Table 55: Think of your four best friends (the friends you feel closest to). In the past year (12 months), how many of your best friends have: carried a handgun?

Response	6	8	10	12	Total
0	92.8	87.5	86.7	83.6	88.1
1	3.7	5.7	5.3	5.8	5.1
2	1.5	2.9	2.7	3.3	2.5
3	0.4	1.0	1.2	1.3	1
4	1.5	2.9	4.2	5.8	
N of Valid	914	1002	742	599	
N of Miss	40	23	10	17	

Response	6	8	10	12	Total
0	96.5	88.9	80.5	77.9	87.1
1	1.3	4.9	7.2	8.2	5.0
2	0.6	3.1	5.4	5.5	3.4
3	1.1	0.9	2.2	3.0	1.
4	0.6	2.1	4.7	5.4	
N of Valid	908	993	740	596	
N of Miss	46	32	12	20	

Table 56: Think of your four best friends (the friends you feel closest to). In the past year (12 months), how many of your best friends have: sold illegal drugs?

Table 57: Think of your four best friends (the friends you feel closest to). In the past year (12 months), how many of your best friends have: regularly attended religious services?

Response	6	8	10	12	Total	
0	28.0	27.1	22.3	21.7	25.2	
1	8.6	12.5	14.3	16.4	12.6	
2	9.9	17.3	20.5	23.4	17.2	
3	11.6	14.9	14.4	13.9	13.7	
4	41.9	28.3	28.5	24.6	31.4	
N of Valid	879	987	741	598	3205	
N of Miss	75	38	11	18	142	

Table 58: Think of your four best friends (the friends you feel closest to). In the past year (12 months), how many of your best friends have: stolen or tried to steal a motor vehicle such as a car or motorcycle?

Response	6	8	10	12	Total
0	94.5	91.7	89.5	92.3	92.1
1	2.9	3.9	5.1	3.5	3.
2	1.0	1.7	2.0	2.0	
3	0.3	1.0	0.9	0.7	
4	1.2	1.7	2.4	1.5	
N of Valid	917	1000	745	600	
N of Miss	37	25	7	16	

Response	6	8	10	12	Total
0	88.0	72.5	66.8	66.7	74.5
1	7.7	12.5	16.9	16.8	13.0
2	1.6	7.7	7.1	7.7	5.9
3	0.9	2.4	2.8	3.0	2.2
4	1.8	4.8	6.3	5.9	4.5
N of Valid	910	997	744	597	3248
N of Miss	44	28	8	19	99

Table 59: Think of your four best friends (the friends you feel closest to). In the past year (12 months), how many of your best friends have: been arrested?

Table 60: Think of your four best friends (the friends you feel closest to). In the past year (12 months), how many of your best friends have: dropped out of school?

Response	6	8	10	12	Total
0	92.5	92.5	84.9	77.0	87.9
1	4.7	3.9	9.7	14.5	7.
2	1.6	1.9	3.2	4.5	
3	0.3	1.1	0.5	1.7	
4	0.9	0.6	1.6	2.3	
N of Valid	917	997	744	599	
N of Miss	37	28	8	17	

Table 61: Think of your four best friends (the friends you feel closest to). In the past year (12 months), how many of your best friends have: been members of a gang?

Response	6	8	10	12	Total
0	84.0	72.3	68.9	75.6	75.4
1	5.8	9.6	8.1	6.7	7.7
2	3.5	5.1	5.0	5.8	4.8
3	2.0	2.3	3.0	2.5	2.4
4	4.7	10.6	15.1	9.3	9.
N of Valid	912	997	743	599	32
N of Miss	42	28	9	17	

Response	6	8	10	12	Total		
No or very little chance	86.3	68.2	62.4	61.5	70.7		
Little chance	6.1	13.3	14.6	18.3	12.5		
Some chance	3.5	10.1	13.3	12.5	9.4		
Pretty good chance	1.3	3.9	5.5	4.8	3.7		
Very good chance	2.7	4.4	4.2	2.8	3.6		
N of Valid	913	997	742	600	3252		
N of Miss	41	28	10	16	95		

Table 62: What are the chances you would be seen as cool if you: smoked cigarettes?

Table 63: What are the chances you would be seen as cool if you: worked hard at school?

Response	6	8	10	12	Total	
No or very little chance	7.4	12.0	12.0	12.8	10.9	
Little chance	5.8	12.8	15.1	14.6	11.7	
Some chance	10.4	18.5	19.7	25.8	17.8	
Pretty good chance	17.4	18.8	19.7	19.1	18.7	
Very good chance	59.0	37.9	33.5	27.6	40.9	
N of Valid	919	1000	741	601	3261	
N of Miss	35	25	11	15	86	

Table 64: What are the chances you would be seen as cool if you: began drinking alcoholic beverages regularly, that is, at least once or twice a month?

Response	6	8	10	12	Total
No or very little chance	83.8	61.8	43.6	37.4	59.3
Little chance	6.8	12.3	15.0	13.2	11.5
Some chance	3.1	10.9	16.5	22.0	12.0
Pretty good chance	2.8	7.8	14.9	15.4	9.4
Very good chance	3.6	7.2	9.9	12.0	7.7
N of Valid	918	995	745	599	3257
N of Miss	36	30	7	17	90

Response	6	8	10	12	Total	
No or very little chance	28.7	19.6	18.8	16.4	21.4	
Little chance	9.1	11.9	12.9	13.0	11.5	
Some chance	12.7	19.7	21.1	21.7	18.4	
Pretty good chance	16.5	19.8	21.7	25.4	20.3	
Very good chance	33.0	29.1	25.5	23.5	28.3	
N of Valid	913	1001	745	599	3258	
N of Miss	41	24	7	17	89	

Table 65: What are the chances you would be seen as cool if you: defended someone who was being verbally abused at school?

Table 66: What are the chances you would be seen as cool if you: smoked marijuana?

Response	6	8	10	12	Total
No or very little chance	90.7	72.4	57.7	50.1	70.1
Little chance	3.3	7.0	11.8	15.7	8.6
Some chance	1.3	6.2	10.9	13.5	7.3
Pretty good chance	1.4	6.3	8.4	10.4	6.2
Very good chance	3.3	8.1	11.2	10.4	7.9
N of Valid	911	1000	740	599	3250
N of Miss	43	25	12	17	97

Table 67: What are the chances you would be seen as cool if you: carried a handgun?

Response	6	8	10	12	Total
No or very little chance	86.9	73.9	69.9	67.6	75.5
Little chance	4.2	8.5	10.8	11.2	8.3
Some chance	2.9	6.5	6.9	9.2	6.1
Pretty good chance	1.4	3.6	5.2	5.7	3.8
Very good chance	4.6	7.4	7.3	6.4	6.4
N of Valid	911	995	743	598	3247
N of Miss	43	30	9	18	100

Response	6	8	10	12	Total	
No or very little chance	29.3	38.3	37.2	35.4	35.0	
Little chance	11.7	16.8	20.6	19.5	16.7	
Some chance	13.0	17.5	17.6	20.4	16.8	
Pretty good chance	13.7	13.0	11.7	11.4	12.6	
Very good chance	32.3	14.5	12.9	13.4	18.9	
N of Valid	911	995	744	599	3249	
N of Miss	43	30	8	17	98	

Table 68: What are the chances you would be seen as cool if you: regularly volunteered to do community service?

Response	6	8	10	12	Total
Never	99.1	88.9	76.7	63.2	84.3
10 or younger	0.3	1.2	2.0	1.0	1.1
11	0.4	2.0	1.5	1.3	1.
12	0.1	2.3	2.0	3.5	1
13	0.0	4.2	4.3	2.8	
14	0.0	1.1	6.5	4.1	
15	0.0	0.4	5.9	6.6	
16	0.0	0.0	1.2	11.3	
17 or older	0.0	0.0	0.0	6.1	
N of Valid	932	1009	750	603	
N of Miss	22	16	2	13	

Table 69: How old were you when you first: smoked marijuana?

Response	6	8	10	12	Total
Never	84.2	66.3	54.9	48.2	65.4
10 or younger	11.0	12.6	13.8	13.3	12.6
11	3.5	6.0	5.5	4.0	4.8
12	1.1	6.7	5.2	5.5	4.5
13	0.1	6.8	5.8	4.0	4.1
14	0.1	1.4	5.9	6.2	2.9
15	0.0	0.3	6.6	5.7	2.6
16	0.0	0.0	2.4	6.8	1.8
17 or older	0.0	0.0	0.0	6.3	1.2
N of Valid	924	1007	747	600	3278
N of Miss	30	18	5	16	69

Table 70: How old were you when you first: smoked a cigarette, even just a puff?

Table 71: How old were you when you first: had more than a sip or two of beer, wine or hard liquor (for example, vodka, whiskey, or gin)?
---

Response	6	8	10	12	Total		
Never	78.2	53.2	33.4	23.5	50.3		
10 or younger	13.2	12.9	12.3	9.7	12.3		
11	7.0	8.2	4.3	2.8	6.0		
12	1.3	9.8	6.7	4.8	5.8		
13	0.1	11.0	10.7	7.5	7.2		
14	0.0	4.1	14.2	10.0	6.3		
15	0.0	0.6	13.9	11.2	5.4		
16	0.0	0.1	4.4	16.8	4.1		
17 or older	0.1	0.0	0.3	13.7	2.6		
N of Valid	924	998	749	600	3271		
N of Miss	30	27	3	16	76		

Response	6	8	10	12	Total
Never	97.3	87.2	72.6	60.2	81.8
10 or younger	1.5	2.5	0.8	0.8	1.5
11	0.9	1.5	0.9	0.0	0.9
12	0.2	3.0	1.6	1.0	1.5
13	0.0	3.9	3.2	2.7	2.4
14	0.0	1.6	7.6	3.8	2.9
15	0.0	0.3	10.3	6.7	3.7
16	0.0	0.0	2.8	12.2	2.9
17 or older	0.1	0.1	0.1	12.7	2.4
N of Valid	926	1004	747	600	3277
N of Miss	28	21	5	16	70

Table 72: How old were you when you first: began drinking alcoholic beverages regularly, that is, at least once or twice a month?

Table 73: How old were you when you first: used phenoxydine (pox, px, breeze)?

Response	6	8	10	12	Total
Never	100.0	100.0	100.0	100.0	100.0
10 or younger	0.0	0.0	0.0	0.0	0.0
11	0.0	0.0	0.0	0.0	0.0
12	0.0	0.0	0.0	0.0	0.0
13	0.0	0.0	0.0	0.0	0.0
14	0.0	0.0	0.0	0.0	0.0
15	0.0	0.0	0.0	0.0	0.0
16	0.0	0.0	0.0	0.0	0.0
17 or older	0.0	0.0	0.0	0.0	0.0
N of Valid	912	997	746	596	3251
N of Miss	42	28	6	20	96

Response	6	8	10	12	Total
Never	74.1	61.5	54.8	59.0	63.1
10 or younger	14.3	10.7	11.1	6.4	11.0
11	8.8	6.5	3.9	2.8	5.9
12	2.5	10.2	4.0	3.7	5.4
13	0.2	7.5	8.1	4.8	5.1
14	0.1	3.2	9.4	5.9	4.2
15	0.0	0.4	6.4	8.2	3.1
16	0.0	0.0	2.1	6.7	1.7
17 or older	0.0	0.0	0.1	2.5	0.5
N of Valid	922	993	745	598	3258
N of Miss	32	32	7	18	89

Table 74: How old were you when you first: got suspended from school?

Table 75: How old	were you when you fir	st: got arrested?
-------------------	-----------------------	-------------------

Response	6	8	10	12	Total
Never	96.9	89.7	84.7	81.6	89.1
10 or younger	1.0	0.5	0.4	0.5	0.
11	1.2	1.8	0.3	0.5	
12	0.9	2.6	1.2	1.3	
13	0.0	3.6	3.2	1.3	
14	0.0	1.6	3.9	1.2	
15	0.0	0.3	4.8	2.7	
16	0.0	0.0	1.5	5.2	
17 or older	0.0	0.0	0.0	5.7	
N of Valid	915	1007	745	597	
N of Miss	39	18	7	19	

Response	6	8	10	12	Total
Never	95.5	92.6	89.5	88.8	92.0
10 or younger	2.2	1.7	1.3	1.8	1.8
11	1.3	1.3	0.5	0.3	1
12	0.9	1.3	0.5	0.2	
13	0.1	1.6	1.6	0.3	
14	0.0	1.1	3.0	1.8	
15	0.0	0.3	2.7	1.2	
16	0.0	0.0	0.7	2.5	
17 or older	0.0	0.1	0.1	3.0	
N of Valid	914	999	745	596	
N of Miss	40	26	7	20	

Table 76: How old were you when you first: carried a handgun?

Table 77: How old were you when you first: attacked someone with the idea of seriously hurting them	em?
---	-----

Response	6	8	10	12	Total
Never	82.3	71.1	67.9	71.4	73.6
10 or younger	7.4	5.8	6.0	4.3	6.0
11	7.2	3.1	3.1	1.3	3.9
12	2.8	6.5	4.0	2.0	4.1
13	0.2	9.8	4.4	2.8	4.6
14	0.0	3.2	6.3	3.8	3.1
15	0.0	0.4	6.4	3.8	2.3
16	0.0	0.0	1.6	5.0	1.
17 or older	0.1	0.2	0.1	5.5	
N of Valid	920	1003	745	601	
N of Miss	34	22	7	15	

Response	6	8	10	12	Total
Never	95.0	90.1	86.9	88.9	90.5
10 or younger	2.1	0.9	1.1	1.8	1.4
11	1.7	1.1	0.7	0.3	1.0
12	0.8	2.3	0.8	0.3	1.2
13	0.3	3.6	1.6	1.0	1.7
14	0.1	1.7	3.5	1.3	1.6
15	0.0	0.3	3.9	2.3	1.4
16	0.0	0.1	1.6	1.8	0.7
17 or older	0.0	0.0	0.0	2.2	0.4
N of Valid	924	1008	748	601	3281
N of Miss	30	17	4	15	66

Table 78: How old were you when you first: belonged to a gang?

Table 79: How wrong do you think it is for someone your age to: take a handgun to school?

Response	6	8	10	12	Total
Very wrong	93.3	85.1	84.4	88.9	87.9
Wrong	4.8	9.8	9.2	6.3	7.6
A little bit wrong	0.7	3.9	4.0	2.7	2.8
Not wrong at all	1.2	1.3	2.4	2.2	1.
N of Valid	939	1011	748	602	3
N of Miss	15	14	4	14	

Table 80: How wrong do you think it is for someone your age to: steal anything worth more than \$5?

Response	6	8	10	12	Total
Very wrong	71.0	59.8	59.0	62.6	63.3
Wrong	22.7	27.3	27.7	24.3	25.6
A little bit wrong	4.6	10.8	9.8	10.5	8.8
Not wrong at all	1.6	2.1	3.5	2.7	2.4
N of Valid	929	1007	746	601	3283
N of Miss	25	18	6	15	64

Response	6	8	10	12	Total	 
Very wrong	58.7	43.4	46.2	48.5	49.3	
Wrong	27.4	30.1	29.4	29.3	29.0	
A little bit wrong	10.6	21.6	20.1	18.2	17.5	
Not wrong at all	3.3	4.9	4.3	4.0	4.2	
N of Valid	927	1002	746	600	3275	
N of Miss	27	23	6	16	72	

Table 81: How wrong do you think it is for someone your age to: pick a fight with someone?

Table 82: How wrong do you think it is for someone your age to: attack someone with the idea of seriously hurting them?

Response	6	8	10	12	Total
Very wrong	78.9	63.7	57.8	59.0	65.8
Wrong	12.9	19.6	20.7	22.4	18.5
A little bit wrong	5.2	11.6	14.6	12.8	10.7
Not wrong at all	3.0	5.1	6.8	5.8	5.0
N of Valid	930	1010	747	602	3289
N of Miss	24	15	5	14	58

Table 83: How wrong do you think it is for someone your age to: stay away from school all day when their parents think they are at school?

Response	6	8	10	12	Total
Very wrong	82.5	64.5	52.2	48.0	63.8
Wrong	12.1	22.3	26.5	28.7	21.6
A little bit wrong	3.1	9.3	15.8	16.3	10.3
Not wrong at all	2.3	3.8	5.5	7.0	4.3
N of Valid	931	1007	747	602	3287
N of Miss	23	18	5	14	60

Table 84: How wrong do you think it is for someone your age to: drink beer, wine or hard liquor (for example, vodka, whiskey, or gin) regularly?

Response	6	8	10	12	Total	
Very wrong	86.6	62.8	43.0	38.0	60.5	
Wrong	8.8	19.4	21.0	18.8	16.7	
A little bit wrong	2.6	12.4	21.1	24.1	13.7	
Not wrong at all	2.0	5.4	14.8	19.1	9.1	
N of Valid	931	1010	748	602	3291	
N of Miss	23	15	4	14	56	

Table 85: How wrong do you think it is for someone your age to: smoke cigarettes?

Response	5 6	8 10	12	Total
Very wrong 86.	7 68.	<b>56.8</b>	47.1	67.2
Wrong 9.3	3 18.	20.4	20.6	16.8
A little bit wrong 2.3	87.0	i 12.7	16.8	9.0
Not wrong at all 1.7	7 5.0	) 10.1	15.5	7.1
N of Valid 928	3 100	746	601	3282
N of Miss 20	5 18	6	15	65

Table 86: How wrong do you think it is for someone your age to: smoke marijuana?

Response	6	8	10	12	Total
Very wrong	94.8	81.3	67.7	56.8	77.6
Wrong	2.8	9.8	12.9	15.3	9.5
A little bit wrong	0.8	5.3	8.3	14.6	6.4
Not wrong at all	1.6	3.6	11.0	13.3	6.5
N of Valid	928	1007	743	602	3280
N of Miss	26	18	9	14	67

Response	6	8	10	12	Total
Very wrong	96.3	92.9	91.6	90.2	93.1
Wrong	1.9	4.6	4.8	5.0	4.0
A little bit wrong	0.3	1.5	1.7	2.3	1.4
Not wrong at all	1.4	1.1	1.9	2.5	
N of Valid	929	1007	746	602	
N of Miss	25	18	6	14	

Table 87: How wrong do you think it is for someone your age to: use LSD, cocaine, amphetamines or another illegal drug?

Table 88: At school during the past 12 months, did you receive help from the resource teacher, speech therapist or other special education teacher?

Response	6	8	10	12	Total	 		
No	82.1	87.9	92.3	90.8	87.9			
Yes	17.9	12.1	7.7	9.2	12.1			
N of Valid	820	911	689	546	2966			
N of Miss	134	114	63	70	381	 		

Table 89: How many times have you done the following things? done what feels good no matter what.

Response	6	8	10	12	Total	
Never	50.0	33.4	24.6	21.0	33.8	
I've done it, but not in the past year	15.2	15.7	11.7	10.7	13.7	
Less than once a month	5.4	9.3	11.1	13.6	9.4	
About once a month	4.6	8.3	11.3	9.5	8.1	
2 or 3 times a month	6.6	10.0	13.8	14.4	10.7	
Once a week or more	18.2	23.3	27.5	30.8	24.2	
N of Valid	920	991	737	590	3238	
N of Miss	34	34	15	26	109	

Response	6	8	10	12	Total
Never	73.0	61.1	57.5	53.0	62.2
I've done it, but not in the past year	14.6	20.6	21.2	23.2	19.5
Less than once a month	5.2	7.8	7.8	10.9	7.6
About once a month	1.8	4.1	5.8	4.5	3.9
2 or 3 times a month	1.7	3.2	4.9	4.7	3.4
Once a week or more	3.7	3.1	2.8	3.5	3.3
N of Valid	926	993	742	594	3255
N of Miss	28	32	10	22	92

Table 90: How many times have you done the following things? done something dangerous because someone dared you to do it.

Table 91: How many times have you done the following things? done crazy things even if they are a little dangerous.

Response	6	8	10	12	Total	
Never	60.7	42.6	36.1	33.7	44.6	
I've done it, but not in the past year	19.2	26.4	20.7	20.6	22.0	
Less than once a month	5.6	9.2	11.8	13.8	9.6	
About once a month	3.1	5.3	10.3	10.9	6.9	
2 or 3 times a month	4.3	6.4	9.1	10.1	7.1	
Once a week or more	6.9	10.1	12.0	10.9	9.8	
N of Valid	921	992	739	596	3248	
N of Miss	33	33	13	20	99	

Response	6	8	10	12	Total
Never	77.7	70.6	71.7	79.6	74.5
1 to 2 times	16.5	20.6	20.7	16.5	18.7
3 to 5 times	3.4	4.5	4.3	2.0	3
6 to 9 times	1.4	2.7	1.5	1.2	
10 to 19 times	0.6	0.9	0.8	0.5	
20 to 29 times	0.0	0.3	0.7	0.0	
30 to 39 times	0.1	0.2	0.1	0.0	
40+ times	0.2	0.3	0.3	0.2	
N of Valid	929	1007	745	594	
N of Miss	25	18	7	22	

Table 92: How many times in the past year (12 months) have you: been suspended from school?

Response	6	8	10	12	Total
Never	96.1	93.4	91.3	91.4	93.3
1 to 2 times	2.0	3.4	3.4	2.9	2.9
3 to 5 times	1.0	0.7	1.5	1.8	1.
6 to 9 times	0.0	1.0	1.1	1.2	0
10 to 19 times	0.0	0.3	0.8	1.2	
20 to 29 times	0.1	0.4	0.1	0.2	
30 to 39 times	0.0	0.0	0.7	0.0	
40+ times	0.8	0.8	1.2	1.3	
N of Valid	931	1003	744	595	
N of Miss	23	22	8	21	

Table 93: How many times in the past year (12 months) have you: carried a handgun?

Response	6	8	10	12	Total
Never	99.6	96.4	92.2	92.2	95.6
1 to 2 times	0.0	1.8	3.0	1.7	1.5
3 to 5 times	0.1	0.6	1.3	1.4	0.8
6 to 9 times	0.0	0.2	1.1	1.5	0.6
10 to 19 times	0.1	0.3	0.5	1.0	0.4
20 to 29 times	0.0	0.2	0.1	0.7	0.2
30 to 39 times	0.0	0.0	0.3	0.2	0.1
40+ times	0.2	0.5	1.5	1.4	0.8
N of Valid	915	999	742	591	3247
N of Miss	39	26	10	25	100

Table 94: How many times in the past year (12 months) have you: sold illegal drugs?

Response	6	8	10	12	Total
Never	99.4	96.9	96.6	98.3	97.8
1 to 2 times	0.5	2.0	2.3	1.0	1.5
3 to 5 times	0.0	0.3	0.1	0.3	0.
6 to 9 times	0.0	0.2	0.1	0.2	0
10 to 19 times	0.1	0.2	0.1	0.0	
20 to 29 times	0.0	0.1	0.3	0.0	(
30 to 39 times	0.0	0.1	0.0	0.0	(
40+ times	0.0	0.2	0.4	0.2	
N of Valid	929	999	744	593	3
N of Miss	25	26	8	23	82

Table 95: How many times in the past year (12 months) have you: stolen or tried to steal a motor vehicle such as a car or motorcycle?

Response 6	8	10	12	Total
Never 23.2	24.9	21.7	25.8	23.8
1 to 2 times 25.2	27.2	20.6	18.4	23.5
3 to 5 times 12.9	16.4	13.2	14.2	14.3
6 to 9 times 8.2	8.4	9.7	7.4	8.5
10 to 19 times 5.9	6.1	8.9	6.1	6.7
20 to 29 times 2.9	3.1	6.2	6.1	4.3
30 to 39 times 1.6	1.9	2.2	1.9	1.9
40+ times 20.1	11.9	17.4	20.1	17.0
N of Valid 920	997	741	592	3250
N of Miss 34	28	11	24	97

Table 96: How many times in the past year (12 months) have you: participated in clubs, organizations or activities at school?

Response	6	8	10	12	Total
Never	96.6	90.3	85.8	87.5	90.5
1 to 2 times	2.5	7.3	10.7	10.5	7.3
3 to 5 times	0.6	1.6	1.6	1.2	1.3
6 to 9 times	0.2	0.2	1.2	0.5	0.5
10 to 19 times	0.1	0.1	0.4	0.0	0.2
20 to 29 times	0.0	0.2	0.0	0.2	0.1
30 to 39 times	0.0	0.2	0.0	0.2	0.1
40+ times	0.0	0.1	0.3	0.0	0.
N of Valid	930	998	741	590	325
N of Miss	24	27	11	26	88

Table 97: How many times in the past year (12 months) have you: been arrested?

Response	6	8	10	12	Total
Never	24.1	29.9	28.5	28.7	27.7
1 to 2 times	25.9	24.8	16.7	20.7	22.5
3 to 5 times	14.4	15.8	16.7	15.8	15.6
6 to 9 times	9.5	9.4	11.2	11.0	10.2
10 to 19 times	6.0	7.2	10.3	8.8	7.9
20 to 29 times	3.7	3.4	6.1	5.4	4.5
30 to 39 times	2.3	1.9	2.7	2.4	2.3
40+ times	14.1	7.4	7.8	7.1	9.4
N of Valid	926	995	741	589	3251
N of Miss	28	30	11	27	96

Table 98: How many times in the past year (12 months) have you: done extra work on your own for school?

Tuble 55. They many times in the past year (12 mentils) have year attached semeche with the fact of senearly having them.	Table 99: How many times in the past year	(12 months) have you:	attacked someone with the idea	of seriously hurting them?
---	---	-----------------------	--------------------------------	----------------------------

Response	6	8	10	12	Total
Never	85.5	75.7	73.3	81.8	79.1
1 to 2 times	8.4	15.3	14.2	11.6	12.4
3 to 5 times	2.4	3.0	5.4	2.5	3.3
6 to 9 times	1.4	2.4	3.1	1.9	2.2
10 to 19 times	1.0	1.6	2.1	0.5	1.3
20 to 29 times	0.2	0.5	0.5	0.7	0.5
30 to 39 times	0.1	0.4	0.7	0.2	0.3
40+ times	1.0	1.1	0.7	0.8	0.9
N of Valid	925	1001	745	594	3265
N of Miss	29	24	7	22	82

Response	6	8	10	12	Total
Never	98.5	91.5	82.7	82.4	89.8
1 to 2 times	0.8	4.1	7.5	6.9	4.4
3 to 5 times	0.2	1.5	3.6	3.4	2.0
6 to 9 times	0.1	0.8	1.6	1.8	1.0
10 to 19 times	0.0	0.3	1.7	1.7	0.8
20 to 29 times	0.1	0.4	1.1	1.3	0.6
30 to 39 times	0.1	0.5	0.4	0.3	0.3
40+ times	0.2	0.9	1.3	2.2	1.0
N of Valid	928	996	744	595	3263
N of Miss	26	29	8	21	84

Table 100: How many times in the past year (12 months) have you: been drunk or high at school?

Response	6	8	10	12	Total
Never	45.1	59.5	59.0	53.2	54.1
1 to 2 times	22.8	18.2	12.9	16.2	17.9
3 to 5 times	11.2	7.8	10.4	11.3	10.
6 to 9 times	6.6	5.0	5.1	4.4	5.
10 to 19 times	3.9	3.2	5.8	3.4	4.
20 to 29 times	2.5	1.8	2.6	4.1	2
30 to 39 times	1.4	1.0	0.7	1.7	
40+ times	6.6	3.4	3.6	5.7	
N of Valid	923	998	743	592	
N of Miss	31	27	9	24	

Table 101: How many times in the past year (12 months) have you: volunteered to do community service?

Response	6	8	10	12	Total
Never	99.5	98.6	98.4	99.0	98.9
1 to 2 times	0.3	0.6	0.8	0.0	0.5
3 to 5 times	0.0	0.1	0.1	0.0	0.1
6 to 9 times	0.0	0.3	0.3	0.2	0.2
10 to 19 times	0.0	0.1	0.4	0.0	0.1
20 to 29 times	0.1	0.0	0.0	0.0	0.0
30 to 39 times	0.1	0.3	0.0	0.0	0.1
40+ times	0.0	0.0	0.0	0.8	0.2
N of Valid	925	1000	743	592	326
N of Miss	29	25	9	24	

Table 102: How many times in the past year (12 months) have you: taken a handgun to school?

Table 103: Are you currently on probation, or assigned a probation officer with Juvenile Court?

Response	6	8	10	12	Total
No	97.6	93.5	94.0	95.8	95.2
Yes	2.4	6.5	6.0	4.2	4.8
N of Valid	911	994	744	596	3245
N of Miss	43	31	8	20	102

## Table 104: Have you ever belonged to a gang?

Response	6	8	10	12	Total
No	93.0	85.4	84.2	85.5	87.3
No, but would like to	0.4	2.3	0.8	1.3	1.3
Yes, in the past	3.7	6.4	5.9	5.2	5.
Yes, belong now	2.4	5.6	8.1	6.9	5
Yes, but would like to get out	0.5	0.3	0.9	1.0	
N of Valid	924	999	740	594	
N of Miss	30	26	12	22	

Table 105: If you have ever belonged to a gang, did that gang have a name?

Response	6	8	10	12	Total	
No	15.5	6.3	9.3	8.7	10.0	
Yes	7.1	12.6	14.9	14.0	11.8	
I have never belonged to a gang	77.4	81.1	75.7	77.3	78.2	
N of Valid	911	996	738	587	3232	
N of Miss	43	29	14	29	115	

Table 106: You're looking at CD's in a music store with a friend. You look up and see her slip a CD under her coat. She smiles and says 'Which one do you want? Go ahead, take it while nobody's around.' There is nobody in sight, no employees and no other customers. What would you do now?

Response	6	8	10	12	Total	
Ignore her	15.7	15.8	23.6	25.5	19.3	
Grab a CD and leave the store	2.5	9.8	13.0	15.5	9.5	
Tell her to put the CD back	59.6	47.6	33.3	29.1	44.4	
Act like it is a joke, and ask her to put	22.2	26.8	30.1	29.9	26.8	
the CD back						
N of Valid	916	988	741	588	3233	
N of Miss	38	37	11	28	114	

Table 107: You are visiting another part of town, and you don't know any of the people your age there. You are walking down the street, and some teenager you don't know is walking toward you. He is about your size, and as he is about to pass you, he deliberately bumps into you and you almost lose your balance. What would you say or do?

Response	6	8	10	12	Total	
Push the person back	16.8	25.9	18.7	17.2	20.1	
Say 'Excuse me' and keep on walking	50.4	36.3	34.6	38.3	40.3	
Say 'Watch where you are going' and	25.6	28.3	33.1	30.4	29.0	
keep on walking						
Swear at the person and walk away	7.2	9.6	13.7	14.1	10.6	
N of Valid	915	984	732	582	3213	
N of Miss	39	41	20	34	134	

Table 108: You are at a party at someone's house, and one of your friends offers you a drink containing alcohol. What would you say or do?

Response	6	8	10	12	Total	
Drink it	4.9	20.1	36.1	41.0	23.3	
Tell your friend, 'No thanks, I don't drink'	43.8	34.4	25.9	20.5	32.6	
and suggest that you and your friend go						
and do something else						
Just say, 'No thanks' and walk away	31.6	33.7	30.7	31.3	32.0	
Make up a good excuse, tell your friend	19.6	11.9	7.3	7.2	12.2	
you had something else to do, and leave						
N of Valid	911	977	737	585	3210	
N of Miss	43	48	15	31	137	

Table 109: It's 8:00 on a weeknight and you are about to go over to a friend's home when your mother asks you where you are going. You say 'Oh, just going to go hang out with some friends.' She says, 'No, you'll just get into trouble if you go out. Stay home tonight.' What would you do now?

Response	6	8	10	12	Total	
Leave the house anyway	4.1	7.0	6.7	9.1	6.5	
Explain what you are going to do with	46.3	57.1	63.3	69.0	57.6	
your friends, tell her when you will get						
home, and ask if you can go out						
Not say anything and start watching TV	45.5	28.6	22.4	15.8	29.6	
Get into an argument with her	4.2	7.3	7.6	6.2	6.3	
N of Valid	908	986	735	583	3212	
N of Miss	46	39	17	33	135	

## Table 110: How often do you attend religious services or activities?

Response	6	8	10	12	Total	
Never	17.8	14.9	13.8	14.1	15.3	
Rarely	19.1	23.5	22.8	28.6	23.1	
1-2 Times a Month	15.6	14.1	18.7	16.8	16.1	
About Once a Week or More	47.5	47.5	44.6	40.5	45.6	
N of Valid	890	981	737	588	3196	
N of Miss	64	44	15	28	151	

Table 111: I do the opposite of what people tell me, just to get them mad.

Response	6	8	10	12	Total
Very False	55.1	38.5	33.6	38.0	41.9
Somewhat False	18.7	25.0	25.6	24.6	23.3
Somewhat True	21.5	31.0	34.5	33.1	29.5
Very True	4.7	5.5	6.4	4.2	5.2
N of Valid	902	981	739	589	3211
N of Miss	52	44	13	27	136

Table 112: I like to see how much I can get away with.

Response	6	8	10	12	Total		
Very False	52.6	38.6	32.8	33.3	40.2		
Somewhat False	19.0	23.1	22.5	22.9	21.8		
Somewhat True	19.2	27.4	33.5	33.1	27.5		
Very True	9.2	10.9	11.2	10.8	10.5		
N of Valid	905	982	741	586	3214		
N of Miss	49	43	11	30	133		

Table 113: I ignore rules that get in my way.

Response	6	8	10	12	Total
Very False	62.3	44.9	37.1	36.6	46.4
Somewhat False	17.3	28.3	28.8	30.3	25.8
Somewhat True	14.5	20.4	27.3	25.9	21.4
Very True	5.9	6.4	6.7	7.2	6.5
N of Valid	871	960	728	580	3139
N of Miss	83	65	24	36	208

Table 114: I think sometimes it's okay to cheat at school.

Response	6	8	10	12	Total
NO!	71.7	37.9	19.7	18.2	39.6
no	20.7	33.8	32.4	30.2	29.2
yes	6.5	23.4	38.8	41.5	25.5
YES!	1.1	4.9	9.2	10.1	5.8
N of Valid	898	984	732	583	3197
N of Miss	56	41	20	33	150

Table 115: It is important to think before you act.

Response	6	8	10	12	Total
NO!	2.9	2.8	2.2	1.7	2.5
no	3.1	5.2	2.9	2.6	3.6
yes	23.7	32.7	36.2	29.8	30.4
YES!	70.3	59.4	58.7	65.9	6
N of Valid	895	980	732	580	
N of Miss	59	45	20	36	

Table 116: Sometimes I think that life is not worth it.

Response	6	8	10	12	Total
NO!	56.7	48.3	46.1	53.7	51.2
no	17.0	23.3	23.0	20.7	21.0
yes	16.6	18.5	21.6	19.1	18.8
YES!	9.7	9.8	9.4	6.5	9.1
N of Valid	887	966	727	581	3161
N of Miss	67	59	25	35	186

Table 117: At times I think I am no good at all.

Response	6	8	10	12	Total	
NO!	41.3	35.8	41.6	41.6	39.7	
no	21.7	25.7	23.1	26.9	24.2	
yes	25.5	25.8	25.0	24.3	25.3	
YES!	11.5	12.8	10.3	7.2	10.8	
N of Valid	886	978	728	580	3172	
N of Miss	68	47	24	36	175	

Table 118: All in all, I am inclined to think that I am a failure.

Response	6	8	10	12	Total	
NO!	56.2	54.4	57.4	61.0	56.8	
no	25.5	28.5	27.6	25.6	26.9	
yes	13.1	11.8	11.3	9.2	11.6	
YES!	5.2	5.3	3.7	4.3	4.7	
N of Valid	883	964	727	579	3153	
N of Miss	71	61	25	37	194	

Table 119: In the past year, have you felt depressed or sad MOST days, even if you felt okay sometimes?

Response	6	8	10	12	Total	
NO!	24.6	26.0	24.1	26.4	25.3	
no	18.4	20.0	17.7	23.2	19.6	
yes	36.6	31.4	31.1	28.6	32.3	
YES!	20.4	22.6	27.1	21.8	22.9	
N of Valid	887	976	730	583	3176	
N of Miss	67	49	22	33	171	

Table 120: It is all right to beat up people if they start the fight.

Response	6	8	10	12	Total
NO!	44.4	25.1	18.5	20.9	28.2
no	15.8	18.8	14.5	16.8	16.6
yes	19.5	24.0	27.7	23.8	23.6
YES!	20.3	32.1	39.2	38.5	31.6
N of Valid	887	975	729	584	3175
N of Miss	67	50	23	32	172

Table 121: I think it is okay to take something without asking if you can get away with it.

Response	6	8	10	12	Total
NO!	76.3	62.6	56.1	55.8	63.7
no	19.5	27.7	32.0	33.0	27.4
yes	3.0	7.5	8.9	7.9	6.6
YES!	1.1	2.2	2.9	3.3	2.3
N of Valid	887	979	727	584	3177
N of Miss	67	46	25	32	170

Table 122: Sometimes we don't know what we will do as adults, but we may have an idea. Please answer how true these statements may be for you. WHEN I AM AN ADULT I WILL: smoke cigarettes.

Response	6	8	10	12	Total
NO!	84.0	75.3	70.9	70.7	75.9
no	12.1	16.2	17.3	15.1	15.1
yes	2.9	5.9	8.2	9.6	6.3
YES!	1.0	2.6	3.6	4.6	2.7
N of Valid	885	977	728	583	3173
N of Miss	69	48	24	33	174

Table 123: Sometimes we don't know what we will do as adults, but we may have an idea. Please answer how true these statements may be for you. WHEN I AM AN ADULT I WILL: drink beer, wine, or liquor.

Response	6	8	10	12	Total
NO!	69.8	46.0	31.9	26.2	45.8
no	14.6	18.0	15.8	15.3	16.0
yes	12.2	28.6	36.3	40.0	27.9
YES!	3.4	7.4	16.0	18.4	10.3
N of Valid	885	969	727	580	3161
N of Miss	69	56	25	36	186

Table 124: Sometimes we don't know what we will do as adults, but we may have an idea. Please answer how true these statements may be for you. WHEN I AM AN ADULT I WILL: smoke marijuana.

Response	6	8	10	12	Total
NO!	91.1	83.3	74.3	71.9	81.3
no	7.2	9.9	12.5	13.1	10.3
yes	1.3	4.0	6.7	10.0	5.0
YES!	0.5	2.8	6.5	5.0	3.4
N of Valid	879	970	728	581	3158
N of Miss	75	55	24	35	189

Table 125: Sometimes we don't know what we will do as adults, but we may have an idea. Please answer how true these statements may be for you. WHEN I AM AN ADULT I WILL: use LSD, cocaine, amphetamines or another illegal drug.

Response	6	8	10	12	Total
NO!	93.3	92.4	92.9	93.1	92.9
no	6.1	6.8	6.3	5.7	6.3
yes	0.2	0.4	0.4	0.7	0
YES!	0.3	0.4	0.4	0.5	
N of Valid	879	971	728	580	I
N of Miss	75	54	24	36	

Table 126: How much do you think people risk harming themselves (physically or in other ways) if they: smoked one or more packs of cigarettes per day?

Response	6	8	10	12	Total	
No risk	26.1	15.3	9.5	6.8	15.4	
Slight risk	6.6	8.0	6.0	8.0	7.2	
Moderate risk	13.5	17.4	16.5	18.7	16.3	
Great risk	53.8	59.3	68.0	66.6	61.1	
N of Valid	875	970	728	577	3150	
N of Miss	79	55	24	39	197	

Table 127: How much do you think people risk harming themselves (physically or in other ways) if they: try marijuana once or twice?

Response	6	8	10	12	Total	
No risk 27	'.6 1	18.3	19.9	25.3	22.5	
Slight risk 11	6 2	23.2	29.6	34.4	23.5	
Moderate risk 17	.6 2	22.6	21.3	16.0	19.7	
Great risk 43	3.2 3	36.0	29.3	24.3	34.3	
N of Valid 80	69	962	724	576	3131	
N of Miss 8	85	63	28	40	216	

Table 128: How much do you think people risk harming themselves (physically or in other ways) if they: smoke marijuana regularly?

Response	6	8	10	12	Total		
No risk	27.5	15.9	13.1	13.0	17.9		
Slight risk	3.8	4.8	10.4	14.2	7.6	_	
Moderate risk	8.7	11.9	16.4	22.4	14.0		
Great risk	59.9	67.5	60.1	50.3	60.5		
N of Valid	846	944	712	576	3078		
N of Miss	108	81	40	40	269		

Table 129: How much do you think people risk harming themselves (physically or in other ways) if they: take one or two drinks of an alcoholic beverage (beer, wine, liquor) nearly every day?

Response	6	8	10	12	Total	
No risk	27.2	17.0	14.7	13.9	18.8	
Slight risk	14.7	23.2	23.5	23.3	20.9	
Moderate risk	20.9	26.3	27.1	30.3	25.7	
Great risk	37.1	33.5	34.8	32.5	34.6	
N of Valid	875	962	728	575	3140	
N of Miss	79	63	24	41	207	

Table 130: How much do you think people risk harming themselves (physically or in other ways) if they: have five or more drinks once or twice each weekend?

Response	6	8	10	12	Total	
No risk	27.5	16.4	13.7	11.6	18.0	
Slight risk	9.0	11.8	13.7	18.0	12.6	
Moderate risk	17.5	22.4	23.6	25.3	21.9	
Great risk	45.9	49.3	48.9	45.1	47.5	
N of Valid	875	967	728	577	3147	
N of Miss	79	58	24	39	200	

Table 131: On how many occasions have you had alcoholic beverages (beer, wine or hard liquor) to drink in your lifetime - more than just a few sips?

Response	6	8	10	12	Total	
0	82.6	58.6	38.7	26.4	54.9	
1-2	10.8	19.7	17.6	14.4	15.7	
3-5	3.4	8.9	13.1	12.8	9.0	
6-9	1.5	4.3	7.4	10.1	5.3	
10-19	0.6	3.9	9.8	8.0	5.0	
20-39	0.2	2.2	5.2	8.7	3.5	
40+	0.9	2.5	8.1	19.6	6.5	
N of Valid	880	960	715	576	3131	
N of Miss	74	65	37	40	216	

Response	6	8	10	12	Total
0	95.7	85.2	70.9	60.9	80.4
1-2	3.6	9.3	16.0	15.5	10.4
3-5	0.2	2.8	7.4	10.6	4.6
6-9	0.1	1.5	1.7	6.1	2.0
10-19	0.0	0.6	1.8	2.6	1.1
20-39	0.1	0.3	0.8	1.6	0.6
40+	0.2	0.3	1.3	2.6	0.9
N of Valid	881	951	712	573	311
N of Miss	73	74	40	43	23

Table 132: On how many occasions have you had beer, wine or hard liquor to drink during the past 30 days?

Response	6	8	10	12	Total
0	98.7	91.2	78.3	68.0	86.1
1-2	0.7	3.8	6.9	7.2	4.2
3-5	0.1	1.2	3.4	5.3	2.1
6-9	0.1	1.0	2.1	4.0	1.6
10-19	0.0	0.9	2.0	2.5	1.2
20-39	0.0	0.4	1.7	2.6	1.0
40+	0.3	1.5	5.5	10.5	3.7
N of Valid	876	954	706	571	3107
N of Miss	78	71	46	45	240

Table 133: On how many occasions have you used marijuana (grass, pot) or hashish (hash, hash oil) in your lifetime?

Response	6	8	10	12	Total
0	99.8	95.7	89.9	85.0	93.6
1-2	0.0	1.7	3.2	5.2	2.2
3-5	0.0	0.9	2.0	1.6	1.0
6-9	0.0	0.8	1.4	1.4	0.8
10-19	0.0	0.3	1.0	1.6	0.6
20-39	0.0	0.3	1.0	2.4	0.
40+	0.2	0.2	1.5	2.8	1
N of Valid	876	956	713	574	3
N of Miss	78	69	39	42	

Table 134: On how many occasions have you used marijuana (grass, pot) or hashish (hash, hash oil) during the past 30 days?

e	6	8	10	12	Total

Table 135: On how many occasions have you used LSD or other psychedelics in your lifetime?

Response	6	8	10	12	Total	
0	99.7	99.3	98.7	98.1	99.0	
1-2	0.3	0.2	0.8	1.2	0.6	
3-5	0.0	0.3	0.1	0.5	0.2	
6-9	0.0	0.2	0.3	0.2	0.2	
10-19	0.0	0.0	0.0	0.0	0.0	
20-39	0.0	0.0	0.0	0.0	0.0	
40+	0.0	0.0	0.0	0.0	0.0	
N of Valid	878	955	714	574	3121	
N of Miss	76	70	38	42	226	

Response	6	8	10	12	Total
0	99.8	99.5	99.2	99.5	99.5
1-2	0.2	0.3	0.6	0.5	0.4
3-5	0.0	0.2	0.3	0.0	0.1
6-9	0.0	0.0	0.0	0.0	0.0
10-19	0.0	0.0	0.0	0.0	0.0
20-39	0.0	0.0	0.0	0.0	0.
40+	0.0	0.0	0.0	0.0	(
N of Valid	876	955	714	573	3
N of Miss	78	70	38	43	:

Table 136: On how many occasions have you used LSD or other psychedelics during the past 30 days?

Table 137: On how many occasions have you used cocaine or crack in your lifetime?

Response	6	8	10	12	Total
0	99.7	99.1	98.6	97.4	98.8
1-2	0.2	0.8	0.7	1.6	0.8
3-5	0.1	0.1	0.3	0.3	0.2
6-9	0.0	0.0	0.3	0.3	0.1
10-19	0.0	0.0	0.1	0.0	0.0
20-39	0.0	0.0	0.0	0.0	0.0
40+	0.0	0.0	0.0	0.3	0.1
N of Valid	877	957	713	573	3120
N of Miss	77	68	39	43	227

Response	6	8	10	12	Total
0	100.0	99.7	99.6	99.5	99.7
1-2	0.0	0.2	0.1	0.5	0.1
3-5	0.0	0.1	0.1	0.0	0
6-9	0.0	0.0	0.1	0.0	
10-19	0.0	0.0	0.0	0.0	
20-39	0.0	0.0	0.0	0.0	
40+	0.0	0.0	0.0	0.0	
N of Valid	875	953	713	573	ſ
N of Miss	79	72	39	43	

Table 138: On how many occasions have you used cocaine or crack during the past 30 days?

Table 139: On how many occasions have you sniffed glue, breathed the contents of an aerosol spray can, or inhaled other gases or sprays, in order to get high in your lifetime?

Response	6	8	10	12	Total
0	91.1	86.7	89.0	90.7	89.2
1-2	6.2	7.3	6.2	4.4	6
3-5	1.1	2.6	1.7	1.8	
6-9	0.8	1.3	1.4	1.2	
10-19	0.1	1.2	1.0	0.7	
20-39	0.1	0.4	0.1	0.5	
40+	0.6	0.5	0.7	0.7	
N of Valid	875	956	715	571	
N of Miss	79	69	37	45	

Response	6	8	10	12	Total
0	95.9	95.6	96.1	97.5	96.1
1-2	2.9	2.7	2.3	1.4	2.4
3-5	0.6	0.8	0.6	0.5	0.6
6-9	0.6	0.5	0.1	0.2	0.4
10-19	0.0	0.1	0.4	0.2	0.2
20-39	0.0	0.2	0.3	0.2	0.2
40+	0.1	0.0	0.3	0.0	0.1
N of Valid	871	954	710	571	3106
N of Miss	83	71	42	45	241

Table 140: On how many occasions have you sniffed glue, breathed the contents of an aerosol spray can, or inhaled other gases or sprays, in order to get high during the past 30 days?

Table 141: On how many occasions have you used phenoxydine (pox, px, breeze) in your lifetime?

Response	6	8	10	12	Total
0	100.0	100.0	100.0	100.0	100.0
1-2	0.0	0.0	0.0	0.0	0.0
3-5	0.0	0.0	0.0	0.0	C
6-9	0.0	0.0	0.0	0.0	
10-19	0.0	0.0	0.0	0.0	
20-39	0.0	0.0	0.0	0.0	
40+	0.0	0.0	0.0	0.0	
N of Valid	873	953	712	571	
N of Miss	81	72	40	45	

Response	6	8	10	12	Total
0	100.0	100.0	100.0	100.0	100.0
1-2	0.0	0.0	0.0	0.0	0.0
3-5	0.0	0.0	0.0	0.0	0.0
6-9	0.0	0.0	0.0	0.0	0.0
10-19	0.0	0.0	0.0	0.0	0.0
20-39	0.0	0.0	0.0	0.0	0.0
40+	0.0	0.0	0.0	0.0	0.
N of Valid	862	950	711	569	30
N of Miss	92	75	41	47	

Table 142: On how many occasions have you used phenoxydine (pox, px, breeze) during the past 30 days?

Table 143: On how many occasions have you used sedatives (tranquilizers, such as Valium or Xanax, barbiturates, or sleeping pills) without a doctor telling you to take them, in your lifetime?

Response	6	8	10	12	Total
0	96.1	90.8	86.1	85.1	90.1
1-2	2.2	5.5	5.2	4.0	4.:
3-5	1.0	1.4	2.5	3.3	1.
6-9	0.1	0.8	1.4	2.5	1
10-19	0.2	0.5	1.7	1.6	
20-39	0.0	0.3	1.3	1.1	
40+	0.3	0.7	1.8	2.5	
N of Valid	869	953	711	570	
N of Miss	85	72	41	46	

Response	6	8	10	12	Total
0	98.2	96.3	92.4	92.4	95.2
1-2	1.0	2.0	4.3	3.3	2.
3-5	0.2	1.0	1.1	2.1	1
6-9	0.2	0.3	1.1	0.9	
10-19	0.0	0.1	0.7	0.9	
20-39	0.0	0.0	0.1	0.4	
40+	0.3	0.2	0.1	0.0	
N of Valid	872	953	713	569	
N of Miss	82	72	39	47	

Table 144: On how many occasions have you used sedatives (tranquilizers, such as Valium or Xanax, barbiturates, or sleeping pills) without a doctor telling you to take them, during the past 30 days?

Response	6	8	10	12	Total	
0	99.8	99.6	98.7	99.5	99.4	
1-2	0.2	0.2	1.0	0.4	0.4	
3-5	0.0	0.0	0.1	0.0	0.0	
6-9	0.0	0.0	0.0	0.0	0.0	

0.0

0.0

0.1

3103

244

0.0

0.0

0.2

571

45

0.0

0.0

0.1

710

42

0.0

0.0

0.0

869

85

0.0

0.1

0.1

953

72

10-19

20-39

N of Valid

N of Miss

40+

Table 145: On how many occasions have you used Methamphetamines (meth, speed, crank, crystal meth) in your lifetime?

Response	6	8	10	12	Total
0	99.9	99.8	99.3	100.0	99.7
1-2	0.1	0.0	0.6	0.0	0.2
3-5	0.0	0.1	0.0	0.0	0.0
6-9	0.0	0.0	0.0	0.0	0.0
10-19	0.0	0.0	0.0	0.0	0.0
20-39	0.0	0.0	0.0	0.0	0
40+	0.0	0.1	0.1	0.0	
N of Valid	861	952	710	570	3
N of Miss	93	73	42	46	2

Table 146: On how many occasions have you used Methamphetamines (meth, speed, crank, crystal meth) in the past 30 days?

Table 147: On how many occasions have you used stimulants, other than Methamphetamines (such as amphetamines, Ritalin or Dexedrine) without a doctor telling you to take them, in your lifetime?

Response	6	8	10	12	Total
0	99.3	98.5	96.2	96.0	97.7
1-2	0.5	0.9	1.5	1.6	1
3-5	0.1	0.1	1.1	0.9	
6-9	0.0	0.2	0.4	0.5	
10-19	0.0	0.0	0.1	0.4	
20-39	0.0	0.0	0.3	0.4	
40+	0.1	0.2	0.3	0.4	
N of Valid	866	949	711	571	
N of Miss	88	76	41	45	

Response	6	8	10	12	Total
0	99.7	99.4	97.9	98.2	98.9
1-2	0.2	0.3	1.4	1.2	0.7
3-5	0.0	0.1	0.4	0.4	0.2
6-9	0.1	0.2	0.1	0.0	0.1
10-19	0.0	0.0	0.0	0.2	0.0
20-39	0.0	0.0	0.0	0.0	0.0
40+	0.0	0.0	0.1	0.0	0.0
N of Valid	866	952	710	568	3096
N of Miss	88	73	42	48	251

Table 148: On how many occasions have you used stimulants, other than Methamphetamines (such as amphetamines, Ritalin or Dexedrine) without a doctor telling you to take them, during the past 30 days?

Table 149: On how many occasions have you used heroin or other opiates in your lifetime?

Response	6	8	10	12	Total
0	99.8	99.7	99.6	99.3	99.6
1-2	0.2	0.2	0.4	0.4	0.3
3-5	0.0	0.0	0.0	0.4	0.1
6-9	0.0	0.0	0.0	0.0	0.0
10-19	0.0	0.0	0.0	0.0	0.0
20-39	0.0	0.1	0.0	0.0	0.0
40+	0.0	0.0	0.0	0.0	0.0
N of Valid	860	950	710	571	3091
N of Miss	94	75	42	45	256

Response	6	8	10	12	Total
0	99.7	99.8	99.9	99.8	99.8
1-2	0.3	0.2	0.1	0.2	0.2
3-5	0.0	0.0	0.0	0.0	0.
6-9	0.0	0.0	0.0	0.0	0.
10-19	0.0	0.0	0.0	0.0	0
20-39	0.0	0.0	0.0	0.0	
40+	0.0	0.0	0.0	0.0	
N of Valid	858	948	709	569	
N of Miss	96	77	43	47	

Table 150: On how many occasions have you used heroin or other opiates during the past 30 days?

Response	6	8	10	12	Total
0	99.8	99.0	97.3	95.4	98.2
1-2	0.2	0.5	2.0	2.1	1.1
3-5	0.0	0.2	0.4	1.4	0.4
6-9	0.0	0.1	0.0	0.5	0.
10-19	0.0	0.0	0.1	0.0	0.0
20-39	0.0	0.0	0.1	0.4	0.1
40+	0.0	0.1	0.0	0.2	0.1
N of Valid	858	946	708	570	3082
N of Miss	96	79	44	46	265

Table 151: On how many occasions have you used MDMA ('X', 'E', or ecstasy) in your lifetime?

Response	6	8	10	12	Total
0	99.8	99.6	99.2	99.5	99.5
1-2	0.1	0.2	0.8	0.2	0.3
3-5	0.1	0.0	0.0	0.4	0.1
6-9	0.0	0.1	0.0	0.0	0.0
10-19	0.0	0.1	0.0	0.0	0.0
20-39	0.0	0.0	0.0	0.0	0.0
40+	0.0	0.0	0.0	0.0	0.0
N of Valid	854	943	711	570	3078
N of Miss	100	82	41	46	269

Table 152: On how many occasions have you used MDMA ('X', 'E', or ecstasy) during the past 30 days?

Table 153: On how many occasions have you taken prescription drugs (such as Valium, Xanax, Ritalin, Adderall, OxyContin, Darvocet, or sleeping pills) on your own-that is, without a doctor telling you to take them in your lifetime?

Response	6	8	10	12	Total
0	97.2	88.6	84.0	82.1	88.8
1-2	1.5	5.9	5.1	5.3	
3-5	0.2	2.4	3.3	4.0	
6-9	0.2	1.4	2.0	2.1	
10-19	0.1	0.4	1.7	1.4	
20-39	0.1	0.1	2.1	2.6	
40+	0.6	1.2	1.8	2.5	
N of Valid	859	949	707	571	
N of Miss	95	76	45	45	

Response	6	8	10	12	Total
0	98.0	94.2	89.8	91.0	93.7
1-2	0.9	3.6	4.9	5.1	3.4
3-5	0.3	1.4	3.4	1.8	1.6
6-9	0.1	0.2	1.0	0.9	0.5
10-19	0.0	0.0	0.4	0.4	0.2
20-39	0.1	0.1	0.1	0.7	0.2
40+	0.5	0.5	0.3	0.2	0.4
N of Valid	865	951	709	568	3093
N of Miss	89	74	43	48	254

Table 154: On how many occasions have you taken prescription drugs (such as Valium, Xanax, Ritalin, Adderall, OxyContin, Darvocet, or sleeping pills) on your own-that is, without a doctor telling you to take them during the past 30 days?

Table 155: On how many occasions have you taken non-prescription medicines such as diet pills (for example, Dietac, Dexatrim or Prolamine), stay-awake pills (for example No-Doz, Vivarin, or Wake), or cough or cold medicines (robos, DXM, etc.) to get high in your lifetime?

Response	6	8	10	12	Total
0	97.7	93.3	90.8	90.4	93.4
1-2	1.3	2.5	3.2	3.3	2.5
3-5	0.3	1.4	1.6	1.2	1.
6-9	0.1	0.9	0.8	1.7	0.8
10-19	0.0	1.1	0.7	1.0	0.7
20-39	0.0	0.3	0.8	0.9	0.
40+	0.6	0.5	2.0	1.4	
N of Valid	859	949	709	572	3
N of Miss	95	76	43	44	

Response	6	8	10	12	Total
0	98.7	96.8	94.4	94.7	96.4
1-2	0.8	1.6	2.5	2.6	1.8
3-5	0.1	1.1	1.8	1.2	1.0
6-9	0.0	0.2	0.6	0.4	0.3
10-19	0.0	0.0	0.3	0.7	0.2
20-39	0.1	0.1	0.0	0.0	0.1
40+	0.2	0.2	0.4	0.4	0.3
N of Valid	863	948	710	570	3091
N of Miss	91	77	42	46	256

Table 156: On how many occasions have you taken non-prescription medicines such as diet pills (for example, Dietac, Dexatrim or Prolamine), stay-awake pills (for example No-Doz, Vivarin, or Wake), or cough or cold medicines (robos, DXM, etc.) to get high during the past 30 days?

Response	6	8	10	12	Total
0	98.3	91.6	82.3	72.0	87.7
1-2	1.5	3.8	10.6	13.3	
3-5	0.1	1.5	2.7	6.5	
6-9	0.0	1.3	1.6	3.2	
10-19	0.0	0.5	1.8	2.1	
20-39	0.0	0.1	0.1	1.1	
40+	0.1	1.3	0.8	1.9	
N of Valid	860	950	708	571	
N of Miss	94	75	44	45	

Table 157: On how many occasions have you been drunk or very high from drinking alcoholic beverages during the past 30 days?

Response	6	8	10	12	Total
None	96.2	87.9	83.7	72.9	86.5
Once	2.4	5.3	6.1	9.9	5.5
Twice	0.7	3.2	4.0	7.4	3.5
3-5 times	0.2	1.8	3.6	6.2	2.6
6-9 times	0.0	0.7	1.1	1.1	0.7
10 or more times	0.5	1.1	1.4	2.5	1.
N of Valid	847	945	701	564	30
N of Miss	107	80	51	52	29

Table 158: Think back over the last two weeks. How many times have you had five or more alcoholic drinks in a row?

Table 159: Have you ever used smokeless tobacco (chew, snuff, plug, dipping tobacco, or chewing tobacco)?

Response	6	8	10	12	Total
Never	95.2	89.2	88.9	84.1	89.8
Once or Twice	3.5	6.6	5.8	7.0	5.6
Once in a while but not regularly	0.7	1.4	1.4	1.8	1.3
Regularly in the past	0.6	1.6	2.0	3.0	1.7
Regularly now	0.0	1.3	1.9	4.1	1.6
N of Valid	838	941	701	560	3040
N of Miss	116	84	51	56	307

Table 160: How often have you taken smokeless tobacco during the past 30 days?

Response	6	8	10	12	Total
Not at all	98.4	96.7	95.6	90.9	95.9
Once or twice	1.1	2.0	2.3	3.0	2.0
Once or twice per week	0.2	0.2	0.1	1.6	0.5
Three to five times per week	0.2	0.3	0.6	0.4	0.4
About once a day	0.0	0.3	0.3	0.5	0.
More than once a day	0.0	0.4	1.1	3.6	1
N of Valid	838	941	701	562	3
N of Miss	116	84	51	54	

Table 161: Have you ever smoked cigarettes?

Response	6	8	10	12	Total
Never	86.5	71.5	61.8	55.4	70.4
Once or Twice	11.6	17.0	19.9	20.2	16.8
Once in a while but not regularly	1.3	5.4	8.7	10.2	5.9
Regularly in the past	0.4	2.8	4.0	4.1	2.6
Regularly now	0.2	3.3	5.6	10.2	4.3
N of Valid	835	941	699	560	3035
N of Miss	119	84	53	56	312

Table 162: How frequently have you smoked cigarettes during the past 30 days?

Response	6	8	10	12	Total
Not at all	97.5	90.8	85.4	79.8	89.4
Less than one cigarette per day	1.9	4.8	7.3	6.3	4.9
One to five cigarettes per day	0.4	2.1	4.0	6.1	2.8
About one-half pack per day	0.0	1.2	1.6	4.8	1.6
About one pack per day	0.1	0.7	1.3	2.1	1.0
About one and one-half packs per day	0.1	0.0	0.4	0.7	0.3
Two packs or more per day	0.0	0.3	0.0	0.2	0.1
N of Valid	834	937	699	560	3030
N of Miss	120	88	53	56	317

Response	6	8	10	12	Total
None	98.4	94.0	89.4	84.3	92.4
Less than 1 a day	0.8	2.3	2.9	6.8	2.9
1 a day	0.2	1.2	2.9	2.1	1.5
2-3 a day	0.1	1.2	2.6	3.4	1.6
4-6 a day	0.1	0.3	1.1	2.1	0.8
7-10 a day	0.1	0.4	0.0	0.2	0.2
11 or more a day	0.1	0.5	1.1	1.1	0.7
N of Valid	833	938	701	559	3031
N of Miss	121	87	51	57	316

Table 163: During the last month, about how many marijuana cigarettes, or the equivalent, did you smoke a day, on the average?

Table 164: If you drank alcohol (not just a sip or taste) in the past year, how did you usually get it?

Response	6	8	10	12	Total			
I did not drink alcohol in the past year	89.4	73.6	53.8	40.7	67.3			
I bought it myself with a fake ID	0.1	0.1	0.1	0.4	0.2			
I bought it myself without a fake ID	0.0	0.4	0.7	2.4	0.7			
l got it from someone l know age 21 or older	1.3	5.9	15.5	29.7	11.3			
I got it from someone I know under age 21	0.5	2.1	7.4	3.5	3.1			
I got it from my brother or sister	0.7	2.0	1.5	2.6	1.6			
I got it from home with my parents' per- mission	0.6	2.2	6.9	4.6	3.3			
l got it from home without my parents' permission	1.7	3.3	2.2	1.7	2.3			
I got it from another relative	2.3	3.6	4.4	5.0	3.7			
A stranger bought it for me	0.0	0.7	1.7	2.0	1.0			
I took it from a store or shop	0.0	0.3	0.0	0.0	0.1			
Other	3.3	5.8	5.8	7.5	5.4			
N of Valid	817	912	686	545	2960			
N of Miss	137	113	66	71	387			

Response	6	8	10	12	Total
I did not drink alcohol in the past year	90.4	75.5	54.3	41.1	68.4
at my home	4.7	8.3	12.4	12.9	9.1
at someone else's home	3.0	11.2	23.7	33.9	16.0
at an open area like a park, beach, field,	0.7	2.3	3.7	3.9	2.5
back road, woods, or a street corner					
at a sporting event or concert	0.0	0.4	0.9	1.1	0.5
at a restaurant, bar, or a nightclub	0.2	0.3	1.0	3.0	1.0
at an empty building or a construction	0.1	0.4	0.4	0.4	0.3
site					
at a hotel/motel	0.0	0.2	0.6	1.3	0.4
in a car	0.6	0.9	2.2	2.0	1.3
at school	0.2	0.2	0.7	0.4	0.4
N of Valid	813	899	678	542	2932
N of Miss	141	126	74	74	415

Table 165: If you drank alcohol (not just a sip or taste) in the past year, where did you usually drink it?

Response	6	8	10	12	Tota
I did not smoke cigarettes in the past year	93.1	82.9	78.1	71.4	82.4
I bought them myself with a fake ID	0.1	0.0	0.0	0.7	0.2
I bought them myself without a fake ID	0.0	0.4	0.6	7.7	1.7
I got them from someone I know age 18	0.6	4.1	7.6	9.1	4.9
or older					
I got them from someone I know under	0.6	2.6	2.8	1.6	1.9
age 18					
I got them from my brother or sister	0.2	0.8	0.7	0.4	0.5
I got them from home with my parents'	0.0	1.0	0.9	1.1	0.7
permission					
I got them from home without my par-	1.4	1.7	2.8	0.7	1.7
ents' permission					
I got them from another relative	1.2	2.3	1.3	0.7	1.5
A stranger bought them for me	0.1	0.2	0.6	0.2	0.3
I took them from a store or shop	0.0	0.0	0.0	0.2	0.0
Other	2.5	4.0	4.6	6.2	4.1
N of Valid	802	909	680	549	2940
N of Miss	152	116	72	67	407

Table 166: If you smoked cigarettes (not just a puff or drag) in the past year, how did you usually get them?

Response	6	8	10	12	Total
I did not smoke cigarettes in the past year	94.6	85.5	80.3	75.7	85.0
at my home	1.5	4.4	5.2	7.9	4.4
at someone else's home	1.9	4.0	5.2	6.6	4.2
at an open area like a park, beach, field,	1.4	3.4	3.6	2.4	2.7
back road, woods, or a street corner					
at a sporting event or concert	0.1	0.1	0.3	0.0	0.1
at a restaurant, bar, or a nightclub	0.0	0.0	0.0	0.0	0.0
at an empty building or a construction	0.0	0.7	0.4	0.0	0.3
site					
at a hotel/motel	0.0	0.1	0.0	0.2	0.1
in a car	0.3	1.3	3.4	6.6	2.5
at school	0.3	0.4	1.5	0.6	0.7
N of Valid	797	892	670	531	2890
N of Miss	157	133	82	85	457

Table 167: If you smoked cigarettes (not just a puff or drag) in the past year, where did you usually smoke them?

Table 168: During the past 30 days, how many times did you ride in a car or other vehicle driven by someone who had been drinking alcohol?

Response	6	8	10	12	Total
0 times	76.3	73.3	67.7	70.8	72.3
1 time	10.3	10.7	11.5	9.2	10.5
2 or 3 times	5.4	7.6	11.4	12.8	8.9
4 or 5 times	2.1	2.6	3.3	2.5	2.6
6 or more times	5.9	5.8	6.1	4.7	5
N of Valid	809	929	694	555	2
N of Miss	145	96	58	61	3

Response	6	8	10	12	Total
I did not drive a car in the past 30 days	54.3	55.6	41.0	32.1	47.4
0 times	41.9	38.5	51.5	53.6	45.3
1 time	1.3	2.1	3.1	7.8	3.2
2 or 3 times	0.9	2.0	2.3	4.0	2.2
4 or 5 times	0.4	0.6	1.0	0.9	0.7
6 or more times	1.3	1.2	1.2	1.6	1.3
N of Valid	787	906	688	549	2930
N of Miss	167	119	64	67	417

Table 169: During the past 30 days, how many times did you drive a car or other vehicle when you had been drinking alcohol?

Table 170: How wrong would most adults (over 21) in your neighborhood think it is for kids your age: to use marijuana?

Response	6	8	10	12	Total
Very wrong	91.1	80.4	69.7	62.3	77.4
Wrong	4.8	10.1	14.0	17.3	10.9
A little bit wrong	1.8	5.9	10.1	13.2	7.1
Not wrong at all	2.4	3.6	6.2	7.2	4.5
N of Valid	798	927	694	555	297
N of Miss	156	98	58	61	373

Table 171: How wrong would most adults (over 21) in your neighborhood think it is for kids your age: to drink alcohol?

Response	6	8	10	12	Total		
Very wrong	82.4	64.6	51.5	42.1	62.1		
Wrong	10.1	16.4	22.4	22.8	17.3		
A little bit wrong	4.8	13.4	17.5	24.2	14.1		
Not wrong at all	2.8	5.6	8.7	10.8	6.5		
N of Valid	796	923	693	553	2965		
N of Miss	158	102	59	63	382		

Table 172: How wrong would most adults (over 21) in your neighborhood think it is for kids your age: to smoke cigarettes?

Response	6	8	10	12	Total			
Very wrong	82.6	67.2	55.8	45.8	64.7	-		
Wrong	8.4	15.0	21.5	20.7	15.8			
A little bit wrong	5.8	12.2	12.6	20.5	12.1			
Not wrong at all	3.1	5.5	10.1	13.0	7.4			
N of Valid	794	925	693	552	2964			
N of Miss	160	100	59	64	383			

Table 173: How much do each of the following statements describe your neighborhood? crime and/or drug selling

Response	6	8	10	12	Total	
NO!	72.7	61.2	52.7	52.5	60.6	
no	10.3	16.3	19.9	21.5	16.5	
yes	9.7	14.0	16.8	16.6	14.0	
YES!	7.4	8.4	10.6	9.4	8.8	
N of Valid	787	926	695	554	2962	
N of Miss	167	99	57	62	385	

Table 174: How much do each of the following statements describe your neighborhood? fights

Response	6	8	10	12	Total		
NO!	53.4	46.2	44.5	47.5	48.0		
no	13.3	18.1	21.5	23.6	18.6		
yes	19.8	20.0	21.5	18.5	20.0		
YES!	13.6	15.7	12.4	10.3	13.4		
N of Valid	789	919	692	551	2951		
N of Miss	165	106	60	65	396		

6 8 10 12 Total Response NO! 67.8 62.1 57.0 57.9 61.6 20.8 23.1 25.1 21.0 no 16.5 8.8 9.1 12.0 9.7 9.8 yes YES! 7.2 6.9 8.1 7.9 7.6 N of Valid 917 693 554 783 2947 59 62 400 N of Miss 171 108

Table 175: How much do each of the following statements describe your neighborhood? lots of empty or abandoned buildings

Table 176: How much do each of the following statements describe your neighborhood? lots of graffiti

Response	6	8	10	12	Total
NO!	71.7	69.7	67.3	66.8	69.1
no	15.6	19.8	24.7	24.4	20.7
yes	7.1	7.3	5.1	7.0	6.7
YES!	5.7	3.2	2.9	1.8	3.
N of Valid	778	918	691	554	2
N of Miss	176	107	61	62	

Table 177: If I had to move, I would miss the neighborhood I now live in.

Response 6	8	10	12	Total
NO! 23.4	20.9	23.7	22.5	22.5
no 9.0	14.9	19.4	17.6	14.9
yes 23.1	26.1	28.9	32.8	27.2
YES! 44.5	38.1	27.9	27.0	35.3
N of Valid 785	924	691	551	2951
N of Miss 169	101	61	65	396

Response	6	8	10	12	Total	
NO! 3	34.4	39.4	43.0	41.1	39.2	
no 2	25.0	29.4	33.7	33.4	30.0	
yes 2	21.8	17.3	15.5	19.2	18.4	
YES! 1	8.8	13.9	7.8	6.4	12.4	
N of Valid	780	914	689	548	2931	
N of Miss	174	111	63	68	416	

Table 178: My neighbors notice when I am doing a good job and let me know about it.

Table 179: I like my neighborhood.

Response	6	8	10	12	Total
NO!	13.8	14.6	17.3	14.4	15.0
no	9.4	11.9	14.1	13.0	12.0
yes	30.1	35.9	41.7	45.6	37.5
YES!	46.7	37.6	27.0	27.0	35.5
N of Valid	775	913	689	548	2925
N of Miss	179	112	63	68	422

Table 180: There are lots of adults in my neighborhood I could talk to about something important.

Response	6	8	10	12	Total
NO! 27	7.3	29.5	37.5	34.6	31.7
no 20	0.1	26.5	27.0	31.0	25.7
yes 23	3.3	22.3	21.4	22.7	22.5
YES! 29	9.3	21.7	14.1	11.7	20.1
N of Valid 7	76	913	686	546	2921
N of Miss 1	78	112	66	70	426

Table 181: I'd like to get out of my neighborhood.

Response 6	8	10	12	Total
NO! 50.1	38.8	27.5	27.0	36.9
no 21.1	28.3	31.7	30.4	27.6
yes 13.5	17.3	19.5	22.2	17.7
YES! 15.4	15.6	21.3	20.4	17.8
N of Valid 779	915	687	549	2930
N of Miss 175	110	65	67	417

Table 182: There are people in my neighborhood who are proud of me when I do something well.

Response	5	3 10	12	Total	
NO! 22.	9 25.	28.7	24.7	25.5	
no 17.	5 21.	5 27.0	26.2	22.6	
yes 30.	3 30.	7 29.7	35.7	31.3	
YES! 29.	3 21.	9 14.6	13.4	20.6	
N of Valid 77	3 91	2 686	546	2922	
N of Miss 17	5 11	66 66	70	425	

Table 183: There are people in my neighborhood who encourage me to do my best.

Response	6	8	10	12	Total	
NO! 2	2.2	23.0	26.3	22.8	23.5	
no 1	6.3	20.4	24.1	26.6	21.3	
yes 2	9.8	31.0	30.8	34.9	31.4	
YES! 3	1.6	25.6	18.9	15.7	23.8	
N of Valid	778	913	689	548	2928	
N of Miss	176	112	63	68	419	

Table 184: I feel safe in my neighborhood.

Response 6	8	10	12	Total	
NO! 16.2	12.7	12.9	10.2	13.2	
no 12.2	13.7	15.0	12.8	13.4	
yes 26.0	33.6	37.5	44.1	34.5	
YES! 45.7	39.9	34.6	32.9	38.9	
N of Valid 773	910	688	547	2918	
N of Miss 181	115	64	69	429	

Table 185: Which of the following activities for people your age are available in your community? sports teams?

Response	6	8	10	12	Total	
No	13.0	13.7	12.7	18.5	14.2	
Yes	87.0	86.3	87.3	81.5	85.8	
N of Valid	768	918	687	545	2918	
N of Miss	186	107	65	71	429	

Table 186: Which of the following activities for people your age are available in your community? scouting?

Response	6	8	10	12	Total
No	35.1	49.9	53.0	57.4	48.2
Yes	64.9	50.1	47.0	42.6	51.8
N of Valid	752	897	674	538	2861
N of Miss	202	128	78	78	486

Response	6	8	10	12	Total	
No	25.4	27.7	27.9	32.6	28.1	
Yes	74.6	72.3	72.1	67.4	71.9	
N of Valid	759	907	682	543	2891	
N of Miss	195	118	70	73	456	

Table 187: Which of the following activities for people your age are available in your community? boys and girls clubs?

Table 188: Which of the following activities for people your age are available in your community? 4-H clubs?

Response	6	8	10	12	Total
No	68.4	66.8	68.0	63.4	66.8
Yes	31.6	33.2	32.0	36.6	33.2
N of Valid	727	843	668	538	2776
N of Miss	227	182	84	78	571

Table 189: Which of the following activities for people your age are available in your community? service clubs?

Response	6	8	10	12	Total
No	44.7	52.1	49.9	55.5	50.3
Yes	55.3	47.9	50.1	44.5	49.7
N of Valid	739	874	673	533	2819
N of Miss	215	151	79	83	528

Response	6	8	10	12	Total
NO!	21.7	25.8	26.3	33.5	26.3
no	15.6	29.5	46.7	46.2	33.1
yes	23.6	23.5	16.2	13.6	19.9
YES!	39.1	21.2	10.8	6.6	20.7
N of Valid	755	911	685	543	2894
N of Miss	199	114	67	73	453

Table 190: If a kid smoked marijuana in your neighborhood would he or she be caught by the police?

Table 191: If a kid drank some beer, wine or hard liquor (for example, vodka, whiskey, or gin) in your neighborhood would he or she be caught by the police?

Response	6	8	10	12	Total
NO!	21.8	29.3	31.1	37.2	29.3
no	20.6	36.6	48.4	47.5	37.3
yes	25.5	19.5	14.2	10.4	18.1
YES!	32.1	14.6	6.3	5.0	15.4
N of Valid	748	910	684	541	2883
N of Miss	206	115	68	75	464

Table 192: If a kid carried a handgun in your neighborhood would he or she be caught by the police?

Response	6	8	10	12	Total	
NO!	19.0	22.7	21.8	29.7	22.9	
no	13.8	24.0	37.0	36.9	26.8	
yes	19.9	23.4	22.1	20.3	21.6	
YES!	47.3	29.9	19.2	13.1	28.7	
N of Valid	747	906	684	542	2879	
N of Miss	207	119	68	74	468	

Response	6	8	10	12	Total	
Very hard	72.9	50.4	27.5	15.4	44.0	
Sort of hard	9.2	12.8	11.1	4.3	9.8	
Sort of easy	7.2	15.5	21.7	16.7	15.1	
Very easy	10.7	21.3	39.7	63.7	31.0	
N of Valid	727	894	677	540	2838	
N of Miss	227	131	75	76	509	

Table 193: If you wanted to get some cigarettes, how easy would it be for you to get some?

Table 194: If you wanted to get some beer, wine or hard liquor (for example, vodka, whiskey, or gin), how easy would it be for you to get some?

Response	6	8	10	12	Total	
Very hard	69.3	46.6	24.6	15.2	41.1	
Sort of hard	12.7	12.4	12.4	12.2	12.4	
Sort of easy	8.4	19.0	25.9	23.7	18.8	
Very easy	9.5	22.0	37.1	49.0	27.6	
N of Valid	724	889	676	541	2830	
N of Miss	230	136	76	75	517	

Table 195: If you wanted to get a drug like cocaine, LSD, or amphetamines, how easy would it be for you to get some?

Response	6	8	10	12	Total
Very hard	92.1	78.9	59.8	50.3	72.3
Sort of hard	3.3	8.5	13.5	16.8	9.9
Sort of easy	1.2	6.0	11.3	14.4	7.6
Very easy	3.3	6.7	15.3	18.5	10.1
N of Valid	723	887	672	535	2817
N of Miss	231	138	80	81	530

Response	6	8	10	12	Total
Very hard	79.0	63.4	47.0	35.0	58.0
Sort of hard	7.5	14.0	18.4	18.7	14.3
Sort of easy	4.6	9.6	14.1	20.0	11.4
Very easy	8.9	13.0	20.5	26.3	16.3
N of Valid	720	885	674	540	2819
N of Miss	234	140	78	76	528

Table 196: If you wanted to get a handgun, how easy would it be for you to get one?

Table 197: If you wanted to get some marijuana, how easy would it be for you to get some?

Response	6	8	10	12	Total	
Very hard	90.2	64.6	35.7	23.3	56.3	
Sort of hard	4.2	8.6	8.6	9.1	7.6	
Sort of easy	1.9	10.3	15.8	17.4	10.8	
Very easy	3.7	16.5	40.0	50.3	25.3	
N of Valid	722	884	673	541	2820	
N of Miss	232	141	79	75	527	

Table 198: During the past 12 months, have you participated in any alcohol prevention programs or seen any alcohol prevention messages in your school or community? Yes, a school-based program focused on preventing underage drinking and/or drinking and driving.

Response	6	8	10	12	Total
No	57.0	68.2	75.0	78.9	68.5
Yes	43.0	31.8	25.0	21.1	31.5
N of Valid	954	1025	752	616	3347
N of Miss	0	0	0	0	

Table 199: During the past 12 months, have you participated in any alcohol prevention programs or seen any alcohol prevention messages in your school or community? Yes, a community-based program focused on preventing underage drinking and/or drinking and driving (for example, through your church or temple or through youth groups like Boys and Girls Club or 4-H).

Response	6	8	10	12	Total
No	92.1	91.0	94.1	95.3	92.8
Yes	7.9	9.0	5.9	4.7	7.
N of Valid	954	1025	752	616	3
N of Miss	0	0	0	0	

Table 200: During the past 12 months, have you participated in any alcohol prevention programs or seen any alcohol prevention messages in your school or community? Yes, a media campaign addressing underage drinking and/or drinking and driving (for example, newspaper ads, posters, pamphlets, radio, TV).

Response	6	8	10	12	Total
No	93.2	91.0	89.2	92.0	91.4
Yes	6.8	9.0	10.8	8.0	8.6
N of Valid	954	1025	752	616	334
N of Miss	0	0	0	0	

Table 201: During the past 12 months, have you participated in any alcohol prevention programs or seen any alcohol prevention messages in your school or community? No

Response	6	8	10	12	Total
No	73.9	57.1	46.7	42.2	56.8
Yes	26.1	42.9	53.3	57.8	43.2
N of Valid	954	1025	752	616	3347
N of Miss	0	0	0	0	0

Table 202: How wrong do your parents feel it would be for YOU to: drink beer, wine or hard liquor (for example, vodka, whiskey or gin) regularly?

Response	6	8	10	12	Total	
Very wrong 90	0.9	80.3	68.6	58.7	76.1	
Wrong 5	5.9	10.9	15.5	16.4	11.8	
A little bit wrong	2.5	6.5	12.0	20.1	9.4	
Not wrong at all 0	0.7	2.3	3.9	4.8	2.7	
N of Valid 7	'26	888	669	537	2820	
N of Miss 2	228	137	83	79	527	

Table 203: How wrong do your parents feel it would be for YOU to: smoke cigarettes?

Response	6	8	10	12	Total
Very wrong	93.4	85.6	81.3	69.5	83.5
Wrong	4.7	9.6	9.6	17.5	9.8
A little bit wrong	1.1	3.2	5.8	8.2	4.2
Not wrong at all	0.8	1.7	3.3	4.8	2.5
N of Valid	728	879	667	537	2811
N of Miss	226	146	85	79	536

Table 204: How wrong do your parents feel it would be for YOU to: smoke marijuana?

Response	6	8	10	12	Total
Very wrong	98.3	93.1	90.2	84.1	92.0
Wrong	1.0	4.1	4.1	9.3	4.3
A little bit wrong	0.3	2.0	3.2	4.1	2.3
Not wrong at all	0.4	0.8	2.6	2.4	1
N of Valid	713	879	663	536	
N of Miss	241	146	89	80	

Response	6	8	10	12	Total
Very wrong	88.9	86.4	85.2	87.9	87.0
Wrong	8.3	9.9	10.0	9.2	9.4
A little bit wrong	1.8	1.9	2.8	2.1	2.1
Not wrong at all	1.0	1.7	1.9	0.9	1.4
N of Valid	720	875	669	535	2799
N of Miss	234	150	83	81	548

Table 205: How wrong do your parents feel it would be for YOU to: steal something worth more than \$5?

Table 206: How wrong do your parents feel it would be for YOU to: draw graffiti, write things, or draw pictures on buildings or other property (without the owner's permission)?

Response	6	8	10	12	Total
Very wrong	91.0	84.0	82.4	80.0	84.7
Wrong	6.0	10.3	8.4	13.6	9.3
A little bit wrong	1.5	3.9	5.8	4.1	3.
Not wrong at all	1.5	1.8	3.4	2.2	
N of Valid	722	876	669	536	
N of Miss	232	149	83	80	

Table 207: How wrong do your parents feel it would be for YOU to: pick a fight with someone?

Response	6	8	10	12	Total		
Very wrong	75.3	62.3	63.3	62.5	65.9		
Wrong	13.2	20.8	20.5	21.3	18.9		
A little bit wrong	8.6	13.0	11.7	12.9	11.5		
Not wrong at all	2.9	3.9	4.5	3.4	3.7		
N of Valid	721	878	668	536	2803		
N of Miss	233	147	84	80	544		

Table 208: During the past 12 months, have you talked with at least one of your parents about the dangers of underage drinking and/or drinking and driving? By parents, we mean either your biological parents, adoptive parents, stepparents, or adult guardians - whether or not they live with you.

Response	6	8	10	12	Total
No	47.3	57.1	58.8	54.4	54.5
Yes	52.7	42.9	41.2	45.6	45.5
N of Valid	668	850	650	528	2696
N of Miss	286	175	102	88	651

Table 209: Have any of your brothers or sisters ever: drunk beer, wine or hard liquor (for example, vodka, whiskey or gin)?

Response	6	8	10	12	Total
No	77.3	55.4	39.1	31.2	52.4
Yes	19.9	41.3	56.8	65.8	44.3
I don't have any brothers or sisters	2.8	3.3	4.1	3.0	3.3
N of Valid	709	874	665	535	2783
N of Miss	245	151	87	81	564

Table 210: Have any of your brothers or sisters ever: smoked marijuana?

Response	6	8	10	12	Total	
No	92.0	76.4	65.2	56.0	73.8	
Yes	4.9	20.3	30.9	40.9	22.9	
I don't have any brothers or sisters	3.1	3.3	3.9	3.2	3.4	
N of Valid	709	876	661	536	2782	
N of Miss	245	149	91	80	565	

Table 211: Have any of your brothers or sisters ever: smoked cigarettes?

Response	6	8	10	12	Total	
No	80.9	64.4	58.1	52.2	64.7	
Yes	15.9	32.2	38.2	44.7	31.8	I
I don't have any brothers or sisters	3.3	3.4	3.8	3.2	3.4	
N of Valid	706	874	663	533	2776	
N of Miss	248	151	89	83	571	

Table 212: Have any of your brothers or sisters ever: taken a handgun to school?

Response	6	8	10	12	Total
No	95.3	93.1	94.0	92.9	93.8
Yes	1.6	3.6	2.3	3.7	2.8
I don't have any brothers or sisters	3.1	3.3	3.8	3.4	3.4
N of Valid	704	871	662	535	2772
N of Miss	250	154	90	81	575

Table 213: Have any of your brothers or sisters ever: been suspended or expelled from school?

Response	6	8	10	12	Total	
No	67.9	59.0	55.1	61.9	60.9	
Yes	28.7	37.6	40.8	34.9	35.5	
I don't have any brothers or sisters	3.4	3.4	4.1	3.2	3.5	
N of Valid	711	876	662	533	2782	
N of Miss	243	149	90	83	565	

Table 214: The rules in my family are clear.

Response	6	8	10	12	Total
NO!	5.8	7.0	3.9	4.1	5.4
no	5.9	8.8	8.8	10.1	8.3
yes	28.6	33.9	42.3	43.3	36.4
YES!	59.7	50.3	45.0	42.5	49.9
N of Valid	707	876	667	536	2786
N of Miss	247	149	85	80	561

Table 215: People in my family often insult or yell at each other.

Response	6	8	10	12	Total			
NO!	37.8	27.0	19.5	20.6	26.7	-		
no	24.5	32.2	36.3	35.5	31.8			
yes	23.6	25.8	28.1	30.3	26.6			
YES!	14.1	15.0	16.2	13.6	14.8			
N of Valid	707	869	662	535	2773			
N of Miss	247	156	90	81	574			

Table 216: When I am not at home, one of my parents knows where I am and who I am with.

Response	6	8	10	12	Total	
NO!	7.1	5.8	3.8	5.4	5.5	
no	4.5	7.1	8.1	9.2	7.1	
yes	23.3	30.3	37.4	42.1	32.5	
YES!	65.1	56.8	50.8	43.4	54.9	
N of Valid	705	869	666	535	2775	
N of Miss	249	156	86	81	572	

Table 217: We argue about the same things in my family over and over.

Response	6	8	10	12	Total
NO!	45.1	30.6	19.2	19.4	29.4
no	25.4	28.6	34.2	33.8	30.1
yes	15.0	23.7	27.3	30.8	23.7
YES!	14.5	17.1	19.3	16.0	16.8
N of Valid	708	866	663	536	2773
N of Miss	246	159	89	80	574

Table 218: If you drank some beer or wine or liquor (for example, vodka, whiskey, or gin) without your parents' permission, would you be caught by your parents?

Response	6	8	10	12	Total	
NO!	22.0	23.5	25.3	28.7	24.6	
no	6.4	20.9	33.8	41.0	24.2	
yes	14.0	16.7	18.6	17.4	16.6	
YES!	57.5	38.9	22.3	12.9	34.6	
N of Valid	699	851	660	529	2739	
N of Miss	255	174	92	87	608	

Table 219: My family has clear rules about alcohol and drug use.

Response	6	8	10	12	Total	
NO!	7.4	8.5	7.1	8.0	7.8	
no	5.3	10.2	11.1	15.6	10.2	
yes	15.5	23.2	31.5	35.3	25.6	
YES!	71.8	58.1	50.3	41.2	56.5	
N of Valid	701	850	660	527	2738	
N of Miss	253	175	92	89	609	

Response	6	8	10	12	Total		
NO!	14.5	15.9	16.0	19.7	16.3		
no	5.0	9.5	14.9	20.6	11.8		
yes	14.5	18.2	19.8	23.9	18.7		
YES!	66.0	56.4	49.2	35.8	53.2		
N of Valid	703	841	656	528	2728		
N of Miss	251	184	96	88	619		

Table 220: If you carried a handgun without your parents' permission, would you be caught by your parents?

Table 221: If you skipped school would you be caught by your parents?

Response	6	8	10	12	Total		
NO!	10.6	16.3	12.5	20.3	14.7		
no	5.8	16.0	21.6	28.4	17.2		
yes	16.4	18.3	24.7	22.7	20.2		
YES!	67.2	49.5	41.2	28.6	48.0		
N of Valid	701	843	656	528	2728		
N of Miss	253	182	96	88	619		

Table 222: Do you feel very close to your mother?

Response	6	8	10	12	Total		
NO!	7.5	9.7	11.5	9.9	9.6		
no	4.3	7.9	12.1	10.3	8.4		
yes	16.7	26.4	26.0	26.3	23.8		
YES!	71.5	55.9	50.5	53.5	58.2		
N of Valid	702	844	655	525	2726		
N of Miss	252	181	97	91	621		

Table 223: Do you share your thoughts and feelings with your mother?

Response	6	8	10	12	Total	
NO!	12.7	17.5	17.7	15.5	16.0	
no	11.7	20.0	21.6	21.6	18.6	
yes	22.3	26.7	26.5	28.4	25.8	
YES!	53.3	35.8	34.3	34.5	39.6	
N of Valid	694	844	654	528	2720	
N of Miss	260	181	98	88	627	

Table 224: My parents ask me what I think before most family decisions affecting me are made.

Response	6	8	10	12	Total
NO!	15.9	17.0	18.7	16.7	17.1
no	13.5	20.5	25.5	24.1	20.6
yes	27.5	30.6	32.9	38.0	31.8
YES!	43.1	31.8	22.9	21.1	30.5
N of Valid	694	839	654	526	2713
N of Miss	260	186	98	90	634

Table 225: Do you share your thoughts and feelings with your father?

Response	6	8	10	12	Total	
NO!	23.5	31.3	35.3	33.3	30.6	
no	20.3	22.8	25.5	28.3	23.9	
yes	21.7	19.5	21.6	22.0	21.1	
YES!	34.5	26.3	17.6	16.4	24.4	
N of Valid	695	836	652	523	2706	
N of Miss	259	189	100	93	641	

Table 226: Do you enjoy spending time with your mother?

Response	6	8	10	12	Total
NO!	5.8	8.4	8.6	9.3	7.9
no	3.8	6.0	7.2	8.7	6.3
yes	21.0	31.2	38.9	34.8	31.1
YES!	69.5	54.4	45.3	47.2	54.7
N of Valid	692	846	651	528	2717
N of Miss	262	179	101	88	630

Table 227: Do you enjoy spending time with your father?

Response	i 8	10	12	Total	
NO! 11.3	8 17.8	20.2	22.6	17.7	
no 6.5	<b>9</b> .2	13.3	12.5	10.1	
yes 20.7	. 27.7	32.8	36.4	28.7	
YES! 62.2	2 45.3	33.7	28.5	43.5	
N of Valid 682	838	647	522	2689	
N of Miss 272	2 187	105	94	658	

Table 228: If I had a personal problem, I could ask my mom or dad for help.

Response	6	8	10	12	Total	
NO!	9.2	13.6	12.9	11.8	12.0	
no	6.5	8.9	14.7	13.3	10.6	
yes	20.1	29.1	30.4	33.9	28.1	1
YES!	64.2	48.3	41.9	41.0	49.4	
N of Valid	688	838	651	525	2702	
N of Miss	266	187	101	91	645	

Table 229: Do you feel very close to your father?

Response	6	8	10	12	Total	
NO!	14.1	21.1	26.3	28.5	22.0	
no	9.7	14.6	19.1	17.8	15.1	
yes	17.0	21.7	22.7	27.9	21.9	
YES!	59.2	42.7	31.9	25.8	41.0	
N of Valid	688	831	649	523	2691	
N of Miss	266	194	103	93	656	

Table 230: My parents give me lots of chances to do fun things with them.

Response	6	8	10	12	Total	
NO!	6.3	10.8	11.7	16.0	10.9	
no	8.8	17.9	24.6	24.3	18.4	
yes	26.4	30.3	31.5	34.2	30.4	
YES!	58.4	41.0	32.2	25.5	40.3	
N of Valid	693	839	650	526	2708	
N of Miss	261	186	102	90	639	

Table 231: My parents ask if I've gotten my homework done.

Response	6	8	10	12	Total	
NO!	4.8	7.3	10.6	15.2	9.0	
no	2.6	8.1	10.8	21.9	10.0	
yes	20.3	27.2	33.0	31.7	27.7	
YES!	72.3	57.4	45.6	31.2	53.3	
N of Valid	689	839	649	526	2703	
N of Miss	265	186	103	90	644	

Table 232: People in my family have serious arguments.

Response	6	8	10	12	Total
NO!	38.4	31.2	23.4	22.4	29.4
no	27.0	34.8	37.5	40.0	34.4
yes	14.8	19.6	21.2	23.4	19.5
YES!	19.8	14.5	18.0	14.3	16.6
N of Valid	682	828	646	518	2674
N of Miss	272	197	106	98	673

Table 233: Would your parents know if you did not come home on time?

Response	6	8	10	12	Total
NO!	6.3	8.8	8.3	9.9	8.3
no	7.3	10.2	11.4	15.3	10.8
yes	23.2	30.0	35.1	34.9	30.5
YES!	63.2	51.0	45.1	39.9	50.5
N of Valid	682	831	649	524	2686
N of Miss	272	194	103	92	661

Table 234: It is important to be honest with your parents, even if they become upset or you get punished.

Response	6	8	10	12	Total
NO!	4.5	8.3	7.3	7.8	7.0
no	2.9	8.1	8.5	10.8	7.4
yes	19.2	28.0	32.7	42.8	29.8
YES!	73.4	55.6	51.5	38.6	55.8
N of Valid	683	835	646	526	2690
N of Miss	271	190	106	90	657

Response	6	8	10	12	Total
Never or Almost Never	6.1	8.3	10.4	11.2	8.8
Sometimes	17.7	24.9	30.8	29.6	25.5
Often	24.9	27.3	25.3	26.6	26.1
All the time	51.3	39.5	33.4	32.6	39.6
N of Valid	674	831	655	527	2687
N of Miss	280	194	97	89	660

Table 235: My parents notice when I am doing a good job and let me know about it.

Table 236: How often do your parents tell you they're proud of you for something you've done?

Response	6	8	10	12	Total	
Never or Almost Never	6.0	8.6	10.4	12.9	9.2	
Sometimes	16.0	21.8	29.3	29.7	23.7	
Often	26.3	29.2	26.3	27.9	27.5	
All the time	51.6	40.4	33.9	29.5	39.5	
N of Valid	668	826	651	526	2671	
N of Miss	286	199	101	90	676	

Table 237: How many brothers and sisters, including stepbrothers and stepsisters, do you have that are younger than you?

Response	6	8	10	12	Total
0	26.6	28.1	25.7	29.6	27.4
1	23.4	22.2	22.5	23.5	22.8
2	18.5	16.1	19.4	16.7	17.6
3	12.4	12.2	9.8	11.2	11.5
4	5.5	7.9	7.5	5.9	6.8
5	4.3	4.0	5.5	4.2	4.5
6 or more	9.4	9.6	9.5	8.9	9.4
N of Valid	672	826	650	527	2675
N of Miss	282	199	102	89	672

Response	6	8	10	12	Total	
0	23.6	25.3	24.5	26.7	25.0	
1	23.5	20.2	23.1	20.9	21.9	
2	18.1	17.6	15.4	20.3	17.7	
3	11.8	12.4	12.0	11.1	11.9	
4	8.3	7.5	8.8	6.6	7.8	
5	3.9	5.1	4.9	4.1	4.6	
6 or more	10.8	12.0	11.1	10.2	11.1	
N of Valid	686	831	648	531	2696	
N of Miss	268	194	104	85	651	

Table 238: How many brothers and sisters, including stepbrothers and stepsisters, do you have that are older than you?

Table 239: Have you changed homes in the past year (the last 12 months)?

Response	6	8	10	12	Total
No	62.8	68.6	70.5	77.0	69.3
Yes	37.2	31.4	29.5	23.0	30.7
N of Valid	675	827	648	531	2681
N of Miss	279	198	104	85	666

Table 240: How many times have you changed homes since kindergarten?

Response	6	8	10	12	Total
Never	29.0	27.0	21.5	27.2	26.2
1 or 2 times	33.3	33.4	31.6	30.2	32.3
3 or 4 times	20.9	20.7	23.8	22.1	21.8
5 or 6 times	9.2	8.3	10.0	9.5	9.1
7 or more times	7.6	10.6	13.2	11.0	10.5
N of Valid	675	821	643	529	2668
N of Miss	279	204	109	87	679

Table 241: Have you changed schools (including changing from elementary to middle and middle to high school) in the past year?

Response	6	8	10	12	Total
No	40.9	53.6	56.9	79.7	56.3
Yes	59.1	46.4	43.1	20.3	43.7
N of Valid	674	814	642	527	2657
N of Miss	280	211	110	89	690

Table 242: How many times have you changed schools since kindergarten (including changing from elementary to middle and middle to high school)?

Response	6	8	10	12	Total
Never	29.3	27.1	22.3	29.5	27.0
1 or 2 times	26.5	27.6	17.2	17.7	22.9
3 or 4 times	30.6	26.0	31.5	30.5	29.4
5 or 6 times	9.5	10.2	17.1	13.3	12.3
7 or more times	4.0	9.1	11.9	9.0	8.4
N of Valid	682	815	645	525	2667
N of Miss	272	210	107	91	680

Table 243: Has anyone in your family ever had severe alcohol or drug problems?

Response	6	8	10	12	Total
No	70.3	59.8	52.7	53.1	59.4
Yes	29.7	40.2	47.3	46.9	40.6
N of Valid	660	803	637	525	2625
N of Miss	294	222	115	91	722

Response	6	8	10	12	Total	
0	74.0	59.3	42.8	38.7	54.9	
1	11.8	14.3	16.5	13.3	14.0	
2	5.4	8.5	11.7	15.2	9.8	
3-4	2.4	6.7	9.5	12.1	7.4	
5+	6.4	11.2	19.6	20.7	13.9	
N of Valid	669	816	643	527	2655	
N of Miss	285	209	109	89	692	

Table 244: About how many adults (over 21) have you known personally who in the past year have: used marijuana, crack, cocaine, or other drugs?

Table 245: About how many adults (over 21) have you known personally who in the past year have: sold or dealt drugs?

Response	6	8	10	12	Total		
0	81.0	63.3	52.2	52.1	62.8		
1	9.3	13.4	12.7	13.1	12.2		
2	3.6	6.2	12.3	8.7	7.5		
3-4	2.4	7.0	7.3	8.2	6.2		
5+	3.7	10.1	15.5	17.9	11.4		
N of Valid	668	812	644	526	2650		
N of Miss	286	213	108	90	697		

Table 246: About how many adults (over 21) have you known personally who in the past year have: done other things that could get them in trouble with the police, like stealing, selling stolen goods, mugging or assaulting others, etc.?

Response	6	8	10	12	Total	
0	76.4	59.2	49.8	49.9	59.4	
1	10.0	13.0	11.8	13.0	11.9	
2	4.8	7.9	11.3	6.9	7.7	
3-4	3.0	6.8	7.6	11.8	7.0	
5+	5.8	13.1	19.4	18.5	13.9	
N of Valid	670	814	644	525	2653	
N of Miss	284	211	108	91	694	

Response	6	8	10	12	Total
0	60.6	37.5	25.3	21.0	37.0
1	15.4	18.0	15.1	11.6	15.4
2	7.6	9.1	11.2	11.4	9.7
3-4	5.4	7.3	11.7	15.4	9.5
5+	11.0	28.0	36.7	40.6	28.4
N of Valid	662	810	641	525	2638
N of Miss	292	215	111	91	709

Table 247: About how many adults (over 21) have you known personally who in the past year have: gotten drunk or high?

Table 248: How honest were you in filling out this survey?

Response	6	8	10	12	Total
I was very honest	84.0	81.3	81.5	82.0	82.2
I was honest pretty much of the time	11.7	14.7	15.4	14.9	14.1
I was honest some of the time	3.1	2.8	2.3	2.7	2.
I was honest once in a while	1.2	1.2	0.8	0.4	0
I was not honest at all	0.0	0.0	0.0	0.0	
N of Valid	676	823	643	523	
N of Miss	278	202	109	93	