2008 APNA



Arkansas Prevention Needs Assessment Student Survey

Region 8 Frequency Distribution Report

Office of Alcohol and Drug Abuse Prevention Division of Behavioral Health Services Arkansas Department of Human Services March 2009

Contents

1 INTRODUCTION

2 PERCENTAGE TABLES

17

12

List of Tables

1	Sex	18
2	Age	18
3	Are you Hispanic or Latino?	18
4	What is your race? Black or African American	19
5	What is your race? Asian	19
6	What is your race? American Indian	19
7	What is your race? Alaska Native	19
8	What is your race? White	20
9	What is your race? Native Hawaiian or Other Pacific Islander	20
10	What is your race? Other	20
11	What is the highest level of schooling completed by your mother or father?	21
12	Think of where you live most of the time. Which of the following people live there with you? Mother	21
13	Think of where you live most of the time. Which of the following people live there with you? Stepmother	21
14	Think of where you live most of the time. Which of the following people live there with you? Foster Mother	22
15	Think of where you live most of the time. Which of the following people live there with you? Grandmother	22
16	Think of where you live most of the time. Which of the following people live there with you? Aunt	22
17	Think of where you live most of the time. Which of the following people live there with you? Father	22

18	Think of where you live most of the time. Which of the following people live there with you? Stepfather	23
19	Think of where you live most of the time. Which of the following people live there with you? Foster Father	23
20	Think of where you live most of the time. Which of the following people live there with you? Grandfather	23
21	Think of where you live most of the time. Which of the following people live there with you? Uncle	23
22	Think of where you live most of the time. Which of the following people live there with you? Other Adults	24
23	Think of where you live most of the time. Which of the following people live there with you? Brother(s)	24
24	Think of where you live most of the time. Which of the following people live there with you? Stepbrother(s)	24
25	Think of where you live most of the time. Which of the following people live there with you? Sister(s)	24
26	Think of where you live most of the time. Which of the following people live there with you? Stepsister(s)	25
27	Think of where you live most of the time. Which of the following people live there with you? Other Children	25
28	In my school, students have lots of chances to help decide things like class activities and rules.	25
29	Teachers ask me to work on special classroom projects	26
30	My teacher(s) notices when I am doing a good job and lets me know about it.	26
31	There are lots of chances for students in my school to get involved in sports, clubs, and other school activities outside of class	26
32	There are lots of chances for students in my school to talk with a teacher one-on-one.	27

33	I feel safe at my school	27
34	The school lets my parents know when I have done something well.	27
35	My teachers praise me when I work hard in school	28
36	Are your school grades better than the grades of most students in your class?	28
37	I have lots of chances to be part of class discussions or activities.	28
38	Now thinking back over the past year in school, how often did you: enjoy being in school?	29
39	Now thinking back over the past year in school, how often did you: hate being in school?	29
40	Now thinking back over the past year in school, how often did you: try to do your best work in school?	29
41	How often do you feel that the school work you are assigned is meaningful and important?	30
42	Putting them all together, what were your grades like last year?	30
43	How important do you think the things you are learning in school are going to be for your later life?	30
44	How interesting are most of your courses to you?	31
45	During the LAST FOUR WEEKS how many whole days of school have you missed because you skipped or 'cut'?	31
46	Think of your four best friends (the friends you feel closest to). In the past year (12 months), how many of your best friends have: participated in clubs, organizations or activities at school?	31
47	Think of your four best friends (the friends you feel closest to). In the past year (12 months), how many of your best friends have: smoked cigarettes?	32

48	Think of your four best friends (the friends you feel closest to). In the past year (12 months), how many of your best friends have: tried beer, wine or hard liquor (for example, vodka, whiskey, or gin) when their parents didn't know about it?	32	58	Think of your four best friends (the friends you feel closest to). In the past year (12 months), how many of your best friends have: stolen or tried to steal a motor vehicle such as a car or motorcycle?	35
49	Think of your four best friends (the friends you feel closest to). In the past year (12 months), how many of your best friends have: made a commitment to stay drug-free?	32	59	Think of your four best friends (the friends you feel closest to). In the past year (12 months), how many of your best friends have: been arrested?	36
50	Think of your four best friends (the friends you feel closest to). In the past year (12 months), how many of your best friends have:	52	60	Think of your four best friends (the friends you feel closest to). In the past year (12 months), how many of your best friends have: dropped out of school?	36
51	used marijuana?	33	61	Think of your four best friends (the friends you feel closest to). In the past year (12 months), how many of your best friends have: been members of a gang?	36
	tried to do well in school?	33	62	What are the chances you would be seen as cool if you: smoked cigarettes?	37
52	Think of your four best friends (the friends you feel closest to). In the past year (12 months), how many of your best friends have: used LSD, cocaine, amphetamines, or other illegal drugs?	33	63	What are the chances you would be seen as cool if you: worked hard at school?	37
53	Think of your four best friends (the friends you feel closest to). In the past year (12 months), how many of your best friends have: been suspended from school?	34	64	What are the chances you would be seen as cool if you: began drinking alcoholic beverages regularly, that is, at least once or twice a month?	37
54	Think of your four best friends (the friends you feel closest to). In the past year (12 months), how many of your best friends have:		65	What are the chances you would be seen as cool if you: defended someone who was being verbally abused at school?	38
55	liked school?	34	66	What are the chances you would be seen as cool if you: smoked marijuana?	38
55	the past year (12 months), how many of your best friends have: carried a handgun?	34	67	What are the chances you would be seen as cool if you: carried a handgun?	38
56	Think of your four best friends (the friends you feel closest to). In the past year (12 months), how many of your best friends have: sold illegal drugs?	35	68	What are the chances you would be seen as cool if you: regularly volunteered to do community service?	39
			69	How old were you when you first: smoked marijuana?	39
57	Think of your four best friends (the friends you feel closest to). In the past year (12 months), how many of your best friends have: regularly attended religious services?	35	70	How old were you when you first: smoked a cigarette, even just a puff?	40

71	How old were you when you first: had more than a sip or two of beer, wine or hard liquor (for example, vodka, whiskey, or gin)? .	40
72	How old were you when you first: began drinking alcoholic beverages regularly, that is, at least once or twice a month?	41
73	How old were you when you first: used phenoxydine (pox, px, breeze)?	41
74	How old were you when you first: got suspended from school? $% \left({{{\left[{{{\left[{{{\left[{{{\left[{{{\left[{{{c}}} \right]}}} \right]_{i}}} \right]_{i}}} \right]_{i}}} \right]_{i}}} \right)} \right)$	42
75	How old were you when you first: got arrested?	42
76	How old were you when you first: carried a handgun?	43
77	How old were you when you first: attacked someone with the idea of seriously hurting them?	43
78	How old were you when you first: belonged to a gang?	44
79	How wrong do you think it is for someone your age to: take a handgun to school?	44
80	How wrong do you think it is for someone your age to: steal anything worth more than \$5?	44
81	How wrong do you think it is for someone your age to: pick a fight with someone?	45
82	How wrong do you think it is for someone your age to: attack someone with the idea of seriously hurting them?	45
83	How wrong do you think it is for someone your age to: stay away from school all day when their parents think they are at school?	45
84	How wrong do you think it is for someone your age to: drink beer, wine or hard liquor (for example, vodka, whiskey, or gin) regularly?	46
85	How wrong do you think it is for someone your age to: smoke cigarettes?	46

86	How wrong do you think it is for someone your age to: smoke marijuana?	46
87	How wrong do you think it is for someone your age to: use LSD, cocaine, amphetamines or another illegal drug?	47
88	At school during the past 12 months, did you receive help from the resource teacher, speech therapist or other special education teacher?	47
89	How many times have you done the following things? done what feels good no matter what.	47
90	How many times have you done the following things? done some- thing dangerous because someone dared you to do it	48
91	How many times have you done the following things? done crazy things even if they are a little dangerous.	48
92	How many times in the past year (12 months) have you: been suspended from school?	49
93	How many times in the past year (12 months) have you: carried a handgun?	49
94	How many times in the past year (12 months) have you: sold illegal drugs?	50
95	How many times in the past year (12 months) have you: stolen or tried to steal a motor vehicle such as a car or motorcycle?	50
96	How many times in the past year (12 months) have you: partic- ipated in clubs, organizations or activities at school?	51
97	How many times in the past year (12 months) have you: been arrested?	51
98	How many times in the past year (12 months) have you: done extra work on your own for school?	52
99	How many times in the past year (12 months) have you: attacked someone with the idea of seriously hurting them?	52

100	How many times in the past year (12 months) have you: been drunk or high at school?	53
101	How many times in the past year (12 months) have you: volun- teered to do community service?	53
102	How many times in the past year (12 months) have you: taken a handgun to school?	54
103	Are you currently on probation, or assigned a probation officer with Juvenile Court?	54
104	Have you ever belonged to a gang?	54
105	If you have ever belonged to a gang, did that gang have a name?	55
106	You're looking at CD's in a music store with a friend. You look up and see her slip a CD under her coat. She smiles and says 'Which one do you want? Go ahead, take it while nobody's around.' There is nobody in sight, no employees and no other customers. What would you do now?	55
107	You are visiting another part of town, and you don't know any of the people your age there. You are walking down the street, and some teenager you don't know is walking toward you. He is about your size, and as he is about to pass you, he deliberately bumps into you and you almost lose your balance. What would you say or do?	55
108	You are at a party at someone's house, and one of your friends offers you a drink containing alcohol. What would you say or do?	56
109	It's 8:00 on a weeknight and you are about to go over to a friend's home when your mother asks you where you are going. You say 'Oh, just going to go hang out with some friends.' She says, 'No, you'll just get into trouble if you go out. Stay home tonight.' What would you do now?	56
110	How often do you attend religious services or activities?	56
111	I do the opposite of what people tell me, just to get them mad.	57
112	I like to see how much I can get away with	57

113	I ignore rules that get in my way	57
114	I think sometimes it's okay to cheat at school	58
115	It is important to think before you act	58
116	Sometimes I think that life is not worth it	58
117	At times I think I am no good at all	59
118	All in all, I am inclined to think that I am a failure. \ldots .	59
119	In the past year, have you felt depressed or sad MOST days, even if you felt okay sometimes?	59
120	It is all right to beat up people if they start the fight	60
121	I think it is okay to take something without asking if you can get away with it	60
122	Sometimes we don't know what we will do as adults, but we may have an idea. Please answer how true these statements may be for you. WHEN I AM AN ADULT I WILL: smoke cigarettes	60
123	Sometimes we don't know what we will do as adults, but we may have an idea. Please answer how true these statements may be for you. WHEN I AM AN ADULT I WILL: drink beer, wine, or liquor.	61
124	Sometimes we don't know what we will do as adults, but we may have an idea. Please answer how true these statements may be for you. WHEN I AM AN ADULT I WILL: smoke marijuana	61
125	Sometimes we don't know what we will do as adults, but we may have an idea. Please answer how true these statements may be for you. WHEN I AM AN ADULT I WILL: use LSD, cocaine, amphetamines or another illegal drug.	61
126	How much do you think people risk harming themselves (phys- ically or in other ways) if they: smoked one or more packs of cigarettes per day?	62

127	How much do you think people risk harming themselves (physically or in other ways) if they: try marijuana once or twice?	62
128	How much do you think people risk harming themselves (physically or in other ways) if they: smoke marijuana regularly?	62
129	How much do you think people risk harming themselves (physically or in other ways) if they: take one or two drinks of an alcoholic beverage (beer, wine, liquor) nearly every day?	63
130	How much do you think people risk harming themselves (physi- cally or in other ways) if they: have five or more drinks once or twice each weekend?	63
131	On how many occasions have you had alcoholic beverages (beer, wine or hard liquor) to drink in your lifetime - more than just a few sips?	63
132	On how many occasions have you had beer, wine or hard liquor to drink during the past 30 days?	64
133	On how many occasions have you used marijuana (grass, pot) or hashish (hash, hash oil) in your lifetime?	64
134	On how many occasions have you used marijuana (grass, pot) or hashish (hash, hash oil) during the past 30 days?	65
135	On how many occasions have you used LSD or other psychedelics in your lifetime?	65
136	On how many occasions have you used LSD or other psychedelics during the past 30 days?	66
137	On how many occasions have you used cocaine or crack in your lifetime?	66
138	On how many occasions have you used cocaine or crack during the past 30 days?	67
139	On how many occasions have you sniffed glue, breathed the con- tents of an aerosol spray can, or inhaled other gases or sprays, in order to get high in your lifetime?	67

140	On how many occasions have you sniffed glue, breathed the con- tents of an aerosol spray can, or inhaled other gases or sprays, in order to get high during the past 30 days?	68
141	On how many occasions have you used phenoxydine (pox, px, breeze) in your lifetime?	68
142	On how many occasions have you used phenoxydine (pox, px, breeze) during the past 30 days?	69
143	On how many occasions have you used sedatives (tranquilizers, such as Valium or Xanax, barbiturates, or sleeping pills) without a doctor telling you to take them, in your lifetime?	69
144	On how many occasions have you used sedatives (tranquilizers, such as Valium or Xanax, barbiturates, or sleeping pills) without a doctor telling you to take them, during the past 30 days?	70
145	On how many occasions have you used Methamphetamines (meth, speed, crank, crystal meth) in your lifetime?	70
146	On how many occasions have you used Methamphetamines (meth, speed, crank, crystal meth) in the past 30 days?	71
147	On how many occasions have you used stimulants, other than Methamphetamines (such as amphetamines, Ritalin or Dexedrine) without a doctor telling you to take them, in your lifetime?	71
148	On how many occasions have you used stimulants, other than Methamphetamines (such as amphetamines, Ritalin or Dexedrine) without a doctor telling you to take them, during the past 30 days?	72
149	On how many occasions have you used heroin or other opiates in your lifetime?	72
150	On how many occasions have you used heroin or other opiates during the past 30 days?	73
151	On how many occasions have you used MDMA ('X', 'E', or ec- stasy) in your lifetime?	73

152	On how many occasions have you used MDMA ('X', 'E', or ec- stasy) during the past 30 days?	74
153	On how many occasions have you taken prescription drugs (such as Valium, Xanax, Ritalin, Adderall, OxyContin, Darvocet, or sleeping pills) on your own-that is, without a doctor telling you to take them in your lifetime?	74
154	On how many occasions have you taken prescription drugs (such as Valium, Xanax, Ritalin, Adderall, OxyContin, Darvocet, or sleeping pills) on your own-that is, without a doctor telling you to take them during the past 30 days?	75
155	On how many occasions have you taken non-prescription medicines such as diet pills (for example, Dietac, Dexatrim or Prolamine), stay-awake pills (for example No-Doz, Vivarin, or Wake), or cough or cold medicines (robos, DXM, etc.) to get high in your lifetime?	75
156	On how many occasions have you taken non-prescription medicines such as diet pills (for example, Dietac, Dexatrim or Prolamine), stay-awake pills (for example No-Doz, Vivarin, or Wake), or cough or cold medicines (robos, DXM, etc.) to get high during the past 30 days?	76
157	On how many occasions have you been drunk or very high from drinking alcoholic beverages during the past 30 days?	76
158	Think back over the last two weeks. How many times have you had five or more alcoholic drinks in a row?	77
159	Have you ever used smokeless tobacco (chew, snuff, plug, dipping tobacco, or chewing tobacco)?	77
160	How often have you taken smokeless tobacco during the past 30 days?	77
161	Have you ever smoked cigarettes?	78
162	How frequently have you smoked cigarettes during the past 30 days?	78

163	During the last month, about how many marijuana cigarettes, or the equivalent, did you smoke a day, on the average?	79
164	If you drank alcohol (not just a sip or taste) in the past year, how did you usually get it?	79
165	If you drank alcohol (not just a sip or taste) in the past year, where did you usually drink it?	80
166	If you smoked cigarettes (not just a puff or drag) in the past year, how did you usually get them?	81
167	If you smoked cigarettes (not just a puff or drag) in the past year, where did you usually smoke them?	82
168	During the past 30 days, how many times did you ride in a car or other vehicle driven by someone who had been drinking alcohol?	82
169	During the past 30 days, how many times did you drive a car or other vehicle when you had been drinking alcohol?	83
170	How wrong would most adults (over 21) in your neighborhood think it is for kids your age: to use marijuana?	83
171	How wrong would most adults (over 21) in your neighborhood think it is for kids your age: to drink alcohol?	83
172	How wrong would most adults (over 21) in your neighborhood think it is for kids your age: to smoke cigarettes?	84
173	How much do each of the following statements describe your neighborhood? crime and/or drug selling	84
174	How much do each of the following statements describe your neighborhood? fights	84
175	How much do each of the following statements describe your neighborhood? lots of empty or abandoned buildings	85
176	How much do each of the following statements describe your neighborhood? lots of graffiti	85
177	If I had to move, I would miss the neighborhood I now live in.	85

178	My neighbors notice when I am doing a good job and let me know about it	86
179	I like my neighborhood.	86
180	There are lots of adults in my neighborhood I could talk to about something important.	86
181	I'd like to get out of my neighborhood	87
182	There are people in my neighborhood who are proud of me when I do something well	87
183	There are people in my neighborhood who encourage me to do my best.	87
184	I feel safe in my neighborhood.	88
185	Which of the following activities for people your age are available in your community? sports teams?	88
186	Which of the following activities for people your age are available in your community? scouting?	88
187	Which of the following activities for people your age are available in your community? boys and girls clubs?	89
188	Which of the following activities for people your age are available in your community? 4-H clubs?	89
189	Which of the following activities for people your age are available in your community? service clubs?	89
190	If a kid smoked marijuana in your neighborhood would he or she be caught by the police?	90
191	If a kid drank some beer, wine or hard liquor (for example, vodka, whiskey, or gin) in your neighborhood would he or she be caught by the police?	90
192	If a kid carried a handgun in your neighborhood would he or she be caught by the police?	90

193	If you wanted to get some cigarettes, how easy would it be for you to get some?	91
194	If you wanted to get some beer, wine or hard liquor (for example, vodka, whiskey, or gin), how easy would it be for you to get some?	91
195	If you wanted to get a drug like cocaine, LSD, or amphetamines, how easy would it be for you to get some?	91
196	If you wanted to get a handgun, how easy would it be for you to get one?	92
197	If you wanted to get some marijuana, how easy would it be for you to get some?	92
198	During the past 12 months, have you participated in any alcohol prevention programs or seen any alcohol prevention messages in your school or community? Yes, a school-based program focused on preventing underage drinking and/or drinking and driving.	92
199	During the past 12 months, have you participated in any alcohol prevention programs or seen any alcohol prevention messages in your school or community? Yes, a community-based program focused on preventing underage drinking and/or drinking and driving (for example, through your church or temple or through youth groups like Boys and Girls Club or 4-H).	93
200	During the past 12 months, have you participated in any alco- hol prevention programs or seen any alcohol prevention messages in your school or community? Yes, a media campaign address- ing underage drinking and/or drinking and driving (for example, newspaper ads, posters, pamphlets, radio, TV).	93
201	During the past 12 months, have you participated in any alcohol prevention programs or seen any alcohol prevention messages in your school or community? No	93
202	How wrong do your parents feel it would be for YOU to: drink beer, wine or hard liquor (for example, vodka, whiskey or gin) regularly?	94
203	How wrong do your parents feel it would be for YOU to: smoke cigarettes?	94

204	How wrong do your parents feel it would be for YOU to: smoke marijuana?	94
205	How wrong do your parents feel it would be for YOU to: steal something worth more than \$5?	95
206	How wrong do your parents feel it would be for YOU to: draw graffiti, write things, or draw pictures on buildings or other property (without the owner's permission)?	95
207	How wrong do your parents feel it would be for YOU to: pick a fight with someone?	95
208	During the past 12 months, have you talked with at least one of your parents about the dangers of underage drinking and/or drinking and driving? By parents, we mean either your biolog- ical parents, adoptive parents, stepparents, or adult guardians - whether or not they live with you.	96
209	Have any of your brothers or sisters ever: drunk beer, wine or hard liquor (for example, vodka, whiskey or gin)?	96
210	Have any of your brothers or sisters ever: smoked marijuana?	96
211	Have any of your brothers or sisters ever: smoked cigarettes?	97
212	Have any of your brothers or sisters ever: taken a handgun to school?	97
213	Have any of your brothers or sisters ever: been suspended or expelled from school?	97
214	The rules in my family are clear.	98
215	People in my family often insult or yell at each other	98
216	When I am not at home, one of my parents knows where I am and who I am with.	98
217	We argue about the same things in my family over and over	99

218	If you drank some beer or wine or liquor (for example, vodka, whiskey, or gin) without your parents' permission, would you be caught by your parents?	99
219	My family has clear rules about alcohol and drug use	99
220	If you carried a handgun without your parents' permission, would you be caught by your parents?	100
221	If you skipped school would you be caught by your parents?	100
222	Do you feel very close to your mother?	100
223	Do you share your thoughts and feelings with your mother?	101
224	My parents ask me what I think before most family decisions affecting me are made.	101
225	Do you share your thoughts and feelings with your father?	101
226	Do you enjoy spending time with your mother?	102
227	Do you enjoy spending time with your father?	102
228	If I had a personal problem, I could ask my mom or dad for help.	102
229	Do you feel very close to your father?	103
230	My parents give me lots of chances to do fun things with them.	103
231	My parents ask if I've gotten my homework done	103
232	People in my family have serious arguments	104
233	Would your parents know if you did not come home on time?	104
234	It is important to be honest with your parents, even if they be- come upset or you get punished.	104
235	My parents notice when I am doing a good job and let me know about it.	105

236	How often do your parents tell you they're proud of you for some- thing you've done?	105
237	How many brothers and sisters, including stepbrothers and step- sisters, do you have that are younger than you?	105
238	How many brothers and sisters, including stepbrothers and step- sisters, do you have that are older than you?	106
239	Have you changed homes in the past year (the last 12 months)?	106
240	How many times have you changed homes since kindergarten? $% \left({{{\left({{{\left({{{\left({{{\left({{{c}}} \right)}} \right)}_{i}}} \right)}_{i}}}} \right)} \right)$	106
241	Have you changed schools (including changing from elementary to middle and middle to high school) in the past year?	107
242	How many times have you changed schools since kindergarten (including changing from elementary to middle and middle to high school)?	107
243	Has anyone in your family ever had severe alcohol or drug problems	2107
243 244	Has anyone in your family ever had severe alcohol or drug problems. About how many adults (over 21) have you known personally who in the past year have: used marijuana, crack, cocaine, or other drugs?	?107 108
	About how many adults (over 21) have you known personally who in the past year have: used marijuana, crack, cocaine, or	
244	About how many adults (over 21) have you known personally who in the past year have: used marijuana, crack, cocaine, or other drugs?	108
244 245 246	About how many adults (over 21) have you known personally who in the past year have: used marijuana, crack, cocaine, or other drugs?	108 108

List of Figures

1	Grade Chart	13
2	Gender Chart	14
3	Age Chart	15
4	Ethnic Origin Chart	16

1 INTRODUCTION

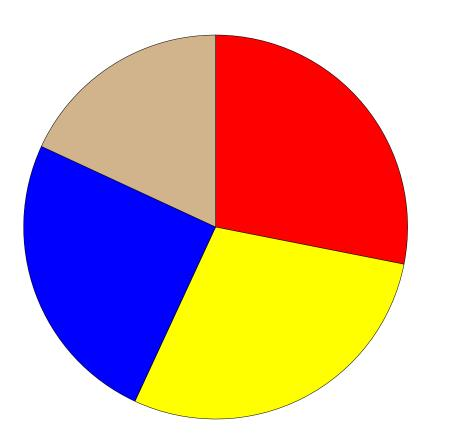
This report was generated from data collected on the 2008 Arkansas Prevention Needs Assessment Student Survey. This report contains basic frequency tables of all data collected and graphs on the selected demographic variables of grade, gender, age and ethnic origin. The graph on ethnic origin is represented as a bar chart rather than as a pie chart. This is because students were allowed to mark more than one response for ethnic origin as opposed to being allowed to mark only one response. The bars represent the percent of students who marked each of the ethnic categories.

Questions regarding the information found in this report can be directed to:

Pride Surveys

160 Vanderbilt Court Bowling Green, KY 42103 1-800-279-6361 www.pridesurveys.com

Grade Chart






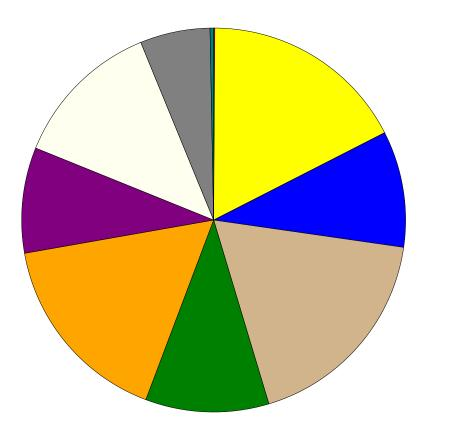
Figure 1: Grade Chart

Gender Chart



Figure 2: Gender Chart

Age Chart



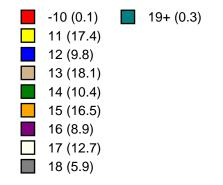
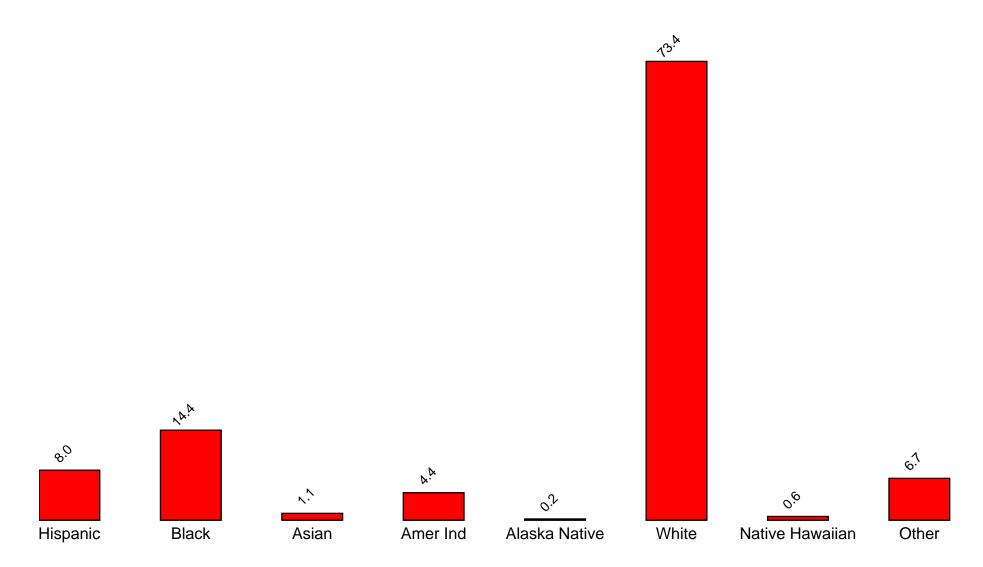


Figure 3: Age Chart





2 PERCENTAGE TABLES

The following tables contain frequency distribution detailing how your students responded to each question on the survey. The tables appear in the same order as the questions on the survey. The tables include breakdowns by grade level as well as overall percentages. The *N* of *Valid* row is a frequency count of the number of valid responses to each question for each grade and overall. The *N* of *Miss* row is a frequency count of the number of invalid(marked more than one response) or missing (i.e. did not respond) responses to each question for each grade and overall.

For the questions that allowed more than one response (i.e. race, live with, etc.) each response becomes a separate table. If a student did not mark the response, that was counted as a NO response, and if they did mark the response, that was counted as a YES response. Since a non response is a valid response for these questions, the *N* of *Miss* will always be zero for these questions.

Table 1: Sex

Response	6	8	10	12	Total
Male 4	47.2	49.8	46.8	52.4	48.8
Female 5	52.8	50.2	53.2	47.6	51.2
N of Valid 14	.429	1471	1274	927	5101
N of Miss	46	41	34	20	141

Table 2: Age

Response	6	8	10	12	Total	
10 or younger	0.2	0.0	0.0	0.0	0.1	
11 6	52.3	0.0	0.0	0.0	17.4	
12 3	34.7	0.3	0.0	0.0	9.8	
13	2.6	59.8	0.0	0.0	18.1	
14	0.1	35.7	0.1	0.0	10.4	
15	0.0	4.1	61.3	0.0	16.5	
16	0.0	0.1	34.9	0.9	8.9	
17	0.0	0.0	3.5	64.9	12.7	
18	0.0	0.0	0.2	32.3	5.9	
19 or older	0.0	0.0	0.0	1.9	0.3	
N of Valid 14	442	1497	1287	938	5164	
N of Miss	33	15	21	9	78	

Table 3: Are you Hispanic or Latino?

Response	6	8	10	12	Total
No	91.2	91.1	92.8	93.4	92.0
Yes	8.8	8.9	7.2	6.6	8.0
N of Valid	1346	1401	1214	881	4842
N of Miss	129	111	94	66	400

Table 4: What is your race? Black or African American

Response	6	8	10	12	Total
No	83.7	86.0	85.6	87.9	85.6
Yes	16.3	14.0	14.4	12.1	14.4
N of Valid	1475	1512	1308	947	5242
N of Miss	0	0	0	0	0

Table 5: What is your race? Asian

Response	6	8	10	12	Total
No	99.2	98.9	98.6	98.5	98.9
Yes	0.8	1.1	1.4	1.5	1.1
N of Valid	1475	1512	1308	947	52
N of Miss	0	0	0	0	

Table 6: What is your race? American Indian

Response	6	8	10	12	Total
No	94.4	95.7	96.1	96.7	95.6
Yes	5.6	4.3	3.9	3.3	4.4
N of Valid	1475	1512	1308	947	5242
N of Miss	0	0	0	0	0

Table 7: What is your race? Alaska Native

Response	6	8	10	12	Total
No	99.9	99.7	99.5	100.0	99.8
Yes	0.1	0.3	0.5	0.0	0.2
N of Valid	1475	1512	1308	947	524
N of Miss	0	0	0	0	

Table 8: What is your race? White

Response	6	8	10	12	Total
No	29.4	27.4	25.8	22.1	26.6
Yes	70.6	72.6	74.2	77.9	73.4
N of Valid	1475	1512	1308	947	5242
N of Miss	0	0	0	0	0

Table 9: What is your race? Native Hawaiian or Other Pacific Islander

Response	6	8	10	12	Total
No	99.5	99.4	99.5	99.5	99.4
Yes	0.5	0.6	0.5	0.5	0.6
N of Valid	1475	1512	1308	947	524
N of Miss	0	0	0	0	

Table 10: What is your race? Other

Response	6	8	10	12	Total
No	92.3	92.1	93.7	96.5	93.3
Yes	7.7	7.9	6.3	3.5	6
N of Valid	1475	1512	1308	947	
N of Miss	0	0	0	0	

Response	6	8	10	12	Total
Completed grade school or less	2.7	2.1	1.2	1.0	1.8
Some high school	5.0	7.5	11.3	12.4	8.7
Completed high school	12.2	18.8	20.3	24.8	18.5
Some college	13.2	18.4	17.7	18.7	16.8
Completed college	23.5	24.7	26.4	25.2	24.9
Graduate or professional school after col-	8.6	9.6	9.2	10.3	9.3
lege					
Don't know	33.2	17.8	12.8	6.2	18.7
Does not apply	1.6	1.2	1.1	1.4	1.3
N of Valid	1414	1476	1283	932	5105
N of Miss	61	36	25	15	137

Table 11: What is the highest level of schooling completed by your mother or father?

Table 12: Think of where you live most of the time. Which of the following people live there with you? Mother

Response	6	8	10	12	Total
No	14.3	14.3	18.2	20.8	16.4
Yes	85.7	85.7	81.8	79.2	83.6
N of Valid	1475	1512	1308	947	5242
N of Miss	0	0	0	0	0

Table 13: Think of where you live most of the time. Which of the following people live there with you? Stepmother

Response	6	8	10	12	Total
No	94.0	94.0	91.2	91.8	92.9
Yes	6.0	6.0	8.8	8.2	7.1
N of Valid	1475	1512	1308	947	5242
N of Miss	0	0	0	0	0

Table 14: Think of where you live most of the time. Which of the following people live there with you? Foster Mother

Response	6	8	10	12	Total	
No	99.3	99.6	99.1	99.0	99.3	
Yes	0.7	0.4	0.9	1.0	0.7	
N of Valid	1475	1512	1308	947	5242	
N of Miss	0	0	0	0	0	

Table 15: Think of where you live most of the time. Which of the following people live there with you? Grandmother

Response	6	8	10	12	Total
No	89.6	89.1	90.9	91.8	90.2
Yes	10.4	10.9	9.1	8.2	9.8
N of Valid	1475	1512	1308	947	5242
N of Miss	0	0	0	0	0

Table 16: Think of where you live most of the time. Which of the following people live there with you? Aunt

Response	6	8	10	12	Total
No	96.3	96.6	96.6	97.1	96.6
Yes	3.7	3.4	3.4	2.9	3.4
N of Valid	1475	1512	1308	947	5242
N of Miss	0	0	0	0	0

Table 17: Think of where you live most of the time. Which of the following people live there with you? Father

Response	6	8	10	12	Total
No	42.3	44.4	44.4	42.3	43.4
Yes	57.7	55.6	55.6	57.7	56.6
N of Valid	1475	1512	1308	947	5242
N of Miss	0	0	0	0	0

Table 18: Think of where you live most of the time. Which of the following people live there with you? Stepfather

Response	6	8	10	12	Total	
No	85.1	82.1	83.0	85.1	83.7	
Yes	14.9	17.9	17.0	14.9	16.3	
N of Valid	1475	1512	1308	947	5242	
N of Miss	0	0	0	0	0	

Table 19: Think of where you live most of the time. Which of the following people live there with you? Foster Father

Response	6	8	10	12	Total
No	99.5	99.6	99.4	99.0	99.4
Yes	0.5	0.4	0.6	1.0	0
N of Valid	1475	1512	1308	947	
N of Miss	0	0	0	0	

Table 20: Think of where you live most of the time. Which of the following people live there with you? Grandfather

Response	6	8	10	12	Total
No	93.5	93.2	94.6	95.1	94.0
Yes	6.5	6.8	5.4	4.9	6.0
N of Valid	1475	1512	1308	947	5242
N of Miss	0	0	0	0	0

Table 21: Think of where you live most of the time. Which of the following people live there with you? Uncle

Response	6	8	10	12	Total
No	95.9	96.8	96.6	97.6	96.7
Yes	4.1	3.2	3.4	2.4	3.3
N of Valid	1475	1512	1308	947	5242
N of Miss	0	0	0	0	0

Table 22: Think of where you live most of the time. Which of the following people live there with you? Other Adults

Response	6	8	10	12	Total
No	97.4	97.8	97.6	96.3	97.4
Yes	2.6	2.2	2.4	3.7	2.
N of Valid	1475	1512	1308	947	52
N of Miss	0	0	0	0	

Table 23: Think of where you live most of the time. Which of the following people live there with you? Brother(s)

Response	6	8	10	12	Total
No	57.1	55.5	60.7	65.5	59.0
Yes	42.9	44.5	39.3	34.5	41.0
N of Valid	1475	1512	1308	947	5242
N of Miss	0	0	0	0	

Table 24: Think of where you live most of the time. Which of the following people live there with you? Stepbrother(s)

Response	6	8	10	12	Total
No	94.2	95.4	95.0	96.0	95.1
Yes	5.8	4.6	5.0	4.0	4.9
N of Valid	1475	1512	1308	947	5242
N of Miss	0	0	0	0	0

Table 25: Think of where you live most of the time. Which of the following people live there with you? Sister(s)

Response	6	8	10	12	Total
No	56.9	58.3	61.4	65.7	60.0
Yes	43.1	41.7	38.6	34.3	40.0
N of Valid	1475	1512	1308	947	5242
N of Miss	0	0	0	0	

Response	6	8	10	12	Total
No	94.5	95.1	95.4	96.0	95.2
Yes	5.5	4.9	4.6	4.0	4.8
N of Valid	1475	1512	1308	947	5242
N of Miss	0	0	0	0	0

Table 26: Think of where you live most of the time. Which of the following people live there with you? Stepsister(s)

Table 27: Think of where you live most of the time. Which of the following people live there with you? Other Children

Response	6	8	10	12	Total
No	96.1	95.2	94.9	94.0	95.1
Yes	3.9	4.8	5.1	6.0	4.9
N of Valid	1475	1512	1308	947	5242
N of Miss	0	0	0	0	0

Table 28: In my school, students have lots of chances to help decide things like class activities and rules.

Response	6	8	10	12	Total
NO! 19	.5	14.3	17.8	19.0	17.5
no 37.	.1 :	38.5	37.0	33.4	36.8
yes 36.	i.0	40.5	36.8	38.2	37.9
YES! 7.	.3	6.7	8.4	9.3	7.8
N of Valid 142	29 1	1499	1301	942	5171
N of Miss 4	46	13	7	5	71

Table 29: Teachers ask me to work on special classroom projects.

Response	6	8	10	12	Total
NO!	12.7	9.6	11.6	11.6	11.3
no	37.8	41.5	46.0	42.6	41.8
yes	38.5	41.9	37.4	39.8	39.4
YES!	11.0	7.0	4.9	6.1	7.4
N of Valid	1439	1505	1299	940	5183
N of Miss	36	7	9	7	59

Table 30: My teacher(s) notices when I am doing a good job and lets me know about it.

Response	6	8	10	12	Total	
NO!	3.6	4.3	6.9	6.2	5.1	
no	11.4	15.4	21.9	21.5	17.0	
yes	47.1	55.9	54.8	54.6	52.9	
YES!	37.9	24.4	16.4	17.8	25.0	
N of Valid	1448	1503	1294	940	5185	
N of Miss	27	9	14	7	57	

Table 31: There are lots of chances for students in my school to get involved in sports, clubs, and other school activities outside of class.

Response	6	8	10	12	Total		
NO!	3.0	1.7	2.2	1.4	2.1		
no	8.4	6.0	3.8	3.2	5.6		
yes	35.2	33.3	36.7	39.5	35.8		
YES!	53.4	59.0	57.3	56.0	56.5		
N of Valid	1450	1505	1299	940	5194		
N of Miss	25	7	9	7	48		

Response	6	8	10	12	Total	
NO!	5.1	4.6	6.2	5.2	5.2	
no	14.9	19.3	19.6	17.9	17.9	
yes	46.0	48.8	52.6	51.2	49.4	
YES!	34.0	27.3	21.6	25.7	27.4	
N of Valid	1440	1505	1298	939	5182	
N of Miss	35	7	10	8	60	

Table 32: There are lots of chances for students in my school to talk with a teacher one-on-one.

Table 33: I feel safe at my school.

Response	6	8	10	12	Total		
NO!	6.4	6.5	7.6	5.4	6.6		
no	9.5	13.1	15.2	10.7	12.2		
yes	39.8	48.2	55.1	54.7	48.7		
YES!	44.3	32.2	22.1	29.2	32.5		
N of Valid	1446	1501	1297	936	5180		
N of Miss	29	11	11	11	62		

Table 34: The school lets my parents know when I have done something well.

Response	6	8	10	12	Total
NO!	10.0	14.1	22.3	23.6	16.7
no	26.9	37.2	48.0	47.2	38.9
yes	39.2	37.2	23.8	24.3	32.1
YES!	23.9	11.4	5.9	4.9	12.3
N of Valid	1438	1498	1289	934	5159
N of Miss	37	14	19	13	83

Table 35: My teachers praise me when I work hard in school.

Response	8	10	12	Total
NO! 11.8	11.5	14.5	13.2	12.7
no 27.0	36.0	39.7	38.2	34.8
yes 42.3	40.8	39.2	40.8	40.8
YES! 18.9	11.7	6.6	7.7	11.7
N of Valid 1428	1492	1289	936	5145
N of Miss 47	20	19	11	97

Table 36: Are your school grades better than the grades of most students in your class?

Response	6	8	10	12	Total	
NO!	11.2	9.0	9.0	5.7	9.0	
no	28.1	30.4	30.5	28.6	29.5	
yes	42.1	43.1	47.0	49.5	45.0	
YES!	18.6	17.4	13.4	16.2	16.5	
N of Valid	1428	1493	1294	937	5152	
N of Miss	47	19	14	10	90	

Table 37: I have lots of chances to be part of class discussions or activities.

Response	6	8	10	12	Total	
NO!	5.5	3.4	3.7	3.5	4.1	
no	14.5	17.0	16.8	16.3	16.1	
yes	49.3	55.5	58.3	57.9	54.9	
YES!	30.8	24.1	21.2	22.3	24.9	
N of Valid	1430	1496	1288	938	5152	
N of Miss	45	16	20	9	90	

Response	6	8	10	12	Total	
Never	9.9	7.3	8.3	9.6	8.7	
Seldom	8.4	11.4	15.1	15.1	12.2	
Sometimes 3	36.8	39.1	38.8	41.4	38.8	
Often 2	22.5	26.3	27.4	25.1	25.3	
Almost always 2	22.4	15.9	10.4	8.8	15.1	
N of Valid 1	449	1503	1302	940	5194	
N of Miss	26	9	6	7	48	

Table 38: Now thinking back over the past year in school, how often did you: enjoy being in school?

Table 39: Now thinking back over the past year in school, how often did you: hate being in school?

Response	6	8	10	12	Total	
Never	17.8	8.7	4.8	4.4	9.5	
Seldom	25.5	27.9	26.9	25.3	26.5	
Sometimes	31.4	36.7	35.1	37.2	34.9	
Often	12.7	16.5	20.1	21.0	17.2	
Almost always	12.7	10.2	13.1	12.1	12.0	
N of Valid	1438	1495	1296	939	5168	
N of Miss	37	17	12	8	74	

Table 40: Now thinking back over the past year in school, how often did you: try to do your best work in school?

Response	6	8	10	12	Total	
Never	0.8	0.7	1.0	1.2	0.9	
Seldom	0.6	2.8	3.5	5.7	2.9	
Sometimes	7.8	11.9	18.0	17.9	13.4	
Often	18.3	31.8	37.4	36.6	30.4	
Almost always	72.5	52.8	40.1	38.7	52.5	
N of Valid	1428	1496	1297	934	5155	
N of Miss	47	16	11	13	87	

Response	6	8	10	12	Total
Never	6.4	5.2	7.4	8.5	6.7
Seldom	9.3	15.9	21.6	25.6	17.3
Sometimes	23.3	33.1	36.8	37.2	32.0
Often	30.7	28.3	23.3	21.0	26.4
Almost always	30.3	17.5	10.9	7.6	17.6
N of Valid	1444	1495	1298	936	5173
N of Miss	31	17	10	11	69

Table 41: How often do you feel that the school work you are assigned is meaningful and important?

Table 42: Putting them all together, what were your grades like last year?

Response	6	8	10	12	Total	
Mostly F's	2.2	1.7	1.6	0.4	1.6	
Mostly D's	3.8	4.5	5.5	4.3	4.5	
Mostly C's	14.7	21.2	25.4	25.5	21.3	
Mostly B's	36.7	35.0	39.8	43.5	38.2	
Mostly A's	42.5	37.5	27.7	26.3	34.3	
N of Valid	1382	1460	1280	932	5054	
N of Miss	93	52	28	15	188	

Table 43: How important do you think the things you are learning in school are going to be for your later life?

Response	6	8	10	12	Total	
Very important	59.7	34.9	22.6	16.4	35.5	
Quite important	21.7	29.8	26.4	23.7	25.6	
Fairly important	12.0	24.4	32.6	34.5	24.8	
Slightly important	5.0	9.2	15.1	20.9	11.6	
Not at all important	1.7	1.7	3.2	4.5	2.6	
N of Valid	1452	1494	1294	937	5177	
N of Miss	23	18	14	10	65	

Table 44: How interesting are most of your courses to you?

Response	6	8	10	12	Total
Very interesting and stimulating	16.0	8.2	5.4	6.5	9.3
Quite interesting	35.4	25.8	20.6	19.2	25.9
Fairly interesting	30.9	40.7	43.5	40.6	38.7
Slightly dull	11.9	18.5	21.9	23.1	18.4
Very dull	5.8	6.8	8.6	10.6	7.7
N of Valid	1422	1491	1297	938	5148
N of Miss	53	21	11	9	94

Table 45: During the LAST FOUR WEEKS how many whole days of school have you missed because you skipped or 'cut'?

Response	6	8	10	12	Total
None	76.1	76.7	71.0	58.5	71.8
1	10.2	10.5	12.3	15.2	11.7
2	5.0	5.5	6.3	11.1	6.6
3	4.3	3.2	4.6	7.8	4.7
4-5	3.0	2.8	3.6	4.6	3.4
6-10	0.9	0.7	1.3	1.3	1.0
11 or more	0.5	0.7	0.9	1.5	0.8
N of Valid	1420	1489	1292	932	5133
N of Miss	55	23	16	15	109

Table 46: Think of your four best friends (the friends you feel closest to). In the past year (12 months), how many of your best friends have: participated in clubs, organizations or activities at school?

Response	6	8	10	12	Total	
0	16.5	8.6	8.7	9.0	10.9	
1	12.4	12.0	12.5	9.9	11.9	
2	18.7	16.3	18.0	16.8	17.5	
3	16.8	17.3	16.8	15.8	16.8	
4	35.5	45.8	44.1	48.5	43.0	
N of Valid	1422	1483	1293	931	5129	
N of Miss	53	29	15	16	113	

Response	6	8	10	12	Total	
0	87.2	67.2	47.4	37.8	62.5	
1	7.6	15.8	18.0	19.1	14.7	
2	2.7	7.7	15.0	16.9	9.8	
3	1.2	3.4	8.4	10.0	5.3	
4	1.3	5.8	11.1	16.2	7.8	
N of Valid	1427	1483	1294	931	5135	
N of Miss	48	29	14	16	107	

Table 47: Think of your four best friends (the friends you feel closest to). In the past year (12 months), how many of your best friends have: smoked cigarettes?

Table 48: Think of your four best friends (the friends you feel closest to). In the past year (12 months), how many of your best friends have: tried beer, wine or hard liquor (for example, vodka, whiskey, or gin) when their parents didn't know about it?

Response	5 6	10	12	Total	
0 82.0) 52.0	25.7	21.9	48.3	
1 9.7	7 17.4	14.7	13.1	13.8	
2 4.2	1 10.8	14.4	13.5	10.4	
3 1.	7 7.5	14.1	12.6	8.4	
4 2.5	5 12.3	31.0	38.8	19.1	
N of Valid 1420	5 1488	1295	930	5139	
N of Miss 49	9 24	13	17	103	

Table 49: Think of your four best friends (the friends you feel closest to). In the past year (12 months), how many of your best friends have: made a commitment to stay drug-free?

Response	6	8	10	12	Total	
0	11.3	18.6	24.7	33.2	20.7	
1	5.3	9.3	18.6	18.7	12.2	
2	7.0	10.5	14.0	12.0	10.7	
3	7.9	13.8	11.4	10.5	11.0	
4	68.5	47.9	31.3	25.6	45.4	
N of Valid	1425	1481	1288	925	5119	
N of Miss	50	31	20	22	123	

Response	6	8	10	12	Total		
0	94.4	76.5	54.2	46.4	70.4		
1	3.8	10.8	15.2	15.5	10.8		
2	0.8	4.7	11.3	14.3	7.0		
3	0.6	3.1	6.2	8.9	4.3		
4	0.4	4.9	13.1	14.8	7.5		
N of Valid	1414	1473	1288	928	5103		
N of Miss	61	39	20	19	139		

Table 50: Think of your four best friends (the friends you feel closest to). In the past year (12 months), how many of your best friends have: used marijuana?

Table 51: Think of your four best friends (the friends you feel closest to). In the past year (12 months), how many of your best friends have: tried to do well in school?

Response	6	8	10	12	Total		
0	3.1	3.3	3.2	3.3	3.2		
1	3.7	4.9	7.4	6.1	5.4		
2	8.0	12.7	15.2	16.0	12.6		
3	15.4	20.3	21.2	24.6	19.9		
4	69.9	58.8	53.1	49.9	58.8		
N of Valid	1424	1484	1292	927	5127		
N of Miss	51	28	16	20	115		

Table 52: Think of your four best friends (the friends you feel closest to). In the past year (12 months), how many of your best friends have: used LSD, cocaine, amphetamines, or other illegal drugs?

Response	6	8	10	12	Total
0	96.1	89.4	82.0	80.3	87.8
1	2.4	5.8	9.8	10.1	6.7
2	0.7	1.9	3.8	5.0	2
3	0.1	1.3	2.1	1.6	
4	0.6	1.6	2.3	2.9	
N of Valid	1417	1487	1292	931	
N of Miss	58	25	16	16	

Response	6	8	10	12	Total	
0	64.0	57.5	57.4	70.5	61.6	
1	19.8	18.4	21.2	16.1	19.1	
2	8.2	11.1	11.2	7.8	9.7	
3	3.0	4.8	4.7	1.8	3.7	
4	5.0	8.2	5.6	3.8	5.9	
N of Valid	1412	1481	1288	929	5110	
N of Miss	63	31	20	18	132	

Table 53: Think of your four best friends (the friends you feel closest to). In the past year (12 months), how many of your best friends have: been suspended from school?

Table 54: Think of your four best friends (the friends you feel closest to). In the past year (12 months), how many of your best friends have: liked school?

Response	6	8	10	12	Total	
0	20.3	23.9	29.7	30.2	25.5	
1	12.0	16.9	15.8	15.7	15.0	
2	18.0	21.3	23.1	24.1	21.3	
3	20.1	17.7	14.9	13.0	16.8	
4	29.6	20.3	16.5	17.0	21.3	
N of Valid	1420	1481	1296	930	5127	
N of Miss	55	31	12	17	115	

Table 55: Think of your four best friends (the friends you feel closest to). In the past year (12 months), how many of your best friends have: carried a handgun?

Response	6	8	10	12	Total
0	93.8	89.8	89.4	87.5	90.4
1	3.2	4.6	5.2	6.6	4.7
2	0.9	2.2	1.9	2.5	1.8
3	0.7	1.3	0.7	1.1	0
4	1.3	2.1	2.9	2.4	
N of Valid	1421	1485	1293	931	
N of Miss	54	27	15	16	

Response	6	8	10	12	Total
0	97.5	89.5	81.8	80.7	88.2
1	1.7	6.4	8.5	9.1	6.1
2	0.4	1.2	4.5	5.2	2.
3	0.2	1.3	1.7	1.9	
4	0.2	1.6	3.6	3.1	
N of Valid	1407	1476	1289	928	5
N of Miss	68	36	19	19	1

Table 56: Think of your four best friends (the friends you feel closest to). In the past year (12 months), how many of your best friends have: sold illegal drugs?

Table 57: Think of your four best friends (the friends you feel closest to). In the past year (12 months), how many of your best friends have: regularly attended religious services?

Response	6	8	10	12	Total	
0 25	5.7	14.3	15.3	19.2	18.6	
1 1	1.1	11.2	16.4	19.1	13.9	
2 14	4.8	20.2	22.6	25.2	20.2	
3 10	5.3	20.3	19.8	16.0	18.3	
4 32	2.1	34.0	25.9	20.5	28.9	
N of Valid 13	73 1	1472	1293	926	5064	
N of Miss 1	.02	40	15	21	178	

Table 58: Think of your four best friends (the friends you feel closest to). In the past year (12 months), how many of your best friends have: stolen or tried to steal a motor vehicle such as a car or motorcycle?

Response	6	8	10	12	Total
0	96.1	91.3	88.2	92.4	92.0
1	2.7	5.6	7.4	4.8	5.1
2	0.7	1.8	2.2	1.5	1
3	0.1	0.5	0.3	0.4	
4	0.3	0.8	1.9	0.9	
N of Valid	1423	1487	1295	931	
N of Miss	52	25	13	16	

Response	6	8	10	12	Total	
0	92.8	82.3	75.6	79.7	83.1	
1	5.0	9.7	14.1	12.4	10.0	
2	1.5	4.6	5.3	4.8	4.0	
3	0.4	1.5	2.4	1.1	1.3	
4	0.3	1.9	2.5	1.9	1.6	
N of Valid	1424	1488	1296	932	5140	
N of Miss	51	24	12	15	102	

Table 59: Think of your four best friends (the friends you feel closest to). In the past year (12 months), how many of your best friends have: been arrested?

Table 60: Think of your four best friends (the friends you feel closest to). In the past year (12 months), how many of your best friends have: dropped out of school?

Response	6	8	10	12	Total
0	93.8	92.7	84.3	77.5	88.1
1	4.6	4.6	10.7	14.3	7.9
2	0.8	1.3	2.9	5.3	2.
3	0.6	0.8	0.6	1.5	0
4	0.2	0.5	1.4	1.5	
N of Valid	1424	1486	1294	932	5
N of Miss	51	26	14	15	1

Table 61: Think of your four best friends (the friends you feel closest to). In the past year (12 months), how many of your best friends have: been members of a gang?

Response	6	8	10	12	Total
0	88.1	80.5	84.8	88.6	85.1
1	5.3	8.6	6.6	4.3	6.4
2	2.4	3.8	2.7	2.3	2.9
3	1.3	1.7	1.4	1.4	1.
4	2.9	5.4	4.5	3.4	4
N of Valid	1424	1486	1294	932	г,
N of Miss	51	26	14	15	

Response	6	8	10	12	Total
No or very little chance	85.5	66.5	56.5	56.1	67.3
Little chance	7.1	17.1	22.5	23.9	16.9
Some chance	3.4	9.8	14.9	13.4	10.0
Pretty good chance	1.8	4.1	4.2	3.9	3.4
Very good chance	2.2	2.6	2.0	2.8	2.4
N of Valid	1425	1488	1291	934	5138
N of Miss	50	24	17	13	104

Table 62: What are the chances you would be seen as cool if you: smoked cigarettes?

Table 63: What are the chances you would be seen as cool if you: worked hard at school?

Response	6	8	10	12	Total	
No or very little chance	7.2	12.5	12.8	14.0	11.4	
Little chance	8.7	14.4	18.2	19.9	14.8	
Some chance	15.0	24.9	29.4	29.0	24.0	
Pretty good chance	22.0	23.7	22.7	22.0	22.7	
Very good chance	47.2	24.4	16.8	15.2	27.2	
N of Valid	1429	1485	1289	929	5132	
N of Miss	46	27	19	18	110	

Table 64: What are the chances you would be seen as cool if you: began drinking alcoholic beverages regularly, that is, at least once or twice a month?

Response	6	8	10	12	Total
No or very little chance 83.	2 5	55.9	33.2	31.2	53.3
Little chance 8.	1 1	17.5	19.5	16.2	15.2
Some chance 3.	8 1	13.3	22.3	20.4	14.2
Pretty good chance 2.	3	7.7	15.1	20.1	10.3
Very good chance 2.	7	5.5	9.9	12.1	7.0
N of Valid 142	1 1	L488	1289	932	5130
N of Miss 5	4	24	19	15	112

Response	6	8	10	12	Total		
No or very little chance	18.6	13.0	13.0	11.5	14.3		
Little chance	8.6	12.6	14.4	12.7	12.0		
Some chance	14.5	21.5	26.6	30.7	22.5		
Pretty good chance	20.5	24.5	26.4	24.4	23.9		
Very good chance	37.8	28.4	19.6	20.8	27.4		
N of Valid	1411	1487	1291	932	5121		
N of Miss	64	25	17	15	121		

Table 65: What are the chances you would be seen as cool if you: defended someone who was being verbally abused at school?

Table 66: What are the chances you would be seen as cool if you: smoked marijuana?

Response	6	8	10	12	Total
No or very little chance	91.5	71.5	55.3	51.4	69.3
Little chance	3.3	11.4	15.2	18.0	11.3
Some chance	1.8	7.2	13.0	14.5	8.5
Pretty good chance	1.3	4.9	9.5	8.7	5.8
Very good chance	2.1	5.1	7.0	7.4	5.2
N of Valid	1412	1482	1289	933	5116
N of Miss	63	30	19	14	126

Table 67: What are the chances you would be seen as cool if you: carried a handgun?

Response	6	8	10	12	Total
No or very little chance	84.6	75.4	73.8	75.6	77.6
Little chance	6.8	10.8	13.4	10.6	10.3
Some chance	3.6	6.8	6.5	7.0	5.9
Pretty good chance	2.1	3.2	3.3	3.8	3.0
Very good chance	3.0	3.8	2.9	3.0	3.2
N of Valid	1418	1488	1290	931	5127
N of Miss	57	24	18	16	115

Response	6	8	10	12	Total	
No or very little chance	24.0	33.5	35.2	31.4	31.0	
Little chance	14.8	19.7	23.0	24.5	20.1	
Some chance	19.4	20.7	22.4	23.3	21.2	
Pretty good chance	17.8	13.7	10.9	11.7	13.8	
Very good chance	24.0	12.3	8.5	9.1	14.0	
N of Valid	1408	1491	1288	933	5120	
N of Miss	67	21	20	14	122	

Table 68: What are the chances you would be seen as cool if you: regularly volunteered to do community service?

Response	6	8	10	12	Total
Never	98.0	88.1	72.9	64.2	82.8
10 or younger	1.1	2.4	2.6	1.7	2.0
11	0.6	1.3	1.3	0.6	1.0
12	0.2	3.0	3.5	3.7	2.5
13	0.1	3.7	5.4	4.8	3.3
14	0.0	1.1	7.4	5.3	3.1
15	0.0	0.2	5.7	6.6	2.7
16	0.0	0.1	0.9	8.5	1.8
17 or older	0.1	0.0	0.2	4.5	0.9
N of Valid	1443	1488	1290	924	5145
N of Miss	32	24	18	23	97

Table 69: How old were you when you first: smoked marijuana?

Response	6	8	10	12	Total
Never	85.0	70.9	53.0	44.8	65.7
10 or younger	11.1	11.8	13.8	14.0	12.5
11	2.8	4.9	6.1	3.9	4.4
12	1.0	5.3	5.1	5.0	4.0
13	0.1	5.5	6.8	7.2	4.6
14	0.0	1.4	7.3	6.1	3.3
15	0.0	0.1	6.8	5.9	2.8
16	0.0	0.1	0.9	8.4	1.7
17 or older	0.0	0.0	0.2	4.9	0.9
N of Valid	1438	1479	1284	922	5123
N of Miss	37	33	24	25	119

Table 70: How old were you when you first: smoked a cigarette, even just a puff?

Response	6	8	10	12	Total
Never 74	4.9	50.6	31.5	23.6	47.8
10 or younger 16	6.3	14.0	13.3	9.7	13.7
11 7	7.3	7.4	4.7	3.0	5.9
12 1	1.5	10.8	7.4	6.4	6.5
13 0	0.1	13.6	10.4	7.9	8.0
14 0	0.0	3.2	17.2	12.7	7.6
15 0	0.0	0.3	11.9	14.8	5.7
16 0	0.0	0.1	3.3	13.5	3.3
17 or older 0	0.0	0.0	0.2	8.4	1.6
N of Valid 14	33	1479	1289	920	5121
N of Miss	42	33	19	27	121

Response	6	8	10	12	Total
Never	97.4	87.0	70.6	57.6	80.5
10 or younger	1.2	1.1	1.3	0.8	1.1
11	0.8	1.7	1.3	0.2	1.1
12	0.5	2.9	2.3	0.8	1.7
13	0.0	5.1	3.5	3.4	3.0
14	0.0	2.1	8.6	5.6	3.8
15	0.0	0.1	9.7	7.9	3.9
16	0.1	0.0	2.4	13.2	3.0
17 or older	0.1	0.1	0.2	10.5	2.0
N of Valid	1432	1481	1283	922	5118
N of Miss	43	31	25	25	124

Table 72: How old were you when you first: began drinking alcoholic beverages regularly, that is, at least once or twice a month?

Table 73: How old were you when you first: used phenoxydine (pox, px, breeze)?

Response	6	8	10	12	Total
Never	100.0	100.0	100.0	100.0	100.0
10 or younger	0.0	0.0	0.0	0.0	0.0
11	0.0	0.0	0.0	0.0	0.0
12	0.0	0.0	0.0	0.0	0.0
13	0.0	0.0	0.0	0.0	0.0
14	0.0	0.0	0.0	0.0	0.0
15	0.0	0.0	0.0	0.0	0.0
16	0.0	0.0	0.0	0.0	0.0
17 or older	0.0	0.0	0.0	0.0	0.0
N of Valid	1404	1476	1275	919	5074
N of Miss	71	36	33	28	168

Response	6	8	10	12	Total
Never	86.5	77.4	73.1	72.5	78.0
10 or younger	7.0	5.7	6.1	4.9	6.0
11	5.2	4.1	2.3	2.3	3
12	1.0	6.1	3.6	2.5	3
13	0.3	5.2	5.8	3.6	
14	0.0	1.1	4.3	3.6	
15	0.0	0.3	3.6	3.9	
16	0.0	0.0	1.2	3.4	
17 or older	0.0	0.0	0.0	3.3	
N of Valid	1435	1470	1270	916	
N of Miss	40	42	38	31	

Table 74: How old were you when you first: got suspended from school?

Response	6	8	10	12	Total
Never	98.8	94.0	90.2	91.3	93.9
10 or younger	0.6	0.7	0.4	0.3	0.5
11	0.4	0.9	0.5	0.3	0.6
12	0.1	1.3	0.9	0.7	0.8
13	0.0	2.0	1.6	0.7	1.1
14	0.1	1.1	2.5	1.2	1.2
15	0.0	0.0	3.0	1.2	1.
16	0.0	0.0	0.8	2.4	0
17 or older	0.0	0.0	0.0	2.0	
N of Valid	1425	1472	1278	915	, I
N of Miss	50	40	30	32	

Response	6	8	10	12	Total
Never	95.2	92.3	93.0	91.6	93.1
10 or younger	2.5	2.3	1.4	1.3	2.0
11	1.8	1.2	0.5	0.7	1.1
12	0.5	1.3	1.3	0.9	1.0
13	0.0	2.0	1.6	0.7	1.1
14	0.0	0.8	1.0	0.7	0.6
15	0.0	0.1	0.9	0.6	0.3
16	0.0	0.0	0.3	2.3	0.5
17 or older	0.0	0.1	0.1	1.3	0.3
N of Valid	1409	1464	1264	908	5045
N of Miss	66	48	44	39	197

Table 76: How old were you when you first: carried a handgun?

Table 77: How old were you when you first: attacked someone with the idea of seriously hurting them?
--

Response	6	8	10	12	Total	
Never 8	83.6	78.7	74.6	76.0	78.6	
10 or younger	7.4	5.8	6.2	3.9	6.0	
11	6.4	3.0	1.6	1.8	3.4	
12	2.2	4.3	3.0	1.8	2.9	
13	0.2	5.8	3.0	2.2	2.9	
14	0.1	2.3	5.2	2.5	2.4	
15	0.0	0.1	4.8	4.7	2.1	
16	0.1	0.0	1.6	3.9	1.1	
17 or older	0.0	0.0	0.2	3.2	0.6	
N of Valid 14	L425	1473	1281	912	5091	
N of Miss	50	39	27	35	151	

Response	6	8	10	12	Tota
Never	95.4	92.3	94.7	95.4	94.
10 or younger	2.0	1.4	0.8	0.5	1.
11	1.6	1.2	0.8	0.7	
12	0.8	2.2	0.5	0.3	
13	0.1	1.8	0.9	0.7	
14	0.0	0.9	1.3	0.5	
15	0.1	0.1	0.5	1.0	
16	0.1	0.0	0.4	0.5	
17 or older	0.1	0.0	0.1	0.3	
N of Valid	1426	1474	1278	913	
N of Miss	49	38	30	34	

Table 78: How old were you when you first: belonged to a gang?

Table 79: How wrong do you think it is for someone your age to: take a handgun to school?

Response	6	8	10	12	Total
Very wrong	91.5	83.9	84.8	88.5	87.1
Wrong	6.4	12.2	11.7	8.4	9.8
A little bit wrong	1.4	2.5	2.2	2.1	2.0
Not wrong at all	0.6	1.4	1.4	1.0	1.
N of Valid	1451	1494	1293	925	51
N of Miss	24	18	15	22	

Table 80: How wrong do you think it is for someone your age to: steal anything worth more than \$5?

Response	6	8	10	12	Total
Very wrong	67.5	52.8	49.1	57.1	56.8
Wrong	24.8	34.1	35.3	29.9	31.0
A little bit wrong	6.1	10.8	12.8	10.5	9.9
Not wrong at all	1.6	2.3	2.7	2.5	2.3
N of Valid	1447	1491	1292	924	515
N of Miss	28	21	16	23	88

Response	6	8	10	12	Total	
Very wrong	52.1	32.5	31.2	34.8	38.1	
Wrong	30.2	35.7	34.0	33.5	33.3	
A little bit wrong	14.7	24.8	28.0	24.6	22.7	
Not wrong at all	3.0	7.0	6.7	7.0	5.8	
N of Valid	1439	1488	1275	924	5126	
N of Miss	36	24	33	23	116	

Table 81: How wrong do you think it is for someone your age to: pick a fight with someone?

Table 82: How wrong do you think it is for someone your age to: attack someone with the idea of seriously hurting them?

Response	6	8	10	12	Total
Very wrong	79.5	63.8	57.8	56.1	65.3
Wrong	12.4	21.9	24.4	27.4	20.8
A little bit wrong	5.5	10.5	13.2	12.2	10.1
Not wrong at all	2.6	3.8	4.6	4.3	3.8
N of Valid	1445	1490	1285	925	514
N of Miss	30	22	23	22	9

Table 83: How wrong do you think it is for someone your age to: stay away from school all day when their parents think they are at school?

Response	6	8	10	12	Total
Very wrong	82.1	55.7	42.0	33.9	55.7
Wrong	13.3	28.8	31.4	31.7	25.6
A little bit wrong	3.3	11.2	20.2	27.5	14.1
Not wrong at all	1.4	4.4	6.4	6.9	4.5
N of Valid	1444	1493	1288	927	5152
N of Miss	31	19	20	20	90

Table 84: How wrong do you think it is for someone your age to: drink beer, wine or hard liquor (for example, vodka, whiskey, or gin) regularly?

Response	6	8	10	12	Total	
Very wrong	86.6	61.2	37.1	30.0	56.7	
Wrong	7.4	19.3	23.5	23.3	17.7	
A little bit wrong	4.2	13.3	25.4	29.9	16.8	
Not wrong at all	1.7	6.2	13.9	16.7	8.8	
N of Valid	1445	1489	1287	926	5147	
N of Miss	30	23	21	21	95	

Table 85: How wrong do you think it is for someone your age to: smoke cigarettes?

Response	6	8	10	12	Total
Very wrong	86.1	67.3	47.7	36.2	62.1
Wrong	9.3	18.4	25.5	24.4	18.7
A little bit wrong	2.8	8.3	15.3	19.1	10.4
Not wrong at all	1.9	6.0	11.4	20.3	8.8
N of Valid	1448	1487	1284	926	5145
N of Miss	27	25	24	21	97

Table 86: How wrong do you think it is for someone your age to: smoke marijuana?

Response	6	8	10	12	Total
Very wrong	94.4	81.2	61.3	56.2	75.4
Wrong	3.5	8.9	15.8	16.6	10.5
A little bit wrong	0.9	4.4	11.9	13.3	6.9
Not wrong at all	1.1	5.6	11.0	14.0	7.2
N of Valid	1440	1491	1288	924	5143
N of Miss	35	21	20	23	99

Response	6	8	10	12	Total
Very wrong	97.1	92.1	87.0	87.2	91.3
Wrong	1.9	4.9	8.6	7.7	5.5
A little bit wrong	0.6	1.4	2.7	3.9	1.9
Not wrong at all	0.5	1.6	1.7	1.2	1.
N of Valid	1438	1489	1285	925	513
N of Miss	37	23	23	22	10

Table 87: How wrong do you think it is for someone your age to: use LSD, cocaine, amphetamines or another illegal drug?

Table 88: At school during the past 12 months, did you receive help from the resource teacher, speech therapist or other special education teacher?

Response	6	8	10	12	Total
No	79.7	87.2	89.8	91.0	86.5
Yes	20.3	12.8	10.2	9.0	13.5
N of Valid	1245	1317	1155	821	4538
N of Miss	230	195	153	126	704

Table 89: How many times have you done the following things? done what feels good no matter what.

Response	6	8	10	12	Total	
Never	42.3	29.6	19.5	21.8	29.2	
I've done it, but not in the past year	16.1	15.5	14.8	11.4	14.8	
Less than once a month	6.7	10.6	15.0	15.2	11.4	
About once a month	5.5	9.4	12.5	11.9	9.6	
2 or 3 times a month	8.5	11.5	14.1	13.9	11.7	
Once a week or more	20.9	23.4	24.2	25.8	23.3	
N of Valid	1408	1474	1281	914	5077	
N of Miss	67	38	27	33	165	

Response	6	8	10	12	Total	
Never	66.2	48.2	36.6	38.3	48.5	
I've done it, but not in the past year	20.2	24.3	24.9	27.8	23.9	
Less than once a month	4.9	10.2	15.0	12.5	10.3	
About once a month	2.7	6.5	8.5	9.3	6.4	
2 or 3 times a month	2.4	5.4	8.6	5.4	5.4	
Once a week or more	3.8	5.4	6.4	6.9	5.4	
N of Valid	1433	1488	1284	915	5120	
N of Miss	42	24	24	32	122	

Table 90: How many times have you done the following things? done something dangerous because someone dared you to do it.

Table 91: How many times have you done the following things? done crazy things even if they are a little dangerous.

Response	6	8	10	12	Total	
Never	52.7	31.4	21.6	22.4	33.3	
I've done it, but not in the past year	23.8	25.6	21.2	23.1	23.5	
Less than once a month	7.8	11.9	14.9	16.9	12.4	
About once a month	4.2	8.1	13.4	14.4	9.5	
2 or 3 times a month	4.2	10.0	15.5	10.7	9.9	
Once a week or more	7.2	13.1	13.5	12.5	11.4	
N of Valid	1439	1485	1285	915	5124	
N of Miss	36	27	23	32	118	

Response	6	8	10	12	Total
Never	89.7	85.3	86.0	90.6	87.7
1 to 2 times	8.6	11.1	11.6	8.1	10.0
3 to 5 times	1.0	2.3	1.5	0.7	1.4
6 to 9 times	0.3	0.6	0.6	0.4	0.
10 to 19 times	0.1	0.3	0.1	0.1	0.
20 to 29 times	0.1	0.1	0.0	0.1	0.
30 to 39 times	0.0	0.1	0.0	0.0	C
40+ times	0.1	0.2	0.2	0.0	
N of Valid	1451	1493	1290	921	
N of Miss	24	19	18	26	

Table 92: How many times in the past year (12 months) have you: been suspended from school?

Response	6	8	10	12	Total
Never	96.1	93.9	94.0	92.4	94.3
1 to 2 times	2.1	2.3	2.2	3.9	2.5
3 to 5 times	1.0	1.0	1.2	1.2	1
6 to 9 times	0.3	0.5	0.3	0.4	
10 to 19 times	0.1	0.6	0.4	0.4	
20 to 29 times	0.1	0.5	0.5	0.5	
30 to 39 times	0.1	0.1	0.1	0.1	
40+ times	0.3	1.1	1.2	1.0	
N of Valid	1448	1493	1290	922	
N of Miss	27	19	18	25	

Table 93: How many times in the past year (12 months) have you: carried a handgun?

Response	6	8	10	12	Total
Never	99.5	97.5	92.8	91.3	95.8
1 to 2 times	0.4	0.9	2.3	3.3	1.5
3 to 5 times	0.0	0.3	1.6	1.7	0.8
6 to 9 times	0.0	0.3	0.9	1.1	0.5
10 to 19 times	0.0	0.1	0.6	0.4	0.3
20 to 29 times	0.0	0.1	0.4	0.7	0.2
30 to 39 times	0.0	0.0	0.3	0.0	0.1
40+ times	0.1	0.8	1.0	1.5	0.8
N of Valid	1442	1477	1281	917	5117
N of Miss	33	35	27	30	125

Table 94: How many times in the past year (12 months) have you: sold illegal drugs?

Response	6	8	10	12	Total
Never	99.0	98.0	96.3	98.4	97.9
1 to 2 times	1.0	0.8	2.3	1.0	1.3
3 to 5 times	0.1	0.5	0.6	0.2	(
6 to 9 times	0.0	0.3	0.2	0.2	
10 to 19 times	0.0	0.1	0.2	0.0	
20 to 29 times	0.0	0.1	0.0	0.0	
30 to 39 times	0.0	0.1	0.0	0.0	
40+ times	0.0	0.2	0.3	0.2	
N of Valid	1449	1485	1288	919	
N of Miss	26	27	20	28	

Response	6	8	10	12	Total	
Never	26.5	17.7	18.7	16.0	20.1	
1 to 2 times	27.4	21.2	19.1	13.1	21.0	
3 to 5 times	13.2	15.9	12.4	12.5	13.7	
6 to 9 times	9.4	9.7	9.3	9.1	9.4	
10 to 19 times	5.7	8.1	8.4	9.0	7.6	
20 to 29 times	3.4	4.7	5.4	7.7	5.1	
30 to 39 times	2.0	2.0	3.3	3.6	2.6	
40+ times	12.3	20.7	23.4	28.9	20.5	
N of Valid	1443	1488	1289	919	5139	
N of Miss	32	24	19	28	103	

Table 96: How many times in the past year (12 months) have you: participated in clubs, organizations or activities at school?

Response	6	8	10	12	Total
Never	99.0	95.2	92.9	94.3	95.6
1 to 2 times	0.6	3.6	6.5	4.6	3.7
3 to 5 times	0.3	0.7	0.4	0.4	0.4
6 to 9 times	0.1	0.3	0.0	0.2	(
10 to 19 times	0.0	0.0	0.0	0.2	
20 to 29 times	0.0	0.0	0.0	0.2	
30 to 39 times	0.0	0.0	0.0	0.0	
40+ times	0.0	0.2	0.2	0.0	
N of Valid	1445	1491	1285	919	
N of Miss	30	21	23	28	

Table 97: How many times in the past year (12 months) have you: been arrested?

Response	6	8	10	12	Total	
Never 29	.2 2	29.9	30.9	28.8	29.7	
1 to 2 times 26	.3 2	24.1	22.3	15.4	22.7	
3 to 5 times 14	.6 1	16.5	16.0	16.0	15.7	
6 to 9 times 8	.9 1	10.3	10.0	13.7	10.4	
10 to 19 times 6	.4	8.4	9.7	9.2	8.3	
20 to 29 times 4	.2	5.2	3.7	6.5	4.8	
30 to 39 times 1	.6	1.3	2.3	2.6	1.9	
40+ times 8	.9	4.2	5.1	7.7	6.4	
N of Valid 143	35 14	486	1282	917	5120	
N of Miss 4	40	26	26	30	122	

Table 98: How many times in the past year (12 months) have you: done extra work on your own for school?

Table 99: How many times in the past year (12 months) have you: attacked someone with the idea of seriously hurting them?

Response	6	8	10	12	Total
Never	84.7	82.0	81.8	85.3	83.3
1 to 2 times	10.1	11.7	11.8	10.1	11.0
3 to 5 times	2.4	3.1	3.4	2.5	2.9
6 to 9 times	1.0	1.5	1.1	0.7	1.1
10 to 19 times	0.6	0.6	0.8	0.5	0.6
20 to 29 times	0.4	0.3	0.4	0.2	0.3
30 to 39 times	0.1	0.1	0.2	0.0	0.1
40+ times	0.7	0.7	0.6	0.7	0.7
N of Valid	1447	1493	1289	921	5150
N of Miss	28	19	19	26	92

Response	6	8	10	12	Total
Never	97.7	90.5	83.6	81.2	89.1
1 to 2 times	1.7	4.7	7.4	6.9	4.9
3 to 5 times	0.2	2.3	2.8	3.4	2.0
6 to 9 times	0.1	0.7	2.3	1.9	1.2
10 to 19 times	0.0	0.5	0.7	2.2	0.
20 to 29 times	0.1	0.1	0.4	0.9	0.3
30 to 39 times	0.0	0.1	0.6	0.9	0.4
40+ times	0.1	1.0	2.2	2.7	1.4
N of Valid	1443	1492	1287	916	513
N of Miss	32	20	21	31	10

Table 100: How many times in the past year (12 months) have you: been drunk or high at school?

Table 101: How many	times in the	past year (12	2 months)	have you:	volunteered to	do community service?

Response	6	8	10	12	Total	
Never	52.6	56.2	54.5	40.7	52.0	
1 to 2 times	22.7	19.0	16.2	17.5	19.1	
3 to 5 times	10.1	10.4	11.3	13.5	11.1	
6 to 9 times	5.3	6.0	6.8	11.2	6.9	
10 to 19 times	2.8	3.4	4.8	6.8	4.2	
20 to 29 times	2.0	2.1	2.5	3.9	2.5	
30 to 39 times	1.0	0.8	1.8	2.1	1.3	
40+ times	3.5	2.0	2.2	4.3	2.9	
N of Valid	1434	1490	1288	920	5132	
N of Miss	41	22	20	27	110	

Response	6	8	10	12	Total
Never	99.9	98.9	99.1	98.7	99.2
1 to 2 times	0.1	0.6	0.3	0.7	0.
3 to 5 times	0.0	0.0	0.1	0.1	
6 to 9 times	0.0	0.1	0.1	0.3	
10 to 19 times	0.0	0.0	0.0	0.1	
20 to 29 times	0.0	0.0	0.1	0.0	
30 to 39 times	0.0	0.1	0.2	0.0	
40+ times	0.0	0.3	0.2	0.1	
N of Valid	1447	1488	1285	923	
N of Miss	28	24	23	24	

Table 102: How many times in the past year (12 months) have you: taken a handgun to school?

Table 103: Are you currently on probation, or assigned a probation officer with Juvenile Court?

Response	6	8	10	12	Total
No	98.5	95.7	97.5	97.4	97.2
Yes	1.5	4.3	2.5	2.6	2
N of Valid	1411	1477	1282	919	ļ
N of Miss	64	35	26	28	

Table 104: Have you ever belonged to a gang?

Response	6	8	10	12	Total
No	92.7	88.1	91.1	91.8	90.8
No, but would like to	1.8	1.9	2.1	2.0	1.9
Yes, in the past	3.8	5.2	3.4	3.3	4.
Yes, belong now	1.5	4.3	3.0	2.8	2
Yes, but would like to get out	0.3	0.5	0.3	0.1	
N of Valid	1429	1485	1280	916	
N of Miss	46	27	28	31	

Table 105: If you have ever belonged to a gang, did that gang have a name?

Response	6	8	10	12	Total
No	7.4	5.4	6.9	9.5	7.1
Yes	4.6	9.3	6.5	5.9	6.7
I have never belonged to a gang	87.9	85.3	86.6	84.5	86.2
N of Valid	1424	1472	1269	911	5076
N of Miss	51	40	39	36	166

Table 106: You're looking at CD's in a music store with a friend. You look up and see her slip a CD under her coat. She smiles and says 'Which one do you want? Go ahead, take it while nobody's around.' There is nobody in sight, no employees and no other customers. What would you do now?

Response	6	8	10	12	Total
Ignore her	13.2	15.9	20.2	24.3	17.7
Grab a CD and leave the store	2.8	9.5	13.6	10.6	8.8
Tell her to put the CD back	61.4	41.4	31.0	31.8	42.6
Act like it is a joke, and ask her to put	22.7	33.3	35.3	33.3	30.8
the CD back					
N of Valid	1426	1487	1276	918	5107
N of Miss	49	25	32	29	135

Table 107: You are visiting another part of town, and you don't know any of the people your age there. You are walking down the street, and some teenager you don't know is walking toward you. He is about your size, and as he is about to pass you, he deliberately bumps into you and you almost lose your balance. What would you say or do?

Response	6	8	10	12	Total	
Push the person back	14.5	17.1	16.2	13.6	15.5	
Say 'Excuse me' and keep on walking	54.2	43.6	44.3	46.3	47.2	
Say 'Watch where you are going' and	25.8	28.2	25.5	25.6	26.4	
keep on walking						
Swear at the person and walk away	5.6	11.1	14.1	14.4	10.9	
N of Valid	1409	1477	1273	917	5076	
N of Miss	66	35	35	30	166	

Table 108: You are at a party at someone's house, and one of your friends offers you a drink containing alcohol. What would you say or do?

Response	6	8	10	12	Total	
Drink it	4.8	23.5	41.6	49.0	27.4	
Tell your friend, 'No thanks, I don't drink'	48.4	36.3	23.6	20.0	33.5	
and suggest that you and your friend go						
and do something else						
Just say, 'No thanks' and walk away	29.9	28.1	27.3	25.9	28.0	
Make up a good excuse, tell your friend	16.9	12.2	7.5	5.0	11.0	
you had something else to do, and leave						
N of Valid	1411	1484	1274	918	5087	
N of Miss	64	28	34	29	155	

Table 109: It's 8:00 on a weeknight and you are about to go over to a friend's home when your mother asks you where you are going. You say 'Oh, just going to go hang out with some friends.' She says, 'No, you'll just get into trouble if you go out. Stay home tonight.' What would you do now?

Response	6	8	10	12	Total
Leave the house anyway	4.1	6.5	6.9	8.2	6.2
Explain what you are going to do with	56.3	67.1	70.9	74.3	66.4
your friends, tell her when you will get					
home, and ask if you can go out					
Not say anything and start watching TV	33.6	16.8	11.2	7.9	18.5
Get into an argument with her	6.0	9.6	11.0	9.5	8.9
N of Valid	1408	1472	1270	912	5062
N of Miss	67	40	38	35	180

Table 110: How often do you attend religious services or activities?

Response	6	8	10	12	Total	
Never	18.1	10.5	10.9	13.8	13.3	
Rarely	21.1	19.1	23.9	27.4	22.4	
1-2 Times a Month	12.0	14.1	13.8	16.2	13.8	
About Once a Week or More	48.8	56.3	51.4	42.7	50.5	
N of Valid	1393	1476	1278	916	5063	
N of Miss	82	36	30	31	179	

Table 111: I do the opposite of what people tell me, just to get them mad.

Response	6	3 10) 12	Total
Very False 51.	1 34.	2 32.7	' 38.3	39.3
Somewhat False 26.	2 32.	7 31.9	29.6	30.1
Somewhat True 19.	4 28.	30.9	28.3	26.7
Very True 3.	3 4.	2 4.5	3.7	3.9
N of Valid 140	6 148	1278	914	5082
N of Miss 6	9 2	3 30) 33	160

Table 112: I like to see how much I can get away with.

Response	6	8	10	12	Total
Very False	54.7	37.0	29.4	31.9	39.0
Somewhat False	23.7	27.0	29.5	25.7	26.5
Somewhat True	16.3	27.2	31.0	32.5	26.1
Very True	5.4	8.8	10.1	9.9	8.4
N of Valid	1403	1480	1277	915	5075
N of Miss	72	32	31	32	167

Table 113: I ignore rules that get in my way.

Response	6	8	10	12	Total
Very False	61.3	41.1	33.9	34.7	43.7
Somewhat False	23.5	31.3	32.6	30.8	29.4
Somewhat True	11.7	22.7	26.3	27.9	21.5
Very True	3.5	4.9	7.1	6.6	5.4
N of Valid	1379	1475	1268	909	5031
N of Miss	96	37	40	38	211

Table 114: I think sometimes it's okay to cheat at school.

Response	6	8	10	12	Total
NO!	67.1	34.5	18.6	16.1	36.3
no	23.1	38.2	33.2	30.3	31.3
yes	8.7	23.3	41.2	44.5	27.6
YES!	1.1	3.9	7.1	9.1	4.9
N of Valid	1414	1482	1282	914	5092
N of Miss	61	30	26	33	150

Table 115: It is important to think before you act.

Response	6	8	10	12	Total		
NO!	2.5	1.8	2.6	1.9	2.2		
no	3.0	5.3	5.0	3.6	4.3		
yes	28.7	43.2	41.0	39.3	37.9		
YES!	65.8	49.6	51.4	55.3	55.6		
N of Valid	1405	1480	1279	912	5076		
N of Miss	70	32	29	35	166		

Table 116: Sometimes I think that life is not worth it.

Response	6	8	10	12	Total
NO!	54.8	48.4	45.3	44.2	48.6
no	21.0	22.2	23.3	26.8	23.0
yes	16.4	21.5	21.6	22.6	20.3
YES!	7.8	7.9	9.8	6.4	8.1
N of Valid	1385	1473	1272	913	5043
N of Miss	90	39	36	34	199

Table 117: At times I think I am no good at all.

Response 6	8	10	12	Total
NO! 33.0	32.8	29.0	31.6	31.7
no 21.9	25.4	28.6	29.0	25.9
yes 31.7	31.1	30.6	31.3	31.2
YES! 13.4	10.6	11.8	8.1	11.2
N of Valid 1390	1475	1274	914	5053
N of Miss 85	37	34	33	189

Table 118: All in all, I am inclined to think that I am a failure.

Response	6	8	10	12	Total
NO!	53.1	49.8	46.3	46.5	49.2
no	26.3	30.9	33.9	35.8	31.3
yes	14.7	13.9	14.5	12.7	14.1
YES!	5.9	5.5	5.3	4.9	5.4
N of Valid	1377	1463	1272	911	5023
N of Miss	98	49	36	36	219

Table 119: In the past year, have you felt depressed or sad MOST days, even if you felt okay sometimes?

Response	6	8	10	12	Total	
NO!	28.4	29.7	25.4	30.0	28.3	
no	23.8	26.5	26.9	28.2	26.2	
yes	30.0	26.5	28.2	26.9	28.0	
YES!	17.8	17.4	19.5	14.8	17.6	
N of Valid	1394	1470	1275	910	5049	
N of Miss	81	42	33	37	193	

Table 120: It is all right to beat up people if they start the fight.

Response	i 8	10	12	Total	
NO! 47.	25.7	20.6	21.2	29.6	
no 21.	22.5	20.8	19.5	21.3	
yes 16.	. 27.6	28.8	31.1	25.3	
YES! 14.	9 24.2	29.8	28.2	23.8	
N of Valid 140) 1468	1276	910	5054	
N of Miss 7	5 44	32	37	188	

Table 121: I think it is okay to take something without asking if you can get away with it.

Response	6	8	10	12	Total	
NO!	76.3	56.6	50.6	52.1	59.7	
no	18.9	33.9	38.0	40.1	31.9	
yes	3.4	6.9	9.2	5.6	6.3	
YES!	1.4	2.5	2.3	2.2	2.1	
N of Valid	1395	1467	1275	911	5048	
N of Miss	80	45	33	36	194	

Table 122: Sometimes we don't know what we will do as adults, but we may have an idea. Please answer how true these statements may be for you. WHEN I AM AN ADULT I WILL: smoke cigarettes.

Response	6	8	10	12	Total
NO!	81.5	73.0	69.7	64.0	72.9
no	13.4	18.9	18.7	19.7	17.5
yes	3.9	6.0	7.6	11.1	6.8
YES!	1.1	2.0	4.0	5.2	2.9
N of Valid	1394	1473	1272	908	504
N of Miss	81	39	36	39	195

Table 123: Sometimes we don't know what we will do as adults, but we may have an idea. Please answer how true these statements may be for you. WHEN I AM AN ADULT I WILL: drink beer, wine, or liquor.

Response	6	8	10	12	Total	
NO! 6	52.4	38.6	26.2	20.6	38.8	
no 1	L9.5	21.5	18.0	16.1	19.1	
yes 1	L5.4	32.3	41.6	43.4	32.0	
YES!	2.7	7.6	14.3	19.8	10.1	
N of Valid 1	392	1466	1270	907	5035	
N of Miss	83	46	38	40	207	

Table 124: Sometimes we don't know what we will do as adults, but we may have an idea. Please answer how true these statements may be for you. WHEN I AM AN ADULT I WILL: smoke marijuana.

Response	6	8	10	12	Total
NO!	91.9	81.8	74.2	70.5	80.7
no	6.6	12.2	14.5	17.7	12.2
yes	0.7	3.8	7.4	6.2	4.3
YES!	0.7	2.1	4.0	5.6	2.8
N of Valid	1390	1470	1264	910	5034
N of Miss	85	42	44	37	208

Table 125: Sometimes we don't know what we will do as adults, but we may have an idea. Please answer how true these statements may be for you. WHEN I AM AN ADULT I WILL: use LSD, cocaine, amphetamines or another illegal drug.

Response	6	8	10	12	Total
NO!	94.3	92.3	92.8	90.4	92.6
no	5.3	7.0	6.0	8.3	6.5
yes	0.1	0.4	0.7	0.8	
YES!	0.3	0.3	0.6	0.6	
N of Valid	1392	1475	1271	908	
N of Miss	83	37	37	39	

Table 126: How much do you think people risk harming themselves (physically or in other ways) if they: smoked one or more packs of cigarettes per day?

Response	6	8	10	12	Total		
No risk	11.8	5.2	3.7	3.6	6.3		
Slight risk	7.0	6.3	7.0	8.6	7.1		
Moderate risk	16.2	21.5	21.7	23.6	20.5		
Great risk	65.0	67.0	67.6	64.2	66.1		
N of Valid	1387	1469	1270	910	5036		
N of Miss	88	43	38	37	206		

Table 127: How much do you think people risk harming themselves (physically or in other ways) if they: try marijuana once or twice?

Response	6	8	10	12	Total		
No risk	13.0	12.5	21.5	26.7	17.5		
Slight risk	16.0	23.4	29.4	32.6	24.6		
Moderate risk	29.0	25.5	22.0	18.5	24.3		
Great risk	41.9	38.6	27.1	22.2	33.6		
N of Valid	1372	1461	1264	908	5005		
N of Miss	103	51	44	39	237		

Table 128: How much do you think people risk harming themselves (physically or in other ways) if they: smoke marijuana regularly?

Response	6	8	10	12	Total	
No risk 12	2.9	7.8	8.2	10.9	9.8	
Slight risk 3	3.9	6.3	13.5	16.6	9.3	
Moderate risk 8	3.9	12.6	17.1	20.7	14.2	
Great risk 74	4.3	73.3	61.3	51.8	66.6	
N of Valid 13	36	1431	1237	899	4903	
N of Miss 1	39	81	71	48	339	

Table 129: How much do you think people risk harming themselves (physically or in other ways) if they: take one or two drinks of an alcoholic beverage (beer, wine, liquor) nearly every day?

Response	6	8	10	12	Total	
No risk	15.3	11.4	12.6	12.9	13.0	
Slight risk	18.8	27.6	28.2	27.2	25.3	
Moderate risk	28.3	30.0	33.1	30.5	30.4	
Great risk	37.6	31.1	26.0	29.3	31.3	
N of Valid	1376	1465	1271	907	5019	
N of Miss	99	47	37	40	223	

Table 130: How much do you think people risk harming themselves (physically or in other ways) if they: have five or more drinks once or twice each weekend?

Response	6	8	10	12	Total	
No risk	12.5	9.0	8.0	9.9	9.9	
Slight risk	9.6	13.5	18.8	20.2	15.0	
Moderate risk	23.3	27.9	31.3	31.7	28.2	
Great risk	54.7	49.6	41.9	38.2	47.0	
N of Valid	1380	1470	1269	909	5028	
N of Miss	95	42	39	38	214	

Table 131: On how many occasions have you had alcoholic beverages (beer, wine or hard liquor) to drink in your lifetime - more than just a few sips?

Response	8	10	12	Total
0 81.1	56.6	34.6	25.0	52.1
1-2 11.2	17.0	15.2	13.6	14.3
3-5 3.7	9.7	13.4	10.1	9.1
6-9 1.9	5.9	9.5	8.8	6.2
10-19 1.2	5.6	9.1	9.9	6.1
20-39 0.4	2.1	7.1	10.2	4.4
40+ 0.6	3.1	11.1	22.3	7.9
N of Valid 1389	1470	1273	909	5041
N of Miss 86	42	35	38	201

Response	6	8	10	12	Total
0	96.1	83.3	69.0	59.2	78.9
1-2	2.9	10.2	15.0	18.1	10.8
3-5	0.4	3.1	7.5	8.9	4.5
6-9	0.2	1.7	4.6	5.7	2.7
10-19	0.2	0.8	2.4	3.6	1.6
20-39	0.2	0.3	0.5	2.4	0
40+	0.0	0.5	1.0	2.0	
N of Valid	1389	1465	1269	906	
N of Miss	86	47	39	41	

Table 132: On how many occasions have you had beer, wine or hard liquor to drink during the past 30 days?

Response	6	8	10	12	Total
0	98.0	87.9	73.1	65.9	83.0
1-2	0.9	3.7	7.0	7.2	4.4
3-5	0.4	2.1	4.9	5.0	2.8
6-9	0.1	1.7	3.0	4.2	2.0
10-19	0.4	1.6	3.7	3.6	2.1
20-39	0.1	0.9	2.7	2.8	1.5
40+	0.1	2.1	5.5	11.4	4.1
N of Valid	1388	1468	1265	906	5027
N of Miss	87	44	43	41	215

Table 133: On how many occasions have you used marijuana (grass, pot) or hashish (hash, hash oil) in your lifetime?

Response	6	8	10	12	Total
0	99.2	95.0	89.1	86.6	93.2
1-2	0.5	2.0	4.4	4.7	2.7
3-5	0.2	0.9	2.4	1.5	1.2
6-9	0.0	0.5	1.2	1.3	0.7
10-19	0.0	0.7	0.6	1.2	0.6
20-39	0.1	0.4	0.7	1.9	0.7
40+	0.0	0.5	1.6	2.8	1.0
N of Valid	1386	1465	1270	908	5029
N of Miss	89	47	38	39	213

Table 134: On how many occasions have you used marijuana (grass, pot) or hashish (hash, hash oil) during the past 30 days?

Table 135: On how	many occasions have yo	u used ISD or other	psychedelics in your lifetime?
	many occasions have yo		psychologines in your meetine:

Response	6	8	10	12	Total
0	99.6	98.9	97.6	96.9	98.4
1-2	0.2	0.6	1.5	1.9	1.0
3-5	0.1	0.1	0.3	0.3	0.2
6-9	0.0	0.2	0.2	0.1	0.1
10-19	0.0	0.1	0.3	0.7	0.2
20-39	0.0	0.0	0.1	0.0	0.0
40+	0.0	0.1	0.0	0.1	0.0
N of Valid	1381	1467	1267	911	5026
N of Miss	94	45	41	36	216

Response	6	8	10	12	Total
0	100.0	99.5	99.2	99.1	99.5
1-2	0.0	0.5	0.5	0.7	0.
3-5	0.0	0.0	0.1	0.1	
6-9	0.0	0.1	0.1	0.0	
10-19	0.0	0.0	0.0	0.0	
20-39	0.0	0.0	0.0	0.0	
40+	0.0	0.0	0.2	0.1	
N of Valid	1381	1466	1269	911	
N of Miss	94	46	39	36	

Table 136: On how many occasions have you used LSD or other psychedelics during the past 30 days?

Table 137: On how many occasions have you used cocaine or crack in your lifetime?

Response	6	8	10	12	Total
0	99.5	98.8	98.1	95.2	98.2
1-2	0.4	0.6	0.9	2.7	1.0
3-5	0.0	0.2	0.6	1.0	0.4
6-9	0.0	0.1	0.1	0.1	0.1
10-19	0.1	0.0	0.1	0.4	0.1
20-39	0.0	0.1	0.0	0.3	0.1
40+	0.0	0.1	0.2	0.2	0.1
N of Valid	1386	1468	1271	911	5036
N of Miss	89	44	37	36	206

Response	6	8	10	12	Total
0	99.9	99.1	99.8	99.7	99.6
1-2	0.0	0.6	0.2	0.3	0.
3-5	0.0	0.1	0.0	0.0	
6-9	0.0	0.1	0.0	0.0	
10-19	0.0	0.1	0.0	0.0	
20-39	0.1	0.0	0.0	0.0	
40+	0.0	0.1	0.0	0.0	
N of Valid	1382	1464	1269	910	
N of Miss	93	48	39	37	

Table 138: On how many occasions have you used cocaine or crack during the past 30 days?

Table 139: On how many occasions have you sniffed glue, breathed the contents of an aerosol spray can, or inhaled other gases or sprays, in order to get high in your lifetime?

Response	6	8	10	12	Total
0	90.5	81.2	83.8	89.1	85.9
1-2	6.4	10.4	8.9	5.7	8.1
3-5	1.4	3.6	3.2	2.3	2
6-9	0.9	1.9	1.3	1.3	
10-19	0.4	1.2	1.3	0.5	
20-39	0.1	0.5	0.4	0.3	
40+	0.4	1.3	1.2	0.7	
N of Valid	1383	1462	1269	911	
N of Miss	92	50	39	36	

Response	6	8	10	12	Total
0	95.9	93.2	96.1	98.0	95.5
1-2	2.7	4.4	2.5	1.1	2.8
3-5	0.5	0.8	0.6	0.5	0.6
6-9	0.4	1.0	0.2	0.1	0.5
10-19	0.4	0.3	0.3	0.1	0.3
20-39	0.0	0.2	0.1	0.0	0.1
40+	0.1	0.2	0.2	0.1	0.2
N of Valid	1381	1467	1266	911	502
N of Miss	94	45	42	36	217

Table 140: On how many occasions have you sniffed glue, breathed the contents of an aerosol spray can, or inhaled other gases or sprays, in order to get high during the past 30 days?

Table 141: On how many occasions have you used phenoxydine (pox, px, breeze) in your lifetime?

Response	6	8	10	12	Total
0	100.0	100.0	100.0	100.0	100.0
1-2	0.0	0.0	0.0	0.0	0.
3-5	0.0	0.0	0.0	0.0	0
6-9	0.0	0.0	0.0	0.0	C
10-19	0.0	0.0	0.0	0.0	
20-39	0.0	0.0	0.0	0.0	
40+	0.0	0.0	0.0	0.0	
N of Valid	1367	1461	1267	910	
N of Miss	108	51	41	37	

Response	6	8	10	12	Total
0	100.0	100.0	100.0	100.0	100.0
1-2	0.0	0.0	0.0	0.0	0.0
3-5	0.0	0.0	0.0	0.0	0.0
6-9	0.0	0.0	0.0	0.0	0.0
10-19	0.0	0.0	0.0	0.0	0.0
20-39	0.0	0.0	0.0	0.0	0.0
40+	0.0	0.0	0.0	0.0	0
N of Valid	1362	1458	1263	908	49
N of Miss	113	54	45	39	

Table 142: On how many occasions have you used phenoxydine (pox, px, breeze) during the past 30 days?

Table 143: On how many occasions have you used sedatives (tranquilizers, such as Valium or Xanax, barbiturates, or sleeping pills) without a doctor telling you to take them, in your lifetime?

Response	6	8	10	12	Total
0	95.1	88.2	80.2	79.4	86.5
1-2	2.7	5.5	6.5	5.7	5
3-5	1.2	2.5	3.9	4.5	
6-9	0.4	1.6	3.0	3.1	
10-19	0.3	0.8	2.8	2.0	
20-39	0.1	0.5	1.6	1.8	
40+	0.1	1.0	1.9	3.5	
N of Valid	1375	1462	1268	909	
N of Miss	100	50	40	38	

Response	6	8	10	12	Total
0	98.0	95.0	91.4	90.5	94.1
1-2	1.2	3.1	4.6	4.7	3.3
3-5	0.4	0.6	1.5	2.2	1.1
6-9	0.1	0.7	1.3	1.5	0.8
10-19	0.1	0.1	0.9	0.6	0.4
20-39	0.1	0.3	0.1	0.2	0.2
40+	0.1	0.1	0.2	0.2	0.2
N of Valid	1372	1462	1268	909	5011
N of Miss	103	50	40	38	231

Table 144: On how many occasions have you used sedatives (tranquilizers, such as Valium or Xanax, barbiturates, or sleeping pills) without a doctor telling you to take them, during the past 30 days?

T 1 1 1 1 0 1			/ .1 1		
Table 145: On how many	v occasions have you used	Methamphetamines	(meth, speed,	crank, crystal	meth) in your lifetime?
	•	-		-	, -

Response 6	8	10	12	Total	
0 99.7	98.6	97.9	97.4	98.5	
1-2 0.1	0.6	0.6	1.4	0.6	
3-5 0.0	0.4	1.0	0.3	0.4	
6-9 0.0	0.1	0.3	0.3	0.2	
10-19 0.1	0.2	0.1	0.0	0.1	
20-39 0.0	0.0	0.0	0.2	0.0	
40+ 0.0	0.1	0.1	0.3	0.1	
N of Valid 1372	1459	1268	910	5009	
N of Miss 103	53	40	37	233	

Response	6	8	10	12	Total
0	99.9	99.4	99.5	99.7	99.6
1-2	0.1	0.4	0.4	0.2	0.3
3-5	0.0	0.1	0.0	0.0	C
6-9	0.0	0.1	0.0	0.1	
10-19	0.0	0.1	0.0	0.0	
20-39	0.0	0.0	0.0	0.0	
40+	0.0	0.0	0.1	0.0	
N of Valid	1369	1461	1266	911	
N of Miss	106	51	42	36	

Table 146: On how many occasions have you used Methamphetamines (meth, speed, crank, crystal meth) in the past 30 days?

Table 147: On how many occasions have you used stimulants, other than Methamphetamines (such as amphetamines, Ritalin or Dexedrine) without a doctor telling you to take them, in your lifetime?

Response	6	8	10	12	Total
0	99.8	98.2	94.1	93.4	96.7
1-2	0.1	0.9	2.4	1.9	1.2
3-5	0.1	0.2	1.3	2.1	0.8
6-9	0.1	0.4	0.7	0.3	0.4
10-19	0.0	0.1	0.6	0.4	0.3
20-39	0.0	0.1	0.4	1.1	0.3
40+	0.0	0.0	0.5	0.8	0.3
N of Valid	1369	1460	1269	909	5007
N of Miss	106	52	39	38	235

Response	6	8	10	12	Total
0	99.8	99.1	98.8	97.6	98.9
1-2	0.1	0.4	0.9	1.3	0.
3-5	0.1	0.3	0.2	0.9	
6-9	0.0	0.1	0.0	0.1	
10-19	0.0	0.1	0.0	0.1	
20-39	0.0	0.0	0.1	0.0	
40+	0.0	0.0	0.0	0.0	
N of Valid	1364	1458	1268	908	
N of Miss	111	54	40	39	

Table 148: On how many occasions have you used stimulants, other than Methamphetamines (such as amphetamines, Ritalin or Dexedrine) without a doctor telling you to take them, during the past 30 days?

Table 149: On how many occasions have you used heroin or other opiates in your lifetime?

Response	6	8	10	12	Total
0	99.6	99.1	98.4	98.3	98.9
1-2	0.4	0.3	0.7	1.1	0.6
3-5	0.0	0.3	0.2	0.2	0
6-9	0.0	0.1	0.0	0.1	
10-19	0.0	0.0	0.2	0.0	
20-39	0.0	0.0	0.1	0.0	
40+	0.0	0.1	0.4	0.2	
N of Valid	1362	1458	1268	909	
N of Miss	113	54	40	38	

Response	6	8	10	12	Total
0	99.9	99.7	99.4	99.5	99.6
1-2	0.1	0.2	0.3	0.4	0
3-5	0.0	0.0	0.2	0.0	
6-9	0.0	0.1	0.0	0.1	
10-19	0.0	0.1	0.1	0.0	
20-39	0.0	0.0	0.0	0.0	
40+	0.0	0.0	0.0	0.0	
N of Valid	1362	1460	1268	910	
N of Miss	113	52	40	37	

Table 150: On how many occasions have you used heroin or other opiates during the past 30 days?

Response	6	8	10	12	Total
0	99.8	98.1	96.7	94.8	97.6
1-2	0.1	1.0	2.1	3.0	1.4
3-5	0.1	0.3	0.7	1.2	0.5
6-9	0.0	0.4	0.2	0.3	0.2
10-19	0.0	0.0	0.2	0.6	0.2
20-39	0.0	0.1	0.1	0.1	0.1
40+	0.0	0.0	0.0	0.0	0.0
N of Valid	1358	1459	1268	908	4993
N of Miss	117	53	40	39	249

Table 151: On how many occasions have you used MDMA ('X', 'E', or ecstasy) in your lifetime?

Response	6	8	10	12	Total
0	99.9	99.2	99.0	99.3	99.4
1-2	0.1	0.5	0.7	0.3	
3-5	0.0	0.2	0.2	0.1	
6-9	0.0	0.1	0.0	0.0	
10-19	0.0	0.0	0.0	0.2	
20-39	0.0	0.0	0.0	0.0	
40+	0.0	0.0	0.1	0.0	
N of Valid	1360	1453	1263	906	
N of Miss	115	59	45	41	

Table 152: On how many occasions have you used MDMA ('X', 'E', or ecstasy) during the past 30 days?

Table 153: On how many occasions have you taken prescription drugs (such as Valium, Xanax, Ritalin, Adderall, OxyContin, Darvocet, or sleeping pills) on your own-that is, without a doctor telling you to take them in your lifetime?

Response	6	8	10	12	Total
0	96.0	87.6	77.2	75.1	85.0
1-2	2.4	6.0	6.9	7.2	5.4
3-5	0.4	3.1	5.7	3.4	3.1
6-9	0.4	1.2	3.5	4.2	2.1
10-19	0.2	0.7	2.6	2.5	1.4
20-39	0.1	0.5	1.7	1.9	C
40+	0.4	0.9	2.4	5.7	
N of Valid	1367	1457	1270	908	-,
N of Miss	108	55	38	39	

Response	6	8	10	12	Total
0	98.5	94.4	88.5	86.7	92.6
1-2	1.0	3.3	6.9	6.9	4
3-5	0.4	1.4	2.4	3.0	
6-9	0.1	0.2	0.9	1.8	
10-19	0.0	0.3	0.6	0.7	
20-39	0.0	0.2	0.3	0.7	
40+	0.1	0.3	0.4	0.3	
N of Valid	1363	1458	1267	910	
N of Miss	112	54	41	37	

Table 154: On how many occasions have you taken prescription drugs (such as Valium, Xanax, Ritalin, Adderall, OxyContin, Darvocet, or sleeping pills) on your own-that is, without a doctor telling you to take them during the past 30 days?

Table 155: On how many occasions have you taken non-prescription medicines such as diet pills (for example, Dietac, Dexatrim or Prolamine), stay-awake pills (for example No-Doz, Vivarin, or Wake), or cough or cold medicines (robos, DXM, etc.) to get high in your lifetime?

Response	6	8	10	12	Total
0	97.3	93.8	88.1	87.8	92.2
1-2	1.3	2.5	5.1	4.0	3.1
3-5	0.4	1.3	2.3	2.4	1.5
6-9	0.1	0.8	1.5	2.0	1.0
10-19	0.4	0.7	1.0	1.5	0.8
20-39	0.3	0.2	0.6	1.0	0.5
40+	0.2	0.8	1.4	1.3	0.9
N of Valid	1369	1457	1267	909	5002
N of Miss	106	55	41	38	240

Response	6	8	10	12	Total
0	98.9	96.8	95.8	94.8	96.8
1-2	0.4	1.6	2.1	2.8	1.6
3-5	0.2	0.6	1.1	1.4	0.
6-9	0.2	0.5	0.6	0.6	0.
10-19	0.1	0.1	0.2	0.2	
20-39	0.1	0.2	0.0	0.0	
40+	0.1	0.1	0.2	0.2	
N of Valid	1362	1455	1266	907	
N of Miss	113	57	42	40	

Table 156: On how many occasions have you taken non-prescription medicines such as diet pills (for example, Dietac, Dexatrim or Prolamine), stay-awake pills (for example No-Doz, Vivarin, or Wake), or cough or cold medicines (robos, DXM, etc.) to get high during the past 30 days?

Response	6	8	10	12	Total
0	98.0	91.1	79.2	71.8	86.5
1-2	1.5	5.4	11.0	13.7	7.2
3-5	0.3	1.1	4.9	5.7	2.
6-9	0.1	1.0	2.4	3.9	1.
10-19	0.0	0.5	1.3	2.2	C
20-39	0.1	0.3	0.3	1.4	
40+	0.1	0.5	1.0	1.3	
N of Valid	1367	1461	1268	907	
N of Miss	108	51	40	40	

Table 157: On how many occasions have you been drunk or very high from drinking alcoholic beverages during the past 30 days?

Response	6	8	10	12	Total
None	96.2	89.1	80.7	72.7	86.0
Once	2.4	4.5	7.7	9.1	5.6
Twice	0.5	3.3	4.4	6.3	3.3
3-5 times	0.5	1.4	4.2	6.6	2.8
6-9 times	0.1	0.6	1.1	2.2	0.9
10 or more times	0.2	1.2	1.9	3.1	1.
N of Valid	1356	1446	1261	900	496
N of Miss	119	66	47	47	279

Table 158: Think back over the last two weeks. How many times have you had five or more alcoholic drinks in a row?

Table 159: Have you ever used smokeless tobacco (chew, snuff, plug, dipping tobacco, or chewing tobacco)?

Response	6	8	10	12	Total
Never	92.2	85.3	77.0	73.2	82.9
Once or Twice	5.6	7.9	10.1	10.7	8.3
Once in a while but not regularly	1.2	3.4	5.2	3.7	3.3
Regularly in the past	0.6	1.9	3.1	2.8	2.0
Regularly now	0.4	1.5	4.7	9.7	3.5
N of Valid	1352	1446	1260	900	4958
N of Miss	123	66	48	47	284

Table 160: How often have you taken smokeless tobacco during the past 30 days?

Response	6	8	10	12	Total
Not at all	97.6	93.8	90.3	84.8	92.3
Once or twice	1.6	3.4	3.7	3.3	3.0
Once or twice per week	0.4	0.8	0.8	1.1	0.7
Three to five times per week	0.1	0.6	0.9	0.9	0.
About once a day	0.1	0.6	0.9	1.3	(
More than once a day	0.2	0.8	3.4	8.5	
N of Valid	1347	1442	1260	901	
N of Miss	128	70	48	46	

Table 161: Have you ever smoked cigarettes?

Response	6	8	10	12	Total	
Never	87.5	73.9	57.8	50.1	69.2	
Once or Twice	9.2	14.4	19.9	17.4	15.0	
Once in a while but not regularly	1.8	5.1	9.6	12.1	6.6	
Regularly in the past	1.0	3.7	5.3	7.3	4.0	
Regularly now	0.5	2.9	7.3	13.1	5.2	
N of Valid	1344	1443	1254	901	4942	
N of Miss	131	69	54	46	300	

Table 162: How frequently have you smoked cigarettes during the past 30 days?

Response	6	8	10	12	Total
Not at all	97.4	91.4	85.0	75.8	88.6
Less than one cigarette per day	1.6	4.0	6.2	7.8	4.6
One to five cigarettes per day	0.7	3.1	4.9	8.9	3.9
About one-half pack per day	0.3	0.6	2.4	4.0	1.6
About one pack per day	0.1	0.3	0.9	2.3	0.7
About one and one-half packs per day	0.0	0.3	0.4	0.6	0.3
Two packs or more per day	0.0	0.3	0.2	0.7	0.3
N of Valid	1344	1438	1257	900	4939
N of Miss	131	74	51	47	303

Response	6	8	10	12	Total
None	98.4	93.4	88.7	87.5	92.5
Less than 1 a day	1.0	2.5	4.8	4.6	3.0
1 a day	0.1	1.0	1.7	1.8	1.1
2-3 a day	0.2	1.6	2.0	3.3	1.6
4-6 a day	0.2	0.6	1.6	1.1	0.9
7-10 a day	0.0	0.3	0.4	0.8	0.3
11 or more a day	0.1	0.6	0.9	0.9	0.6
N of Valid	1343	1438	1257	897	4935
N of Miss	132	74	51	50	307

Table 163: During the last month, about how many marijuana cigarettes, or the equivalent, did you smoke a day, on the average?

Table 164: If you drank alcohol (not just a sip or taste) in the past year, how did you usually get it?

Response	6	8	10	12	Total	
I did not drink alcohol in the past year	90.2	71.7	48.9	36.2	64.6	
I bought it myself with a fake ID	0.2	0.3	0.3	0.8	0.4	
I bought it myself without a fake ID	0.0	0.1	0.8	2.4	0.7	
I got it from someone I know age 21 or	1.7	5.5	17.8	27.4	11.5	
older						
I got it from someone I know under age	0.3	3.5	7.9	9.3	4.8	
21						
I got it from my brother or sister	0.5	1.4	2.3	1.8	1.5	
I got it from home with my parents' per-	2.9	4.8	5.5	6.8	4.8	
mission						
I got it from home without my parents'	1.2	4.1	4.2	1.0	2.8	
permission						
I got it from another relative	0.6	2.5	3.0	1.7	2.0	
A stranger bought it for me	0.1	0.3	1.0	2.1	0.7	
I took it from a store or shop	0.2	0.2	0.0	0.1	0.1	
Other	2.1	5.7	8.4	10.3	6.2	
N of Valid	1317	1407	1221	868	4813	
N of Miss	158	105	87	79	429	

Response	6	8	10	12	Total
I did not drink alcohol in the past year	91.4	72.2	49.0	36.4	65.1
at my home	4.4	11.2	13.9	14.5	10.6
at someone else's home	2.5	11.7	27.0	36.2	17.5
at an open area like a park, beach, field,	0.8	2.9	6.5	8.9	4.3
back road, woods, or a street corner					
at a sporting event or concert	0.0	0.6	0.7	0.3	0.4
at a restaurant, bar, or a nightclub	0.2	0.1	0.8	1.5	0.6
at an empty building or a construction	0.2	0.2	0.2	0.2	0.2
site					
at a hotel/motel	0.0	0.2	0.2	0.7	0.3
in a car	0.3	0.4	1.2	1.2	0.7
at school	0.2	0.3	0.5	0.1	0.3
N of Valid	1308	1396	1202	865	4771
N of Miss	167	116	106	82	471

Table 165: If you drank alcohol (not just a sip or taste) in the past year, where did you usually drink it?

Response	6	8	10	12	Total
I did not smoke cigarettes in the past year	93.4	85.0	73.7	65.8	80.9
I bought them myself with a fake ID	0.0	0.1	0.2	0.6	0.2
I bought them myself without a fake ID	0.1	0.2	1.3	8.7	2.0
I got them from someone I know age 18 or older	0.8	3.2	11.1	12.3	6.2
I got them from someone I know under age 18	1.0	2.3	4.9	2.4	2.6
I got them from my brother or sister	0.4	1.3	0.8	0.6	0.8
I got them from home with my parents' permission	0.2	0.7	1.5	1.0	0.8
I got them from home without my par- ents' permission	1.0	2.0	1.2	0.5	1.2
I got them from another relative	0.5	1.4	1.5	1.4	1.2
A stranger bought them for me	0.1	0.5	0.5	0.3	0.4
I took them from a store or shop	0.2	0.1	0.0	0.5	0.2
Other	2.3	3.1	3.3	6.1	3.5
N of Valid	1311	1411	1229	886	4837
N of Miss	164	101	79	61	405

Table 166: If you smoked cigarettes (not just a puff or drag) in the past year, how did you usually get them?

Response	6	8	10	12	Total
I did not smoke cigarettes in the past year	94.2	86.5	75.4	68.5	82.5
at my home	1.8	5.1	7.9	9.6	5.7
at someone else's home	1.5	4.7	7.8	6.4	4.9
at an open area like a park, beach, field,	1.2	2.6	5.0	4.8	3.2
back road, woods, or a street corner					
at a sporting event or concert	0.2	0.1	0.6	0.2	0.3
at a restaurant, bar, or a nightclub	0.2	0.0	0.2	0.5	0.2
at an empty building or a construction	0.3	0.1	0.1	0.0	0.1
site					
at a hotel/motel	0.0	0.3	0.1	0.0	0.1
in a car	0.4	0.5	2.6	9.8	2.7
at school	0.2	0.1	0.3	0.2	0.2
N of Valid	1304	1399	1211	866	4780
N of Miss	171	113	97	81	462

Table 167: If you smoked cigarettes (not just a puff or drag) in the past year, where did you usually smoke them?

Table 168: During the past 30 days, how many times did you ride in a car or other vehicle driven by someone who had been drinking alcohol?

Response	6	8	10	12	Total
0 times	80.2	72.9	71.7	75.1	75.0
1 time	8.0	11.0	10.4	9.7	9.8
2 or 3 times	4.7	8.4	11.3	10.2	8.5
4 or 5 times	1.7	3.0	2.0	1.9	2.2
6 or more times	5.4	4.8	4.6	3.1	4
N of Valid	1326	1423	1252	890	4
N of Miss	149	89	56	57	3

Response	6	8	10	12	Total
I did not drive a car in the past 30 days	59.1	59.0	45.6	25.3	49.4
0 times	37.6	36.0	47.7	60.2	43.8
1 time	1.2	2.8	3.3	7.4	3.3
2 or 3 times	0.6	1.1	2.4	5.0	2.0
4 or 5 times	0.4	0.6	0.3	1.0	0.5
6 or more times	1.2	0.6	0.7	1.1	0.9
N of Valid	1304	1410	1240	882	4836
N of Miss	171	102	68	65	406

Table 169: During the past 30 days, how many times did you drive a car or other vehicle when you had been drinking alcohol?

Table 170: How wrong would most adults (over 21) in your neighborhood think it is for kids your age: to use marijuana?

Response	6	8	10	12	Total
Very wrong	91.2	81.0	70.8	63.2	77.9
Wrong	5.3	10.2	14.5	19.7	11.7
A little bit wrong	2.3	5.6	10.0	10.9	6.8
Not wrong at all	1.2	3.2	4.6	6.1	3.6
N of Valid	1308	1423	1248	887	4866
N of Miss	167	89	60	60	37

Table 171: How wrong would most adults (over 21) in your neighborhood think it is for kids your age: to drink alcohol?

Response	6	8	10	12	Total	 	
Very wrong 80).5	61.4	48.9	35.1	58.5		Į
Wrong 10).6	19.2	22.8	25.6	19.0		
A little bit wrong 6	5.1	14.0	19.8	26.6	15.7		
Not wrong at all 2	2.8	5.4	8.5	12.6	6.8		
N of Valid 13	03 1	1420	1247	886	4856		
N of Miss 1	72	92	61	61	386		

6 8 10 Total Response 12 Very wrong 80.4 68.0 54.2 34.9 61.8 Wrong 10.4 15.7 21.3 26.0 17.6 A little bit wrong 16.5 13.4 5.5 10.7 24.7 Not wrong at all 3.6 5.6 7.9 14.3 7.3 N of Valid 1418 1246 1304 887 4855 N of Miss 171 94 62 60 387

Table 172: How wrong would most adults (over 21) in your neighborhood think it is for kids your age: to smoke cigarettes?

Table 173: How much do each of the following statements describe your neighborhood? crime and/or drug selling

Response	6	8	10	12	Total		
NO!	77.3	70.2	60.9	60.2	67.9		
no	12.4	16.6	21.1	22.9	17.8		
yes	7.3	9.6	12.8	12.3	10.3		
YES!	3.1	3.6	5.1	4.6	4.0		
N of Valid	1294	1412	1247	889	4842	 	
N of Miss	181	100	61	58	400		

Table 174: How much do each of the following statements describe your neighborhood? fights

Response	6	8	10	12	Total	
NO!	65.4	59.9	54.2	56.9	59.3	
no	16.8	21.1	26.2	28.0	22.6	
yes	12.1	13.8	14.5	10.9	13.0	
YES!	5.6	5.2	5.1	4.2	5.1	
N of Valid	1294	1408	1246	888	4836	
N of Miss	181	104	62	59	406	

6 8 10 12 Total Response NO! 71.9 67.2 62.9 67.4 67.4 22.8 28.3 23.3 23.0 17.8 no 6.7 6.9 6.1 6.7 6.6 yes YES! 2.7 2.6 3.6 3.1 3.0 N of Valid 1413 1245 887 1290 4835 407 N of Miss 185 99 63 60

Table 175: How much do each of the following statements describe your neighborhood? lots of empty or abandoned buildings

Table 176: How much do each of the following statements describe your neighborhood? lots of graffiti

Response 6	8	10	12	Total	
NO! 80.6	76.9	73.2	74.6	76.5	
no 14.4	18.5	22.2	22.0	19.0	
yes 2.7	3.4	3.5	2.2	3.0	
YES! 2.4	1.2	1.0	1.1	1.5	
N of Valid 1276	1411	1245	889	4821	
N of Miss 199	101	63	58	421	

Table 177: If I had to move, I would miss the neighborhood I now live in.

Response	6	81	0 1	2 Т	Total	
NO! 16.	3 12.	7 15.	1 14	4	14.6	
no 10.	4 15.	7 18.	9 24	2	16.7	
yes 26.	1 29.	9 31.	2 34	9	30.1	
YES! 47.	2 41.	7 34.	8 26	5	38.6	
N of Valid 127	9 141	3 123	8 88	6 4	4816	
N of Miss 19	69	97	0 6	1	426	

Response	6	8	10	12	Total
NO!	34.0	32.7	39.4	42.6	36.6
no	29.4	35.7	34.7	36.5	33.9
yes	20.5	20.7	17.0	15.8	18.8
YES!	16.1	10.9	8.8	5.0	10.6
N of Valid	1269	1398	1226	884	4777
N of Miss	206	114	82	63	465

Table 178: My neighbors notice when I am doing a good job and let me know about it.

Table 179: I like my neighborhood.

Response	6	8	10	12	Total	
NO!	9.9	9.4	10.6	10.5	10.0	
no	8.7	12.9	13.8	13.9	12.2	
yes	32.9	40.6	44.2	52.5	41.7	
YES!	48.6	37.1	31.4	23.0	36.1	
N of Valid	1266	1398	1222	882	4768	
N of Miss	209	114	86	65	474	

Table 180: There are lots of adults in my neighborhood I could talk to about something important.

Response	6	8	10	12	Total	
NO! 24	1.4	24.4	28.4	32.6	26.9	
no 24	1.6	28.6	30.9	31.5	28.6	
yes 25	5.0	25.6	26.1	24.8	25.4	
YES! 25	5.9	21.4	14.6	11.1	19.0	
N of Valid 125	58 1	1394	1225	874	4751	
N of Miss 21	17	118	83	73	491	

Table 181: I'd like to get out of my neighborhood.

Response	5 8	10	12	Total
NO! 52.	3 40.4	33.2	27.6	39.5
no 26.	33.8	36.7	35.6	32.8
yes 10	4 15.8	18.1	22.0	16.1
YES! 10.	3 10.0	12.0	14.8	11.6
N of Valid 126	3 1395	1222	881	4761
N of Miss 21	2 117	86	66	481

Table 182: There are people in my neighborhood who are proud of me when I do something well.

Response	6	8	10	12	Total	
NO!	22.6	19.2	23.8	26.7	22.7	
no	18.8	27.7	29.0	28.2	25.8	
yes	31.1	34.8	34.6	34.6	33.7	
YES!	27.5	18.3	12.6	10.5	17.8	
N of Valid	1258	1395	1219	878	4750	
N of Miss	217	117	89	69	492	

Table 183: There are people in my neighborhood who encourage me to do my best.

Response	6	8	10	12	Total	
NO! 2:	1.2	19.4	22.6	28.1	22.3	
no 17	7.8	23.7	26.3	28.8	23.8	
yes 27	7.9	34.7	35.6	31.3	32.5	
YES! 33	3.1	22.1	15.5	11.7	21.4	
N of Valid 12	266	1394	1226	878	4764	
N of Miss 2	209	118	82	69	478	

Table 184: I feel safe in my neighborhood.

Response	6	8	10	12	Total
NO!	10.4	8.4	7.4	6.7	8.4
no	10.7	11.8	11.6	12.1	11.5
yes	33.4	39.8	46.3	46.8	41.0
YES!	45.5	40.0	34.7	34.5	39.1
N of Valid	1264	1386	1228	879	4757
N of Miss	211	126	80	68	485

Table 185: Which of the following activities for people your age are available in your community? sports teams?

Response	6	8	10	12	Total
No	16.8	14.2	13.2	11.1	14.0
Yes	83.2	85.8	86.8	88.9	86.0
N of Valid	1263	1393	1231	882	4769
N of Miss	212	119	77	65	473

Table 186: Which of the following activities for people your age are available in your community? scouting?

Response	6	8	10	12	Total
No	44.9	49.3	49.6	46.9	47.8
Yes	55.1	50.7	50.4	53.1	52.2
N of Valid	1227	1368	1203	867	4665
N of Miss	248	144	105	80	577

Response	6	8	10	12	Total
No	34.4	37.2	36.5	32.6	35.4
Yes	65.6	62.8	63.5	67.4	64.6
N of Valid	1240	1378	1207	872	4697
N of Miss	235	134	101	75	545

Table 187: Which of the following activities for people your age are available in your community? boys and girls clubs?

Table 188: Which of the following activities for people your age are available in your community? 4-H clubs?

Response	6	8	10	12	Total
No	51.2	44.7	43.7	41.7	45.6
Yes	48.8	55.3	56.3	58.3	54.4
N of Valid	1207	1362	1189	871	4629
N of Miss	268	150	119	76	613

Table 189: Which of the following activities for people your age are available in your community? service clubs?

Response	6	8	10	12	Total
No	53.3	50.4	41.8	37.9	46.6
Yes	46.7	49.6	58.2	62.1	53.4
N of Valid	1196	1350	1183	862	4591
N of Miss	279	162	125	85	651

Response	6	8	10	12	Total	
NO!	15.4	19.2	26.7	29.7	22.1	
no	22.4	38.5	47.7	48.5	38.5	
yes	25.9	24.9	17.7	15.3	21.5	
YES!	36.3	17.5	7.8	6.5	17.9	
N of Valid	1253	1386	1224	876	4739	
N of Miss	222	126	84	71	503	

Table 190: If a kid smoked marijuana in your neighborhood would he or she be caught by the police?

Table 191: If a kid drank some beer, wine or hard liquor (for example, vodka, whiskey, or gin) in your neighborhood would he or she be caught by the police?

Response	6	8	10	12	Total	
NO!	18.1	25.7	33.9	34.2	27.4	
no	28.0	43.7	47.7	50.5	41.8	
yes	26.7	19.1	13.7	11.0	18.2	
YES!	27.3	11.4	4.8	4.2	12.6	
N of Valid	1245	1381	1221	873	4720	
N of Miss	230	131	87	74	522	

Table 192: If a kid carried a handgun in your neighborhood would he or she be caught by the police?

Response	6	8	10	12	Total	
NO!	14.3	18.0	22.5	25.4	19.6	
no	19.1	30.2	38.2	38.7	30.9	
yes	26.1	27.6	23.8	22.4	25.2	
YES!	40.5	24.2	15.5	13.5	24.3	
N of Valid	1237	1370	1223	871	4701	
N of Miss	238	142	85	76	541	

Response	6	8	10	12	Total
Very hard	71.8	41.9	20.6	9.4	38.1
Sort of hard	9.9	15.5	13.2	7.2	11.9
Sort of easy	8.4	19.8	25.3	16.3	17.6
Very easy	10.0	22.8	40.9	67.1	32.4
N of Valid	1226	1372	1224	872	4694
N of Miss	249	140	84	75	548

Table 193: If you wanted to get some cigarettes, how easy would it be for you to get some?

Table 194: If you wanted to get some beer, wine or hard liquor (for example, vodka, whiskey, or gin), how easy would it be for you to get some?

Response	6	8	10	12	Total	
Very hard	69.9	37.3	18.0	8.7	35.4	
Sort of hard	12.9	15.2	13.6	11.8	13.6	
Sort of easy	8.2	21.7	27.6	29.0	21.1	
Very easy	9.0	25.7	40.8	50.4	29.9	
N of Valid	1214	1375	1219	871	4679	
N of Miss	261	137	89	76	563	

Table 195: If you wanted to get a drug like cocaine, LSD, or amphetamines, how easy would it be for you to get some?

Response	6	8	10	12	Total	
Very hard 92	2.8	80.5	60.6	46.8	72.2	
Sort of hard	4.0	10.3	21.6	25.7	14.5	
Sort of easy 2	2.2	5.2	8.7	14.4	7.0	
Very easy 2	1.1	4.0	9.2	13.1	6.3	
N of Valid 12	207	1374	1222	869	4672	
N of Miss 2	268	138	86	78	570	

Response	6	8	10	12	Total
Very hard	72.4	56.6	44.5	36.9	53.9
Sort of hard	11.7	14.2	20.6	22.1	16.7
Sort of easy	8.1	14.7	16.3	17.2	13.9
Very easy	7.7	14.6	18.6	23.8	15.6
N of Valid	1215	1370	1221	868	4674
N of Miss	260	142	87	79	568

Table 196: If you wanted to get a handgun, how easy would it be for you to get one?

Table 197: If you wanted to get some marijuana, how easy would it be for you to get some?

Response	6	8	10	12	Total
Very hard	90.3	66.4	35.5	22.2	56.2
Sort of hard	3.7	9.8	13.3	12.8	9.7
Sort of easy	2.5	9.5	17.5	20.8	11.9
Very easy	3.5	14.3	33.7	44.3	22.2
N of Valid	1202	1369	1221	870	4662
N of Miss	273	143	87	77	580

Table 198: During the past 12 months, have you participated in any alcohol prevention programs or seen any alcohol prevention messages in your school or community? Yes, a school-based program focused on preventing underage drinking and/or drinking and driving.

Response	6	8	10	12	Total
No	63.1	66.7	71.8	73.4	68.2
Yes	36.9	33.3	28.2	26.6	31.8
N of Valid	1475	1512	1308	947	5242
N of Miss	0	0	0	0	0

Table 199: During the past 12 months, have you participated in any alcohol prevention programs or seen any alcohol prevention messages in your school or community? Yes, a community-based program focused on preventing underage drinking and/or drinking and driving (for example, through your church or temple or through youth groups like Boys and Girls Club or 4-H).

Response	6	8	10	12	Total
No	90.5	91.3	94.4	93.7	92.3
Yes	9.5	8.7	5.6	6.3	7.7
N of Valid	1475	1512	1308	947	5242
N of Miss	0	0	0	0	0

Table 200: During the past 12 months, have you participated in any alcohol prevention programs or seen any alcohol prevention messages in your school or community? Yes, a media campaign addressing underage drinking and/or drinking and driving (for example, newspaper ads, posters, pamphlets, radio, TV).

Response	6	8	10	12	Total
No	90.6	87.5	88.3	88.6	88.8
Yes	9.4	12.5	11.7	11.4	11.2
N of Valid	1475	1512	1308	947	5242
N of Miss	0	0	0	0	

Table 201: During the past 12 months, have you participated in any alcohol prevention programs or seen any alcohol prevention messages in your school or community? No

Response	6	8	10	12	Total	
No	62.8	53.3	45.4	44.1	52.4	
Yes	37.2	46.7	54.6	55.9	47.6	
N of Valid	1475	1512	1308	947	5242	
N of Miss	0	0	0	0	0	

Table 202: How wrong do your parents feel it would be for YOU to: drink beer, wine or hard liquor (for example, vodka, whiskey or gin) regularly?

Response	6	8	10	12	Total		
Very wrong	88.7	75.6	59.5	48.0	69.7		
Wrong	7.4	14.1	22.6	26.0	16.8		
A little bit wrong	3.1	7.1	13.6	19.8	10.1		
Not wrong at all	0.8	3.3	4.2	6.2	3.4		
N of Valid	1228	1372	1225	873	4698		
N of Miss	247	140	83	74	544		

Table 203: How wrong do your parents feel it would be for YOU to: smoke cigarettes?

Response	6	8	10	12	Total	
Very wrong	92.0	84.3	74.7	57.1	78.8	
Wrong	5.4	10.5	16.7	25.9	13.6	
A little bit wrong	2.0	3.2	5.2	10.5	4.8	
Not wrong at all	0.7	2.0	3.4	6.4	2.8	
N of Valid	1230	1367	1223	875	4695	
N of Miss	245	145	85	72	547	

Table 204: How wrong do your parents feel it would be for YOU to: smoke marijuana?

Response	6	8	10	12	Total
Very wrong	97.1	91.2	84.0	78.2	88.4
Wrong	1.7	4.4	8.4	12.6	6.3
A little bit wrong	0.6	2.1	4.8	5.8	3.1
Not wrong at all	0.6	2.3	2.9	3.3	2.2
N of Valid	1216	1359	1217	873	4665
N of Miss	259	153	91	74	577

Response	6	8	10	12	Total
Very wrong	87.4	82.6	80.8	80.7	83.0
Wrong	9.6	12.9	14.2	15.3	12.8
A little bit wrong	2.4	3.0	3.5	3.0	3.0
Not wrong at all	0.6	1.5	1.5	1.0	1.2
N of Valid	1223	1367	1217	875	4682
N of Miss	252	145	91	72	560

Table 205: How wrong do your parents feel it would be for YOU to: steal something worth more than \$5?

Table 206: How wrong do your parents feel it would be for YOU to: draw graffiti, write things, or draw pictures on buildings or other property (without the owner's permission)?

Response	6	8	10	12	Total
Very wrong 90	0.3	83.1	76.6	74.7	81.7
Wrong 5	5.8	10.9	14.5	17.4	11.7
A little bit wrong	2.4	3.4	6.6	5.7	4.4
Not wrong at all	1.6	2.6	2.4	2.2	2.2
N of Valid 12	223	1368	1224	873	4688
N of Miss 2	252	144	84	74	554

Table 207: How wrong do your parents feel it would be for YOU to: pick a fight with someone?

Response	6	8	10	12	Total	
Very wrong	70.6	56.8	50.9	49.0	57.4	
Wrong	18.0	25.1	26.9	32.4	25.1	
A little bit wrong	8.4	13.7	17.0	14.3	13.3	
Not wrong at all	3.0	4.4	5.2	4.3	4.2	
N of Valid	1223	1368	1221	876	4688	
N of Miss	252	144	87	71	554	

Table 208: During the past 12 months, have you talked with at least one of your parents about the dangers of underage drinking and/or drinking and driving? By parents, we mean either your biological parents, adoptive parents, stepparents, or adult guardians - whether or not they live with you.

Response	6	8	10	12	Total	
No	48.9	58.0	54.6	58.1	54.8	
Yes	51.1	42.0	45.4	41.9	45.2	
N of Valid	1183	1328	1205	859	4575	
N of Miss	292	184	103	88	667	

Table 209: Have any of your brothers or sisters ever: drunk beer, wine or hard liquor (for example, vodka, whiskey or gin)?

Response	6	8	10	12	Total
No	72.6	53.4	39.7	31.1	50.7
Yes	22.1	41.4	54.6	63.3	43.9
I don't have any brothers or sisters	5.3	5.2	5.7	5.6	5.4
N of Valid	1225	1350	1225	872	4672
N of Miss	250	162	83	75	570

Table 210: Have any of your brothers or sisters ever: smoked marijuana?

Response	6	8	10	12	Total
No	89.4	76.5	64.0	57.4	73.0
Yes	5.2	18.4	30.2	37.2	21.5
I don't have any brothers or sisters	5.5	5.1	5.8	5.4	5.4
N of Valid	1223	1351	1220	870	4664
N of Miss	252	161	88	77	578

Table 211: Have any	of your bro	thers or sisters	ever: smoked	cigarettes?
---------------------	-------------	------------------	--------------	-------------

Response	6	8	10	12	Total
No	79.1	63.6	53.8	46.8	61.9
Yes	15.4	31.1	40.2	47.8	32.5
I don't have any brothers or sisters	5.5	5.3	6.0	5.4	5.5
N of Valid	1208	1348	1218	866	4640
N of Miss	267	164	90	81	602

Table 212: Have any of your brothers or sisters ever: taken a handgun to school?

Response	6	8	10	12	Total
No	94.0	93.4	92.4	92.9	93.2
Yes	0.7	1.5	1.8	1.6	1.4
I don't have any brothers or sisters	5.4	5.1	5.8	5.5	5.4
N of Valid	1212	1350	1218	868	4648
N of Miss	263	162	90	79	594

Table 213: Have any of your brothers or sisters ever: been suspended or expelled from school?

Response	6	8	10	12	Total	
No	76.1	68.1	64.2	66.4	68.9	
Yes	18.4	26.9	29.7	28.1	25.7	
I don't have any brothers or sisters	5.5	5.0	6.1	5.4	5.5	
N of Valid	1209	1348	1222	867	4646	
N of Miss	266	164	86	80	596	

Table 214: The rules in my family are clear.

Response	6	8	10	12	Total		
NO!	3.7	4.0	4.3	3.9	4.0		
no	5.7	10.6	10.9	10.5	9.4		
yes 3	3.0	38.8	45.9	43.7	40.1		
YES! 5	7.5	46.6	38.9	41.9	46.6		
N of Valid 12	208	1351	1223	875	4657		
N of Miss 2	267	161	85	72	585		

Table 215: People in my family often insult or yell at each other.

Response	6	8	10	12	Total	
NO! 35	5.2	22.4	18.3	19.9	24.2	
no 32	2.5	40.6	40.4	45.5	39.4	
yes 20).1	24.5	26.6	23.6	23.7	
YES! 12	2.1	12.6	14.7	11.0	12.7	
N of Valid 12	03	1345	1219	873	4640	
N of Miss 2	72	167	89	74	602	

Table 216: When I am not at home, one of my parents knows where I am and who I am with.

Response	6	8	10	12	Total		
NO!	5.0	4.3	2.5	3.4	3.8		
no	3.7	5.5	8.1	13.0	7.1		
yes	22.4	37.4	44.0	44.3	36.5		
YES!	69.0	52.8	45.5	39.3	52.6		
N of Valid	1203	1345	1217	870	4635		
N of Miss	272	167	91	77	607		

Table 217: We argue about the same things in my family over and over.

Response	6	8	10	12	Total
NO!	37.4	20.3	13.6	13.1	21.6
no	28.1	37.5	36.1	38.4	34.9
yes	21.9	27.1	33.4	33.0	28.5
YES!	12.6	15.1	16.9	15.5	15.0
N of Valid	1197	1348	1222	870	4637
N of Miss	278	164	86	77	605

Table 218: If you drank some beer or wine or liquor (for example, vodka, whiskey, or gin) without your parents' permission, would you be caught by your parents?

Response	6	8	10	12	Total	
NO!	11.3	13.6	19.0	23.9	16.4	
no	7.9	25.4	41.0	44.8	28.7	
yes	15.9	24.3	20.2	17.8	19.8	
YES!	64.9	36.7	19.8	13.5	35.1	
N of Valid	1199	1359	1220	883	4661	
N of Miss	276	153	88	64	581	

Table 219: My family has clear rules about alcohol and drug use.

Response	6	8	10	12	Total
NO!	5.5	5.2	5.4	4.2	5.2
no	5.3	10.4	13.4	15.6	10.8
yes	15.7	28.2	34.1	37.8	28.3
YES!	73.6	56.2	47.0	42.5	55.7
N of Valid	1199	1357	1216	881	4653
N of Miss	276	155	92	66	589

Response	6	8	10	12	Total	
NO!	8.9	8.2	7.7	13.8	9.3	
no	3.8	9.6	16.8	23.4	12.6	
yes	14.1	25.0	26.6	27.7	23.1	
YES!	73.2	57.2	48.9	35.1	54.9	
N of Valid	1184	1354	1220	877	4635	
N of Miss	291	158	88	70	607	

Table 220: If you carried a handgun without your parents' permission, would you be caught by your parents?

Table 221: If you skipped school would you be caught by your parents?

Response	6	8	10	12	Total	
NO!	7.1	8.4	8.1	13.8	9.0	
no	6.5	11.8	22.2	31.7	17.0	
yes	15.9	26.5	30.5	26.8	24.9	
YES!	70.6	53.2	39.1	27.7	49.1	
N of Valid	1192	1351	1219	880	4642	
N of Miss	283	161	89	67	600	

Table 222: Do you feel very close to your mother?

Response	6	8	10	12	Total
NO!	6.4	9.0	10.3	8.6	8.6
no	5.9	10.3	13.1	14.7	10.8
yes 1	18.2	25.9	31.6	34.0	27.0
YES! 6	69.4	54.8	45.1	42.8	53.7
N of Valid 1	.184	1346	1216	877	4623
N of Miss	291	166	92	70	619

Table 223: Do you share your thoughts and feelings with your mother?

Response	6	8	10	12	Total	
NO! 12	.1 1	13.2	15.5	12.0	13.3	
no 14	.7 2	23.1	24.2	26.9	22.0	
yes 24	.5 2	28.9	31.0	32.5	29.0	
YES! 48	.6 3	34.8	29.3	28.5	35.7	
N of Valid 118	37 13	344	1218	876	4625	
N of Miss 28	8 3	168	90	71	617	

Table 224: My parents ask me what I think before most family decisions affecting me are made.

Response	6	8	10	12	Total	
NO!	11.8	15.4	15.2	13.5	14.1	
no	16.5	22.2	25.9	25.8	22.4	
yes	29.2	35.8	37.5	40.8	35.5	
YES!	42.5	26.6	21.5	20.0	28.0	
N of Valid	1161	1343	1214	876	4594	
N of Miss	314	169	94	71	648	

Table 225: Do you share your thoughts and feelings with your father?

Response	6	8	10	12	Total
NO!	22.2	26.5	26.0	24.6	24.9
no	18.7	25.1	27.3	30.7	25.1
yes	26.9	25.9	28.3	27.4	27.0
YES!	32.2	22.5	18.4	17.4	22.9
N of Valid	1175	1341	1207	870	4593
N of Miss	300	171	101	77	649

Table 226: Do you enjoy spending time with your mother?

Response	6	8	10	12	Total
NO!	4.7	6.5	8.0	8.0	6.7
no	4.4	7.8	9.5	9.9	7.8
yes	23.8	36.3	42.3	44.8	36.3
YES!	67.1	49.4	40.2	37.3	49.2
N of Valid	1181	1339	1213	875	4608
N of Miss	294	173	95	72	634

Table 227: Do you enjoy spending time with your father?

Response 6	8	10	12	Total	
NO! 10.2	14.9	15.2	15.9	14.0	
no 4.3	9.8	10.5	12.3	9.1	
yes 22.7	33.2	37.0	40.7	33.0	
YES! 62.7	42.1	37.3	31.1	44.0	
N of Valid 1161	1331	1201	870	4563	
N of Miss 314	181	107	77	679	

Table 228: If I had a personal problem, I could ask my mom or dad for help.

Response	6	8	10	12	Total	
NO!	7.0	9.9	11.2	10.1	9.5	
no	7.6	11.2	14.0	13.3	11.4	
yes	21.6	33.9	36.4	37.8	32.2	
YES!	63.8	45.0	38.5	38.7	46.9	
N of Valid	1172	1340	1210	878	4600	
N of Miss	303	172	98	69	642	

Table 229: Do you feel very close to your father?

Response 6	8	10	12	Total	
NO! 12.2	19.0	20.5	19.4	17.7	
no 9.0	15.0	18.5	20.7	15.5	
yes 22.2	27.1	27.6	30.3	26.6	
YES! 56.6	38.9	33.4	29.6	40.2	
N of Valid 1161	1327	1201	869	4558	
N of Miss 314	185	107	78	684	

Table 230: My parents give me lots of chances to do fun things with them.

Response	6	8	10	12	Total	
NO!	5.8	8.5	11.2	11.6	9.1	
no	11.8	18.2	23.8	28.1	19.9	
yes	24.7	37.6	36.8	37.2	34.0	
YES!	57.7	35.7	28.2	23.1	36.9	
N of Valid	1169	1334	1209	876	4588	
N of Miss	306	178	99	71	654	

Table 231: My parents ask if I've gotten my homework done.

Response	6	8	10	12	Total	
NO!	3.9	5.7	7.9	12.5	7.1	
no	3.5	10.4	15.1	22.4	12.2	
yes	19.2	31.8	36.3	36.5	30.7	
YES!	73.4	52.1	40.7	28.6	50.0	
N of Valid	1172	1336	1209	879	4596	
N of Miss	303	176	99	68	646	

Table 232: People in my family have serious arguments.

Response	6	8	10	12	Total		
NO! 36	.6 2	25.2	17.3	19.0	24.8		
no 32	.4 4	43.3	43.8	46.6	41.3		
yes 15	.9 1	16.8	23.7	23.7	19.7		
YES! 15	.2 1	14.7	15.2	10.6	14.2		
N of Valid 114	6 1	1326	1201	877	4550		
N of Miss 32	29	186	107	70	692		

Table 233: Would your parents know if you did not come home on time?

Response	6	8	10	12	Total		
NO!	4.2	5.5	4.6	7.2	5.2		
no	6.1	10.9	12.1	16.7	11.1		
yes	22.8	34.5	39.5	39.6	33.8		
YES!	67.0	49.1	43.8	36.5	49.8		
N of Valid	1156	1325	1204	876	4561		
N of Miss	319	187	104	71	681		

Table 234: It is important to be honest with your parents, even if they become upset or you get punished.

Response 6	8	10	12	Total	
NO! 3.5	5.4	5.9	6.3	5.2	
no 4.1	8.6	12.3	13.1	9.3	
yes 19.8	34.6	40.6	41.7	33.8	
YES! 72.6	51.3	41.2	38.9	51.7	
N of Valid 1158	1323	1206	873	4560	
N of Miss 317	189	102	74	682	

Response	6	8	10	12	Total	
Never or Almost Never	6.8	7.2	8.9	9.0	7.9	
Sometimes	16.8	23.8	30.2	33.0	25.4	
Often	27.4	33.6	31.9	32.0	31.3	
All the time	49.0	35.4	29.1	25.9	35.4	
N of Valid	1170	1326	1207	875	4578	
N of Miss	305	186	101	72	664	

Table 235: My parents notice when I am doing a good job and let me know about it.

Table 236: How often do your parents tell you they're proud of you for something you've done?

Response	6	8	10	12	Total	
Never or Almost Never	5.8	9.0	10.2	9.8	8.7	
Sometimes	17.1	20.9	28.4	30.8	23.8	
Often	29.0	34.2	35.5	32.0	32.8	
All the time	48.0	35.9	25.9	27.3	34.7	
N of Valid	1167	1326	1206	874	4573	
N of Miss	308	186	102	73	669	

Table 237: How many brothers and sisters, including stepbrothers and stepsisters, do you have that are younger than you?

Response	6	8	10	12	Total
0	34.4	32.2	32.2	33.0	32.9
1	28.6	30.3	28.9	29.7	29.4
2	18.4	16.4	17.1	16.7	17.2
3	6.3	8.6	9.6	8.5	8.3
4	6.1	5.4	4.8	5.7	5.5
5	2.6	3.2	3.6	2.9	3.1
6 or more	3.6	3.9	3.7	3.5	3.7
N of Valid	1171	1325	1204	874	4574
N of Miss	304	187	104	73	668

Response	6	8	10	12	Total	
0	32.8	31.0	33.8	31.1	32.2	
1	26.4	29.2	26.6	29.4	27.8	
2	17.7	15.0	17.8	16.3	16.7	
3	10.1	10.2	8.5	10.2	9.7	
4	4.9	5.0	5.0	5.9	5.2	
5	3.1	3.9	3.0	2.7	3.2	
6 or more	4.9	5.6	5.2	4.3	5.1	
N of Valid	1176	1328	1209	875	4588	
N of Miss	299	184	99	72	654	

Table 238: How many brothers and sisters, including stepbrothers and stepsisters, do you have that are older than you?

Table 239: Have you changed homes in the past year (the last 12 months)?

Response	6	8	10	12	Total
No	69.1	70.8	70.9	77.0	71.6
Yes	30.9	29.2	29.1	23.0	28
N of Valid	1168	1327	1206	870	4
N of Miss	307	185	102	77	

Table 240: How many times have you changed homes since kindergarten?

Response	6	8	10	12	Total
Never 3	1.3	28.8	22.5	24.5	26.9
1 or 2 times 3	2.4	30.4	30.9	30.2	31.0
3 or 4 times 2	0.5	18.8	21.2	20.7	20.2
5 or 6 times	8.4	10.9	11.6	10.8	10.4
7 or more times	7.4	11.1	13.8	13.9	11.4
N of Valid 11	155	1319	1200	871	4545
N of Miss 3	320	193	108	76	697

Table 241: Have you changed schools (including changing from elementary to middle and middle to high school) in the past year?

Response	6	8	10	12	Total
No	52.0	59.2	67.0	80.1	63.4
Yes	48.0	40.8	33.0	19.9	36.6
N of Valid	1154	1310	1197	869	4530
N of Miss	321	202	111	78	712

Table 242: How many times have you changed schools since kindergarten (including changing from elementary to middle and middle to high school)?

Response	6	8	10	12	Total	
Never 31	7 25	.0	26.3	29.0	27.8	
1 or 2 times 32.	6 29	.2	24.0	23.3	27.6	
3 or 4 times 24.	4 26	.3	24.6	22.7	24.7	
5 or 6 times 7.	1 11	.8	13.9	13.8	11.5	
7 or more times 4.	2 7	.6	11.1	11.1	8.3	
N of Valid 116	5 13	14	1202	871	4552	
N of Miss 31	0 19	98	106	76	690	

Table 243: Has anyone in your family ever had severe alcohol or drug problems?

Response	6	8	10	12	Total
No	70.9	60.4	50.5	49.5	58.4
Yes	29.1	39.6	49.5	50.5	41.6
N of Valid	1145	1300	1192	866	4503
N of Miss	330	212	116	81	739

Response	6	8	10	12	Total	
0	74.9	60.5	43.1	41.5	55.9	
1	10.3	14.3	16.7	14.4	13.9	
2	6.6	9.4	13.9	12.6	10.5	
3-4	3.6	5.6	10.4	8.9	7.0	
5+	4.5	10.3	16.0	22.6	12.7	
N of Valid	1160	1310	1198	870	4538	
N of Miss	315	202	110	77	704	

Table 244: About how many adults (over 21) have you known personally who in the past year have: used marijuana, crack, cocaine, or other drugs?

Table 245: About how many adults (over 21) have you known personally who in the past year have: sold or dealt drugs?

Response	6	8	10	12	Total		
0	85.0	73.1	62.9	56.6	70.3		
1	7.3	11.1	13.4	13.6	11.2		
2	3.6	5.6	9.4	11.6	7.3		
3-4	1.3	3.9	6.0	6.7	4.3		
5+	2.8	6.3	8.3	11.4	6.9		
N of Valid	1147	1310	1198	867	4522		
N of Miss	328	202	110	80	720		

Table 246: About how many adults (over 21) have you known personally who in the past year have: done other things that could get them in trouble with the police, like stealing, selling stolen goods, mugging or assaulting others, etc.?

Response	6	8	10	12	Total
0	80.8	69.3	56.8	55.9	66.3
1	9.6	11.6	16.3	14.2	12.9
2	4.2	7.0	8.8	11.3	7.6
3-4	2.4	4.5	7.3	5.1	4.8
5+	3.0	7.6	10.8	13.6	8.4
N of Valid	1151	1309	1199	868	4527
N of Miss	324	203	109	79	715

Response	6	8	10	12	Total	
0	59.0	41.1	23.2	23.5	37.5	
1	18.4	19.1	18.1	13.5	17.6	
2	8.7	10.4	12.5	11.1	10.6	
3-4	4.1	8.6	13.9	11.3	9.4	
5+	9.8	20.9	32.3	40.5	24.9	
N of Valid	1148	1314	1196	871	4529	
N of Miss	327	198	112	76	713	

Table 247: About how many adults (over 21) have you known personally who in the past year have: gotten drunk or high?

Table 248: How honest were you in filling out this survey?

Response	6	8	10	12	Total	
I was very honest	86.6	81.3	80.1	82.7	82.6	
I was honest pretty much of the time	11.5	16.3	16.6	13.8	14.7	
I was honest some of the time	1.2	2.0	2.7	2.8	2.1	
I was honest once in a while	0.8	0.4	0.6	0.7	0.6	
I was not honest at all	0.0	0.0	0.0	0.0	0.0	
N of Valid	1169	1316	1204	880	4569	
N of Miss	306	196	104	67	673	