

Arkansas Prevention Needs Assessment Student Survey

Ashley County Tables

Arkansas Department of Human Services Division of Behavioral Health Services Prevention Services

Conducted by International Survey Associates dba Pride Surveys

.

Contents

1 INTRODUCTION

2 PERCENTAGE TABLES

10	
15	

List of Tables

1	Sex	
2	Age	
3 4	Are you Hispanic or Latino?	
	What is your race? Black or African American	
5	What is your race? Asian	
6 7	What is your race? American Indian	. 17 . 17
7 8	What is your race? Alaska Native	
	What is your race? White	
9	What is your race? Native Hawaiian or Other Pacific Islander	
10	What is your race? Other	. 18
11	What is the highest level of schooling completed by your mother or	. 19
12	father?	. 19
12		10
10	people live there with you? Mother	. 19
13	Think of where you live most of the time. Which of the following	. 19
14	people live there with you? Stepmother	. 19
14	Think of where you live most of the time. Which of the following	20
15	people live there with you? Foster Mother	. 20
15	Think of where you live most of the time. Which of the following	. 20
16	people live there with you? Grandmother	. 20
10	Think of where you live most of the time. Which of the following	. 20
17	people live there with you? Aunt	. 20
17	people live there with you? Father	. 20
18	Think of where you live most of the time. Which of the following	. 20
10	people live there with you? Stepfather	. 21
19	Think of where you live most of the time. Which of the following	. 21
19		01
20	people live there with you? Foster Father	. 21
20	Think of where you live most of the time. Which of the following people live there with you? Grandfather	. 21
21	Think of where you live most of the time. Which of the following	. 21
21	people live there with you? Uncle	. 21
22	Think of where you live most of the time. Which of the following	. 21
22	people live there with you? Other Adults	. 22
23	Think of where you live most of the time. Which of the following	. 22
23	people live there with you? Brother(s)	. 22
24	Think of where you live most of the time. Which of the following	. 22
24	people live there with you? Stepbrother(s)	. 22
25	Think of where you live most of the time. Which of the following	. 22
20	people live there with you? Sister(s)	. 22
26	Think of where you live most of the time. Which of the following	. 22
20	people live there with you? Stepsister(s)	. 23
		. 23

27	Think of where you live most of the time. Which of the following people live there with you? Other Children	. 23
28	In my school, students have lots of chances to help decide things like class activities and rules.	. 23
20		
29	Teachers ask me to work on special classroom projects.	. 23
30	My teacher(s) notices when I am doing a good job and lets me know	~ ^ ^
	about it	. 24
31	There are lots of chances for students in my school to get involved	
	in sports, clubs, and other school activities outside of class	. 24
32	There are lots of chances for students in my school to talk with a	
	teacher one-on-one.	
33	I feel safe at my school.	
34	The school lets my parents know when I have done something well.	25
35	My teachers praise me when I work hard in school.	. 25
36	Are your school grades better than the grades of most students in	
	your class?	. 26
37	I have lots of chances to be part of class discussions or activities.	. 26
38	Now thinking back over the past year in school, how often did you:	
	enjoy being in school?	. 26
39	Now thinking back over the past year in school, how often did you:	
	hate being in school?	. 27
40	Now thinking back over the past year in school, how often did you:	
10	try to do your best work in school?	. 27
41	How often do you feel that the school work you are assigned is	. 21
71	meaningful and important?	. 27
42	Putting them all together, what were your grades like last year?	
42 43	How important do you think the things you are learning in school	. 20
45		. 28
	are going to be for your later life?	
44	How interesting are most of your courses to you?	. 28
45	During the LAST FOUR WEEKS how many whole days of school	~~
	have you missed because you skipped or 'cut'?	. 29
46	What are the chances you would be seen as cool if you: smoked	
	cigarettes?	. 29
47	What are the chances you would be seen as cool if you: worked hard	
	at school?	. 29
48	What are the chances you would be seen as cool if you: began	
	drinking alcoholic beverages regularly, that is, at least once or twice	
	a month?	. 30
49	What are the chances you would be seen as cool if you: defended	
	someone who was being verbally abused at school?	. 30
50	What are the chances you would be seen as cool if you: smoked	
	marijuana?	. 30
51	What are the chances you would be seen as cool if you: carried a	
	handgun?	. 31

52	Think of your four best friends (the friends you feel closest to). In the past year (12 months), how many of your best friends have:	
53	participated in clubs, organizations or activities at school? Think of your four best friends (the friends you feel closest to). In	31
	the past year (12 months), how many of your best friends have: smoked cigarettes?	31
54	Think of your four best friends (the friends you feel closest to). In the past year (12 months), how many of your best friends have: tried beer, wine or hard liquor (for example, vodka, whiskey, or gin)	
	when their parents didn't know about it?	32
55	Think of your four best friends (the friends you feel closest to). In the past year (12 months), how many of your best friends have:	20
56	made a commitment to stay drug-free?	32
57	used marijuana?	32
51	the past year (12 months), how many of your best friends have: used prescription drugs or non-prescription drugs for the purposes	
58	of getting high?	33
50	the past year (12 months), how many of your best friends have: used synthetic marijuana (K2, spice) or bath salts?	33
59	Think of your four best friends (the friends you feel closest to). In the past year (12 months), how many of your best friends have:	22
60	used LSD, cocaine, amphetamines, or other illegal drugs? Think of your four best friends (the friends you feel closest to). In the past year (12 months), how many of your best friends have:	33
61	tried to do well in school?	34
	the past year (12 months), how many of your best friends have: been suspended from school?	34
62	Think of your four best friends (the friends you feel closest to). In the past year (12 months), how many of your best friends have:	
63	liked school?	34
64	the past year (12 months), how many of your best friends have: carried a handgun?	35
64	the past year (12 months), how many of your best friends have: sold illegal drugs?	35
65	Think of your four best friends (the friends you feel closest to). In the past year (12 months), how many of your best friends have:	55
	regularly attended religious services?	35

66	Think of your four best friends (the friends you feel closest to). In the past year (12 months), how many of your best friends have:	
	stolen or tried to steal a motor vehicle such as a car or motorcycle?	36
67	Think of your four best friends (the friends you feel closest to). In	00
	the past year (12 months), how many of your best friends have:	
	been arrested?	36
68	Think of your four best friends (the friends you feel closest to). In	
	the past year (12 months), how many of your best friends have:	
	dropped out of school?	36
69	Think of your four best friends (the friends you feel closest to). In	
	the past year (12 months), how many of your best friends have:	
	been members of a gang?	37
70	How old were you when you first: smoked marijuana?	37
71	How old were you when you first: smoked a cigarette, even just a	
	puff?	38
72	How old were you when you first: had more than a sip or two of	
	beer, wine or hard liquor (for example, vodka, whiskey, or gin)?	38
73	How old were you when you first: began drinking alcoholic beverages	
	regularly, that is, at least once or twice a month?	39
74	How old were you when you first: used Daztrex?	39
75	How old were you when you first: got suspended from school?	40
76	How old were you when you first: got arrested?	40
77	How old were you when you first: carried a handgun?	41
78	How old were you when you first: attacked someone with the idea	
	of seriously hurting them?	41
79	How old were you when you first: belonged to a gang?	42
80	How wrong do you think it is for someone your age to: take a	
~ 1	handgun to school?	42
81	How wrong do you think it is for someone your age to: steal anything	40
00	worth more than \$5?	42
82	How wrong do you think it is for someone your age to: pick a fight	10
02	with someone?	43
83	How wrong do you think it is for someone your age to: attack someone with the idea of seriously hurting them?	43
84	How wrong do you think it is for someone your age to: stay away	43
04	from school all day when their parents think they are at school?	43
85	How wrong do you think it is for someone your age to: drink beer,	45
05	wine or hard liquor (for example, vodka, whiskey, or gin) regularly?	44
86	How wrong do you think it is for someone your age to: smoke	
00	cigarettes?	44
87	How wrong do you think it is for someone your age to: smoke	r-7
<u>.</u>	marijuana?	44
88	How wrong do you think it is for someone your age to: use pre-	• •
	scription drugs or non-prescription drugs for the purpose of getting	
	high?	45

89	How wrong do you think it is for someone your age to: use synthetic	
90	marijuana (K2, spice) or bath salts?	45
50	cocaine, amphetamines or another illegal drug?	45
91	At school during the past 12 months, did you receive help from the	
00	resource teacher, speech therapist or other special education teacher?	46
92	How many times in the past year (12 months) have you: been suspended from school?	46
93	How many times in the past year (12 months) have you: carried a	10
	handgun?	46
94	How many times in the past year (12 months) have you: sold illegal drugs?	47
95	How many times in the past year (12 months) have you: stolen or	47
	tried to steal a motor vehicle such as a car or motorcycle?	47
96	How many times in the past year (12 months) have you: participated	
	in clubs, organizations or activities at school?	48
97		48
98	How many times in the past year (12 months) have you: attacked	
~~	someone with the idea of seriously hurting them?	49
99	How many times in the past year (12 months) have you: been drunk	40
100	or high at school?	49
100	How many times in the past year (12 months) have you: taken a	FO
101	handgun to school?	50
101	Juvenile Court?	50
102	Have you ever belonged to a gang?	50 50
102	If you have ever belonged to a gang, did that gang have a name?	50 51
103	You are at a party at someone's house, and one of your friends offers	51
104	you a drink containing alcohol. What would you say or do?	51
105	How often do you attend religious services or activities?	51
106	I think sometimes it's okay to cheat at school.	52
107	It is important to think before you act.	52
108	Sometimes I think that life is not worth it.	52
109	At times I think I am no good at all.	53
110	All in all, I am inclined to think that I am a failure.	53
111	In the past year, have you felt depressed or sad MOST days, even	
	if you felt okay sometimes?	53
112	It is all right to beat up people if they start the fight.	54
113	I think it is okay to take something without asking if you can get	
	away with it.	54
114	Where do you get the most information about living a drug and	
	alcohol free life? Parents/guardians	54
115	Where do you get the most information about living a drug and	
	alcohol free life? Friends	55

116	Where do you get the most information about living a drug and alcohol free life? Family members	55
117	Where do you get the most information about living a drug and alcohol free life? School	55
118	Where do you get the most information about living a drug and	
119	alcohol free life? Internet	56
100	alcohol free life? TV	56
120	Where do you get the most information about living a drug and alcohol free life? Social media	56
121	How much do you think people risk harming themselves (physically or in other ways) if they: smoked one or more packs of cigarettes	
122	per day?	57
	or in other ways) if they: try marijuana once or twice?	57
123	How much do you think people risk harming themselves (physically or in other ways) if they: smoke marijuana once or twice a week?	57
124	How much do you think people risk harming themselves (physically or in other ways) if they: take one or two drinks of an alcoholic	
125	beverage (beer, wine, liquor) nearly every day?	58
125	or in other ways) if they: have five or more drinks of an alcoholic	
126	beverage once or twice each weekend?	58
120	or in other ways) if they: use prescription drugs that are not pre-	
127	scribed to them?	58
	or in other ways) if they: use non-prescription drugs to get high?	59
128	Have you ever used smokeless tobacco (chew, snuff, plug, dipping tobacco, or chewing tobacco)?	59
129	How often have you taken smokeless tobacco during the past 30 days?	59
130	Have you ever smoked cigarettes?	60
131	How frequently have you smoked cigarettes during the past 30 days?	60
132	Which statement best describes rules about smoking inside your home?	60
133	Which statement best describes rules about smoking in your family	00
134	cars?	61
134	the dangers of tobacco use?	61
135	During the past 12 months, have you participated in any commu- nity activities to discourage people your age from using cigarettes,	
	chewing tobacco, snuff, dip or cigars?	61
136	Think back over the last two weeks. How many times have you had five or more alcoholic drinks in a row?	62

	During the past 30 days, how many times did you ride in a car or other vehicle driven by someone who had been drinking alcohol or	137
6	using drugs to get high?	
		138
	other vehicle when you had been drinking alcohol or using drugs to	
6	get high?	
		139
6	did you usually get it?	
Ŭ		140
6	did you usually drink it?	140
C		141
6		141
C	of an alcoholic beverage nearly every day?	140
		142
_	wine or hard liquor) to drink in your lifetime - more than just a few	
6	sips?	
		143
6	alcoholic beverage during the past 30 days?	
		144
6	hashish (hash, hash oil) in your lifetime?	
	On how many occasions have you used marijuana (grass, pot) or	145
6	hashish (hash, hash oil) during the past 30 days?	
	On how many occasions have you used LSD or other psychedelics	146
6	in your lifetime?	
		147
6	during the past 30 days?	
		148
6	lifetime?	
-		149
6	past 30 days?	
		150
	of an aerosol spray can, or inhaled other gases or sprays, in order to	100
6	get high in your lifetime?	
U		151
	of an aerosol spray can, or inhaled other gases or sprays, in order to	191
6		
6	get high during the past 30 days?	150
6		152
_	· · · · · · · · · · · · · · · · · · ·	153
6	days?	
_		154
6	lifetime?	
		155
6	the past 30 days?	
		156
6	speed, crank, crystal meth) in your lifetime?	

157	On how many according have used methomshatemines (meth	
157	On how many occasions have you used methamphetamines (meth, speed, crank, crystal meth) in the past 30 days?	69
158	On how many occasions have you used other chemical products	70
159	(bath salts, plant food, etc.) in your lifetime?	70
	(bath salts, plant food, etc.) during the past 30 days?	70
160	On how many occasions have you used heroin or other opiates in your lifetime?	70
161	On how many occasions have you used heroin or other opiates during	10
160	the past 30 days?	71
162	in your lifetime?	71
163	On how many occasions have you used MDMA ('X', 'E', or ecstasy)	
164	during the past 30 days?	71
	Valium, Xanax, Ritalin, Adderall, OxyContin, Darvocet, or sleeping	
165	pills) not prescribed to you in your lifetime?	72
105	Valium, Xanax, Ritalin, Adderall, OxyContin, Darvocet, or sleeping	
100	pills) not prescribed to you during the past 30 days?	72
166	On how many occasions have you taken non-prescription medicines such as diet pills (for example, Dietac, Dexatrim or Prolamine),	
	stay-awake pills (for example No-Doz, Vivarin, or Wake), or cough	
167	or cold medicines (robos, DXM, etc.) to get high in your lifetime? . On how many occasions have you taken non-prescription medicines	73
	such as diet pills (for example, Dietac, Dexatrim or Prolamine),	
	stay-awake pills (for example No-Doz, Vivarin, or Wake), or cough or cold medicines (robos, DXM, etc.) to get high during the past	
	30 days?	73
168	On how many occasions have you been drunk or very high from drinking alcoholic beverages during the past 30 days?	74
169	On how many occasions have you drunk flavored alcoholic bev-	17
	erages, sometimes called 'alcopops' (like Mike's Hard Lemonade,	74
170	Smirnoff Ice, Bacardi Breezers, etc.) in your lifetime? On how many occasions have you drunk flavored alcoholic bev-	74
	erages, sometimes called 'alcopops' (like Mike's Hard Lemonade,	
171	Smirnoff Ice, Bacardi Breezers, etc.) during the past 30 days? If you used prescription drugs or over the counter drugs without a	75
	doctor telling you to use it or for the purpose of getting high, where	
172	did you get these drugs?	75
112	the equivalent, did you smoke a day, on the average?	76
173 174	How wrong do your friends feel it would be for YOU to: drink alcohol? How wrong do your friends feel it would be for YOU to: smoke	76
114	tobacco?	76

175	How wrong do your friends feel it would be for YOU to: smoke marijuana?	77
176	How wrong do your friends feel it would be for YOU to: use pre- scription drugs not prescribed to you	77
177	How wrong would most adults (over 21) in your neighborhood think it is for kids your age: to use marijuana?	77
178	How wrong would most adults (over 21) in your neighborhood think it is for kids your age: to drink alcohol?	78
179	How wrong would most adults (over 21) in your neighborhood think it is for kids your age: to smoke cigarettes?	
180	How much do each of the following statements describe your neigh- borhood? crime and/or drug selling	78
181	How much do each of the following statements describe your neighborhood? fights	79
182	How much do each of the following statements describe your neigh- borhood? lots of empty or abandoned buildings	79
183	How much do each of the following statements describe your neigh- borhood? lots of graffiti	79
184	I feel safe in my neighborhood.	80
185	If a kid smoked marijuana in your neighborhood would he or she be caught by the police?	80
186	If a kid drank some beer, wine or hard liquor (for example, vodka, whiskey, or gin) in your neighborhood would he or she be caught by	80
187	the police?	81
188	If you wanted to get some cigarettes, how easy would it be for you to get some?	81
189	If you wanted to get some beer, wine or hard liquor (for example, vodka, whiskey, or gin), how easy would it be for you to get some? .	81
190	If you wanted to get a drug like cocaine, LSD, or amphetamines, how easy would it be for you to get some?	82
191	If you wanted to get a handgun, how easy would it be for you to get one?	82
192	If you wanted to get some marijuana, how easy would it be for you to get some?	82
193	If you wanted to get prescription drugs for the purpose of getting high, how easy would it be for you to get some?	83
194	If you wanted to get synthetic marijuana such as K2 or chemical products such as bath salts to get high, how easy would it be for	
195	you to get some?	83
	easy would it be for you to get some?	83

196 197	During the past 12 months, have you participated in any alcohol prevention programs or seen any alcohol prevention messages in your school or community? Yes, a school-based program focused on preventing underage drinking and/or drinking and driving During the past 12 months, have you participated in any alcohol prevention programs or seen any alcohol prevention messages in your	. 84	4
198	school or community? Yes, a community-based program focused on preventing underage drinking and/or drinking and driving (for example, through your church or temple or through youth groups like Boys and Girls Club or 4-H)	. 84	1
199	posters, pamphlets, radio, TV)	. 84	1
200	your school or community? No	84	1
201	wine or hard liquor (for example, vodka, whiskey or gin) regularly? . How wrong do your parents feel it would be for YOU to: smoke		5
202	tobacco?	85	5
202	marijuana?	85	5
203	How wrong do your parents feel it would be for YOU to: use pre- scription drugs not prescribed to you?	. 86	5
204	How wrong do your parents feel it would be for YOU to: steal something worth more than \$5?		5
205	How wrong do your parents feel it would be for YOU to: draw	. 00	J
206	graffiti, write things, or draw pictures on buildings or other property (without the owner's permission)?	. 86	5
206	fight with someone?	87	7
207	During the past 12 months, have you talked with at least one of your parents about the dangers of underage drinking and/or drinking and driving? By parents, we mean either your biological parents, adoptive parents, stepparents, or adult guardians - whether or not		
208	they live with you		
208	People in my family often insult or yell at each other		
210	When I am not at home, one of my parents knows where I am and who I am with.	. 88	R
211	We argue about the same things in my family over and over		

212	If you drank some beer or wine or liquor (for example, vodka, whiskey, or gin) without your parents' permission, would you be	
	caught by your parents?	89
213	My family has clear rules about alcohol and drug use	89
214	If you carried a handgun without your parents' permission, would you be caught by your parents?	89
215	If you skipped school would you be caught by your parents?	90
216	My parents ask if I've gotten my homework done.	90
217	People in my family have serious arguments.	90
218	Would your parents know if you did not come home on time?	91
219	Have any of your brothers or sisters ever: drunk beer, wine or hard	
	liquor (for example, vodka, whiskey or gin)?	91
220	Have any of your brothers or sisters ever: smoked marijuana?	91
221	Have any of your brothers or sisters ever: smoked cigarettes?	91
222	Have any of your brothers or sisters ever: taken a handgun to school?	92
223	Have any of your brothers or sisters ever: been suspended or expelled from school?	92
224	Have you changed homes in the past year (the last 12 months)?	92
225	How many times have you changed homes since kindergarten?	92
226	Have you changed schools (including changing from elementary to	
	middle and middle to high school) in the past year?	93
227	How many times have you changed schools since kindergarten (in-	
	cluding changing from elementary to middle and middle to high	
	school)?	93
228	Has anyone in your family ever had severe alcohol or drug problems?	93
229	About how many adults (over 21) have you known personally who	
	in the past year have: used marijuana, crack, cocaine, or other drugs?	94
230	About how many adults (over 21) have you known personally who	
	in the past year have: sold or dealt drugs?	94
231	About how many adults (over 21) have you known personally who	
	in the past year have: done other things that could get them in	
	trouble with the police, like stealing, selling stolen goods, mugging	
	or assaulting others, etc.?	94
232	About how many adults (over 21) have you known personally who	
	in the past year have: gotten drunk or high?	95
233	Have you seen or heard information about underage drinking in the	
	past 12 months from the following sources? Radio	95
234	Have you seen or heard information about underage drinking in the	
	past 12 months from the following sources? TV.	95
235	Have you seen or heard information about underage drinking in the	
	past 12 months from the following sources? Print. This includes	
	information on underage drinking you may have seen in the news-	
	paper, on a billboard, in pamphlets, on stickers, etc	95

236 237	Have you seen or heard information about underage drinking in the past 12 months from the following sources? Website or social me- dia? (Facebook, Myspace, website, etc.)	96
238	information about underage drinking that I saw or heard was con- vincing	96
020	my attention.	96
239	saw or heard. If you have seen or heard more than one ad, please think about your favorite ad when answering these questions. The information about underage drinking that I saw or heard said some-	
240	thing important to me	97
241	to stop or decrease my drinking	97 97

List of Figures

1	Grade Chart														11
2	Gender Chart														12
3	Age Chart														13
4	Ethnic Origin Chart														14

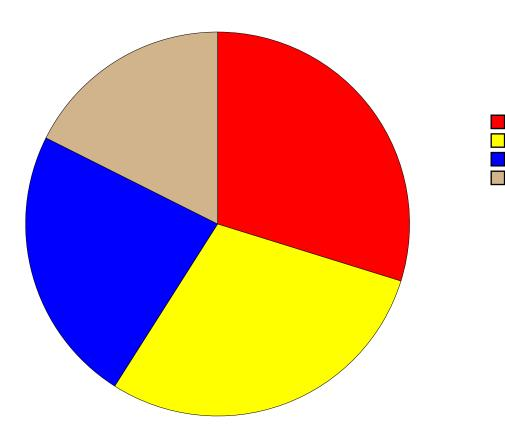
1 INTRODUCTION

This report was generated from data collected on the 2012 Arkansas Prevention Needs Assessment Student Survey. This report contains basic frequency tables of all data collected and graphs on the selected demographic variables of grade, gender, age and ethnic origin. The graph on ethnic origin is represented as a bar chart rather than as a pie chart. This is because students were allowed to mark more than one response for ethnic origin as opposed to being allowed to mark only one response. The bars represent the percent of students who marked each of the ethnic categories.

Questions regarding the information found in this report can be directed to:

Pride Surveys 160 Vanderbilt Court Bowling Green, KY 42103 1-800-279-6361 www.pridesurveys.com

Grade Chart



6th (29.8)
8th (29.2)
10th (23.4)
12th (17.6)

Figure 1: Grade Chart

Gender Chart

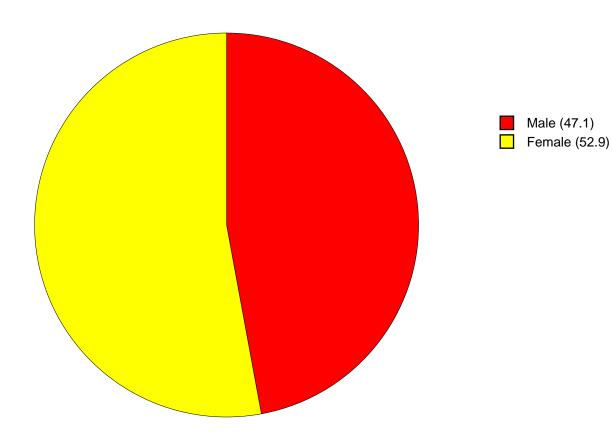


Figure 2: Gender Chart

Age Chart

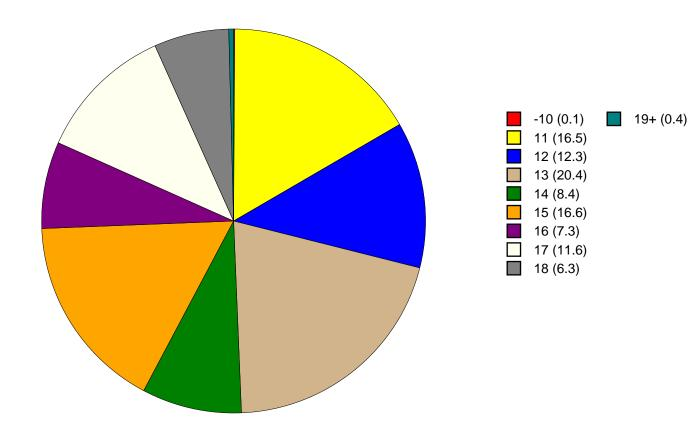


Figure 3: Age Chart

Ethnic Origin Chart

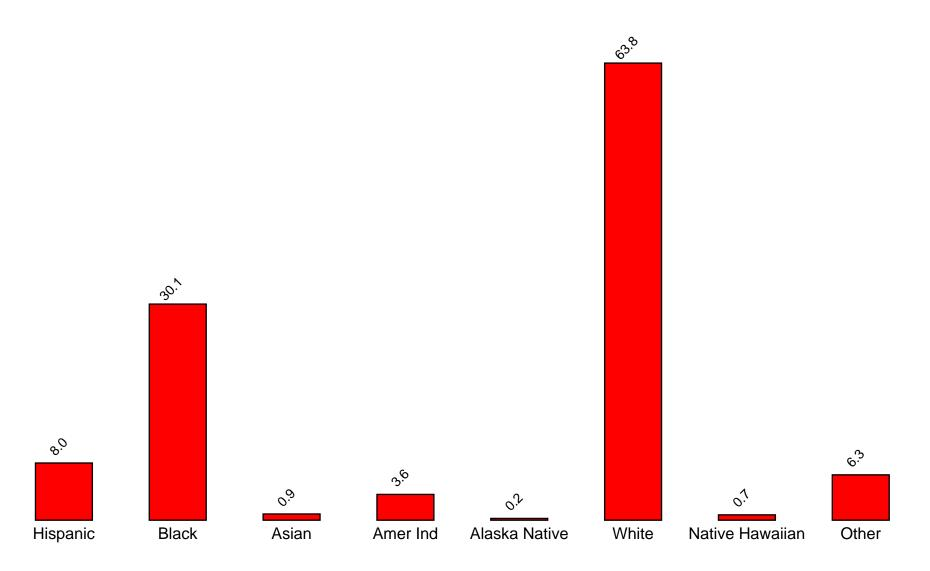


Figure 4: Ethnic Origin Chart

2 PERCENTAGE TABLES

The following tables contain frequency distribution detailing how your students responded to each question on the survey. The tables appear in the same order as the questions on the survey. The tables include breakdowns by grade level as well as overall percentages. The *N* of *Valid* row is a frequency count of the number of valid responses to each question for each grade and overall. The *N* of *Miss* row is a frequency count of the number of invalid(marked more than one response) or missing (i.e. did not respond) responses to each question for each grade and overall.

For the questions that allowed more than one response (i.e. race, live with, etc.) each response becomes a separate table. If a student did not mark the response, that was counted as a NO response, and if they did mark the response, that was counted as a YES response. Since a non response is a valid response for these questions, the N of Miss will always be zero for these questions.

Table 1: Sex

Response	6	8	10	12	Total	
Male	49.0	45.1	46.8	47.5	47.1	
Female	51.0	54.9	53.2	52.5	52.9	
N of Valid	239	235	188	141	803	
N of Miss	1	0	1	1	3	

Table 2: Age

Response	6	8	10	12	Total	
10 or younger	0.4	0.0	0.0	0.0	0.1	
11 5	55.6	0.0	0.0	0.0	16.5	
12 4	41.4	0.0	0.0	0.0	12.3	
13	2.5	67.2	0.0	0.0	20.4	
14	0.0	28.9	0.0	0.0	8.4	
15	0.0	3.8	66.1	0.0	16.6	
16	0.0	0.0	30.7	0.7	7.3	
17	0.0	0.0	3.2	61.3	11.6	
18	0.0	0.0	0.0	35.9	6.3	
19 or older	0.0	0.0	0.0	2.1	0.4	
N of Valid	239	235	189	142	805	
N of Miss	1	0	0	0	1	

Table 3: Are you Hispanic or Latino?

Response	6	8	10	12	Total	
No	90.6	92.5	93.5	91.4	92.0	
Yes	9.4	7.5	6.5	8.6	8.0	
N of Valid	224	227	186	140	777	
N of Miss	16	8	3	2	29	

Table 4: What is your race? Black or African American

Response	6	8	10	12	Total	
No	72.1	68.1	67.2	72.5	69.9	
Yes	27.9	31.9	32.8	27.5	30.1	
N of Valid	240	235	189	142	806	
N of Miss	0	0	0	0	0	

Table 5: What is your race? Asian

Response	6	8	10	12	Total
No	100.0	98.3	98.9	99.3	99.1
Yes	0.0	1.7	1.1	0.7	0.9
N of Valid	240	235	189	142	806
N of Miss	0	0	0	0	0

Table 6: What is your race? American Indian

Response	6	8	10	12	Total
No	95.0	97.9	96.3	96.5	96.4
Yes	5.0	2.1	3.7	3.5	3.6
N of Valid	240	235	189	142	806
N of Miss	0	0	0	0	0

Table 7: What is your race? Alaska Native

Response	6	8	10	12	Total
No	100.0	99.6	100.0	99.3	99.8
Yes	0.0	0.4	0.0	0.7	0.2
N of Valid	240	235	189	142	806
N of Miss	0	0	0	0	0

Table 8: What is your race? White

Response	6	8	10	12	Total	
No	35.8	34.0	38.1	38.0	36.2	
Yes	64.2	66.0	61.9	62.0	63.8	
N of Valid	240	235	189	142	806	
N of Miss	0	0	0	0	0	

Table 9: What is your race? Native Hawaiian or Other Pacific Islander

Response	6	8	10	12	Total
No	100.0	99.6	98.4	98.6	99.3
Yes	0.0	0.4	1.6	1.4	0.7
N of Valid	240	235	189	142	806
N of Miss	0	0	0	0	0

Table 10: What is your race? Other

Response	6	8	10	12	Total	
No	92.5	95.7	92.6	93.7	93.7	
Yes	7.5	4.3	7.4	6.3	6.3	
N of Valid	240	235	189	142	806	
N of Miss	0	0	0	0	0	

Response	6	8	10	12	Total	
Completed grade school or less	4.0	2.1	1.1	2.9	2.6	
Some high school	4.9	5.2	6.5	9.3	6.1	
Completed high school	16.5	18.0	25.4	30.0	21.5	
Some college	11.6	19.3	17.8	27.1	18.2	
Completed college	19.2	18.0	27.6	20.7	21.1	
Graduate or professional school after col-	4.9	9.9	8.6	5.7	7.4	
lege						
Don't know	37.9	26.2	11.9	3.6	22.1	
Does not apply	0.9	1.3	1.1	0.7	1.0	
N of Valid	224	233	185	140	782	
N of Miss	16	2	4	2	24	

Table 11: What is the highest level of schooling completed by your mother or father?

Table 12: Think of where you live most of the time. Which of the following people live there with you? Mother

Response	6	8	10	12	Total
No 15	5.0	14.0	17.5	18.3	15.9
Yes 85	5.0	86.0	82.5	81.7	84.1
N of Valid 24	240	235	189	142	806
N of Miss	0	0	0	0	0

Table 13: Think of where you live most of the time. Which of the following people live there with you? Stepmother

Response	6	8	10	12	Total	
No	92.5	93.6	94.7	94.4	93.7	
Yes	7.5	6.4	5.3	5.6	6.3	
N of Valid	240	235	189	142	806	
N of Miss	0	0	0	0	0	

Response 6 8 10 12 Total 100.0 No 99.6 100.0 98.6 99.6 Yes 0.4 0.0 0.0 1.4 0.4 N of Valid 240 235 189 142 806 N of Miss 0 0 0 0 0

Table 14: Think of where you live most of the time. Which of the following people live there with you? Foster Mother

Table 15: Think of where you live most of the time. Which of the following people live there with you? Grandmother

Response	6	8	10	12	Total	
No	82.1	87.7	86.2	90.1	86.1	
Yes	17.9	12.3	13.8	9.9	13.9	
N of Valid	240	235	189	142	806	
N of Miss	0	0	0	0	0	

Table 16: Think of where you live most of the time. Which of the following people live there with you? Aunt

Response	6	8	10	12	Total	
No 96.	.2	97.0	96.8	97.9	96.9	
Yes 3.	.8	3.0	3.2	2.1	3.1	
N of Valid 24	-0	235	189	142	806	
N of Miss	0	0	0	0	0	

Table 17: Think of where you live most of the time. Which of the following people live there with you? Father

Response	6	8	10	12	Total	
No	45.4	44.7	49.7	47.2	46.5	
Yes	54.6	55.3	50.3	52.8	53.5	
N of Valid	240	235	189	142	806	
N of Miss	0	0	0	0	0	

Table 18: Think of where you live most of the time. Which of the following people live there with you? Stepfather

Response	6	8	10	12	Total	
No	83.8	83.8	83.1	82.4	83.4	
Yes	16.2	16.2	16.9	17.6	16.6	
N of Valid	240	235	189	142	806	
N of Miss	0	0	0	0	0	

Table 19: Think of where you live most of the time. Which of the following people live there with you? Foster Father

Response	6	8	10	12	Total
No	100.0	100.0	100.0	100.0	100.0
Yes	0.0	0.0	0.0	0.0	0.0
N of Valid	240	235	189	142	806
N of Miss	0	0	0	0	

Table 20: Think of where you live most of the time. Which of the following people live there with you? Grandfather

Response	6	8	10	12	Total
No	92.1	94.0	91.0	93.0	92.6
Yes	7.9	6.0	9.0	7.0	7.4
N of Valid	240	235	189	142	806
N of Miss	0	0	0	0	0

Table 21: Think of where you live most of the time. Which of the following people live there with you? Uncle

Response	6	8	10	12	Total
No	97.5	97.9	95.8	97.2	97.1
Yes	2.5	2.1	4.2	2.8	2.9
N of Valid	240	235	189	142	8
N of Miss	0	0	0	0	

Response 6 8 10 12 Total 97.9 95.8 No 99.2 98.7 98.1 Yes 0.8 1.3 2.1 4.2 1.9 N of Valid 235 189 142 806 240 N of Miss 0 0 0 0 0

Table 22: Think of where you live most of the time. Which of the following people live there with you? Other Adults

Table 23: Think of where you live most of the time. Which of the following people live there with you? Brother(s)

Response	6	8	10	12	Total	
No	52.5	63.8	65.6	69.7	61.9	
Yes	47.5	36.2	34.4	30.3	38.1	
N of Valid	240	235	189	142	806	
N of Miss	0	0	0	0	0	

Table 24: Think of where you live most of the time. Which of the following people live there with you? Stepbrother(s)

Response 6	8	10	12	Total
No 92.1	94.9	96.8	97.9	95.0
Yes 7.9	5.1	3.2	2.1	5.0
N of Valid 240	235	189	142	806
N of Miss 0	0	0	0	0

Table 25: Think of where you live most of the time. Which of the following people live there with you? Sister(s)

Response	6	8	10	12	Total	
No	55.4	64.7	62.4	69.7	62.3	
Yes	44.6	35.3	37.6	30.3	37.7	
N of Valid	240	235	189	142	806	
N of Miss	0	0	0	0	0	

Table 26: Think of where you live most of the time. Which of the following people live there with you? Stepsister(s)

Response	6	8	10	12	Total
No	91.7	98.7	95.8	97.9	95.8
Yes	8.3	1.3	4.2	2.1	4.2
N of Valid	240	235	189	142	806
N of Miss	0	0	0	0	0

Table 27: Think of where you live most of the time. Which of the following people live there with you? Other Children

Response	6	8	10	12	Total
No	95.0	97.4	95.2	96.5	96.0
Yes	5.0	2.6	4.8	3.5	4.0
N of Valid	240	235	189	142	806
N of Miss	0	0	0	0	0

Table 28: In my school, students have lots of chances to help decide things like class activities and rules.

Response	6	8	10	12	Total
NO!	18.5	19.6	22.2	31.7	22.0
no	35.2	42.1	34.4	26.1	35.4
yes	36.5	33.6	34.4	34.5	34.8
YES!	9.9	4.7	9.0	7.7	7.8
N of Valid	233	235	189	142	799
N of Miss	7	0	0	0	7

Table 29: Teachers ask me to work on special classroom projects.

Response	6	8	10	12	Total
NO!	6.8	10.3	10.2	10.6	9.3
no	21.4	36.6	44.1	34.8	33.5
yes	41.9	45.7	39.8	46.8	43.4
YES!	29.9	7.3	5.9	7.8	13.7
N of Valid	234	232	186	141	793
N of Miss	6	3	3	1	13

Table 30: My teacher(s) notices when I am doing a good job and lets me know about it.

Response	6	8	10	12	Total	
NO!	5.1	9.8	4.8	5.0	6.4	
no	13.7	18.3	24.2	19.1	18.5	
yes	47.4	49.4	53.8	49.6	49.9	
YES!	33.8	22.6	17.2	26.2	25.3	
N of Valid	234	235	186	141	796	
N of Miss	6	0	3	1	10	

Table 31: There are lots of chances for students in my school to get involved in sports, clubs, and other school activities outside of class.

Response	6	8	10	12	Total
NO!	3.8	2.1	2.1	2.1	2.6
no	5.1	8.6	3.2	4.3	5.5
yes	42.3	42.5	34.9	44.7	41.0
YES!	48.7	46.8	59.8	48.9	50.8
N of Valid	234	233	189	141	797
N of Miss	6	2	0	1	9

Table 32: There are lots of chances for students in my school to talk with a teacher one-on-one.

Response	6	8	10	12	Total	
NO!	5.5	6.8	5.8	6.4	6.1	
no	15.7	21.3	14.3	15.7	17.0	
yes	48.9	43.4	52.9	56.4	49.6	
YES!	29.8	28.5	27.0	21.4	27.3	
N of Valid	235	235	189	140	799	
N of Miss	5	0	0	2	7	

Table 33: I feel safe at my school.

Response 6	8	10	12	Total	
NO! 12.7	10.7	8.1	10.6	10.7	
no 13.1	14.2	15.6	19.1	15.1	
yes 42.8	55.4	57.0	54.6	51.9	
YES! 31.4	19.7	19.4	15.6	22.4	
N of Valid 236	233	186	141	796	
N of Miss 4	2	3	1	10	

Table 34: The school lets my parents know when I have done something well.

Response	6	8	10	12	Total	
NO!	19.1	26.3	24.7	28.1	24.1	
no	29.2	46.1	51.1	36.7	40.6	
yes	33.1	21.5	19.9	28.8	25.9	
YES!	18.6	6.1	4.3	6.5	9.5	
N of Valid	236	228	186	139	789	
N of Miss	4	7	3	3	17	

Table 35: My teachers praise me when I work hard in school.

Response 6	8	10	12	Total
NO! 17.9	19.7	13.3	12.0	16.3
no 23.5	35.2	37.8	38.7	33.0
yes 41.9	36.1	43.1	38.0	39.8
YES! 16.7	9.0	5.9	11.3	10.9
N of Valid 234	233	188	142	797
N of Miss 6	2	1	0	9

Response	5 8	10	12	Total	
NO! 6.!	5 6.9	7.1	7.0	6.9	
no 26.8	30.3	29.5	21.8	27.6	
yes 44.2	2 48.9	48.1	54.9	48.4	
YES! 22.5	5 13.9	15.3	16.2	17.2	
N of Valid 23	L 231	183	142	787	
N of Miss) 4	6	0	19	

Table 36: Are your school grades better than the grades of most students in your class?

Table 37: I have lots of chances to be part of class discussions or activities.

Response	6	8	10	12	Total	
NO!	5.5	6.5	5.3	3.5	5.4	
no	12.7	22.0	15.5	15.5	16.5	
yes	43.9	56.9	59.4	57.7	53.8	
YES!	38.0	14.7	19.8	23.2	24.3	
N of Valid	237	232	187	142	798	
N of Miss	3	3	2	0	8	

Table 38: Now thinking back over the past year in school, how often did you: enjoy being in school?

Response	6	8	10	12	Total	
Never	11.3	13.2	12.4	17.6	13.3	
Seldom	8.8	11.1	13.0	20.4	12.5	
Sometimes	37.4	46.6	39.5	40.1	41.1	
Often	22.7	22.6	23.8	18.3	22.2	
Almost always	19.7	6.4	11.4	3.5	11.0	
N of Valid	238	234	185	142	799	
N of Miss	2	1	4	0	7	

Response	6	8	10	12	Total	
Never	8.9	6.0	6.5	5.0	6.8	
Seldom 2	20.4	17.6	21.6	12.1	18.4	
Sometimes 4	12.1	36.5	30.8	36.9	36.9	
Often 1	l5.3	22.7	18.9	25.5	20.2	
Almost always 1	13.2	17.2	22.2	20.6	17.8	
N of Valid	235	233	185	141	794	
N of Miss	5	2	4	1	12	

Table 39: Now thinking back over the past year in school, how often did you: hate being in school?

Table 40: Now thinking back over the past year in school, how often did you: try to do your best work in school?

Response	6	8	10	12	Total
Never	0.0	0.0	1.1	1.4	0.5
Seldom	0.9	0.4	2.2	3.6	1.5
Sometimes	5.2	12.6	13.5	19.4	11.8
Often	20.2	34.2	34.6	30.9	29.6
Almost always	73.8	52.8	48.6	44.6	56.6
N of Valid	233	231	185	139	788
N of Miss	7	4	4	3	18

Table 41: How often do you feel that the school work you are assigned is meaningful and important?

Response	6	8	10	12	Total	
Never	5.2	7.3	7.1	6.5	6.5	
Seldom	6.9	16.3	18.5	26.1	15.7	
Sometimes	21.0	32.2	39.1	32.6	30.6	
Often	28.8	27.5	23.9	21.7	26.0	
Almost always	38.2	16.7	11.4	13.0	21.2	
N of Valid	233	233	184	138	788	
N of Miss	7	2	5	4	18	

Table 42: Putting them all together, what were your grades like last year?

Response	6	8	10	12	Total
Mostly F's	1.8	0.5	0.6	0.0	0.8
Mostly D's	1.4	2.8	3.9	2.2	2.5
Mostly C's	9.1	20.8	29.6	23.9	20.1
Mostly B's	32.4	41.7	44.1	50.7	41.2
Mostly A's	55.3	34.3	21.8	23.2	35.4
N of Valid	219	216	179	138	752
N of Miss	21	19	10	4	54

Table 43: How important do you think the things you are learning in school are going to be for your later life?

Response	6	8	10	12	Total	
Very important	60.3	38.0	25.7	22.7	39.1	
Quite important	18.6	23.1	21.9	19.9	20.9	
Fairly important	13.5	26.1	31.1	32.6	24.7	
Slightly important	5.9	10.3	18.0	24.1	13.2	
Not at all important	1.7	2.6	3.3	0.7	2.1	
N of Valid	237	234	183	141	795	
N of Miss	3	1	6	1	11	

Table 44: How interesting are most of your courses to you?

Response	6	8	10	12	Total
Very interesting and stimulating	21.4	6.4	11.5	8.6	12.4
Quite interesting	35.5	29.1	22.5	20.7	28.0
Fairly interesting	27.4	37.6	43.4	39.3	36.2
Slightly dull	9.4	18.4	15.9	17.9	15.1
Very dull	6.4	8.5	6.6	13.6	8.4
N of Valid	234	234	182	140	790
N of Miss	6	1	7	2	16

Response	8	10	12	Total	
None 70.3	79.0	75.8	51.4	70.8	
1 14.0	10.7	13.7	29.3	15.7	
2 6.4	4.3	4.9	8.6	5.8	
3 5.3	4.7	4.9	7.1	5.3	
04/05/13 3.0	0.9	0.0	3.6	1.8	
06/10/13 0.8	0.0	0.0	0.0	0.3	
11 or more 0.4	0.4	0.5	0.0	0.4	
N of Valid 230	233	182	140	791	
N of Miss	- 2	7	2	15	

Table 45: During the LAST FOUR WEEKS how many whole days of school have you missed because you skipped or 'cut'?

Table 46: What are the chances you would be seen as cool if you: smoked cigarettes?

Response	6	8	10	12	Total
No or very little chance	84.1	72.9	53.8	47.1	67.2
Little chance	7.3	15.3	18.1	25.7	15.5
Some chance	4.3	5.2	17.6	10.0	8.7
Pretty good chance	3.0	5.2	8.8	10.0	6.3
Very good chance	1.3	1.3	1.6	7.1	2.4
N of Valid	232	229	182	140	783
N of Miss	8	6	7	2	23

Table 47: What are the chances you would be seen as cool if you: worked hard at school?

Response	6	8	10	12	Total	
No or very little chance	5.1	9.5	8.9	19.3	9.8	
Little chance	10.6	11.6	22.8	19.3	15.2	
Some chance	13.2	23.3	22.8	20.7	19.7	
Pretty good chance	23.8	26.3	22.8	27.9	25.0	
Very good chance	47.2	29.3	22.8	12.9	30.2	
N of Valid	235	232	180	140	787	
N of Miss	5	3	9	2	19	

Table 48: What are the chances you would be seen as cool if you: began drinking alcoholic beverages regularly, that is, at least once or twice a month?

Response	6	8	10	12	Total	
No or very little chance	79.3	64.6	39.4	35.3	57.9	
Little chance	7.3	14.8	16.7	19.4	13.8	
Some chance	6.0	9.6	20.6	15.8	12.2	
Pretty good chance	3.0	7.0	15.6	19.4	10.0	
Very good chance	4.3	3.9	7.8	10.1	6.0	
N of Valid	232	229	180	139	780	
N of Miss	8	6	9	3	26	

Table 49: What are the chances you would be seen as cool if you: defended someone who was being verbally abused at school?

Response	6	8	10	12	Total	
No or very little chance	15.9	10.4	16.0	21.6	15.3	
Little chance	9.1	12.6	17.7	17.9	13.6	
Some chance	17.2	22.1	21.0	20.9	20.2	
Pretty good chance	22.0	28.6	25.4	25.4	25.3	
Very good chance	35.8	26.4	19.9	14.2	25.6	
N of Valid	232	231	181	134	778	
N of Miss	8	4	8	8	28	

Table 50: What are the chances you would be seen as cool if you: smoked marijuana?

Response	6	8	10	12	Total
No or very little chance	85.3	78.1	52.5	41.7	67.8
Little chance	4.3	8.3	11.0	20.1	9.9
Some chance	3.9	5.7	14.4	17.3	9.2
Pretty good chance	3.5	3.5	11.6	6.5	5.9
Very good chance	3.0	4.4	10.5	14.4	7.2
N of Valid	231	228	181	139	779
N of Miss	9	7	8	3	27

Table 51: What are the chances you would be seen as cool if you: carried a handgun?

Response	6	8	10	12	Total
No or very little chance	77.5	73.2	73.9	72.9	74.6
Little chance	6.9	10.4	12.8	14.3	10.6
Some chance	4.8	6.5	6.1	5.7	5.8
Pretty good chance	3.0	4.3	1.7	2.9	3.1
Very good chance	7.8	5.6	5.6	4.3	6.0
N of Valid	231	231	180	140	782
N of Miss	9	4	9	2	24

Table 52: Think of your four best friends (the friends you feel closest to). In the past year (12 months), how many of your best friends have: participated in clubs, organizations or activities at school?

Response	6	8	10	12	Total	
0	6.4	8.3	10.6	12.9	9.1	
1	11.2	7.8	11.7	13.6	10.7	
2	15.9	13.9	17.3	13.6	15.2	
3	20.2	15.2	18.4	20.0	18.3	
4	46.4	54.8	41.9	40.0	46.7	
N of Valid	233	230	179	140	782	
N of Miss	7	5	10	2	24	

Table 53: Think of your four best friends (the friends you feel closest to). In the past year (12 months), how many of your best friends have: smoked cigarettes?

Response	6	8	10	12	Total	
0	87.2	76.1	45.3	28.3	63.9	
1	6.8	10.4	22.7	22.5	14.3	
2	2.6	7.8	11.6	15.9	8.5	
3	1.3	1.3	8.3	6.5	3.8	
4	2.1	4.3	12.2	26.8	9.4	
N of Valid	235	230	181	138	784	
N of Miss	5	5	8	4	22	

Table 54: Think of your four best friends (the friends you feel closest to). In the past year (12 months), how many of your best friends have: tried beer, wine or hard liquor (for example, vodka, whiskey, or gin) when their parents didn't know about it?

Response	6	8	10	12	Total	
0	78.4	55.7	28.7	17.3	49.4	
1	11.6	17.8	19.3	12.2	15.3	
2	4.3	9.6	14.4	14.4	10.0	
3	0.9	5.7	11.0	11.5	6.5	
4	4.7	11.3	26.5	44.6	18.8	
N of Valid	232	230	181	139	782	
N of Miss	8	5	8	3	24	

Table 55: Think of your four best friends (the friends you feel closest to). In the past year (12 months), how many of your best friends have: made a commitment to stay drug-free?

Response	6	8	10	12	Total
0	6.0	14.5	33.3	42.4	21.3
1	5.6	3.5	14.4	17.3	9.1
2	4.3	9.2	9.4	9.4	7.8
3	10.3	9.2	12.8	6.5	9.9
4	73.9	63.6	30.0	24.5	52.0
N of Valid	234	228	180	139	781
N of Miss	6	7	9	3	25

Table 56: Think of your four best friends (the friends you feel closest to). In the past year (12 months), how many of your best friends have: used marijuana?

Response	6	8	10	12	Total
0	94.4	84.7	58.1	38.8	73.3
1	1.7	6.1	11.2	15.1	7.6
2	1.7	5.2	10.1	17.3	7.5
3	0.4	0.9	7.8	7.9	3.6
4	1.7	3.1	12.8	20.9	8.
N of Valid	231	229	179	139	77
N of Miss	9	6	10	3	28

Table 57: Think of your four best friends (the friends you feel closest to). In the past year (12 months), how many of your best friends have: used prescription drugs or non-prescription drugs for the purposes of getting high?

Response	6	8	10	12	Total
0	94.4	90.0	74.3	67.9	83.7
1	2.6	4.8	10.1	10.7	6
2	0.9	1.3	5.6	11.4	
3	1.7	0.0	3.9	5.7	
4	0.4	3.9	6.1	4.3	
N of Valid	231	230	179	140	
N of Miss	9	5	10	2	

Table 58: Think of your four best friends (the friends you feel closest to). In the past year (12 months), how many of your best friends have: used synthetic marijuana (K2, spice) or bath salts?

Response	6	8	10	12	Total
0	96.1	93.9	83.9	85.8	90.8
1	1.3	2.6	6.1	5.7	
2	1.7	0.9	5.6	2.1	
3	0.4	0.4	0.6	1.4	
4	0.4	2.2	3.9	5.0	
N of Valid	230	228	180	141	
N of Miss	10	7	9	1	

Table 59: Think of your four best friends (the friends you feel closest to). In the past year (12 months), how many of your best friends have: used LSD, cocaine, amphetamines, or other illegal drugs?

Response	6	8	10	12	Total
0	96.1	94.3	89.0	93.6	93.5
1	1.3	2.2	6.6	2.1	
2	1.7	0.9	2.2	3.6	
3	0.0	0.4	1.1	0.0	
4	0.9	2.2	1.1	0.7	
N of Valid	232	228	181	140	
N of Miss	8	7	8	2	

Table 60: Think of your four best friends (the friends you feel closest to). In the past year (12 months), how many of your best friends have: tried to do well in school?

Response	6	8	10	12	Total
0	2.2	3.1	2.8	6.4	3.3
1	1.3	3.1	4.4	10.0	4.1
2	5.7	5.2	12.7	11.4	8.2
3	10.9	21.4	20.4	25.0	18.7
4	79.9	67.2	59.7	47.1	65.6
N of Valid	229	229	181	140	779
N of Miss	11	6	8	2	27

Table 61: Think of your four best friends (the friends you feel closest to). In the past year (12 months), how many of your best friends have: been suspended from school?

Response	6	8	10	12	Total
0	59.5	64.1	61.3	66.2	62.5
1	15.5	16.0	17.7	15.8	16.2
2	14.2	7.8	7.7	9.4	10.0
3	3.4	5.6	3.3	3.6	4.1
4	7.3	6.5	9.9	5.0	7.3
N of Valid	232	231	181	139	783
N of Miss	8	4	8	3	23

Table 62: Think of your four best friends (the friends you feel closest to). In the past year (12 months), how many of your best friends have: liked school?

Response 6	8	10	12	Total
0 23.2	27.0	38.9	48.2	32.4
1 7.3	12.6	10.0	11.5	10.2
2 15.0	23.9	19.4	20.1	19.6
3 21.0	19.1	15.6	9.4	17.1
4 33.5	17.4	16.1	10.8	20.7
N of Valid 233	230	180	139	782
N of Miss 7	5	9	3	24

Response	6	8	10	12	Total	
0	93.6	94.3	90.6	91.4	92.7	
1	1.3	1.7	5.0	3.6	2.7	
2	1.3	1.3	1.1	1.4	1.3	
3	1.3	0.4	0.6	0.7	0.8	
4	2.6	2.2	2.8	2.9	2.6	
N of Valid	234	229	181	139	783	
N of Miss	6	6	8	3	23	

Table 63: Think of your four best friends (the friends you feel closest to). In the past year (12 months), how many of your best friends have: carried a handgun?

Table 64: Think of your four best friends (the friends you feel closest to). In the past year (12 months), how many of your best friends have: sold illegal drugs?

Response	6	8	10	12	Total
0	97.8	96.1	81.8	81.3	90.6
1	0.9	2.2	8.3	10.8	4.7
2	0.9	0.4	4.4	2.9	1.
3	0.4	0.4	2.8	2.2	
4	0.0	0.9	2.8	2.9	
N of Valid	232	228	181	139	
N of Miss	8	7	8	3	

Table 65: Think of your four best friends (the friends you feel closest to). In the past year (12 months), how many of your best friends have: regularly attended religious services?

Response	6	8	10	12	Total
0	29.9	16.1	11.6	18.6	19.5
1	5.0	4.9	12.7	17.1	9.0
2	7.2	12.1	16.0	25.0	14.0
3	9.5	19.6	18.8	18.6	16.3
4	48.4	47.3	40.9	20.7	41.3
N of Valid	221	224	181	140	766
N of Miss	19	11	8	2	40

Table 66: Think of your four best friends (the friends you feel closest to). In the past year (12 months), how many of your best friends have: stolen or tried to steal a motor vehicle such as a car or motorcycle?

Response	6	8	10	12	Total
0	94.4	95.2	92.3	91.4	93.6
1	4.3	2.6	3.9	4.3	3.7
2	0.9	0.9	2.2	2.1	1.4
3	0.0	0.9	0.0	0.0	0.3
4	0.4	0.4	1.7	2.1	1.
N of Valid	234	230	181	140	78
N of Miss	6	5	8	2	21

Table 67: Think of your four best friends (the friends you feel closest to). In the past year (12 months), how many of your best friends have: been arrested?

Response	6	8	10	12	Total
0	89.8	90.0	81.2	71.9	84.7
1	6.8	5.7	9.4	15.8	8
2	1.3	2.6	3.9	7.2	
3	0.4	0.9	2.2	1.4	
4	1.7	0.9	3.3	3.6	
N of Valid	235	229	181	139	
N of Miss	5	6	8	3	

Table 68: Think of your four best friends (the friends you feel closest to). In the past year (12 months), how many of your best friends have: dropped out of school?

Response	6	8	10	12	Total
0	92.7	97.0	90.1	84.3	91.8
1	3.0	2.2	4.4	9.3	4.
2	4.3	0.4	2.2	2.9	
3	0.0	0.0	1.1	0.7	
4	0.0	0.4	2.2	2.9	
N of Valid	234	230	181	140	Ī
N of Miss	6	5	8	2	

Table 69: Think of your four best friends (the friends you feel closest to). In the past year (12 months), how many of your best friends have: been members of a gang?

Response	6	8	10	12	Total
0	91.0	93.5	81.2	83.5	88.1
1	3.9	2.6	6.6	4.3	4.2
2	1.7	0.4	3.3	3.6	2.0
3	2.1	0.9	1.7	2.2	1.7
4	1.3	2.6	7.2	6.5	4.0
N of Valid	233	230	181	139	783
N of Miss	7	5	8	3	23

Table 70: How old were you when you first: smoked marijuana?

Response	6	8	10	12	Total
Never	98.3	94.4	78.8	56.8	85.3
10 or younger	0.9	2.1	1.1	0.0	1.1
11	0.9	1.3	1.1	0.7	1.0
12	0.0	0.4	1.7	2.2	0.9
13	0.0	1.3	2.8	7.9	2.4
14	0.0	0.4	8.9	7.2	3.4
15	0.0	0.0	5.6	5.0	2.2
16	0.0	0.0	0.0	15.1	2.7
17 or older	0.0	0.0	0.0	5.0	0.9
N of Valid	233	233	179	139	784
N of Miss	7	2	10	3	22

Response	6	8	10	12	Total
Never	88.9	75.8	59.2	34.3	68.5
10 or younger	8.1	9.5	7.3	11.4	8.9
11	2.6	6.9	6.7	4.3	5.1
12	0.4	3.5	5.0	9.3	4.0
13	0.0	3.9	7.8	12.1	5.1
14	0.0	0.4	7.3	6.4	2.9
15	0.0	0.0	6.1	5.7	2.4
16	0.0	0.0	0.6	12.1	2.3
17 or older	0.0	0.0	0.0	4.3	0.8
N of Valid	234	231	179	140	784
N of Miss	6	4	10	2	22

Table 71: How old were you when you first: smoked a cigarette, even just a puff?

Table 72: How old were you when you first: had more than a sip or two of beer, wine or hard liquor (for example, vodka, whiskey, or gin)?

Response	6	8	10	12	Total
Never	75.6	57.4	32.4	15.1	49.6
10 or younger	10.7	10.4	9.5	10.1	10.2
11	10.7	10.4	4.5	5.0	8.2
12	3.0	8.3	10.1	4.3	6.4
13	0.0	10.0	12.8	11.5	7.9
14	0.0	2.6	11.2	16.5	6.3
15	0.0	0.9	16.8	16.5	7.0
16	0.0	0.0	2.8	11.5	2.7
17 or older	0.0	0.0	0.0	9.4	1.7
N of Valid	234	230	179	139	782
N of Miss	6	5	10	3	24

Response	6	8	10	12	Total
Never	96.6	89.2	69.8	48.2	79.7
10 or younger	0.9	1.7	0.0	0.0	0.8
11	1.7	1.3	2.2	1.4	1.7
12	0.9	1.7	2.2	1.4	1.5
13	0.0	3.9	4.5	3.6	2.8
14	0.0	1.7	5.6	6.5	2.9
15	0.0	0.4	12.3	7.9	4.3
16	0.0	0.0	3.4	20.9	4.5
17 or older	0.0	0.0	0.0	10.1	1.8
N of Valid	234	232	179	139	784
N of Miss	6	3	10	3	22

Table 73: How old were you when you first: began drinking alcoholic beverages regularly, that is, at least once or twice a month?

Table 74: How old were you when you first: used Daztrex?

Response	6	8	10	12	Total
Never	100.0	100.0	100.0	100.0	100.0
10 or younger	0.0	0.0	0.0	0.0	0.0
11	0.0	0.0	0.0	0.0	0.0
12	0.0	0.0	0.0	0.0	0.0
13	0.0	0.0	0.0	0.0	0.0
14	0.0	0.0	0.0	0.0	0.0
15	0.0	0.0	0.0	0.0	0.0
16	0.0	0.0	0.0	0.0	0.0
17 or older	0.0	0.0	0.0	0.0	0.0
N of Valid	228	231	180	139	778
N of Miss	12	4	9	3	28

Response	6	8	10	12	Total
Never	85.9	83.6	72.2	73.6	79.9
10 or younger	6.0	6.5	5.6	4.3	5.7
11	6.4	3.4	5.0	2.1	4.5
12	1.7	3.0	4.4	3.6	3.1
13	0.0	2.6	4.4	3.6	2.4
14	0.0	0.4	3.3	6.4	2.0
15	0.0	0.4	4.4	2.1	1.5
16	0.0	0.0	0.6	2.1	0.5
17 or older	0.0	0.0	0.0	2.1	0.4
N of Valid	234	232	180	140	786
N of Miss	6	3	9	2	20

Table 75: How old were you when you first: got suspended from school?

Table 76: How old were you when you first: got arrested?

Response	6	8	10	12	Total
Never	98.3	96.5	92.7	91.4	95.3
10 or younger	0.0	1.3	0.0	0.0	0.4
11	0.4	0.9	0.6	0.7	0.6
12	1.3	0.4	1.7	0.7	1.0
13	0.0	0.9	1.7	0.7	0.8
14	0.0	0.0	1.7	1.4	0.6
15	0.0	0.0	1.7	3.6	1.0
16	0.0	0.0	0.0	0.7	0.1
17 or older	0.0	0.0	0.0	0.7	0.
N of Valid	235	229	179	139	78
N of Miss	5	6	10	3	24

Response	6	8	10	12	Total
Never	96.2	96.1	93.3	94.2	95.1
10 or younger	1.3	0.9	1.1	0.7	1.0
11	1.3	1.3	1.7	0.0	1.2
12	0.9	0.4	0.6	0.0	0.5
13	0.0	0.9	1.7	1.4	0.9
14	0.0	0.4	1.1	1.4	0.6
15	0.0	0.0	0.6	0.0	0.1
16	0.0	0.0	0.0	1.4	0.3
17 or older	0.4	0.0	0.0	0.7	0.3
N of Valid	235	229	179	139	782
N of Miss	5	6	10	3	24

Table 77: How old were you when you first: carried a handgun?

Table 78: How old were you when you first: attacked someone with the idea of seriously hurting them?

Response	6	8	10	12	Total
Never	83.7	91.3	80.0	77.9	84.0
10 or younger	7.7	2.6	4.4	0.7	4.2
11	6.9	1.3	1.1	1.4	2.9
12	1.7	2.2	1.7	1.4	1.8
13	0.0	1.7	2.8	2.1	1.5
14	0.0	0.9	4.4	3.6	1.9
15	0.0	0.0	5.0	2.9	1.7
16	0.0	0.0	0.6	6.4	1.3
17 or older	0.0	0.0	0.0	3.6	0.6
N of Valid	233	230	180	140	783
N of Miss	7	5	9	2	23

Response	6	8	10	12	Total
Never	97.4	97.4	95.0	94.2	96.3
10 or younger	1.7	0.9	1.1	0.7	1.2
11	0.4	0.4	0.6	0.7	0.5
12	0.0	0.9	0.0	0.7	0.4
13	0.0	0.4	1.1	0.7	0.5
14	0.0	0.0	1.1	0.7	0.4
15	0.0	0.0	0.6	0.7	0.3
16	0.0	0.0	0.6	0.7	0.3
17 or older	0.4	0.0	0.0	0.7	0.3
N of Valid	233	231	179	138	781
N of Miss	7	4	10	4	25

Table 79: How old were you when you first: belonged to a gang?

Table 80: How wrong do you think it is for someone your age to: take a handgun to school?

Response	6	8	10	12	Total
Very wrong	93.7	88.8	87.4	88.3	89.9
Wrong	5.0	8.6	6.0	9.5	7.1
A little bit wrong	0.8	1.7	4.4	2.2	2.1
Not wrong at all	0.4	0.9	2.2	0.0	0.9
N of Valid	238	233	183	137	79
N of Miss	2	2	6	5	

Table 81: How wrong do you think it is for someone your age to: steal anything worth more than \$5?

Response	6	8	10	12	Total
Very wrong	68.4	70.1	59.0	72.3	67.4
Wrong	24.1	23.1	28.4	21.2	24.3
A little bit wrong	7.2	6.8	11.5	6.6	8.0
Not wrong at all	0.4	0.0	1.1	0.0	0.4
N of Valid	237	234	183	137	791
N of Miss	3	1	6	5	15

Response 6 8 10 12 Total 44.9 Very wrong 52.7 45.1 43.7 47.0 Wrong 31.2 32.6 30.6 26.5 30.7 A little bit wrong 20.2 20.2 26.5 11.4 18.6 Not wrong at all 4.6 2.1 5.5 2.2 3.7 N of Valid 237 233 183 136 789 2 N of Miss 3 6 6 17

Table 82: How wrong do you think it is for someone your age to: pick a fight with someone?

Table 83: How wrong do you think it is for someone your age to: attack someone with the idea of seriously hurting them?

Response	6	8	10	12	Total
Very wrong	80.5	77.2	65.0	58.7	72.1
Wrong	14.8	15.1	20.8	24.6	18.0
A little bit wrong	2.1	5.2	9.8	12.3	6.6
Not wrong at all	2.5	2.6	4.4	4.3	3.3
N of Valid	236	232	183	138	789
N of Miss	4	3	6	4	17

Table 84: How wrong do you think it is for someone your age to: stay away from school all day when their parents think they are at school?

Response	6	8	10	12	Total		
Very wrong	87.4	68.2	56.3	48.2	67.8		
Wrong	9.2	21.5	25.7	21.9	18.8		
A little bit wrong	3.4	7.3	12.6	21.2	9.7		
Not wrong at all	0.0	3.0	5.5	8.8	3.7		
N of Valid	238	233	183	137	791		
N of Miss	2	2	6	5	15		

Table 85: How wrong do you think it is for someone your age to: drink beer, wine or hard liquor (for example, vodka, whiskey, or gin) regularly?

Response	6	8	10	12	Total	
Very wrong	86.1	66.1	41.2	32.6	60.6	
Wrong	8.4	14.6	20.9	18.8	14.9	
A little bit wrong	4.6	14.6	24.7	29.0	16.4	
Not wrong at all	0.8	4.7	13.2	19.6	8.1	
N of Valid	238	233	182	138	791	
N of Miss	2	2	7	4	15	

Table 86: How wrong do you think it is for someone your age to: smoke cigarettes?

Response	6	8	10	12	Total		
Very wrong	88.2	73.8	51.4	36.8	66.5		
Wrong	8.9	17.6	20.2	22.1	16.3		
A little bit wrong	1.7	6.0	16.4	16.9	9.0		
Not wrong at all	1.3	2.6	12.0	24.3	8.1		
N of Valid	237	233	183	136	789		
N of Miss	3	2	6	6	17		

Table 87: How wrong do you think it is for someone your age to: smoke marijuana?

Response	6	8	10	12	Total
Very wrong	94.5	90.1	60.7	56.2	78.7
Wrong	3.8	6.0	16.9	16.1	9.6
A little bit wrong	0.4	0.9	8.7	12.4	4.6
Not wrong at all	1.3	3.0	13.7	15.3	7.1
N of Valid	235	233	183	137	788
N of Miss	5	2	6	5	18

Table 88: How wrong do you think it is for someone your age to: use prescription drugs or non-prescription drugs for the purpose of getting high?

Response	6	8	10	12	Total
Very wrong	93.2	91.8	79.8	76.1	86.7
Wrong	5.5	6.0	12.0	15.2	8.8
A little bit wrong	0.8	0.4	4.4	5.1	2.3
Not wrong at all	0.4	1.7	3.8	3.6	2.1
N of Valid	237	233	183	138	791
N of Miss	3	2	6	4	15

Table 89: How wrong do you think it is for someone your age to: use synthetic marijuana (K2, spice) or bath salts?

Response	6	8	10	12	Total
Very wrong	95.4	96.1	82.4	86.2	91.0
Wrong	4.2	2.1	9.3	8.7	5.6
A little bit wrong	0.0	0.4	4.4	1.4	1.4
Not wrong at all	0.4	1.3	3.8	3.6	2.0
N of Valid	237	233	182	138	79
N of Miss	3	2	7	4	1

Table 90: How wrong do you think it is for someone your age to: use LSD, cocaine, amphetamines or another illegal drug?

Response	6	8	10	12	Total
Very wrong	97.5	95.7	88.0	93.5	94.1
Wrong	1.7	3.4	8.7	5.1	4.4
A little bit wrong	0.4	0.4	1.1	0.0	0.5
Not wrong at all	0.4	0.4	2.2	1.4	1.0
N of Valid	237	233	183	138	791
N of Miss	3	2	6	4	15

Table 91: At school during the past 12 months, did you receive help from the resource teacher, speech therapist or other special education teacher?

Response	6	8	10	12	Total	
No	74.0	88.4	94.8	96.9	87.3	
Yes	26.0	11.6	5.2	3.1	12.7	
N of Valid	208	215	173	127	723	
N of Miss	32	20	16	15	83	

Table 92: How many times in the past year (12 months) have you: been suspended from school?

Response	6	8	10	12	Total
Never	88.0	91.0	84.6	87.7	88.1
1 to 2 times	11.1	6.8	13.2	12.3	10.5
3 to 5 times	0.4	1.7	1.6	0.0	1.0
6 to 9 times	0.0	0.4	0.0	0.0	0.1
10 to 19 times	0.0	0.0	0.0	0.0	0.0
20 to 29 times	0.0	0.0	0.5	0.0	0.1
30 to 39 times	0.0	0.0	0.0	0.0	0.0
40+ times	0.4	0.0	0.0	0.0	0.
N of Valid	234	234	182	138	788
N of Miss	6	1	7	4	1

Table 93: How many times in the past year (12 months) have you: carried a handgun?

Response	6	8	10	12	Total
Never	94.9	95.3	97.8	95.0	95.7
1 to 2 times	3.4	3.0	1.1	1.4	2.4
3 to 5 times	0.4	0.9	0.6	0.7	0.6
6 to 9 times	0.0	0.4	0.6	0.7	0.4
10 to 19 times	0.4	0.4	0.0	0.7	0.4
20 to 29 times	0.4	0.0	0.0	0.0	0.1
30 to 39 times	0.0	0.0	0.0	0.0	0.0
40+ times	0.4	0.0	0.0	1.4	0.4
N of Valid	234	233	181	139	787
N of Miss	6	2	8	3	19

Response	6	8	10	12	Total
Never	100.0	99.6	95.5	91.4	97.3
1 to 2 times	0.0	0.0	2.2	0.7	0.6
3 to 5 times	0.0	0.4	0.6	2.9	0.8
6 to 9 times	0.0	0.0	0.6	2.2	0.5
10 to 19 times	0.0	0.0	0.6	0.7	0.3
20 to 29 times	0.0	0.0	0.0	1.4	0.3
30 to 39 times	0.0	0.0	0.0	0.0	0.0
40+ times	0.0	0.0	0.6	0.7	0.3
N of Valid	232	233	179	139	783
N of Miss	8	2	10	3	23

Table 94: How many times in the past year (12 months) have you: sold illegal drugs?

Table 95: How many times in the past year (12 months) have you: stolen or tried to steal a motor vehicle such as a car or motorcycle?

Response	6	8	10	12	Total
Never	97.9	100.0	97.3	99.3	98.6
1 to 2 times	2.1	0.0	2.2	0.0	1.1
3 to 5 times	0.0	0.0	0.5	0.7	0.
6 to 9 times	0.0	0.0	0.0	0.0	0.
10 to 19 times	0.0	0.0	0.0	0.0	0.
20 to 29 times	0.0	0.0	0.0	0.0	0
30 to 39 times	0.0	0.0	0.0	0.0	0
40+ times	0.0	0.0	0.0	0.0	
N of Valid	235	232	182	138	
N of Miss	5	3	7	4	

Response 6	8	10	12	Total	
Never 22.6	20.7	24.9	20.9	22.3	
1 to 2 times 32.1	19.8	14.9	12.2	21.0	
3 to 5 times 20.1	21.1	15.5	23.0	19.8	
6 to 9 times 10.3	11.6	9.4	13.7	11.1	
10 to 19 times 4.3	7.3	11.0	4.3	6.7	
20 to 29 times 2.6	3.9	5.0	3.6	3.7	
30 to 39 times 1.3	2.6	1.7	2.9	2.0	
40+ times 6.8	12.9	17.7	19.4	13.4	
N of Valid 234	232	181	139	786	
N of Miss 6	3	8	3	20	

Table 96: How many times in the past year (12 months) have you: participated in clubs, organizations or activities at school?

Table 97: How many times in the past year (12 months) have you: been arrested?

Response	6	8	10	12	Total
Never	98.3	97.4	95.0	96.4	97.0
1 to 2 times	0.9	1.3	4.4	2.9	2.2
3 to 5 times	0.4	1.3	0.6	0.0	0.6
6 to 9 times	0.0	0.0	0.0	0.0	0.0
10 to 19 times	0.0	0.0	0.0	0.0	0.0
20 to 29 times	0.0	0.0	0.0	0.0	0.0
30 to 39 times	0.0	0.0	0.0	0.0	0.0
40+ times	0.4	0.0	0.0	0.7	0.
N of Valid	235	232	180	140	787
N of Miss	5	3	9	2	19

Response	6	8	10	12	Total
Never	88.1	93.1	86.7	82.6	88.3
1 to 2 times	8.5	4.3	8.3	13.0	8.0
3 to 5 times	2.1	0.9	1.7	1.4	1.5
6 to 9 times	0.4	1.3	1.1	0.7	0.9
10 to 19 times	0.4	0.0	1.7	1.4	0.8
20 to 29 times	0.0	0.0	0.0	0.0	0.0
30 to 39 times	0.0	0.0	0.0	0.0	0.0
40+ times	0.4	0.4	0.6	0.7	0.5
N of Valid	235	233	181	138	787
N of Miss	5	2	8	4	19

Table 98: How many times in the past year (12 months) have you: attacked someone with the idea of seriously hurting them?

Table 99: How many times in the past year (12 months) have you: been drunk or high at school?

Response	6	8	10	12	Total
Never	98.7	96.1	85.6	79.0	91.5
1 to 2 times	0.4	1.3	6.6	8.7	3.6
3 to 5 times	0.4	0.9	2.2	2.9	1
6 to 9 times	0.4	0.9	1.7	2.9	
10 to 19 times	0.0	0.0	2.2	0.7	
20 to 29 times	0.0	0.4	0.0	1.4	
30 to 39 times	0.0	0.0	0.0	1.4	
40+ times	0.0	0.4	1.7	2.9	
N of Valid	235	233	181	138	
N of Miss	5	2	8	4	

Response	6	8	10	12	Total
Never	100.0	99.6	99.4	98.6	99.5
1 to 2 times	0.0	0.4	0.6	0.7	0.4
3 to 5 times	0.0	0.0	0.0	0.0	
6 to 9 times	0.0	0.0	0.0	0.7	
10 to 19 times	0.0	0.0	0.0	0.0	
20 to 29 times	0.0	0.0	0.0	0.0	
30 to 39 times	0.0	0.0	0.0	0.0	
40+ times	0.0	0.0	0.0	0.0	
N of Valid	235	233	181	139	
N of Miss	5	2	8	3	

Table 100: How many times in the past year (12 months) have you: taken a handgun to school?

Table 101: Are you currently on probation, or assigned a probation officer with Juvenile Court?

Response	6	8	10	12	Total	
No	98.6	98.6	97.6	99.2	98.5	
Yes	1.4	1.4	2.4	0.8	1.5	
N of Valid	218	217	170	132	737	
N of Miss	22	18	19	10	69	

Table 102: Have you ever belonged to a gang?

Response	6	8	10	12	Total
No	95.4	96.1	91.2	90.6	93.8
No, but would like to	1.3	0.4	0.5	1.4	0.9
Yes, in the past	1.3	1.7	3.8	4.3	2.5
Yes, belong now	1.7	1.7	4.4	3.6	2.7
Yes, but would like to get out	0.4	0.0	0.0	0.0	0.1
N of Valid	237	232	182	139	790
N of Miss	3	3	7	3	16

Table 103: If you have ever belonged to a gang, did that gang have a name?

Response	6	8	10	12	Total
No	9.1	5.7	6.6	19.0	9.3
Yes	1.7	3.9	8.3	6.6	4.8
I have never belonged to a gang	89.2	90.4	85.1	74.5	86.0
N of Valid	231	228	181	137	777
N of Miss	9	7	8	5	29

Table 104: You are at a party at someone's house, and one of your friends offers you a drink containing alcohol. What would you say or do?

Response	6	8	10	12	Total
Drink it	4.7	19.3	42.9	54.7	26.7
Tell your friend, 'No thanks, I don't drink'	47.2	39.5	29.1	16.8	35.4
and suggest that you and your friend go					
and do something else					
Just say, 'No thanks' and walk away	35.6	30.7	21.4	21.9	28.5
Make up a good excuse, tell your friend	12.4	10.5	6.6	6.6	9.5
you had something else to do, and leave					
N of Valid	233	228	182	137	780
N of Miss	7	7	7	5	26

Table 105: How often do you attend religious services or activities?

Response	6	8	10	12	Total	
Never	17.3	5.7	6.6	6.5	9.4	
Rarely	16.8	14.3	17.1	20.9	16.9	
1-2 Times a Month	9.7	17.0	14.9	24.5	15.7	
About Once a Week or More	56.2	63.0	61.3	48.2	58.0	
N of Valid	226	230	181	139	776	
N of Miss	14	5	8	3	30	

Table 106: I think sometimes it's okay to cheat at school.

Response	6	8	10	12	Total	
NO!	64.4	32.5	20.4	23.7	37.7	
no	25.4	36.3	37.0	27.3	31.6	
yes	8.1	29.1	33.1	36.7	25.1	
YES!	2.1	2.1	9.4	12.2	5.6	
N of Valid	236	234	181	139	790	
N of Miss	4	1	8	3	16	

Table 107: It is important to think before you act.

Response	6	8	10	12	Total
NO!	3.0	1.3	1.6	1.4	1.9
no	2.1	2.6	2.7	1.4	2.3
yes	22.2	31.9	36.8	33.8	30.5
YES!	72.6	64.2	58.8	63.3	65.3
N of Valid	234	232	182	139	787
N of Miss	6	3	7	3	19

Table 108: Sometimes I think that life is not worth it.

Response	i 8	10	12	Total
NO! 55.	3 51.5	53.3	55.4	53.9
no 20.3	3 23.4	23.1	23.0	22.3
yes 15.2	2 17.7	14.8	12.2	15.3
YES! 8.	7.4	8.8	9.4	8.4
N of Valid 23	. 231	182	139	783
N of Miss) 4	7	3	23

Table 109: At times I think I am no good at all.

Response	6	8	10	12	Total	
NO!	34.6	37.1	40.7	43.2	38.3	
no	21.2	25.4	20.9	20.9	22.3	
yes	27.7	25.0	28.0	25.2	26.5	
YES!	16.5	12.5	10.4	10.8	12.9	
N of Valid	231	232	182	139	784	
N of Miss	9	3	7	3	22	

Table 110: All in all, I am inclined to think that I am a failure.

Response	6	8	10	12	Total	
NO!	53.7	50.2	52.2	58.3	53.1	
no	25.1	32.0	29.7	25.2	28.2	
yes	14.3	13.4	14.3	10.1	13.3	
YES!	6.9	4.3	3.8	6.5	5.4	
N of Valid	231	231	182	139	783	
N of Miss	9	4	7	3	23	

Table 111: In the past year, have you felt depressed or sad MOST days, even if you felt okay sometimes?

Response	6	8	10	12	Total	
NO!	29.7	33.6	29.8	35.8	32.0	
no	22.0	23.3	23.2	23.4	22.9	
yes	26.7	22.8	29.8	24.8	26.0	
YES!	21.6	20.3	17.1	16.1	19.2	
N of Valid	232	232	181	137	782	
N of Miss	8	3	8	5	24	

Table 112: It is all right to beat up people if they start the fight.

Response	6	8	10	12	Total	
NO!	45.0	30.0	24.9	31.9	33.6	
no	17.3	21.5	17.1	10.9	17.4	
yes	17.7	23.6	24.3	17.4	20.9	
YES!	19.9	24.9	33.7	39.9	28.1	
N of Valid	231	233	181	138	783	
N of Miss	9	2	8	4	23	

Table 113: I think it is okay to take something without asking if you can get away with it.

Response	6	8	10	12	Total	
NO! 7	72.8	67.4	68.0	73.4	70.2	
no 2	22.4	28.3	26.0	22.3	25.0	
yes	3.0	3.0	5.5	2.2	3.4	
YES!	1.7	1.3	0.6	2.2	1.4	
N of Valid	232	233	181	139	785	
N of Miss	8	2	8	3	21	

Table 114: Where do you get the most information about living a drug and alcohol free life? Parents/guardians

Response	6	8	10	12	Total	
All the time	55.9	55.6	51.7	41.5	52.3	
Most	23.3	20.3	26.4	28.9	24.1	
Some	13.2	17.7	11.2	16.3	14.6	
Very little	7.5	6.5	10.7	13.3	8.9	
N of Valid	227	232	178	135	772	
N of Miss	13	3	11	7	34	

Response 6 8 10 12 Total All the time 24.0 15.4 9.0 15.6 16.4 Most 20.4 18.9 19.8 12.6 18.4 Some 31.1 29.4 20.7 26.2 27.5 Very little 29.4 34.6 41.8 51.137.7 N of Valid 228 221 177 135 761 7 N of Miss 19 12 7 45

Table 115: Where do you get the most information about living a drug and alcohol free life? Friends

Table 116: Where do you get the most information about living a drug and alcohol free life? Family members

Response	6	8	10	12	Total
All the time	48.2	44.5	37.6	28.1	41.1
Most	28.4	21.1	29.8	25.2	26.0
Some	15.3	21.1	20.8	28.9	20.7
Very little	8.1	13.2	11.8	17.8	12.2
N of Valid	222	227	178	135	762
N of Miss	18	8	11	7	44

Table 117: Where do you get the most information about living a drug and alcohol free life? School

Response	6	8	10	12	Total	
All the time	56.4	45.6	35.8	25.7	42.9	
Most	24.1	29.4	21.2	24.3	25.0	
Some	11.4	14.9	21.2	36.8	19.3	
Very little	8.2	10.1	21.8	13.2	12.8	
N of Valid	220	228	179	136	763	
N of Miss	20	7	10	6	43	

Response	6	8	10	12	Total	
All the time	15.3	10.1	9.6	7.4	11.0	
Most	9.9	12.3	7.3	11.1	10.2	
Some	16.7	23.7	27.1	23.0	22.3	
Very little	58.1	53.9	55.9	58.5	56.4	
N of Valid	222	228	177	135	762	
N of Miss	18	7	12	7	44	

Table 118: Where do you get the most information about living a drug and alcohol free life? Internet

Table 119: Where do you get the most information about living a drug and alcohol free life? TV

Response	6	8	10	12	Total	
All the time	21.0	13.5	14.0	12.5	15.6	
Most	14.7	14.3	11.2	12.5	13.4	
Some	21.9	31.7	29.6	27.9	27.7	
Very little	42.4	40.4	45.3	47.1	43.3	
N of Valid	224	230	179	136	769	
N of Miss	16	5	10	6	37	

Table 120: Where do you get the most information about living a drug and alcohol free life? Social media

Response	6	8	10	12	Total	
All the time	13.5	11.8	12.4	13.2	12.7	
Most	13.0	13.6	7.9	8.8	11.2	
Some	16.3	28.1	27.7	25.0	24.1	
Very little	57.2	46.5	52.0	52.9	52.0	
N of Valid	215	228	177	136	756	
N of Miss	25	7	12	6	50	

Table 121: How much do you think people risk harming themselves (physically or in other ways) if they: smoked one or more packs of cigarettes per day?

Response	6	8	10	12	Total	
No risk	24.9	9.6	6.6	8.1	13.1	
Slight risk	6.7	5.2	6.6	8.9	6.6	
Moderate risk	16.0	15.2	22.1	28.9	19.5	
Great risk	52.4	70.0	64.6	54.1	60.8	
N of Valid	225	230	181	135	771	
N of Miss	15	5	8	7	35	

Table 122: How much do you think people risk harming themselves (physically or in other ways) if they: try marijuana once or twice?

Response	6	8	10	12	Total	
No risk	27.4	13.4	23.3	32.8	23.2	
Slight risk	14.3	19.9	27.8	32.8	22.4	
Moderate risk	20.6	25.5	20.0	12.7	20.6	
Great risk	37.7	41.1	28.9	21.6	33.9	
N of Valid	223	231	180	134	768	
N of Miss	17	4	9	8	38	

Table 123: How much do you think people risk harming themselves (physically or in other ways) if they: smoke marijuana once or twice a week?

Response	6	8	10	12	Total	
No risk	27.9	11.4	18.3	24.8	20.2	
Slight risk	7.2	7.0	13.3	22.6	11.3	
Moderate risk	16.7	18.8	24.4	23.3	20.3	
Great risk	48.2	62.9	43.9	29.3	48.3	
N of Valid	222	229	180	133	764	
N of Miss	18	6	9	9	42	

Table 124: How much do you think people risk harming themselves (physically or in other ways) if they: take one or two drinks of an alcoholic beverage (beer, wine, liquor) nearly every day?

Response	6	8	10	12	Total	
No risk	28.9	11.7	14.5	19.3	18.7	
Slight risk	12.9	19.5	21.8	26.7	19.4	
Moderate risk	14.2	26.0	30.2	24.4	23.2	
Great risk	44.0	42.9	33.5	29.6	38.7	
N of Valid	225	231	179	135	770	
N of Miss	15	4	10	7	36	

Table 125: How much do you think people risk harming themselves (physically or in other ways) if they: have five or more drinks of an alcoholic beverage once or twice each weekend?

Response	6	8	10	12	Total	
No risk	27.1	10.0	12.8	14.1	16.4	
Slight risk	10.7	9.5	11.7	20.0	12.2	
Moderate risk	15.1	22.1	28.5	25.2	22.1	
Great risk	47.1	58.4	46.9	40.7	49.4	
N of Valid	225	231	179	135	770	
N of Miss	15	4	10	7	36	

Table 126: How much do you think people risk harming themselves (physically or in other ways) if they: use prescription drugs that are not prescribed to them?

Response	6	8	10	12	Total
No risk	25.3	9.1	7.3	9.6	13.5
Slight risk	2.7	3.5	3.9	2.2	3.1
Moderate risk	12.0	15.6	16.3	19.9	15.5
Great risk	60.0	71.9	72.5	68.4	67.9
N of Valid	225	231	178	136	770
N of Miss	15	4	11	6	36

Table 127: How much do you think people risk harming themselves (physically or in other ways) if they: use non-prescription drugs to get high?

Response	6	8	10	12	Total	
No risk	25.4	9.5	7.3	10.3	13.8	
Slight risk	4.5	2.2	6.2	4.4	4.2	
Moderate risk	8.5	13.0	10.7	16.2	11.7	
Great risk	61.6	75.3	75.8	69.1	70.4	
N of Valid	224	231	178	136	769	
N of Miss	16	4	11	6	37	

Table 128: Have you ever used smokeless tobacco (chew, snuff, plug, dipping tobacco, or chewing tobacco)?

Response	6	8	10	12	Total
Never	90.9	82.3	77.0	61.3	80.0
Once or Twice	6.5	9.9	9.6	19.7	10.5
Once in a while but not regularly	1.7	3.9	6.2	2.2	3.5
Regularly in the past	0.0	0.9	2.2	6.6	1.9
Regularly now	0.9	3.0	5.1	10.2	4.1
N of Valid	232	232	178	137	779
N of Miss	8	3	11	5	27

Table 129: How often have you taken smokeless tobacco during the past 30 days?

Response	6	8	10	12	Total
Not at all	97.8	92.7	90.4	86.9	92.7
Once or twice	0.9	4.3	3.9	3.6	3.1
Once or twice per week	0.4	0.0	1.1	1.5	0.6
Three to five times per week	0.4	1.3	0.6	0.7	0.8
About once a day	0.0	0.9	0.0	0.7	0.4
More than once a day	0.4	0.9	3.9	6.6	2.4
N of Valid	232	233	178	137	78
N of Miss	8	2	11	5	26

Table 130: Have you ever smoked cigarettes?

Response	6	8	10	12	Total		
Never	86.2	78.9	60.1	37.4	69.4		
Once or Twice	12.5	10.3	16.3	20.1	14.1		
Once in a while but not regularly	0.4	7.3	10.1	15.1	7.3		
Regularly in the past	0.9	2.2	6.2	7.9	3.7		
Regularly now	0.0	1.3	7.3	19.4	5.5		
N of Valid	232	232	178	139	781		
N of Miss	8	3	11	3	25		

Table 131: How frequently have you smoked cigarettes during the past 30 days?

Response	6	8	10	12	Total
Not at all	99.6	93.5	83.1	68.3	88.5
Less than one cigarette per day	0.4	4.7	8.4	8.6	5.0
One to five cigarettes per day	0.0	1.3	6.2	10.8	3.7
About one-half pack per day	0.0	0.4	1.1	7.9	1.8
About one pack per day	0.0	0.0	1.1	2.9	0.8
About one and one-half packs per day	0.0	0.0	0.0	0.7	0.1
Two packs or more per day	0.0	0.0	0.0	0.7	0.1
N of Valid	231	232	178	139	780
N of Miss	9	3	11	3	2

Table 132: Which statement best describes rules about smoking inside your home?

Response	6	8	10	12	Total	
Smoking is not allowed anywhere inside	68.8	69.7	67.2	69.3	68.8	
your home						
Smoking is allowed in some places and at	5.2	6.6	7.3	4.4	6.0	
some times						
Smoking is allowed anywhere inside the	5.2	2.2	3.4	7.3	4.3	
home						
There are no rules about smoking inside	2.6	5.7	8.5	8.0	5.8	
the home						
l don't know	18.2	15.8	13.6	10.9	15.1	
N of Valid	231	228	177	137	773	
N of Miss	9	7	12	5	33	

Response	6	8	10	12	Total	
Smoking is never allowed in any car	58.5	56.5	60.5	53.6	57.5	
Smoking is allowed sometimes or in some	12.2	14.3	13.6	21.7	14.9	
cars						
Smoking is allowed in any car anytime	4.4	3.9	5.1	5.8	4.7	
There are no rules about smoking in the	4.8	8.3	10.7	5.1	7.2	
car						
We do not have a family car	1.7	0.4	0.6	4.3	1.6	
l don't know	18.3	16.5	9.6	9.4	14.2	
N of Valid	229	230	177	138	774	
N of Miss	11	5	12	4	32	

Table 133: Which statement best describes rules about smoking in your family cars?

Table 134: During this school year, were you taught in any of your classes about the dangers of tobacco use?

Response	6	8	10	12	Total	
Strongly agree	53.3	33.0	19.0	20.4	33.5	
Agree	27.6	38.4	20.1	15.3	26.8	
Disagree	4.4	6.7	17.9	16.1	10.3	
Strongly disagree	4.0	8.0	25.1	31.4	15.0	
l don't know	10.7	13.8	17.9	16.8	14.4	
N of Valid	225	224	179	137	765	
N of Miss	15	11	10	5	41	

Table 135: During the past 12 months, have you participated in any community activities to discourage people your age from using cigarettes, chewing tobacco, snuff, dip or cigars?

Response	6	8	10	12	Total	
Strongly agree 2	26.4	14.7	12.4	14.0	17.4	
Agree 2	20.5	17.0	9.0	14.0	15.6	
Disagree 1	L4.1	15.6	22.5	18.4	17.3	
Strongly disagree 1	15.0	23.2	36.0	39.7	26.8	
I don't know 2	24.1	29.5	20.2	14.0	23.0	
N of Valid	220	224	178	136	758	
N of Miss	20	11	11	6	48	

Response	6	8	10	12	Total	
None	96.5	91.8	79.5	62.5	85.2	
Once	1.8	3.0	9.1	10.3	5.3	
Twice	0.9	4.3	5.7	14.0	5.3	
3-5 times	0.0	0.9	3.4	8.1	2.5	
6-9 times	0.0	0.0	0.0	2.2	0.4	
10 or more times	0.9	0.0	2.3	2.9	1.3	
N of Valid	228	231	176	136	771	
N of Miss	12	4	13	6	35	

Table 136: Think back over the last two weeks. How many times have you had five or more alcoholic drinks in a row?

Table 137: During the past 30 days, how many times did you ride in a car or other vehicle driven by someone who had been drinking alcohol or using drugs to get high?

Response	6	8	10	12	Total
0 times	87.0	81.8	83.3	70.1	81.6
1 time	5.7	8.2	7.5	8.0	7.3
2 or 3 times	2.2	4.3	5.2	12.4	5.3
4 or 5 times	0.4	0.9	1.1	2.2	1.0
6 or more times	4.8	4.8	2.9	7.3	4.8
N of Valid	230	231	174	137	77
N of Miss	10	4	15	5	3

Table 138: During the past 30 days, how many times did you drive a car or other vehicle when you had been drinking alcohol or using drugs to get high?

Response	6	8	10	12	Total	
I did not drive a car in the past 30 days	50.2	44.6	25.4	10.1	35.6	
0 times	46.6	53.7	69.9	72.5	58.7	
1 time	0.5	1.3	2.3	8.0	2.5	
2 or 3 times	0.9	0.0	1.7	2.9	1.2	
4 or 5 times	0.0	0.4	0.6	1.4	0.5	
6 or more times	1.8	0.0	0.0	5.1	1.4	
N of Valid	219	231	173	138	761	
N of Miss	21	4	16	4	45	

Response	6	8	10	12	Total	
I did not drink alcohol in the past year	92.1	78.5	47.7	27.9	66.5	
I bought it myself with a fake ID	0.4	0.0	0.6	1.5	0.5	
I bought it myself without a fake ID	0.0	0.0	0.6	0.0	0.1	
I got it from someone I know age 21 or	1.3	6.1	17.2	27.2	11.0	
older						
I got it from someone I know under age	0.0	1.8	10.3	8.8	4.4	
21						
I got it from my brother or sister	0.0	1.3	2.9	3.7	1.7	
I got it from home with my parents' per-	1.3	2.6	4.0	8.1	3.5	
mission						
I got it from home without my parents'	0.9	3.5	4.0	2.2	2.6	
permission						
I got it from another relative	0.4	3.5	3.4	5.1	2.9	
A stranger bought it for me	0.4	0.0	1.7	3.7	1.2	
I took it from a store or shop	0.0	0.0	0.0	0.0	0.0	
Other	3.1	2.6	7.5	11.8	5.5	
N of Valid	227	228	174	136	765	
N of Miss	13	7	15	6	41	

Table 139: If you drank alcohol (not just a sip or taste) in the past year, how did you usually get it?

Table 140: If you drank alcohol (not just a sip or taste) in the past year, where did you usually drink it?

Response	6	8	10	12	Total
I did not drink alcohol in the past year	93.2	78.2	48.8	29.1	67.2
at my home	3.2	8.0	11.6	15.7	8.8
at someone else's home	2.7	8.9	27.9	44.0	17.7
at an open area like a park, beach, field,	0.9	2.7	7.6	8.2	4.2
back road, woods, or a street corner					
at a sporting event or concert	0.0	0.9	0.0	2.2	0.7
at a restaurant, bar, or a nightclub	0.0	0.0	1.2	0.0	0.3
at an empty building or a construction	0.0	0.4	0.0	0.0	0.1
site					
at a hotel/motel	0.0	0.9	1.2	0.0	0.5
in a car	0.0	0.0	1.7	0.0	0.4
at school	0.0	0.0	0.0	0.7	0.1
N of Valid	222	225	172	134	753
N of Miss	18	10	17	8	53

6 8 10 12 Total Response Neither approve nor disapprove 26.2 20.8 30.6 31.4 26.5 Somewhat disapprove 6.7 12.1 22.0 27.0 15.4 Strongly disapprove 48.9 35.8 32.8 48.9 43.1 Don't know or can't say 18.2 18.2 11.6 8.8 15.0 N of Valid 225 231 173 766 137 N of Miss 15 4 16 5 40

Table 141: How do you feel about someone your age having one or two drinks of an alcoholic beverage nearly every day?

Table 142: On how many occasions have you had alcoholic beverages (beer, wine or hard liquor) to drink in your lifetime - more than just a few sips?

Response	6	8	10	12	Total
0	85.0	69.3	40.3	25.4	59.5
01/02/13	9.3	13.4	17.6	13.0	13.1
03/05/13	1.3	8.2	10.8	10.1	7.1
06/09/13	1.8	2.6	8.5	10.1	5.1
10/19/13	0.9	3.0	8.5	9.4	4.8
20-39	0.4	0.0	5.7	13.0	3.8
40	1.3	3.5	8.5	18.8	6.7
N of Valid	227	231	176	138	772
N of Miss	13	4	13	4	34

Table 143: On how many occasions have you drunk one of more drinks of an alcoholic beverage during the past 30 days?

Response	6	8	10	12	Total
0	96.9	88.7	72.2	51.1	80.6
01/02/13	1.3	7.8	13.6	21.2	9.6
03/05/13	1.3	2.2	3.4	11.7	3.9
06/09/13	0.4	0.9	4.5	10.9	3.4
10/19/13	0.0	0.0	3.4	2.9	1.
20-39	0.0	0.0	1.7	0.7	C
40	0.0	0.4	1.1	1.5	
N of Valid	227	230	176	137	
N of Miss	13	5	13	5	3

Response	6	8	10	12	Total
0	99.1	95.7	78.7	60.6	86.6
01/02/13	0.4	2.2	5.7	8.8	3.6
03/05/13	0.0	0.0	3.4	7.3	2.1
06/09/13	0.0	0.4	1.7	2.9	1.0
10/19/13	0.0	0.9	3.4	8.8	2.6
20-39	0.4	0.4	1.1	1.5	0.8
40	0.0	0.4	5.7	10.2	3.3
N of Valid	227	230	174	137	768
N of Miss	13	5	15	5	38

Table 144: On how many occasions have you used marijuana (grass, pot) or hashish (hash, hash oil) in your lifetime?

Table 145: On how many occasions have you used marijuana (grass, pot) or hashish (hash, hash oil) during the past 30 days?

Response	6	8	10	12	Total
0	100.0	97.8	90.2	79.6	93.5
01/02/13	0.0	0.9	4.0	8.0	2.6
03/05/13	0.0	0.4	1.2	5.1	1.3
06/09/13	0.0	0.4	0.6	0.0	0.3
10/19/13	0.0	0.0	1.2	0.0	0.3
20-39	0.0	0.4	2.9	2.2	1.2
40	0.0	0.0	0.0	5.1	0.9
N of Valid	228	232	173	137	7
N of Miss	12	3	16	5	

Table 146: On how many occasions have you used LSD or other psychedelics in your lifetime?

Response	6	8	10	12	Total
0	100.0	100.0	98.3	99.3	99.5
01/02/13	0.0	0.0	0.6	0.7	0
03/05/13	0.0	0.0	0.0	0.0	
06/09/13	0.0	0.0	1.1	0.0	
10/19/13	0.0	0.0	0.0	0.0	
20-39	0.0	0.0	0.0	0.0	
40	0.0	0.0	0.0	0.0	
N of Valid	226	232	174	137	
N of Miss	14	3	15	5	

Response	6	8	10	12	Total
0	100.0	100.0	99.4	100.0	99.9
01/02/13	0.0	0.0	0.0	0.0	0.0
03/05/13	0.0	0.0	0.6	0.0	0.1
06/09/13	0.0	0.0	0.0	0.0	0.0
10/19/13	0.0	0.0	0.0	0.0	0.0
20-39	0.0	0.0	0.0	0.0	0.0
40	0.0	0.0	0.0	0.0	0.0
N of Valid	226	232	174	137	769
N of Miss	14	3	15	5	37

Table 147: On how many occasions have you used LSD or other psychedelics during the past 30 days?

Table 148: On how many occasions have you used cocaine or crack in your lifetime?

Response	6	8	10	12	Total
0	100.0	100.0	98.3	98.5	99.4
01/02/13	0.0	0.0	1.1	1.5	0
03/05/13	0.0	0.0	0.0	0.0	
06/09/13	0.0	0.0	0.0	0.0	
10/19/13	0.0	0.0	0.6	0.0	
20-39	0.0	0.0	0.0	0.0	
40	0.0	0.0	0.0	0.0	
N of Valid	228	232	174	137	
N of Miss	12	3	15	5	

Table 149: On how many occasions have you used cocaine or crack during the past 30 days?

Response	6	8	10	12	Total
0	100.0	100.0	99.4	100.0	99
01/02/13	0.0	0.0	0.6	0.0	
03/05/13	0.0	0.0	0.0	0.0	
06/09/13	0.0	0.0	0.0	0.0	
10/19/13	0.0	0.0	0.0	0.0	
20-39	0.0	0.0	0.0	0.0	
40	0.0	0.0	0.0	0.0	
N of Valid	227	231	174	137	
N of Miss	13	4	15	5	

Table 150: On how many occasions have you sniffed glue, breathed the contents of an aerosol spray can, or inhaled other gases or sprays, in order to get high in your lifetime?

Response	6	8	10	12	Total
0	98.2	94.3	91.9	92.7	94.7
01/02/13	1.8	3.9	4.1	5.1	3.5
03/05/13	0.0	0.4	2.3	2.2	1.0
06/09/13	0.0	0.0	0.0	0.0	0.0
10/19/13	0.0	1.3	0.6	0.0	0.5
20-39	0.0	0.0	1.2	0.0	0.3
40	0.0	0.0	0.0	0.0	0.0
N of Valid	228	230	172	137	767
N of Miss	12	5	17	5	39

Table 151: On how many occasions have you sniffed glue, breathed the contents of an aerosol spray can, or inhaled other gases or sprays, in order to get high during the past 30 days?

Response	6	8	10	12	Total
0	100.0	97.8	98.8	100.0	99.1
01/02/13	0.0	1.7	0.6	0.0	0.7
03/05/13	0.0	0.0	0.0	0.0	0.0
06/09/13	0.0	0.0	0.6	0.0	0.1
10/19/13	0.0	0.4	0.0	0.0	0.1
20-39	0.0	0.0	0.0	0.0	0.0
40	0.0	0.0	0.0	0.0	0.0
N of Valid	228	230	173	137	768
N of Miss	12	5	16	5	38

Response	6	8	10	12	Total
0	100.0	100.0	100.0	100.0	100.0
01/02/13	0.0	0.0	0.0	0.0	0.0
03/05/13	0.0	0.0	0.0	0.0	0.0
06/09/13	0.0	0.0	0.0	0.0	0.0
10/19/13	0.0	0.0	0.0	0.0	0.0
20-39	0.0	0.0	0.0	0.0	0.0
40	0.0	0.0	0.0	0.0	0.0
N of Valid	225	232	172	137	766
N of Miss	15	3	17	5	40

Table 152: On how many occasions have you used Daztrex in your lifetime?

Table 153: On how many occasions have you used Daztrex during the past 30 days?

Response	6	8	10	12	Total
0	100.0	100.0	100.0	100.0	100.0
01/02/13	0.0	0.0	0.0	0.0	0.0
03/05/13	0.0	0.0	0.0	0.0	0.0
06/09/13	0.0	0.0	0.0	0.0	0.0
10/19/13	0.0	0.0	0.0	0.0	0.0
20-39	0.0	0.0	0.0	0.0	0.0
40	0.0	0.0	0.0	0.0	0.0
N of Valid	225	232	172	137	766
N of Miss	15	3	17	5	40

Table 154: On how many occasions have you used synthetic marijuana in your lifetime?

Response	6	8	10	12	Total
0	99.6	99.1	93.0	90.5	96.3
01/02/13	0.4	0.0	2.3	5.1	1.6
03/05/13	0.0	0.0	1.2	0.7	0.4
06/09/13	0.0	0.4	0.6	0.0	0.3
10/19/13	0.0	0.0	1.2	1.5	0.5
20-39	0.0	0.4	0.0	0.7	0.3
40	0.0	0.0	1.7	1.5	0.7
N of Valid	226	231	172	137	766
N of Miss	14	4	17	5	40

Response	6	8	10	12	Total
0	100.0	100.0	97.7	100.0	99.5
01/02/13	0.0	0.0	1.7	0.0	0.4
03/05/13	0.0	0.0	0.6	0.0	0.1
06/09/13	0.0	0.0	0.0	0.0	0.0
10/19/13	0.0	0.0	0.0	0.0	0
20-39	0.0	0.0	0.0	0.0	
40	0.0	0.0	0.0	0.0	
N of Valid	227	230	172	137	
N of Miss	13	5	17	5	

Table 155: On how many occasions have you used synthetic marijuana during the past 30 days?

Table 156: On how many occasions have you used methamphetamines (meth, speed, crank, crystal meth) in your lifetime?

Response	6	8	10	12	Total
0	99.6	99.6	97.7	99.3	99.1
01/02/13	0.4	0.0	1.7	0.0	0.5
03/05/13	0.0	0.0	0.6	0.7	0.3
06/09/13	0.0	0.0	0.0	0.0	0.0
10/19/13	0.0	0.0	0.0	0.0	0.0
20-39	0.0	0.0	0.0	0.0	0.0
40	0.0	0.4	0.0	0.0	0.1
N of Valid	226	231	172	136	765
N of Miss	14	4	17	6	41

Table 157: On how many occasions have you used methamphetamines (meth, speed, crank, crystal meth) in the past 30 days?

Response	6	8	10	12	Total
0	100.0	99.6	99.4	100.0	99.
01/02/13	0.0	0.0	0.6	0.0	
03/05/13	0.0	0.0	0.0	0.0	
06/09/13	0.0	0.0	0.0	0.0	
10/19/13	0.0	0.0	0.0	0.0	
20-39	0.0	0.0	0.0	0.0	
40	0.0	0.4	0.0	0.0	
N of Valid	227	231	172	137	
N of Miss	13	4	17	5	

Response	6	8	10	12	Total
0	100.0	99.1	98.2	99.3	99.2
01/02/13	0.0	0.9	0.6	0.7	0.5
03/05/13	0.0	0.0	0.6	0.0	0
06/09/13	0.0	0.0	0.6	0.0	
10/19/13	0.0	0.0	0.0	0.0	
20-39	0.0	0.0	0.0	0.0	
40	0.0	0.0	0.0	0.0	
N of Valid	227	231	171	136	
N of Miss	13	4	18	6	

Table 158: On how many occasions have you used other chemical products (bath salts, plant food, etc.) in your lifetime?

Table 159: On how many occasions have you used other chemical products (bath salts, plant food, etc.) during the past 30 days?

Response	6	8	10	12	Total
0	100.0	100.0	99.4	99.3	99.7
01/02/13	0.0	0.0	0.6	0.7	0
03/05/13	0.0	0.0	0.0	0.0	
06/09/13	0.0	0.0	0.0	0.0	
10/19/13	0.0	0.0	0.0	0.0	
20-39	0.0	0.0	0.0	0.0	
40	0.0	0.0	0.0	0.0	
N of Valid	227	230	171	137	
N of Miss	13	5	18	5	

Table 160: On how many occasions have you used heroin or other opiates in your lifetime?

Response	6	8	10	12	Total
0	100.0	99.1	99.4	98.5	99.3
01/02/13	0.0	0.4	0.0	0.7	0.
03/05/13	0.0	0.4	0.6	0.0	0
06/09/13	0.0	0.0	0.0	0.7	
10/19/13	0.0	0.0	0.0	0.0	
20-39	0.0	0.0	0.0	0.0	
40	0.0	0.0	0.0	0.0	
N of Valid	226	231	171	137	
N of Miss	14	4	18	5	

Response	6	8	10	12	Total
0	100.0	99.6	100.0	99.3	99.7
01/02/13	0.0	0.0	0.0	0.7	0.1
03/05/13	0.0	0.4	0.0	0.0	0.1
06/09/13	0.0	0.0	0.0	0.0	0.0
10/19/13	0.0	0.0	0.0	0.0	0.0
20-39	0.0	0.0	0.0	0.0	0.0
40	0.0	0.0	0.0	0.0	0
N of Valid	226	231	171	137	-
N of Miss	14	4	18	5	

Table 161: On how many occasions have you used heroin or other opiates during the past 30 days?

Table 162: On how many occasions have you used MDMA ('X', 'E', or ecstasy) in your lifetime?

Response	6	8	10	12	Total
0	100.0	100.0	97.7	98.5	99.2
01/02/13	0.0	0.0	1.8	0.7	0.!
03/05/13	0.0	0.0	0.0	0.7	0.
06/09/13	0.0	0.0	0.6	0.0	0
10/19/13	0.0	0.0	0.0	0.0	
20-39	0.0	0.0	0.0	0.0	
40	0.0	0.0	0.0	0.0	
N of Valid	225	230	171	137	ľ
N of Miss	15	5	18	5	

Table 163: On how many occasions have you used MDMA ('X', 'E', or ecstasy) during the past 30 days?

Response	6	8	10	12	Total
0	100.0	100.0	99.4	100.0	99.9
01/02/13	0.0	0.0	0.6	0.0	
03/05/13	0.0	0.0	0.0	0.0	
06/09/13	0.0	0.0	0.0	0.0	
10/19/13	0.0	0.0	0.0	0.0	
20-39	0.0	0.0	0.0	0.0	
40	0.0	0.0	0.0	0.0	
N of Valid	224	231	171	137	
N of Miss	16	4	18	5	

Table 164: On how many occasions have you taken prescription drugs (such as Valium, Xanax, Ritalin, Adderall, OxyContin, Darvocet, or sleeping pills) not prescribed to you in your lifetime?

Response	6	8	10	12	Total
0	98.2	96.5	89.4	86.9	93.7
01/02/13	0.9	1.7	1.2	2.9	1.6
03/05/13	0.4	1.3	2.4	2.9	1.6
06/09/13	0.0	0.4	2.9	2.2	1.2
10/19/13	0.0	0.0	0.6	3.6	0.8
20-39	0.0	0.0	0.0	0.0	0.0
40	0.4	0.0	3.5	1.5	1.2
N of Valid	227	230	170	137	76
N of Miss	13	5	19	5	4

Table 165: On how many occasions have you taken prescription drugs (such as Valium, Xanax, Ritalin, Adderall, OxyContin, Darvocet, or sleeping pills) not prescribed to you during the past 30 days?

Response	6	8	10	12	Total
0	98.7	98.7	91.8	94.9	96.5
01/02/13	0.9	1.3	3.5	4.4	2.2
03/05/13	0.0	0.0	1.2	0.7	0.4
06/09/13	0.4	0.0	0.6	0.0	0.3
10/19/13	0.0	0.0	1.8	0.0	0.4
20-39	0.0	0.0	0.0	0.0	0.0
40	0.0	0.0	1.2	0.0	0.3
N of Valid	226	229	171	136	762
N of Miss	14	6	18	6	4

Table 166: On how many occasions have you taken non-prescription medicines such as diet pills (for example, Dietac, Dexatrim or Prolamine), stay-awake pills (for example No-Doz, Vivarin, or Wake), or cough or cold medicines (robos, DXM, etc.) to get high in your lifetime?

Response	6	8	10	12	Total
0	99.6	97.0	92.9	92.7	96.1
01/02/13	0.4	2.2	0.6	2.9	1.4
03/05/13	0.0	0.4	1.2	2.9	0.9
06/09/13	0.0	0.0	1.2	0.7	0.4
10/19/13	0.0	0.0	2.9	0.0	0.7
20-39	0.0	0.0	0.6	0.0	0.1
40	0.0	0.4	0.6	0.7	0.4
N of Valid	224	230	170	137	761
N of Miss	16	5	19	5	45

Table 167: On how many occasions have you taken non-prescription medicines such as diet pills (for example, Dietac, Dexatrim or Prolamine), stay-awake pills (for example No-Doz, Vivarin, or Wake), or cough or cold medicines (robos, DXM, etc.) to get high during the past 30 days?

Response	6	8	10	12	Total
0	100.0	98.7	95.9	96.4	98.0
01/02/13	0.0	1.3	2.4	3.6	1.6
03/05/13	0.0	0.0	0.6	0.0	0.1
06/09/13	0.0	0.0	0.6	0.0	0.1
10/19/13	0.0	0.0	0.0	0.0	0.0
20-39	0.0	0.0	0.6	0.0	0
40	0.0	0.0	0.0	0.0	
N of Valid	226	230	169	137	
N of Miss	14	5	20	5	

Response	6	8	10	12	Total
0	98.2	94.4	82.8	71.4	88.9
01/02/13	1.8	3.0	10.1	13.5	6.1
03/05/13	0.0	1.3	1.2	9.8	2.4
06/09/13	0.0	0.4	3.0	3.0	1.3
10/19/13	0.0	0.4	2.4	1.5	0.9
20-39	0.0	0.0	0.6	0.0	0.1
40	0.0	0.4	0.0	0.8	0.3
N of Valid	227	231	169	133	760
N of Miss	13	4	20	9	46

Table 168: On how many occasions have you been drunk or very high from drinking alcoholic beverages during the past 30 days?

Table 169: On how many occasions have you drunk flavored alcoholic beverages, sometimes called 'alcopops' (like Mike's Hard Lemonade, Smirnoff Ice, Bacardi Breezers, etc.) in your lifetime?

Response	6	8	10	12	Total
0	96.9	84.4	55.0	45.6	74.6
01/02/13	1.3	7.4	15.8	8.8	7.7
03/05/13	0.4	4.3	8.2	11.8	5.4
06/09/13	0.0	1.3	3.5	6.6	2.4
10/19/13	0.9	0.9	8.2	7.4	3.7
20-39	0.0	0.0	4.7	6.6	2.2
40	0.4	1.7	4.7	13.2	4.1
N of Valid	226	231	171	136	764
N of Miss	14	4	18	6	42

Table 170: On how many occasions have you drunk flavored alcoholic beverages, sometimes called 'alcopops' (like Mike's Hard Lemonade, Smirnoff Ice, Bacardi Breezers, etc.) during the past 30 days?

Response	6	8	10	12	Total
0	98.2	90.9	77.6	69.9	86.4
01/02/13	0.9	7.0	11.8	13.2	7.3
03/05/13	0.9	2.2	5.3	8.8	3.1
06/09/13	0.0	0.0	1.8	3.7	1.
10/19/13	0.0	0.0	2.4	2.2	0
20-39	0.0	0.0	0.0	0.0	
40	0.0	0.0	1.2	2.2	
N of Valid	226	230	170	136	
N of Miss	14	5	19	6	

Table 171: If you used prescription drugs or over the counter drugs without a doctor telling you to use it or for the purpose of getting high, where did you get these drugs?

Response	6	8	10	12	Total
I did not use prescription drugs or over	99.1	96.5	91.0	88.1	94.5
the counter drugs to get high.					
I bought it or took it from a store or shop.	0.4	0.0	1.8	1.5	0.8
I got it from my parents with permission.	0.0	1.3	0.0	0.0	0.4
I got it from home without permission.	0.0	0.9	0.0	0.7	0.4
I got it from a relative with permission.	0.0	0.4	0.0	1.5	0.4
I got it from a relative without permis-	0.0	0.0	0.0	0.0	0.0
sion.					
I got it from a friends home with permis-	0.0	0.0	0.0	0.0	0.0
sion.					
I got it from a friends home without per-	0.0	0.0	0.6	0.0	0.1
mission.					
I got it from a friend while at school.	0.0	0.0	1.2	1.5	0.5
I got it from a friend while at a party.	0.0	0.4	1.8	0.7	0.7
I got it from a friend, elsewhere	0.4	0.4	3.6	5.9	2.1
N of Valid	224	226	166	135	751
N of Miss	16	9	23	7	55

Response	6	8	10	12	Total
None	99.1	94.8	90.4	83.2	93.0
Less than 1 a day	0.4	2.2	4.2	5.8	2.8
1 a day	0.0	0.0	1.8	1.5	0.7
2-3 a day	0.0	2.2	3.0	5.1	2.2
4-6 a day	0.4	0.9	0.0	1.5	0.7
7-10 a day	0.0	0.0	0.0	2.2	0.4
11 or more a day	0.0	0.0	0.6	0.7	0.3
N of Valid	225	230	166	137	758
N of Miss	15	5	23	5	48

Table 172: During the last month, about how many marijuana cigarettes, or the equivalent, did you smoke a day, on the average?

Table 173: How wrong do your friends feel it would be for YOU to: drink alcohol?

Response	6	8	10	12	Total	
Very wrong	82.5	61.3	35.3	34.3	57.1	
Wrong	10.5	23.0	23.4	13.9	17.7	
A little bit wrong	3.9	10.9	19.8	27.0	13.6	
Not wrong at all	3.1	4.8	21.6	24.8	11.5	
N of Valid	228	230	167	137	762	
N of Miss	12	5	22	5	44	

Table 174: How wrong do your friends feel it would be for YOU to: smoke tobacco?

Response	6	8	10	12	Total
Very wrong	89.9	70.4	43.1	30.9	63.2
Wrong	7.0	18.3	18.6	15.4	14.5
A little bit wrong	1.3	5.7	13.2	18.4	8.3
Not wrong at all	1.8	5.7	25.1	35.3	14.1
N of Valid	228	230	167	136	761
N of Miss	12	5	22	6	45

Table 175: How wrong do your friends feel it would be for YOU to: smoke marijuana?

Response	6	8	10	12	Total
Very wrong	93.9	80.0	54.8	46.3	72.6
Wrong	4.4	10.9	15.1	12.5	10.1
A little bit wrong	0.4	4.3	12.7	20.6	7.9
Not wrong at all	1.3	4.8	17.5	20.6	9.3
N of Valid	228	230	166	136	760
N of Miss	12	5	23	6	46

Table 176: How wrong do your friends feel it would be for YOU to: use prescription drugs not prescribed to you

Response	6	8	10	12	Total
Very wrong	94.7	84.3	66.5	69.1	80.8
Wrong	3.5	10.9	18.0	15.4	11.1
A little bit wrong	0.4	1.7	7.8	11.0	4.3
Not wrong at all	1.3	3.0	7.8	4.4	3.8
N of Valid	226	230	167	136	759
N of Miss	14	5	22	6	47

Table 177: How wrong would most adults (over 21) in your neighborhood think it is for kids your age: to use marijuana?

Response	6	8	10	12	Total
Very wrong	93.8	89.1	72.3	71.5	83.7
Wrong	3.1	5.7	15.1	13.1	8.3
A little bit wrong	1.8	3.5	6.6	5.8	4.1
Not wrong at all	1.3	1.7	6.0	9.5	3.9
N of Valid	227	230	166	137	760
N of Miss	13	5	23	5	46

Response 6 8 10 12 Total Very wrong 87.2 72.2 56.6 48.5 69.0 Wrong 5.7 15.7 21.1 19.1 14.5 A little bit wrong 8.7 10.8 19.1 10.1 5.7 Not wrong at all 1.3 3.5 11.413.2 6.3 N of Valid 227 230 166 136 759 N of Miss 5 13 23 6 47

Table 178: How wrong would most adults (over 21) in your neighborhood think it is for kids your age: to drink alcohol?

Table 179: How wrong would most adults (over 21) in your neighborhood think it is for kids your age: to smoke cigarettes?

Response	6	8	10	12	Total
Very wrong	88.7	79.1	60.2	48.5	72.3
Wrong	7.2	11.3	19.3	13.2	12.2
A little bit wrong	2.3	6.5	11.4	22.8	9.3
Not wrong at all	1.8	3.0	9.0	15.4	6.2
N of Valid	222	230	166	136	754
N of Miss	18	5	23	6	52

Table 180: How much do each of the following statements describe your neighborhood? crime and/or drug selling

Response	6	8	10	12	Total	
NO!	80.9	70.4	66.3	60.3	70.8	
no	10.7	18.3	17.8	17.6	15.8	
yes	4.9	6.5	8.6	17.6	8.5	
YES!	3.6	4.8	7.4	4.4	4.9	
N of Valid	225	230	163	136	754	
N of Miss	15	5	26	6	52	

Table 181: How much do each of the following statements describe your neighborhood? fights

Response	6	8	10	12	Total	
NO!	65.6	65.1	59.5	54.8	62.2	
no	15.0	16.2	25.8	22.2	19.0	
yes	11.9	10.9	8.6	17.0	11.8	
YES!	7.5	7.9	6.1	5.9	7.0	
N of Valid	227	229	163	135	754	
N of Miss	13	6	26	7	52	

Table 182: How much do each of the following statements describe your neighborhood? lots of empty or abandoned buildings

Response	6	8	10	12	Total
NO!	77.1	66.8	66.3	65.7	69.6
no	18.5	22.3	24.5	22.4	21.6
yes	3.5	7.4	6.1	9.0	6.2
YES!	0.9	3.5	3.1	3.0	2.5
N of Valid	227	229	163	134	753
N of Miss	13	6	26	8	53

Table 183: How much do each of the following statements describe your neighborhood? lots of graffiti

Response	6	8	10	12	Total	
NO!	81.5	76.4	73.6	74.6	77.0	
no	12.6	17.3	21.5	21.6	17.6	
yes	4.1	4.9	3.1	2.2	3.8	
YES!	1.8	1.3	1.8	1.5	1.6	
N of Valid	222	225	163	134	744	
N of Miss	18	10	26	8	62	

Table 184: I feel safe in my neighborhood.

Response	6	8	10	12	Total	
NO!	11.7	10.6	8.6	8.3	10.1	
no	6.8	5.8	6.7	7.5	6.6	
yes	23.9	31.4	31.3	30.1	28.9	
YES!	57.7	52.2	53.4	54.1	54.4	
N of Valid	222	226	163	133	744	
N of Miss	18	9	26	9	62	

Table 185: If a kid smoked marijuana in your neighborhood would he or she be caught by the police?

Response	6	8	10	12	Total		
NO!	21.2	14.3	29.1	34.1	23.2		
no	18.9	33.6	42.4	44.4	33.2		
yes	21.7	24.2	20.0	11.1	20.1		
YES!	38.2	27.8	8.5	10.4	23.4		
N of Valid	217	223	165	135	740		
N of Miss	23	12	24	7	66		

Table 186: If a kid drank some beer, wine or hard liquor (for example, vodka, whiskey, or gin) in your neighborhood would he or she be caught by the police?

Response	6	8	10	12	Total		
NO!	25.6	17.8	40.0	39.6	29.0		
no	20.9	42.2	38.2	41.0	34.9		
yes	24.2	20.4	16.4	12.7	19.2		
YES!	29.3	19.6	5.5	6.7	16.9		
N of Valid	215	225	165	134	739		
N of Miss	25	10	24	8	67		

Table 187: If a kid carried a handgun in your neighborhood would he or she be caught by the police?

Response	6	8	10	12	Total	
NO!	23.0	15.6	30.3	30.6	23.8	
no	14.1	25.4	33.3	35.1	25.7	
yes	23.0	29.0	19.4	16.4	22.8	
YES!	39.9	29.9	17.0	17.9	27.7	
N of Valid	213	224	165	134	736	
N of Miss	27	11	24	8	70	

Table 188: If you wanted to get some cigarettes, how easy would it be for you to get some?

Response	6	8	10	12	Total
Very hard	78.3	53.8	28.2	17.0	48.2
Sort of hard	8.7	17.3	9.8	7.4	11.4
Sort of easy	5.3	13.3	29.4	13.3	14.7
Very easy	7.7	15.6	32.5	62.2	25.8
N of Valid	207	225	163	135	730
N of Miss	33	10	26	7	76

Table 189: If you wanted to get some beer, wine or hard liquor (for example, vodka, whiskey, or gin), how easy would it be for you to get some?

Response	6	8	10	12	Total		
Very hard	79.1	50.9	22.1	16.3	46.0		
Sort of hard	8.3	16.1	16.6	10.4	12.9		
Sort of easy	4.9	17.4	24.5	31.1	18.0		
Very easy	7.8	15.6	36.8	42.2	23.1		
N of Valid	206	224	163	135	728		
N of Miss	34	11	26	7	78		

Response	6	8	10	12	Total
Very hard	94.7	87.9	68.5	59.3	80.2
Sort of hard	2.4	7.2	15.4	25.9	11.2
Sort of easy	1.9	2.7	7.4	8.1	4.5
Very easy	1.0	2.2	8.6	6.7	4.1
N of Valid	206	223	162	135	726
N of Miss	34	12	27	7	80

Table 190: If you wanted to get a drug like cocaine, LSD, or amphetamines, how easy would it be for you to get some?

Table 191: If you wanted to get a handgun, how easy would it be for you to get one?

Response	6	8	10	12	Total			
Very hard 76.	4 68.	8	47.5	43.7	61.6			
Sort of hard 8.	7 11.	2	16.7	17.0	12.8			
Sort of easy 7.	2 8.	5	18.5	16.3	11.8			
Very easy 7.	7 11.	6	17.3	23.0	13.9			
N of Valid 20	8 22	4	162	135	729			
N of Miss 3	2 1	1	27	7	77			

Table 192: If you wanted to get some marijuana, how easy would it be for you to get some?

Response 6	5 8	8 10	12	Total	
Very hard 92.7	80.1	42.9	31.9	66.4	
Sort of hard 3.4	7.2	10.6	7.4	6.9	
Sort of easy 1.5	5.4	15.5	14.8	8.3	
Very easy 2.4	- 7.2	31.1	45.9	18.4	
N of Valid 200	22	. 161	135	723	
N of Miss 34	- 14	28	7	83	

Response 6	8	10	12	Total	
Very hard 90.8	73.0	46.3	40.7	66.1	
Sort of hard 4.3	7.2	16.0	14.8	9.8	
Sort of easy 1.4	9.0	16.0	20.7	10.6	
Very easy 3.4	10.8	21.6	23.7	13.5	
N of Valid 207	222	162	135	726	
N of Miss 33	13	27	7	80	

Table 193: If you wanted to get prescription drugs for the purpose of getting high, how easy would it be for you to get some?

Table 194: If you wanted to get synthetic marijuana such as K2 or chemical products such as bath salts to get high, how easy would it be for you to get some?

Response	6	8	10	12	Total
Very hard	93.7	88.8	63.1	54.8	78.2
Sort of hard	2.9	4.0	11.9	19.3	8.3
Sort of easy	1.0	3.6	11.2	11.1	5.9
Very easy	2.4	3.6	13.8	14.8	7.6
N of Valid	207	223	160	135	725
N of Miss	33	12	29	7	81

Table 195: If you wanted to get steroids to enhance athletic performance, how easy would it be for you to get some?

Response	6	8	10	12	Total
Very hard	91.8	84.8	66.0	57.0	77.4
Sort of hard	2.9	6.3	13.0	13.3	8.1
Sort of easy	2.9	5.4	9.3	16.3	7.6
Very easy	2.4	3.6	11.7	13.3	6.9
N of Valid	207	223	162	135	727
N of Miss	33	12	27	7	79

Table 196: During the past 12 months, have you participated in any alcohol prevention programs or seen any alcohol prevention messages in your school or community? Yes, a school-based program focused on preventing underage drinking and/or drinking and driving.

Response	6	8	10	12	Total
No	58.8	63.4	89.4	84.5	71.8
Yes	41.2	36.6	10.6	15.5	28.2
N of Valid	240	235	189	142	806
N of Miss	0	0	0	0	0

Table 197: During the past 12 months, have you participated in any alcohol prevention programs or seen any alcohol prevention messages in your school or community? Yes, a community-based program focused on preventing underage drinking and/or drinking and driving (for example, through your church or temple or through youth groups like Boys and Girls Club or 4-H).

Response	6	8	10	12	Total
No	90.0	94.9	92.1	92.3	92.3
Yes	10.0	5.1	7.9	7.7	7.7
N of Valid	240	235	189	142	806
N of Miss	0	0	0	0	0

Table 198: During the past 12 months, have you participated in any alcohol prevention programs or seen any alcohol prevention messages in your school or community? Yes, a media campaign addressing underage drinking and/or drinking and driving (for example, newspaper ads, posters, pamphlets, radio, TV).

Response	6	8	10	12	Total
No	89.6	92.3	88.9	90.1	90.3
Yes	10.4	7.7	11.1	9.9	9.7
N of Valid	240	235	189	142	806
N of Miss	0	0	0	0	0

Table 199: During the past 12 months, have you participated in any alcohol prevention programs or seen any alcohol prevention messages in your school or community? No

Response	6	8	10	12	Total
No	59.2	46.8	36.5	31.7	45.4
Yes	40.8	53.2	63.5	68.3	54.6
N of Valid	240	235	189	142	806
N of Miss	0	0	0	0	0

Table 200: How wrong do your parents feel it would be for YOU to: drink beer, wine or hard liquor (for example, vodka, whiskey or gin) regularly?

Response	6	8	10	12	Total
Very wrong	92.4	81.9	75.3	71.6	81.6
Wrong	5.2	11.0	15.4	16.4	11.3
A little bit wrong	1.9	4.8	6.2	8.2	4.9
Not wrong at all	0.5	2.2	3.1	3.7	2.2
N of Valid	211	227	162	134	734
N of Miss	29	8	27	8	72

Table 201: How wrong do your parents feel it would be for YOU to: smoke tobacco?

Response	6	8	10	12	Total
Very wrong	97.2	92.1	85.8	67.9	87.8
Wrong	2.8	4.4	8.0	14.2	6.5
A little bit wrong	0.0	2.6	4.9	9.0	3.5
Not wrong at all	0.0	0.9	1.2	9.0	2.2
N of Valid	211	228	162	134	735
N of Miss	29	7	27	8	71

Table 202: How wrong do your parents feel it would be for YOU to: smoke marijuana?

Response	6	8	10	12	Total
Very wrong	99.5	95.6	90.1	80.5	92.7
Wrong	0.5	2.2	6.8	7.5	3.7
A little bit wrong	0.0	0.9	1.9	6.0	1.8
Not wrong at all	0.0	1.3	1.2	6.0	1.8
N of Valid	210	226	162	133	731
N of Miss	30	9	27	9	75

Table 203: How wrong do your parents feel it would be for YOU to: use prescription drugs not prescribed to you?

Response	6	8	10	12	Total
Very wrong	98.6	94.2	92.6	90.3	94.4
Wrong	1.4	4.0	4.9	4.5	3.5
A little bit wrong	0.0	1.3	1.2	3.0	1.2
Not wrong at all	0.0	0.4	1.2	2.2	0.8
N of Valid	211	226	162	134	73
N of Miss	29	9	27	8	7

Table 204: How wrong do your parents feel it would be for YOU to: steal something worth more than \$5?

Response	6	8	10	12	Total
Very wrong	88.6	90.3	85.2	90.3	88.7
Wrong	10.0	7.5	11.1	6.7	8.9
A little bit wrong	1.4	1.8	3.1	1.5	1.9
Not wrong at all	0.0	0.4	0.6	1.5	0.5
N of Valid	210	226	162	134	732
N of Miss	30	9	27	8	74

Table 205: How wrong do your parents feel it would be for YOU to: draw graffiti, write things, or draw pictures on buildings or other property (without the owner's permission)?

Response	6	8	10	12	Total
Very wrong	90.9	91.1	87.7	84.3	89.0
Wrong	6.2	5.3	7.4	11.9	7.3
A little bit wrong	1.9	1.3	3.1	0.7	1.8
Not wrong at all	1.0	2.2	1.9	3.0	1.9
N of Valid	209	225	162	134	730
N of Miss	31	10	27	8	76

Table 206: How wrong do your parents feel it would be for YOU to: pick a fight with someone?

Response	6	8	10	12	Total
Very wrong	77.9	70.8	65.4	64.9	70.5
Wrong	13.5	17.7	20.4	15.7	16.7
A little bit wrong	7.2	9.7	11.7	14.9	10.4
Not wrong at all	1.4	1.8	2.5	4.5	2.3
N of Valid	208	226	162	134	730
N of Miss	32	9	27	8	76

Table 207: During the past 12 months, have you talked with at least one of your parents about the dangers of underage drinking and/or drinking and driving? By parents, we mean either your biological parents, adoptive parents, stepparents, or adult guardians - whether or not they live with you.

Response	6	8	10	12	Total
No	44.4	47.9	50.3	53.1	48.5
Yes	55.6	52.1	49.7	46.9	51.5
N of Valid	189	215	151	130	685
N of Miss	51	20	38	12	121

Table 208: The rules in my family are clear.

Response	6	8	10	12	Total	
NO!	8.3	4.5	5.0	5.2	5.8	
no	6.3	8.1	8.7	8.2	7.7	
yes	21.5	26.5	37.9	35.8	29.3	
YES!	63.9	61.0	48.4	50.7	57.1	
N of Valid	205	223	161	134	723	
N of Miss	35	12	28	8	83	

Table 209: People in my family often insult or yell at each other.

Response	6	8	10	12	Total	
NO!	44.2	33.5	27.3	24.6	33.6	
no	25.5	35.7	44.1	44.0	36.2	
yes	19.7	21.3	22.4	17.2	20.3	
YES!	10.6	9.5	6.2	14.2	9.9	
N of Valid	208	221	161	134	724	
N of Miss	32	14	28	8	82	

Table 210: When I am not at home, one of my parents knows where I am and who I am with.

Response	6	8	10	12	Total
NO!	6.4	5.0	3.1	5.3	5.0
no	4.9	5.4	6.9	6.8	5.8
yes	15.8	24.8	40.0	42.1	28.8
YES!	72.9	64.9	50.0	45.9	60.3
N of Valid	203	222	160	133	718
N of Miss	37	13	29	9	88

Table 211: We argue about the same things in my family over and over.

Response	6	8	10	12	Total
NO! 47	7.6	33.6	23.0	23.3	33.3
no 26	ô.2	32.7	38.5	31.6	32.0
yes 14	1.6	22.9	26.7	33.1	23.2
YES! 11	L.7	10.8	11.8	12.0	11.5
N of Valid 20	06	223	161	133	723
N of Miss	34	12	28	9	83

Table 212: If you drank some beer or wine or liquor (for example, vodka, whiskey, or gin) without your parents' permission, would you be caught by your parents?

Response	6	8	10	12	Total	
NO!	15.9	12.1	18.1	24.1	16.7	
no	6.5	18.8	34.4	39.1	22.6	
yes	9.0	20.5	20.6	19.5	17.1	
YES!	68.7	48.7	26.9	17.3	43.6	
N of Valid	201	224	160	133	718	
N of Miss	39	11	29	9	88	

Table 213: My family has clear rules about alcohol and drug use.

Response	6	8	10	12	Total	
NO!	10.1	7.7	6.9	9.9	8.6	
no	8.5	6.8	11.3	13.7	9.6	
yes	11.6	22.5	30.2	30.5	22.6	
YES!	69.8	63.1	51.6	45.8	59.2	
N of Valid	199	222	159	131	711	
N of Miss	41	13	30	11	95	

Table 214: If you carried a handgun without your parents' permission, would you be caught by your parents?

Response	6	8	10	12	Total	
NO!	15.2	9.5	10.1	12.2	11.7	
no	3.0	9.9	13.3	19.1	10.5	
yes	10.2	19.8	31.6	24.4	20.6	
YES!	71.6	60.8	44.9	44.3	57.2	
N of Valid	197	222	158	131	708	
N of Miss	43	13	31	11	98	

Table 215: If you skipped school would you be caught by your parents?

Response	6	8	10	12	Total	
NO!	13.1	5.9	11.4	15.3	10.9	
no	2.5	10.8	19.0	27.5	13.4	
yes	15.2	20.3	32.9	22.1	22.0	
YES!	69.2	63.1	36.7	35.1	53.7	
N of Valid	198	222	158	131	709	
N of Miss	42	13	31	11	97	

Table 216: My parents ask if I've gotten my homework done.

Response	6	8	10	12	Total	
NO!	10.0	5.9	7.6	15.3	9.2	
no	3.5	8.6	9.5	20.6	9.6	
yes	21.0	29.9	38.0	31.3	29.4	
YES!	65.5	55.7	44.9	32.8	51.8	
N of Valid	200	221	158	131	710	
N of Miss	40	14	31	11	96	

Table 217: People in my family have serious arguments.

Response	6	8	10	12	Total	
NO!	46.5	38.2	28.7	34.4	37.7	
no	31.5	38.2	45.2	44.3	39.0	
yes	11.0	13.6	19.1	12.2	13.8	
YES!	11.0	10.0	7.0	9.2	9.5	
N of Valid	200	220	157	131	708	
N of Miss	40	15	32	11	98	

Table 218: Would your parents know if you did not come home on time?

Response	6	8	10	12	Total
NO!	11.7	5.4	6.3	7.6	7.8
no	5.6	8.5	8.9	22.1	10.3
yes	21.8	26.0	35.4	24.4	26.7
YES!	60.9	60.1	49.4	45.8	55.3
N of Valid	197	223	158	131	709
N of Miss	43	12	31	11	97

Table 219: Have any of your brothers or sisters ever: drunk beer, wine or hard liquor (for example, vodka, whiskey or gin)?

Response	6	8	10	12	Total
No	76.6	60.1	41.8	31.3	55.5
Yes	21.4	36.8	49.7	62.6	40.0
I don't have any brothers or sisters	2.0	3.1	8.5	6.1	4.5
N of Valid	201	223	153	131	708
N of Miss	39	12	36	11	98

Table 220: Have any of your brothers or sisters ever: smoked marijuana?

Response	6	8	10	12	Total
No	94.0	84.3	71.9	60.3	79.9
Yes	4.0	11.7	19.6	33.6	15.3
I don't have any brothers or sisters	2.0	4.0	8.5	6.1	4.8
N of Valid	201	223	153	131	708
N of Miss	39	12	36	11	98

Response	6	8	10	12	Total	
No	82.7	65.2	57.5	45.8	64.9	
Yes	15.3	31.7	34.0	48.1	30.6	
I don't have any brothers or sisters	2.0	3.2	8.5	6.1	4.5	
N of Valid	202	221	153	131	707	
N of Miss	38	14	36	11	99	

Table 221: Have any of your brothers or sisters ever: smoked cigarettes?

Table 222: Have any of your brothers or sisters ever: taken a handgun to school?

Response	6	8	10	12	Total
No	97.0	94.6	89.6	90.1	93.4
Yes	1.0	1.8	1.9	3.1	1.8
I don't have any brothers or sisters	2.0	3.6	8.4	6.9	4.8
N of Valid	200	223	154	131	708
N of Miss	40	12	35	11	98

Table 223: Have any of your brothers or sisters ever: been suspended or expelled from school?

Response	6	8	10	12	Total	
No	79.1	71.3	63.6	65.1	70.7	
Yes	18.9	24.7	27.9	27.9	24.3	
I don't have any brothers or sisters	2.0	4.0	8.4	7.0	5.0	
N of Valid	201	223	154	129	707	
N of Miss	39	12	35	13	99	

Table 224: Have you changed homes in the past year (the last 12 months)?

Response	6	8	10	12	Total		
No	73.4	75.8	80.1	81.8	77.2		
Yes	26.6	24.2	19.9	18.2	22.8		
N of Valid	199	223	156	132	710		
N of Miss	41	12	33	10	96		

Table 225: How many times have you changed homes since kindergarten?

Response	6	8	10	12	Total	
Never	44.8	36.0	37.9	38.2	39.3	
1 or 2 times	33.3	28.9	26.1	29.0	29.6	
3 or 4 times	12.4	18.7	21.6	16.0	17.0	
5 or 6 times	6.0	8.9	7.2	9.9	7.9	
7 or more times	3.5	7.6	7.2	6.9	6.2	
N of Valid	201	225	153	131	710	
N of Miss	39	10	36	11	96	

Table 226: Have you changed schools (including changing from elementary to middle and middle to high school) in the past year?

Response	6	8	10	12	Total	
No	51.0	70.8	75.8	78.6	67.9	
Yes	49.0	29.2	24.2	21.4	32.1	
N of Valid	194	219	153	131	697	
N of Miss	46	16	36	11	109	

Table 227: How many times have you changed schools since kindergarten (including changing from elementary to middle and middle to high school)?

Response	6	8	10	12	Total
Never	29.5	21.9	27.9	31.1	27.0
1 or 2 times	39.9	40.6	16.2	17.4	30.7
3 or 4 times	21.2	29.0	29.2	20.5	25.3
5 or 6 times	7.3	4.0	18.2	20.5	11.1
7 or more times	2.1	4.5	8.4	10.6	5.8
N of Valid	193	224	154	132	703
N of Miss	47	11	35	10	103

Table 228: Has anyone in your family ever had severe alcohol or drug problems?

Response	6	8	10	12	Total
No	78.6	75.4	56.9	54.5	68.4
Yes	21.4	24.6	43.1	45.5	31.6
N of Valid	196	224	153	132	705
N of Miss	44	11	36	10	101

Table 229: About how many adults (over 21) have you known personally who in the past year have: used marijuana, crack, cocaine, or other drugs?

Response	6	8	10	12	Total	
0	82.0	74.1	52.3	43.5	65.8	
1	8.8	13.8	16.3	14.5	13.1	
2	3.6	4.5	9.8	10.7	6.6	
03/04/13	2.6	3.6	5.2	11.5	5.1	
5	3.1	4.0	16.3	19.8	9.4	
N of Valid	194	224	153	131	702	
N of Miss	46	11	36	11	104	

Table 230: About how many adults (over 21) have you known personally who in the past year have: sold or dealt drugs?

Response	6	8	10	12	Total
0	86.7	82.4	69.9	66.2	77.9
0	00.7	02.4	09.9	00.2	11.9
1	8.7	8.6	9.2	10.0	9.0
2	1.5	2.7	6.5	6.9	4.0
03/04/13	1.0	3.6	5.2	4.6	3.4
5	2.1	2.7	9.2	12.3	5
N of Valid	195	222	153	130	
N of Miss	45	13	36	12	

Table 231: About how many adults (over 21) have you known personally who in the past year have: done other things that could get them in trouble with the police, like stealing, selling stolen goods, mugging or assaulting others, etc.?

Response	6	8	10	12	Total
0	84.0	78.9	62.7	63.8	74.0
1	7.2	12.1	15.7	13.1	1
2	6.2	1.3	7.2	8.5	
03/04/13	0.5	4.5	7.2	3.1	
5	2.1	3.1	7.2	11.5	
N of Valid	194	223	153	130	
N of Miss	46	12	36	12	

Response	6	8	10	12	Total	
0	71.1	49.3	25.5	24.6	45.6	
1	13.9	19.7	18.3	9.2	15.9	
2	5.7	9.0	10.5	12.3	9.0	
03/04/13	2.6	7.2	13.7	9.2	7.7	
5	6.7	14.8	32.0	44.6	21.9	
N of Valid	194	223	153	130	700	
N of Miss	46	12	36	12	106	

Table 232: About how many adults (over 21) have you known personally who in the past year have: gotten drunk or high?

Table 233: Have you seen or heard information about underage drinking in the past 12 months from the following sources? Radio

Response	6	8	10	12	Total	
No	55.3	53.1	58.3	48.1	53.9	
Yes	44.7	46.9	41.7	51.9	46.1	
N of Valid	199	226	151	129	705	
N of Miss	41	9	38	13	101	

Table 234: Have you seen or heard information about underage drinking in the past 12 months from the following sources? TV.

Response	6	8	10	12	Total
No	37.0	34.8	31.4	28.7	33.6
Yes	63.0	65.2	68.6	71.3	66.4
N of Valid	200	224	153	129	706
N of Miss	40	11	36	13	100

Table 235: Have you seen or heard information about underage drinking in the past 12 months from the following sources? Print. This includes information on underage drinking you may have seen in the newspaper, on a billboard, in pamphlets, on stickers, etc.

Response	6	8	10	12	Total
No	43.9	46.0	55.6	46.5	47.6
Yes	56.1	54.0	44.4	53.5	52.4
N of Valid	198	224	151	129	702
N of Miss	42	11	38	13	104

Table 236: Have you seen or heard information about underage drinking in the past 12 months from the following sources? Website or social media? (Facebook, Myspace, website, etc.)

Response	6	8	10	12	Total
No	50.5	47.6	45.7	48.1	48.1
Yes	49.5	52.4	54.3	51.9	51.9
N of Valid	200	225	151	129	705
N of Miss	40	10	38	13	101

Table 237: The next questions ask about your opinions of the information you saw or heard. If you have seen or heard more than one ad, please think about your favorite ad when answering these questions. The information about underage drinking that I saw or heard was convincing.

Response	6	8	10	12	Total	
NO!	34.9	22.5	11.3	20.3	23.1	
no	7.3	14.0	21.3	15.6	14.0	
yes	10.4	25.2	32.7	35.2	24.6	
YES!	32.3	21.2	14.7	16.4	22.0	
I have not seen or heard any ads about	15.1	17.1	20.0	12.5	16.3	
underage drinking in the past 12 months.						
N of Valid	192	222	150	128	692	
N of Miss	48	13	39	14	114	

Table 238: The next questions ask about your opinions of the information you saw or heard. If you have seen or heard more than one ad, please think about your favorite ad when answering these questions. The information about underage drinking that I saw or heard grabbed my attention.

Response	6	8	10	12	Total	
NO!	30.7	20.4	10.7	18.0	20.7	
no	8.9	15.4	21.5	18.0	15.4	
yes	8.3	25.3	29.5	31.2	22.6	
YES!	36.5	22.6	15.4	21.1	24.6	
I have not seen or heard any ads about	15.6	16.3	22.8	11.7	16.7	
underage drinking in the past 12 months.						
N of Valid	192	221	149	128	690	
N of Miss	48	14	40	14	116	

Table 239: The next questions ask about your opinions of the information you saw or heard. If you have seen or heard more than one ad, please think about your favorite ad when answering these questions. The information about underage drinking that I saw or heard said something important to me.

Response	6	8	10	12	Total		
NO!	28.6	19.8	12.1	21.1	20.8		
no	8.3	13.1	22.1	20.3	15.1		
yes	10.9	24.3	31.5	29.7	23.2		
YES!	34.4	26.1	11.4	16.4	23.4		
I have not seen or heard any ads about	17.7	16.7	22.8	12.5	17.5		
underage drinking in the past 12 months.							
N of Valid	192	222	149	128	691	-	
N of Miss	48	13	40	14	115		

Table 240: The next questions ask about your opinions of the information you saw or heard. If you have seen or heard more than one ad, please think about your favorite ad when answering these questions. Seeing or hearing this information about underage drinking made me want to stop or decrease my drinking.

Response	6	8	10	12	Total	
NO!	33.3	21.7	15.0	25.2	23.9	
no	7.5	11.1	20.4	20.5	14.0	
yes	6.3	13.4	19.7	22.0	14.6	
YES!	25.9	27.2	17.0	20.5	23.3	
I have not seen or heard any ads about	27.0	26.7	27.9	11.8	24.2	
underage drinking in the past 12 months.						
N of Valid	174	217	147	127	665	
N of Miss	66	18	42	15	141	

Table 241: How honest were you in filling out this survey?

Response	6	8	10	12	Total
I was very honest	86.6	79.2	84.0	81.1	82.7
I was honest pretty much of the time	11.4	15.4	13.3	15.7	13.9
I was honest some of the time	2.0	1.8	1.3	3.1	2.0
I was honest once in a while	0.0	3.6	1.3	0.0	1.4
l was not honest at all	0.0	0.0	0.0	0.0	0.
N of Valid	201	221	150	127	699
N of Miss	39	14	39	15	107