2012 APNA



Arkansas Prevention Needs Assessment Student Survey

Baxter County Tables

Arkansas Department of Human Services

Division of Behavioral Health Services

Prevention Services

Contents

| INTRODUCTION | 10 |
|-------------------|----|
| PERCENTAGE TABLES | 15 |
| | |

List of Tables

| 1 | Sex | 16 |
|-----|--|----|
| 2 | Age | |
| 3 | Are you Hispanic or Latino? | 16 |
| 4 | What is your race? Black or African American | |
| 5 | What is your race? Asian | |
| 6 | What is your race? American Indian | |
| 7 | What is your race? Alaska Native | 17 |
| 8 | What is your race? White | |
| 9 | What is your race? Native Hawaiian or Other Pacific Islander | |
| 10 | What is your race? Other | 18 |
| 11 | What is the highest level of schooling completed by your mother or | |
| | father? | 19 |
| 12 | Think of where you live most of the time. Which of the following | |
| | people live there with you? Mother | 19 |
| 13 | Think of where you live most of the time. Which of the following | |
| | people live there with you? Stepmother | 19 |
| 14 | Think of where you live most of the time. Which of the following | |
| | people live there with you? Foster Mother | 20 |
| 15 | Think of where you live most of the time. Which of the following | |
| | people live there with you? Grandmother | 20 |
| 16 | Think of where you live most of the time. Which of the following | |
| | people live there with you? Aunt | 20 |
| 17 | Think of where you live most of the time. Which of the following | |
| | people live there with you? Father | 20 |
| 18 | Think of where you live most of the time. Which of the following | |
| | people live there with you? Stepfather | 21 |
| 19 | Think of where you live most of the time. Which of the following | |
| | people live there with you? Foster Father | 21 |
| 20 | Think of where you live most of the time. Which of the following | - |
| 0.1 | people live there with you? Grandfather | 21 |
| 21 | Think of where you live most of the time. Which of the following | 01 |
| 00 | people live there with you? Uncle | 21 |
| 22 | Think of where you live most of the time. Which of the following | 00 |
| 00 | people live there with you? Other Adults | 22 |
| 23 | Think of where you live most of the time. Which of the following | 22 |
| 24 | people live there with you? Brother(s) | 22 |
| 24 | Think of where you live most of the time. Which of the following | 22 |
| 25 | people live there with you? Stepbrother(s) | 22 |
| 25 | Think of where you live most of the time. Which of the following people live there with you? Sister(s) | 22 |
| 26 | Think of where you live most of the time. Which of the following | 22 |
| 20 | people live there with you? Stepsister(s) | 23 |
| | people live there with your Stepsister(s) | 23 |

| 27 | Think of where you live most of the time. Which of the following | | 52 | Think of your four best friends (the friends you feel closest to). In | |
|----|---|----|----|---|----|
| | people live there with you? Other Children | 23 | | the past year (12 months), how many of your best friends have: | |
| 28 | In my school, students have lots of chances to help decide things | | | participated in clubs, organizations or activities at school? | 31 |
| | like class activities and rules | 23 | 53 | Think of your four best friends (the friends you feel closest to). In | |
| 29 | Teachers ask me to work on special classroom projects | 23 | | the past year (12 months), how many of your best friends have: | |
| 30 | My teacher(s) notices when I am doing a good job and lets me know | | | smoked cigarettes? | 31 |
| | about it | 24 | 54 | Think of your four best friends (the friends you feel closest to). In | |
| 31 | There are lots of chances for students in my school to get involved | | | the past year (12 months), how many of your best friends have: | |
| | in sports, clubs, and other school activities outside of class | 24 | | tried beer, wine or hard liquor (for example, vodka, whiskey, or gin) | |
| 32 | There are lots of chances for students in my school to talk with a | | | when their parents didn't know about it? | 32 |
| | teacher one-on-one | 24 | 55 | Think of your four best friends (the friends you feel closest to). In | |
| 33 | I feel safe at my school | 25 | | the past year (12 months), how many of your best friends have: | |
| 34 | The school lets my parents know when I have done something well. | 25 | | made a commitment to stay drug-free? | 32 |
| 35 | My teachers praise me when I work hard in school | 25 | 56 | Think of your four best friends (the friends you feel closest to). In | |
| 36 | Are your school grades better than the grades of most students in | | | the past year (12 months), how many of your best friends have: | |
| | your class? | 26 | | used marijuana? | 32 |
| 37 | I have lots of chances to be part of class discussions or activities | 26 | 57 | Think of your four best friends (the friends you feel closest to). In | |
| 38 | Now thinking back over the past year in school, how often did you: | | | the past year (12 months), how many of your best friends have: | |
| | enjoy being in school? | 26 | | used prescription drugs or non-prescription drugs for the purposes | |
| 39 | Now thinking back over the past year in school, how often did you: | | | of getting high? | 33 |
| | hate being in school? | 27 | 58 | Think of your four best friends (the friends you feel closest to). In | |
| 40 | Now thinking back over the past year in school, how often did you: | | | the past year (12 months), how many of your best friends have: | |
| | try to do your best work in school? | 27 | | used synthetic marijuana (K2, spice) or bath salts? | 33 |
| 41 | How often do you feel that the school work you are assigned is | | 59 | Think of your four best friends (the friends you feel closest to). In | |
| | meaningful and important? | 27 | | the past year (12 months), how many of your best friends have: | |
| 42 | Putting them all together, what were your grades like last year? | 28 | | used LSD, cocaine, amphetamines, or other illegal drugs? | 33 |
| 43 | How important do you think the things you are learning in school | | 60 | Think of your four best friends (the friends you feel closest to). In | |
| | are going to be for your later life? | 28 | | the past year (12 months), how many of your best friends have: | |
| 44 | How interesting are most of your courses to you? | 28 | | tried to do well in school? | 34 |
| 45 | During the LAST FOUR WEEKS how many whole days of school | | 61 | Think of your four best friends (the friends you feel closest to). In | |
| | have you missed because you skipped or 'cut'? | 29 | | the past year (12 months), how many of your best friends have: | |
| 46 | What are the chances you would be seen as cool if you: smoked | | | been suspended from school? | 34 |
| | cigarettes? | 29 | 62 | Think of your four best friends (the friends you feel closest to). In | |
| 47 | What are the chances you would be seen as cool if you: worked hard | | | the past year (12 months), how many of your best friends have: | |
| | at school? | 29 | | liked school? | 34 |
| 48 | What are the chances you would be seen as cool if you: began | | 63 | Think of your four best friends (the friends you feel closest to). In | |
| | drinking alcoholic beverages regularly, that is, at least once or twice | | | the past year (12 months), how many of your best friends have: | |
| | a month? | 30 | | carried a handgun? | 35 |
| 49 | What are the chances you would be seen as cool if you: defended | | 64 | Think of your four best friends (the friends you feel closest to). In | |
| | someone who was being verbally abused at school? | 30 | | the past year (12 months), how many of your best friends have: sold | |
| 50 | What are the chances you would be seen as cool if you: smoked | | | | 35 |
| | marijuana? | 30 | 65 | Think of your four best friends (the friends you feel closest to). In | |
| 51 | What are the chances you would be seen as cool if you: carried a | | | the past year (12 months), how many of your best friends have: | |
| | handgun? | 31 | | regularly attended religious services? | 35 |
| | | | | | |

| 66 | Think of your four best friends (the friends you feel closest to). In the past year (12 months), how many of your best friends have: | |
|-----------|---|----|
| 67 | stolen or tried to steal a motor vehicle such as a car or motorcycle? Think of your four best friends (the friends you feel closest to). In | 36 |
| | the past year (12 months), how many of your best friends have: been arrested? | 36 |
| 68 | Think of your four best friends (the friends you feel closest to). In the past year (12 months), how many of your best friends have: | |
| 69 | dropped out of school? | 36 |
| | been members of a gang? | 37 |
| 70 | How old were you when you first: smoked marijuana? | 37 |
| 71 | How old were you when you first: smoked a cigarette, even just a puff? | 38 |
| 72 | How old were you when you first: had more than a sip or two of | |
| 73 | beer, wine or hard liquor (for example, vodka, whiskey, or gin)? How old were you when you first: began drinking alcoholic beverages | 38 |
| | regularly, that is, at least once or twice a month? | 39 |
| 74 | How old were you when you first: used Daztrex? | 39 |
| 75 | How old were you when you first: got suspended from school? | 40 |
| 76 | How old were you when you first: got arrested? | 40 |
| 77 | How old were you when you first: carried a handgun? | 41 |
| 78 | How old were you when you first: attacked someone with the idea of seriously hurting them? | 41 |
| 79 80 | How old were you when you first: belonged to a gang? How wrong do you think it is for someone your age to: take a | 42 |
| | handgun to school? | 42 |
| 81 | How wrong do you think it is for someone your age to: steal anything worth more than \$5? | 42 |
| 82 | How wrong do you think it is for someone your age to: pick a fight with someone? | 43 |
| 83 | How wrong do you think it is for someone your age to: attack someone with the idea of seriously hurting them? | 43 |
| 84 | How wrong do you think it is for someone your age to: stay away from school all day when their parents think they are at school? | 43 |
| 85 | How wrong do you think it is for someone your age to: drink beer, wine or hard liquor (for example, vodka, whiskey, or gin) regularly? . | 44 |
| 86 | How wrong do you think it is for someone your age to: smoke cigarettes? | 44 |
| 87 | How wrong do you think it is for someone your age to: smoke marijuana? | 44 |
| 88 | How wrong do you think it is for someone your age to: use pre- scription drugs or non-prescription drugs for the purpose of getting | |
| | high? | 45 |

| 89 | How wrong do you think it is for someone your age to: use synthetic marijuana (K2, spice) or bath salts? | 45 |
|-----|--|-----|
| 90 | How wrong do you think it is for someone your age to: use LSD, | 43 |
| | cocaine, amphetamines or another illegal drug? | 45 |
| 91 | At school during the past 12 months, did you receive help from the | |
| | resource teacher, speech therapist or other special education teacher? | 46 |
| 92 | How many times in the past year (12 months) have you: been | |
| | suspended from school? | 46 |
| 93 | How many times in the past year (12 months) have you: carried a | |
| | handgun? | 46 |
| 94 | How many times in the past year (12 months) have you: sold illegal | |
| | drugs? | 47 |
| 95 | How many times in the past year (12 months) have you: stolen or | |
| | tried to steal a motor vehicle such as a car or motorcycle? | 47 |
| 96 | How many times in the past year (12 months) have you: participated | |
| | in clubs, organizations or activities at school? | 48 |
| 97 | How many times in the past year (12 months) have you: been arrested? | 48 |
| 98 | How many times in the past year (12 months) have you: attacked | |
| | someone with the idea of seriously hurting them? | 49 |
| 99 | How many times in the past year (12 months) have you: been drunk | |
| | or high at school? | 49 |
| 100 | How many times in the past year (12 months) have you: taken a | |
| 100 | handgun to school? | 50 |
| 101 | Are you currently on probation, or assigned a probation officer with | 00 |
| -01 | Juvenile Court? | 50 |
| 102 | Have you ever belonged to a gang? | 50 |
| 103 | If you have ever belonged to a gang, did that gang have a name? | 51 |
| 104 | You are at a party at someone's house, and one of your friends offers | 01 |
| 10. | you a drink containing alcohol. What would you say or do? | 51 |
| 105 | How often do you attend religious services or activities? | 51 |
| 106 | I think sometimes it's okay to cheat at school | 52 |
| 107 | It is important to think before you act | 52 |
| 108 | Sometimes I think that life is not worth it. | 52 |
| 109 | At times I think I am no good at all | 53 |
| 110 | All in all, I am inclined to think that I am a failure. | 53 |
| 111 | In the past year, have you felt depressed or sad MOST days, even | 00 |
| | if you felt okay sometimes? | 53 |
| 112 | It is all right to beat up people if they start the fight | 54 |
| | I think it is okay to take something without asking if you can get | ٠. |
| 110 | away with it. | 54 |
| 114 | Where do you get the most information about living a drug and | J 1 |
| 117 | alcohol free life? Parents/guardians | 54 |
| 115 | Where do you get the most information about living a drug and | J-7 |
| 113 | alcohol free life? Friends | 55 |
| | disense nee met i nends | 55 |

| 116 | Where do you get the most information about living a drug and alcohol free life? Family members | 55 |
|------------|---|----------|
| 117 | Where do you get the most information about living a drug and | |
| 110 | alcohol free life? School | 55 |
| 118 | alcohol free life? Internet | 56 |
| 119 | Where do you get the most information about living a drug and alcohol free life? TV | 56 |
| 120 | Where do you get the most information about living a drug and alcohol free life? Social media | 56 |
| 121 | How much do you think people risk harming themselves (physically or in other ways) if they: smoked one or more packs of cigarettes per day? | 57 |
| 122 | How much do you think people risk harming themselves (physically | |
| 123 | or in other ways) if they: try marijuana once or twice? | 57 |
| 125 | or in other ways) if they: smoke marijuana once or twice a week? | 57 |
| 124 | How much do you think people risk harming themselves (physically or in other ways) if they: take one or two drinks of an alcoholic | |
| 125 | beverage (beer, wine, liquor) nearly every day? | 58 |
| 120 | or in other ways) if they: have five or more drinks of an alcoholic | |
| | beverage once or twice each weekend? | 58 |
| 126 | How much do you think people risk harming themselves (physically or in other ways) if they: use prescription drugs that are not pre- | |
| 127 | scribed to them? | 58 |
| 121 | or in other ways) if they: use non-prescription drugs to get high? | 59 |
| 128 | Have you ever used smokeless tobacco (chew, snuff, plug, dipping | |
| 100 | tobacco, or chewing tobacco)? | 59 |
| 129 130 | How often have you taken smokeless tobacco during the past 30 days? Have you ever smoked cigarettes? | 59 60 |
| 131 | How frequently have you smoked cigarettes during the past 30 days? | 60 |
| 132 | Which statement best describes rules about smoking inside your | 00 |
| | home? | 60 |
| 133 | Which statement best describes rules about smoking in your family | |
| | cars? | 61 |
| 134 | During this school year, were you taught in any of your classes about the dangers of tobacco use? | 61 |
| 135 | During the past 12 months, have you participated in any commu- | 01 |
| | nity activities to discourage people your age from using cigarettes, chewing tobacco, snuff, dip or cigars? | 61 |
| 136 | Think back over the last two weeks. How many times have you had | 60 |
| | five or more alcoholic drinks in a row? | 62 |

| 137 | During the past 30 days, how many times did you ride in a car or other vehicle driven by someone who had been drinking alcohol or using drugs to get high? | 62 |
|-----|--|------------|
| 138 | During the past 30 days, how many times did you drive a car or other vehicle when you had been drinking alcohol or using drugs to | 02 |
| 139 | get high? | |
| | did you usually get it? | 63 |
| 140 | If you drank alcohol (not just a sip or taste) in the past year, where did you usually drink it? | 63 |
| 141 | How do you feel about someone your age having one or two drinks of an alcoholic beverage nearly every day? | 64 |
| 142 | On how many occasions have you had alcoholic beverages (beer, wine or hard liquor) to drink in your lifetime - more than just a few | <i>C</i> 4 |
| 143 | sips? | 64 |
| | alcoholic beverage during the past 30 days? | 64 |
| 144 | hashish (hash, hash oil) in your lifetime? | 65 |
| 145 | On how many occasions have you used marijuana (grass, pot) or hashish (hash, hash oil) during the past 30 days? | 65 |
| 146 | On how many occasions have you used LSD or other psychedelics in your lifetime? | 65 |
| 147 | On how many occasions have you used LSD or other psychedelics during the past 30 days? | |
| 148 | On how many occasions have you used cocaine or crack in your lifetime? | |
| 149 | On how many occasions have you used cocaine or crack during the | |
| 150 | on how many occasions have you sniffed glue, breathed the contents of an aerosol spray can, or inhaled other gases or sprays, in order to | |
| 151 | get high in your lifetime? | 67 |
| | get high during the past 30 days? | |
| 152 | | 68 |
| 153 | On how many occasions have you used Daztrex during the past 30 | 60 |
| 154 | days? | 68 |
| | lifetime? | 68 |
| 155 | On how many occasions have you used synthetic marijuana during the past 30 days? | 69 |
| 156 | On how many occasions have you used methamphetamines (meth, speed, crank, crystal meth) in your lifetime? | 69 |

| 157 | On how many occasions have you used methamphetamines (meth, speed, crank, crystal meth) in the past 30 days? | 69 |
|-----|--|------------------|
| 158 | On how many occasions have you used other chemical products (bath salts, plant food, etc.) in your lifetime? | 70 |
| 159 | On how many occasions have you used other chemical products (bath salts, plant food, etc.) during the past 30 days? | 70 |
| 160 | On how many occasions have you used heroin or other opiates in | |
| 161 | your lifetime? | 70 |
| | the past 30 days? | 71 |
| 162 | On how many occasions have you used MDMA ('X', 'E', or ecstasy) in your lifetime? | 71 |
| 163 | On how many occasions have you used MDMA ('X', 'E', or ecstasy) | 71 |
| 164 | during the past 30 days? On how many occasions have you taken prescription drugs (such as Valium, Xanax, Ritalin, Adderall, OxyContin, Darvocet, or sleeping | 71 |
| 165 | pills) not prescribed to you in your lifetime? On how many occasions have you taken prescription drugs (such as Valium, Xanax, Ritalin, Adderall, OxyContin, Darvocet, or sleeping | 72 |
| 166 | pills) not prescribed to you during the past 30 days? | 72 |
| | such as diet pills (for example, Dietac, Dexatrim or Prolamine), stay-awake pills (for example No-Doz, Vivarin, or Wake), or cough | |
| 167 | or cold medicines (robos, DXM, etc.) to get high in your lifetime? . On how many occasions have you taken non-prescription medicines such as diet pills (for example, Dietac, Dexatrim or Prolamine), stay-awake pills (for example No-Doz, Vivarin, or Wake), or cough or cold medicines (robos, DXM, etc.) to get high during the past | 73 |
| 168 | 30 days? | 73 74 |
| 169 | On how many occasions have you drunk flavored alcoholic beverages, sometimes called 'alcopops' (like Mike's Hard Lemonade, | 74 |
| 170 | Smirnoff Ice, Bacardi Breezers, etc.) in your lifetime? On how many occasions have you drunk flavored alcoholic bev- | 74 |
| | erages, sometimes called 'alcopops' (like Mike's Hard Lemonade, Smirnoff Ice, Bacardi Breezers, etc.) during the past 30 days? | 75 |
| 171 | If you used prescription drugs or over the counter drugs without a doctor telling you to use it or for the purpose of getting high, where | |
| 172 | did you get these drugs? During the last month, about how many marijuana cigarettes, or | 75 7 5 |
| 173 | the equivalent, did you smoke a day, on the average? How wrong do your friends feel it would be for YOU to: drink alcohol? | 76 76 |
| 174 | How wrong do your friends feel it would be for YOU to: smoke | |
| | tobacco? | 76 |

| 175 | How wrong do your friends feel it would be for YOU to: smoke marijuana? | | 77 |
|-----|--|---|----|
| 176 | How wrong do your friends feel it would be for YOU to: use prescription drugs not prescribed to you | | 77 |
| 177 | How wrong would most adults (over 21) in your neighborhood think it is for kids your age: to use marijuana? | | 77 |
| 178 | How wrong would most adults (over 21) in your neighborhood think it is for kids your age: to drink alcohol? | | 78 |
| 179 | How wrong would most adults (over 21) in your neighborhood think it is for kids your age: to smoke cigarettes? | • | 78 |
| 180 | How much do each of the following statements describe your neighborhood? crime and/or drug selling | • | 78 |
| 181 | How much do each of the following statements describe your neighborhood? fights | • | 79 |
| 182 | How much do each of the following statements describe your neighborhood? lots of empty or abandoned buildings | • | 79 |
| 183 | How much do each of the following statements describe your neigh- | • | 79 |
| 184 | borhood? lots of graffiti | | 80 |
| 185 | If a kid smoked marijuana in your neighborhood would he or she be | | 00 |
| 186 | caught by the police? | • | 80 |
| | whiskey, or gin) in your neighborhood would he or she be caught by the police? | | 80 |
| 187 | If a kid carried a handgun in your neighborhood would he or she be caught by the police? | | 81 |
| 188 | If you wanted to get some cigarettes, how easy would it be for you to get some? | | 81 |
| 189 | If you wanted to get some beer, wine or hard liquor (for example, vodka, whiskey, or gin), how easy would it be for you to get some? | | 81 |
| 190 | If you wanted to get a drug like cocaine, LSD, or amphetamines, | | 00 |
| 191 | how easy would it be for you to get some? | | 82 |
| 192 | get one? | | 82 |
| 192 | to get some? | | 82 |
| 193 | If you wanted to get prescription drugs for the purpose of getting high, how easy would it be for you to get some? | | 83 |
| 194 | If you wanted to get synthetic marijuana such as K2 or chemical products such as bath salts to get high, how easy would it be for | • | 03 |
| 105 | you to get some? | | 83 |
| 195 | If you wanted to get steroids to enhance athletic performance, how easy would it be for you to get some? | | 83 |

| 196 | During the past 12 months, have you participated in any alcohol prevention programs or seen any alcohol prevention messages in your school or community? Yes, a school-based program focused | 0.4 |
|-----------------------------------|--|-----|
| 197 | on preventing underage drinking and/or drinking and driving During the past 12 months, have you participated in any alcohol prevention programs or seen any alcohol prevention messages in your school or community? Yes, a community-based program focused on preventing underage drinking and/or drinking and driving (for | 84 |
| 198 | example, through your church or temple or through youth groups like Boys and Girls Club or 4-H) | 84 |
| | drinking and/or drinking and driving (for example, newspaper ads, posters, pamphlets, radio, TV) | 84 |
| 199 | During the past 12 months, have you participated in any alcohol prevention programs or seen any alcohol prevention messages in | |
| 200 | your school or community? No | 84 |
| 200 | wine or hard liquor (for example, vodka, whiskey or gin) regularly? | 85 |
| 201 | How wrong do your parents feel it would be for YOU to: smoke | |
| 202 | tobacco? | 85 |
| 202 | marijuana? | 85 |
| 203 | How wrong do your parents feel it would be for YOU to: use prescription drugs not prescribed to you? | |
| 204 | How wrong do your parents feel it would be for YOU to: steal something worth more than \$5? | |
| 205 | How wrong do your parents feel it would be for YOU to: draw graffiti, write things, or draw pictures on buildings or other property | |
| 206 | (without the owner's permission)? How wrong do your parents feel it would be for YOU to: pick a fight with someone? | |
| 207 | During the past 12 months, have you talked with at least one of your parents about the dangers of underage drinking and/or drinking and driving? By parents, we mean either your biological parents, adoptive parents, stepparents, or adult guardians - whether or not | 01 |
| | they live with you | |
| 208 | The rules in my family are clear | |
| 209210 | People in my family often insult or yell at each other | 88 |
| | who I am with. | |
| 211 | We argue about the same things in my family over and over | 88 |

| 212 | If you drank some beer or wine or liquor (for example, vodka, whiskey, or gin) without your parents' permission, would you be | |
|-----|---|----|
| | caught by your parents? | 89 |
| 213 | My family has clear rules about alcohol and drug use | 89 |
| 214 | If you carried a handgun without your parents' permission, would | |
| | you be caught by your parents? | 89 |
| 215 | If you skipped school would you be caught by your parents? | 90 |
| 216 | My parents ask if I've gotten my homework done | 90 |
| 217 | People in my family have serious arguments | 90 |
| 218 | Would your parents know if you did not come home on time? | 91 |
| 219 | Have any of your brothers or sisters ever: drunk beer, wine or hard | |
| | liquor (for example, vodka, whiskey or gin)? | 91 |
| 220 | Have any of your brothers or sisters ever: smoked marijuana? | 91 |
| 221 | Have any of your brothers or sisters ever: smoked cigarettes? | 91 |
| 222 | Have any of your brothers or sisters ever: taken a handgun to school? | 92 |
| 223 | Have any of your brothers or sisters ever: been suspended or expelled | - |
| | from school? | 92 |
| 224 | Have you changed homes in the past year (the last 12 months)? | 92 |
| 225 | How many times have you changed homes since kindergarten? | 92 |
| 226 | Have you changed schools (including changing from elementary to | - |
| | middle and middle to high school) in the past year? | 93 |
| 227 | How many times have you changed schools since kindergarten (in- | |
| | cluding changing from elementary to middle and middle to high | |
| | school)? | 93 |
| 228 | Has anyone in your family ever had severe alcohol or drug problems? | 93 |
| 229 | About how many adults (over 21) have you known personally who | |
| | in the past year have: used marijuana, crack, cocaine, or other drugs? | 94 |
| 230 | About how many adults (over 21) have you known personally who | • |
| | in the past year have: sold or dealt drugs? | 94 |
| 231 | About how many adults (over 21) have you known personally who | • |
| | in the past year have: done other things that could get them in | |
| | trouble with the police, like stealing, selling stolen goods, mugging | |
| | or assaulting others, etc.? | 94 |
| 232 | About how many adults (over 21) have you known personally who | • |
| | in the past year have: gotten drunk or high? | 95 |
| 233 | Have you seen or heard information about underage drinking in the | |
| | past 12 months from the following sources? Radio | 95 |
| 234 | Have you seen or heard information about underage drinking in the | |
| | past 12 months from the following sources? TV | 95 |
| 235 | Have you seen or heard information about underage drinking in the | |
| | past 12 months from the following sources? Print. This includes | |
| | information on underage drinking you may have seen in the news- | |
| | paper, on a billboard, in pamphlets, on stickers, etc | 95 |
| | | |

| 236 | Have you seen or heard information about underage drinking in the past 12 months from the following sources? Website or social media? (Facebook, Myspace, website, etc.) | 96 |
|-----|--|-----|
| 237 | | |
| | vincing | 96 |
| 238 | The next questions ask about your opinions of the information you saw or heard. If you have seen or heard more than one ad, please think about your favorite ad when answering these questions. The | |
| | information about underage drinking that I saw or heard grabbed | 0.0 |
| 239 | my attention | 96 |
| 239 | saw or heard. If you have seen or heard more than one ad, please think about your favorite ad when answering these questions. The information about underage drinking that I saw or heard said some- | |
| | thing important to me. | 97 |
| 240 | The next questions ask about your opinions of the information you saw or heard. If you have seen or heard more than one ad, please think about your favorite ad when answering these questions. Seeing | |
| | or hearing this information about underage drinking made me want to stop or decrease my drinking. | 97 |
| 241 | How honest were you in filling out this survey? | 97 |

List of Figures

| 1 | Grade Chart | | | | | | | | | | | | | | 11 |
|---|------------------|-----|--|--|--|--|--|--|--|--|--|--|--|--|----|
| 2 | Gender Chart . | | | | | | | | | | | | | | 12 |
| 3 | Age Chart | | | | | | | | | | | | | | 13 |
| 4 | Ethnic Origin Ch | art | | | | | | | | | | | | | 14 |

1 INTRODUCTION

This report was generated from data collected on the 2012 Arkansas Prevention Needs Assessment Student Survey. This report contains basic frequency tables of all data collected and graphs on the selected demographic variables of grade, gender, age and ethnic origin. The graph on ethnic origin is represented as a bar chart rather than as a pie chart. This is because students were allowed to mark more than one response for ethnic origin as opposed to being allowed to mark only one response. The bars represent the percent of students who marked each of the ethnic categories.

Questions regarding the information found in this report can be directed to:

Pride Surveys 160 Vanderbilt Court Bowling Green, KY 42103 1-800-279-6361 www.pridesurveys.com

Grade Chart

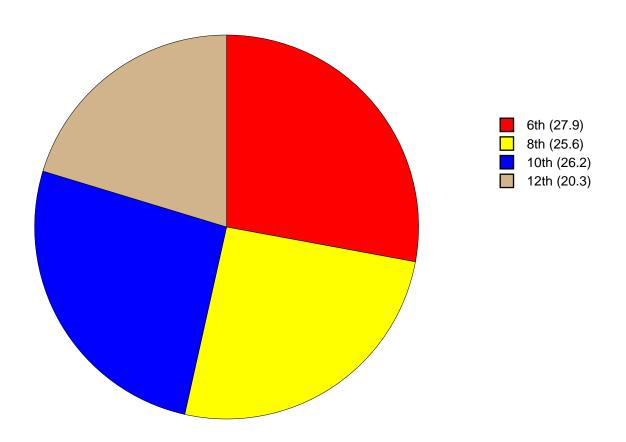


Figure 1: Grade Chart

Gender Chart

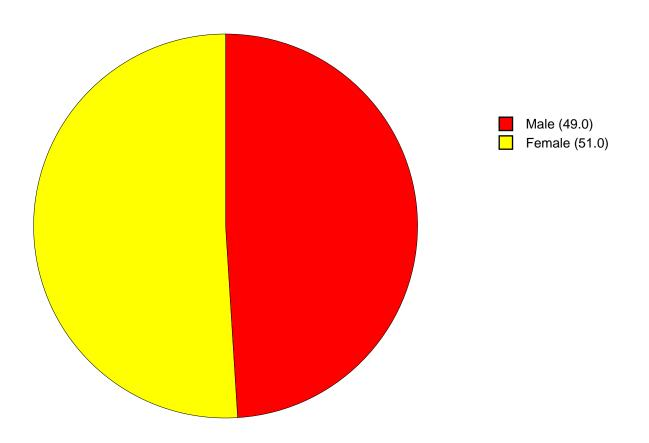


Figure 2: Gender Chart

Age Chart

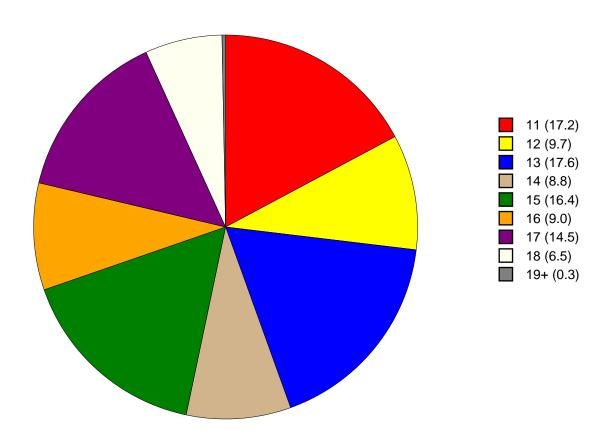


Figure 3: Age Chart

Ethnic Origin Chart

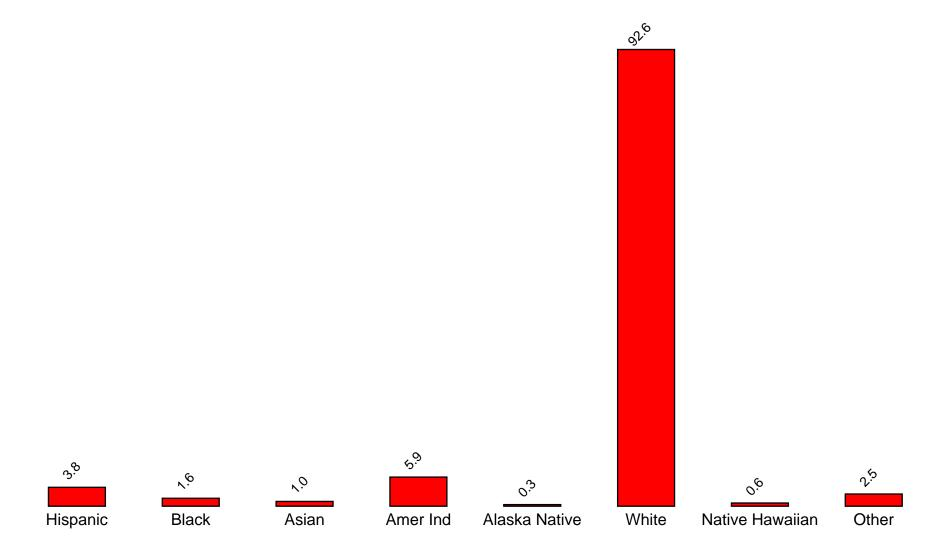


Figure 4: Ethnic Origin Chart

2 PERCENTAGE TABLES

The following tables contain frequency distribution detailing how your students responded to each question on the survey. The tables appear in the same order as the questions on the survey. The tables include breakdowns by grade level as well as overall percentages. The *N* of *Valid* row is a frequency count of the number of valid responses to each question for each grade and overall. The *N* of *Miss* row is a frequency count of the number of invalid(marked more than one response) or missing (i.e. did not respond) responses to each question for each grade and overall.

For the questions that allowed more than one response (i.e. race, live with, etc.) each response becomes a separate table. If a student did not mark the response, that was counted as a NO response, and if they did mark the response, that was counted as a YES response. Since a non response is a valid response for these questions, the *N of Miss* will always be zero for these questions.

Table 1: Sex

| Response | 6 | 8 | 10 | 12 | Total | |
|------------|------|------|------|------|-------|--|
| Male | 50.0 | 49.6 | 51.7 | 43.4 | 49.0 | |
| Female | 50.0 | 50.4 | 48.3 | 56.6 | 51.0 | |
| N of Valid | 260 | 238 | 242 | 189 | 929 | |
| N of Miss | 0 | 1 | 2 | 0 | 3 | |

Table 2: Age

| Response | 6 | 8 | 10 | 12 | Total | |
|---------------|------|------|------|------|-------|--|
| 10 or younger | 0.0 | 0.0 | 0.0 | 0.0 | 0.0 | |
| 11 | 61.5 | 0.0 | 0.0 | 0.0 | 17.2 | |
| 12 | 34.2 | 0.4 | 0.0 | 0.0 | 9.7 | |
| 13 | 4.2 | 64.0 | 0.0 | 0.0 | 17.6 | |
| 14 | 0.0 | 33.5 | 0.8 | 0.0 | 8.8 | |
| 15 | 0.0 | 2.1 | 60.7 | 0.0 | 16.4 | |
| 16 | 0.0 | 0.0 | 33.2 | 1.6 | 9.0 | |
| 17 | 0.0 | 0.0 | 5.3 | 64.6 | 14.5 | |
| 18 | 0.0 | 0.0 | 0.0 | 32.3 | 6.5 | |
| 19 or older | 0.0 | 0.0 | 0.0 | 1.6 | 0.3 | |
| N of Valid | 260 | 239 | 244 | 189 | 932 | |
| N of Miss | 0 | 0 | 0 | 0 | 0 | |

Table 3: Are you Hispanic or Latino?

| Response | 6 | 8 | 10 | 12 | Total | |
|------------|------|------|------|------|-------|--|
| No | 95.8 | 96.4 | 95.8 | 96.8 | 96.2 | |
| Yes | 4.2 | 3.6 | 4.2 | 3.2 | 3.8 | |
| N of Valid | 212 | 223 | 239 | 188 | 862 | |
| N of Miss | 48 | 16 | 5 | 1 | 70 | |

Table 4: What is your race? Black or African American

| Response | 6 | 8 | 10 | 12 | Total | |
|------------|------|------|------|------|-------|--|
| No | 99.6 | 97.9 | 98.0 | 97.9 | 98.4 | |
| Yes | 0.4 | 2.1 | 2.0 | 2.1 | 1.6 | |
| N of Valid | 260 | 239 | 244 | 189 | 932 | |
| N of Miss | 0 | 0 | 0 | 0 | 0 | |

Table 5: What is your race? Asian

| Response | 6 | 8 | 10 | 12 | Total |
|------------|------|------|------|------|-------|
| No | 99.6 | 99.6 | 98.8 | 97.9 | 99.0 |
| Yes | 0.4 | 0.4 | 1.2 | 2.1 | 1.0 |
| N of Valid | 260 | 239 | 244 | 189 | 932 |
| N of Miss | 0 | 0 | 0 | 0 | 0 |

Table 6: What is your race? American Indian

| Response | 6 | 8 | 10 | 12 | Total |
|------------|------|------|------|------|-------|
| No | 90.0 | 94.1 | 96.3 | 96.8 | 94.1 |
| Yes | 10.0 | 5.9 | 3.7 | 3.2 | 5.9 |
| N of Valid | 260 | 239 | 244 | 189 | 932 |
| N of Miss | 0 | 0 | 0 | 0 | 0 |

Table 7: What is your race? Alaska Native

| Response | 6 | 8 | 10 | 12 | Total |
|------------|-------|-------|------|------|-------|
| No | 100.0 | 100.0 | 99.2 | 99.5 | 99.7 |
| Yes | 0.0 | 0.0 | 8.0 | 0.5 | 0.3 |
| N of Valid | 260 | 239 | 244 | 189 | 932 |
| N of Miss | 0 | 0 | 0 | 0 | 0 |

Table 8: What is your race? White

| Response | 6 | 8 | 10 | 12 | Total |
|------------|------|------|------|------|-------|
| No | 9.6 | 6.3 | 8.2 | 4.8 | 7.4 |
| Yes | 90.4 | 93.7 | 91.8 | 95.2 | 92.6 |
| N of Valid | 260 | 239 | 244 | 189 | 932 |
| N of Miss | 0 | 0 | 0 | 0 | 0 |

Table 9: What is your race? Native Hawaiian or Other Pacific Islander

| Response | 6 | 8 | 10 | 12 | Total |
|------------|------|-------|------|------|-------|
| No | 98.8 | 100.0 | 99.2 | 99.5 | 99.4 |
| Yes | 1.2 | 0.0 | 8.0 | 0.5 | 0.6 |
| N of Valid | 260 | 239 | 244 | 189 | 932 |
| N of Miss | 0 | 0 | 0 | 0 | 0 |

Table 10: What is your race? Other

| Response | 6 | 8 | 10 | 12 | Total | |
|------------|------|------|------|------|-------|--|
| No | 97.3 | 98.3 | 96.7 | 97.9 | 97.5 | |
| Yes | 2.7 | 1.7 | 3.3 | 2.1 | 2.5 | |
| N of Valid | 260 | 239 | 244 | 189 | 932 | |
| N of Miss | 0 | 0 | 0 | 0 | 0 | |

Table 11: What is the highest level of schooling completed by your mother or father?

| Response | 6 | 8 | 10 | 12 | Total |
|--|------|------|------|------|-------|
| Completed grade school or less | 2.2 | 0.0 | 0.0 | 0.0 | 0.6 |
| Some high school | 2.2 | 2.6 | 6.7 | 9.6 | 5.0 |
| Completed high school | 15.1 | 14.2 | 17.1 | 21.3 | 16.7 |
| Some college | 9.1 | 15.0 | 20.4 | 26.1 | 17.2 |
| Completed college | 27.2 | 27.9 | 27.1 | 26.1 | 27.1 |
| Graduate or professional school after col- | 9.5 | 15.5 | 12.9 | 10.1 | 12.1 |
| lege | | | | | |
| Don't know | 34.1 | 22.3 | 13.3 | 3.7 | 19.0 |
| Does not apply | 0.9 | 2.6 | 2.5 | 3.2 | 2. |
| N of Valid | 232 | 233 | 240 | 188 | 89 |
| N of Miss | 28 | 6 | 4 | 1 | 3 |

Table 12: Think of where you live most of the time. Which of the following people live there with you? Mother

| Response | 6 | 8 | 10 | 12 | Total | |
|------------|------|------|------|------|-------|--|
| No | 20.8 | 18.8 | 18.9 | 17.5 | 19.1 | |
| Yes | 79.2 | 81.2 | 81.1 | 82.5 | 80.9 | |
| N of Valid | 260 | 239 | 244 | 189 | 932 | |
| N of Miss | 0 | 0 | 0 | 0 | 0 | |

Table 13: Think of where you live most of the time. Which of the following people live there with you? Stepmother

| Response | 6 | 8 | 10 | 12 | Total | |
|------------|------|------|------|------|-------|--|
| No | 92.7 | 92.1 | 95.1 | 93.7 | 93.3 | |
| Yes | 7.3 | 7.9 | 4.9 | 6.3 | 6.7 | |
| N of Valid | 260 | 239 | 244 | 189 | 932 | |
| N of Miss | 0 | 0 | 0 | 0 | 0 | |

Table 14: Think of where you live most of the time. Which of the following people live there with you? Foster Mother

| Response | 6 | 8 | 10 | 12 | Total | |
|------------|------|------|------|-------|-------|--|
| No 1 | 0.00 | 97.5 | 98.8 | 100.0 | 99.0 | |
| Yes | 0.0 | 2.5 | 1.2 | 0.0 | 1.0 | |
| N of Valid | 260 | 239 | 244 | 189 | 932 | |
| N of Miss | 0 | 0 | 0 | 0 | 0 | |

Table 15: Think of where you live most of the time. Which of the following people live there with you? Grandmother

| Response | 6 | 8 | 10 | 12 | Total | |
|------------|------|------|------|------|-------|--|
| No | 90.4 | 88.7 | 92.6 | 90.5 | 90.6 | |
| Yes | 9.6 | 11.3 | 7.4 | 9.5 | 9.4 | |
| N of Valid | 260 | 239 | 244 | 189 | 932 | |
| N of Miss | 0 | 0 | 0 | 0 | 0 | |

Table 16: Think of where you live most of the time. Which of the following people live there with you? Aunt

| Response | 6 | 8 | 10 | 12 | Total |
|------------|------|------|------|------|-------|
| No | 97.7 | 97.5 | 98.0 | 98.4 | 97.9 |
| Yes | 2.3 | 2.5 | 2.0 | 1.6 | 2.1 |
| N of Valid | 260 | 239 | 244 | 189 | 932 |
| N of Miss | 0 | 0 | 0 | 0 | 0 |

Table 17: Think of where you live most of the time. Which of the following people live there with you? Father

| Response | 6 | 8 | 10 | 12 | Total | |
|------------|------|------|------|------|-------|--|
| No | 39.6 | 40.2 | 41.8 | 38.1 | 40.0 | |
| Yes | 60.4 | 59.8 | 58.2 | 61.9 | 60.0 | |
| N of Valid | 260 | 239 | 244 | 189 | 932 | |
| N of Miss | 0 | 0 | 0 | 0 | 0 | |

Table 18: Think of where you live most of the time. Which of the following people live there with you? Stepfather

| Response | 6 | 8 | 10 | 12 | Total | |
|------------|------|------|------|------|-------|--|
| No | 90.0 | 84.1 | 87.7 | 91.0 | 88.1 | |
| Yes | 10.0 | 15.9 | 12.3 | 9.0 | 11.9 | |
| N of Valid | 260 | 239 | 244 | 189 | 932 | |
| N of Miss | 0 | 0 | 0 | 0 | 0 | |

Table 19: Think of where you live most of the time. Which of the following people live there with you? Foster Father

| Response | 6 | 8 | 10 | 12 | Total | |
|------------|------|------|------|-------|-------|--|
| No | 99.6 | 98.3 | 99.6 | 100.0 | 99.4 | |
| Yes | 0.4 | 1.7 | 0.4 | 0.0 | 0.6 | |
| N of Valid | 260 | 239 | 244 | 189 | 932 | |
| N of Miss | 0 | 0 | 0 | 0 | 0 | |

Table 20: Think of where you live most of the time. Which of the following people live there with you? Grandfather

| Response | 6 | 8 | 10 | 12 | Total |
|------------|------|------|------|------|-------|
| No | 94.6 | 93.7 | 95.5 | 94.7 | 94.6 |
| Yes | 5.4 | 6.3 | 4.5 | 5.3 | 5.4 |
| N of Valid | 260 | 239 | 244 | 189 | 932 |
| N of Miss | 0 | 0 | 0 | 0 | 0 |

Table 21: Think of where you live most of the time. Which of the following people live there with you? Uncle

| Response | 6 | 8 | 10 | 12 | Total | |
|------------|------|------|------|------|-------|--|
| No | 96.9 | 98.7 | 97.1 | 96.8 | 97.4 | |
| Yes | 3.1 | 1.3 | 2.9 | 3.2 | 2.6 | |
| N of Valid | 260 | 239 | 244 | 189 | 932 | |
| N of Miss | 0 | 0 | 0 | 0 | 0 | |

Table 22: Think of where you live most of the time. Which of the following people live there with you? Other Adults

| Response | 6 | 8 | 10 | 12 | Total | |
|------------|------|------|------|------|-------|--|
| No | 98.5 | 97.5 | 94.3 | 95.8 | 96.6 | |
| Yes | 1.5 | 2.5 | 5.7 | 4.2 | 3.4 | |
| N of Valid | 260 | 239 | 244 | 189 | 932 | |
| N of Miss | 0 | 0 | 0 | 0 | 0 | |

Table 23: Think of where you live most of the time. Which of the following people live there with you? Brother(s)

| Response | 6 | 8 | 10 | 12 | Total | |
|------------|------|------|------|------|-------|--|
| No | 58.1 | 59.8 | 59.0 | 59.8 | 59.1 | |
| Yes | 41.9 | 40.2 | 41.0 | 40.2 | 40.9 | |
| N of Valid | 260 | 239 | 244 | 189 | 932 | |
| N of Miss | 0 | 0 | 0 | 0 | 0 | |

Table 24: Think of where you live most of the time. Which of the following people live there with you? Stepbrother(s)

| Response | 6 | 8 | 10 | 12 | Total |
|------------|------|------|------|------|-------|
| No | 95.8 | 93.7 | 97.5 | 97.4 | 96.0 |
| Yes | 4.2 | 6.3 | 2.5 | 2.6 | 4.0 |
| N of Valid | 260 | 239 | 244 | 189 | 932 |
| N of Miss | 0 | 0 | 0 | 0 | 0 |

Table 25: Think of where you live most of the time. Which of the following people live there with you? Sister(s)

| Response | 6 | 8 | 10 | 12 | Total | |
|------------|------|------|------|------|-------|--|
| No | 60.0 | 57.3 | 66.8 | 68.8 | 62.9 | |
| Yes | 40.0 | 42.7 | 33.2 | 31.2 | 37.1 | |
| N of Valid | 260 | 239 | 244 | 189 | 932 | |
| N of Miss | 0 | 0 | 0 | 0 | 0 | |

Table 26: Think of where you live most of the time. Which of the following people live there with you? Stepsister(s)

| Response | 6 | 8 | 10 | 12 | Total | |
|------------|------|------|------|------|-------|--|
| No | 95.8 | 94.6 | 97.1 | 97.9 | 96.2 | |
| Yes | 4.2 | 5.4 | 2.9 | 2.1 | 3.8 | |
| N of Valid | 260 | 239 | 244 | 189 | 932 | |
| N of Miss | 0 | 0 | 0 | 0 | 0 | |

Table 27: Think of where you live most of the time. Which of the following people live there with you? Other Children

| Response | 6 | 8 | 10 | 12 | Total |
|------------|------|------|------|------|-------|
| No | 96.2 | 96.2 | 93.0 | 97.9 | 95.7 |
| Yes | 3.8 | 3.8 | 7.0 | 2.1 | 4.3 |
| N of Valid | 260 | 239 | 244 | 189 | 932 |
| N of Miss | 0 | 0 | 0 | 0 | 0 |

Table 28: In my school, students have lots of chances to help decide things like class activities and rules.

| Response | 6 | 8 | 10 | 12 | Total |
|------------|------|------|------|------|-------|
| NO! | 10.8 | 7.2 | 11.6 | 10.1 | 9.9 |
| no | 43.8 | 29.2 | 33.9 | 25.4 | 33.5 |
| yes | 38.8 | 51.3 | 45.5 | 45.5 | 45.2 |
| YES! | 6.7 | 12.3 | 9.1 | 19.0 | 11.4 |
| N of Valid | 240 | 236 | 242 | 189 | 907 |
| N of Miss | 20 | 3 | 2 | 0 | 25 |

Table 29: Teachers ask me to work on special classroom projects.

| Response | 6 | 8 | 10 | 12 | Total | |
|------------|------|------|------|------|-------|--|
| NO! | 8.9 | 9.3 | 8.8 | 9.0 | 9.0 | |
| no | 37.2 | 35.6 | 44.2 | 27.1 | 36.6 | |
| yes | 42.9 | 46.6 | 39.6 | 49.5 | 44.3 | |
| YES! | 10.9 | 8.5 | 7.5 | 14.4 | 10.1 | |
| N of Valid | 247 | 236 | 240 | 188 | 911 | |
| N of Miss | 13 | 3 | 4 | 1 | 21 | |

Table 30: My teacher(s) notices when I am doing a good job and lets me know about it.

| Response | 6 | 8 | 10 | 12 | Total | |
|------------|------|------|------|------|-------|--|
| NO! | 4.9 | 5.9 | 7.1 | 4.8 | 5.7 | |
| no | 15.0 | 23.3 | 26.9 | 17.6 | 20.8 | |
| yes | 45.1 | 54.2 | 52.5 | 58.3 | 52.1 | |
| YES! | 35.0 | 16.5 | 13.4 | 19.3 | 21.3 | |
| N of Valid | 246 | 236 | 238 | 187 | 907 | |
| N of Miss | 14 | 3 | 6 | 2 | 25 | |

Table 31: There are lots of chances for students in my school to get involved in sports, clubs, and other school activities outside of class.

| Response | 6 | 8 | 10 | 12 | Total |
|------------|------|------|------|------|-------|
| NO! | 2.4 | 0.8 | 0.8 | 0.5 | 1.2 |
| no | 14.1 | 2.1 | 2.5 | 1.6 | 5.4 |
| yes | 44.0 | 31.0 | 28.2 | 25.8 | 32.7 |
| YES! | 39.5 | 66.1 | 68.5 | 72.0 | 60.7 |
| N of Valid | 248 | 239 | 241 | 186 | 914 |
| N of Miss | 12 | 0 | 3 | 3 | 18 |

Table 32: There are lots of chances for students in my school to talk with a teacher one-on-one.

| Response | 6 | 8 | 10 | 12 | Total | |
|------------|------|------|------|------|-------|--|
| NO! | 2.5 | 2.5 | 4.2 | 3.2 | 3.1 | |
| no | 14.3 | 16.1 | 19.2 | 10.8 | 15.3 | |
| yes | 47.5 | 49.2 | 53.3 | 46.2 | 49.2 | |
| YES! | 35.7 | 32.2 | 23.3 | 39.8 | 32.3 | |
| N of Valid | 244 | 236 | 240 | 186 | 906 | |
| N of Miss | 16 | 3 | 4 | 3 | 26 | |

Table 33: I feel safe at my school.

| Response | 6 | 8 | 10 | 12 | Total |
|------------|------|------|------|------|-------|
| NO! | 2.0 | 3.4 | 4.1 | 4.3 | 3.4 |
| no | 9.7 | 7.6 | 6.2 | 2.7 | 6.8 |
| yes | 38.5 | 55.5 | 57.0 | 48.9 | 49.9 |
| YES! | 49.8 | 33.5 | 32.6 | 44.1 | 39.8 |
| N of Valid | 247 | 236 | 242 | 186 | 911 |
| N of Miss | 13 | 3 | 2 | 3 | 21 |

Table 34: The school lets my parents know when I have done something well.

| Response | 6 | 8 | 10 | 12 | Total |
|------------|------|------|------|------|-------|
| NO! | 6.5 | 17.9 | 17.0 | 16.0 | 14.2 |
| no | 36.2 | 43.0 | 51.0 | 47.6 | 44.2 |
| yes | 41.1 | 27.7 | 27.0 | 28.9 | 31.4 |
| YES! | 16.3 | 11.5 | 5.0 | 7.5 | 10.2 |
| N of Valid | 246 | 235 | 241 | 187 | 909 |
| N of Miss | 14 | 4 | 3 | 2 | 23 |

Table 35: My teachers praise me when I work hard in school.

| Response | 6 | 8 | 10 | 12 | Total | |
|------------|------|------|------|------|-------|--|
| NO! | 8.9 | 11.1 | 12.9 | 11.2 | 11.0 | |
| no | 30.5 | 37.2 | 41.7 | 27.1 | 34.5 | |
| yes | 43.5 | 40.6 | 39.6 | 52.1 | 43.5 | |
| YES! | 17.1 | 11.1 | 5.8 | 9.6 | 11.0 | |
| N of Valid | 246 | 234 | 240 | 188 | 908 | |
| N of Miss | 14 | 5 | 4 | 1 | 24 | |

Table 36: Are your school grades better than the grades of most students in your class?

| Response | 6 | 8 | 10 | 12 | Total |
|------------|------|------|------|------|-------|
| NO! | 7.3 | 5.2 | 6.2 | 4.3 | 5.8 |
| no | 30.2 | 30.0 | 32.2 | 24.5 | 29.5 |
| yes | 44.9 | 46.8 | 44.2 | 42.6 | 44.7 |
| YES! | 17.6 | 18.0 | 17.4 | 28.7 | 19.9 |
| N of Valid | 245 | 233 | 242 | 188 | 908 |
| N of Miss | 15 | 6 | 2 | 1 | 24 |

Table 37: I have lots of chances to be part of class discussions or activities.

| Response | 6 | 8 | 10 | 12 | Total | |
|------------|------|------|------|------|-------|--|
| NO! | 2.0 | 2.1 | 2.9 | 1.1 | 2.1 | |
| no | 13.0 | 11.0 | 15.3 | 8.0 | 12.0 | |
| yes | 54.7 | 55.7 | 60.3 | 63.8 | 58.3 | |
| YES! | 30.4 | 31.2 | 21.5 | 27.1 | 27.6 | |
| N of Valid | 247 | 237 | 242 | 188 | 914 | |
| N of Miss | 13 | 2 | 2 | 1 | 18 | |

Table 38: Now thinking back over the past year in school, how often did you: enjoy being in school?

| Response | 6 | 8 | 10 | 12 | Total | |
|---------------|------|------|------|------|-------|--|
| Never | 6.6 | 5.9 | 6.6 | 10.1 | 7.1 | |
| Seldom | 7.8 | 9.3 | 17.7 | 12.2 | 11.7 | |
| Sometimes | 36.6 | 40.5 | 41.2 | 44.7 | 40.4 | |
| Often | 21.8 | 26.6 | 27.6 | 24.5 | 25.1 | |
| Almost always | 27.2 | 17.7 | 7.0 | 8.5 | 15.7 | |
| N of Valid | 257 | 237 | 243 | 188 | 925 | |
| N of Miss | 3 | 2 | 1 | 1 | 7 | |

Table 39: Now thinking back over the past year in school, how often did you: hate being in school?

| Response | 6 | 8 | 10 | 12 | Total | |
|---------------|------|------|------|------|-------|--|
| Never | 19.7 | 10.1 | 3.3 | 6.9 | 10.3 | |
| Seldom | 28.3 | 25.3 | 25.2 | 22.9 | 25.6 | |
| Sometimes | 29.5 | 37.1 | 38.0 | 41.5 | 36.2 | |
| Often | 13.0 | 17.7 | 25.6 | 18.6 | 18.7 | |
| Almost always | 9.4 | 9.7 | 7.9 | 10.1 | 9.2 | |
| N of Valid | 254 | 237 | 242 | 188 | 921 | |
| N of Miss | 6 | 2 | 2 | 1 | 11 | |

Table 40: Now thinking back over the past year in school, how often did you: try to do your best work in school?

| Response | 6 | 8 | 10 | 12 | Total |
|---------------|------|------|------|------|-------|
| Never | 0.0 | 0.9 | 0.8 | 0.5 | 0.5 |
| Seldom | 0.8 | 3.8 | 6.6 | 3.8 | 3.7 |
| Sometimes | 3.9 | 5.5 | 18.3 | 16.7 | 10.7 |
| Often | 15.4 | 24.7 | 39.0 | 42.5 | 29.5 |
| Almost always | 79.9 | 65.1 | 35.3 | 36.6 | 55.6 |
| N of Valid | 254 | 235 | 241 | 186 | 916 |
| N of Miss | 6 | 4 | 3 | 3 | 16 |

Table 41: How often do you feel that the school work you are assigned is meaningful and important?

| Response | 6 | 8 | 10 | 12 | Total | |
|---------------|------|------|------|------|-------|--|
| Never | 2.0 | 5.5 | 8.8 | 5.3 | 5.3 | |
| Seldom | 10.2 | 11.5 | 22.5 | 19.7 | 15.7 | |
| Sometimes | 22.7 | 31.1 | 37.9 | 44.1 | 33.2 | |
| Often | 32.2 | 37.0 | 23.3 | 22.3 | 29.1 | |
| Almost always | 32.9 | 14.9 | 7.5 | 8.5 | 16.7 | |
| N of Valid | 255 | 235 | 240 | 188 | 918 | |
| N of Miss | 5 | 4 | 4 | 1 | 14 | |

Table 42: Putting them all together, what were your grades like last year?

| Response | 6 | 8 | 10 | 12 | Total |
|------------|------|------|------|------|-------|
| Mostly F's | 0.4 | 0.4 | 1.2 | 0.0 | 0.5 |
| Mostly D's | 1.2 | 3.9 | 7.0 | 2.7 | 3.7 |
| Mostly C's | 9.6 | 20.7 | 22.7 | 22.9 | 18.7 |
| Mostly B's | 36.1 | 38.4 | 34.7 | 39.9 | 37. |
| Mostly A's | 52.6 | 36.6 | 34.3 | 34.6 | 4 |
| N of Valid | 249 | 232 | 242 | 188 | |
| N of Miss | 11 | 7 | 2 | 1 | |

Table 43: How important do you think the things you are learning in school are going to be for your later life?

| Response | 6 | 8 | 10 | 12 | Total | |
|----------------------|------|------|------|------|-------|--|
| Very important | 53.3 | 35.9 | 14.6 | 13.5 | 30.7 | |
| Quite important | 28.8 | 34.2 | 24.2 | 29.7 | 29.2 | |
| Fairly important | 12.8 | 20.3 | 38.8 | 36.2 | 26.2 | |
| Slightly important | 3.9 | 8.9 | 18.3 | 18.4 | 11.9 | |
| Not at all important | 1.2 | 0.8 | 4.2 | 2.2 | 2.1 | |
| N of Valid | 257 | 237 | 240 | 185 | 919 | |
| N of Miss | 3 | 2 | 4 | 4 | 13 | |

Table 44: How interesting are most of your courses to you?

| Response | 6 | 8 | 10 | 12 | Total | |
|----------------------------------|------|------|------|------|-------|--|
| Very interesting and stimulating | 18.5 | 9.0 | 5.8 | 5.3 | 10.0 | |
| Quite interesting | 39.9 | 31.2 | 26.0 | 27.3 | 31.4 | |
| Fairly interesting | 30.6 | 42.7 | 46.3 | 44.4 | 40.7 | |
| Slightly dull | 7.3 | 13.7 | 16.5 | 19.3 | 13.8 | |
| Very dull | 3.6 | 3.4 | 5.4 | 3.7 | 4.1 | |
| N of Valid | 248 | 234 | 242 | 187 | 911 | |
| N of Miss | 12 | 5 | 2 | 2 | 21 | |

Table 45: During the LAST FOUR WEEKS how many whole days of school have you missed because you skipped or 'cut'?

| Response | 6 | 8 | 10 | 12 | Total |
|------------|------|------|------|------|-------|
| None | 75.7 | 79.8 | 74.0 | 68.8 | 74.9 |
| 1 | 10.6 | 10.5 | 12.4 | 12.4 | 11. |
| 2 | 6.7 | 3.4 | 5.4 | 10.2 | |
| 3 | 3.5 | 3.4 | 2.1 | 3.8 | |
| 04/05/13 | 2.7 | 1.7 | 3.7 | 4.3 | |
| 06/10/13 | 0.4 | 8.0 | 0.4 | 0.5 | |
| 11 or more | 0.4 | 0.4 | 2.1 | 0.0 | |
| N of Valid | 255 | 238 | 242 | 186 | |
| N of Miss | 5 | 1 | 2 | 3 | |

Table 46: What are the chances you would be seen as cool if you: smoked cigarettes?

| Response | 6 | 8 | 10 | 12 | Total |
|--------------------------|------|------|------|------|-------|
| No or very little chance | 88.1 | 67.7 | 50.6 | 52.2 | 65.7 |
| Little chance | 9.1 | 15.1 | 26.8 | 23.7 | 18.2 |
| Some chance | 2.0 | 7.8 | 11.7 | 12.4 | 8.1 |
| Pretty good chance | 0.8 | 6.5 | 5.4 | 7.5 | 4.8 |
| Very good chance | 0.0 | 3.0 | 5.4 | 4.3 | 3.1 |
| N of Valid | 253 | 232 | 239 | 186 | 910 |
| N of Miss | 7 | 7 | 5 | 3 | 22 |

Table 47: What are the chances you would be seen as cool if you: worked hard at school?

| Response | 6 | 8 | 10 | 12 | Total | |
|--------------------------|------|------|------|------|-------|--|
| No or very little chance | 4.7 | 12.1 | 17.2 | 11.2 | 11.2 | |
| Little chance | 6.7 | 15.5 | 18.9 | 21.4 | 15.2 | |
| Some chance | 17.4 | 27.6 | 32.4 | 34.8 | 27.5 | |
| Pretty good chance | 28.1 | 25.0 | 19.7 | 25.1 | 24.5 | |
| Very good chance | 43.1 | 19.8 | 11.8 | 7.5 | 21.6 | |
| N of Valid | 253 | 232 | 238 | 187 | 910 | |
| N of Miss | 7 | 7 | 6 | 2 | 22 | |

Table 48: What are the chances you would be seen as cool if you: began drinking alcoholic beverages regularly, that is, at least once or twice a month?

| Response | 6 | 8 | 10 | 12 | Total | |
|--------------------------|------|------|------|------|-------|--|
| No or very little chance | 80.3 | 59.6 | 40.8 | 29.9 | 54.4 | |
| Little chance | 14.6 | 18.3 | 19.3 | 16.6 | 17.2 | |
| Some chance | 2.8 | 11.9 | 16.8 | 25.1 | 13.3 | |
| Pretty good chance | 1.6 | 6.4 | 14.7 | 17.6 | 9.5 | |
| Very good chance | 8.0 | 3.8 | 8.4 | 10.7 | 5.6 | |
| N of Valid | 254 | 235 | 238 | 187 | 914 | |
| N of Miss | 6 | 4 | 6 | 2 | 18 | |

Table 49: What are the chances you would be seen as cool if you: defended someone who was being verbally abused at school?

| Response | 6 | 8 | 10 | 12 | Total | |
|--------------------------|------|------|------|------|-------|--|
| No or very little chance | 8.8 | 12.8 | 14.0 | 15.0 | 12.4 | |
| Little chance | 8.4 | 11.9 | 15.3 | 15.0 | 12.4 | |
| Some chance | 14.0 | 22.6 | 28.4 | 27.8 | 22.8 | |
| Pretty good chance | 26.4 | 26.0 | 25.0 | 27.8 | 26.2 | |
| Very good chance | 42.4 | 26.8 | 17.4 | 14.4 | 26.1 | |
| N of Valid | 250 | 235 | 236 | 187 | 908 | |
| N of Miss | 10 | 4 | 8 | 2 | 24 | |

Table 50: What are the chances you would be seen as cool if you: smoked marijuana?

| Response | 6 | 8 | 10 | 12 | Total | |
|--------------------------|------|------|------|------|-------|--|
| No or very little chance | 88.6 | 64.5 | 41.6 | 39.2 | 60.1 | |
| Little chance | 8.2 | 13.7 | 18.5 | 14.0 | 13.5 | |
| Some chance | 1.2 | 6.8 | 12.6 | 19.4 | 9.3 | |
| Pretty good chance | 1.6 | 8.5 | 14.7 | 14.0 | 9.3 | |
| Very good chance | 0.4 | 6.4 | 12.6 | 13.4 | 7.8 | |
| N of Valid | 255 | 234 | 238 | 186 | 913 | |
| N of Miss | 5 | 5 | 6 | 3 | 19 | |

Table 51: What are the chances you would be seen as cool if you: carried a handgun?

| Response | 6 | 8 | 10 | 12 | Total |
|--------------------------|------|------|------|------|-------|
| No or very little chance | 83.1 | 72.2 | 71.5 | 78.1 | 76.3 |
| Little chance | 9.4 | 11.5 | 11.7 | 12.3 | 11.1 |
| Some chance | 3.9 | 6.4 | 7.5 | 4.3 | 5.6 |
| Pretty good chance | 2.7 | 5.6 | 3.3 | 3.7 | 3.8 |
| Very good chance | 0.8 | 4.3 | 5.9 | 1.6 | 3.: |
| N of Valid | 255 | 234 | 239 | 187 | 9 |
| N of Miss | 5 | 5 | 5 | 2 | 1 |

Table 52: Think of your four best friends (the friends you feel closest to). In the past year (12 months), how many of your best friends have: participated in clubs, organizations or activities at school?

| Response | 6 | 8 | 10 | 12 | Total |
|------------|------|------|------|------|-------|
| 0 | 13.9 | 4.3 | 8.4 | 7.1 | 8.6 |
| 1 | 14.3 | 5.5 | 9.7 | 9.2 | 9.8 |
| 2 | 17.5 | 13.2 | 13.9 | 14.1 | 14.8 |
| 3 | 14.3 | 16.2 | 14.3 | 14.7 | 14.9 |
| 4 | 40.1 | 60.9 | 53.6 | 54.9 | 52.0 |
| N of Valid | 252 | 235 | 237 | 184 | 908 |
| N of Miss | 8 | 4 | 7 | 5 | 24 |

Table 53: Think of your four best friends (the friends you feel closest to). In the past year (12 months), how many of your best friends have: smoked cigarettes?

| Response | 6 | 8 | 10 | 12 | Total | | |
|------------|------|------|------|------|-------|--|--|
| 0 | 92.9 | 72.3 | 49.8 | 43.2 | 66.3 | | |
| 1 | 4.7 | 16.6 | 16.0 | 17.8 | 13.4 | | |
| 2 | 0.8 | 9.4 | 12.7 | 19.5 | 9.9 | | |
| 3 | 0.4 | 1.3 | 9.7 | 11.4 | 5.3 | | |
| 4 | 1.2 | 0.4 | 11.8 | 8.1 | 5.2 | | |
| N of Valid | 254 | 235 | 237 | 185 | 911 | | |
| N of Miss | 6 | 4 | 7 | 4 | 21 | | |

Table 54: Think of your four best friends (the friends you feel closest to). In the past year (12 months), how many of your best friends have: tried beer, wine or hard liquor (for example, vodka, whiskey, or gin) when their parents didn't know about it?

| Response | 6 | 8 | 10 | 12 | Total | | |
|------------|------|------|------|------|-------|--|--|
| 0 | 88.5 | 63.0 | 33.9 | 27.6 | 55.3 | | |
| 1 | 7.1 | 18.3 | 18.0 | 13.5 | 14.1 | | |
| 2 | 2.0 | 6.4 | 17.6 | 12.4 | 9.3 | | |
| 3 | 1.2 | 6.8 | 7.9 | 13.0 | 6.8 | | |
| 4 | 1.2 | 5.5 | 22.6 | 33.5 | 14.5 | | |
| N of Valid | 253 | 235 | 239 | 185 | 912 | | |
| N of Miss | 7 | 4 | 5 | 4 | 20 | | |

Table 55: Think of your four best friends (the friends you feel closest to). In the past year (12 months), how many of your best friends have: made a commitment to stay drug-free?

| Response | 5 8 | 3 10 | 12 | Total |
|---------------|------|--------|------|-------|
| 0 7.0 | 16. | 34.2 | 35.5 | 22.5 |
| 1 6.3 | 6.8 | 16.0 | 16.4 | 11.2 |
| 2 8.4 | 9.8 | 3 11.8 | 12.0 | 10.4 |
| 3 8.4 | 13. | 7 13.1 | 8.7 | 11.0 |
| 4 68.9 | 53.0 | 24.9 | 27.3 | 44.9 |
| N of Valid 25 | . 23 | 237 | 183 | 905 |
| N of Miss |) ! | 5 7 | 6 | 27 |

Table 56: Think of your four best friends (the friends you feel closest to). In the past year (12 months), how many of your best friends have: used marijuana?

| Response | 6 | 8 | 10 | 12 | Total | | | |
|------------|------|------|------|------|-------|--|--|--|
| 0 | 95.2 | 75.2 | 52.3 | 47.6 | 69.1 | | | |
| 1 | 1.6 | 13.7 | 12.6 | 15.7 | 10.5 | | | |
| 2 | 0.8 | 7.3 | 12.6 | 10.3 | 7.5 | | | |
| 3 | 0.4 | 2.6 | 6.3 | 9.2 | 4.3 | | | |
| 4 | 2.0 | 1.3 | 16.3 | 17.3 | 8.7 | | | |
| N of Valid | 251 | 234 | 239 | 185 | 909 | | | |
| N of Miss | 9 | 5 | 5 | 4 | 23 | | | |

Table 57: Think of your four best friends (the friends you feel closest to). In the past year (12 months), how many of your best friends have: used prescription drugs or non-prescription drugs for the purposes of getting high?

| Response | 6 | 8 | 10 | 12 | Total |
|------------|------|------|------|------|-------|
| 0 | 96.0 | 88.9 | 72.3 | 62.2 | 81.1 |
| 1 | 1.6 | 5.5 | 11.3 | 15.7 | 8 |
| 2 | 0.4 | 3.8 | 6.7 | 9.7 | |
| 3 | 0.8 | 0.4 | 2.1 | 5.4 | |
| 4 | 1.2 | 1.3 | 7.6 | 7.0 | |
| N of Valid | 252 | 235 | 238 | 185 | |
| N of Miss | 8 | 4 | 6 | 4 | |

Table 58: Think of your four best friends (the friends you feel closest to). In the past year (12 months), how many of your best friends have: used synthetic marijuana (K2, spice) or bath salts?

| Response | 6 | 8 | 10 | 12 | Total |
|------------|------|------|------|------|-------|
| 0 | 96.8 | 93.1 | 79.1 | 72.1 | 86.1 |
| 1 | 1.6 | 3.0 | 11.3 | 13.1 | 6.9 |
| 2 | 0.4 | 2.6 | 3.3 | 7.7 | 3 |
| 3 | 0.4 | 1.3 | 2.1 | 2.2 | |
| 4 | 0.8 | 0.0 | 4.2 | 4.9 | |
| N of Valid | 247 | 231 | 239 | 183 | |
| N of Miss | 13 | 8 | 5 | 6 | |

Table 59: Think of your four best friends (the friends you feel closest to). In the past year (12 months), how many of your best friends have: used LSD, cocaine, amphetamines, or other illegal drugs?

| Response | 6 | 8 | 10 | 12 | Total |
|------------|------|------|------|------|-------|
| 0 | 97.2 | 91.5 | 87.4 | 80.4 | 89.8 |
| 1 | 1.6 | 4.2 | 6.3 | 10.3 | 5.3 |
| 2 | 0.0 | 1.7 | 2.1 | 6.0 | 2. |
| 3 | 0.8 | 1.7 | 0.8 | 1.6 | 1 |
| 4 | 0.4 | 8.0 | 3.4 | 1.6 | |
| N of Valid | 251 | 236 | 238 | 184 | |
| N of Miss | 9 | 3 | 6 | 5 | |

Table 60: Think of your four best friends (the friends you feel closest to). In the past year (12 months), how many of your best friends have: tried to do well in school?

| Response | 6 | 8 | 10 | 12 | Total | |
|------------|------|------|------|------|-------|--|
| 0 | 1.2 | 0.8 | 3.8 | 3.8 | 2.3 | |
| 1 | 2.8 | 3.4 | 5.5 | 4.3 | 4.0 | |
| 2 | 6.7 | 8.9 | 15.2 | 14.1 | 11.0 | |
| 3 | 15.4 | 24.2 | 19.4 | 25.5 | 20.8 | |
| 4 | 73.9 | 62.7 | 56.1 | 52.2 | 62.0 | |
| N of Valid | 253 | 236 | 237 | 184 | 910 | |
| N of Miss | 7 | 3 | 7 | 5 | 22 | |

Table 61: Think of your four best friends (the friends you feel closest to). In the past year (12 months), how many of your best friends have: been suspended from school?

| Response 6 | 8 | 10 | 12 | Total | |
|----------------|------|------|------|-------|--|
| 0 58.8 | 56.2 | 61.9 | 69.6 | 61.1 | |
| 1 20.0 | 23.0 | 18.8 | 13.6 | 19.2 | |
| 2 11.6 | 11.1 | 8.8 | 9.2 | 10.2 | |
| 3 3.6 | 4.7 | 3.3 | 2.2 | 3.5 | |
| 4 6.0 | 5.1 | 7.1 | 5.4 | 5.9 | |
| N of Valid 250 | 235 | 239 | 184 | 908 | |
| N of Miss 10 | 4 | 5 | 5 | 24 | |

Table 62: Think of your four best friends (the friends you feel closest to). In the past year (12 months), how many of your best friends have: liked school?

| Response | 6 | 8 | 10 | 12 | Total | |
|------------|------|------|------|------|-------|--|
| 0 | 14.7 | 21.3 | 28.3 | 27.2 | 22.5 | |
| 1 | 10.4 | 11.9 | 11.4 | 16.8 | 12.3 | |
| 2 | 17.9 | 22.6 | 27.8 | 26.1 | 23.4 | |
| 3 | 26.3 | 19.1 | 17.7 | 13.6 | 19.6 | |
| 4 | 30.7 | 25.1 | 14.8 | 16.3 | 22.2 | |
| N of Valid | 251 | 235 | 237 | 184 | 907 | |
| N of Miss | 9 | 4 | 7 | 5 | 25 | |

Table 63: Think of your four best friends (the friends you feel closest to). In the past year (12 months), how many of your best friends have: carried a handgun?

| Response | 6 | 8 | 10 | 12 | Total |
|------------|------|------|------|------|-------|
| 0 | 96.0 | 94.0 | 91.6 | 94.6 | 94.1 |
| 1 | 2.4 | 4.3 | 4.2 | 4.3 | 3. |
| 2 | 0.4 | 0.4 | 0.4 | 1.1 | |
| 3 | 0.0 | 0.9 | 0.4 | 0.0 | |
| 4 | 1.2 | 0.4 | 3.4 | 0.0 | |
| N of Valid | 251 | 235 | 238 | 184 | |
| N of Miss | 9 | 4 | 6 | 5 | |

Table 64: Think of your four best friends (the friends you feel closest to). In the past year (12 months), how many of your best friends have: sold illegal drugs?

| Response | 6 | 8 | 10 | 12 | Total |
|------------|------|------|------|------|-------|
| 0 | 98.0 | 94.0 | 78.3 | 76.6 | 87.5 |
| 1 | 0.4 | 3.4 | 12.1 | 12.0 | 6.6 |
| 2 | 0.8 | 1.3 | 5.0 | 7.1 | 3 |
| 3 | 0.0 | 0.9 | 1.7 | 2.7 | |
| 4 | 0.8 | 0.4 | 2.9 | 1.6 | |
| N of Valid | 252 | 235 | 240 | 184 | |
| N of Miss | 8 | 4 | 4 | 5 | |

Table 65: Think of your four best friends (the friends you feel closest to). In the past year (12 months), how many of your best friends have: regularly attended religious services?

| Response | 6 | 8 | 10 | 12 | Total | |
|------------|------|------|------|------|-------|--|
| 0 | 22.2 | 15.2 | 23.5 | 20.1 | 20.3 | |
| 1 | 11.7 | 13.0 | 19.3 | 19.6 | 15.7 | |
| 2 | 14.6 | 25.1 | 17.6 | 26.6 | 20.6 | |
| 3 | 18.0 | 25.1 | 18.5 | 14.7 | 19.3 | |
| 4 | 33.5 | 21.6 | 21.0 | 19.0 | 24.1 | |
| N of Valid | 239 | 231 | 238 | 184 | 892 | |
| N of Miss | 21 | 8 | 6 | 5 | 40 | |

Table 66: Think of your four best friends (the friends you feel closest to). In the past year (12 months), how many of your best friends have: stolen or tried to steal a motor vehicle such as a car or motorcycle?

| Response | 6 | 8 | 10 | 12 | Total |
|------------|------|------|------|------|-------|
| 0 | 98.4 | 96.1 | 91.6 | 94.6 | 95.3 |
| 1 | 0.4 | 3.4 | 5.1 | 1.6 | 2 |
| 2 | 0.4 | 0.4 | 1.7 | 2.2 | |
| 3 | 0.0 | 0.0 | 0.0 | 0.5 | |
| 4 | 0.8 | 0.0 | 1.7 | 1.1 | |
| N of Valid | 252 | 233 | 237 | 184 | |
| N of Miss | 8 | 6 | 7 | 5 | |

Table 67: Think of your four best friends (the friends you feel closest to). In the past year (12 months), how many of your best friends have: been arrested?

| Response | 6 | 8 | 10 | 12 | Total |
|------------|------|------|------|------|-------|
| 0 | 94.9 | 92.7 | 80.7 | 88.6 | 89.3 |
| 1 | 2.8 | 4.3 | 12.2 | 6.5 | |
| 2 | 0.8 | 2.1 | 5.0 | 1.6 | |
| 3 | 0.0 | 0.9 | 0.4 | 1.1 | |
| 4 | 1.6 | 0.0 | 1.7 | 2.2 | |
| N of Valid | 253 | 234 | 238 | 185 | |
| N of Miss | 7 | 5 | 6 | 4 | |

Table 68: Think of your four best friends (the friends you feel closest to). In the past year (12 months), how many of your best friends have: dropped out of school?

| Response | 6 | 8 | 10 | 12 | Total |
|------------|------|------|------|------|-------|
| 0 | 95.2 | 95.7 | 87.0 | 87.6 | 91.6 |
| 1 | 2.0 | 3.0 | 7.9 | 9.2 | 5.3 |
| 2 | 1.2 | 0.9 | 2.5 | 0.5 | 1. |
| 3 | 0.0 | 0.4 | 0.4 | 1.1 | |
| 4 | 1.6 | 0.0 | 2.1 | 1.6 | |
| N of Valid | 251 | 234 | 239 | 185 | |
| N of Miss | 9 | 5 | 5 | 4 | |

Table 69: Think of your four best friends (the friends you feel closest to). In the past year (12 months), how many of your best friends have: been members of a gang?

| Response | 6 | 8 | 10 | 12 | Total |
|------------|------|------|------|------|-------|
| 0 | 92.9 | 91.5 | 91.2 | 97.3 | 93.0 |
| 1 | 3.2 | 3.0 | 5.5 | 1.6 | 3. |
| 2 | 0.8 | 2.5 | 8.0 | 0.5 | |
| 3 | 0.4 | 0.4 | 8.0 | 0.0 | |
| 4 | 2.8 | 2.5 | 1.7 | 0.5 | |
| N of Valid | 253 | 236 | 238 | 185 | |
| N of Miss | 7 | 3 | 6 | 4 | |

Table 70: How old were you when you first: smoked marijuana?

| Response | 6 | 8 | 10 | 12 | Total |
|---------------|------|------|------|------|-------|
| Never | 99.2 | 91.1 | 71.7 | 65.9 | 83.3 |
| 10 or younger | 0.8 | 0.9 | 3.0 | 0.5 | 1.3 |
| 11 | 0.0 | 0.4 | 1.7 | 1.1 | 0.8 |
| 12 | 0.0 | 2.6 | 2.5 | 2.2 | 1. |
| 13 | 0.0 | 4.3 | 5.5 | 4.9 | 3 |
| 14 | 0.0 | 0.9 | 10.5 | 7.6 | |
| 15 | 0.0 | 0.0 | 4.2 | 7.6 | |
| 16 | 0.0 | 0.0 | 8.0 | 5.9 | |
| 17 or older | 0.0 | 0.0 | 0.0 | 4.3 | |
| N of Valid | 257 | 235 | 237 | 185 | Ī |
| N of Miss | 3 | 4 | 7 | 4 | |

Table 71: How old were you when you first: smoked a cigarette, even just a puff?

| Response | 6 | 8 | 10 | 12 | Total |
|---------------|------|------|------|------|-------|
| Never | 92.7 | 79.9 | 63.2 | 58.1 | 74.7 |
| 10 or younger | 6.2 | 6.4 | 10.9 | 4.8 | 7.2 |
| 11 | 0.8 | 5.6 | 2.9 | 3.8 | 3 |
| 12 | 0.4 | 3.8 | 5.0 | 4.8 | |
| 13 | 0.0 | 3.0 | 6.7 | 3.8 | |
| 14 | 0.0 | 1.3 | 5.4 | 5.9 | |
| 15 | 0.0 | 0.0 | 4.6 | 3.2 | |
| 16 | 0.0 | 0.0 | 1.3 | 5.4 | |
| 17 or older | 0.0 | 0.0 | 0.0 | 10.2 | |
| N of Valid | 259 | 234 | 239 | 186 | |
| N of Miss | 1 | 5 | 5 | 3 | |

Table 72: How old were you when you first: had more than a sip or two of beer, wine or hard liquor (for example, vodka, whiskey, or gin)?

| Response | 6 | 8 | 10 | 12 | Total | |
|-------------------|------|-----|------|------|-------|--|
| Never 78. | 8 62 | 1 4 | 16.6 | 36.0 | 57.5 | |
| 10 or younger 15. | 4 12 | 1 | 9.2 | 1.6 | 10.2 | |
| 11 4. | 2 5 | 6 | 5.5 | 2.2 | 4.5 | |
| 12 1. | 2 9 | 5 | 8.0 | 5.9 | 6.0 | |
| 13 0. | 4 8 | 6 1 | LO.1 | 5.9 | 6.1 | |
| 14 0. | 0 2 | 2 1 | 11.3 | 11.3 | 5.8 | |
| 15 0. | 0 0 | 0 | 7.1 | 11.8 | 4.3 | |
| 16 0. | 0 0 | 0 | 2.1 | 12.4 | 3.1 | |
| 17 or older 0. | 0 0 | 0 | 0.0 | 12.9 | 2.6 | |
| N of Valid 25 | 9 23 | 2 2 | 238 | 186 | 915 | |
| N of Miss | 1 | 7 | 6 | 3 | 17 | |

Table 73: How old were you when you first: began drinking alcoholic beverages regularly, that is, at least once or twice a month?

| Response | 6 | 8 | 10 | 12 | Total |
|---------------|------|------|------|------|-------|
| Never | 98.4 | 93.2 | 82.4 | 71.9 | 87.6 |
| 10 or younger | 0.8 | 0.4 | 0.0 | 0.0 | 0.3 |
| 11 | 0.8 | 1.7 | 8.0 | 0.0 | 0.9 |
| 12 | 0.0 | 2.1 | 1.3 | 1.6 | 1.2 |
| 13 | 0.0 | 1.7 | 2.1 | 0.5 | 1.1 |
| 14 | 0.0 | 0.9 | 5.0 | 3.2 | 2.2 |
| 15 | 0.0 | 0.0 | 5.9 | 4.9 | 2. |
| 16 | 0.0 | 0.0 | 2.5 | 10.8 | 2 |
| 17 or older | 0.0 | 0.0 | 0.0 | 7.0 | |
| N of Valid | 258 | 235 | 238 | 185 | |
| N of Miss | 2 | 4 | 6 | 4 | |

Table 74: How old were you when you first: used Daztrex?

| Response | 6 | 8 | 10 | 12 | Total | |
|---------------|-------|-------|-------|-------|-------|--|
| Never | 100.0 | 100.0 | 100.0 | 100.0 | 100.0 | |
| 10 or younger | 0.0 | 0.0 | 0.0 | 0.0 | 0.0 | |
| 11 | 0.0 | 0.0 | 0.0 | 0.0 | 0.0 | |
| 12 | 0.0 | 0.0 | 0.0 | 0.0 | 0.0 | |
| 13 | 0.0 | 0.0 | 0.0 | 0.0 | 0.0 | |
| 14 | 0.0 | 0.0 | 0.0 | 0.0 | 0.0 | |
| 15 | 0.0 | 0.0 | 0.0 | 0.0 | 0.0 | |
| 16 | 0.0 | 0.0 | 0.0 | 0.0 | 0.0 | |
| 17 or older | 0.0 | 0.0 | 0.0 | 0.0 | 0.0 | |
| N of Valid | 242 | 234 | 238 | 185 | 899 | |
| N of Miss | 18 | 5 | 6 | 4 | 33 | |

Table 75: How old were you when you first: got suspended from school?

| Response | 6 | 8 | 10 | 12 | Total |
|---------------|------|------|------|------|-------|
| Never | 84.0 | 79.1 | 73.5 | 78.4 | 78.9 |
| 10 or younger | 9.7 | 8.1 | 5.9 | 3.8 | 7.1 |
| 11 | 5.1 | 2.6 | 5.5 | 2.7 | 4. |
| 12 | 0.8 | 6.0 | 5.0 | 2.2 | 3 |
| 13 | 0.4 | 3.8 | 5.5 | 3.2 | |
| 14 | 0.0 | 0.4 | 2.9 | 3.2 | |
| 15 | 0.0 | 0.0 | 1.7 | 2.7 | |
| 16 | 0.0 | 0.0 | 0.0 | 2.2 | |
| 17 or older | 0.0 | 0.0 | 0.0 | 1.6 | |
| N of Valid | 257 | 235 | 238 | 185 | |
| N of Miss | 3 | 4 | 6 | 4 | |

Table 76: How old were you when you first: got arrested?

| Response | 6 | 8 | 10 | 12 | Total |
|---------------|------|------|------|------|-------|
| Never | 99.2 | 98.3 | 96.2 | 96.2 | 97.6 |
| 10 or younger | 0.4 | 0.0 | 0.0 | 0.0 | 0.1 |
| 11 | 0.0 | 0.9 | 0.0 | 0.0 | 0.2 |
| 12 | 0.4 | 0.0 | 0.4 | 0.5 | 0.3 |
| 13 | 0.0 | 0.4 | 8.0 | 0.5 | 0.4 |
| 14 | 0.0 | 0.4 | 1.3 | 1.1 | 0.7 |
| 15 | 0.0 | 0.0 | 1.3 | 0.5 | 0.4 |
| 16 | 0.0 | 0.0 | 0.0 | 0.5 | 0.1 |
| 17 or older | 0.0 | 0.0 | 0.0 | 0.5 | 0.1 |
| N of Valid | 258 | 231 | 238 | 186 | 913 |
| N of Miss | 2 | 8 | 6 | 3 | 19 |

Table 77: How old were you when you first: carried a handgun?

| Response | 6 | 8 | 10 | 12 | Total |
|---------------|------|------|------|------|-------|
| Never | 96.1 | 94.9 | 94.1 | 97.8 | 95.6 |
| 10 or younger | 2.0 | 2.1 | 2.5 | 0.5 | 1.9 |
| 11 | 0.8 | 1.3 | 8.0 | 0.0 | 0.8 |
| 12 | 1.2 | 0.9 | 1.3 | 0.0 | 0.9 |
| 13 | 0.0 | 0.4 | 1.3 | 0.5 | 0.5 |
| 14 | 0.0 | 0.4 | 0.0 | 0.0 | 0.1 |
| 15 | 0.0 | 0.0 | 0.0 | 0.5 | 0. |
| 16 | 0.0 | 0.0 | 0.0 | 0.0 | (|
| 17 or older | 0.0 | 0.0 | 0.0 | 0.5 | |
| N of Valid | 256 | 234 | 239 | 183 | |
| N of Miss | 4 | 5 | 5 | 6 | |

Table 78: How old were you when you first: attacked someone with the idea of seriously hurting them?

| Response | 6 | 8 | 10 | 12 | Total |
|---------------|------|------|------|------|-------|
| Never | 89.1 | 86.8 | 83.3 | 88.6 | 86.9 |
| 10 or younger | 7.4 | 4.3 | 3.3 | 1.1 | 4.3 |
| 11 | 2.7 | 2.1 | 8.0 | 2.2 | 2.0 |
| 12 | 0.8 | 3.8 | 2.1 | 2.2 | 2 |
| 13 | 0.0 | 2.6 | 2.9 | 2.2 | |
| 14 | 0.0 | 0.4 | 4.2 | 0.5 | |
| 15 | 0.0 | 0.0 | 2.9 | 1.1 | |
| 16 | 0.0 | 0.0 | 0.4 | 2.2 | |
| 17 or older | 0.0 | 0.0 | 0.0 | 0.0 | |
| N of Valid | 258 | 234 | 239 | 184 | |
| N of Miss | 2 | 5 | 5 | 5 | |

Table 79: How old were you when you first: belonged to a gang?

| Response | 6 | 8 | 10 | 12 | Total |
|---------------|------|------|------|------|-------|
| Never | 97.7 | 94.0 | 97.9 | 98.9 | 97.0 |
| 10 or younger | 1.6 | 0.9 | 0.4 | 0.0 | 0.8 |
| 11 | 0.8 | 0.9 | 0.4 | 0.0 | 0.5 |
| 12 | 0.0 | 1.7 | 0.0 | 0.5 | 0. |
| 13 | 0.0 | 1.7 | 0.4 | 0.5 | 0 |
| 14 | 0.0 | 0.9 | 0.4 | 0.0 | |
| 15 | 0.0 | 0.0 | 0.0 | 0.0 | |
| 16 | 0.0 | 0.0 | 0.4 | 0.0 | |
| 17 or older | 0.0 | 0.0 | 0.0 | 0.0 | |
| N of Valid | 257 | 234 | 239 | 184 | ľ |
| N of Miss | 3 | 5 | 5 | 5 | |

Table 80: How wrong do you think it is for someone your age to: take a handgun to school?

| Response | 6 | 8 | 10 | 12 | Total |
|--------------------|------|------|------|------|-------|
| Very wrong | 93.1 | 88.7 | 85.3 | 93.6 | 90.0 |
| Wrong | 5.4 | 8.4 | 12.2 | 5.3 | 7.9 |
| A little bit wrong | 1.2 | 1.7 | 2.1 | 0.5 | 1.4 |
| Not wrong at all | 0.4 | 1.3 | 0.4 | 0.5 | 0.7 |
| N of Valid | 259 | 238 | 238 | 187 | 922 |
| N of Miss | 1 | 1 | 6 | 2 | 10 |

Table 81: How wrong do you think it is for someone your age to: steal anything worth more than \$5?

| Response | 6 | 8 | 10 | 12 | Total | |
|--------------------|------|------|------|------|-------|--|
| Very wrong | 67.6 | 59.1 | 51.1 | 69.0 | 61.4 | |
| Wrong | 23.9 | 31.6 | 33.3 | 23.5 | 28.3 | |
| A little bit wrong | 7.3 | 7.2 | 13.5 | 5.3 | 8.5 | |
| Not wrong at all | 1.2 | 2.1 | 2.1 | 2.1 | 1.8 | |
| N of Valid | 259 | 237 | 237 | 187 | 920 | |
| N of Miss | 1 | 2 | 7 | 2 | 12 | |

Table 82: How wrong do you think it is for someone your age to: pick a fight with someone?

| Response | 6 | 8 | 10 | 12 | Total |
|--------------------|------|------|------|------|-------|
| Very wrong | 57.8 | 37.6 | 27.4 | 42.2 | 41.6 |
| Wrong | 32.6 | 32.5 | 32.9 | 32.1 | 32.5 |
| A little bit wrong | 8.5 | 24.4 | 32.1 | 21.4 | 21.3 |
| Not wrong at all | 1.2 | 5.6 | 7.6 | 4.3 | 4.6 |
| N of Valid | 258 | 234 | 237 | 187 | 916 |
| N of Miss | 2 | 5 | 7 | 2 | 16 |

Table 83: How wrong do you think it is for someone your age to: attack someone with the idea of seriously hurting them?

| Response | 6 | 8 | 10 | 12 | Total |
|-----------------------|---|------|------|------|-------|
| Very wrong 82. | 7 | 67.5 | 57.0 | 69.4 | 69.5 |
| Wrong 11. | 9 | 20.1 | 25.1 | 21.0 | 19.2 |
| A little bit wrong 3. | 5 | 10.3 | 15.3 | 6.5 | 8.9 |
| Not wrong at all 1. | 9 | 2.1 | 2.6 | 3.2 | 2.4 |
| N of Valid 26 | 0 | 234 | 235 | 186 | 915 |
| N of Miss | 0 | 5 | 9 | 3 | 17 |

Table 84: How wrong do you think it is for someone your age to: stay away from school all day when their parents think they are at school?

| Response | 6 | 8 | 10 | 12 | Total | | |
|--------------------|------|------|------|------|-------|--|--|
| Very wrong | 83.8 | 65.4 | 41.8 | 41.7 | 59.7 | | |
| Wrong | 12.3 | 21.9 | 35.0 | 33.7 | 25.0 | | |
| A little bit wrong | 3.1 | 10.5 | 19.4 | 19.8 | 12.6 | | |
| Not wrong at all | 8.0 | 2.1 | 3.8 | 4.8 | 2.7 | | |
| N of Valid | 260 | 237 | 237 | 187 | 921 | | |
| N of Miss | 0 | 2 | 7 | 2 | 11 | | |

Table 85: How wrong do you think it is for someone your age to: drink beer, wine or hard liquor (for example, vodka, whiskey, or gin) regularly?

| Response | 6 | 8 | 10 | 12 | Total |
|--------------------|------|------|------|------|-------|
| Very wrong | 92.3 | 72.9 | 39.8 | 41.2 | 63.4 |
| Wrong | 5.8 | 16.1 | 29.2 | 25.1 | 18.4 |
| A little bit wrong | 1.5 | 8.1 | 21.6 | 21.9 | 12.5 |
| Not wrong at all | 0.4 | 3.0 | 9.3 | 11.8 | 5.7 |
| N of Valid | 260 | 236 | 236 | 187 | 919 |
| N of Miss | 0 | 3 | 8 | 2 | 13 |

Table 86: How wrong do you think it is for someone your age to: smoke cigarettes?

| Response | 6 | 8 | 10 | 12 | Total | | |
|--------------------|------|------|------|------|-------|--|--|
| Very wrong | 90.0 | 78.6 | 42.8 | 45.2 | 65.9 | | |
| Wrong | 8.1 | 11.8 | 28.4 | 18.3 | 16.3 | | |
| A little bit wrong | 1.2 | 6.3 | 16.5 | 21.5 | 10.5 | | |
| Not wrong at all | 0.8 | 3.4 | 12.3 | 15.1 | 7.3 | | |
| N of Valid | 260 | 238 | 236 | 186 | 920 | | |
| N of Miss | 0 | 1 | 8 | 3 | 12 | | |

Table 87: How wrong do you think it is for someone your age to: smoke marijuana?

| Response | 6 | 8 | 10 | 12 | Total | |
|--------------------|------|------|------|------|-------|--|
| Very wrong | 95.3 | 79.0 | 53.2 | 50.8 | 71.2 | |
| Wrong | 2.7 | 10.9 | 20.3 | 18.9 | 12.6 | |
| A little bit wrong | 1.2 | 5.0 | 10.1 | 11.9 | 6.7 | |
| Not wrong at all | 8.0 | 5.0 | 16.5 | 18.4 | 9.5 | |
| N of Valid | 257 | 238 | 237 | 185 | 917 | |
| N of Miss | 3 | 1 | 7 | 4 | 15 | |

Table 88: How wrong do you think it is for someone your age to: use prescription drugs or non-prescription drugs for the purpose of getting high?

| Response | 6 | 8 | 10 | 12 | Total |
|--------------------|------|------|------|------|-------|
| Very wrong | 95.8 | 87.8 | 73.1 | 73.8 | 83.4 |
| Wrong | 3.1 | 6.3 | 18.8 | 13.9 | 10.1 |
| A little bit wrong | 0.8 | 4.2 | 4.3 | 8.0 | 4.0 |
| Not wrong at all | 0.4 | 1.7 | 3.8 | 4.3 | 2.4 |
| N of Valid | 260 | 237 | 234 | 187 | 918 |
| N of Miss | 0 | 2 | 10 | 2 | 14 |

Table 89: How wrong do you think it is for someone your age to: use synthetic marijuana (K2, spice) or bath salts?

| Response | 6 | 8 | 10 | 12 | Total |
|--------------------|------|------|------|------|-------|
| Very wrong | 94.6 | 87.6 | 75.8 | 78.6 | 84.7 |
| Wrong | 3.9 | 7.7 | 12.7 | 11.8 | 8.7 |
| A little bit wrong | 0.8 | 3.0 | 5.9 | 5.3 | 3.6 |
| Not wrong at all | 0.8 | 1.7 | 5.5 | 4.3 | 3.0 |
| N of Valid | 258 | 234 | 236 | 187 | 915 |
| N of Miss | 2 | 5 | 8 | 2 | 17 |

Table 90: How wrong do you think it is for someone your age to: use LSD, cocaine, amphetamines or another illegal drug?

| Response | 6 | 8 | 10 | 12 | Total | |
|--------------------|------|------|------|------|-------|--|
| Very wrong | 96.9 | 90.7 | 82.7 | 88.6 | 90.0 | |
| Wrong | 1.6 | 5.1 | 11.8 | 4.9 | 5.8 | |
| A little bit wrong | 1.2 | 2.1 | 2.1 | 3.8 | 2.2 | |
| Not wrong at all | 0.4 | 2.1 | 3.4 | 2.7 | 2.1 | |
| N of Valid | 258 | 236 | 237 | 185 | 916 | |
| N of Miss | 2 | 3 | 7 | 4 | 16 | |

Table 91: At school during the past 12 months, did you receive help from the resource teacher, speech therapist or other special education teacher?

| Response | 6 | 8 | 10 | 12 | Total |
|------------|------|------|------|------|-------|
| No | 78.7 | 89.8 | 93.0 | 92.6 | 88.2 |
| Yes | 21.3 | 10.2 | 7.0 | 7.4 | 11.8 |
| N of Valid | 235 | 226 | 227 | 176 | 864 |
| N of Miss | 25 | 13 | 17 | 13 | 68 |

Table 92: How many times in the past year (12 months) have you: been suspended from school?

| Response | 6 | 8 | 10 | 12 | Total |
|----------------|------|------|------|------|-------|
| Never | 90.0 | 88.1 | 86.5 | 90.8 | 88.8 |
| 1 to 2 times | 8.5 | 10.2 | 11.4 | 7.0 | 9.4 |
| 3 to 5 times | 1.2 | 0.9 | 0.8 | 1.1 | 1.0 |
| 6 to 9 times | 0.4 | 0.9 | 1.3 | 0.5 | 0.8 |
| 10 to 19 times | 0.0 | 0.0 | 0.0 | 0.0 | 0.0 |
| 20 to 29 times | 0.0 | 0.0 | 0.0 | 0.0 | 0.0 |
| 30 to 39 times | 0.0 | 0.0 | 0.0 | 0.5 | 0.1 |
| 40+ times | 0.0 | 0.0 | 0.0 | 0.0 | 0. |
| N of Valid | 259 | 235 | 237 | 185 | 9: |
| N of Miss | 1 | 4 | 7 | 4 | : |

Table 93: How many times in the past year (12 months) have you: carried a handgun?

| Response | 6 | 8 | 10 | 12 | Total |
|----------------|------|------|------|------|-------|
| Never | 96.1 | 96.2 | 96.2 | 98.4 | 96.6 |
| 1 to 2 times | 1.2 | 1.7 | 1.7 | 0.0 | 1.2 |
| 3 to 5 times | 0.8 | 0.0 | 0.4 | 0.5 | 0.4 |
| 6 to 9 times | 1.2 | 1.3 | 0.0 | 0.0 | 0. |
| 10 to 19 times | 0.0 | 0.0 | 0.8 | 0.0 | (|
| 20 to 29 times | 0.0 | 0.0 | 0.0 | 0.0 | |
| 30 to 39 times | 0.4 | 0.0 | 0.4 | 0.5 | |
| 40+ times | 0.4 | 0.9 | 0.4 | 0.5 | |
| N of Valid | 258 | 235 | 236 | 185 | |
| N of Miss | 2 | 4 | 8 | 4 | |

Table 94: How many times in the past year (12 months) have you: sold illegal drugs?

| Response | 6 | 8 | 10 | 12 | Total |
|----------------|------|------|------|------|-------|
| Never | 99.6 | 99.1 | 94.9 | 91.8 | 96.7 |
| 1 to 2 times | 0.0 | 0.4 | 2.6 | 2.7 | 1.3 |
| 3 to 5 times | 0.4 | 0.0 | 0.4 | 1.1 | (|
| 6 to 9 times | 0.0 | 0.0 | 0.9 | 2.7 | |
| 10 to 19 times | 0.0 | 0.4 | 0.0 | 0.5 | |
| 20 to 29 times | 0.0 | 0.0 | 0.0 | 0.0 | |
| 30 to 39 times | 0.0 | 0.0 | 0.0 | 0.0 | |
| 40+ times | 0.0 | 0.0 | 1.3 | 1.1 | |
| N of Valid | 258 | 232 | 235 | 184 | |
| N of Miss | 2 | 7 | 9 | 5 | |

Table 95: How many times in the past year (12 months) have you: stolen or tried to steal a motor vehicle such as a car or motorcycle?

| Response | 6 | 8 | 10 | 12 | Total | |
|----------------|------|------|------|------|-------|--|
| Never | 98.8 | 99.1 | 99.1 | 99.5 | 99.1 | |
| 1 to 2 times | 1.2 | 0.4 | 0.4 | 0.5 | 0.7 | |
| 3 to 5 times | 0.0 | 0.0 | 0.0 | 0.0 | 0.0 | |
| 6 to 9 times | 0.0 | 0.0 | 0.4 | 0.0 | 0.1 | |
| 10 to 19 times | 0.0 | 0.0 | 0.0 | 0.0 | 0.0 | |
| 20 to 29 times | 0.0 | 0.0 | 0.0 | 0.0 | 0.0 | |
| 30 to 39 times | 0.0 | 0.4 | 0.0 | 0.0 | 0.1 | |
| 40+ times | 0.0 | 0.0 | 0.0 | 0.0 | 0.0 | |
| N of Valid | 258 | 235 | 235 | 185 | 913 | |
| N of Miss | 2 | 4 | 9 | 4 | 19 | |

Table 96: How many times in the past year (12 months) have you: participated in clubs, organizations or activities at school?

| Response | 6 | 8 | 10 | 12 | Total | |
|------------------|----|------|------|------|-------|--|
| Never 28 | .6 | 17.4 | 23.0 | 21.5 | 22.8 | |
| 1 to 2 times 24 | .3 | 18.2 | 14.5 | 12.4 | 17.8 | |
| 3 to 5 times 12 | 9 | 16.9 | 8.1 | 9.7 | 12.1 | |
| 6 to 9 times 5 | 9 | 8.5 | 8.5 | 8.6 | 7.8 | |
| 10 to 19 times 6 | .3 | 11.4 | 13.6 | 10.8 | 10.4 | |
| 20 to 29 times 5 | 1 | 9.3 | 7.7 | 8.1 | 7.5 | |
| 30 to 39 times 2 | .0 | 3.4 | 3.8 | 2.7 | 3.0 | |
| 40+ times 14 | .9 | 14.8 | 20.9 | 26.3 | 18.8 | |
| N of Valid 25 | 5 | 236 | 235 | 186 | 912 | |
| N of Miss | 5 | 3 | 9 | 3 | 20 | |

Table 97: How many times in the past year (12 months) have you: been arrested?

| Response | 6 | 8 | 10 | 12 | Total |
|----------------|------|------|------|------|-------|
| Never | 99.2 | 98.3 | 97.0 | 97.8 | 98.1 |
| 1 to 2 times | 0.0 | 1.3 | 2.1 | 2.2 | 1.3 |
| 3 to 5 times | 0.4 | 0.4 | 0.4 | 0.0 | 0 |
| 6 to 9 times | 0.0 | 0.0 | 0.4 | 0.0 | |
| 10 to 19 times | 0.4 | 0.0 | 0.0 | 0.0 | |
| 20 to 29 times | 0.0 | 0.0 | 0.0 | 0.0 | |
| 30 to 39 times | 0.0 | 0.0 | 0.0 | 0.0 | |
| 40+ times | 0.0 | 0.0 | 0.0 | 0.0 | |
| N of Valid | 260 | 235 | 234 | 185 | |
| N of Miss | 0 | 4 | 10 | 4 | |

Table 98: How many times in the past year (12 months) have you: attacked someone with the idea of seriously hurting them?

| Response | 6 | 8 | 10 | 12 | Total |
|----------------|------|------|------|------|-------|
| Never | 88.5 | 91.0 | 90.7 | 95.2 | 91.0 |
| 1 to 2 times | 8.5 | 5.6 | 6.8 | 3.8 | 6.3 |
| 3 to 5 times | 1.2 | 1.3 | 8.0 | 0.0 | (|
| 6 to 9 times | 0.8 | 0.0 | 1.3 | 0.5 | |
| 10 to 19 times | 1.2 | 0.4 | 0.0 | 0.5 | |
| 20 to 29 times | 0.0 | 0.4 | 0.0 | 0.0 | |
| 30 to 39 times | 0.0 | 0.0 | 0.0 | 0.0 | |
| 40+ times | 0.0 | 1.3 | 0.4 | 0.0 | |
| N of Valid | 260 | 234 | 236 | 186 | |
| N of Miss | 0 | 5 | 8 | 3 | |

Table 99: How many times in the past year (12 months) have you: been drunk or high at school?

| Response | 6 | 8 | 10 | 12 | Total | |
|----------------|------|------|------|------|-------|--|
| Never | 99.6 | 94.0 | 90.2 | 86.6 | 93.1 | |
| 1 to 2 times | 0.0 | 4.3 | 5.1 | 3.2 | 3.1 | |
| 3 to 5 times | 0.4 | 0.0 | 0.9 | 3.2 | 1.0 | |
| 6 to 9 times | 0.0 | 0.4 | 0.4 | 1.1 | 0.4 | |
| 10 to 19 times | 0.0 | 0.4 | 1.7 | 0.5 | 0.7 | |
| 20 to 29 times | 0.0 | 0.0 | 0.9 | 1.1 | 0.4 | |
| 30 to 39 times | 0.0 | 0.4 | 0.0 | 1.1 | 0.3 | |
| 40+ times | 0.0 | 0.4 | 0.9 | 3.2 | 1.0 | |
| N of Valid | 260 | 234 | 234 | 186 | 914 | |
| N of Miss | 0 | 5 | 10 | 3 | 18 | |

Table 100: How many times in the past year (12 months) have you: taken a handgun to school?

| Response | 6 | 8 | 10 | 12 | Total |
|----------------|-------|------|------|------|-------|
| Never | 100.0 | 99.6 | 99.6 | 99.5 | 99.7 |
| 1 to 2 times | 0.0 | 0.0 | 0.0 | 0.0 | 0.0 |
| 3 to 5 times | 0.0 | 0.4 | 0.0 | 0.0 | 0.1 |
| 6 to 9 times | 0.0 | 0.0 | 0.0 | 0.0 | 0.0 |
| 10 to 19 times | 0.0 | 0.0 | 0.0 | 0.0 | 0.0 |
| 20 to 29 times | 0.0 | 0.0 | 0.0 | 0.0 | 0.0 |
| 30 to 39 times | 0.0 | 0.0 | 0.0 | 0.0 | 0.0 |
| 40+ times | 0.0 | 0.0 | 0.4 | 0.5 | 0.2 |
| N of Valid | 259 | 234 | 237 | 186 | 916 |
| N of Miss | 1 | 5 | 7 | 3 | 16 |

Table 101: Are you currently on probation, or assigned a probation officer with Juvenile Court?

| Response | 6 | 8 | 10 | 12 | Total |
|------------|------|------|------|------|-------|
| No | 99.2 | 96.9 | 96.5 | 96.1 | 97.2 |
| Yes | 0.8 | 3.1 | 3.5 | 3.9 | 2.8 |
| N of Valid | 238 | 225 | 227 | 178 | 868 |
| N of Miss | 22 | 14 | 17 | 11 | 64 |

Table 102: Have you ever belonged to a gang?

| Response | 6 | 8 | 10 | 12 | Total | | |
|--------------------------------|------|------|------|------|-------|--|--|
| No | 94.6 | 91.5 | 94.5 | 96.2 | 94.1 | | |
| No, but would like to | 0.4 | 1.3 | 2.1 | 1.6 | 1.3 | | |
| Yes, in the past | 3.9 | 5.1 | 1.7 | 1.6 | 3.2 | | |
| Yes, belong now | 0.8 | 1.3 | 1.3 | 0.0 | 0.9 | | |
| Yes, but would like to get out | 0.4 | 0.9 | 0.4 | 0.5 | 0.5 | | |
| N of Valid | 259 | 235 | 236 | 186 | 916 | | |
| N of Miss | 1 | 4 | 8 | 3 | 16 | | |

Table 103: If you have ever belonged to a gang, did that gang have a name?

| Response | 6 | 8 | 10 | 12 | Total | |
|---------------------------------|------|------|------|------|-------|--|
| No | 5.4 | 4.7 | 14.0 | 19.1 | 10.2 | |
| Yes | 2.7 | 6.9 | 3.1 | 1.6 | 3.7 | |
| I have never belonged to a gang | 91.9 | 88.4 | 82.9 | 79.2 | 86.1 | |
| N of Valid | 259 | 232 | 228 | 183 | 902 | |
| N of Miss | 1 | 7 | 16 | 6 | 30 | |

Table 104: You are at a party at someone's house, and one of your friends offers you a drink containing alcohol. What would you say or do?

| Response | 6 | 8 | 10 | 12 | Total | |
|--|------|------|------|------|-------|--|
| Drink it | 2.7 | 15.4 | 32.9 | 41.4 | 21.6 | |
| Tell your friend, 'No thanks, I don't drink' | 43.6 | 46.2 | 31.6 | 23.1 | 37.0 | |
| and suggest that you and your friend go | | | | | | |
| and do something else | | | | | | |
| Just say, 'No thanks' and walk away | 29.6 | 25.2 | 26.0 | 26.3 | 26.9 | |
| Make up a good excuse, tell your friend | 24.1 | 13.2 | 9.5 | 9.1 | 14.5 | |
| you had something else to do, and leave | | | | | | |
| N of Valid | 257 | 234 | 231 | 186 | 908 | |
| N of Miss | 3 | 5 | 13 | 3 | 24 | |

Table 105: How often do you attend religious services or activities?

| Response | 6 | 8 | 10 | 12 | Total | |
|---------------------------|------|------|------|------|-------|--|
| Never | 16.3 | 16.0 | 20.3 | 22.2 | 18.5 | |
| Rarely | 22.9 | 18.6 | 27.4 | 27.6 | 23.9 | |
| 1-2 Times a Month | 9.8 | 10.8 | 8.9 | 13.0 | 10.5 | |
| About Once a Week or More | 51.0 | 54.5 | 43.5 | 37.3 | 47.1 | |
| N of Valid | 245 | 231 | 237 | 185 | 898 | |
| N of Miss | 15 | 8 | 7 | 4 | 34 | |

Table 106: I think sometimes it's okay to cheat at school.

| Response | 6 | 8 | 10 | 12 | Total | |
|------------|------|------|------|------|-------|--|
| NO! | 67.8 | 42.1 | 19.2 | 30.1 | 41.1 | |
| no | 25.2 | 40.4 | 39.3 | 36.0 | 34.9 | |
| yes | 6.6 | 14.5 | 36.3 | 29.6 | 20.9 | |
| YES! | 0.4 | 3.0 | 5.1 | 4.3 | 3.1 | |
| N of Valid | 258 | 235 | 234 | 186 | 913 | |
| N of Miss | 2 | 4 | 10 | 3 | 19 | |

Table 107: It is important to think before you act.

| Response | 6 | 8 | 10 | 12 | Total | |
|------------|------|------|------|------|-------|--|
| NO! | 0.8 | 1.7 | 1.7 | 5.9 | 2.3 | |
| no | 2.3 | 3.0 | 6.4 | 2.1 | 3.5 | |
| yes | 19.8 | 35.3 | 45.3 | 38.5 | 34.2 | |
| YES! | 77.0 | 60.0 | 46.6 | 53.5 | 60.0 | |
| N of Valid | 257 | 235 | 234 | 187 | 913 | |
| N of Miss | 3 | 4 | 10 | 2 | 19 | |

Table 108: Sometimes I think that life is not worth it.

| Response | 6 | 8 | 10 | 12 | Total | |
|------------|------|------|------|------|-------|--|
| NO! | 55.8 | 47.6 | 40.3 | 57.0 | 49.9 | |
| no | 20.1 | 20.2 | 26.8 | 22.0 | 22.2 | |
| yes | 15.7 | 22.3 | 26.0 | 15.6 | 20.0 | |
| YES! | 8.4 | 9.9 | 6.9 | 5.4 | 7.8 | |
| N of Valid | 249 | 233 | 231 | 186 | 899 | |
| N of Miss | 11 | 6 | 13 | 3 | 33 | |

Table 109: At times I think I am no good at all.

| Response | 6 | 8 | 10 | 12 | Total | |
|------------|------|------|------|------|-------|--|
| NO! | 35.2 | 30.4 | 24.3 | 38.5 | 31.9 | |
| no | 20.9 | 21.7 | 32.2 | 28.3 | 25.6 | |
| yes | 30.8 | 35.7 | 32.6 | 25.1 | 31.3 | |
| YES! | 13.0 | 12.2 | 10.9 | 8.0 | 11.2 | |
| N of Valid | 253 | 230 | 230 | 187 | 900 | |
| N of Miss | 7 | 9 | 14 | 2 | 32 | |

Table 110: All in all, I am inclined to think that I am a failure.

| Response | 6 | 8 | 10 | 12 | Total |
|------------|------|------|------|------|-------|
| NO! | 53.8 | 51.1 | 38.3 | 56.5 | 49.7 |
| no | 25.3 | 26.8 | 40.9 | 29.6 | 30.6 |
| yes | 13.4 | 15.6 | 16.1 | 8.6 | 13.7 |
| YES! | 7.5 | 6.5 | 4.8 | 5.4 | 6.1 |
| N of Valid | 253 | 231 | 230 | 186 | 900 |
| N of Miss | 7 | 8 | 14 | 3 | 32 |

Table 111: In the past year, have you felt depressed or sad MOST days, even if you felt okay sometimes?

| Response | 6 | 8 | 10 | 12 | Total | |
|------------|------|------|------|------|-------|--|
| NO! | 30.3 | 35.7 | 29.9 | 43.3 | 34.3 | |
| no | 23.6 | 27.2 | 34.2 | 27.8 | 28.1 | |
| yes | 32.3 | 24.3 | 22.5 | 23.5 | 25.9 | |
| YES! | 13.8 | 12.8 | 13.4 | 5.3 | 11.7 | |
| N of Valid | 254 | 235 | 231 | 187 | 907 | |
| N of Miss | 6 | 4 | 13 | 2 | 25 | |

Table 112: It is all right to beat up people if they start the fight.

| Response | 6 | 8 | 10 | 12 | Total | |
|------------|------|------|------|------|-------|--|
| NO! | 60.1 | 30.9 | 19.7 | 29.7 | 36.1 | |
| no | 16.3 | 18.5 | 23.6 | 21.6 | 19.8 | |
| yes | 14.0 | 27.9 | 28.3 | 28.1 | 24.1 | |
| YES! | 9.7 | 22.7 | 28.3 | 20.5 | 20.0 | |
| N of Valid | 258 | 233 | 233 | 185 | 909 | |
| N of Miss | 2 | 6 | 11 | 4 | 23 | |

Table 113: I think it is okay to take something without asking if you can get away with it.

| Response | 6 | 8 | 10 | 12 | Total | |
|------------|------|------|------|------|-------|--|
| NO! | 79.7 | 66.8 | 51.1 | 69.5 | 67.0 | |
| no | 18.4 | 28.1 | 42.0 | 26.7 | 28.6 | |
| yes | 1.2 | 3.8 | 6.1 | 2.1 | 3.3 | |
| YES! | 8.0 | 1.3 | 0.9 | 1.6 | 1.1 | |
| N of Valid | 256 | 235 | 231 | 187 | 909 | |
| N of Miss | 4 | 4 | 13 | 2 | 23 | |

Table 114: Where do you get the most information about living a drug and alcohol free life? Parents/guardians

| Response | 6 | 8 | 10 | 12 | Total | |
|--------------|------|------|------|------|-------|--|
| All the time | 43.4 | 33.6 | 29.4 | 35.7 | 35.7 | |
| Most | 22.1 | 28.9 | 27.3 | 30.3 | 26.9 | |
| Some | 23.3 | 25.0 | 26.4 | 20.0 | 23.9 | |
| Very little | 11.2 | 12.5 | 16.9 | 14.1 | 13.6 | |
| N of Valid | 249 | 232 | 231 | 185 | 897 | |
| N of Miss | 11 | 7 | 13 | 4 | 35 | |

Table 115: Where do you get the most information about living a drug and alcohol free life? Friends

| Response | 6 | 8 | 10 | 12 | Total | |
|--------------|------|------|------|------|-------|--|
| All the time | 21.3 | 15.7 | 8.8 | 15.3 | 15.4 | |
| Most | 13.3 | 18.8 | 13.7 | 12.6 | 14.6 | |
| Some | 23.3 | 26.2 | 28.2 | 29.5 | 26.6 | |
| Very little | 42.2 | 39.3 | 49.3 | 42.6 | 43.4 | |
| N of Valid | 249 | 229 | 227 | 183 | 888 | |
| N of Miss | 11 | 10 | 17 | 6 | 44 | |

Table 116: Where do you get the most information about living a drug and alcohol free life? Family members

| Response | 6 | 8 | 10 | 12 | Total | |
|--------------|------|------|------|------|-------|--|
| All the time | 39.4 | 28.8 | 20.5 | 30.3 | 29.9 | |
| Most | 17.7 | 28.4 | 25.8 | 22.7 | 23.5 | |
| Some | 26.9 | 25.3 | 26.2 | 23.8 | 25.7 | |
| Very little | 16.1 | 17.5 | 27.5 | 23.2 | 20.9 | |
| N of Valid | 249 | 229 | 229 | 185 | 892 | |
| N of Miss | 11 | 10 | 15 | 4 | 40 | |

Table 117: Where do you get the most information about living a drug and alcohol free life? School

| Response | 6 | 8 | 10 | 12 | Total | |
|--------------|------|------|------|------|-------|--|
| All the time | 67.1 | 46.2 | 35.4 | 37.2 | 47.4 | |
| Most | 25.0 | 35.9 | 33.2 | 31.1 | 31.2 | |
| Some | 5.2 | 9.4 | 17.9 | 20.2 | 12.6 | |
| Very little | 2.8 | 8.5 | 13.5 | 11.5 | 8.8 | |
| N of Valid | 252 | 234 | 229 | 183 | 898 | |
| N of Miss | 8 | 5 | 15 | 6 | 34 | |

Table 118: Where do you get the most information about living a drug and alcohol free life? Internet

| Response | 6 | 8 | 10 | 12 | Total | |
|--------------|------|------|------|------|-------|--|
| All the time | 11.6 | 10.1 | 7.9 | 13.0 | 10.6 | |
| Most | 7.2 | 8.8 | 4.4 | 9.8 | 7.4 | |
| Some | 18.8 | 22.8 | 19.7 | 19.0 | 20.1 | |
| Very little | 62.4 | 58.3 | 68.0 | 58.2 | 61.9 | |
| N of Valid | 250 | 228 | 228 | 184 | 890 | |
| N of Miss | 10 | 11 | 16 | 5 | 42 | |

Table 119: Where do you get the most information about living a drug and alcohol free life? TV

| Response | 6 | 8 | 10 | 12 | Total | |
|--------------|------|------|------|------|-------|--|
| All the time | 9.7 | 9.2 | 7.0 | 13.7 | 9.7 | |
| Most | 9.3 | 7.9 | 8.4 | 10.4 | 8.9 | |
| Some | 26.6 | 30.6 | 30.0 | 24.7 | 28.1 | |
| Very little | 54.4 | 52.4 | 54.6 | 51.1 | 53.3 | |
| N of Valid | 248 | 229 | 227 | 182 | 886 | |
| N of Miss | 12 | 10 | 17 | 7 | 46 | |

Table 120: Where do you get the most information about living a drug and alcohol free life? Social media

| Response | 6 | 8 | 10 | 12 | Total | |
|--------------|------|------|------|------|-------|--|
| All the time | 13.0 | 10.3 | 5.7 | 11.6 | 10.1 | |
| Most | 10.1 | 8.0 | 4.8 | 9.9 | 8.2 | |
| Some | 19.7 | 27.2 | 26.4 | 19.9 | 23.4 | |
| Very little | 57.1 | 54.5 | 63.0 | 58.6 | 58.3 | |
| N of Valid | 238 | 224 | 227 | 181 | 870 | |
| N of Miss | 22 | 15 | 17 | 8 | 62 | |

Table 121: How much do you think people risk harming themselves (physically or in other ways) if they: smoked one or more packs of cigarettes per day?

| Response | 6 | 8 | 10 | 12 | Total |
|---------------|------|------|------|------|-------|
| No risk | 7.4 | 2.6 | 6.1 | 7.1 | 5.8 |
| Slight risk | 5.1 | 6.0 | 7.8 | 4.9 | 6.0 |
| Moderate risk | 18.4 | 16.8 | 24.7 | 19.7 | 19.8 |
| Great risk | 69.1 | 74.6 | 61.5 | 68.3 | 68.4 |
| N of Valid | 256 | 232 | 231 | 183 | 902 |
| N of Miss | 4 | 7 | 13 | 6 | 30 |

Table 122: How much do you think people risk harming themselves (physically or in other ways) if they: try marijuana once or twice?

| Response | 6 | 8 | 10 | 12 | Total |
|---------------|------|------|------|------|-------|
| No risk | 10.8 | 11.8 | 32.0 | 43.7 | 23.3 |
| Slight risk | 19.5 | 24.5 | 31.6 | 26.8 | 25.4 |
| Moderate risk | 32.3 | 23.1 | 16.0 | 8.7 | 20.9 |
| Great risk | 37.5 | 40.6 | 20.3 | 20.8 | 30.4 |
| N of Valid | 251 | 229 | 231 | 183 | 894 |
| N of Miss | 9 | 10 | 13 | 6 | 38 |

Table 123: How much do you think people risk harming themselves (physically or in other ways) if they: smoke marijuana once or twice a week?

| Response | 6 | 8 | 10 | 12 | Total | |
|---------------|------|------|------|------|-------|--|
| No risk | 8.0 | 8.3 | 23.1 | 27.2 | 15.9 | |
| Slight risk | 6.8 | 8.7 | 19.2 | 23.3 | 13.8 | |
| Moderate risk | 22.3 | 24.9 | 24.9 | 20.6 | 23.3 | |
| Great risk | 62.9 | 58.1 | 32.8 | 28.9 | 47.0 | |
| N of Valid | 251 | 229 | 229 | 180 | 889 | |
| N of Miss | 9 | 10 | 15 | 9 | 43 | |

Table 124: How much do you think people risk harming themselves (physically or in other ways) if they: take one or two drinks of an alcoholic beverage (beer, wine, liquor) nearly every day?

| Response | 6 | 8 | 10 | 12 | Total | | |
|---------------|------|------|------|------|-------|--|--|
| No risk | 8.6 | 5.7 | 8.7 | 15.8 | 9.4 | | |
| Slight risk | 20.0 | 15.2 | 20.9 | 20.2 | 19.0 | | |
| Moderate risk | 24.7 | 27.8 | 35.7 | 29.0 | 29.2 | | |
| Great risk | 46.7 | 51.3 | 34.8 | 35.0 | 42.4 | | |
| N of Valid | 255 | 230 | 230 | 183 | 898 | | |
| N of Miss | 5 | 9 | 14 | 6 | 34 | | |

Table 125: How much do you think people risk harming themselves (physically or in other ways) if they: have five or more drinks of an alcoholic beverage once or twice each weekend?

| Response | 6 | 8 | 10 | 12 | Total |
|---------------|------|------|------|------|-------|
| No risk | 7.1 | 4.3 | 7.8 | 9.3 | 7.0 |
| Slight risk | 9.4 | 10.4 | 13.0 | 20.3 | 12.8 |
| Moderate risk | 25.1 | 21.3 | 32.2 | 25.3 | 26.0 |
| Great risk | 58.4 | 63.9 | 47.0 | 45.1 | 54.2 |
| N of Valid | 255 | 230 | 230 | 182 | 897 |
| N of Miss | 5 | 9 | 14 | 7 | 35 |

Table 126: How much do you think people risk harming themselves (physically or in other ways) if they: use prescription drugs that are not prescribed to them?

| Response | 6 | 8 | 10 | 12 | Total | | | |
|---------------|------|------|------|------|-------|--|--|--|
| No risk | 6.3 | 3.5 | 4.8 | 7.1 | 5.4 | | | |
| Slight risk | 0.8 | 3.0 | 9.2 | 7.1 | 4.8 | | | |
| Moderate risk | 9.9 | 11.7 | 18.8 | 24.0 | 15.5 | | | |
| Great risk | 82.9 | 81.7 | 67.2 | 61.7 | 74.3 | | | |
| N of Valid | 252 | 230 | 229 | 183 | 894 | | | |
| N of Miss | 8 | 9 | 15 | 6 | 38 | | | |

Table 127: How much do you think people risk harming themselves (physically or in other ways) if they: use non-prescription drugs to get high?

| Response | 6 | 8 | 10 | 12 | Total | | | |
|---------------|------|------|------|------|-------|--|--|--|
| No risk | 6.0 | 3.9 | 4.8 | 7.1 | 5.4 | | | |
| Slight risk | 2.8 | 2.2 | 4.8 | 6.0 | 3.8 | | | |
| Moderate risk | 11.2 | 13.5 | 21.1 | 20.9 | 16.3 | | | |
| Great risk | 80.1 | 80.3 | 69.3 | 65.9 | 74.5 | | | |
| N of Valid | 251 | 229 | 228 | 182 | 890 | | | |
| N of Miss | 9 | 10 | 16 | 7 | 42 | | | |

Table 128: Have you ever used smokeless tobacco (chew, snuff, plug, dipping tobacco, or chewing tobacco)?

| Response | 6 | 8 | 10 | 12 | Total |
|-----------------------------------|------|------|------|------|-------|
| Never | 95.7 | 85.3 | 80.8 | 85.3 | 87.1 |
| Once or Twice | 3.1 | 8.7 | 7.9 | 7.6 | 6.7 |
| Once in a while but not regularly | 0.4 | 2.6 | 4.8 | 1.1 | 2. |
| Regularly in the past | 0.0 | 0.9 | 2.2 | 0.0 | (|
| Regularly now | 8.0 | 2.6 | 4.4 | 6.0 | |
| N of Valid | 255 | 231 | 229 | 184 | |
| N of Miss | 5 | 8 | 15 | 5 | |

Table 129: How often have you taken smokeless tobacco during the past 30 days?

| Response | 6 | 8 | 10 | 12 | Total | | |
|------------------------------|------|------|------|------|-------|--|--|
| Not at all | 99.2 | 94.4 | 89.2 | 91.8 | 93.9 | | |
| Once or twice | 0.0 | 2.6 | 4.8 | 0.5 | 2.0 | | |
| Once or twice per week | 0.4 | 0.4 | 1.3 | 1.1 | 0.8 | | |
| Three to five times per week | 0.4 | 0.0 | 0.4 | 0.5 | 0.3 | | |
| About once a day | 0.0 | 1.7 | 0.9 | 0.5 | 0.8 | | |
| More than once a day | 0.0 | 0.9 | 3.5 | 5.5 | 2.2 | | |
| N of Valid | 255 | 231 | 231 | 183 | 900 | | |
| N of Miss | 5 | 8 | 13 | 6 | 32 | | |

Table 130: Have you ever smoked cigarettes?

| Response | 6 | 8 | 10 | 12 | Total |
|-----------------------------------|------|------|------|------|-------|
| Never | 95.3 | 82.7 | 65.5 | 59.6 | 77.2 |
| Once or Twice | 3.5 | 10.0 | 14.8 | 17.5 | 10.9 |
| Once in a while but not regularly | 0.4 | 3.5 | 5.7 | 10.9 | 4.7 |
| Regularly in the past | 8.0 | 3.5 | 6.1 | 5.5 | 3.8 |
| Regularly now | 0.0 | 0.4 | 7.9 | 6.6 | 3.5 |
| N of Valid | 255 | 231 | 229 | 183 | 898 |
| N of Miss | 5 | 8 | 15 | 6 | 34 |

Table 131: How frequently have you smoked cigarettes during the past 30 days?

| Response | 6 | 8 | 10 | 12 | Total |
|--------------------------------------|------|------|------|------|-------|
| Not at all | 98.8 | 95.7 | 86.0 | 81.0 | 91.1 |
| Less than one cigarette per day | 0.4 | 3.9 | 5.2 | 10.3 | 4.6 |
| One to five cigarettes per day | 0.4 | 0.4 | 5.7 | 6.5 | 3.0 |
| About one-half pack per day | 0.0 | 0.0 | 2.2 | 1.1 | 0.8 |
| About one pack per day | 0.0 | 0.0 | 0.0 | 1.1 | 0.2 |
| About one and one-half packs per day | 0.0 | 0.0 | 0.9 | 0.0 | 0.2 |
| Two packs or more per day | 0.4 | 0.0 | 0.0 | 0.0 | 0.1 |
| N of Valid | 255 | 231 | 229 | 184 | 899 |
| N of Miss | 5 | 8 | 15 | 5 | 33 |

Table 132: Which statement best describes rules about smoking inside your home?

| Response | 6 | 8 | 10 | 12 | Total | |
|--|------|------|------|------|-------|--|
| Smoking is not allowed anywhere inside | 68.3 | 67.1 | 68.0 | 75.3 | 69.3 | |
| your home | | | | | | |
| Smoking is allowed in some places and at | 6.3 | 7.4 | 7.9 | 6.6 | 7.1 | |
| some times | | | | | | |
| Smoking is allowed anywhere inside the | 2.0 | 3.0 | 5.7 | 2.7 | 3.4 | |
| home | | | | | | |
| There are no rules about smoking inside | 7.5 | 6.1 | 8.3 | 8.2 | 7.5 | |
| the home | | | | | | |
| I don't know | 15.9 | 16.5 | 10.1 | 7.1 | 12.8 | |
| N of Valid | 252 | 231 | 228 | 182 | 893 | |
| N of Miss | 8 | 8 | 16 | 7 | 39 | |

Table 133: Which statement best describes rules about smoking in your family cars?

| Response | 6 | 8 | 10 | 12 | Total | |
|---|------|------|------|------|-------|--|
| Smoking is never allowed in any car | 54.2 | 52.8 | 55.5 | 58.2 | 55.0 | |
| Smoking is allowed sometimes or in some | 12.7 | 16.2 | 14.0 | 16.5 | 14.7 | |
| cars | | | | | | |
| Smoking is allowed in any car anytime | 6.0 | 7.4 | 5.2 | 5.5 | 6.1 | |
| There are no rules about smoking in the | 10.0 | 8.3 | 12.2 | 10.4 | 10.2 | |
| car | | | | | | |
| We do not have a family car | 1.6 | 0.4 | 0.4 | 1.6 | 1.0 | |
| I don't know | 15.5 | 14.8 | 12.7 | 7.7 | 13.0 | |
| N of Valid | 251 | 229 | 229 | 182 | 891 | |
| N of Miss | 9 | 10 | 15 | 7 | 41 | |

Table 134: During this school year, were you taught in any of your classes about the dangers of tobacco use?

| Response | 6 | 8 | 10 | 12 | Total | |
|-------------------|------|------|------|------|-------|--|
| Strongly agree | 61.2 | 42.6 | 25.4 | 20.4 | 38.8 | |
| Agree | 26.4 | 38.3 | 31.7 | 23.8 | 30.3 | |
| Disagree | 1.2 | 4.8 | 12.1 | 18.2 | 8.4 | |
| Strongly disagree | 2.9 | 3.5 | 10.7 | 14.4 | 7.4 | |
| I don't know | 8.3 | 10.9 | 20.1 | 23.2 | 15.1 | |
| N of Valid | 242 | 230 | 224 | 181 | 877 | |
| N of Miss | 18 | 9 | 20 | 8 | 55 | |

Table 135: During the past 12 months, have you participated in any community activities to discourage people your age from using cigarettes, chewing tobacco, snuff, dip or cigars?

| Response | 6 | 8 | 10 | 12 | Total | |
|-------------------|------|------|------|------|-------|--|
| Strongly agree | 25.1 | 15.6 | 8.9 | 14.4 | 16.2 | |
| Agree | 18.3 | 20.4 | 11.2 | 12.2 | 15.7 | |
| Disagree | 10.6 | 20.0 | 20.1 | 19.3 | 17.3 | |
| Strongly disagree | 20.9 | 21.8 | 32.1 | 30.4 | 26.0 | |
| I don't know | 25.1 | 22.2 | 27.7 | 23.8 | 24.7 | |
| N of Valid | 235 | 225 | 224 | 181 | 865 | |
| N of Miss | 25 | 14 | 20 | 8 | 67 | |

Table 136: Think back over the last two weeks. How many times have you had five or more alcoholic drinks in a row?

| Response | 6 | 8 | 10 | 12 | Total |
|------------------|------|------|------|------|-------|
| None | 98.0 | 95.2 | 86.7 | 76.1 | 90.0 |
| Once | 1.6 | 2.2 | 4.4 | 12.2 | 4.6 |
| Twice | 0.0 | 0.4 | 3.1 | 5.6 | 2.0 |
| 3-5 times | 0.4 | 1.8 | 4.0 | 3.3 | 2.3 |
| 6-9 times | 0.0 | 0.0 | 0.9 | 1.1 | 0.5 |
| 10 or more times | 0.0 | 0.4 | 0.9 | 1.7 | 0.7 |
| N of Valid | 254 | 228 | 226 | 180 | 88 |
| N of Miss | 6 | 11 | 18 | 9 | 4 |

Table 137: During the past 30 days, how many times did you ride in a car or other vehicle driven by someone who had been drinking alcohol or using drugs to get high?

| Response | 6 | 8 | 10 | 12 | Total |
|-----------------|------|------|------|------|-------|
| 0 times | 88.9 | 86.4 | 85.3 | 86.8 | 86.9 |
| 1 time | 4.7 | 5.3 | 5.8 | 4.9 | 5.3 |
| 2 or 3 times | 3.2 | 3.5 | 5.3 | 4.4 | 4 |
| 4 or 5 times | 2.4 | 3.1 | 2.7 | 1.1 | |
| 6 or more times | 0.8 | 1.8 | 0.9 | 2.7 | |
| N of Valid | 253 | 228 | 225 | 182 | |
| N of Miss | 7 | 11 | 19 | 7 | |

Table 138: During the past 30 days, how many times did you drive a car or other vehicle when you had been drinking alcohol or using drugs to get high?

| Response | 6 | 8 | 10 | 12 | Total | |
|---|------|------|------|------|-------|--|
| I did not drive a car in the past 30 days | 52.1 | 62.2 | 40.7 | 21.7 | 45.4 | |
| 0 times | 47.5 | 36.5 | 54.8 | 69.4 | 51.1 | |
| 1 time | 0.4 | 0.5 | 2.3 | 3.3 | 1.5 | |
| 2 or 3 times | 0.0 | 0.5 | 1.4 | 1.7 | 0.8 | |
| 4 or 5 times | 0.0 | 0.0 | 0.5 | 0.6 | 0.2 | |
| 6 or more times | 0.0 | 0.5 | 0.5 | 3.3 | 0.9 | |
| N of Valid | 240 | 222 | 221 | 180 | 863 | |
| N of Miss | 20 | 17 | 23 | 9 | 69 | |

Table 139: If you drank alcohol (not just a sip or taste) in the past year, how did you usually get it?

| Response | 6 | 8 | 10 | 12 | Total |
|--|------|------|------|------|-------|
| I did not drink alcohol in the past year | 95.5 | 82.1 | 66.2 | 51.7 | 75.6 |
| I bought it myself with a fake ID | 0.0 | 0.4 | 1.4 | 0.6 | 0.6 |
| I bought it myself without a fake ID | 0.0 | 0.0 | 0.0 | 0.0 | 0.0 |
| I got it from someone I know age 21 or | 1.2 | 4.5 | 13.2 | 32.2 | 11.5 |
| older | | | | | |
| I got it from someone I know under age | 0.0 | 1.8 | 2.7 | 5.0 | 2.2 |
| 21 | | | | | |
| I got it from my brother or sister | 0.0 | 1.3 | 1.4 | 1.1 | 0.9 |
| I got it from home with my parents' per- | 1.6 | 2.2 | 1.8 | 2.8 | 2.1 |
| mission | | | | | |
| I got it from home without my parents' | 0.0 | 2.2 | 2.7 | 0.6 | 1.4 |
| permission | | | | | |
| I got it from another relative | 0.4 | 1.8 | 0.5 | 1.7 | 1.0 |
| A stranger bought it for me | 0.0 | 0.4 | 0.5 | 0.0 | 0.2 |
| I took it from a store or shop | 0.0 | 0.0 | 0.5 | 0.0 | 0.1 |
| Other | 1.2 | 3.1 | 9.1 | 4.4 | 4.4 |
| N of Valid | 246 | 224 | 219 | 180 | 869 |
| N of Miss | 14 | 15 | 25 | 9 | 63 |

Table 140: If you drank alcohol (not just a sip or taste) in the past year, where did you usually drink it?

| Response | 6 | 8 | 10 | 12 | Total |
|--|------|------|------|------|-------|
| I did not drink alcohol in the past year | 96.7 | 83.0 | 69.3 | 52.0 | 77.0 |
| at my home | 1.6 | 4.5 | 8.3 | 10.6 | 5.9 |
| at someone else's home | 1.2 | 6.7 | 17.4 | 31.3 | 13.0 |
| at an open area like a park, beach, field, | 0.0 | 4.9 | 3.7 | 2.2 | 2.7 |
| back road, woods, or a street corner | | | | | |
| at a sporting event or concert | 0.0 | 0.0 | 0.0 | 2.2 | 0.5 |
| at a restaurant, bar, or a nightclub | 0.0 | 0.0 | 0.5 | 0.0 | 0.1 |
| at an empty building or a construction | 0.0 | 0.0 | 0.0 | 0.0 | 0.0 |
| site | | | | | |
| at a hotel/motel | 0.0 | 0.0 | 0.5 | 0.0 | 0.1 |
| in a car | 0.4 | 0.4 | 0.5 | 1.1 | 0.6 |
| at school | 0.0 | 0.4 | 0.0 | 0.6 | 0.2 |
| N of Valid | 244 | 223 | 218 | 179 | 864 |
| N of Miss | 16 | 16 | 26 | 10 | 6 |

Table 141: How do you feel about someone your age having one or two drinks of an alcoholic beverage nearly every day?

| Response | 6 | 8 | 10 | 12 | Total | |
|--------------------------------|------|------|------|------|-------|--|
| Neither approve nor disapprove | 12.1 | 24.0 | 32.4 | 33.1 | 24.7 | |
| Somewhat disapprove | 6.5 | 14.4 | 20.7 | 19.9 | 14.9 | |
| Strongly disapprove | 68.0 | 54.6 | 36.9 | 42.0 | 51.3 | |
| Don't know or can't say | 13.4 | 7.0 | 9.9 | 5.0 | 9.1 | |
| N of Valid | 247 | 229 | 222 | 181 | 879 | |
| N of Miss | 13 | 10 | 22 | 8 | 53 | |

Table 142: On how many occasions have you had alcoholic beverages (beer, wine or hard liquor) to drink in your lifetime - more than just a few sips?

| Response | 6 | 8 | 10 | 12 | Total |
|------------|------|------|------|------|-------|
| 0 | 88.3 | 71.4 | 61.3 | 40.9 | 67.3 |
| 01/02/13 | 8.9 | 12.1 | 12.4 | 12.7 | 11.4 |
| 03/05/13 | 1.6 | 6.9 | 7.6 | 11.0 | 6.4 |
| 06/09/13 | 0.8 | 1.3 | 4.9 | 7.2 | 3.3 |
| 10/19/13 | 0.4 | 2.6 | 4.0 | 11.6 | 4.2 |
| 20-39 | 0.0 | 3.0 | 4.4 | 5.5 | 3. |
| 40 | 0.0 | 2.6 | 5.3 | 11.0 | 4 |
| N of Valid | 248 | 231 | 225 | 181 | 8 |
| N of Miss | 12 | 8 | 19 | 8 | |

Table 143: On how many occasions have you drunk one of more drinks of an alcoholic beverage during the past 30 days?

| Response | 6 | 8 | 10 | 12 | Total |
|------------|------|------|------|------|-------|
| 0 | 98.8 | 91.6 | 84.3 | 66.3 | 86.6 |
| 01/02/13 | 1.2 | 5.3 | 8.5 | 18.2 | 7.6 |
| 03/05/13 | 0.0 | 1.3 | 4.0 | 11.6 | 3 |
| 06/09/13 | 0.0 | 0.0 | 0.4 | 2.2 | |
| 10/19/13 | 0.0 | 1.3 | 1.8 | 1.7 | |
| 20-39 | 0.0 | 0.0 | 0.4 | 0.0 | |
| 40 | 0.0 | 0.4 | 0.4 | 0.0 | |
| N of Valid | 249 | 227 | 223 | 181 | |
| N of Miss | 11 | 12 | 21 | 8 | |

Table 144: On how many occasions have you used marijuana (grass, pot) or hashish (hash, hash oil) in your lifetime?

| Response | 6 | 8 | 10 | 12 | Total |
|------------|------|------|------|------|-------|
| 0 | 99.6 | 91.7 | 77.1 | 68.5 | 85.5 |
| 01/02/13 | 0.0 | 3.9 | 5.8 | 8.3 | 4.2 |
| 03/05/13 | 0.0 | 0.9 | 1.3 | 2.2 | 1.0 |
| 06/09/13 | 0.0 | 1.3 | 1.8 | 3.9 | 1.6 |
| 10/19/13 | 0.0 | 0.9 | 3.6 | 2.2 | 1.6 |
| 20-39 | 0.0 | 0.4 | 2.7 | 3.3 | 1.5 |
| 40 | 0.4 | 0.9 | 7.6 | 11.6 | 4.7 |
| N of Valid | 249 | 228 | 223 | 181 | 881 |
| N of Miss | 11 | 11 | 21 | 8 | 51 |

Table 145: On how many occasions have you used marijuana (grass, pot) or hashish (hash, hash oil) during the past 30 days?

| Response | 6 | 8 | 10 | 12 | Total |
|------------|-------|------|------|------|-------|
| 0 | 100.0 | 96.9 | 91.0 | 87.2 | 94.3 |
| 01/02/13 | 0.0 | 1.3 | 2.7 | 4.4 | 1.9 |
| 03/05/13 | 0.0 | 0.0 | 2.7 | 0.6 | 0.8 |
| 06/09/13 | 0.0 | 0.4 | 0.9 | 2.2 | 0. |
| 10/19/13 | 0.0 | 0.4 | 1.3 | 1.1 | 0 |
| 20-39 | 0.0 | 0.9 | 0.4 | 1.1 | |
| 40 | 0.0 | 0.0 | 0.9 | 3.3 | |
| N of Valid | 248 | 229 | 223 | 180 | |
| N of Miss | 12 | 10 | 21 | 9 | |

Table 146: On how many occasions have you used LSD or other psychedelics in your lifetime?

| Response | 6 | 8 | 10 | 12 | Total | |
|------------|------|------|------|------|-------|--|
| 0 | 99.6 | 99.1 | 97.8 | 94.5 | 97.9 | |
| 01/02/13 | 0.0 | 0.9 | 0.4 | 1.7 | 0.7 | |
| 03/05/13 | 0.4 | 0.0 | 0.4 | 2.2 | 0.7 | |
| 06/09/13 | 0.0 | 0.0 | 0.4 | 1.1 | 0.3 | |
| 10/19/13 | 0.0 | 0.0 | 0.4 | 0.6 | 0.2 | |
| 20-39 | 0.0 | 0.0 | 0.4 | 0.0 | 0.1 | |
| 40 | 0.0 | 0.0 | 0.0 | 0.0 | 0.0 | |
| N of Valid | 239 | 228 | 223 | 181 | 871 | |
| N of Miss | 21 | 11 | 21 | 8 | 61 | |

Table 147: On how many occasions have you used LSD or other psychedelics during the past 30 days?

| Response | 6 | 8 | 10 | 12 | Total |
|------------|-------|-------|------|------|-------|
| 0 | 100.0 | 100.0 | 99.1 | 99.4 | 99.7 |
| 01/02/13 | 0.0 | 0.0 | 0.9 | 0.6 | 0.3 |
| 03/05/13 | 0.0 | 0.0 | 0.0 | 0.0 | 0.0 |
| 06/09/13 | 0.0 | 0.0 | 0.0 | 0.0 | 0 |
| 10/19/13 | 0.0 | 0.0 | 0.0 | 0.0 | |
| 20-39 | 0.0 | 0.0 | 0.0 | 0.0 | |
| 40 | 0.0 | 0.0 | 0.0 | 0.0 | |
| N of Valid | 240 | 228 | 223 | 181 | |
| N of Miss | 20 | 11 | 21 | 8 | |

Table 148: On how many occasions have you used cocaine or crack in your lifetime?

| Response | 6 | 8 | 10 | 12 | Total |
|------------|------|------|------|------|-------|
| 0 9 | 99.6 | 98.7 | 98.2 | 96.7 | 98.4 |
| 01/02/13 | 0.4 | 0.9 | 1.3 | 3.3 | 1.4 |
| 03/05/13 | 0.0 | 0.0 | 0.0 | 0.0 | 0.0 |
| 06/09/13 | 0.0 | 0.0 | 0.0 | 0.0 | 0.0 |
| 10/19/13 | 0.0 | 0.4 | 0.0 | 0.0 | 0.3 |
| 20-39 | 0.0 | 0.0 | 0.0 | 0.0 | 0. |
| 40 | 0.0 | 0.0 | 0.4 | 0.0 | 0 |
| N of Valid | 247 | 229 | 223 | 181 | 88 |
| N of Miss | 13 | 10 | 21 | 8 | 52 |

Table 149: On how many occasions have you used cocaine or crack during the past 30 days?

| Response | 6 | 8 | 10 | 12 | Total | |
|------------|-------|------|------|-------|-------|--------------|
| 0 | 100.0 | 99.6 | 99.1 | 100.0 | 99.7 | |
| 01/02/13 | 0.0 | 0.4 | 0.4 | 0.0 | 0.2 | |
| 03/05/13 | 0.0 | 0.0 | 0.0 | 0.0 | 0.0 | _ |
| 06/09/13 | 0.0 | 0.0 | 0.0 | 0.0 | 0.0 | |
| 10/19/13 | 0.0 | 0.0 | 0.0 | 0.0 | 0.0 | |
| 20-39 | 0.0 | 0.0 | 0.0 | 0.0 | 0.0 | |
| 40 | 0.0 | 0.0 | 0.4 | 0.0 | 0.1 | |
| N of Valid | 246 | 227 | 223 | 181 | 877 | |
| N of Miss | 14 | 12 | 21 | 8 | 55 | |

Table 150: On how many occasions have you sniffed glue, breathed the contents of an aerosol spray can, or inhaled other gases or sprays, in order to get high in your lifetime?

| Response | 6 | 8 | 10 | 12 | Total |
|------------|------|------|------|------|-------|
| 0 | 94.7 | 91.3 | 91.4 | 92.3 | 92.5 |
| 01/02/13 | 2.8 | 5.2 | 4.1 | 4.4 | 4.1 |
| 03/05/13 | 1.2 | 2.2 | 0.9 | 1.1 | 1.4 |
| 06/09/13 | 0.0 | 0.4 | 0.5 | 1.7 | 0.6 |
| 10/19/13 | 1.2 | 0.4 | 0.5 | 0.0 | 0.6 |
| 20-39 | 0.0 | 0.0 | 0.5 | 0.0 | 0 |
| 40 | 0.0 | 0.4 | 2.3 | 0.6 | |
| N of Valid | 247 | 231 | 222 | 181 | |
| N of Miss | 13 | 8 | 22 | 8 | |

Table 151: On how many occasions have you sniffed glue, breathed the contents of an aerosol spray can, or inhaled other gases or sprays, in order to get high during the past 30 days?

| Response | 6 | 8 | 10 | 12 | Total |
|---------------|-----|------|------|------|-------|
| 0 97 | '.6 | 96.1 | 98.2 | 99.4 | 97.7 |
| 01/02/13 | 2.0 | 3.0 | 0.0 | 0.0 | 1.4 |
| 03/05/13 0 | 0.4 | 0.4 | 0.9 | 0.6 | 0.6 |
| 06/09/13 0 | 0.0 | 0.4 | 0.0 | 0.0 | 0.1 |
| 10/19/13 0 | 0.0 | 0.0 | 0.5 | 0.0 | 0.1 |
| 20-39 0 | 0.0 | 0.0 | 0.0 | 0.0 | 0.0 |
| 40 0 | 0.0 | 0.0 | 0.5 | 0.0 | 0.1 |
| N of Valid 24 | 46 | 231 | 222 | 181 | 880 |
| N of Miss | 14 | 8 | 22 | 8 | 52 |

Table 152: On how many occasions have you used Daztrex in your lifetime?

| Response | 6 | 8 | 10 | 12 | Total |
|------------|-------|-------|-------|-------|-------|
| 0 | 100.0 | 100.0 | 100.0 | 100.0 | 100.0 |
| 01/02/13 | 0.0 | 0.0 | 0.0 | 0.0 | 0.0 |
| 03/05/13 | 0.0 | 0.0 | 0.0 | 0.0 | 0.0 |
| 06/09/13 | 0.0 | 0.0 | 0.0 | 0.0 | 0.0 |
| 10/19/13 | 0.0 | 0.0 | 0.0 | 0.0 | 0.0 |
| 20-39 | 0.0 | 0.0 | 0.0 | 0.0 | 0.0 |
| 40 | 0.0 | 0.0 | 0.0 | 0.0 | 0.0 |
| N of Valid | 240 | 229 | 223 | 181 | 873 |
| N of Miss | 20 | 10 | 21 | 8 | 59 |

Table 153: On how many occasions have you used Daztrex during the past 30 days?

| Response | 6 | 8 | 10 | 12 | Total |
|------------|-------|-------|-------|-------|-------|
| 0 | 100.0 | 100.0 | 100.0 | 100.0 | 100.0 |
| 01/02/13 | 0.0 | 0.0 | 0.0 | 0.0 | 0.0 |
| 03/05/13 | 0.0 | 0.0 | 0.0 | 0.0 | 0.0 |
| 06/09/13 | 0.0 | 0.0 | 0.0 | 0.0 | 0.0 |
| 10/19/13 | 0.0 | 0.0 | 0.0 | 0.0 | 0.0 |
| 20-39 | 0.0 | 0.0 | 0.0 | 0.0 | 0.0 |
| 40 | 0.0 | 0.0 | 0.0 | 0.0 | 0.0 |
| N of Valid | 240 | 229 | 224 | 181 | 874 |
| N of Miss | 20 | 10 | 20 | 8 | 58 |

Table 154: On how many occasions have you used synthetic marijuana in your lifetime?

| Response | 6 | 8 | 10 | 12 | Total |
|------------|------|------|------|------|-------|
| 0 | 99.2 | 97.4 | 92.8 | 83.3 | 93.8 |
| 01/02/13 | 0.4 | 2.6 | 4.0 | 8.3 | 3.5 |
| 03/05/13 | 0.4 | 0.0 | 0.4 | 3.3 | 0.9 |
| 06/09/13 | 0.0 | 0.0 | 1.3 | 1.7 | 0. |
| 10/19/13 | 0.0 | 0.0 | 0.4 | 1.7 | (|
| 20-39 | 0.0 | 0.0 | 0.4 | 0.6 | |
| 40 | 0.0 | 0.0 | 0.4 | 1.1 | |
| N of Valid | 243 | 229 | 223 | 180 | |
| N of Miss | 17 | 10 | 21 | 9 | |

Table 155: On how many occasions have you used synthetic marijuana during the past 30 days?

| Response | 6 | 8 | 10 | 12 | Total |
|------------|------|-------|------|------|-------|
| 0 | 99.6 | 100.0 | 99.1 | 98.9 | 99.4 |
| 01/02/13 | 0.4 | 0.0 | 0.0 | 0.6 | 0.2 |
| 03/05/13 | 0.0 | 0.0 | 0.0 | 0.0 | 0.0 |
| 06/09/13 | 0.0 | 0.0 | 0.5 | 0.0 | 0.1 |
| 10/19/13 | 0.0 | 0.0 | 0.5 | 0.6 | 0.2 |
| 20-39 | 0.0 | 0.0 | 0.0 | 0.0 | 0.0 |
| 40 | 0.0 | 0.0 | 0.0 | 0.0 | 0.0 |
| N of Valid | 244 | 229 | 222 | 180 | 875 |
| N of Miss | 16 | 10 | 22 | 9 | 5 |

Table 156: On how many occasions have you used methamphetamines (meth, speed, crank, crystal meth) in your lifetime?

| Response | 6 | 8 | 10 | 12 | Total |
|------------|------|------|------|------|-------|
| 0 | 99.6 | 97.8 | 96.9 | 97.8 | 98.1 |
| 01/02/13 | 0.0 | 1.7 | 1.8 | 0.0 | 0.9 |
| 03/05/13 | 0.0 | 0.0 | 0.9 | 0.6 | 0.3 |
| 06/09/13 | 0.0 | 0.4 | 0.0 | 0.6 | 0.2 |
| 10/19/13 | 0.0 | 0.0 | 0.0 | 0.0 | 0.0 |
| 20-39 | 0.4 | 0.0 | 0.0 | 0.0 | 0.1 |
| 40 | 0.0 | 0.0 | 0.4 | 1.1 | 0.3 |
| N of Valid | 244 | 230 | 223 | 180 | 877 |
| N of Miss | 16 | 9 | 21 | 9 | 55 |

Table 157: On how many occasions have you used methamphetamines (meth, speed, crank, crystal meth) in the past 30 days?

| Response | 6 | 8 | 10 | 12 | Total |
|------------|-------|------|------|------|-------|
| 0 | 100.0 | 99.6 | 98.7 | 99.4 | 99.4 |
| 01/02/13 | 0.0 | 0.4 | 0.9 | 0.0 | 0.3 |
| 03/05/13 | 0.0 | 0.0 | 0.0 | 0.6 | 0.1 |
| 06/09/13 | 0.0 | 0.0 | 0.0 | 0.0 | 0.0 |
| 10/19/13 | 0.0 | 0.0 | 0.0 | 0.0 | 0.0 |
| 20-39 | 0.0 | 0.0 | 0.0 | 0.0 | 0.0 |
| 40 | 0.0 | 0.0 | 0.4 | 0.0 | 0.1 |
| N of Valid | 245 | 229 | 223 | 180 | 877 |
| N of Miss | 15 | 10 | 21 | 9 | 55 |

Table 158: On how many occasions have you used other chemical products (bath salts, plant food, etc.) in your lifetime?

| Response | 6 | 8 | 10 | 12 | Total |
|------------|------|------|------|------|-------|
| 0 | 98.0 | 99.1 | 98.2 | 98.3 | 98.4 |
| 01/02/13 | 0.8 | 0.9 | 1.3 | 1.1 | 1.0 |
| 03/05/13 | 0.4 | 0.0 | 0.0 | 0.0 | 0.1 |
| 06/09/13 | 0.4 | 0.0 | 0.0 | 0.6 | 0.2 |
| 10/19/13 | 0.4 | 0.0 | 0.0 | 0.0 | 0.1 |
| 20-39 | 0.0 | 0.0 | 0.0 | 0.0 | 0.0 |
| 40 | 0.0 | 0.0 | 0.4 | 0.0 | 0.1 |
| N of Valid | 245 | 230 | 223 | 180 | 878 |
| N of Miss | 15 | 9 | 21 | 9 | 54 |

Table 159: On how many occasions have you used other chemical products (bath salts, plant food, etc.) during the past 30 days?

| Response | 6 | 8 | 10 | 12 | Total |
|------------|------|-------|------|------|-------|
| 0 | 98.4 | 100.0 | 99.5 | 99.4 | 99.3 |
| 01/02/13 | 0.8 | 0.0 | 0.0 | 0.0 | 0.2 |
| 03/05/13 | 0.4 | 0.0 | 0.0 | 0.0 | 0. |
| 06/09/13 | 0.4 | 0.0 | 0.5 | 0.0 | 0 |
| 10/19/13 | 0.0 | 0.0 | 0.0 | 0.0 | |
| 20-39 | 0.0 | 0.0 | 0.0 | 0.6 | |
| 40 | 0.0 | 0.0 | 0.0 | 0.0 | |
| N of Valid | 244 | 229 | 222 | 181 | Γ |
| N of Miss | 16 | 10 | 22 | 8 | |

Table 160: On how many occasions have you used heroin or other opiates in your lifetime?

| Response | 6 | 8 | 10 | 12 | Total | |
|------------|-------|------|------|------|-------|--|
| 0 | 100.0 | 98.7 | 96.8 | 93.3 | 97.5 | |
| 01/02/13 | 0.0 | 0.9 | 1.8 | 1.1 | 0.9 | |
| 03/05/13 | 0.0 | 0.4 | 0.5 | 2.2 | 0.7 | |
| 06/09/13 | 0.0 | 0.0 | 0.0 | 1.1 | 0.2 | |
| 10/19/13 | 0.0 | 0.0 | 0.0 | 0.6 | 0.1 | |
| 20-39 | 0.0 | 0.0 | 0.5 | 1.1 | 0.3 | |
| 40 | 0.0 | 0.0 | 0.5 | 0.6 | 0.2 | |
| N of Valid | 242 | 229 | 221 | 180 | 872 | |
| N of Miss | 18 | 10 | 23 | 9 | 60 | |

Table 161: On how many occasions have you used heroin or other opiates during the past 30 days?

| Response | 6 | 8 | 10 | 12 | Total |
|------------|-------|-------|------|------|-------|
| 0 | 100.0 | 100.0 | 98.6 | 97.2 | 99.1 |
| 01/02/13 | 0.0 | 0.0 | 0.9 | 2.2 | 0 |
| 03/05/13 | 0.0 | 0.0 | 0.5 | 0.6 | |
| 06/09/13 | 0.0 | 0.0 | 0.0 | 0.0 | |
| 10/19/13 | 0.0 | 0.0 | 0.0 | 0.0 | |
| 20-39 | 0.0 | 0.0 | 0.0 | 0.0 | |
| 40 | 0.0 | 0.0 | 0.0 | 0.0 | |
| N of Valid | 242 | 230 | 222 | 179 | |
| N of Miss | 18 | 9 | 22 | 10 | |

Table 162: On how many occasions have you used MDMA ('X', 'E', or ecstasy) in your lifetime?

| Response | 6 | 8 | 10 | 12 | Total |
|------------|------|------|------|------|-------|
| 0 | 99.6 | 98.7 | 97.7 | 93.3 | 97.6 |
| 01/02/13 | 0.4 | 0.9 | 1.8 | 2.8 | 1.4 |
| 03/05/13 | 0.0 | 0.4 | 0.0 | 2.8 | 0.7 |
| 06/09/13 | 0.0 | 0.0 | 0.0 | 1.1 | 0.2 |
| 10/19/13 | 0.0 | 0.0 | 0.5 | 0.0 | 0.1 |
| 20-39 | 0.0 | 0.0 | 0.0 | 0.0 | 0.0 |
| 40 | 0.0 | 0.0 | 0.0 | 0.0 | 0.0 |
| N of Valid | 240 | 229 | 220 | 179 | 868 |
| N of Miss | 20 | 10 | 24 | 10 | 64 |

Table 163: On how many occasions have you used MDMA ('X', 'E', or ecstasy) during the past 30 days?

| Response | 6 | 8 | 10 | 12 | Total | |
|------------|-------|-------|------|------|-------|---|
| 0 | 100.0 | 100.0 | 99.5 | 98.3 | 99.5 | |
| 01/02/13 | 0.0 | 0.0 | 0.5 | 1.7 | 0.5 | |
| 03/05/13 | 0.0 | 0.0 | 0.0 | 0.0 | 0.0 | _ |
| 06/09/13 | 0.0 | 0.0 | 0.0 | 0.0 | 0.0 | |
| 10/19/13 | 0.0 | 0.0 | 0.0 | 0.0 | 0.0 | |
| 20-39 | 0.0 | 0.0 | 0.0 | 0.0 | 0.0 | |
| 40 | 0.0 | 0.0 | 0.0 | 0.0 | 0.0 | |
| N of Valid | 241 | 230 | 221 | 179 | 871 | |
| N of Miss | 19 | 9 | 23 | 10 | 61 | |

Table 164: On how many occasions have you taken prescription drugs (such as Valium, Xanax, Ritalin, Adderall, OxyContin, Darvocet, or sleeping pills) not prescribed to you in your lifetime?

| Response | 6 | 8 | 10 | 12 | Total |
|------------|------|------|------|------|-------|
| 0 | 96.7 | 96.5 | 88.7 | 80.4 | 91.3 |
| 01/02/13 | 2.4 | 1.7 | 3.2 | 5.0 | 3.0 |
| 03/05/13 | 0.4 | 0.4 | 1.4 | 2.2 | 1.0 |
| 06/09/13 | 0.0 | 0.9 | 1.8 | 3.4 | 1.4 |
| 10/19/13 | 0.4 | 0.4 | 1.4 | 2.8 | 1.1 |
| 20-39 | 0.0 | 0.0 | 1.4 | 2.8 | 0.9 |
| 40 | 0.0 | 0.0 | 2.3 | 3.4 | 1.3 |
| N of Valid | 246 | 230 | 221 | 179 | 876 |
| N of Miss | 14 | 9 | 23 | 10 | 56 |

Table 165: On how many occasions have you taken prescription drugs (such as Valium, Xanax, Ritalin, Adderall, OxyContin, Darvocet, or sleeping pills) not prescribed to you during the past 30 days?

| Response | 6 | 8 | 10 | 12 | Total |
|------------|------|------|------|------|-------|
| 0 | 98.8 | 99.1 | 95.0 | 92.7 | 96.7 |
| 01/02/13 | 1.2 | 0.4 | 2.7 | 2.2 | 1 |
| 03/05/13 | 0.0 | 0.4 | 0.5 | 1.1 | |
| 06/09/13 | 0.0 | 0.0 | 0.5 | 3.4 | |
| 10/19/13 | 0.0 | 0.0 | 0.5 | 0.0 | |
| 20-39 | 0.0 | 0.0 | 0.5 | 0.6 | |
| 40 | 0.0 | 0.0 | 0.5 | 0.0 | |
| N of Valid | 246 | 230 | 221 | 179 | Ì |
| N of Miss | 14 | 9 | 23 | 10 | |

Table 166: On how many occasions have you taken non-prescription medicines such as diet pills (for example, Dietac, Dexatrim or Prolamine), stay-awake pills (for example No-Doz, Vivarin, or Wake), or cough or cold medicines (robos, DXM, etc.) to get high in your lifetime?

| Response | 6 | 8 | 10 | 12 | Total |
|------------|------|------|------|------|-------|
| 0 | 98.4 | 97.4 | 93.2 | 92.7 | 95.7 |
| 01/02/13 | 8.0 | 1.7 | 2.7 | 2.2 | 1.8 |
| 03/05/13 | 0.0 | 0.0 | 1.8 | 1.1 | 0.7 |
| 06/09/13 | 0.4 | 0.9 | 0.5 | 0.0 | 0.5 |
| 10/19/13 | 0.0 | 0.0 | 0.0 | 1.7 | 0.3 |
| 20-39 | 0.0 | 0.0 | 0.5 | 1.1 | 0.3 |
| 40 | 0.4 | 0.0 | 1.4 | 1.1 | 0.7 |
| N of Valid | 245 | 230 | 221 | 178 | 874 |
| N of Miss | 15 | 9 | 23 | 11 | 58 |

Table 167: On how many occasions have you taken non-prescription medicines such as diet pills (for example, Dietac, Dexatrim or Prolamine), stay-awake pills (for example No-Doz, Vivarin, or Wake), or cough or cold medicines (robos, DXM, etc.) to get high during the past 30 days?

| Response | 6 | 8 | 10 | 12 | Total |
|------------|------|------|------|------|-------|
| 0 | 99.2 | 99.6 | 97.7 | 97.8 | 98.6 |
| 01/02/13 | 0.4 | 0.0 | 0.5 | 1.1 | |
| 03/05/13 | 0.4 | 0.4 | 1.4 | 0.6 | |
| 06/09/13 | 0.0 | 0.0 | 0.0 | 0.0 | |
| 10/19/13 | 0.0 | 0.0 | 0.0 | 0.0 | |
| 20-39 | 0.0 | 0.0 | 0.0 | 0.6 | |
| 40 | 0.0 | 0.0 | 0.5 | 0.0 | |
| N of Valid | 246 | 230 | 221 | 179 | |
| N of Miss | 14 | 9 | 23 | 10 | |

Table 168: On how many occasions have you been drunk or very high from drinking alcoholic beverages during the past 30 days?

| Response | 6 | 8 | 10 | 12 | Total |
|------------|------|------|------|------|-------|
| 0 | 99.6 | 95.1 | 89.6 | 75.4 | 90.9 |
| 01/02/13 | 0.4 | 3.1 | 6.3 | 16.8 | 6.0 |
| 03/05/13 | 0.0 | 0.4 | 1.4 | 3.9 | 1.3 |
| 06/09/13 | 0.0 | 0.9 | 0.5 | 3.9 | 1.1 |
| 10/19/13 | 0.0 | 0.0 | 0.0 | 0.0 | 0.0 |
| 20-39 | 0.0 | 0.4 | 0.5 | 0.0 | 0.2 |
| 40 | 0.0 | 0.0 | 1.8 | 0.0 | 0.5 |
| N of Valid | 245 | 226 | 222 | 179 | 872 |
| N of Miss | 15 | 13 | 22 | 10 | 60 |

Table 169: On how many occasions have you drunk flavored alcoholic beverages, sometimes called 'alcopops' (like Mike's Hard Lemonade, Smirnoff Ice, Bacardi Breezers, etc.) in your lifetime?

| Response | 6 | 8 | 10 | 12 | Total |
|------------|------|------|------|------|-------|
| 0 | 93.5 | 83.9 | 73.8 | 57.3 | 78.6 |
| 01/02/13 | 3.3 | 6.1 | 8.6 | 9.0 | 6.5 |
| 03/05/13 | 2.4 | 2.6 | 4.5 | 12.9 | 5.1 |
| 06/09/13 | 0.8 | 3.9 | 4.1 | 7.9 | 3.9 |
| 10/19/13 | 0.0 | 0.4 | 2.7 | 6.2 | 2.1 |
| 20-39 | 0.0 | 2.2 | 2.7 | 2.8 | 1.8 |
| 40 | 0.0 | 0.9 | 3.6 | 3.9 | 1.9 |
| N of Valid | 245 | 230 | 221 | 178 | 874 |
| N of Miss | 15 | 9 | 23 | 11 | 58 |

Table 170: On how many occasions have you drunk flavored alcoholic beverages, sometimes called 'alcopops' (like Mike's Hard Lemonade, Smirnoff Ice, Bacardi Breezers, etc.) during the past 30 days?

| Response | 6 | 8 | 10 | 12 | Total |
|------------|------|------|------|------|-------|
| 0 | 99.2 | 93.5 | 88.2 | 82.7 | 91.5 |
| 01/02/13 | 0.8 | 3.9 | 7.2 | 14.0 | 5.9 |
| 03/05/13 | 0.0 | 0.9 | 0.5 | 3.4 | 1.0 |
| 06/09/13 | 0.0 | 0.9 | 0.5 | 0.0 | 0.3 |
| 10/19/13 | 0.0 | 0.4 | 1.4 | 0.0 | 0.5 |
| 20-39 | 0.0 | 0.4 | 0.5 | 0.0 | 0. |
| 40 | 0.0 | 0.0 | 1.8 | 0.0 | 0 |
| N of Valid | 245 | 230 | 221 | 179 | 8 |
| N of Miss | 15 | 9 | 23 | 10 | |

Table 171: If you used prescription drugs or over the counter drugs without a doctor telling you to use it or for the purpose of getting high, where did you get these drugs?

| Response | 6 | 8 | 10 | 12 | Total |
|--|-------|------|------|------|-------|
| I did not use prescription drugs or over | 100.0 | 97.8 | 90.0 | 84.8 | 93.7 |
| the counter drugs to get high. | | | | | |
| I bought it or took it from a store or shop. | 0.0 | 0.0 | 0.0 | 0.6 | 0.1 |
| I got it from my parents with permission. | 0.0 | 0.0 | 0.9 | 1.1 | 0.5 |
| I got it from home without permission. | 0.0 | 0.9 | 1.4 | 0.0 | 0.6 |
| I got it from a relative with permission. | 0.0 | 0.0 | 0.5 | 0.0 | 0.1 |
| I got it from a relative without permis- | 0.0 | 0.0 | 0.0 | 0.6 | 0. |
| sion. | | | | | |
| I got it from a friends home with permis- | 0.0 | 0.0 | 1.4 | 0.0 | 0. |
| sion. | | | | | |
| I got it from a friends home without per- | 0.0 | 0.4 | 0.0 | 0.6 | C |
| mission. | | | | | |
| I got it from a friend while at school. | 0.0 | 0.4 | 0.9 | 2.2 | 0. |
| I got it from a friend while at a party. | 0.0 | 0.0 | 0.5 | 1.1 | 0. |
| I got it from a friend, elsewhere | 0.0 | 0.4 | 4.5 | 9.0 | 3 |
| N of Valid | 238 | 224 | 220 | 178 | 86 |
| N of Miss | 22 | 15 | 24 | 11 | |

Table 172: During the last month, about how many marijuana cigarettes, or the equivalent, did you smoke a day, on the average?

| Response | 6 | 8 | 10 | 12 | Total |
|-------------------|-------|------|------|------|-------|
| None | 100.0 | 96.5 | 88.2 | 86.4 | 93.3 |
| Less than 1 a day | 0.0 | 2.2 | 4.1 | 6.8 | 3.0 |
| 1 a day | 0.0 | 0.0 | 0.9 | 1.1 | 0.5 |
| 2-3 a day | 0.0 | 0.4 | 3.2 | 3.4 | 1.6 |
| 4-6 a day | 0.0 | 0.4 | 0.9 | 2.3 | 0.8 |
| 7-10 a day | 0.0 | 0.0 | 1.8 | 0.0 | 0.5 |
| 11 or more a day | 0.0 | 0.4 | 0.9 | 0.0 | 0.3 |
| N of Valid | 242 | 227 | 220 | 177 | 866 |
| N of Miss | 18 | 12 | 24 | 12 | 66 |

Table 173: How wrong do your friends feel it would be for YOU to: drink alcohol?

| Response | 6 | 8 | 10 | 12 | Total | |
|--------------------|------|------|------|------|-------|--|
| Very wrong | 82.2 | 63.3 | 43.2 | 43.2 | 59.4 | |
| Wrong | 12.8 | 16.4 | 21.4 | 25.6 | 18.5 | |
| A little bit wrong | 2.9 | 12.8 | 20.5 | 17.6 | 13.0 | |
| Not wrong at all | 2.1 | 7.5 | 15.0 | 13.6 | 9.1 | |
| N of Valid | 242 | 226 | 220 | 176 | 864 | |
| N of Miss | 18 | 13 | 24 | 13 | 68 | |

Table 174: How wrong do your friends feel it would be for YOU to: smoke tobacco?

| Response | 6 | 8 | 10 | 12 | Total |
|--------------------|------|------|------|------|-------|
| Very wrong | 84.7 | 70.4 | 46.4 | 47.7 | 63.6 |
| Wrong | 11.6 | 14.6 | 20.3 | 15.3 | 15.4 |
| A little bit wrong | 2.1 | 10.2 | 14.9 | 17.0 | 10.5 |
| Not wrong at all | 1.7 | 4.9 | 18.5 | 19.9 | 10.5 |
| N of Valid | 242 | 226 | 222 | 176 | 866 |
| N of Miss | 18 | 13 | 22 | 13 | 66 |

Table 175: How wrong do your friends feel it would be for YOU to: smoke marijuana?

| Response | 6 | 8 | 10 | 12 | Total | |
|--------------------|------|------|------|------|-------|--|
| Very wrong | 89.6 | 73.0 | 47.5 | 46.3 | 65.6 | |
| Wrong | 7.1 | 11.5 | 16.1 | 14.1 | 12.0 | |
| A little bit wrong | 2.1 | 8.8 | 13.0 | 16.9 | 9.7 | |
| Not wrong at all | 1.2 | 6.6 | 23.3 | 22.6 | 12.7 | |
| N of Valid | 240 | 226 | 223 | 177 | 866 | |
| N of Miss | 20 | 13 | 21 | 12 | 66 | |

Table 176: How wrong do your friends feel it would be for YOU to: use prescription drugs not prescribed to you

| Response | 6 | 8 | 10 | 12 | Total |
|--------------------|------|------|------|------|-------|
| Very wrong | 88.0 | 82.3 | 63.3 | 62.7 | 75.0 |
| Wrong | 7.9 | 10.6 | 19.5 | 18.6 | 13.8 |
| A little bit wrong | 2.5 | 4.9 | 10.0 | 9.0 | 6.4 |
| Not wrong at all | 1.7 | 2.2 | 7.2 | 9.6 | 4.9 |
| N of Valid | 241 | 226 | 221 | 177 | 865 |
| N of Miss | 19 | 13 | 23 | 12 | 67 |

Table 177: How wrong would most adults (over 21) in your neighborhood think it is for kids your age: to use marijuana?

| Response | 6 | 8 | 10 | 12 | Total | | |
|--------------------|------|------|------|------|-------|--|--|
| Very wrong | 89.8 | 81.4 | 67.0 | 60.8 | 75.8 | | |
| Wrong | 8.5 | 10.4 | 16.7 | 21.0 | 13.7 | | |
| A little bit wrong | 1.3 | 3.6 | 10.0 | 10.8 | 6.1 | | |
| Not wrong at all | 0.4 | 4.5 | 6.3 | 7.4 | 4.4 | | |
| N of Valid | 236 | 221 | 221 | 176 | 854 | | |
| N of Miss | 24 | 18 | 23 | 13 | 78 | | |

Table 178: How wrong would most adults (over 21) in your neighborhood think it is for kids your age: to drink alcohol?

| Response | 6 | 8 | 10 | 12 | Total |
|--------------------|------|------|------|------|-------|
| Very wrong | 81.4 | 71.9 | 57.3 | 52.6 | 66.8 |
| Wrong | 12.7 | 15.8 | 23.2 | 25.1 | 18.8 |
| A little bit wrong | 3.8 | 7.7 | 13.2 | 13.1 | 9.2 |
| Not wrong at all | 2.1 | 4.5 | 6.4 | 9.1 | 5.3 |
| N of Valid | 236 | 221 | 220 | 175 | 852 |
| N of Miss | 24 | 18 | 24 | 14 | 80 |

Table 179: How wrong would most adults (over 21) in your neighborhood think it is for kids your age: to smoke cigarettes?

| Response | 6 | 8 | 10 | 12 | Total |
|--------------------|------|------|------|------|-------|
| Very wrong | 80.9 | 75.1 | 58.2 | 50.9 | 67.3 |
| Wrong | 14.9 | 14.9 | 21.4 | 23.4 | 18.3 |
| A little bit wrong | 3.0 | 4.5 | 9.5 | 13.7 | 7.3 |
| Not wrong at all | 1.3 | 5.4 | 10.9 | 12.0 | 7.1 |
| N of Valid | 235 | 221 | 220 | 175 | 851 |
| N of Miss | 25 | 18 | 24 | 14 | 81 |

Table 180: How much do each of the following statements describe your neighborhood? crime and/or drug selling

| Response | 6 | 8 | 10 | 12 | Total | |
|------------|------|------|------|------|-------|--|
| NO! | 78.2 | 76.0 | 67.6 | 68.4 | 72.9 | |
| no | 13.9 | 17.2 | 23.7 | 23.6 | 19.2 | |
| yes | 6.7 | 4.5 | 5.5 | 4.6 | 5.4 | |
| YES! | 1.3 | 2.3 | 3.2 | 3.4 | 2.5 | |
| N of Valid | 238 | 221 | 219 | 174 | 852 | |
| N of Miss | 22 | 18 | 25 | 15 | 80 | |

Table 181: How much do each of the following statements describe your neighborhood? fights

| Response | 6 | 8 | 10 | 12 | Total | |
|------------|------|------|------|------|-------|--|
| NO! | 69.5 | 72.3 | 61.1 | 71.1 | 68.4 | |
| no | 18.0 | 18.2 | 27.8 | 21.4 | 21.2 | |
| yes | 10.9 | 8.6 | 8.8 | 5.8 | 8.7 | |
| YES! | 1.7 | 0.9 | 2.3 | 1.7 | 1.7 | |
| N of Valid | 239 | 220 | 216 | 173 | 848 | |
| N of Miss | 21 | 19 | 28 | 16 | 84 | |

Table 182: How much do each of the following statements describe your neighborhood? lots of empty or abandoned buildings

| Response | 6 | 8 | 10 | 12 | Total |
|------------|------|------|------|------|-------|
| NO! | 69.5 | 73.6 | 67.1 | 74.4 | 71.0 |
| no | 23.8 | 21.4 | 24.1 | 20.3 | 22.6 |
| yes | 5.9 | 3.6 | 6.9 | 4.7 | 5.3 |
| YES! | 0.8 | 1.4 | 1.9 | 0.6 | 1.2 |
| N of Valid | 239 | 220 | 216 | 172 | 84 |
| N of Miss | 21 | 19 | 28 | 17 | 8 |

Table 183: How much do each of the following statements describe your neighborhood? lots of graffiti

| Response | 6 | 8 | 10 | 12 | Total | |
|------------|------|------|------|------|-------|--|
| NO! | 81.0 | 84.8 | 76.0 | 81.7 | 80.9 | |
| no | 17.3 | 14.3 | 21.7 | 16.6 | 17.5 | |
| yes | 1.7 | 0.9 | 1.4 | 1.1 | 1.3 | |
| YES! | 0.0 | 0.0 | 0.9 | 0.6 | 0.4 | |
| N of Valid | 237 | 217 | 217 | 175 | 846 | |
| N of Miss | 23 | 22 | 27 | 14 | 86 | |

Table 184: I feel safe in my neighborhood.

| Response | 6 | 8 | 10 | 12 | Total | |
|------------|------|------|------|------|-------|--|
| NO! | 6.7 | 5.0 | 7.8 | 5.7 | 6.4 | |
| no | 8.8 | 6.0 | 5.5 | 7.4 | 6.9 | |
| yes | 29.7 | 31.7 | 33.9 | 25.7 | 30.5 | |
| YES! | 54.8 | 57.3 | 52.8 | 61.1 | 56.2 | |
| N of Valid | 239 | 218 | 218 | 175 | 850 | |
| N of Miss | 21 | 21 | 26 | 14 | 82 | |

Table 185: If a kid smoked marijuana in your neighborhood would he or she be caught by the police?

| Response | 6 | 8 | 10 | 12 | Total | |
|------------|------|------|------|------|-------|--|
| NO! | 10.3 | 14.4 | 29.0 | 33.3 | 21.0 | |
| no | 24.5 | 34.7 | 41.9 | 48.9 | 36.7 | |
| yes | 27.0 | 31.5 | 20.3 | 12.6 | 23.5 | |
| YES! | 38.2 | 19.4 | 8.8 | 5.2 | 18.9 | |
| N of Valid | 233 | 216 | 217 | 174 | 840 | |
| N of Miss | 27 | 23 | 27 | 15 | 92 | |

Table 186: If a kid drank some beer, wine or hard liquor (for example, vodka, whiskey, or gin) in your neighborhood would he or she be caught by the police?

| Response | 6 | 8 | 10 | 12 | Total | |
|------------|------|------|------|------|-------|--|
| NO! | 12.9 | 19.0 | 34.1 | 34.5 | 24.4 | |
| no | 30.2 | 44.9 | 47.5 | 54.0 | 43.4 | |
| yes | 28.0 | 22.2 | 12.9 | 6.9 | 18.2 | |
| YES! | 28.9 | 13.9 | 5.5 | 4.6 | 13.9 | |
| N of Valid | 232 | 216 | 217 | 174 | 839 | |
| N of Miss | 28 | 23 | 27 | 15 | 93 | |

Table 187: If a kid carried a handgun in your neighborhood would he or she be caught by the police?

| Response | 6 | 8 | 10 | 12 | Total |
|------------|------|------|------|------|-------|
| NO! | 11.6 | 13.6 | 23.1 | 27.6 | 18.4 |
| no | 21.6 | 26.2 | 31.5 | 38.5 | 28.8 |
| yes | 26.3 | 32.7 | 26.9 | 21.8 | 27.2 |
| YES! | 40.5 | 27.6 | 18.5 | 12.1 | 25.6 |
| N of Valid | 232 | 214 | 216 | 174 | 836 |
| N of Miss | 28 | 25 | 28 | 15 | 96 |

Table 188: If you wanted to get some cigarettes, how easy would it be for you to get some?

| Response | 6 | 8 | 10 | 12 | Total | |
|--------------|------|------|------|------|-------|--|
| Very hard | 67.2 | 43.3 | 27.3 | 13.9 | 39.8 | |
| Sort of hard | 15.5 | 17.7 | 15.3 | 6.9 | 14.2 | |
| Sort of easy | 7.8 | 20.5 | 21.5 | 16.2 | 16.3 | |
| Very easy | 9.5 | 18.6 | 35.9 | 63.0 | 29.7 | |
| N of Valid | 232 | 215 | 209 | 173 | 829 | |
| N of Miss | 28 | 24 | 35 | 16 | 103 | |

Table 189: If you wanted to get some beer, wine or hard liquor (for example, vodka, whiskey, or gin), how easy would it be for you to get some?

| Response | 6 | 8 | 10 | 12 | Total | |
|--------------|------|------|------|------|-------|--|
| Very hard | 68.4 | 41.8 | 26.9 | 16.6 | 40.1 | |
| Sort of hard | 13.0 | 16.9 | 14.9 | 12.0 | 14.3 | |
| Sort of easy | 11.3 | 21.1 | 25.5 | 27.4 | 20.8 | |
| Very easy | 7.4 | 20.2 | 32.7 | 44.0 | 24.8 | |
| N of Valid | 231 | 213 | 208 | 175 | 827 | |
| N of Miss | 29 | 26 | 36 | 14 | 105 | |

Table 190: If you wanted to get a drug like cocaine, LSD, or amphetamines, how easy would it be for you to get some?

| Response 6 | 8 | 10 | 12 | Total |
|------------------|------|------|------|-------|
| Very hard 91.4 | 83.0 | 66.8 | 54.0 | 75.2 |
| Sort of hard 7.3 | 10.4 | 18.3 | 26.4 | 14.9 |
| Sort of easy 0.4 | 4.7 | 8.2 | 10.3 | 5.6 |
| Very easy 0.9 | 1.9 | 6.7 | 9.2 | 4.4 |
| N of Valid 232 | 212 | 208 | 174 | 826 |
| N of Miss 28 | 27 | 36 | 15 | 106 |

Table 191: If you wanted to get a handgun, how easy would it be for you to get one?

| Response | 6 | 8 | 10 | 12 | Total | |
|--------------|------|------|------|------|-------|--|
| Very hard | 68.0 | 54.7 | 48.6 | 43.4 | 54.5 | |
| Sort of hard | 8.7 | 14.6 | 15.4 | 19.1 | 14.1 | |
| Sort of easy | 8.7 | 10.4 | 14.9 | 14.5 | 11.9 | |
| Very easy | 14.7 | 20.3 | 21.2 | 23.1 | 19.5 | |
| N of Valid | 231 | 212 | 208 | 173 | 824 | |
| N of Miss | 29 | 27 | 36 | 16 | 108 | |

Table 192: If you wanted to get some marijuana, how easy would it be for you to get some?

| Response | 6 | 8 | 10 | 12 | Total | |
|--------------|------|------|------|------|-------|--|
| Very hard | 91.2 | 68.6 | 40.5 | 27.6 | 59.1 | |
| Sort of hard | 4.4 | 14.3 | 9.8 | 11.5 | 9.8 | |
| Sort of easy | 3.1 | 9.5 | 17.6 | 19.5 | 11.9 | |
| Very easy | 1.3 | 7.6 | 32.2 | 41.4 | 19.2 | |
| N of Valid | 228 | 210 | 205 | 174 | 817 | |
| N of Miss | 32 | 29 | 39 | 15 | 115 | |

Table 193: If you wanted to get prescription drugs for the purpose of getting high, how easy would it be for you to get some?

| Response | 6 | 8 | 10 | 12 | Total | |
|--------------|------|------|------|------|-------|--|
| Very hard | 77.6 | 50.2 | 39.2 | 32.9 | 51.4 | |
| Sort of hard | 9.6 | 14.1 | 14.4 | 16.8 | 13.5 | |
| Sort of easy | 4.4 | 15.0 | 19.1 | 19.7 | 14.1 | |
| Very easy | 8.3 | 20.7 | 27.3 | 30.6 | 21.0 | |
| N of Valid | 228 | 213 | 209 | 173 | 823 | |
| N of Miss | 32 | 26 | 35 | 16 | 109 | |

Table 194: If you wanted to get synthetic marijuana such as K2 or chemical products such as bath salts to get high, how easy would it be for you to get some?

| Response | 6 | 8 | 10 | 12 | Total |
|--------------|------|------|------|------|-------|
| Very hard | 89.1 | 77.8 | 56.2 | 42.2 | 68.0 |
| Sort of hard | 5.2 | 10.4 | 16.8 | 18.5 | 12.3 |
| Sort of easy | 1.7 | 6.6 | 16.8 | 18.5 | 10.3 |
| Very easy | 3.9 | 5.2 | 10.1 | 20.8 | 9.4 |
| N of Valid | 229 | 212 | 208 | 173 | 822 |
| N of Miss | 31 | 27 | 36 | 16 | 110 |

Table 195: If you wanted to get steroids to enhance athletic performance, how easy would it be for you to get some?

| Response | 6 | 8 | 10 | 12 | Total |
|--------------|------|------|------|------|-------|
| Very hard | 85.1 | 81.1 | 61.8 | 50.3 | 70.9 |
| Sort of hard | 10.1 | 9.9 | 20.8 | 23.1 | 15.5 |
| Sort of easy | 1.8 | 7.1 | 8.2 | 15.6 | 7.7 |
| Very easy | 3.1 | 1.9 | 9.2 | 11.0 | 6.0 |
| N of Valid | 228 | 212 | 207 | 173 | 820 |
| N of Miss | 32 | 27 | 37 | 16 | 112 |

Table 196: During the past 12 months, have you participated in any alcohol prevention programs or seen any alcohol prevention messages in your school or community? Yes, a school-based program focused on preventing underage drinking and driving.

| Response | 6 | 8 | 10 | 12 | Total | |
|------------|------|------|------|------|-------|--|
| No | 53.8 | 50.2 | 76.2 | 77.8 | 63.6 | |
| Yes | 46.2 | 49.8 | 23.8 | 22.2 | 36.4 | |
| N of Valid | 260 | 239 | 244 | 189 | 932 | |
| N of Miss | 0 | 0 | 0 | 0 | 0 | |

Table 197: During the past 12 months, have you participated in any alcohol prevention programs or seen any alcohol prevention messages in your school or community? Yes, a community-based program focused on preventing underage drinking and/or drinking and driving (for example, through your church or temple or through youth groups like Boys and Girls Club or 4-H).

| Response | 6 | 8 | 10 | 12 | Total |
|------------|------|------|------|------|-------|
| No | 85.0 | 88.7 | 92.2 | 94.7 | 89.8 |
| Yes | 15.0 | 11.3 | 7.8 | 5.3 | 10.2 |
| N of Valid | 260 | 239 | 244 | 189 | 932 |
| N of Miss | 0 | 0 | 0 | 0 | 0 |

Table 198: During the past 12 months, have you participated in any alcohol prevention programs or seen any alcohol prevention messages in your school or community? Yes, a media campaign addressing underage drinking and/or drinking and driving (for example, newspaper ads, posters, pamphlets, radio, TV).

| Response | 6 | 8 | 10 | 12 | Total |
|------------|------|------|------|------|-------|
| No | 84.6 | 86.2 | 93.0 | 90.5 | 88.4 |
| Yes | 15.4 | 13.8 | 7.0 | 9.5 | 11.6 |
| N of Valid | 260 | 239 | 244 | 189 | 932 |
| N of Miss | 0 | 0 | 0 | 0 | 0 |

Table 199: During the past 12 months, have you participated in any alcohol prevention programs or seen any alcohol prevention messages in your school or community? No

| Response | 6 | 8 | 10 | 12 | Total | |
|------------|------|------|------|------|-------|--|
| No | 69.2 | 69.5 | 47.5 | 40.2 | 57.7 | |
| Yes | 30.8 | 30.5 | 52.5 | 59.8 | 42.3 | |
| N of Valid | 260 | 239 | 244 | 189 | 932 | |
| N of Miss | 0 | 0 | 0 | 0 | 0 | |

Table 200: How wrong do your parents feel it would be for YOU to: drink beer, wine or hard liquor (for example, vodka, whiskey or gin) regularly?

| Response | 6 | 8 | 10 | 12 | Total |
|--------------------|------|------|------|------|-------|
| Very wrong | 89.6 | 87.1 | 74.8 | 73.3 | 81.8 |
| Wrong | 9.1 | 8.8 | 13.8 | 17.0 | 11.9 |
| A little bit wrong | 1.3 | 2.8 | 9.0 | 6.8 | 4.8 |
| Not wrong at all | 0.0 | 1.4 | 2.4 | 2.8 | 1. |
| N of Valid | 231 | 217 | 210 | 176 | 8 |
| N of Miss | 29 | 22 | 34 | 13 | g |

Table 201: How wrong do your parents feel it would be for YOU to: smoke tobacco?

| Response | 6 | 8 | 10 | 12 | Total |
|--------------------|------|------|------|------|-------|
| Very wrong | 94.8 | 90.4 | 80.3 | 71.4 | 85.1 |
| Wrong | 3.5 | 6.4 | 6.6 | 16.0 | 7.6 |
| A little bit wrong | 1.7 | 2.3 | 8.9 | 7.4 | 4.9 |
| Not wrong at all | 0.0 | 0.9 | 4.2 | 5.1 | 2.4 |
| N of Valid | 231 | 219 | 213 | 175 | 838 |
| N of Miss | 29 | 20 | 31 | 14 | 94 |

Table 202: How wrong do your parents feel it would be for YOU to: smoke marijuana?

| Response | 6 | 8 | 10 | 12 | Total | |
|--------------------|------|------|------|------|-------|--|
| Very wrong | 97.3 | 94.0 | 80.6 | 72.0 | 86.9 | |
| Wrong | 1.3 | 2.3 | 6.6 | 16.0 | 6.0 | |
| A little bit wrong | 0.4 | 0.9 | 7.6 | 6.3 | 3.6 | |
| Not wrong at all | 0.9 | 2.8 | 5.2 | 5.7 | 3.5 | |
| N of Valid | 225 | 218 | 211 | 175 | 829 | |
| N of Miss | 35 | 21 | 33 | 14 | 103 | |

Table 203: How wrong do your parents feel it would be for YOU to: use prescription drugs not prescribed to you?

| Response | 6 | 8 | 10 | 12 | Total |
|--------------------|------|------|------|------|-------|
| Very wrong | 95.6 | 96.8 | 87.7 | 85.8 | 91.8 |
| Wrong | 3.1 | 3.2 | 6.2 | 9.1 | 5.2 |
| A little bit wrong | 0.9 | 0.0 | 3.8 | 2.3 | 1.7 |
| Not wrong at all | 0.4 | 0.0 | 2.4 | 2.8 | 1.3 |
| N of Valid | 229 | 218 | 211 | 176 | 83 |
| N of Miss | 31 | 21 | 33 | 13 | 9 |

Table 204: How wrong do your parents feel it would be for YOU to: steal something worth more than \$5?

| Response | 6 | 8 | 10 | 12 | Total |
|--------------------|------|------|------|------|-------|
| Very wrong | 81.4 | 88.0 | 84.7 | 83.5 | 84.4 |
| Wrong | 14.3 | 10.1 | 9.1 | 13.1 | 11.6 |
| A little bit wrong | 3.9 | 1.4 | 4.3 | 2.8 | 3.1 |
| Not wrong at all | 0.4 | 0.5 | 1.9 | 0.6 | 0.8 |
| N of Valid | 231 | 217 | 209 | 176 | 833 |
| N of Miss | 29 | 22 | 35 | 13 | 99 |

Table 205: How wrong do your parents feel it would be for YOU to: draw graffiti, write things, or draw pictures on buildings or other property (without the owner's permission)?

| Response | 6 | 8 | 10 | 12 | Total |
|--------------------|------|------|------|------|-------|
| Very wrong | 89.1 | 89.4 | 82.5 | 80.7 | 85.7 |
| Wrong | 5.7 | 7.4 | 7.6 | 14.8 | 8.5 |
| A little bit wrong | 3.9 | 2.3 | 7.1 | 2.3 | 4.0 |
| Not wrong at all | 1.3 | 0.9 | 2.8 | 2.3 | 1.8 |
| N of Valid | 230 | 217 | 211 | 176 | 834 |
| N of Miss | 30 | 22 | 33 | 13 | 98 |

Table 206: How wrong do your parents feel it would be for YOU to: pick a fight with someone?

| Response | 6 | 8 | 10 | 12 | Total |
|--------------------|------|------|------|------|-------|
| Very wrong | 74.3 | 66.1 | 58.1 | 60.2 | 65.1 |
| Wrong | 17.4 | 21.6 | 19.0 | 20.5 | 19.5 |
| A little bit wrong | 6.5 | 10.6 | 16.7 | 15.3 | 12.0 |
| Not wrong at all | 1.7 | 1.8 | 6.2 | 4.0 | 3.4 |
| N of Valid | 230 | 218 | 210 | 176 | 834 |
| N of Miss | 30 | 21 | 34 | 13 | 98 |

Table 207: During the past 12 months, have you talked with at least one of your parents about the dangers of underage drinking and/or drinking and driving? By parents, we mean either your biological parents, adoptive parents, stepparents, or adult guardians - whether or not they live with you.

| Response | 6 | 8 | 10 | 12 | Total |
|------------|------|------|------|------|-------|
| No | 44.4 | 50.0 | 65.2 | 48.2 | 52.0 |
| Yes | 55.6 | 50.0 | 34.8 | 51.8 | 48.0 |
| N of Valid | 223 | 218 | 210 | 170 | 821 |
| N of Miss | 37 | 21 | 34 | 19 | 111 |

Table 208: The rules in my family are clear.

| Response | 6 | 8 | 10 | 12 | Total | | |
|------------|------|------|------|------|-------|--|--|
| NO! | 2.6 | 0.9 | 5.1 | 5.1 | 3.4 | | |
| no | 7.0 | 7.0 | 9.3 | 3.4 | 6.9 | | |
| yes | 30.0 | 30.4 | 44.4 | 40.3 | 36.0 | | |
| YES! | 60.4 | 61.7 | 41.1 | 51.1 | 53.8 | | |
| N of Valid | 227 | 214 | 214 | 176 | 831 | | |
| N of Miss | 33 | 25 | 30 | 13 | 101 | | |

Table 209: People in my family often insult or yell at each other.

| Response | 6 | 8 | 10 | 12 | Total |
|---------------|----|------|------|------|-------|
| NO! 33. | .9 | 27.2 | 24.6 | 26.9 | 28.3 |
| no 36. | .1 | 42.3 | 41.2 | 45.7 | 41.0 |
| yes 22. | .0 | 21.6 | 23.2 | 17.1 | 21.2 |
| YES! 7. | .9 | 8.9 | 10.9 | 10.3 | 9.4 |
| N of Valid 22 | 27 | 213 | 211 | 175 | 826 |
| N of Miss | 33 | 26 | 33 | 14 | 106 |

Table 210: When I am not at home, one of my parents knows where I am and who I am with.

| Response | 6 | 8 | 10 | 12 | Total |
|------------|------|------|------|------|-------|
| NO! | 0.9 | 2.8 | 6.2 | 6.9 | 4.0 |
| no | 4.0 | 2.8 | 10.5 | 10.3 | 6.7 |
| yes | 24.6 | 28.8 | 44.8 | 42.3 | 34.6 |
| YES! | 70.5 | 65.6 | 38.6 | 40.6 | 54.7 |
| N of Valid | 224 | 215 | 210 | 175 | 824 |
| N of Miss | 36 | 24 | 34 | 14 | 108 |

Table 211: We argue about the same things in my family over and over.

| Response | 6 | 8 | 10 | 12 | Total | |
|------------|------|------|------|------|-------|--|
| NO! | 36.6 | 21.1 | 16.7 | 19.4 | 23.8 | |
| no | 33.9 | 37.6 | 35.2 | 40.6 | 36.6 | |
| yes | 20.5 | 29.6 | 33.8 | 28.0 | 27.9 | |
| YES! | 8.9 | 11.7 | 14.3 | 12.0 | 11.7 | |
| N of Valid | 224 | 213 | 210 | 175 | 822 | |
| N of Miss | 36 | 26 | 34 | 14 | 110 | |

Table 212: If you drank some beer or wine or liquor (for example, vodka, whiskey, or gin) without your parents' permission, would you be caught by your parents?

| Response | 6 | 8 | 10 | 12 | Total |
|---------------|-------------|------|------|------|-------|
| NO! 5 | 5.4 | 6.1 | 14.3 | 21.3 | 11.2 |
| no 7 | ' .6 | 19.3 | 32.9 | 39.7 | 23.9 |
| yes 18 | 8.8 | 21.2 | 26.7 | 24.1 | 22.6 |
| YES! 68 | 3.3 | 53.3 | 26.2 | 14.9 | 42.3 |
| N of Valid 22 | 24 | 212 | 210 | 174 | 820 |
| N of Miss | 36 | 27 | 34 | 15 | 112 |

Table 213: My family has clear rules about alcohol and drug use.

| Response | 6 | 8 | 10 | 12 | Total |
|------------|------|------|------|------|-------|
| NO! | 2.7 | 1.4 | 7.2 | 5.7 | 4.2 |
| no | 5.0 | 7.5 | 11.6 | 12.6 | 9.0 |
| yes | 19.1 | 24.1 | 35.3 | 38.3 | 28.6 |
| YES! | 73.2 | 67.0 | 45.9 | 43.4 | 58.2 |
| N of Valid | 220 | 212 | 207 | 175 | 814 |
| N of Miss | 40 | 27 | 37 | 14 | 118 |

Table 214: If you carried a handgun without your parents' permission, would you be caught by your parents?

| Response | 6 | 8 | 10 | 12 | Total | |
|------------|------|------|------|------|-------|--|
| NO! | 3.6 | 4.2 | 8.1 | 12.1 | 6.7 | |
| no | 5.9 | 8.5 | 16.6 | 20.7 | 12.5 | |
| yes | 18.5 | 22.2 | 28.9 | 25.3 | 23.6 | |
| YES! | 72.1 | 65.1 | 46.4 | 42.0 | 57.3 | |
| N of Valid | 222 | 212 | 211 | 174 | 819 | |
| N of Miss | 38 | 27 | 33 | 15 | 113 | |

Table 215: If you skipped school would you be caught by your parents?

| Response | 6 | 8 | 10 | 12 | Total | |
|------------|------|------|------|------|-------|--|
| NO! | 2.7 | 2.4 | 8.7 | 12.6 | 6.2 | |
| no | 4.1 | 7.1 | 12.5 | 21.1 | 10.6 | |
| yes | 20.7 | 21.7 | 38.9 | 30.3 | 27.7 | |
| YES! | 72.5 | 68.9 | 39.9 | 36.0 | 55.4 | |
| N of Valid | 222 | 212 | 208 | 175 | 817 | |
| N of Miss | 38 | 27 | 36 | 14 | 115 | |

Table 216: My parents ask if I've gotten my homework done.

| Response | 6 | 8 | 10 | 12 | Total | |
|------------|------|------|------|------|-------|--|
| NO! | 4.1 | 3.7 | 8.6 | 12.6 | 7.0 | |
| no | 4.5 | 6.1 | 16.3 | 17.7 | 10.7 | |
| yes | 26.7 | 29.9 | 36.8 | 40.6 | 33.1 | |
| YES! | 64.7 | 60.3 | 38.3 | 29.1 | 49.2 | |
| N of Valid | 221 | 214 | 209 | 175 | 819 | |
| N of Miss | 39 | 25 | 35 | 14 | 113 | |

Table 217: People in my family have serious arguments.

| Response | 6 | 8 | 10 | 12 | Total | |
|------------|------|------|------|------|-------|--|
| NO! | 39.2 | 34.6 | 27.6 | 29.5 | 33.0 | |
| no | 37.8 | 40.3 | 39.5 | 42.2 | 39.8 | |
| yes | 14.4 | 16.1 | 20.0 | 19.1 | 17.3 | |
| YES! | 8.6 | 9.0 | 12.9 | 9.2 | 9.9 | |
| N of Valid | 222 | 211 | 210 | 173 | 816 | |
| N of Miss | 38 | 28 | 34 | 16 | 116 | |

Table 218: Would your parents know if you did not come home on time?

| Response | 6 | 8 | 10 | 12 | Total | |
|------------|------|------|------|------|-------|--|
| NO! | 5.4 | 1.9 | 8.2 | 10.3 | 6.2 | |
| no | 9.5 | 9.9 | 12.0 | 12.6 | 10.9 | |
| yes | 26.7 | 31.5 | 37.5 | 32.6 | 31.9 | |
| YES! | 58.4 | 56.8 | 42.3 | 44.6 | 50.9 | |
| N of Valid | 221 | 213 | 208 | 175 | 817 | |
| N of Miss | 39 | 26 | 36 | 14 | 115 | |

Table 219: Have any of your brothers or sisters ever: drunk beer, wine or hard liquor (for example, vodka, whiskey or gin)?

| Response | 6 | 8 | 10 | 12 | Total | |
|--------------------------------------|------|------|------|------|-------|--|
| No | 75.2 | 59.4 | 48.8 | 41.6 | 57.1 | |
| Yes | 19.7 | 37.7 | 45.5 | 52.6 | 38.1 | |
| I don't have any brothers or sisters | 5.0 | 2.8 | 5.7 | 5.8 | 4.8 | |
| N of Valid | 218 | 212 | 209 | 173 | 812 | |
| N of Miss | 42 | 27 | 35 | 16 | 120 | |

Table 220: Have any of your brothers or sisters ever: smoked marijuana?

| Response | 6 | 8 | 10 | 12 | Total | | |
|--------------------------------------|------|------|------|------|-------|--|--|
| No | 90.8 | 83.4 | 62.2 | 61.0 | 75.2 | | |
| Yes | 4.1 | 13.7 | 32.1 | 33.1 | 20.0 | | |
| I don't have any brothers or sisters | 5.0 | 2.8 | 5.7 | 5.8 | 4.8 | | |
| N of Valid | 218 | 211 | 209 | 172 | 810 | | |
| N of Miss | 42 | 28 | 35 | 17 | 122 | | |

Table 221: Have any of your brothers or sisters ever: smoked cigarettes?

| Response | 6 | 8 | 10 | 12 | Total | |
|--------------------------------------|------|------|------|------|-------|--|
| No | 79.0 | 68.2 | 54.8 | 54.7 | 64.8 | |
| Yes | 16.0 | 28.9 | 39.4 | 39.5 | 30.4 | |
| I don't have any brothers or sisters | 5.0 | 2.8 | 5.8 | 5.8 | 4.8 | |
| N of Valid | 219 | 211 | 208 | 172 | 810 | |
| N of Miss | 41 | 28 | 36 | 17 | 122 | |

Table 222: Have any of your brothers or sisters ever: taken a handgun to school?

| Response | 6 | 8 | 10 | 12 | Total |
|--------------------------------------|------|------|------|------|-------|
| No | 94.0 | 96.7 | 91.3 | 93.6 | 93.9 |
| Yes | 0.9 | 0.5 | 2.4 | 0.6 | 1.1 |
| I don't have any brothers or sisters | 5.0 | 2.8 | 6.2 | 5.8 | 5.0 |
| N of Valid | 218 | 211 | 208 | 171 | 808 |
| N of Miss | 42 | 28 | 36 | 18 | 124 |

Table 223: Have any of your brothers or sisters ever: been suspended or expelled from school?

| Response | 6 | 8 | 10 | 12 | Total |
|--------------------------------------|------|------|------|------|-------|
| No | 70.8 | 70.3 | 63.2 | 66.3 | 67.8 |
| Yes | 24.1 | 26.9 | 31.4 | 27.9 | 27.5 |
| I don't have any brothers or sisters | 5.1 | 2.8 | 5.4 | 5.8 | 4.7 |
| N of Valid | 216 | 212 | 204 | 172 | 804 |
| N of Miss | 44 | 27 | 40 | 17 | 128 |

Table 224: Have you changed homes in the past year (the last 12 months)?

| Response | 6 | 8 | 10 | 12 | Total | |
|------------|------|------|------|------|-------|--|
| No | 66.4 | 73.0 | 79.2 | 82.2 | 74.8 | |
| Yes | 33.6 | 27.0 | 20.8 | 17.8 | 25.2 | |
| N of Valid | 220 | 215 | 207 | 174 | 816 | |
| N of Miss | 40 | 24 | 37 | 15 | 116 | |

Table 225: How many times have you changed homes since kindergarten?

| Response | 6 | 8 | 10 | 12 | Total | |
|-----------------|------|------|------|------|-------|--|
| Never | 28.8 | 29.9 | 32.5 | 30.5 | 30.4 | |
| 1 or 2 times | 29.3 | 30.8 | 29.7 | 23.0 | 28.4 | |
| 3 or 4 times | 22.1 | 18.5 | 19.6 | 26.4 | 21.4 | |
| 5 or 6 times | 9.0 | 7.6 | 7.7 | 11.5 | 8.8 | |
| 7 or more times | 10.8 | 13.3 | 10.5 | 8.6 | 10.9 | |
| N of Valid | 222 | 211 | 209 | 174 | 816 | |
| N of Miss | 38 | 28 | 35 | 15 | 116 | |

Table 226: Have you changed schools (including changing from elementary to middle and middle to high school) in the past year?

| Response | 6 | 8 | 10 | 12 | Total | |
|------------|------|------|------|------|-------|--|
| No | 45.4 | 44.3 | 45.9 | 82.7 | 53.2 | |
| Yes | 54.6 | 55.7 | 54.1 | 17.3 | 46.8 | |
| N of Valid | 216 | 210 | 207 | 173 | 806 | |
| N of Miss | 44 | 29 | 37 | 16 | 126 | |

Table 227: How many times have you changed schools since kindergarten (including changing from elementary to middle and middle to high school)?

| Response | 6 | 8 | 10 | 12 | Total | | |
|-----------------|------|------|------|------|-------|--|--|
| Never | 31.1 | 24.2 | 27.6 | 26.6 | 27.4 | | |
| 1 or 2 times | 25.5 | 19.8 | 16.7 | 17.3 | 20.0 | | |
| 3 or 4 times | 26.4 | 30.0 | 20.5 | 24.3 | 25.3 | | |
| 5 or 6 times | 13.7 | 16.4 | 24.8 | 22.5 | 19.2 | | |
| 7 or more times | 3.3 | 9.7 | 10.5 | 9.2 | 8.1 | | |
| N of Valid | 212 | 207 | 210 | 173 | 802 | | |
| N of Miss | 48 | 32 | 34 | 16 | 130 | | |

Table 228: Has anyone in your family ever had severe alcohol or drug problems?

| Response | 6 | 8 | 10 | 12 | Total | |
|------------|------|------|------|------|-------|--|
| No | 75.6 | 60.3 | 55.8 | 55.8 | 62.3 | |
| Yes | 24.4 | 39.7 | 44.2 | 44.2 | 37.7 | |
| N of Valid | 217 | 209 | 208 | 172 | 806 | |
| N of Miss | 43 | 30 | 36 | 17 | 126 | |

Table 229: About how many adults (over 21) have you known personally who in the past year have: used marijuana, crack, cocaine, or other drugs?

| Response | 6 | 8 | 10 | 12 | Total | | | |
|------------|------|------|------|------|-------|--|--|--|
| 0 | 79.1 | 71.3 | 51.2 | 53.5 | 64.4 | | | |
| 1 | 12.1 | 11.5 | 17.1 | 12.2 | 13.2 | | | |
| 2 | 4.7 | 6.7 | 7.8 | 12.2 | 7.6 | | | |
| 03/04/13 | 1.9 | 4.3 | 12.2 | 10.5 | 7.0 | | | |
| 5 | 2.3 | 6.2 | 11.7 | 11.6 | 7.7 | | | |
| N of Valid | 215 | 209 | 205 | 172 | 801 | | | |
| N of Miss | 45 | 30 | 39 | 17 | 131 | | | |

Table 230: About how many adults (over 21) have you known personally who in the past year have: sold or dealt drugs?

| Response | 6 | 8 | 10 | 12 | Total |
|------------|------|------|------|------|-------|
| 0 | 89.4 | 83.7 | 71.3 | 70.3 | 79.2 |
| 1 | 5.1 | 9.1 | 9.9 | 11.0 | 8.0 |
| 2 | 3.2 | 1.9 | 5.4 | 9.3 | 4 |
| 03/04/13 | 1.4 | 2.4 | 5.9 | 3.5 | |
| 5 | 0.9 | 2.9 | 7.4 | 5.8 | |
| N of Valid | 216 | 208 | 202 | 172 | |
| N of Miss | 44 | 31 | 42 | 17 | |

Table 231: About how many adults (over 21) have you known personally who in the past year have: done other things that could get them in trouble with the police, like stealing, selling stolen goods, mugging or assaulting others, etc.?

| Response | 6 | 8 | 10 | 12 | Total |
|------------|------|------|------|------|-------|
| 0 | 82.8 | 80.2 | 64.7 | 66.3 | 73.9 |
| 1 | 8.8 | 10.1 | 12.7 | 10.5 | 10.5 |
| 2 | 5.1 | 4.8 | 6.4 | 8.1 | 6.0 |
| 03/04/13 | 1.9 | 2.9 | 4.9 | 6.4 | 3.9 |
| 5 | 1.4 | 1.9 | 11.3 | 8.7 | 5.6 |
| N of Valid | 215 | 207 | 204 | 172 | 79 |
| N of Miss | 45 | 32 | 40 | 17 | 134 |

Table 232: About how many adults (over 21) have you known personally who in the past year have: gotten drunk or high?

| Response | 6 | 8 | 10 | 12 | Total | |
|------------|------|------|------|------|-------|--|
| 0 | 59.6 | 44.9 | 32.8 | 32.0 | 43.0 | |
| 1 | 17.8 | 19.8 | 17.6 | 14.0 | 17.5 | |
| 2 | 9.4 | 10.1 | 8.3 | 12.2 | 9.9 | |
| 03/04/13 | 4.7 | 8.7 | 12.7 | 14.5 | 9.9 | |
| 5 | 8.5 | 16.4 | 28.4 | 27.3 | 19.7 | |
| N of Valid | 213 | 207 | 204 | 172 | 796 | |
| N of Miss | 47 | 32 | 40 | 17 | 136 | |

Table 233: Have you seen or heard information about underage drinking in the past 12 months from the following sources? Radio

| Response | 6 | 8 | 10 | 12 | Total |
|------------|------|------|------|------|-------|
| No 5 | 56.9 | 59.9 | 57.6 | 57.7 | 58.0 |
| Yes 4 | 43.1 | 40.1 | 42.4 | 42.3 | 42.0 |
| N of Valid | 216 | 207 | 205 | 175 | 803 |
| N of Miss | 44 | 32 | 39 | 14 | 129 |

Table 234: Have you seen or heard information about underage drinking in the past 12 months from the following sources? TV.

| Response | 6 | 8 | 10 | 12 | Total | |
|------------|------|------|------|------|-------|--|
| No | 44.2 | 32.2 | 34.0 | 37.4 | 37.0 | |
| Yes | 55.8 | 67.8 | 66.0 | 62.6 | 63.0 | |
| N of Valid | 217 | 205 | 206 | 174 | 802 | |
| N of Miss | 43 | 34 | 38 | 15 | 130 | |

Table 235: Have you seen or heard information about underage drinking in the past 12 months from the following sources? Print. This includes information on underage drinking you may have seen in the newspaper, on a billboard, in pamphlets, on stickers, etc.

| Response | 6 | 8 | 10 | 12 | Total | |
|------------|------|------|------|------|-------|--|
| No | 46.5 | 40.0 | 48.1 | 46.3 | 45.2 | |
| Yes | 53.5 | 60.0 | 51.9 | 53.7 | 54.8 | |
| N of Valid | 217 | 205 | 206 | 175 | 803 | |
| N of Miss | 43 | 34 | 38 | 14 | 129 | |

Table 236: Have you seen or heard information about underage drinking in the past 12 months from the following sources? Website or social media? (Facebook, Myspace, website, etc.)

| Response | 6 | 8 | 10 | 12 | Total | |
|------------|------|------|------|------|-------|--|
| No | 56.1 | 45.8 | 43.6 | 46.0 | 48.1 | |
| Yes | 43.9 | 54.2 | 56.4 | 54.0 | 51.9 | |
| N of Valid | 214 | 203 | 204 | 174 | 795 | |
| N of Miss | 46 | 36 | 40 | 15 | 137 | |

Table 237: The next questions ask about your opinions of the information you saw or heard. If you have seen or heard more than one ad, please think about your favorite ad when answering these questions. The information about underage drinking that I saw or heard was convincing.

| Response | 6 | 8 | 10 | 12 | Total | |
|--|------|------|------|------|-------|--|
| NO! | 27.7 | 10.4 | 16.6 | 19.4 | 18.5 | |
| no | 8.9 | 12.9 | 25.9 | 17.7 | 16.3 | |
| yes | 16.3 | 30.2 | 29.3 | 36.0 | 27.7 | |
| YES! | 17.8 | 24.8 | 17.6 | 12.6 | 18.4 | |
| I have not seen or heard any ads about | 29.2 | 21.8 | 10.7 | 14.3 | 19.1 | |
| underage drinking in the past 12 months. | | | | | | |
| N of Valid | 202 | 202 | 205 | 175 | 784 | |
| N of Miss | 58 | 37 | 39 | 14 | 148 | |

Table 238: The next questions ask about your opinions of the information you saw or heard. If you have seen or heard more than one ad, please think about your favorite ad when answering these questions. The information about underage drinking that I saw or heard grabbed my attention.

| Response | 6 | 8 | 10 | 12 | Total | |
|--|------|------|------|------|-------|--|
| NO! | 22.1 | 10.0 | 14.6 | 16.1 | 15.7 | |
| no | 10.8 | 17.9 | 31.7 | 23.6 | 20.9 | |
| yes | 17.2 | 25.4 | 28.8 | 32.8 | 25.8 | |
| YES! | 21.6 | 25.9 | 13.7 | 12.6 | 18.6 | |
| I have not seen or heard any ads about | 28.4 | 20.9 | 11.2 | 14.9 | 19.0 | |
| underage drinking in the past 12 months. | | | | | | |
| N of Valid | 204 | 201 | 205 | 174 | 784 | |
| N of Miss | 56 | 38 | 39 | 15 | 148 | |

Table 239: The next questions ask about your opinions of the information you saw or heard. If you have seen or heard more than one ad, please think about your favorite ad when answering these questions. The information about underage drinking that I saw or heard said something important to me.

| Response | 6 | 8 | 10 | 12 | Total | |
|--|------|------|------|------|-------|--|
| NO! | 17.4 | 7.5 | 18.0 | 14.9 | 14.5 | |
| no | 6.0 | 22.0 | 30.2 | 29.7 | 21.8 | |
| yes | 20.9 | 22.5 | 24.4 | 28.6 | 23.9 | |
| YES! | 24.9 | 27.0 | 16.6 | 11.4 | 20.2 | |
| I have not seen or heard any ads about | 30.8 | 21.0 | 10.7 | 15.4 | 19.6 | |
| underage drinking in the past 12 months. | | | | | | |
| N of Valid | 201 | 200 | 205 | 175 | 781 | |
| N of Miss | 59 | 39 | 39 | 14 | 151 | |

Table 240: The next questions ask about your opinions of the information you saw or heard. If you have seen or heard more than one ad, please think about your favorite ad when answering these questions. Seeing or hearing this information about underage drinking made me want to stop or decrease my drinking.

| Response | 6 | 8 | 10 | 12 | Total | |
|--|------|------|------|------|-------|--|
| NO! | 21.4 | 8.9 | 20.0 | 22.0 | 18.0 | |
| no | 5.3 | 13.6 | 26.5 | 24.3 | 17.4 | |
| yes | 6.4 | 17.3 | 19.0 | 22.0 | 16.1 | |
| YES! | 21.4 | 27.7 | 16.0 | 13.9 | 19.8 | |
| I have not seen or heard any ads about | 45.5 | 32.5 | 18.5 | 17.9 | 28.6 | |
| underage drinking in the past 12 months. | | | | | | |
| N of Valid | 187 | 191 | 200 | 173 | 751 | |
| N of Miss | 73 | 48 | 44 | 16 | 181 | |

Table 241: How honest were you in filling out this survey?

| Response | 6 | 8 | 10 | 12 | Total |
|--------------------------------------|------|------|------|------|-------|
| I was very honest | 87.9 | 84.3 | 79.6 | 78.0 | 82.7 |
| I was honest pretty much of the time | 11.6 | 13.3 | 14.6 | 15.8 | 13.7 |
| I was honest some of the time | 0.0 | 1.9 | 2.9 | 5.1 | 2.4 |
| I was honest once in a while | 0.5 | 0.5 | 2.9 | 1.1 | 1.2 |
| I was not honest at all | 0.0 | 0.0 | 0.0 | 0.0 | 0. |
| N of Valid | 215 | 210 | 206 | 177 | 8 |
| N of Miss | 45 | 29 | 38 | 12 | |