

2010 APNA

Arkansas Prevention Needs Assessment Student Survey

Clark County Tables

Arkansas Department of Human Services
Division of Behavioral Sciences
Office of Alcohol and Drug Abuse Prevention

Contents

1	INTRODUCTION	11
2	PERCENTAGE TABLES	16

List of Tables

1	Sex	17
2	Age	17
3	Are you Hispanic or Latino?	17
4	What is your race? Black or African American	18
5	What is your race? Asian	18
6	What is your race? American Indian	18
7	What is your race? Alaska Native	18
8	What is your race? White	19
9	What is your race? Native Hawaiian or Other Pacific Islander	19
10	What is your race? Other	19
11	What is the highest level of schooling completed by your mother or	
	father?	20
12	Think of where you live most of the time. Which of the following	
	people live there with you? Mother	20
13	Think of where you live most of the time. Which of the following	
	people live there with you? Stepmother	20
14	Think of where you live most of the time. Which of the following	
	people live there with you? Foster Mother	21
15	Think of where you live most of the time. Which of the following	
	people live there with you? Grandmother	21
16	Think of where you live most of the time. Which of the following	0.1
	people live there with you? Aunt	21
17	Think of where you live most of the time. Which of the following	01
10	people live there with you? Father	21
18	Think of where you live most of the time. Which of the following	00
10	people live there with you? Stepfather	22
19	Think of where you live most of the time. Which of the following	22
20	people live there with you? Foster Father	22
20	people live there with you? Grandfather	22
21	Think of where you live most of the time. Which of the following	22
21	people live there with you? Uncle	22
22	Think of where you live most of the time. Which of the following	22
22	people live there with you? Other Adults	23
23	Think of where you live most of the time. Which of the following	23
25	people live there with you? Brother(s)	23
24	Think of where you live most of the time. Which of the following	25
- '	people live there with you? Stepbrother(s)	23
25	Think of where you live most of the time. Which of the following	_5
	people live there with you? Sister(s)	23
26	Think of where you live most of the time. Which of the following	
	people live there with you? Stepsister(s)	24
	(-)	

27	Think of where you live most of the time. Which of the following		52	What are the chances you would be seen as cool if you: regularly	
	people live there with you? Other Children	24		volunteered to do community service?	32
28	In my school, students have lots of chances to help decide things		53	Think of your four best friends (the friends you feel closest to). In	
	like class activities and rules.	24		the past year (12 months), how many of your best friends have:	
29	Teachers ask me to work on special classroom projects	24		participated in clubs, organizations or activities at school?	32
30	My teacher(s) notices when I am doing a good job and lets me know		54	Think of your four best friends (the friends you feel closest to). In	
	about it.	25		the past year (12 months), how many of your best friends have:	
31	There are lots of chances for students in my school to get involved			smoked cigarettes?	33
	in sports, clubs, and other school activities outside of class	25	55	Think of your four best friends (the friends you feel closest to). In	
32	There are lots of chances for students in my school to talk with a			the past year (12 months), how many of your best friends have:	
	teacher one-on-one	25		tried beer, wine or hard liquor (for example, vodka, whiskey, or gin)	
33	I feel safe at my school	26		when their parents didn't know about it?	33
34	The school lets my parents know when I have done something well.	26	56	Think of your four best friends (the friends you feel closest to). In	
35	My teachers praise me when I work hard in school	26		the past year (12 months), how many of your best friends have:	
36	Are your school grades better than the grades of most students in			made a commitment to stay drug-free?	33
	your class?	27	57	Think of your four best friends (the friends you feel closest to). In	
37	I have lots of chances to be part of class discussions or activities	27		the past year (12 months), how many of your best friends have:	
38	Now thinking back over the past year in school, how often did you:			used marijuana?	34
	enjoy being in school?	27	58	Think of your four best friends (the friends you feel closest to). In	
39	Now thinking back over the past year in school, how often did you:			the past year (12 months), how many of your best friends have:	
	hate being in school?	28		tried to do well in school?	34
40	Now thinking back over the past year in school, how often did you:		59	Think of your four best friends (the friends you feel closest to). In	
	try to do your best work in school?	28		the past year (12 months), how many of your best friends have:	
41	How often do you feel that the school work you are assigned is			used LSD, cocaine, amphetamines, or other illegal drugs?	34
	meaningful and important?	28	60	Think of your four best friends (the friends you feel closest to). In	
42	Putting them all together, what were your grades like last year?	29		the past year (12 months), how many of your best friends have:	
43	How important do you think the things you are learning in school			been suspended from school?	35
	are going to be for your later life?	29	61	Think of your four best friends (the friends you feel closest to). In	
44	How interesting are most of your courses to you?	29		the past year (12 months), how many of your best friends have:	
45	During the LAST FOUR WEEKS how many whole days of school			liked school?	35
	and the second s	30	62	Think of your four best friends (the friends you feel closest to). In	
46	What are the chances you would be seen as cool if you: smoked			the past year (12 months), how many of your best friends have:	
	8	30		carried a handgun?	35
47	What are the chances you would be seen as cool if you: worked hard		63	Think of your four best friends (the friends you feel closest to). In	
	at school?	30		the past year (12 months), how many of your best friends have: sold	
48	What are the chances you would be seen as cool if you: began			illegal drugs?	36
	drinking alcoholic beverages regularly, that is, at least once or twice		64	Think of your four best friends (the friends you feel closest to). In	
	a month?	31		the past year (12 months), how many of your best friends have:	
49	What are the chances you would be seen as cool if you: defended			regularly attended religious services?	36
	someone who was being verbally abused at school?	31	65	Think of your four best friends (the friends you feel closest to). In	
50	What are the chances you would be seen as cool if you: smoked			the past year (12 months), how many of your best friends have:	
	3	31		stolen or tried to steal a motor vehicle such as a car or motorcycle?	36
51	What are the chances you would be seen as cool if you: carried a		66	Think of your four best friends (the friends you feel closest to). In	
	handgun?	32		the past year (12 months), how many of your best friends have:	~ =
				been arrested?	37

67	Think of your four best friends (the friends you feel closest to). In the past year (12 months), how many of your best friends have:	
	dropped out of school?	37
68	Think of your four best friends (the friends you feel closest to). In	
	the past year (12 months), how many of your best friends have:	
	been members of a gang?	37
69	How old were you when you first: smoked marijuana?	38
70	How old were you when you first: smoked a cigarette, even just a	
	puff?	38
71	How old were you when you first: had more than a sip or two of	
	beer, wine or hard liquor (for example, vodka, whiskey, or gin)?	39
72	How old were you when you first: began drinking alcoholic beverages	
	regularly, that is, at least once or twice a month?	39
73	How old were you when you first: used phenoxydine (pox, px, breeze)?	40
74	How old were you when you first: got suspended from school?	40
75	How old were you when you first: got arrested?	41
76	How old were you when you first: carried a handgun?	41
77	How old were you when you first: attacked someone with the idea	
	of seriously hurting them?	42
78	How old were you when you first: belonged to a gang?	42
79	How wrong do you think it is for someone your age to: take a	
	handgun to school?	43
80	How wrong do you think it is for someone your age to: steal anything	
	worth more than \$5?	43
81	How wrong do you think it is for someone your age to: pick a fight	
00	with someone?	43
82	How wrong do you think it is for someone your age to: attack	
00	someone with the idea of seriously hurting them?	44
83	How wrong do you think it is for someone your age to: stay away	4.4
0.4	from school all day when their parents think they are at school?	44
84	How wrong do you think it is for someone your age to: drink beer,	4.4
O.E.	wine or hard liquor (for example, vodka, whiskey, or gin) regularly? .	44
85	How wrong do you think it is for someone your age to: smoke	45
86	cigarettes?	45
00	marijuana?	45
87	How wrong do you think it is for someone your age to: use LSD,	43
01	cocaine, amphetamines or another illegal drug?	45
88	At school during the past 12 months, did you receive help from the	73
00	resource teacher, speech therapist or other special education teacher?	46
89	How many times in the past year (12 months) have you: been	70
J	suspended from school?	46
90	How many times in the past year (12 months) have you: carried a	10
	handgun?	46
		-

91	How many times in the past year (12 months) have you: sold illegal drugs?	47
92	How many times in the past year (12 months) have you: stolen or tried to steal a motor vehicle such as a car or motorcycle?	47
93	How many times in the past year (12 months) have you: participated	
94	in clubs, organizations or activities at school?	48 48
95	How many times in the past year (12 months) have you: done extra	
06	work on your own for school?	49
96	How many times in the past year (12 months) have you: attacked someone with the idea of seriously hurting them?	49
97	How many times in the past year (12 months) have you: been drunk	13
	or high at school?	50
98	How many times in the past year (12 months) have you: volunteered	50
99	to do community service?	50
	handgun to school?	51
100	Are you currently on probation, or assigned a probation officer with	г1
101	Juvenile Court?	51 51
102	If you have ever belonged to a gang, did that gang have a name?	52
103	How many times have you done the following things? done what	
104	feels good no matter what	52
104	thing dangerous because someone dared you to do it.	52
105	How many times have you done the following things? done crazy	
106	things even if they are a little dangerous.	53
106	You're looking at CD's in a music store with a friend. You look up and see her slip a CD under her coat. She smiles and says 'Which	
	one do you want? Go ahead, take it while nobody's around.' There	
	is nobody in sight, no employees and no other customers. What	
107	would you do now?	53
101	the people your age there. You are walking down the street, and	
	some teenager you don't know is walking toward you. He is about	
	your size, and as he is about to pass you, he deliberately bumps into you and you almost lose your balance. What would you say or do? .	53
108	You are at a party at someone's house, and one of your friends offers	33
	you a drink containing alcohol. What would you say or do?	54
109	It's 8:00 on a weeknight and you are about to go over to a friend's	
	home when your mother asks you where you are going. You say 'Oh, just going to go hang out with some friends.' She says, 'No,	
	you'll just get into trouble if you go out. Stay home tonight.' What	
110	would you do now?	54
110	How often do you attend religious services or activities?	54

	I do the opposite of what people tell me, just to get them mad. $\ \ .$.	55	135	Which statement best describes rules about smoking inside your
112	I like to see how much I can get away with	55		home?
113	I ignore rules that get in my way	55	136	Which statement best describes rules about smoking in your family
114	I think sometimes it's okay to cheat at school	56		cars?
115	It is important to think before you act	56	137	During this school year, were you taught in any of your classes about
116	Sometimes I think that life is not worth it	56		the dangers of tobacco use?
117	At times I think I am no good at all	57	138	During the past 12 months, have you participated in any commu-
118	All in all, I am inclined to think that I am a failure	57		nity activities to discourage people your age from using cigarettes,
119	In the past year, have you felt depressed or sad MOST days, even			chewing tobacco, snuff, dip or cigars?
	if you felt okay sometimes?	57	139	On how many occasions have you had alcoholic beverages (beer,
120	It is all right to beat up people if they start the fight	58		wine or hard liquor) to drink in your lifetime - more than just a few
	I think it is okay to take something without asking if you can get			sips?
	away with it	58	140	On how many occasions have you had beer, wine or hard liquor to
122	Sometimes we don't know what we will do as adults, but we may			drink during the past 30 days?
	have an idea. Please answer how true these statements may be for		141	On how many occasions have you used marijuana (grass, pot) or
	you. WHEN I AM AN ADULT I WILL: smoke cigarettes	58		hashish (hash, hash oil) in your lifetime?
123	Sometimes we don't know what we will do as adults, but we may		142	On how many occasions have you used marijuana (grass, pot) or
	have an idea. Please answer how true these statements may be for			hashish (hash, hash oil) during the past 30 days?
	you. WHEN I AM AN ADULT I WILL: drink beer, wine, or liquor.	59	143	On how many occasions have you used LSD or other psychedelics
124	Sometimes we don't know what we will do as adults, but we may			in your lifetime?
	have an idea. Please answer how true these statements may be for		144	On how many occasions have you used LSD or other psychedelics
	you. WHEN I AM AN ADULT I WILL: smoke marijuana	59		during the past 30 days?
125	Sometimes we don't know what we will do as adults, but we may		145	On how many occasions have you used cocaine or crack in your
	have an idea. Please answer how true these statements may be		2.0	lifetime?
	for you. WHEN I AM AN ADULT I WILL: use LSD, cocaine, am-		146	On how many occasions have you used cocaine or crack during the
	phetamines or another illegal drug.	59		past 30 days?
126	How much do you think people risk harming themselves (physically		147	
	or in other ways) if they: smoked one or more packs of cigarettes			of an aerosol spray can, or inhaled other gases or sprays, in order to
	per day?	60		get high in your lifetime?
127	How much do you think people risk harming themselves (physically		148	On how many occasions have you sniffed glue, breathed the contents
	or in other ways) if they: try marijuana once or twice?	60		of an aerosol spray can, or inhaled other gases or sprays, in order to
128	How much do you think people risk harming themselves (physically			get high during the past 30 days?
	or in other ways) if they: smoke marijuana regularly?	60	149	On how many occasions have you used phenoxydine (pox, px,
129	How much do you think people risk harming themselves (physically			breeze) in your lifetime?
_	or in other ways) if they: take one or two drinks of an alcoholic		150	On how many occasions have you used phenoxydine (pox, px,
	beverage (beer, wine, liquor) nearly every day?	61		breeze) during the past 30 days?
130	How much do you think people risk harming themselves (physically		151	On how many occasions have you used sedatives (tranquilizers, such
	or in other ways) if they: have five or more drinks once or twice			as Valium or Xanax, barbiturates, or sleeping pills) without a doctor
		61		telling you to take them, in your lifetime?
131	Have you ever used smokeless tobacco (chew, snuff, plug, dipping	-	152	On how many occasions have you used sedatives (tranquilizers, such
		61		as Valium or Xanax, barbiturates, or sleeping pills) without a doctor
132	How often have you taken smokeless tobacco during the past 30 days?			telling you to take them, during the past 30 days?
133	Have you ever smoked cigarettes?	62	153	
134			100	speed, crank, crystal meth) in your lifetime?
107	There in equality have you shroked eigeneties during the past 50 days:	J_		speed, stating crystal metry in your metimes

154	On how many occasions have you used methamphetamines (meth,	71	170	During the past 30 days, how
155	speed, crank, crystal meth) in the past 30 days?	71	171	other vehicle when you had be
155	On how many occasions have you used stimulants, other than Methamphetamines (such as amphetamines, Ritalin or Dexedrine)		171	If you drank alcohol (not just did you usually get it?
		71	170	
156	without a doctor telling you to take them, in your lifetime? On how many occasions have you used stimulants, other than	71	172	If you drank alcohol (not just a did you usually drink it?
156			172	
	Methamphetamines (such as amphetamines, Ritalin or Dexedrine)	70	173	During the last month, about
157	without a doctor telling you to take them, during the past 30 days?	72	174	the equivalent, did you smoke
157	On how many occasions have you used heroin or other opiates in	72	174	How wrong would most adults it is for kids your age: to use n
150	your lifetime?	12	175	
158	On how many occasions have you used heroin or other opiates during	72	1/3	How wrong would most adults
150	the past 30 days?	73	176	it is for kids your age: to drink
159	On how many occasions have you used MDMA ('X', 'E', or ecstasy)	72	170	How wrong would most adults
160	in your lifetime?	73	177	it is for kids your age: to smok
160	On how many occasions have you used MDMA ('X', 'E', or ecstasy)	72	177	How much do each of the follow
1.61	during the past 30 days?	73	170	borhood? crime and/or drug so
161	On how many occasions have you taken prescription drugs (such as		178	How much do each of the follow
	Valium, Xanax, Ritalin, Adderall, OxyContin, Darvocet, or sleeping		170	borhood? fights
	pills) on your own-that is, without a doctor telling you to take them	7.4	179	How much do each of the follow
1.00	in your lifetime?	74	100	borhood? lots of empty or aba
162	On how many occasions have you taken prescription drugs (such as		180	How much do each of the follow
	Valium, Xanax, Ritalin, Adderall, OxyContin, Darvocet, or sleeping			borhood? lots of graffiti
	pills) on your own-that is, without a doctor telling you to take them			If I had to move, I would miss
	during the past 30 days?	74	182	My neighbors notice when I an
163	On how many occasions have you taken non-prescription medicines			about it.
	such as diet pills (for example, Dietac, Dexatrim or Prolamine),		1	l like my neighborhood.
	stay-awake pills (for example No-Doz, Vivarin, or Wake), or cough		184	There are lots of adults in my
	or cold medicines (robos, DXM, etc.) to get high in your lifetime?	75		something important
164	On how many occasions have you taken non-prescription medicines		1	I'd like to get out of my neight
	such as diet pills (for example, Dietac, Dexatrim or Prolamine),		186	There are people in my neighb
	stay-awake pills (for example No-Doz, Vivarin, or Wake), or cough			do something well
	or cold medicines (robos, DXM, etc.) to get high during the past		187	There are people in my neighb
	30 days?	75		best
165	On how many occasions have you been drunk or very high from		1	I feel safe in my neighborhood.
	drinking alcoholic beverages during the past 30 days?	76	189	Which of the following activities
166	On how many occasions have you drunk flavored alcoholic bev-			your community? sports teams
	erages, sometimes called 'alcopops' (like Mike's Hard Lemonade,		190	Which of the following activities
	Smirnoff Ice, Bacardi Breezers, etc.) in your lifetime?	76		your community? scouting? .
167	On how many occasions have you drunk flavored alcoholic bev-		191	Which of the following activities
	erages, sometimes called 'alcopops' (like Mike's Hard Lemonade,			your community? boys and gir
	Smirnoff Ice, Bacardi Breezers, etc.) during the past 30 days?	77	192	Which of the following activities
168	Think back over the last two weeks. How many times have you had			your community? 4-H clubs?
	five or more alcoholic drinks in a row?	77	193	Which of the following activities
169	During the past 30 days, how many times did you ride in a car or			your community? service clubs
	other vehicle driven by someone who had been drinking alcohol?	77		

170	During the past 30 days, how many times did you drive a car or other vehicle when you had been drinking alcohol?	78
171	If you drank alcohol (not just a sip or taste) in the past year, how	70
172	did you usually get it?	78
112	did you usually drink it?	79
173	During the last month, about how many marijuana cigarettes, or	, ,
	the equivalent, did you smoke a day, on the average?	79
174	How wrong would most adults (over 21) in your neighborhood think	
	it is for kids your age: to use marijuana?	80
175	How wrong would most adults (over 21) in your neighborhood think	
4-0	it is for kids your age: to drink alcohol?	80
176	How wrong would most adults (over 21) in your neighborhood think	0.0
177	it is for kids your age: to smoke cigarettes?	80
111	How much do each of the following statements describe your neighborhood? crime and/or drug selling	81
178	How much do each of the following statements describe your neigh-	01
110	borhood? fights	81
179	How much do each of the following statements describe your neigh-	
	borhood? lots of empty or abandoned buildings	81
180	How much do each of the following statements describe your neigh-	
	borhood? lots of graffiti	82
181	If I had to move, I would miss the neighborhood I now live in.	82
182	My neighbors notice when I am doing a good job and let me know	0.7
183	about it	82 83
184	There are lots of adults in my neighborhood I could talk to about	0.
10.	something important.	83
185	I'd like to get out of my neighborhood	83
186	There are people in my neighborhood who are proud of me when I	
	do something well	84
187	There are people in my neighborhood who encourage me to do my	
100	best.	
188	I feel safe in my neighborhood.	84
189	Which of the following activities for people your age are available in your community? sports teams?	85
190	Which of the following activities for people your age are available in	0.
	your community? scouting?	85
191	Which of the following activities for people your age are available in	
	your community? boys and girls clubs?	85
192	Which of the following activities for people your age are available in	
	your community? 4-H clubs?	85
193	Which of the following activities for people your age are available in	0.0
	your community? service clubs?	86

194	If a kid smoked marijuana in your neighborhood would he or she be caught by the police?	86
195	If a kid drank some beer, wine or hard liquor (for example, vodka,	00
	whiskey, or gin) in your neighborhood would he or she be caught by the police?	86
196	If a kid carried a handgun in your neighborhood would he or she be	00
197	caught by the police?	87
191	to get some?	87
198	If you wanted to get some beer, wine or hard liquor (for example,	07
199	vodka, whiskey, or gin), how easy would it be for you to get some? . If you wanted to get a drug like cocaine, LSD, or amphetamines,	87
	how easy would it be for you to get some?	88
200	If you wanted to get a handgun, how easy would it be for you to get one?	88
201	If you wanted to get some marijuana, how easy would it be for you	
202	to get some?	88
202	prevention programs or seen any alcohol prevention messages in	
	your school or community? Yes, a school-based program focused on preventing underage drinking and/or drinking and driving	89
203	During the past 12 months, have you participated in any alcohol	09
	prevention programs or seen any alcohol prevention messages in your school or community? Yes, a community-based program focused	
	on preventing underage drinking and/or drinking and driving (for	
	example, through your church or temple or through youth groups like Boys and Girls Club or 4-H)	89
204	During the past 12 months, have you participated in any alcohol	09
	prevention programs or seen any alcohol prevention messages in your	
	school or community? Yes, a media campaign addressing underage drinking and/or drinking and driving (for example, newspaper ads,	
205	posters, pamphlets, radio, TV)	89
205	During the past 12 months, have you participated in any alcohol prevention programs or seen any alcohol prevention messages in	
006	your school or community? No	89
206	How wrong do your parents feel it would be for YOU to: drink beer, wine or hard liquor (for example, vodka, whiskey or gin) regularly?	90
207	How wrong do your parents feel it would be for YOU to: smoke	
208	cigarettes?	90
	marijuana?	90
209	How wrong do your parents feel it would be for YOU to: steal something worth more than \$5?	91
	Something Worth more than \$5.	71

210	How wrong do your parents feel it would be for YOU to: draw graffiti, write things, or draw pictures on buildings or other property	
	(without the owner's permission)?	91
211	How wrong do your parents feel it would be for YOU to: pick a	
	fight with someone?	91
212	During the past 12 months, have you talked with at least one of your parents about the dangers of underage drinking and/or drinking	
	and driving? By parents, we mean either your biological parents,	
	adoptive parents, stepparents, or adult guardians - whether or not	92
212	they live with you.	92
213	Have any of your brothers or sisters ever: drunk beer, wine or hard	00
214	liquor (for example, vodka, whiskey or gin)?	92
214	Have any of your brothers or sisters ever: smoked marijuana?	92
215	Have any of your brothers or sisters ever: smoked cigarettes?	92
216	Have any of your brothers or sisters ever: taken a handgun to school?	93
217	Have any of your brothers or sisters ever: been suspended or expelled	00
010	from school?	93
218	The rules in my family are clear.	93
219	People in my family often insult or yell at each other	94
220	When I am not at home, one of my parents knows where I am and	0.4
001	who I am with.	94
221	We argue about the same things in my family over and over	94
222	If you drank some beer or wine or liquor (for example, vodka,	
	whiskey, or gin) without your parents' permission, would you be	0.5
202	caught by your parents?	95
223	My family has clear rules about alcohol and drug use	95
224	If you carried a handgun without your parents' permission, would	95
225	you be caught by your parents?	95 96
225	If you skipped school would you be caught by your parents?	96
226	Do you feel very close to your mother?	96
227	Do you share your thoughts and feelings with your mother? My parents ask me what I think before most family decisions affect-	90
228	ing me are made.	97
229	Do you share your thoughts and feelings with your father?	97
230	Do you enjoy spending time with your mother?	97
231	Do you enjoy spending time with your father?	98
232	If I had a personal problem, I could ask my mom or dad for help	98 98
233	Do you feel very close to your father?	98
234	My parents give me lots of chances to do fun things with them.	99
235	My parents ask if I've gotten my homework done	99
236	People in my family have serious arguments	99
237	Would your parents know if you did not come home on time?	
238	It is important to be honest with your parents, even if they become	100
230	upset or you get punished.	100
	upset or you get pullished.	TOO

239	My parents notice when I am doing a good job and let me know about it.	100
240	How often do your parents tell you they're proud of you for something you've done?	
241	How many brothers and sisters, including stepbrothers and stepsis-	101
211	ters, do you have that are younger than you?	101
242	How many brothers and sisters, including stepbrothers and stepsis-	
	ters, do you have that are older than you?	
243	Have you changed homes in the past year (the last 12 months)?	
244	How many times have you changed homes since kindergarten?	102
245	Have you changed schools (including changing from elementary to	
	middle and middle to high school) in the past year?	102
246	How many times have you changed schools since kindergarten (including changing from elementary to middle and middle to high	
	school)?	103
247	Has anyone in your family ever had severe alcohol or drug problems?	
248	About how many adults (over 21) have you known personally who	100
240	in the past year have: used marijuana, crack, cocaine, or other drugs?	103
249	About how many adults (over 21) have you known personally who	105
249	in the past year have: sold or dealt drugs?	104
250	About how many adults (over 21) have you known personally who	104
230	in the past year have: done other things that could get them in	
	trouble with the police, like stealing, selling stolen goods, mugging	
		104
051	or assaulting others, etc.?	104
251	About how many adults (over 21) have you known personally who	
	in the past year have: gotten drunk or high?	104
252	Have you seen or heard information about underage drinking in the	
	past 12 months from the following sources? Radio	105
253	Have you seen or heard information about underage drinking in the	
	past 12 months from the following sources? TV.	105
254	Have you seen or heard information about underage drinking in the	
	past 12 months from the following sources? Print. This includes	
	information on underage drinking you may have seen in the news-	
	paper, on a billboard, in pamphlets, on stickers, etc.	105
255	Have you seen or heard information about underage drinking in the	
	past 12 months from the following sources? Website or social me-	
	dia? (Facebook, Myspace, website, etc.)	105
256	The next questions ask about your opinions of the information you	
	saw or heard. If you have seen or heard more than one ad, please	
	think about your favorite ad when answering these questions. The	
	information about underage drinking that I saw or heard was con-	
	vincing	106
	vincing.	100

257	saw or heard. If you have seen or heard more than one ad, please	
	think about your favorite ad when answering these questions. The	
	information about underage drinking that I saw or heard grabbed	
	my attention.	. 106
258	The next questions ask about your opinions of the information you	
	saw or heard. If you have seen or heard more than one ad, please	
	think about your favorite ad when answering these questions. The	
	information about underage drinking that I saw or heard said some-	
	thing important to me	. 106
259	The next questions ask about your opinions of the information you	
	saw or heard. If you have seen or heard more than one ad, please	
	think about your favorite ad when answering these questions. Seeing	
	or hearing this information about underage drinking made me want	
	to stop or decrease my drinking.	107
260	How honest were you in filling out this survey?	
∠UU	now nonest were you in mility out this survey!	. ти

List of Figures

1	Grade Chart														12
2	Gender Chart														13
3	Age Chart														14
4	Ethnic Origin Chart														15

1 INTRODUCTION

This report was generated from data collected on the 2010 Arkansas Prevention Needs Assessment Student Survey. This report contains basic frequency tables of all data collected and graphs on the selected demographic variables of grade, gender, age and ethnic origin. The graph on ethnic origin is represented as a bar chart rather than as a pie chart. This is because students were allowed to mark more than one response for ethnic origin as opposed to being allowed to mark only one response. The bars represent the percent of students who marked each of the ethnic categories.

Questions regarding the information found in this report can be directed to:

Pride Surveys 160 Vanderbilt Court Bowling Green, KY 42103 1-800-279-6361 www.pridesurveys.com

Grade Chart

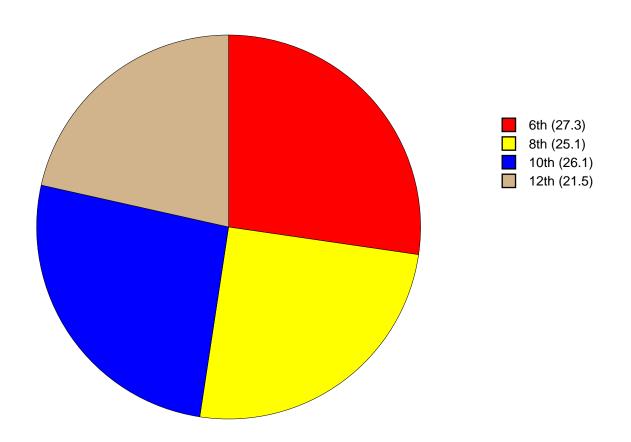


Figure 1: Grade Chart

Gender Chart



Figure 2: Gender Chart

Age Chart

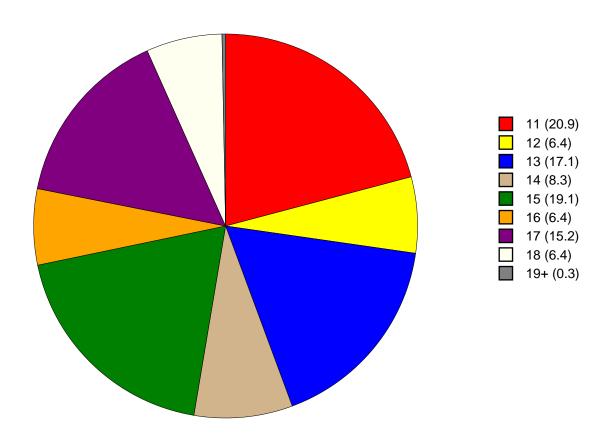


Figure 3: Age Chart

Ethnic Origin Chart

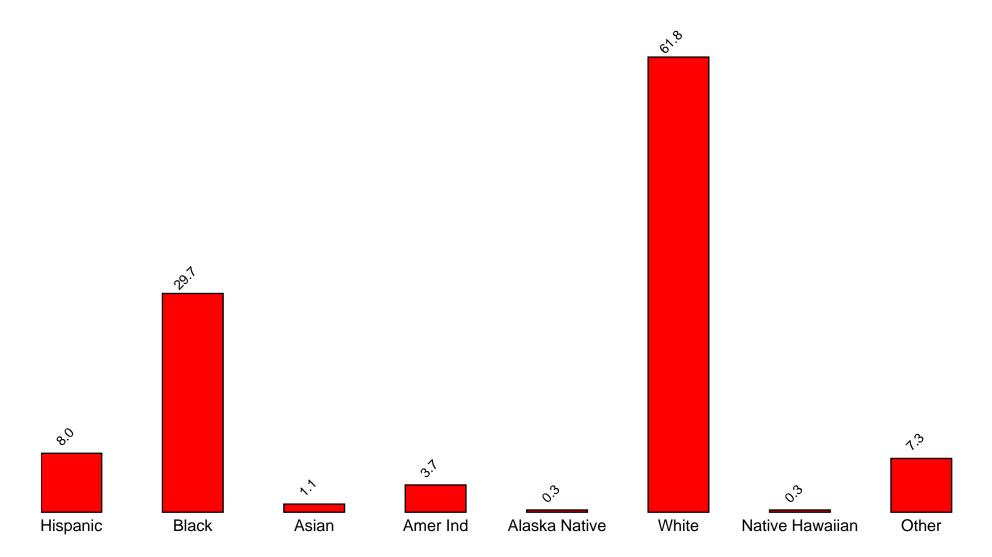


Figure 4: Ethnic Origin Chart

2 PERCENTAGE TABLES

The following tables contain frequency distribution detailing how your students responded to each question on the survey. The tables appear in the same order as the questions on the survey. The tables include breakdowns by grade level as well as overall percentages. The *N* of *Valid* row is a frequency count of the number of valid responses to each question for each grade and overall. The *N* of *Miss* row is a frequency count of the number of invalid(marked more than one response) or missing (i.e. did not respond) responses to each question for each grade and overall.

For the questions that allowed more than one response (i.e. race, live with, etc.) each response becomes a separate table. If a student did not mark the response, that was counted as a NO response, and if they did mark the response, that was counted as a YES response. Since a non response is a valid response for these questions, the *N of Miss* will always be zero for these questions.

Table 1: Sex

Response	6	8	10	12	Total	
Male	42.4	46.5	43.6	49.2	45.2	
Female	57.6	53.5	56.4	50.8	54.8	
N of Valid	170	157	163	132	622	
N of Miss	2	1	1	3	7	

Table 2: Age

Response	6	8	10	12	Total	
10 or younger	0.0	0.0	0.0	0.0	0.0	
11	76.2	0.0	0.0	0.0	20.9	
12	23.3	0.0	0.0	0.0	6.4	
13	0.6	67.5	0.0	0.0	17.1	
14	0.0	31.2	1.8	0.0	8.3	
15	0.0	1.3	72.4	0.0	19.1	
16	0.0	0.0	24.5	0.0	6.4	
17	0.0	0.0	1.2	68.9	15.2	
18	0.0	0.0	0.0	29.6	6.4	
19 or older	0.0	0.0	0.0	1.5	0.3	
N of Valid	172	157	163	135	627	
N of Miss	0	1	1	0	2	

Table 3: Are you Hispanic or Latino?

Response	6	8	10	12	Total	
No	91.5	91.6	89.6	96.2	92.0	
Yes	8.5	8.4	10.4	3.8	8.0	
N of Valid	165	154	163	132	614	
N of Miss	7	4	1	3	15	

Table 4: What is your race? Black or African American

Response	6	8	10	12	Total	
No	69.8	67.7	71.3	72.6	70.3	
Yes	30.2	32.3	28.7	27.4	29.7	
N of Valid	172	158	164	135	629	
N of Miss	0	0	0	0	0	

Table 5: What is your race? Asian

Response	6	8	10	12	Total	
No	100.0	98.7	98.8	97.8	98.9	
Yes	0.0	1.3	1.2	2.2	1.1	
N of Valid	172	158	164	135	629	
N of Miss	0	0	0	0	0	

Table 6: What is your race? American Indian

Response	6	8	10	12	Total
No	94.2	96.2	97.6	97.8	96.3
Yes	5.8	3.8	2.4	2.2	3.7
N of Valid	172	158	164	135	629
N of Miss	0	0	0	0	0

Table 7: What is your race? Alaska Native

Response	6	8	10	12	Total
No	99.4	100.0	100.0	99.3	99.7
Yes	0.6	0.0	0.0	0.7	0.3
N of Valid	172	158	164	135	629
N of Miss	0	0	0	0	0

Table 8: What is your race? White

Response	6	8	10	12	Total	
No	40.1	40.5	38.4	32.6	38.2	
Yes	59.9	59.5	61.6	67.4	61.8	
N of Valid	172	158	164	135	629	
N of Miss	0	0	0	0	0	

Table 9: What is your race? Native Hawaiian or Other Pacific Islander

Response	6	8	10	12	Total	
No	100.0	100.0	98.8	100.0	99.7	
Yes	0.0	0.0	1.2	0.0	0.3	
N of Valid	172	158	164	135	629	
N of Miss	0	0	0	0	0	

Table 10: What is your race? Other

Response	6	8	10	12	Total
No	91.9	92.4	92.1	94.8	92.7
Yes	8.1	7.6	7.9	5.2	7.3
N of Valid	172	158	164	135	629
N of Miss	0	0	0	0	0

Table 11: What is the highest level of schooling completed by your mother or father?

Response	6	8	10	12	Total
Completed grade school or less	0.6	3.2	0.6	0.0	1.1
Some high school	3.0	1.9	9.3	8.3	5.5
Completed high school	12.6	16.6	16.8	21.1	16.5
Some college	10.2	13.4	18.6	22.6	15.9
Completed college	23.4	32.5	28.6	29.3	28.3
Graduate or professional school after col-	16.2	13.4	13.7	14.3	14.4
lege					
Don't know	34.1	17.2	11.8	4.5	17.6
Does not apply	0.0	1.9	0.6	0.0	0.6
N of Valid	167	157	161	133	618
N of Miss	4	1	3	2	5

Table 12: Think of where you live most of the time. Which of the following people live there with you? Mother

Response	6	8	10	12	Total	
No	12.2	12.7	12.8	15.6	13.2	
Yes	87.8	87.3	87.2	84.4	86.8	
N of Valid	172	158	164	135	629	
N of Miss	0	0	0	0	0	

Table 13: Think of where you live most of the time. Which of the following people live there with you? Stepmother

Response	6	8	10	12	Total	
No	96.5	95.6	92.7	94.8	94.9	
Yes	3.5	4.4	7.3	5.2	5.1	
N of Valid	172	158	164	135	629	
N of Miss	0	0	0	0	0	

Table 14: Think of where you live most of the time. Which of the following people live there with you? Foster Mother

Response	6	8	10	12	Total	
No	100.0	99.4	100.0	100.0	99.8	
Yes	0.0	0.6	0.0	0.0	0.2	
N of Valid	172	158	164	135	629	
N of Miss	0	0	0	0	0	

Table 15: Think of where you live most of the time. Which of the following people live there with you? Grandmother

Response	6	8	10	12	Total	
No	90.7	91.1	92.7	91.9	91.6	
Yes	9.3	8.9	7.3	8.1	8.4	
N of Valid	172	158	164	135	629	
N of Miss	0	0	0	0	0	

Table 16: Think of where you live most of the time. Which of the following people live there with you? Aunt

Response	6	8	10	12	Total
No	96.5	97.5	97.0	97.0	97.0
Yes	3.5	2.5	3.0	3.0	3.0
N of Valid	172	158	164	135	629
N of Miss	0	0	0	0	0

Table 17: Think of where you live most of the time. Which of the following people live there with you? Father

Response	6	8	10	12	Total	
No	42.4	39.9	51.8	39.3	43.6	
Yes	57.6	60.1	48.2	60.7	56.4	
N of Valid	172	158	164	135	629	
N of Miss	0	0	0	0	0	

Table 18: Think of where you live most of the time. Which of the following people live there with you? Stepfather

Response	6	8	10	12	Total	
No	86.6	88.0	85.4	86.7	86.6	
Yes	13.4	12.0	14.6	13.3	13.4	
N of Valid	172	158	164	135	629	
N of Miss	0	0	0	0	0	

Table 19: Think of where you live most of the time. Which of the following people live there with you? Foster Father

Response	6	8	10	12	Total	
No	100.0	99.4	100.0	100.0	99.8	
Yes	0.0	0.6	0.0	0.0	0.2	
N of Valid	172	158	164	135	629	
N of Miss	0	0	0	0	0	

Table 20: Think of where you live most of the time. Which of the following people live there with you? Grandfather

Response	6	8	10	12	Total
No	95.3	96.8	97.6	98.5	97.0
Yes	4.7	3.2	2.4	1.5	3.0
N of Valid	172	158	164	135	629
N of Miss	0	0	0	0	0

Table 21: Think of where you live most of the time. Which of the following people live there with you? Uncle

Response	6	8	10	12	Total	
No	96.5	96.2	96.3	97.8	96.7	
Yes	3.5	3.8	3.7	2.2	3.3	
N of Valid	172	158	164	135	629	
N of Miss	0	0	0	0	0	

Table 22: Think of where you live most of the time. Which of the following people live there with you? Other Adults

Response	6	8	10	12	Total	
No	98.3	99.4	97.6	98.5	98.4	
Yes	1.7	0.6	2.4	1.5	1.6	
N of Valid	172	158	164	135	629	
N of Miss	0	0	0	0	0	

Table 23: Think of where you live most of the time. Which of the following people live there with you? Brother(s)

Response	6	8	10	12	Total	
No	55.2	57.0	59.1	57.8	57.2	
Yes	44.8	43.0	40.9	42.2	42.8	
N of Valid	172	158	164	135	629	
N of Miss	0	0	0	0	0	

Table 24: Think of where you live most of the time. Which of the following people live there with you? Stepbrother(s)

Response	6	8	10	12	Total
No	95.9	97.5	95.7	95.6	96.2
Yes	4.1	2.5	4.3	4.4	3.8
N of Valid	172	158	164	135	629
N of Miss	0	0	0	0	0

Table 25: Think of where you live most of the time. Which of the following people live there with you? Sister(s)

Response	6	8	10	12	Total	
No	57.6	64.6	59.1	64.4	61.2	
Yes	42.4	35.4	40.9	35.6	38.8	
N of Valid	172	158	164	135	629	
N of Miss	0	0	0	0	0	

Table 26: Think of where you live most of the time. Which of the following people live there with you? Stepsister(s)

Response	6	8	10	12	Total	
No	97.7	97.5	97.0	97.0	97.3	
Yes	2.3	2.5	3.0	3.0	2.7	
N of Valid	172	158	164	135	629	
N of Miss	0	0	0	0	0	

Table 27: Think of where you live most of the time. Which of the following people live there with you? Other Children

Response	6	8	10	12	Total	
No	98.8	96.8	96.3	97.0	97.3	
Yes	1.2	3.2	3.7	3.0	2.7	
N of Valid	172	158	164	135	629	
N of Miss	0	0	0	0	0	

Table 28: In my school, students have lots of chances to help decide things like class activities and rules.

Response	6	8	10	12	Total
NO! 26	6.5	21.3	14.8	23.0	21.4
no 37	7.3	40.0	47.5	43.7	42.1
yes 28	8.3	29.7	35.8	28.1	30.6
YES! 7	7.8	9.0	1.9	5.2	6.0
N of Valid	.66	155	162	135	618
N of Miss	6	3	2	0	11

Table 29: Teachers ask me to work on special classroom projects.

Response	6	8	10	12	Total	
NO!	15.8	7.1	8.1	11.9	10.7	
no	43.0	37.2	49.1	45.9	43.8	
yes	33.9	46.2	37.9	38.5	39.1	
YES!	7.3	9.6	5.0	3.7	6.5	
N of Valid	165	156	161	135	617	
N of Miss	7	2	3	0	12	

Table 30: My teacher(s) notices when I am doing a good job and lets me know about it.

Response	6	8	10	12	Total	
NO!	4.7	6.4	5.6	9.8	6.5	
no	16.6	9.0	16.1	14.3	14.1	
yes	42.6	46.8	60.9	63.2	52.8	
YES!	36.1	37.8	17.4	12.8	26.7	
N of Valid	169	156	161	133	619	
N of Miss	3	2	2	2	9	

Table 31: There are lots of chances for students in my school to get involved in sports, clubs, and other school activities outside of class.

Response	6	8	10	12	Total
NO!	2.4	5.1	1.9	2.2	2.9
no	10.7	3.2	5.6	5.2	6.3
yes	36.9	29.5	42.0	36.3	36.2
YES!	50.0	62.2	50.6	56.3	54.6
N of Valid	168	156	162	135	621
N of Miss	3	2	2	0	7

Table 32: There are lots of chances for students in my school to talk with a teacher one-on-one.

Response	6	8	10	12	Total	
NO!	2.4	4.5	6.3	7.4	5.0	
no	14.5	13.5	25.6	21.5	18.7	
yes	50.3	51.3	47.5	50.4	49.8	
YES!	32.7	30.8	20.6	20.7	26.5	
N of Valid	165	156	160	135	616	
N of Miss	7	2	4	0	13	

Table 33: I feel safe at my school.

Response	6	8	10	12	Total	
NO!	3.0	8.4	7.4	8.9	6.8	
no	7.1	8.4	14.8	10.4	10.2	
yes	42.0	54.5	57.4	58.5	52.7	
YES!	47.9	28.6	20.4	22.2	30.3	
N of Valid	169	154	162	135	620	
N of Miss	3	4	2	0	9	

Table 34: The school lets my parents know when I have done something well.

Response	6	8	10	12	Total
NO! 1	3.1	15.5	19.1	26.3	18.1
no 3	31.5	34.8	48.1	50.4	40.8
yes 3	32.7	38.1	27.2	17.3	29.3
YES! 2	22.6	11.6	5.6	6.0	11.8
N of Valid	168	155	162	133	618
N of Miss	4	3	2	1	10

Table 35: My teachers praise me when I work hard in school.

Response	6	8	10	12	Total	
NO!	16.6	11.0	11.8	13.4	13.3	
no	32.0	28.6	34.8	34.3	32.4	
yes	36.1	48.1	46.6	43.3	43.4	
YES!	15.4	12.3	6.8	9.0	11.0	
N of Valid	169	154	161	134	618	
N of Miss	3	4	3	1	11	

Table 36: Are your school grades better than the grades of most students in your class?

Response	6	8	10	12	Total
NO!	4.9	3.2	7.4	3.0	4.7
no	34.1	20.8	25.9	17.2	24.9
yes	37.8	51.9	52.5	63.4	50.8
YES!	23.2	24.0	14.2	16.4	19.5
N of Valid	164	154	162	134	614
N of Miss	8	4	2	1	15

Table 37: I have lots of chances to be part of class discussions or activities.

Response	6	8	10	12	Total	
NO!	5.4	5.2	1.2	3.0	3.7	
no	13.3	9.7	14.3	14.8	13.0	
yes	47.0	48.1	63.4	59.3	54.2	
YES!	34.3	37.0	21.1	23.0	29.1	
N of Valid	166	154	161	135	616	
N of Miss	6	4	3	0	13	

Table 38: Now thinking back over the past year in school, how often did you: enjoy being in school?

Response	6	8	10	12	Total	
Never	6.4	7.6	9.9	9.6	8.3	
Seldom	5.3	11.5	10.5	17.8	10.9	
Sometimes	37.4	33.1	46.3	42.2	39.7	
Often	24.0	26.8	27.2	23.0	25.3	
Almost always	26.9	21.0	6.2	7.4	15.8	
N of Valid	171	157	162	135	625	
N of Miss	1	1	2	0	4	

Table 39: Now thinking back over the past year in school, how often did you: hate being in school?

Response	6	8	10	12	Total	
Never	19.3	10.3	5.6	4.4	10.2	
Seldom	25.9	25.6	17.4	24.4	23.3	
Sometimes	35.5	39.7	44.7	32.6	38.3	
Often	9.6	19.2	24.2	25.2	19.3	
Almost always	9.6	5.1	8.1	13.3	8.9	
N of Valid	166	156	161	135	618	
N of Miss	5	2	3	0	10	

Table 40: Now thinking back over the past year in school, how often did you: try to do your best work in school?

Response	6	8	10	12	Total
Never	0.0	1.9	0.0	0.0	0.5
Seldom	0.0	1.3	4.3	2.2	1.9
Sometimes	3.7	7.7	16.0	19.3	11.4
Often	12.8	27.1	38.9	39.3	29.1
Almost always	83.5	61.9	40.7	39.3	57.1
N of Valid	164	155	162	135	616
N of Miss	8	3	2	0	13

Table 41: How often do you feel that the school work you are assigned is meaningful and important?

Response	6	8	10	12	Total	
Never	2.4	5.8	5.0	7.5	5.0	
Seldom	4.2	14.3	18.8	25.6	15.1	
Sometimes	18.6	26.0	35.6	34.6	28.3	
Often	31.1	39.6	28.1	21.8	30.5	
Almost always	43.7	14.3	12.5	10.5	21.0	
N of Valid	167	154	160	133	614	
N of Miss	5	4	4	2	15	

Table 42: Putting them all together, what were your grades like last year?

Response	6	8	10	12	Total
Mostly F's	2.5	1.3	2.5	0.0	1.7
Mostly D's	3.8	2.0	4.4	2.2	3.2
Mostly C's	12.6	18.7	23.1	22.4	19.1
Mostly B's	33.3	42.0	38.8	46.3	39.8
Mostly A's	47.8	36.0	31.3	29.1	36.
N of Valid	159	150	160	134	6
N of Miss	2	8	2	1	

Table 43: How important do you think the things you are learning in school are going to be for your later life?

Response	6	8	10	12	Total
Very important 69	.0	38.6	23.1	14.2	37.6
Quite important 17	.9	33.5	35.0	32.8	29.5
Fairly important 10	.7	15.8	30.6	31.3	21.6
Slightly important 1	.2	10.1	11.3	17.2	9.5
Not at all important 1	.2	1.9	0.0	4.5	1.8
N of Valid 16	58	158	160	134	620
N of Miss	4	0	4	1	9

Table 44: How interesting are most of your courses to you?

Response	6	8	10	12	Total	
Very interesting and stimulating	22.0	10.8	4.3	5.2	10.9	
Quite interesting	36.6	34.8	23.0	17.2	28.4	
Fairly interesting	29.9	34.8	47.2	50.0	40.0	
Slightly dull	9.1	13.9	20.5	20.1	15.7	
Very dull	2.4	5.7	5.0	7.5	5.0	
N of Valid	164	158	161	134	617	
N of Miss	8	0	3	1	12	

Table 45: During the LAST FOUR WEEKS how many whole days of school have you missed because you skipped or 'cut'?

Response	6	8	10	12	Total
None	78.1	77.7	75.3	61.5	73.7
1	9.5	5.7	12.3	8.9	9.1
2	5.9	7.6	2.5	14.8	7.4
3	3.6	5.1	5.6	7.4	5.3
4-5	2.4	3.2	2.5	4.4	3.0
6-10	0.0	0.6	1.9	2.2	1.
11 or more	0.6	0.0	0.0	0.7	0
N of Valid	169	157	162	135	(
N of Miss	3	1	2	0	

Table 46: What are the chances you would be seen as cool if you: smoked cigarettes?

Response	6	8	10	12	Total	
No or very little chance	92.7	73.7	61.6	48.1	70.1	
Little chance	3.6	17.3	18.2	30.4	16.7	
Some chance	1.8	3.8	10.7	17.8	8.1	
Pretty good chance	0.6	1.9	6.9	2.2	2.9	
Very good chance	1.2	3.2	2.5	1.5	2.1	
N of Valid	165	156	159	135	615	
N of Miss	7	1	4	0	12	

Table 47: What are the chances you would be seen as cool if you: worked hard at school?

Response	6	8	10	12	Total	
No or very little chance	3.5	10.2	8.1	8.9	7.6	
Little chance	6.5	10.8	25.0	24.4	16.2	
Some chance	14.1	22.9	21.3	28.9	21.4	
Pretty good chance	24.7	27.4	26.9	25.2	26.0	
Very good chance	51.2	28.7	18.8	12.6	28.8	
N of Valid	170	157	160	135	622	
N of Miss	2	1	4	0	7	

Table 48: What are the chances you would be seen as cool if you: began drinking alcoholic beverages regularly, that is, at least once or twice a month?

Response	6	8	10	12	Total	
No or very little chance	91.6	69.2	42.2	31.1	59.9	
Little chance	4.2	14.7	13.0	18.5	12.3	
Some chance	1.8	7.7	21.7	25.2	13.6	
Pretty good chance	1.2	5.1	14.3	18.5	9.4	
Very good chance	1.2	3.2	8.7	6.7	4.8	
N of Valid	167	156	161	135	619	
N of Miss	5	2	3	0	10	

Table 49: What are the chances you would be seen as cool if you: defended someone who was being verbally abused at school?

Response	6	8	10	12	Total	
No or very little chance	17.1	13.5	10.6	14.1	13.8	
Little chance	5.5	14.7	19.3	14.8	13.5	
Some chance	15.9	26.9	28.6	31.1	25.3	
Pretty good chance	19.5	24.4	22.4	25.9	22.9	
Very good chance	42.1	20.5	19.3	14.1	24.5	
N of Valid	164	156	161	135	616	
N of Miss	7	2	3	0	12	

Table 50: What are the chances you would be seen as cool if you: smoked marijuana?

Response	6	8	10	12	Total	
No or very little chance	95.2	84.5	50.0	39.3	68.5	
Little chance	2.4	6.5	13.8	15.6	9.3	
Some chance	0.6	5.2	19.4	19.3	10.7	
Pretty good chance	0.0	0.6	6.9	14.1	5.0	
Very good chance	1.8	3.2	10.0	11.9	6.5	
N of Valid	166	155	160	135	616	
N of Miss	6	3	4	0	13	

Table 51: What are the chances you would be seen as cool if you: carried a handgun?

Response	6	8	10	12	Total
No or very little chance	88.0	81.8	75.8	65.2	78.3
Little chance	6.6	8.4	11.8	16.3	10.5
Some chance	1.8	3.9	5.0	9.6	4.9
Pretty good chance	1.2	2.6	5.6	6.7	3.9
Very good chance	2.4	3.2	1.9	2.2	2.4
N of Valid	167	154	161	135	617
N of Miss	5	4	3	0	12

Table 52: What are the chances you would be seen as cool if you: regularly volunteered to do community service?

Response	6	8	10	12	Total	
No or very little chance	26.8	27.6	31.3	26.7	28.1	
Little chance	12.5	22.4	21.9	37.0	22.8	
Some chance	20.8	26.3	29.4	16.3	23.4	
Pretty good chance	16.1	13.5	8.8	12.6	12.8	
Very good chance	23.8	10.3	8.8	7.4	12.9	
N of Valid	168	156	160	135	619	
N of Miss	4	2	4	0	10	

Table 53: Think of your four best friends (the friends you feel closest to). In the past year (12 months), how many of your best friends have: participated in clubs, organizations or activities at school?

Response	6	8	10	12	Total
0	20.0	7.0	6.3	3.0	9.4
1	13.9	8.9	10.1	11.2	11.0
2	15.8	15.8	13.2	18.7	15.7
3	12.1	14.6	20.8	18.7	16.4
4	38.2	53.8	49.7	48.5	47.4
N of Valid	165	158	159	134	616
N of Miss	6	0	5	1	12

Table 54: Think of your four best friends (the friends you feel closest to). In the past year (12 months), how many of your best friends have: smoked cigarettes?

Response 6	8	10	12	Total	
0 94.6	70.1	60.0	38.1	67.2	
1 3.6	14.0	16.3	26.9	14.5	
2 1.2	7.0	13.1	19.4	9.7	
3 0.6	4.5	3.1	9.7	4.2	
4 0.0	4.5	7.5	6.0	4.4	
N of Valid 168	157	160	134	619	
N of Miss 4	1	4	1	10	

Table 55: Think of your four best friends (the friends you feel closest to). In the past year (12 months), how many of your best friends have: tried beer, wine or hard liquor (for example, vodka, whiskey, or gin) when their parents didn't know about it?

Response	6	8	10	12	Total		
0	91.7	56.1	31.4	20.0	51.6		
1	4.7	17.2	15.7	13.3	12.6		
2	0.6	12.1	20.1	18.5	12.4		
3	0.6	2.5	13.8	17.0	8.1		
4	2.4	12.1	18.9	31.1	15.3		
N of Valid	169	157	159	135	620		
N of Miss	3	1	5	0	9		

Table 56: Think of your four best friends (the friends you feel closest to). In the past year (12 months), how many of your best friends have: made a commitment to stay drug-free?

Response	6	8	10	12	Total	
0	14.5	19.0	29.2	33.3	23.5	
1	6.0	10.1	18.0	17.8	12.7	
2	5.4	9.5	11.2	14.1	9.8	
3	9.0	5.7	13.0	14.1	10.3	
4	65.1	55.7	28.6	20.7	43.5	
N of Valid	166	158	161	135	620	
N of Miss	4	0	3	0	7	

Table 57: Think of your four best friends (the friends you feel closest to). In the past year (12 months), how many of your best friends have: used marijuana?

Response	6	8	10	12	Total
0	97.6	86.6	59.1	44.4	73.3
1	1.2	4.5	18.2	17.0	9.9
2	0.0	3.8	9.4	17.0	7.1
3	0.0	1.3	7.5	8.9	4.2
4	1.2	3.8	5.7	12.6	5.
N of Valid	167	157	159	135	61
N of Miss	5	1	5	0	1

Table 58: Think of your four best friends (the friends you feel closest to). In the past year (12 months), how many of your best friends have: tried to do well in school?

Response	6	8	10	12	Total		
0	2.4	3.8	2.5	2.3	2.8		
1	4.2	6.3	3.8	6.8	5.2		
2	7.8	6.3	15.1	12.8	10.4		
3	10.8	17.1	23.3	21.1	17.9		
4	74.7	66.5	55.3	57.1	63.8		
N of Valid	166	158	159	133	616	 	
N of Miss	4	0	5	2	11		

Table 59: Think of your four best friends (the friends you feel closest to). In the past year (12 months), how many of your best friends have: used LSD, cocaine, amphetamines, or other illegal drugs?

Response	6	8	10	12	Total
0	98.2	95.5	88.1	86.7	92.4
1	0.6	2.5	5.7	7.4	3.9
2	0.0	0.0	4.4	3.0	1.8
3	0.0	0.6	1.3	1.5	0.
4	1.2	1.3	0.6	1.5	
N of Valid	168	157	159	135	
N of Miss	4	1	5	0	1

Table 60: Think of your four best friends (the friends you feel closest to). In the past year (12 months), how many of your best friends have: been suspended from school?

Response	6	8	10	12	Total		
0	63.5	47.5	47.5	64.2	55.4		
1	22.2	17.7	18.1	19.4	19.4		
2	6.0	10.1	13.8	6.7	9.2		
3	3.6	8.2	8.1	3.0	5.8		
4	4.8	16.5	12.5	6.7	10.2		
N of Valid	167	158	160	134	619		
N of Miss	5	0	4	1	10		

Table 61: Think of your four best friends (the friends you feel closest to). In the past year (12 months), how many of your best friends have: liked school?

Response 6	8	10	12	Total	
0 20.4	19.9	35.0	29.9	26.1	
1 12.6	12.8	16.3	12.7	13.6	
2 18.6	21.8	18.1	28.4	21.4	
3 18.6	19.9	15.0	13.4	16.9	
4 29.9	25.6	15.6	15.7	22.0	
N of Valid 167	156	160	134	617	
N of Miss 3	2	4	1	10	

Table 62: Think of your four best friends (the friends you feel closest to). In the past year (12 months), how many of your best friends have: carried a handgun?

Response	6	8	10	12	Total
0	96.4	90.4	93.1	94.1	93.6
1	1.8	6.4	5.0	5.9	4.7
2	0.0	1.9	0.6	0.0	0.6
3	0.6	0.0	0.6	0.0	0.3
4	1.2	1.3	0.6	0.0	0.8
N of Valid	169	157	160	135	621
N of Miss	3	1	4	0	8

Table 63: Think of your four best friends (the friends you feel closest to). In the past year (12 months), how many of your best friends have: sold illegal drugs?

Response	6	8	10	12	Total
0	98.8	93.6	89.3	85.0	92.0
1	0.6	3.8	6.3	7.5	4.4
2	0.0	0.6	3.1	5.3	2.
3	0.0	0.6	0.6	2.3	
4	0.6	1.3	0.6	0.0	
N of Valid	168	156	159	133	
N of Miss	4	2	5	2	

Table 64: Think of your four best friends (the friends you feel closest to). In the past year (12 months), how many of your best friends have: regularly attended religious services?

Response	5 8	10	12	Total	
0 28.3	15.5	13.3	10.4	17.2	
1 7.4	11.0	13.3	9.6	10.3	
2 9.8	16.8	14.6	31.9	17.7	
3 12.9	20.0	25.3	21.5	19.8	
4 41.7	36.8	33.5	26.7	35.0	
N of Valid 163	155	158	135	611	
N of Miss	3	6	0	17	

Table 65: Think of your four best friends (the friends you feel closest to). In the past year (12 months), how many of your best friends have: stolen or tried to steal a motor vehicle such as a car or motorcycle?

Response	6	8	10	12	Total	
0	98.2	93.0	93.1	97.0	95.3	
1	0.6	4.5	3.8	1.5	2.6	
2	0.6	0.6	1.3	1.5	1.0	
3	0.0	0.0	1.3	0.0	0.3	
4	0.6	1.9	0.6	0.0	0.8	
N of Valid	168	157	160	135	620	
N of Miss	4	1	4	0	9	

Table 66: Think of your four best friends (the friends you feel closest to). In the past year (12 months), how many of your best friends have: been arrested?

Response	6	8	10	12	Total
0	95.2	83.3	85.0	87.4	87.9
1	3.0	10.9	10.6	9.6	8.4
2	0.6	2.6	1.9	0.7	1.
3	0.0	1.3	0.6	2.2	
4	1.2	1.9	1.9	0.0	
N of Valid	168	156	160	135	
N of Miss	4	2	4	0	

Table 67: Think of your four best friends (the friends you feel closest to). In the past year (12 months), how many of your best friends have: dropped out of school?

Response	6	8	10	12	Total
0	97.6	93.0	88.1	85.9	91.4
1	2.4	3.2	8.1	10.4	5.8
2	0.0	1.9	3.1	3.7	2.
3	0.0	1.3	0.6	0.0	
4	0.0	0.6	0.0	0.0	
N of Valid	167	157	160	135	
N of Miss	5	1	4	0	

Table 68: Think of your four best friends (the friends you feel closest to). In the past year (12 months), how many of your best friends have: been members of a gang?

Response	6	8	10	12	Total
0	90.5	83.4	83.1	91.1	86.9
1	3.0	3.8	6.3	5.2	4.5
2	3.6	7.0	5.6	1.5	4.5
3	1.2	1.3	0.6	1.5	1.1
4	1.8	4.5	4.4	0.7	2.9
N of Valid	168	157	160	135	620
N of Miss	4	1	4	0	9

Table 69: How old were you when you first: smoked marijuana?

Response	6	8	10	12	Total
Never	98.2	96.2	78.9	63.7	85.2
10 or younger	1.8	0.0	0.6	0.0	0.6
11	0.0	1.3	1.2	0.7	
12	0.0	0.6	0.6	2.2	
13	0.0	1.3	3.7	3.7	
14	0.0	0.6	8.1	7.4	
15	0.0	0.0	6.8	6.7	
16	0.0	0.0	0.0	9.6	
17 or older	0.0	0.0	0.0	5.9	
N of Valid	169	158	161	135	
N of Miss	3	0	3	0	

Table 70: How old were you when you first: smoked a cigarette, even just a puff?

Response	6	8	10	12	Total
Never	94.1	79.7	70.0	47.4	74.1
10 or younger	4.7	8.2	7.5	5.9	6.6
11	0.6	1.9	3.1	3.7	2.3
12	0.6	3.2	7.5	4.4	3.9
13	0.0	4.4	5.6	7.4	4.2
14	0.0	2.5	3.8	8.9	3.5
15	0.0	0.0	1.9	8.1	2.3
16	0.0	0.0	0.6	7.4	1.8
17 or older	0.0	0.0	0.0	6.7	1.4
N of Valid	169	158	160	135	622
N of Miss	3	0	3	0	6

Table 71: How old were you when you first: had more than a sip or two of beer, wine or hard liquor (for example, vodka, whiskey, or gin)?

Response	6	8	10	12	Total
Never	87.0	62.7	43.8	28.9	57.1
10 or younger	10.7	10.8	4.3	5.2	7.9
11	1.8	6.3	4.9	3.0	4.0
12	0.6	9.5	4.9	3.7	4.6
13	0.0	8.9	10.5	13.3	7.9
14	0.0	1.9	14.8	6.7	5.8
15	0.0	0.0	16.0	17.0	7.9
16	0.0	0.0	0.6	14.1	3.2
17 or older	0.0	0.0	0.0	8.1	1.8
N of Valid	169	158	162	135	624
N of Miss	3	0	2	0	5

Table 72: How old were you when you first: began drinking alcoholic beverages regularly, that is, at least once or twice a month?

Response	6	8	10	12	Total
Never	98.8	92.4	82.5	66.4	86.0
10 or younger	1.2	0.0	0.0	0.0	0.3
11	0.0	1.3	1.3	0.7	0.8
12	0.0	1.9	0.6	0.0	0.6
13	0.0	3.2	5.6	0.7	2.4
14	0.0	1.3	3.8	3.7	2.1
15	0.0	0.0	6.3	7.5	3.2
16	0.0	0.0	0.0	11.9	2.6
17 or older	0.0	0.0	0.0	9.0	1.9
N of Valid	169	157	160	134	620
N of Miss	3	1	4	1	9

Table 73: How old were you when you first: used phenoxydine (pox, px, breeze)?

Response	6	8	10	12	Total
Never	100.0	100.0	100.0	100.0	100.0
10 or younger	0.0	0.0	0.0	0.0	0.0
11	0.0	0.0	0.0	0.0	0.0
12	0.0	0.0	0.0	0.0	0.0
13	0.0	0.0	0.0	0.0	0.0
14	0.0	0.0	0.0	0.0	0.0
15	0.0	0.0	0.0	0.0	0.0
16	0.0	0.0	0.0	0.0	0.0
17 or older	0.0	0.0	0.0	0.0	0.0
N of Valid	168	157	160	134	619
N of Miss	4	1	4	1	9

Table 74: How old were you when you first: got suspended from school?

Response	6	8	10	12	Total
Never	89.9	69.2	58.1	56.7	69.3
10 or younger	3.6	4.5	4.4	4.5	4.2
11	3.6	7.1	5.6	3.7	5.0
12	3.0	10.9	6.3	9.0	7.1
13	0.0	7.7	14.4	9.7	7.8
14	0.0	0.6	6.9	3.7	2.8
15	0.0	0.0	4.4	3.7	1.9
16	0.0	0.0	0.0	8.2	1.8
17 or older	0.0	0.0	0.0	0.7	0.2
N of Valid	168	156	160	134	618
N of Miss	4	1	4	1	10

Table 75: How old were you when you first: got arrested?

Response	6	8	10	12	Total
Never	97.6	95.6	94.4	91.9	95.0
10 or younger	1.2	1.9	0.0	0.0	0.8
11	1.2	1.3	0.0	0.7	0.8
12	0.0	0.6	0.6	0.0	0.3
13	0.0	0.6	1.9	0.7	0.8
14	0.0	0.0	2.5	2.2	1.1
15	0.0	0.0	0.6	2.2	C
16	0.0	0.0	0.0	1.5	
17 or older	0.0	0.0	0.0	0.7	
N of Valid	168	158	160	135	Ī
N of Miss	4	0	4	0	

Table 76: How old were you when you first: carried a handgun?

Response	6	8	10	12	Total
Never	97.0	94.3	96.9	94.8	95.8
10 or younger	1.8	2.5	0.6	0.7	1.5
11	1.2	0.6	0.0	1.5	0.8
12	0.0	0.6	0.6	0.0	0.3
13	0.0	1.9	0.6	0.0	0
14	0.0	0.0	0.0	0.7	
15	0.0	0.0	0.6	0.7	
16	0.0	0.0	0.6	0.7	
17 or older	0.0	0.0	0.0	0.7	
N of Valid	167	158	159	135	
N of Miss	5	0	5	0	

Table 77: How old were you when you first: attacked someone with the idea of seriously hurting them?

Response	6	8	10	12	Total
Never	87.4	81.6	78.6	80.0	82.1
10 or younger	6.6	6.3	3.8	1.5	4
11	4.8	1.9	0.6	0.0	
12	1.2	5.1	3.1	2.2	
13	0.0	3.2	3.1	2.2	
14	0.0	1.9	2.5	5.9	
15	0.0	0.0	8.2	2.2	
16	0.0	0.0	0.0	2.2	
17 or older	0.0	0.0	0.0	3.7	
N of Valid	167	158	159	135	
N of Miss	5	0	5	0	

Table 78: How old were you when you first: belonged to a gang?

Response	6	8	10	12	Total
Never	96.4	95.6	95.7	95.6	95.8
10 or younger	3.0	0.6	0.0	0.0	1.0
11	0.6	0.6	0.0	0.0	0.
12	0.0	1.3	0.6	0.0	(
13	0.0	1.3	1.2	1.5	
14	0.0	0.6	1.2	0.7	
15	0.0	0.0	1.2	0.7	
16	0.0	0.0	0.0	0.0	
17 or older	0.0	0.0	0.0	1.5	
N of Valid	166	158	161	135	
N of Miss	6	0	3	0	

Table 79: How wrong do you think it is for someone your age to: take a handgun to school?

Response	6	8	10	12	Total
Very wrong	91.1	91.1	88.1	91.1	90.4
Wrong	6.5	7.6	10.0	7.4	7.9
A little bit wrong	1.8	0.6	1.9	1.5	1.4
Not wrong at all	0.6	0.6	0.0	0.0	0.
N of Valid	169	158	160	135	
N of Miss	3	0	4	0	

Table 80: How wrong do you think it is for someone your age to: steal anything worth more than \$5?

Response	6	8	10	12	Total
Very wrong	76.2	62.7	56.3	61.5	64.4
Wrong	20.2	29.1	28.1	29.6	26.6
A little bit wrong	3.0	7.6	15.0	7.4	8.2
Not wrong at all	0.6	0.6	0.6	1.5	0.8
N of Valid	168	158	160	135	621
N of Miss	4	0	4	0	8

Table 81: How wrong do you think it is for someone your age to: pick a fight with someone?

Response	6	8	10	12	Total	
Very wrong	56.0	38.6	25.8	44.4	41.3	
Wrong	25.3	32.3	44.0	34.8	34.0	
A little bit wrong	13.9	26.6	25.2	19.3	21.2	
Not wrong at all	4.8	2.5	5.0	1.5	3.6	
N of Valid	166	158	159	135	618	
N of Miss	6	0	5	0	11	

Table 82: How wrong do you think it is for someone your age to: attack someone with the idea of seriously hurting them?

Response	6	8	10	12	Total	
Very wrong	81.0	70.9	58.3	65.2	69.2	
Wrong	13.7	22.8	24.4	25.9	21.4	
A little bit wrong	4.2	3.2	12.8	8.1	7.0	
Not wrong at all	1.2	3.2	4.5	0.7	2.4	
N of Valid	168	158	156	135	617	
N of Miss	4	0	8	0	12	

Table 83: How wrong do you think it is for someone your age to: stay away from school all day when their parents think they are at school?

Response	6	8	10	12	Total
Very wrong 89.	3 6	67.1	39.2	39.3	59.9
Wrong 10.	1 1	18.4	34.2	32.6	23.3
A little bit wrong 0.	6 1	10.8	20.9	24.4	13.6
Not wrong at all 0.	0	3.8	5.7	3.7	3.2
N of Valid 16	8	158	158	135	619
N of Miss	4	0	6	0	10

Table 84: How wrong do you think it is for someone your age to: drink beer, wine or hard liquor (for example, vodka, whiskey, or gin) regularly?

Response	6	8	10	12	Total	
Very wrong	95.2	67.5	40.9	29.6	59.9	
Wrong	3.6	17.2	24.5	22.2	16.5	
A little bit wrong	1.2	10.2	28.3	35.6	17.9	
Not wrong at all	0.0	5.1	6.3	12.6	5.7	
N of Valid	168	157	159	135	619	
N of Miss	4	1	5	0	10	

Table 85: How wrong do you think it is for someone your age to: smoke cigarettes?

Response	5 6	10	12	Total	
Very wrong 94.6	73.9	51.9	43.7	67.3	
Wrong 4.2	18.5	26.3	18.5	16.6	
A little bit wrong 0.6	4.5	16.3	23.0	10.5	
Not wrong at all 0.6	3.2	5.6	14.8	5.6	
N of Valid 168	3 157	160	135	620	
N of Miss	1	. 4	0	9	

Table 86: How wrong do you think it is for someone your age to: smoke marijuana?

Response	6	8	10	12	Total
Very wrong	97.6	87.3	66.0	50.0	76.6
Wrong	1.8	7.6	17.0	19.4	11.0
A little bit wrong	0.0	2.5	13.2	15.7	7.4
Not wrong at all	0.6	2.5	3.8	14.9	5.0
N of Valid	168	158	159	134	619
N of Miss	4	0	5	1	10

Table 87: How wrong do you think it is for someone your age to: use LSD, cocaine, amphetamines or another illegal drug?

Response	6	8	10	12	Total
Very wrong	98.8	94.9	85.0	89.6	92.3
Wrong	1.2	3.8	11.9	7.4	6.0
A little bit wrong	0.0	0.6	1.3	3.0	1
Not wrong at all	0.0	0.6	1.9	0.0	
N of Valid	168	158	160	135	
N of Miss	4	0	4	0	

Table 88: At school during the past 12 months, did you receive help from the resource teacher, speech therapist or other special education teacher?

Response	6	8	10	12	Total	
No	86.0	85.7	93.5	92.5	89.4	
Yes	14.0	14.3	6.5	7.5	10.6	
N of Valid	150	154	154	134	592	
N of Miss	22	4	10	1	37	

Table 89: How many times in the past year (12 months) have you: been suspended from school?

Response	6	8	10	12	Total
Never	91.6	82.9	73.8	85.2	83.4
1 to 2 times	5.4	12.0	18.8	14.1	12.4
3 to 5 times	3.0	2.5	5.0	0.7	2.
6 to 9 times	0.0	1.3	1.3	0.0	0
10 to 19 times	0.0	0.6	0.6	0.0	(
20 to 29 times	0.0	0.0	0.0	0.0	
30 to 39 times	0.0	0.0	0.0	0.0	
40+ times	0.0	0.6	0.6	0.0	
N of Valid	166	158	160	135	
N of Miss	6	0	4	0	

Table 90: How many times in the past year (12 months) have you: carried a handgun?

Response	6	8	10	12	Total
Never	97.0	96.2	95.6	94.8	96.0
1 to 2 times	1.8	1.3	1.3	1.5	1.5
3 to 5 times	0.0	0.0	1.3	2.2	0.8
6 to 9 times	0.6	0.6	0.0	0.0	0.
10 to 19 times	0.0	0.6	0.0	0.0	(
20 to 29 times	0.6	0.6	0.6	0.7	
30 to 39 times	0.0	0.0	0.0	0.0	
40+ times	0.0	0.6	1.3	0.7	
N of Valid	166	158	160	135	Ì
N of Miss	6	0	4	0	

Table 91: How many times in the past year (12 months) have you: sold illegal drugs?

Response	6	8	10	12	Total
Never	99.4	98.7	98.1	93.3	97.6
1 to 2 times	0.6	0.6	0.6	1.5	0.8
3 to 5 times	0.0	0.0	0.6	0.7	0.3
6 to 9 times	0.0	0.0	0.0	1.5	0.3
10 to 19 times	0.0	0.0	0.0	0.7	0.2
20 to 29 times	0.0	0.0	0.0	1.5	0.3
30 to 39 times	0.0	0.0	0.0	0.0	0.0
40+ times	0.0	0.6	0.6	0.7	0.5
N of Valid	166	158	160	135	619
N of Miss	6	0	4	0	10

Table 92: How many times in the past year (12 months) have you: stolen or tried to steal a motor vehicle such as a car or motorcycle?

Response	6	8	10	12	Total	
Never	98.8	99.4	98.1	99.3	98.9	
1 to 2 times	0.6	0.0	0.6	0.7	0.5	
3 to 5 times	0.6	0.0	0.6	0.0	0.3	
6 to 9 times	0.0	0.0	0.0	0.0	0.0	
10 to 19 times	0.0	0.0	0.0	0.0	0.0	
20 to 29 times	0.0	0.0	0.0	0.0	0.0	
30 to 39 times	0.0	0.0	0.0	0.0	0.0	
40+ times	0.0	0.6	0.6	0.0	0.3	
N of Valid	166	158	160	134	618	
N of Miss	6	0	4	1	11	

Table 93: How many times in the past year (12 months) have you: participated in clubs, organizations or activities at school?

Response	õ	8	10	12	Total	
Never 27.	3 15	5.3	14.0	13.3	17.8	
1 to 2 times 29.	7 21	1.0	21.7	5.9	20.2	
3 to 5 times 18.	2 22	2.3	14.6	12.6	17.1	
6 to 9 times 9.	7 8	8.3	5.7	14.8	9.4	
10 to 19 times 6.	L 7	7.6	11.5	8.9	8.5	
20 to 29 times 3.) 4	4.5	3.8	11.1	5.4	
30 to 39 times 1.	2 4	4.5	4.5	5.2	3.7	
40+ times 4.	3 16	6.6	24.2	28.1	17.9	
N of Valid 16	5 1	.57	157	135	614	
N of Miss	õ	1	6	0	13	

Table 94: How many times in the past year (12 months) have you: been arrested?

Response	6	8	10	12	Tota
Never	98.8	96.2	94.9	96.3	96
1 to 2 times	0.6	3.2	2.5	3.0	
3 to 5 times	0.0	0.0	1.3	0.7	
6 to 9 times	0.6	0.0	0.0	0.0	
10 to 19 times	0.0	0.0	0.6	0.0	
20 to 29 times	0.0	0.0	0.0	0.0	
30 to 39 times	0.0	0.0	0.0	0.0	
40+ times	0.0	0.6	0.6	0.0	
N of Valid	166	157	157	135	1
N of Miss	6	1	5	0	

Table 95: How many times in the past year (12 months) have you: done extra work on your own for school?

Response	6	8	10	12	Total
Never	27.1	24.5	29.1	26.7	26.9
1 to 2 times	34.3	31.0	27.2	16.3	27.7
3 to 5 times	9.0	19.4	19.6	17.0	16.1
6 to 9 times	13.3	9.7	10.8	10.4	11.1
10 to 19 times	5.4	8.4	5.1	11.9	7.5
20 to 29 times	3.0	3.9	2.5	6.7	3.9
30 to 39 times	1.2	1.3	0.0	5.9	2.0
40+ times	6.6	1.9	5.7	5.2	4.9
N of Valid	166	155	158	135	614
N of Miss	6	3	5	0	14

Table 96: How many times in the past year (12 months) have you: attacked someone with the idea of seriously hurting them?

Response	6	8	10	12	Total
Never	88.5	86.5	85.4	85.2	86.5
1 to 2 times	5.5	8.3	12.0	11.1	و
3 to 5 times	0.6	1.9	0.6	3.0	
6 to 9 times	3.0	1.9	0.6	0.0	
10 to 19 times	0.0	0.0	0.6	0.7	
20 to 29 times	0.0	0.0	0.0	0.0	
30 to 39 times	1.2	0.0	0.0	0.0	
40+ times	1.2	1.3	0.6	0.0	
N of Valid	165	156	158	135	
N of Miss	7	2	6	0	

Table 97: How many times in the past year (12 months) have you: been drunk or high at school?

Response	6	8	10	12	Total
Never	100.0	97.4	90.6	78.5	92.2
1 to 2 times	0.0	1.3	5.0	8.9	3.6
3 to 5 times	0.0	0.0	2.5	4.4	1.6
6 to 9 times	0.0	0.0	0.6	0.7	0.3
10 to 19 times	0.0	0.0	0.0	3.0	0.7
20 to 29 times	0.0	0.6	0.0	1.5	0.5
30 to 39 times	0.0	0.0	0.0	1.5	0.3
40+ times	0.0	0.6	1.3	1.5	0.8
N of Valid	165	156	159	135	615
N of Miss	7	2	5	0	14

Table 98: How many times in the past year (12 months) have you: volunteered to do community service?

Response	6	8	10	12	Total	
Never	51.5	42.7	52.2	44.8	48.0	
1 to 2 times	24.2	26.8	18.2	17.9	22.0	
3 to 5 times	12.1	14.6	11.3	17.9	13.8	
6 to 9 times	4.2	7.0	6.9	8.2	6.5	
10 to 19 times	5.5	3.8	5.7	4.5	4.9	
20 to 29 times	0.6	3.2	0.6	3.0	1.8	
30 to 39 times	0.0	0.0	0.6	0.0	0.2	
40+ times	1.8	1.9	4.4	3.7	2.9	
N of Valid	165	157	159	134	615	
N of Miss	7	1	5	1	14	

Table 99: How many times in the past year (12 months) have you: taken a handgun to school?

Response	6	8	10	12	Total
Never	100.0	100.0	99.4	100.0	99.8
1 to 2 times	0.0	0.0	0.0	0.0	
3 to 5 times	0.0	0.0	0.0	0.0	
6 to 9 times	0.0	0.0	0.0	0.0	
10 to 19 times	0.0	0.0	0.0	0.0	
20 to 29 times	0.0	0.0	0.0	0.0	
30 to 39 times	0.0	0.0	0.0	0.0	
40+ times	0.0	0.0	0.6	0.0	
N of Valid	166	156	160	133	
N of Miss	6	2	4	2	

Table 100: Are you currently on probation, or assigned a probation officer with Juvenile Court?

Response 6	8	10	12	Total
No 98.6	95.7	95.2	96.2	96.4
Yes 1.4	4.3	4.8	3.8	3.6
N of Valid 145	140	147	130	562
N of Miss 27	18	17	5	67

Table 101: Have you ever belonged to a gang?

Response	6	8	10	12	Total
No	92.9	92.4	91.8	95.5	93.0
No, but would like to	1.8	2.5	1.9	1.5	1.9
Yes, in the past	3.6	3.8	1.9	8.0	2.6
Yes, belong now	0.6	1.3	3.8	2.3	1.9
Yes, but would like to get out	1.2	0.0	0.6	0.0	0.5
N of Valid	168	158	159	133	618
N of Miss	4	0	5	2	11

Table 102: If you have ever belonged to a gang, did that gang have a name?

Response	6	8	10	12	Total	
No	6.8	7.0	5.1	10.7	7.2	
Yes	4.3	6.3	5.7	3.1	4.9	
I have never belonged to a gang	88.8	86.7	89.2	86.3	87.8	
N of Valid	161	158	157	131	607	
N of Miss	10	0	7	4	21	

Table 103: How many times have you done the following things? done what feels good no matter what.

Response	6	8	10	12	Total	
Never	50.0	37.8	30.8	25.4	36.5	
I've done it, but not in the past year	18.8	14.7	12.2	11.2	14.4	
Less than once a month	5.0	7.1	9.0	10.4	7.8	
About once a month	3.8	7.7	13.5	10.4	8.7	
2 or 3 times a month	4.4	5.8	11.5	11.9	8.3	
Once a week or more	18.1	26.9	23.1	30.6	24.4	
N of Valid	160	156	156	134	606	
N of Miss	11	2	8	1	22	

Table 104: How many times have you done the following things? done something dangerous because someone dared you to do it.

Response	6	8	10	12	Total	
Never	81.0	57.7	51.9	50.0	60.8	
I've done it, but not in the past year	12.9	23.7	20.5	23.1	19.9	
Less than once a month	2.5	8.3	15.4	12.7	9.5	
About once a month	0.6	1.9	6.4	8.2	4.1	
2 or 3 times a month	0.6	3.8	3.2	4.5	3.0	
Once a week or more	2.5	4.5	2.6	1.5	2.8	
N of Valid	163	156	156	134	609	
N of Miss	9	2	8	1	20	

Table 105: How many times have you done the following things? done crazy things even if they are a little dangerous.

Response	6	8	10	12	Total
Never	61.3	41.7	32.7	35.1	43.2
I've done it, but not in the past year	28.8	22.4	23.7	21.6	24.3
Less than once a month	1.2	12.2	17.9	11.2	10.5
About once a month	3.1	5.1	14.1	11.9	8.4
2 or 3 times a month	1.2	9.6	5.1	11.2	6.6
Once a week or more	4.3	9.0	6.4	9.0	7.1
N of Valid	163	156	156	134	609
N of Miss	9	2	8	1	20

Table 106: You're looking at CD's in a music store with a friend. You look up and see her slip a CD under her coat. She smiles and says 'Which one do you want? Go ahead, take it while nobody's around.' There is nobody in sight, no employees and no other customers. What would you do now?

Response	6	8	10	12	Total
Ignore her	14.4	22.2	22.9	20.1	19.8
Grab a CD and leave the store	1.2	4.4	7.0	10.4	5.5
Tell her to put the CD back	62.9	43.7	40.1	30.6	45.1
Act like it is a joke, and ask her to put	21.6	29.7	29.9	38.8	29.5
the CD back					
N of Valid	167	158	157	134	616
N of Miss	5	0	6	1	12

Table 107: You are visiting another part of town, and you don't know any of the people your age there. You are walking down the street, and some teenager you don't know is walking toward you. He is about your size, and as he is about to pass you, he deliberately bumps into you and you almost lose your balance. What would you say or do?

Response	6	8	10	12	Total	
Push the person back	20.4	19.1	15.1	7.5	15.9	
Say 'Excuse me' and keep on walking	47.3	45.9	44.0	48.9	46.4	
Say 'Watch where you are going' and	28.7	26.1	29.6	30.1	28.6	
keep on walking						
Swear at the person and walk away	3.6	8.9	11.3	13.5	9.1	
N of Valid	167	157	159	133	616	
N of Miss	4	1	5	2	11	

Table 108: You are at a party at someone's house, and one of your friends offers you a drink containing alcohol. What would you say or do?

Response	6	8	10	12	Total	
Drink it	2.4	18.4	32.9	43.6	23.2	
Tell your friend, 'No thanks, I don't drink'	43.7	41.8	29.7	20.3	34.6	
and suggest that you and your friend go						
and do something else						
Just say, 'No thanks' and walk away	35.3	23.4	30.4	27.1	29.2	
Make up a good excuse, tell your friend	18.6	16.5	7.0	9.0	13.0	
you had something else to do, and leave						
N of Valid	167	158	158	133	616	
N of Miss	5	0	6	2	13	

Table 109: It's 8:00 on a weeknight and you are about to go over to a friend's home when your mother asks you where you are going. You say 'Oh, just going to go hang out with some friends.' She says, 'No, you'll just get into trouble if you go out. Stay home tonight.' What would you do now?

Response	6	8	10	12	Total		
Leave the house anyway	3.6	7.0	7.0	6.8	6.0		
Explain what you are going to do with	50.0	64.3	72.2	76.7	65.1		
your friends, tell her when you will get							
home, and ask if you can go out							
Not say anything and start watching TV	39.8	20.4	12.0	11.3	21.5		
Get into an argument with her	6.6	8.3	8.9	5.3	7.3		
N of Valid	166	157	158	133	614		
N of Miss	5	1	6	2	13		

Table 110: How often do you attend religious services or activities?

Response	6	8	10	12	Total		
Never	21.5	10.8	10.4	7.6	12.9		
Rarely	17.2	17.8	18.2	18.9	18.0		
1-2 Times a Month	11.0	12.1	7.8	16.7	11.7		
About Once a Week or More	50.3	59.2	63.6	56.8	57.4		
N of Valid	163	157	154	132	606		
N of Miss	9	1	10	3	23		

Table 111: I do the opposite of what people tell me, just to get them mad.

Response	6	8	10	12	Total	
Very False	59.6	36.9	32.7	37.9	42.1	
Somewhat False	20.5	31.8	29.4	34.1	28.7	
Somewhat True	15.5	28.7	35.3	26.5	26.4	
Very True	4.3	2.5	2.6	1.5	2.8	
N of Valid	161	157	153	132	603	
N of Miss	10	1	11	3	25	

Table 112: I like to see how much I can get away with.

Response	6	8	10	12	Total
Very False	63.8	40.4	35.1	39.4	45.1
Somewhat False	17.2	23.7	25.3	26.5	23.0
Somewhat True	14.1	28.8	32.5	26.5	25.3
Very True	4.9	7.1	7.1	7.6	6.6
N of Valid	163	156	154	132	605
N of Miss	9	2	10	3	24

Table 113: I ignore rules that get in my way.

Response	6	8	10	12	Total	
Very False	68.9	51.0	38.3	43.2	50.9	
Somewhat False	14.6	24.8	27.9	25.8	23.1	
Somewhat True	12.8	19.1	24.7	24.2	19.9	
Very True	3.7	5.1	9.1	6.8	6.1	
N of Valid	164	157	154	132	607	
N of Miss	8	1	10	3	22	

Table 114: I think sometimes it's okay to cheat at school.

Response	6	8	10	12	Total
NO!	70.4	40.1	14.4	16.7	37.0
no	23.7	32.5	35.9	34.8	31.4
yes	4.7	25.5	43.1	40.2	27.3
YES!	1.2	1.9	6.5	8.3	4.3
N of Valid	169	157	153	132	611
N of Miss	3	1	11	3	18

Table 115: It is important to think before you act.

Response	6	8	10	12	Total	
NO!	3.0	1.3	0.6	0.8	1.5	
no	2.4	5.1	1.9	2.3	2.9	
yes	19.5	35.0	39.0	31.8	31.0	
YES!	75.1	58.6	58.4	65.2	64.5	
N of Valid	169	157	154	132	612	
N of Miss	3	1	10	3	17	

Table 116: Sometimes I think that life is not worth it.

Response	6	8	10	12	Total	
NO!	62.3	56.8	45.8	52.3	54.5	
no	19.2	19.4	24.8	22.0	21.3	
yes	11.4	16.1	19.6	18.2	16.1	
YES!	7.2	7.7	9.8	7.6	8.1	
N of Valid	167	155	153	132	607	
N of Miss	5	2	11	3	21	

Table 117: At times I think I am no good at all.

Response	6	8	10	12	Total	
NO!	43.6	39.7	30.5	40.9	38.7	
no	24.8	28.2	28.6	31.1	28.0	
yes	23.6	26.3	28.6	22.0	25.2	
YES!	7.9	5.8	12.3	6.1	8.1	
N of Valid	165	156	154	132	607	
N of Miss	7	2	10	3	22	

Table 118: All in all, I am inclined to think that I am a failure.

Response	6	8	10	12	Total	
NO!	61.8	61.1	50.0	56.8	57.6	
no	20.0	22.3	35.7	28.8	26.5	
yes	14.5	13.4	10.4	12.9	12.8	
YES!	3.6	3.2	3.9	1.5	3.1	
N of Valid	165	157	154	132	608	
N of Miss	6	1	10	3	20	

Table 119: In the past year, have you felt depressed or sad MOST days, even if you felt okay sometimes?

Response	6	8	10	12	Total	
NO!	30.7	36.3	20.8	34.1	30.4	
no	23.3	24.8	28.6	22.7	24.9	
yes	26.4	22.3	26.0	24.2	24.8	
YES!	19.6	16.6	24.7	18.9	20.0	
N of Valid	163	157	154	132	606	
N of Miss	9	1	10	3	23	

Table 120: It is all right to beat up people if they start the fight.

Response	6	8	10	12	Total
NO!	48.2	23.6	15.7	22.1	27.9
no	14.0	21.7	24.2	21.4	20.2
yes	18.9	22.3	35.9	29.8	26.4
YES!	18.9	32.5	24.2	26.7	25.5
N of Valid	164	157	153	131	605
N of Miss	7	1	11	4	23

Table 121: I think it is okay to take something without asking if you can get away with it.

Response	6	8	10	12	Total
NO!	83.8	63.1	52.9	59.5	65.2
no	14.4	31.8	34.0	32.8	28.0
yes	1.9	4.5	11.8	6.9	6.2
YES!	0.0	0.6	1.3	8.0	0.7
N of Valid	160	157	153	131	601
N of Miss	12	1	11	4	28

Table 122: Sometimes we don't know what we will do as adults, but we may have an idea. Please answer how true these statements may be for you. WHEN I AM AN ADULT I WILL: smoke cigarettes.

Response	6	8	10	12	Total
NO!	85.6	76.9	73.2	68.7	76.6
no	13.2	15.4	21.6	15.3	16.3
yes	1.2	6.4	3.9	12.2	5.6
YES!	0.0	1.3	1.3	3.8	1.5
N of Valid	167	156	153	131	607
N of Miss	5	2	11	4	22

Table 123: Sometimes we don't know what we will do as adults, but we may have an idea. Please answer how true these statements may be for you. WHEN I AM AN ADULT I WILL: drink beer, wine, or liquor.

Response	6	8	10	12	Total	
NO!	71.9	41.7	29.2	23.7	42.9	
no	19.2	21.2	22.1	22.1	21.1	
yes	7.2	30.1	39.6	42.7	28.9	
YES!	1.8	7.1	9.1	11.5	7.1	
N of Valid	167	156	154	131	608	
N of Miss	5	2	10	4	21	

Table 124: Sometimes we don't know what we will do as adults, but we may have an idea. Please answer how true these statements may be for you. WHEN I AM AN ADULT I WILL: smoke marijuana.

Response	6	8	10	12	Total
NO!	95.8	87.0	73.9	66.9	81.7
no	4.2	10.4	17.6	22.3	13.1
yes	0.0	1.9	5.9	6.2	3.3
YES!	0.0	0.6	2.6	4.6	1.
N of Valid	165	154	153	130	(
N of Miss	7	4	11	5	

Table 125: Sometimes we don't know what we will do as adults, but we may have an idea. Please answer how true these statements may be for you. WHEN I AM AN ADULT I WILL: use LSD, cocaine, amphetamines or another illegal drug.

Response	6	8	10	12	Total
NO!	95.8	95.5	86.8	91.6	92.5
no	4.2	4.5	12.5	7.6	7.1
yes	0.0	0.0	0.7	8.0	(
YES!	0.0	0.0	0.0	0.0	
N of Valid	165	156	152	131	
N of Miss	7	2	12	4	

Table 126: How much do you think people risk harming themselves (physically or in other ways) if they: smoked one or more packs of cigarettes per day?

Response	ò	8	10	12	Total
No risk 19.2	2 13	3.0	4.6	2.3	10.3
Slight risk 5.4	- 6	.5	4.6	4.6	5.3
Moderate risk 13.8	3 16	.2	19.2	17.7	16.6
Great risk 61.7	64	.3	71.5	75.4	67.8
N of Valid 167	15	54	151	130	602
N of Miss	ŀ	4	13	5	26

Table 127: How much do you think people risk harming themselves (physically or in other ways) if they: try marijuana once or twice?

Response	6	8	10	12	Total	
No risk	19.8	16.9	15.5	31.8	20.6	
Slight risk	18.6	16.9	35.1	29.5	24.6	
Moderate risk	21.0	29.9	25.7	18.6	23.9	
Great risk	40.7	36.4	23.6	20.2	30.9	
N of Valid	167	154	148	129	598	
N of Miss	5	4	16	6	31	

Table 128: How much do you think people risk harming themselves (physically or in other ways) if they: smoke marijuana regularly?

Response	6	8	10	12	Total			
No risk	19.4	13.6	6.7	6.9	12.0			
Slight risk	2.5	5.2	10.1	20.8	9.1			
Moderate risk	6.9	9.7	24.2	22.3	15.3			
Great risk	71.3	71.4	59.1	50.0	63.6			ı
N of Valid	160	154	149	130	593			
N of Miss	10	4	15	5	34			

Table 129: How much do you think people risk harming themselves (physically or in other ways) if they: take one or two drinks of an alcoholic beverage (beer, wine, liquor) nearly every day?

Response	6	8	10	12	Total
No risk	21.6	16.3	10.2	10.8	15.1
Slight risk	20.4	22.9	26.5	30.8	24.8
Moderate risk	16.2	25.5	30.6	29.2	25.0
Great risk	41.9	35.3	32.7	29.2	35.2
N of Valid	167	153	147	130	597
N of Miss	5	5	16	5	31

Table 130: How much do you think people risk harming themselves (physically or in other ways) if they: have five or more drinks once or twice each weekend?

Response	6	8	10	12	Total	
No risk	19.0	18.8	9.3	3.1	13.1	
Slight risk	7.1	9.1	12.7	16.2	11.0	
Moderate risk	17.9	21.4	30.0	36.9	25.9	
Great risk	56.0	50.6	48.0	43.8	50.0	
N of Valid	168	154	150	130	602	
N of Miss	4	4	14	5	27	

Table 131: Have you ever used smokeless tobacco (chew, snuff, plug, dipping tobacco, or chewing tobacco)?

Response	6	8	10	12	Total
Never	98.2	86.4	86.7	76.9	87.7
Once or Twice	1.8	4.5	7.3	10.8	5.8
Once in a while but not regularly	0.0	3.9	2.0	5.4	2.7
Regularly in the past	0.0	4.5	1.3	3.1	2.2
Regularly now	0.0	0.6	2.7	3.8	1.7
N of Valid	167	154	150	130	601
N of Miss	5	4	14	5	28

Table 132: How often have you taken smokeless tobacco during the past 30 days?

Response	6	8	10	12	Total
Not at all	100.0	94.8	96.0	90.0	95.5
Once or twice	0.0	1.9	1.3	4.6	1.8
Once or twice per week	0.0	1.9	0.0	0.8	0.7
Three to five times per week	0.0	0.6	0.0	0.8	0.3
About once a day	0.0	0.0	0.0	0.8	0.2
More than once a day	0.0	0.6	2.7	3.1	1.5
N of Valid	167	155	150	130	602
N of Miss	5	3	14	5	27

Table 133: Have you ever smoked cigarettes?

Response	6	8	10	12	Total		
Never	94.6	78.1	74.0	51.9	76.0		
Once or Twice	5.4	11.6	15.3	23.3	13.3		
Once in a while but not regularly	0.0	7.1	4.7	8.5	4.8		
Regularly in the past	0.0	2.6	3.3	6.2	2.8		
Regularly now	0.0	0.6	2.7	10.1	3.0		
N of Valid	166	155	150	129	600		
N of Miss	6	3	14	6	29		

Table 134: How frequently have you smoked cigarettes during the past 30 days?

Response	6	8	10	12	Total
Not at all	98.8	92.9	93.4	80.0	91.9
Less than one cigarette per day	1.2	3.2	2.6	7.7	3.5
One to five cigarettes per day	0.0	3.9	2.0	6.9	3.0
About one-half pack per day	0.0	0.0	2.0	5.4	1.7
About one pack per day	0.0	0.0	0.0	0.0	0.0
About one and one-half packs per day	0.0	0.0	0.0	0.0	0.
Two packs or more per day	0.0	0.0	0.0	0.0	
N of Valid	167	155	151	130	
N of Miss	5	3	13	5	

Table 135: Which statement best describes rules about smoking inside your home?

Response	6	8	10	12	Total	
Smoking is not allowed anywhere inside	70.5	64.3	68.5	75.4	69.4	
your home						
Smoking is allowed in some places and at	7.2	11.7	9.4	3.8	8.2	
some times						
Smoking is allowed anywhere inside the	2.4	3.9	4.7	3.8	3.7	
home						
There are no rules about smoking inside	4.8	1.9	4.7	9.2	5.0	
the home						
I don't know	15.1	18.2	12.8	7.7	13.7	
N of Valid	166	154	149	130	599	
N of Miss	6	3	15	5	29	

Table 136: Which statement best describes rules about smoking in your family cars?

Response	6	8	10	12	Total	
Smoking is never allowed in any car	60.4	59.5	61.2	62.3	60.8	
Smoking is allowed sometimes or in some	12.8	14.4	14.3	13.1	13.6	
cars						
Smoking is allowed in any car anytime	2.4	3.9	4.1	4.6	3.7	
There are no rules about smoking in the	6.7	3.9	8.8	11.5	7.6	
car						
We do not have a family car	2.4	2.0	0.0	0.0	1.2	
I don't know	15.2	16.3	11.6	8.5	13.1	
N of Valid	164	153	147	130	594	
N of Miss	8	4	17	5	34	

Table 137: During this school year, were you taught in any of your classes about the dangers of tobacco use?

Response	6	8	10	12	Total	
Strongly agree	61.6	50.0	13.6	13.1	36.0	
Agree	19.5	30.7	44.2	17.7	28.1	
Disagree	3.7	6.7	15.0	23.8	11.7	
Strongly disagree	4.9	3.3	13.6	24.6	11.0	
I don't know	10.4	9.3	13.6	20.8	13.2	
N of Valid	164	150	147	130	591	
N of Miss	8	8	17	5	38	

Table 138: During the past 12 months, have you participated in any community activities to discourage people your age from using cigarettes, chewing tobacco, snuff, dip or cigars?

Response	6	8	10	12	Total	
Strongly agree 3	3.1	20.7	11.6	9.3	19.4	
Agree 1	9.0	27.3	23.1	19.4	22.2	
Disagree 1	1.0	16.7	22.4	27.1	18.8	
Strongly disagree 2	22.7	16.7	25.2	28.7	23.1	
I don't know 1	4.1	18.7	17.7	15.5	16.5	
N of Valid	163	150	147	129	589	
N of Miss	9	8	17	6	40	

Table 139: On how many occasions have you had alcoholic beverages (beer, wine or hard liquor) to drink in your lifetime - more than just a few sips?

Response 6	8	10	12	Total
0 86.1	64.9	50.0	35.1	60.6
1-2 11.4	17.5	18.9	14.5	15.5
3-5 1.2	5.8	6.1	8.4	5.2
6-9 0.6	3.2	3.4	7.6	3.5
10-19 0.0	4.5	9.5	9.2	5.5
20-39 0.6	2.6	5.4	9.9	4.3
40+ 0.0	1.3	6.8	15.3	5.3
N of Valid 166	154	148	131	599
N of Miss 6	4	16	4	30

Table 140: On how many occasions have you had beer, wine or hard liquor to drink during the past 30 days?

Response	6	8	10	12	Total
0	99.4	88.2	82.4	57.3	83.1
1-2	0.6	8.5	6.8	22.9	9.
3-5	0.0	2.6	5.4	11.5	
6-9	0.0	0.7	3.4	3.8	
10-19	0.0	0.0	0.7	3.1	
20-39	0.0	0.0	0.7	8.0	
40+	0.0	0.0	0.7	8.0	
N of Valid	166	153	148	131	
N of Miss	6	5	16	4	

Table 141: On how many occasions have you used marijuana (grass, pot) or hashish (hash, hash oil) in your lifetime?

Response	6	8	10	12	Total
0	99.4	94.2	85.0	66.2	87.2
1-2	0.6	2.6	4.8	9.2	4.0
3-5	0.0	1.3	4.1	1.5	1.
6-9	0.0	0.0	1.4	4.6	1
10-19	0.0	1.3	1.4	3.8	
20-39	0.0	0.6	0.7	4.6	
40+	0.0	0.0	2.7	10.0	
N of Valid	165	154	147	130	
N of Miss	7	4	17	5	

Table 142: On how many occasions have you used marijuana (grass, pot) or hashish (hash, hash oil) during the past 30 days?

Response	6	8	10	12	Total
0	100.0	98.7	95.2	82.3	94.6
1-2	0.0	0.0	2.7	6.9	2.2
3-5	0.0	1.3	0.0	1.5	0.7
6-9	0.0	0.0	0.0	2.3	0.5
10-19	0.0	0.0	0.7	0.0	0.2
20-39	0.0	0.0	0.0	2.3	0.
40+	0.0	0.0	1.4	4.6	1
N of Valid	166	154	147	130	í
N of Miss	6	4	17	5	

Table 143: On how many occasions have you used LSD or other psychedelics in your lifetime?

Response	6	8	10	12	Total
0	100.0	100.0	98.0	97.7	99.0
1-2	0.0	0.0	1.4	1.5	0.7
3-5	0.0	0.0	0.0	8.0	0.2
6-9	0.0	0.0	0.0	0.0	0.0
10-19	0.0	0.0	0.7	0.0	0.2
20-39	0.0	0.0	0.0	0.0	0.0
40+	0.0	0.0	0.0	0.0	0.0
N of Valid	165	154	147	131	597
N of Miss	7	4	17	4	32

Table 144: On how many occasions have you used LSD or other psychedelics during the past 30 days?

Response	6	8	10	12	Total	
0	100.0	100.0	100.0	100.0	100.0	
1-2	0.0	0.0	0.0	0.0	0.0	
3-5	0.0	0.0	0.0	0.0	0.0	
6-9	0.0	0.0	0.0	0.0	0.0	
10-19	0.0	0.0	0.0	0.0	0.0	
20-39	0.0	0.0	0.0	0.0	0.0	
40+	0.0	0.0	0.0	0.0	0.0	
N of Valid	165	154	146	131	596	
N of Miss	7	4	18	4	33	

Table 145: On how many occasions have you used cocaine or crack in your lifetime?

Response	6	8	10	12	Total	
0	100.0	98.7	98.6	97.7	98.8	
1-2	0.0	1.3	0.7	1.5	0.8	
3-5	0.0	0.0	0.0	0.0	0.0	
6-9	0.0	0.0	0.0	8.0	0.2	
10-19	0.0	0.0	0.0	0.0	0.0	
20-39	0.0	0.0	0.0	0.0	0.0	
40+	0.0	0.0	0.7	0.0	0.2	
N of Valid	166	154	146	131	597	
N of Miss	6	4	18	4	32	

Table 146: On how many occasions have you used cocaine or crack during the past 30 days?

Response	6	8	10	12	Total
0	100.0	100.0	99.3	99.2	99.7
1-2	0.0	0.0	0.0	0.0	0.0
3-5	0.0	0.0	0.0	0.0	0.0
6-9	0.0	0.0	0.0	0.8	0.2
10-19	0.0	0.0	0.0	0.0	0.0
20-39	0.0	0.0	0.0	0.0	0.0
40+	0.0	0.0	0.7	0.0	0.2
N of Valid	166	154	146	131	59
N of Miss	6	4	18	4	3

Table 147: On how many occasions have you sniffed glue, breathed the contents of an aerosol spray can, or inhaled other gases or sprays, in order to get high in your lifetime?

Response	6	8	10	12	Total
0	97.6	93.5	89.7	87.8	92.5
1-2	2.4	4.5	7.5	7.6	5.4
3-5	0.0	1.3	1.4	3.1	1.3
6-9	0.0	0.6	0.7	8.0	0.5
10-19	0.0	0.0	0.0	8.0	0.:
20-39	0.0	0.0	0.7	0.0	(
40+	0.0	0.0	0.0	0.0	
N of Valid	166	154	146	131	
N of Miss	6	4	18	4	

Table 148: On how many occasions have you sniffed glue, breathed the contents of an aerosol spray can, or inhaled other gases or sprays, in order to get high during the past 30 days?

Response	6	8	10	12	Total
0	99.4	98.7	98.6	99.2	99.0
1-2	0.6	1.3	0.7	8.0	0.8
3-5	0.0	0.0	0.7	0.0	0.2
6-9	0.0	0.0	0.0	0.0	0.0
10-19	0.0	0.0	0.0	0.0	0.0
20-39	0.0	0.0	0.0	0.0	0.0
40+	0.0	0.0	0.0	0.0	0.0
N of Valid	166	153	146	131	596
N of Miss	6	5	18	4	33

Table 149: On how many occasions have you used phenoxydine (pox, px, breeze) in your lifetime?

Response	6	8	10	12	Total
0	100.0	100.0	100.0	100.0	100.0
1-2	0.0	0.0	0.0	0.0	0.0
3-5	0.0	0.0	0.0	0.0	0.0
6-9	0.0	0.0	0.0	0.0	0.0
10-19	0.0	0.0	0.0	0.0	0.0
20-39	0.0	0.0	0.0	0.0	0.0
40+	0.0	0.0	0.0	0.0	0.0
N of Valid	166	153	146	131	596
N of Miss	6	5	18	4	33

Table 150: On how many occasions have you used phenoxydine (pox, px, breeze) during the past 30 days?

Response	6	8	10	12	Total
0	100.0	100.0	100.0	100.0	100.0
1-2	0.0	0.0	0.0	0.0	0.0
3-5	0.0	0.0	0.0	0.0	0.0
6-9	0.0	0.0	0.0	0.0	0.0
10-19	0.0	0.0	0.0	0.0	0.0
20-39	0.0	0.0	0.0	0.0	0.0
40+	0.0	0.0	0.0	0.0	0.0
N of Valid	165	154	146	131	596
N of Miss	7	4	18	4	33

Table 151: On how many occasions have you used sedatives (tranquilizers, such as Valium or Xanax, barbiturates, or sleeping pills) without a doctor telling you to take them, in your lifetime?

Response	6	8	10	12	Total
0	97.0	93.5	89.0	83.8	91.2
1-2	0.6	4.6	4.1	4.6	3.4
3-5	1.8	2.0	3.4	4.6	2.9
6-9	0.0	0.0	0.7	2.3	0.7
10-19	0.6	0.0	0.0	8.0	0.3
20-39	0.0	0.0	2.1	1.5	0.8
40+	0.0	0.0	0.7	2.3	0.7
N of Valid	165	153	145	130	593
N of Miss	7	5	19	5	36

Table 152: On how many occasions have you used sedatives (tranquilizers, such as Valium or Xanax, barbiturates, or sleeping pills) without a doctor telling you to take them, during the past 30 days?

Response	6	8	10	12	Total
0	100.0	96.8	93.8	91.5	95.8
1-2	0.0	2.6	4.1	4.6	2.
3-5	0.0	0.6	0.0	1.5	0
6-9	0.0	0.0	0.7	1.5	
10-19	0.0	0.0	1.4	8.0	
20-39	0.0	0.0	0.0	0.0	
40+	0.0	0.0	0.0	0.0	
N of Valid	165	154	146	130	İ
N of Miss	7	4	18	5	ĺ

Table 153: On how many occasions have you used methamphetamines (meth, speed, crank, crystal meth) in your lifetime?

Response	6	8	10	12	Total
0	99.4	100.0	100.0	99.2	99.7
1-2	0.6	0.0	0.0	0.0	0.2
3-5	0.0	0.0	0.0	0.0	0.0
6-9	0.0	0.0	0.0	0.0	0.0
10-19	0.0	0.0	0.0	0.0	0.0
20-39	0.0	0.0	0.0	0.8	0
40+	0.0	0.0	0.0	0.0	C
N of Valid	165	154	146	130	
N of Miss	7	4	18	5	

Table 154: On how many occasions have you used methamphetamines (meth, speed, crank, crystal meth) in the past 30 days?

Response	6	8	10	12	Total
0	100.0	100.0	100.0	100.0	100.0
1-2	0.0	0.0	0.0	0.0	0.0
3-5	0.0	0.0	0.0	0.0	0.0
6-9	0.0	0.0	0.0	0.0	0.0
10-19	0.0	0.0	0.0	0.0	0.0
20-39	0.0	0.0	0.0	0.0	0.0
40+	0.0	0.0	0.0	0.0	0.0
N of Valid	164	154	146	130	59
N of Miss	8	4	18	5	

Table 155: On how many occasions have you used stimulants, other than Methamphetamines (such as amphetamines, Ritalin or Dexedrine) without a doctor telling you to take them, in your lifetime?

Response	6	8	10	12	Total
0	100.0	99.3	98.6	89.2	97.1
1-2	0.0	0.0	0.7	4.6	1.2
3-5	0.0	0.7	0.0	2.3	0.7
6-9	0.0	0.0	0.0	0.0	0.0
10-19	0.0	0.0	0.0	8.0	0.2
20-39	0.0	0.0	0.0	2.3	0.5
40+	0.0	0.0	0.7	8.0	0.3
N of Valid	165	153	146	130	594
N of Miss	7	5	18	5	35

Table 156: On how many occasions have you used stimulants, other than Methamphetamines (such as amphetamines, Ritalin or Dexedrine) without a doctor telling you to take them, during the past 30 days?

Response	6	8	10	12	Total
0	100.0	99.3	99.3	96.9	99.0
1-2	0.0	0.7	0.7	3.1	1.0
3-5	0.0	0.0	0.0	0.0	0.0
6-9	0.0	0.0	0.0	0.0	0.0
10-19	0.0	0.0	0.0	0.0	0.
20-39	0.0	0.0	0.0	0.0	C
40+	0.0	0.0	0.0	0.0	
N of Valid	164	152	146	129	
N of Miss	8	6	18	6	

Table 157: On how many occasions have you used heroin or other opiates in your lifetime?

Response 6	8	10	12	Total
0 100.0	99.3	99.3	99.2	99.5
1-2 0.0	0.0	0.0	0.0	0.0
3-5 0.0	0.7	0.0	0.0	0.2
6-9 0.0	0.0	0.7	8.0	0.3
10-19 0.0	0.0	0.0	0.0	0.0
20-39 0.0	0.0	0.0	0.0	0.0
40+ 0.0	0.0	0.0	0.0	0.0
N of Valid 164	152	146	131	593
N of Miss 8	6	18	4	36

Table 158: On how many occasions have you used heroin or other opiates during the past 30 days?

Response	6	8	10	12	Total
0	100.0	100.0	100.0	100.0	100.0
1-2	0.0	0.0	0.0	0.0	0.0
3-5	0.0	0.0	0.0	0.0	0.0
6-9	0.0	0.0	0.0	0.0	0.0
10-19	0.0	0.0	0.0	0.0	0.0
20-39	0.0	0.0	0.0	0.0	0.0
40+	0.0	0.0	0.0	0.0	0.0
N of Valid	165	151	146	131	593
N of Miss	7	7	18	4	36

Table 159: On how many occasions have you used MDMA ('X', 'E', or ecstasy) in your lifetime?

Response	6	8	10	12	Total
0	100.0	100.0	98.6	96.2	98.8
1-2	0.0	0.0	1.4	2.3	0.8
3-5	0.0	0.0	0.0	8.0	0.2
6-9	0.0	0.0	0.0	8.0	0.2
10-19	0.0	0.0	0.0	0.0	0.0
20-39	0.0	0.0	0.0	0.0	0.0
40+	0.0	0.0	0.0	0.0	0.0
N of Valid	164	150	146	131	591
N of Miss	8	8	18	4	38

Table 160: On how many occasions have you used MDMA ('X', 'E', or ecstasy) during the past 30 days?

Response	6	8	10	12	Total	
0	100.0	100.0	100.0	100.0	100.0	
1-2	0.0	0.0	0.0	0.0	0.0	
3-5	0.0	0.0	0.0	0.0	0.0	
6-9	0.0	0.0	0.0	0.0	0.0	
10-19	0.0	0.0	0.0	0.0	0.0	
20-39	0.0	0.0	0.0	0.0	0.0	
40+	0.0	0.0	0.0	0.0	0.0	
N of Valid	165	149	146	130	590	
N of Miss	7	9	18	5	39	

Table 161: On how many occasions have you taken prescription drugs (such as Valium, Xanax, Ritalin, Adderall, OxyContin, Darvocet, or sleeping pills) on your own-that is, without a doctor telling you to take them in your lifetime?

Response	6	8	10	12	Total
0	97.0	88.7	89.0	77.1	88.5
1-2	0.6	6.7	2.7	8.4	4.4
3-5	0.6	1.3	4.1	3.8	2.4
6-9	1.2	2.0	2.1	3.8	2.2
10-19	0.0	0.7	0.7	1.5	0
20-39	0.6	0.0	0.7	1.5	
40+	0.0	0.7	0.7	3.8	
N of Valid	164	150	146	131	
N of Miss	8	8	18	4	

Table 162: On how many occasions have you taken prescription drugs (such as Valium, Xanax, Ritalin, Adderall, OxyContin, Darvocet, or sleeping pills) on your own-that is, without a doctor telling you to take them during the past 30 days?

Response	6	8	10	12	Total
0	98.8	92.0	93.8	89.2	93.7
1-2	0.6	6.7	3.4	7.7	
3-5	0.6	0.7	2.1	0.0	
6-9	0.0	0.7	0.0	8.0	
10-19	0.0	0.0	0.7	1.5	
20-39	0.0	0.0	0.0	0.0	
40+	0.0	0.0	0.0	8.0	
N of Valid	165	150	146	130	
N of Miss	7	8	18	5	

Table 163: On how many occasions have you taken non-prescription medicines such as diet pills (for example, Dietac, Dexatrim or Prolamine), stay-awake pills (for example No-Doz, Vivarin, or Wake), or cough or cold medicines (robos, DXM, etc.) to get high in your lifetime?

Response	6	8	10	12	Total
0	99.4	96.7	93.8	86.2	94.4
1-2	0.0	2.0	2.7	6.2	2
3-5	0.6	0.0	1.4	1.5	
6-9	0.0	0.0	0.0	2.3	
10-19	0.0	0.0	0.0	1.5	
20-39	0.0	0.0	0.0	0.0	
40+	0.0	1.3	2.1	2.3	
N of Valid	163	150	146	130	
N of Miss	9	8	18	5	

Table 164: On how many occasions have you taken non-prescription medicines such as diet pills (for example, Dietac, Dexatrim or Prolamine), stay-awake pills (for example No-Doz, Vivarin, or Wake), or cough or cold medicines (robos, DXM, etc.) to get high during the past 30 days?

Response	6	8	10	12	Total
0	98.2	96.7	97.9	93.9	96.8
1-2	1.8	1.3	1.4	2.3	1.7
3-5	0.0	1.3	0.0	3.1	1.0
6-9	0.0	0.7	0.7	0.0	0.3
10-19	0.0	0.0	0.0	8.0	0.:
20-39	0.0	0.0	0.0	0.0	(
40+	0.0	0.0	0.0	0.0	
N of Valid	164	150	146	131	
N of Miss	8	8	18	4	

Table 165: On how many occasions have you been drunk or very high from drinking alcoholic beverages during the past 30 days?

Response	6	8	10	12	Total
0	99.4	96.0	90.4	74.6	90.8
1-2	0.6	3.3	7.5	14.6	6.1
3-5	0.0	0.0	0.7	6.9	1.
6-9	0.0	0.0	0.7	3.1	0.8
10-19	0.0	0.7	0.0	0.0	0
20-39	0.0	0.0	0.0	8.0	
40+	0.0	0.0	0.7	0.0	
N of Valid	164	150	146	130	
N of Miss	8	8	18	5	

Table 166: On how many occasions have you drunk flavored alcoholic beverages, sometimes called 'alcopops' (like Mike's Hard Lemonade, Smirnoff Ice, Bacardi Breezers, etc.) in your lifetime?

Response	6	8	10	12	Total
0	98.2	75.5	61.4	49.2	72.5
1-2	1.2	8.6	16.6	11.5	9.2
3-5	0.0	7.9	6.2	7.7	5.3
6-9	0.0	5.3	2.1	10.0	4.1
10-19	0.6	1.3	9.7	5.4	4.1
20-39	0.0	0.7	3.4	8.5	2.9
40+	0.0	0.7	0.7	7.7	2.0
N of Valid	164	151	145	130	590
N of Miss	8	7	18	5	38

Table 167: On how many occasions have you drunk flavored alcoholic beverages, sometimes called 'alcopops' (like Mike's Hard Lemonade, Smirnoff Ice, Bacardi Breezers, etc.) during the past 30 days?

Response	6	8	10	12	Total
0	100.0	91.4	86.9	75.4	89.2
1-2	0.0	5.3	9.7	17.7	7.6
3-5	0.0	3.3	2.8	3.8	2.
6-9	0.0	0.0	0.0	1.5	0
10-19	0.0	0.0	0.7	8.0	
20-39	0.0	0.0	0.0	8.0	
40+	0.0	0.0	0.0	0.0	
N of Valid	164	151	145	130	
N of Miss	8	7	19	5	

Table 168: Think back over the last two weeks. How many times have you had five or more alcoholic drinks in a row?

Response	6	8	10	12	Total
None	99.4	96.7	89.4	79.4	91.8
Once	0.6	1.3	2.8	5.3	2.4
Twice	0.0	2.0	4.9	5.3	2.9
3-5 times	0.0	0.0	1.4	5.3	1.5
6-9 times	0.0	0.0	0.7	3.8	1.0
10 or more times	0.0	0.0	0.7	8.0	0.
N of Valid	160	150	142	131	5
N of Miss	12	8	22	4	4

Table 169: During the past 30 days, how many times did you ride in a car or other vehicle driven by someone who had been drinking alcohol?

Response	6	8	10	12	Total
0 times	88.8	74.5	79.4	70.8	78.8
1 time	6.2	12.1	13.5	18.5	12.2
2 or 3 times	3.1	5.4	3.5	6.2	4.5
4 or 5 times	0.0	2.0	1.4	1.5	1.2
6 or more times	1.9	6.0	2.1	3.1	3
N of Valid	161	149	141	130	Ē
N of Miss	11	9	23	5	

Table 170: During the past 30 days, how many times did you drive a car or other vehicle when you had been drinking alcohol?

Response	6	8	10	12	Total	
I did not drive a car in the past 30 days	53.9	50.0	30.7	12.3	37.8	
0 times	44.8	47.3	67.9	77.7	58.6	
1 time	1.3	0.0	0.7	5.4	1.7	
2 or 3 times	0.0	1.4	0.7	2.3	1.0	
4 or 5 times	0.0	0.0	0.0	2.3	0.5	
6 or more times	0.0	1.4	0.0	0.0	0.3	
N of Valid	154	148	140	130	572	
N of Miss	13	9	22	5	49	

Table 171: If you drank alcohol (not just a sip or taste) in the past year, how did you usually get it?

Response	6	8	10	12	To
I did not drink alcohol in the past year	93.5	70.3	60.0	45.7	68
I bought it myself with a fake ID	0.0	0.0	0.0	0.0	
I bought it myself without a fake ID	0.0	0.7	0.7	0.8	
I got it from someone I know age 21 or older	1.3	4.8	3.6	24.8	
I got it from someone I know under age 21	0.0	4.1	11.4	11.6	
I got it from my brother or sister	0.0	1.4	1.4	2.3	
I got it from home with my parents' per-	0.0	2.1	7.9	4.7	
mission I got it from home without my parents' permission	0.6	4.8	1.4	0.8	
I got it from another relative	0.6	0.7	5.0	1.6	
A stranger bought it for me	0.0	0.0	1.4	0.0	
I took it from a store or shop	0.0	0.0	0.0	0.8	
Other	3.9	11.0	7.1	7.0	
N of Valid	154	145	140	129	
N of Miss	18	13	23	4	

Table 172: If you drank alcohol (not just a sip or taste) in the past year, where did you usually drink it?

Response	6	8	10	12	Total
I did not drink alcohol in the past year	96.7	75.9	61.2	45.6	71.1
at my home	2.6	10.3	12.9	6.4	8.0
at someone else's home	0.7	9.0	18.7	35.2	15.0
at an open area like a park, beach, field,	0.0	4.1	4.3	6.4	3.6
back road, woods, or a street corner					
at a sporting event or concert	0.0	0.0	0.7	8.0	0.4
at a restaurant, bar, or a nightclub	0.0	0.0	0.0	4.0	0.9
at an empty building or a construction	0.0	0.0	0.0	0.0	0.0
site					
at a hotel/motel	0.0	0.7	0.0	8.0	0.4
in a car	0.0	0.0	2.2	8.0	0.7
at school	0.0	0.0	0.0	0.0	0.0
N of Valid	152	145	139	125	561
N of Miss	20	13	24	6	6

Table 173: During the last month, about how many marijuana cigarettes, or the equivalent, did you smoke a day, on the average?

Response	6	8	10	12	Total
None	99.4	95.3	93.5	83.8	93.4
Less than 1 a day	0.6	2.7	0.7	6.2	2.4
1 a day	0.0	0.7	0.0	8.0	0.3
2-3 a day	0.0	0.7	2.9	4.6	1.9
4-6 a day	0.0	0.7	2.9	3.8	1.7
7-10 a day	0.0	0.0	0.0	8.0	0.2
11 or more a day	0.0	0.0	0.0	0.0	0.0
N of Valid	160	149	139	130	578
N of Miss	12	9	25	5	51

Table 174: How wrong would most adults (over 21) in your neighborhood think it is for kids your age: to use marijuana?

Response	6	8	10	12	Total
Very wrong	91.6	91.3	79.6	71.3	84.0
Wrong	6.5	5.4	12.4	19.4	10.5
A little bit wrong	1.9	2.7	5.1	7.0	4.0
Not wrong at all	0.0	0.7	2.9	2.3	1.4
N of Valid	155	149	137	129	57
N of Miss	17	9	27	6	5

Table 175: How wrong would most adults (over 21) in your neighborhood think it is for kids your age: to drink alcohol?

Response	6	8	10	12	Total		
Very wrong	85.9	67.1	54.0	47.3	64.6		
Wrong	9.0	17.8	23.4	23.3	18.0		
A little bit wrong	3.8	10.3	14.6	24.0	12.7		
Not wrong at all	1.3	4.8	8.0	5.4	4.8		
N of Valid	156	146	137	129	568		
N of Miss	16	11	27	6	60		

Table 176: How wrong would most adults (over 21) in your neighborhood think it is for kids your age: to smoke cigarettes?

Response	6	8	10	12	Total	
Very wrong	87.8	73.3	62.8	51.2	69.7	
Wrong	8.3	17.1	21.2	20.9	16.5	
A little bit wrong	3.2	6.2	10.2	18.6	9.2	
Not wrong at all	0.6	3.4	5.8	9.3	4.6	
N of Valid	156	146	137	129	568	
N of Miss	16	12	27	6	61	

Table 177: How much do each of the following statements describe your neighborhood? crime and/or drug selling

Response	6	8	10	12	Total	
NO!	78.2	76.9	68.1	66.9	72.8	
no	14.1	14.7	19.9	18.5	16.7	
yes	3.8	4.2	10.6	10.0	7.0	
YES!	3.8	4.2	1.4	4.6	3.5	
N of Valid	156	143	141	130	570	
N of Miss	16	15	23	5	59	

Table 178: How much do each of the following statements describe your neighborhood? fights

Response	6	8	10	12	Total			
NO!	71.5	63.4	61.0	65.4	65.5			
no	9.5	16.2	22.7	23.1	17.5			
yes	12.7	16.2	12.1	7.7	12.3			
YES!	6.3	4.2	4.3	3.8	4.7			
N of Valid	158	142	141	130	571			
N of Miss	14	15	23	5	57			

Table 179: How much do each of the following statements describe your neighborhood? lots of empty or abandoned buildings

Response	6	8	10	12	Total		
NO!	71.8	66.4	64.5	66.9	67.5		
no	19.2	20.3	20.6	23.8	20.9		
yes	7.7	8.4	12.8	6.9	8.9		
YES!	1.3	4.9	2.1	2.3	2.6		
N of Valid	156	143	141	130	570		
N of Miss	16	15	23	5	59		

Table 180: How much do each of the following statements describe your neighborhood? lots of graffiti

Response	6	8	10	12	Total
NO! 8	0.1	76.6	73.8	80.8	77.8
no 1:	2.8	17.7	22.7	14.6	16.9
yes	3.8	3.5	2.8	3.1	3.3
YES!	3.2	2.1	0.7	1.5	1.9
N of Valid 1	156	141	141	130	568
N of Miss	16	17	23	5	61

Table 181: If I had to move, I would miss the neighborhood I now live in.

Response	6	8	10	12	Total	
NO!	19.9	19.0	11.4	16.3	16.8	
no	7.1	7.0	25.0	12.4	12.7	
yes	24.4	33.1	32.9	31.0	30.2	
YES!	48.7	40.8	30.7	40.3	40.4	
N of Valid	156	142	140	129	567	
N of Miss	15	16	23	6	60	

Table 182: My neighbors notice when I am doing a good job and let me know about it.

Response	6	8	10	12	Total	
NO!	36.4	29.4	34.0	27.1	31.9	
no	20.1	35.7	44.0	38.8	34.2	
yes	24.0	23.8	15.6	23.3	21.7	
YES!	19.5	11.2	6.4	10.9	12.2	
N of Valid	154	143	141	129	567	
N of Miss	18	15	23	6	62	

Table 183: I like my neighborhood.

Response	6	8	10	12	Total	
NO!	10.9	8.4	5.6	7.8	8.3	
no	4.5	7.0	16.2	11.7	9.7	
yes	32.7	46.9	51.4	39.8	42.5	
YES!	51.9	37.8	26.8	40.6	39.5	
N of Valid	156	143	142	128	569	
N of Miss	16	15	22	7	60	

Table 184: There are lots of adults in my neighborhood I could talk to about something important.

Response	6	8	10	12	Total	
NO!	29.5	23.9	28.4	28.7	27.6	
no	21.2	23.9	34.0	38.8	29.0	
yes	21.8	33.1	25.5	17.8	24.6	
YES!	27.6	19.0	12.1	14.7	18.7	
N of Valid	156	142	141	129	568	
N of Miss	16	16	23	6	61	

Table 185: I'd like to get out of my neighborhood.

Response	6	8	10	12	Total	
NO!	61.0	50.4	30.7	41.9	46.5	
no	24.0	31.2	37.9	31.8	31.0	
yes	6.5	7.8	19.3	15.5	12.1	
YES!	8.4	10.6	12.1	10.9	10.5	
N of Valid	154	141	140	129	564	
N of Miss	18	17	24	6	65	

Table 186: There are people in my neighborhood who are proud of me when I do something well.

Response	6	8	10	12	Total
NO!	23.7	16.2	21.0	18.0	19.9
no	15.4	26.1	29.7	24.2	23.6
yes	26.3	37.3	38.4	37.5	34.6
YES!	34.6	20.4	10.9	20.3	22.0
N of Valid	156	142	138	128	564
N of Miss	16	16	26	7	65

Table 187: There are people in my neighborhood who encourage me to do my best.

Response	6	8	10	12	Total	
NO!	22.7	16.9	22.5	14.1	19.2	
no	16.9	19.7	23.9	25.8	21.4	
yes	24.7	35.2	39.9	39.1	34.3	
YES!	35.7	28.2	13.8	21.1	25.1	
N of Valid	154	142	138	128	562	
N of Miss	18	16	26	7	67	

Table 188: I feel safe in my neighborhood.

Response	6	8	10	12	Total	
NO!	11.0	10.6	3.6	4.7	7.6	
no	7.7	11.3	12.3	6.3	9.4	
yes	22.6	39.4	51.4	39.1	37.7	
YES!	58.7	38.7	32.6	50.0	45.3	
N of Valid	155	142	138	128	563	
N of Miss	17	16	26	7	66	

Table 189: Which of the following activities for people your age are available in your community? sports teams?

Response	6	8	10	12	Total
No	10.9	10.5	5.8	11.9	9.8
Yes	89.1	89.5	94.2	88.1	90.2
N of Valid	156	143	137	126	562
N of Miss	16	15	27	9	67

Table 190: Which of the following activities for people your age are available in your community? scouting?

Response	6	8	10	12	Total	
No	43.1	36.4	38.5	38.1	39.1	
Yes	56.9	63.6	61.5	61.9	60.9	
N of Valid	153	143	135	126	557	
N of Miss	19	15	29	9	72	

Table 191: Which of the following activities for people your age are available in your community? boys and girls clubs?

Response	6	8	10	12	Total	
No	31.2	25.2	45.5	37.6	34.5	
Yes	68.8	74.8	54.5	62.4	65.5	
N of Valid	157	143	134	125	559	
N of Miss	15	15	30	10	70	

Table 192: Which of the following activities for people your age are available in your community? 4-H clubs?

Response	6	8	10	12	Total	
No	18.8	26.1	31.3	29.4	26.1	
Yes	81.2	73.9	68.7	70.6	73.9	
N of Valid	154	142	134	126	556	
N of Miss	18	16	30	9	73	

Table 193: Which of the following activities for people your age are available in your community? service clubs?

Response	6	8	10	12	Total	
No	43.9	45.4	37.6	43.2	42.6	
Yes	56.1	54.6	62.4	56.8	57.4	
N of Valid	148	141	133	125	547	
N of Miss	24	17	31	10	82	

Table 194: If a kid smoked marijuana in your neighborhood would he or she be caught by the police?

Response	6	8	10	12	Total	
NO!	16.9	22.7	14.5	30.7	21.0	
no	11.7	30.5	49.6	48.8	34.0	
yes	26.6	25.5	26.7	11.0	22.8	
YES!	44.8	21.3	9.2	9.4	22.2	
N of Valid	154	141	131	127	553	
N of Miss	18	17	33	8	76	

Table 195: If a kid drank some beer, wine or hard liquor (for example, vodka, whiskey, or gin) in your neighborhood would he or she be caught by the police?

Response	6	8	10	12	Total	
NO!	18.6	27.7	26.7	37.8	27.2	
no	17.3	35.5	51.1	50.4	37.5	
yes	26.9	21.3	15.3	7.1	18.2	
YES!	37.2	15.6	6.9	4.7	17.1	
N of Valid	156	141	131	127	555	
N of Miss	16	17	33	8	74	

Table 196: If a kid carried a handgun in your neighborhood would he or she be caught by the police?

Response	6	8	10	12	Total	
NO!	17.6	17.3	16.8	29.1	20.0	
no	10.5	20.9	38.2	40.9	26.7	
yes	19.0	36.0	26.7	15.7	24.4	
YES!	52.9	25.9	18.3	14.2	28.9	
N of Valid	153	139	131	127	550	
N of Miss	19	18	33	8	78	

Table 197: If you wanted to get some cigarettes, how easy would it be for you to get some?

Response	6	8	10	12	Total	
Very hard	78.1	56.3	31.8	13.4	46.3	
Sort of hard	6.2	17.4	18.2	5.5	11.8	
Sort of easy	6.2	10.4	22.0	26.0	15.7	
Very easy	9.6	16.0	28.0	55.1	26.2	
N of Valid	146	144	132	127	549	
N of Miss	25	14	32	8	79	

Table 198: If you wanted to get some beer, wine or hard liquor (for example, vodka, whiskey, or gin), how easy would it be for you to get some?

Response	6	8	10	12	Total
Very hard	74.5	44.8	25.0	11.1	40.1
Sort of hard	8.3	19.6	13.6	13.5	13.7
Sort of easy	9.0	20.3	30.3	35.7	23.3
Very easy	8.3	15.4	31.1	39.7	22.9
N of Valid	145	143	132	126	546
N of Miss	27	15	32	9	83

Table 199: If you wanted to get a drug like cocaine, LSD, or amphetamines, how easy would it be for you to get some?

Response	6	8	10	12	Total
Very hard	91.1	89.6	68.2	56.7	77.2
Sort of hard	4.8	6.9	20.5	23.6	13.5
Sort of easy	2.1	1.4	7.6	11.0	5.3
Very easy	2.1	2.1	3.8	8.7	4.0
N of Valid	146	144	132	127	549
N of Miss	26	14	32	8	80

Table 200: If you wanted to get a handgun, how easy would it be for you to get one?

Response	6	8	10	12	Total	
Very hard	75.5	61.1	66.7	34.6	60.1	
Sort of hard	11.9	15.3	12.9	29.1	17.0	
Sort of easy	4.9	11.1	9.1	17.3	10.4	
Very easy	7.7	12.5	11.4	18.9	12.5	
N of Valid	143	144	132	127	546	
N of Miss	28	14	32	8	82	

Table 201: If you wanted to get some marijuana, how easy would it be for you to get some?

Response	6	8	10	12	Total	
Very hard	91.0	80.6	47.7	22.8	62.0	
Sort of hard	2.8	6.3	13.6	11.0	8.2	
Sort of easy	0.7	6.9	16.7	16.5	9.9	
Very easy	5.5	6.3	22.0	49.6	19.9	
N of Valid	145	144	132	127	548	
N of Miss	27	14	32	8	81	

Table 202: During the past 12 months, have you participated in any alcohol prevention programs or seen any alcohol prevention messages in your school or community? Yes, a school-based program focused on preventing underage drinking and driving.

Response	6	8	10	12	Total
No	61.0	61.4	80.5	88.1	72.0
Yes	39.0	38.6	19.5	11.9	28.0
N of Valid	172	158	164	135	629
N of Miss	0	0	0	0	0

Table 203: During the past 12 months, have you participated in any alcohol prevention programs or seen any alcohol prevention messages in your school or community? Yes, a community-based program focused on preventing underage drinking and/or drinking and driving (for example, through your church or temple or through youth groups like Boys and Girls Club or 4-H).

Response	6	8	10	12	Total
No	87.2	92.4	92.1	95.6	91.6
Yes	12.8	7.6	7.9	4.4	8.4
N of Valid	172	158	164	135	629
N of Miss	0	0	0	0	0

Table 204: During the past 12 months, have you participated in any alcohol prevention programs or seen any alcohol prevention messages in your school or community? Yes, a media campaign addressing underage drinking and/or drinking and driving (for example, newspaper ads, posters, pamphlets, radio, TV).

Response	6	8	10	12	Total
No 86	6.6	87.3	87.8	86.7	87.1
Yes 13	3.4	12.7	12.2	13.3	12.9
N of Valid 1	172	158	164	135	629
N of Miss	0	0	0	0	0

Table 205: During the past 12 months, have you participated in any alcohol prevention programs or seen any alcohol prevention messages in your school or community? No

Response	6	8	10	12	Total	
No	57.6	58.9	51.2	31.1	50.6	
Yes	42.4	41.1	48.8	68.9	49.4	
N of Valid	172	158	164	135	629	
N of Miss	0	0	0	0	0	

Table 206: How wrong do your parents feel it would be for YOU to: drink beer, wine or hard liquor (for example, vodka, whiskey or gin) regularly?

Response	6	8	10	12	Total
Very wrong	90.7	79.2	64.6	46.8	71.5
Wrong	7.3	13.2	16.2	29.4	16.0
A little bit wrong	2.0	6.3	16.2	19.8	10.5
Not wrong at all	0.0	1.4	3.1	4.0	2.0
N of Valid	150	144	130	126	550
N of Miss	22	14	34	9	79

Table 207: How wrong do your parents feel it would be for YOU to: smoke cigarettes?

Response	6	8	10	12	Total
Very wrong	96.0	88.8	81.5	66.7	84.0
Wrong	2.7	8.4	16.2	21.4	11.7
A little bit wrong	1.3	2.1	2.3	6.3	2.9
Not wrong at all	0.0	0.7	0.0	5.6	1.5
N of Valid	150	143	130	126	549
N of Miss	22	15	34	9	80

Table 208: How wrong do your parents feel it would be for YOU to: smoke marijuana?

Response	6	8	10	12	Total	
Very wrong	98.0	94.4	93.1	81.5	92.2	
Wrong	0.7	2.8	3.1	10.5	4.0	
A little bit wrong	0.7	2.1	2.3	3.2	2.0	
Not wrong at all	0.7	0.7	1.5	4.8	1.8	
N of Valid	150	144	130	124	548	
N of Miss	22	14	34	11	81	

Table 209: How wrong do your parents feel it would be for YOU to: steal something worth more than \$5?

Response	6	8	10	12	Total
Very wrong	91.3	88.9	80.8	81.7	86.0
Wrong	7.3	9.7	15.4	15.9	11.8
A little bit wrong	0.7	0.7	3.1	1.6	1.5
Not wrong at all	0.7	0.7	8.0	8.0	0.7
N of Valid	150	144	130	126	550
N of Miss	22	14	34	9	79

Table 210: How wrong do your parents feel it would be for YOU to: draw graffiti, write things, or draw pictures on buildings or other property (without the owner's permission)?

Response	6	8	10	12	Total
Very wrong	91.9	86.8	87.7	83.3	87.6
Wrong	4.7	9.7	10.0	12.7	9.1
A little bit wrong	1.3	2.1	2.3	2.4	2.0
Not wrong at all	2.0	1.4	0.0	1.6	1.
N of Valid	149	144	130	126	54
N of Miss	23	14	34	9	8

Table 211: How wrong do your parents feel it would be for YOU to: pick a fight with someone?

Response	6	8	10	12	Total
Very wrong	74.7	59.7	54.6	65.9	64.0
Wrong	16.7	27.8	32.3	23.8	24.9
A little bit wrong	8.7	9.7	10.8	8.7	9.5
Not wrong at all	0.0	2.8	2.3	1.6	1.6
N of Valid	150	144	130	126	550
N of Miss	22	14	34	9	79

Table 212: During the past 12 months, have you talked with at least one of your parents about the dangers of underage drinking and/or drinking and driving? By parents, we mean either your biological parents, adoptive parents, stepparents, or adult guardians - whether or not they live with you.

Response	6	8	10	12	Total	
No	47.9	58.4	58.6	59.7	55.9	
Yes	52.1	41.6	41.4	40.3	44.1	
N of Valid	144	137	128	124	533	
N of Miss	28	21	36	10	95	

Table 213: Have any of your brothers or sisters ever: drunk beer, wine or hard liquor (for example, vodka, whiskey or gin)?

Response	6	8	10	12	Total	
No	78.3	51.7	36.2	36.2	51.8	
Yes	17.8	43.4	56.2	58.3	42.8	
I don't have any brothers or sisters	3.9	4.9	7.7	5.5	5.4	
N of Valid	152	143	130	127	552	
N of Miss	20	15	34	8	77	

Table 214: Have any of your brothers or sisters ever: smoked marijuana?

Response	6	8	10	12	Total			
No	93.3	84.5	66.2	66.9	78.5			
Yes	2.0	10.6	26.2	27.6	15.8			
I don't have any brothers or sisters	4.7	4.9	7.7	5.5	5.6			
N of Valid	150	142	130	127	549			
N of Miss	22	16	34	8	80			

Table 215: Have any of your brothers or sisters ever: smoked cigarettes?

Response	6	8	10	12	Total	
No	76.8	69.0	49.2	59.5	64.3	
Yes	18.5	26.1	43.1	34.9	30.1	
I don't have any brothers or sisters	4.6	4.9	7.7	5.6	5.6	
N of Valid	151	142	130	126	549	
N of Miss	21	16	34	9	80	

Table 216: Have any of your brothers or sisters ever: taken a handgun to school?

Response	6	8	10	12	Total
No	95.4	95.0	92.3	94.5	94.4
Yes	0.7	0.0	0.0	0.0	0.2
I don't have any brothers or sisters	3.9	5.0	7.7	5.5	5.5
N of Valid	152	141	130	127	550
N of Miss	20	17	34	8	79

Table 217: Have any of your brothers or sisters ever: been suspended or expelled from school?

Response	6	8	10	12	Total	
No	77.9	65.5	50.8	62.2	64.6	
Yes	18.1	29.6	41.5	32.3	29.9	
I don't have any brothers or sisters	4.0	4.9	7.7	5.5	5.5	
N of Valid	149	142	130	127	548	
N of Miss	22	16	34	8	80	

Table 218: The rules in my family are clear.

Response	6	8	10	12	Total	
NO!	3.3	4.3	1.5	1.6	2.7	
no	4.0	11.3	8.5	11.8	8.7	
yes	29.1	33.3	43.8	43.3	37.0	
YES!	63.6	51.1	46.2	43.3	51.5	
N of Valid	151	141	130	127	549	
N of Miss	21	17	34	8	80	

Table 219: People in my family often insult or yell at each other.

Response	6	8	10	12	Total	
NO!	40.5	33.1	15.5	25.4	29.2	
no	33.8	31.7	41.1	42.9	37.1	
yes	18.2	26.1	29.5	23.8	24.2	
YES!	7.4	9.2	14.0	7.9	9.5	
N of Valid	148	142	129	126	545	
N of Miss	23	16	35	9	83	

Table 220: When I am not at home, one of my parents knows where I am and who I am with.

Response	6	8	10	12	Total
NO!	4.0	5.7	2.3	5.5	4.4
no	0.7	3.6	6.3	10.2	5.0
yes	22.1	34.3	46.9	44.1	36.2
YES!	73.2	56.4	44.5	40.2	54.4
N of Valid	149	140	128	127	544
N of Miss	22	18	36	8	84

Table 221: We argue about the same things in my family over and over.

Response	6	8	10	12	Total	
NO!	52.0	25.5	14.8	22.0	29.5	
no	26.0	36.9	32.0	33.1	31.9	
yes	16.0	25.5	32.0	29.9	25.5	
YES!	6.0	12.1	21.1	15.0	13.2	
N of Valid	150	141	128	127	546	
N of Miss	21	17	36	8	82	

Table 222: If you drank some beer or wine or liquor (for example, vodka, whiskey, or gin) without your parents' permission, would you be caught by your parents?

Response	6	8	10	12	Total
NO!	11.3	17.0	15.7	16.5	15.0
no	2.7	17.0	34.6	40.2	22.6
yes	9.3	17.0	23.6	22.0	17.6
YES!	76.7	48.9	26.0	21.3	44.8
N of Valid	150	141	127	127	545
N of Miss	22	17	37	8	84

Table 223: My family has clear rules about alcohol and drug use.

Response	6	8	10	12	Total	
NO!	7.4	5.0	3.2	3.9	5.0	
no	2.7	12.2	10.3	13.4	9.4	
yes	14.1	25.2	38.9	37.0	28.1	
YES!	75.8	57.6	47.6	45.7	57.5	
N of Valid	149	139	126	127	541	
N of Miss	23	18	37	8	86	

Table 224: If you carried a handgun without your parents' permission, would you be caught by your parents?

Response	6	8	10	12	Total	
NO!	8.1	11.7	7.1	7.9	8.7	
no	2.0	8.0	12.7	21.4	10.6	
yes	9.4	19.7	32.5	21.4	20.3	
YES!	80.5	60.6	47.6	49.2	60.4	
N of Valid	149	137	126	126	538	
N of Miss	23	21	38	9	91	

Table 225: If you skipped school would you be caught by your parents?

Response	6	8	10	12	Total	
NO!	3.3	8.0	12.7	15.1	9.4	
no	4.6	14.5	15.1	28.6	15.2	
yes	10.6	18.8	34.1	31.0	22.9	
YES!	81.5	58.7	38.1	25.4	52.5	
N of Valid	151	138	126	126	541	
N of Miss	21	19	38	9	87	

Table 226: Do you feel very close to your mother?

Response	6	8	10	12	Total	
NO!	3.4	6.4	4.0	6.5	5.0	
no	5.4	6.4	15.1	19.4	11.2	
yes	12.8	25.0	34.1	38.7	27.0	
YES!	78.4	62.1	46.8	35.5	56.9	
N of Valid	148	140	126	124	538	
N of Miss	24	18	38	11	91	

Table 227: Do you share your thoughts and feelings with your mother?

Response	6	8	10	12	Total	
NO!	14.8	13.8	11.2	10.5	12.7	
no	12.1	20.3	31.2	35.5	24.1	
yes	18.1	28.3	33.6	28.2	26.7	
YES!	55.0	37.7	24.0	25.8	36.6	
N of Valid	149	138	125	124	536	
N of Miss	23	20	39	11	93	

Table 228: My parents ask me what I think before most family decisions affecting me are made.

Response	6	8	10	12	Total	
NO!	12.6	14.5	12.7	11.9	12.9	
no	16.8	23.2	29.4	27.8	24.0	
yes	22.4	40.6	43.7	42.1	36.8	
YES!	48.3	21.7	14.3	18.3	26.3	
N of Valid	143	138	126	126	533	
N of Miss	29	20	38	9	96	

Table 229: Do you share your thoughts and feelings with your father?

Response	6	8	10	12	Total		
NO!	18.5	22.6	27.0	25.4	23.2		
no	16.4	28.5	38.9	33.3	28.8		
yes	28.1	28.5	23.0	24.6	26.2		
YES!	37.0	20.4	11.1	16.7	21.9		
N of Valid	146	137	126	126	535		
N of Miss	26	21	38	9	94		

Table 230: Do you enjoy spending time with your mother?

Response	6	8	10	12	Total	
NO!	2.7	5.8	2.4	4.8	3.9	
no	2.0	6.5	10.3	10.3	7.1	
yes	18.4	34.1	48.4	47.6	36.3	
YES!	76.9	53.6	38.9	37.3	52.7	
N of Valid	147	138	126	126	537	
N of Miss	25	20	38	9	92	

Table 231: Do you enjoy spending time with your father?

Response	6	8	10	12	Total	
NO!	6.2	12.5	12.6	12.7	10.8	
no	4.8	5.1	15.0	11.1	8.8	
yes	15.8	33.1	41.7	45.2	33.3	
YES!	73.3	49.3	30.7	31.0	47.1	
N of Valid	146	136	127	126	535	
N of Miss	26	22	37	9	94	

Table 232: If I had a personal problem, I could ask my mom or dad for help.

Response	6	8	10	12	Total		
NO!	5.4	6.5	7.1	10.3	7.2		
no	4.1	9.4	12.6	15.1	10.0		
yes	16.3	30.4	47.2	40.5	32.9		
YES!	74.1	53.6	33.1	34.1	49.8		
N of Valid	147	138	127	126	538		
N of Miss	25	20	37	9	91		

Table 233: Do you feel very close to your father?

Response	6	8	10	12	Total	
NO!	7.6	12.5	18.3	19.2	14.1	
no	5.5	11.0	25.4	16.8	14.3	
yes	17.2	27.9	36.5	38.4	29.5	
YES!	69.7	48.5	19.8	25.6	42.1	
N of Valid	145	136	126	125	532	
N of Miss	27	21	38	10	96	

Table 234: My parents give me lots of chances to do fun things with them.

Response	6	8	10	12	Total	
NO!	4.1	11.6	6.4	11.1	8.2	
no	6.8	10.9	28.0	29.4	18.1	
yes	21.8	36.2	39.2	38.9	33.6	
YES!	67.3	41.3	26.4	20.6	40.1	
N of Valid	147	138	125	126	536	
N of Miss	25	20	38	9	92	

Table 235: My parents ask if I've gotten my homework done.

Response	6	8	10	12	Total
NO!	1.4	6.6	6.2	7.2	5.2
no	2.7	5.1	10.0	10.4	6.9
yes	12.8	36.5	48.5	48.8	35.7
YES!	83.1	51.8	35.4	33.6	52.2
N of Valid	148	137	130	125	540
N of Miss	24	21	34	10	89

Table 236: People in my family have serious arguments.

Response	6	8	10	12	Total	
NO!	40.1	34.6	16.9	28.0	30.3	
no	40.1	39.0	46.9	44.0	42.4	
yes	10.9	19.9	24.6	18.4	18.2	
YES!	8.8	6.6	11.5	9.6	9.1	
N of Valid	147	136	130	125	538	
N of Miss	25	22	34	10	91	

Table 237: Would your parents know if you did not come home on time?

Response	6	8	10	12	Total
NO!	5.4	6.6	3.9	5.6	5.4
no	4.7	9.6	9.4	10.5	8.4
yes	20.9	30.1	48.8	48.4	36.3
YES!	68.9	53.7	37.8	35.5	49.9
N of Valid	148	136	127	124	535
N of Miss	24	22	37	11	94

Table 238: It is important to be honest with your parents, even if they become upset or you get punished.

Response	6	8	10	12	Total	
NO!	2.7	5.9	3.1	5.6	4.3	
no	4.1	10.3	11.0	16.0	10.1	
yes	14.3	28.7	44.9	45.6	32.5	
YES!	78.9	55.1	40.9	32.8	53.1	
N of Valid	147	136	127	125	535	
N of Miss	25	22	37	10	94	

Table 239: My parents notice when I am doing a good job and let me know about it.

Response	6	8	10	12	Total	
Never or Almost Never	5.5	8.6	8.0	8.1	7.5	
Sometimes	11.6	22.1	35.2	25.8	23.2	
Often	33.6	27.1	34.4	37.1	32.9	
All the time	49.3	42.1	22.4	29.0	36.4	
N of Valid	146	140	125	124	535	
N of Miss	26	18	39	11	94	

Table 240: How often do your parents tell you they're proud of you for something you've done?

Response	6	8	10	12	Total	
Never or Almost Never	3.4	9.3	12.8	6.5	7.9	
Sometimes	12.3	19.3	26.4	27.4	20.9	
Often	24.0	30.7	37.6	33.9	31.2	
All the time	60.3	40.7	23.2	32.3	40.0	
N of Valid	146	140	125	124	535	
N of Miss	26	18	39	11	94	

Table 241: How many brothers and sisters, including stepbrothers and stepsisters, do you have that are younger than you?

Response	6	8	10	12	Total
0	34.5	38.1	35.5	33.1	35.3
1	28.9	27.3	26.6	30.6	28.4
2	17.6	18.0	16.1	16.9	17.2
3	12.0	5.8	8.1	6.5	8.1
4	2.8	4.3	8.1	3.2	4.5
5	1.4	3.6	2.4	5.6	3.2
6 or more	2.8	2.9	3.2	4.0	3.2
N of Valid	142	139	124	124	529
N of Miss	29	18	39	11	97

Table 242: How many brothers and sisters, including stepbrothers and stepsisters, do you have that are older than you?

Response	6	8	10	12	Total	
0	29.7	31.4	25.2	29.8	29.1	
1	30.3	20.7	31.7	34.7	29.1	
2	14.5	25.0	16.3	15.3	17.9	
3	13.8	12.1	12.2	10.5	12.2	
4	4.1	5.7	8.1	4.0	5.5	
5	4.8	2.1	2.4	2.4	3.0	
6 or more	2.8	2.9	4.1	3.2	3.2	
N of Valid	145	140	123	124	532	
N of Miss	27	18	41	11	97	

Table 243: Have you changed homes in the past year (the last 12 months)?

Response	6	8	10	12	Total	
No	66.0	84.2	75.4	79.0	76.0	
Yes	34.0	15.8	24.6	21.0	24.0	
N of Valid	144	139	122	124	529	
N of Miss	28	19	42	11	100	

Table 244: How many times have you changed homes since kindergarten?

Response	6	8	10	12	Total	
Never	23.6	40.7	23.0	26.2	28.6	
1 or 2 times	38.6	26.4	32.0	36.1	33.2	
3 or 4 times	22.9	14.3	20.5	18.9	19.1	
5 or 6 times	7.9	12.1	14.8	9.8	11.1	
7 or more times	7.1	6.4	9.8	9.0	8.0	
N of Valid	140	140	122	122	524	
N of Miss	32	18	42	13	105	

Table 245: Have you changed schools (including changing from elementary to middle and middle to high school) in the past year?

Response	6	8	10	12	Total	
No	42.3	82.7	81.0	88.5	72.7	
Yes	57.7	17.3	19.0	11.5	27.3	
N of Valid	142	139	121	122	524	
N of Miss	30	19	43	13	105	

Table 246: How many times have you changed schools since kindergarten (including changing from elementary to middle and middle to high school)?

Response	6	8	10	12	Total	
Never	22.5	27.0	18.6	20.3	22.3	
1 or 2 times	29.6	24.1	28.8	16.3	24.8	
3 or 4 times	35.9	32.1	32.2	34.1	33.7	
5 or 6 times	4.9	9.5	18.6	18.7	12.5	
7 or more times	7.0	7.3	1.7	10.6	6.7	
N of Valid	142	137	118	123	520	
N of Miss	30	21	46	12	109	

Table 247: Has anyone in your family ever had severe alcohol or drug problems?

Response	6	8	10	12	Total	
No	77.3	74.5	56.4	62.6	68.3	
Yes	22.7	25.5	43.6	37.4	31.7	
N of Valid	141	137	117	123	518	
N of Miss	31	21	47	12	111	

Table 248: About how many adults (over 21) have you known personally who in the past year have: used marijuana, crack, cocaine, or other drugs?

Response	6	8	10	12	Total	
0	83.7	74.5	58.1	44.7	66.2	
1	9.2	10.9	17.9	8.1	11.4	
2	1.4	2.2	8.5	11.4	5.6	
3-4	3.5	3.6	7.7	12.2	6.6	
5+	2.1	8.8	7.7	23.6	10.2	
N of Valid	141	137	117	123	518	
N of Miss	31	21	47	12	111	

Table 249: About how many adults (over 21) have you known personally who in the past year have: sold or dealt drugs?

Response	6	8	10	12	Total
0	90.8	83.2	72.0	56.6	76.4
1	5.0	7.3	11.0	12.3	8.7
2	0.7	5.1	7.6	9.8	5.6
3-4	2.1	2.2	5.1	10.7	4.8
5+	1.4	2.2	4.2	10.7	4
N of Valid	141	137	118	122	Ē
N of Miss	31	21	46	13	11

Table 250: About how many adults (over 21) have you known personally who in the past year have: done other things that could get them in trouble with the police, like stealing, selling stolen goods, mugging or assaulting others, etc.?

Response	6	8	10	12	Total
0	86.4	82.5	71.2	56.9	74.9
1	6.4	6.6	11.9	13.0	9.3
2	2.1	3.6	5.1	10.6	5.2
3-4	2.1	1.5	4.2	4.9	3.
5+	2.9	5.8	7.6	14.6	
N of Valid	140	137	118	123	
N of Miss	32	21	46	12	

Table 251: About how many adults (over 21) have you known personally who in the past year have: gotten drunk or high?

Response	6	8	10	12	Total	
0	67.4	40.9	36.4	27.9	44.0	
1	19.9	27.0	20.3	7.4	18.9	
2	5.0	5.1	11.9	13.1	8.5	
3-4	3.5	8.8	7.6	15.6	8.7	
5+	4.3	18.2	23.7	36.1	19.9	
N of Valid	141	137	118	122	518	
N of Miss	31	21	46	13	111	

Table 252: Have you seen or heard information about underage drinking in the past 12 months from the following sources? Radio

Response	6	8	10	12	Total
No	49.3	46.7	50.8	49.2	48.9
Yes	50.7	53.3	49.2	50.8	51.1
N of Valid	136	135	118	122	511
N of Miss	36	23	46	13	118

Table 253: Have you seen or heard information about underage drinking in the past 12 months from the following sources? TV.

Response	6	8	10	12	Total
No 2	25.0	22.6	24.6	14.8	21.8
Yes 7	5.0	77.4	75.4	85.2	78.2
N of Valid	136	133	118	122	509
N of Miss	36	25	46	13	120

Table 254: Have you seen or heard information about underage drinking in the past 12 months from the following sources? Print. This includes information on underage drinking you may have seen in the newspaper, on a billboard, in pamphlets, on stickers, etc.

Response	6	8	10	12	Total	
No	40.7	45.6	40.3	43.9	42.7	
Yes	59.3	54.4	59.7	56.1	57.3	
N of Valid	135	136	119	123	513	
N of Miss	37	22	45	12	116	

Table 255: Have you seen or heard information about underage drinking in the past 12 months from the following sources? Website or social media? (Facebook, Myspace, website, etc.)

Response	6	8	10	12	Total
No	47.8	45.2	40.7	45.5	44.9
Yes	52.2	54.8	59.3	54.5	55.1
N of Valid	136	135	118	123	512
N of Miss	36	23	46	12	117

Table 256: The next questions ask about your opinions of the information you saw or heard. If you have seen or heard more than one ad, please think about your favorite ad when answering these questions. The information about underage drinking that I saw or heard was convincing.

Response	6	8	10	12	Total	
NO!	22.2	27.6	11.8	16.3	19.8	
no	4.4	11.9	21.0	17.1	13.3	
yes	15.6	27.6	38.7	40.7	30.1	
YES!	35.6	23.9	15.1	17.1	23.3	
I have not seen or heard any ads about	22.2	9.0	13.4	8.9	13.5	
underage drinking in the past 12 months.						
N of Valid	135	134	119	123	511	
N of Miss	37	24	45	12	118	

Table 257: The next questions ask about your opinions of the information you saw or heard. If you have seen or heard more than one ad, please think about your favorite ad when answering these questions. The information about underage drinking that I saw or heard grabbed my attention.

Response	6	8	10	12	Total	
NO!	21.3	21.5	10.1	10.6	16.2	
no	7.4	15.6	21.8	27.6	17.7	
yes	16.2	24.4	38.7	35.0	28.1	
YES!	35.3	28.9	15.1	17.9	24.8	
I have not seen or heard any ads about	19.9	9.6	14.3	8.9	13.3	
underage drinking in the past 12 months.						
N of Valid	136	135	119	123	513	
N of Miss	36	23	45	12	116	

Table 258: The next questions ask about your opinions of the information you saw or heard. If you have seen or heard more than one ad, please think about your favorite ad when answering these questions. The information about underage drinking that I saw or heard said something important to me.

Response	6	8	10	12	Total	
NO!	18.7	24.4	10.1	13.0	16.8	
no	7.5	18.5	29.4	32.5	21.5	
yes	17.2	19.3	31.1	28.5	23.7	
YES!	37.3	28.1	14.3	17.1	24.7	
I have not seen or heard any ads about	19.4	9.6	15.1	8.9	13.3	
underage drinking in the past 12 months.						
N of Valid	134	135	119	123	511	
N of Miss	37	23	45	12	117	

Table 259: The next questions ask about your opinions of the information you saw or heard. If you have seen or heard more than one ad, please think about your favorite ad when answering these questions. Seeing or hearing this information about underage drinking made me want to stop or decrease my drinking.

Response	6	8	10	12	Total	
NO!	21.0	25.6	9.7	20.5	19.5	
no	8.0	10.1	20.4	26.2	14.1	
yes	7.3	14.7	30.1	21.3	18.0	
YES!	35.5	30.2	19.5	17.2	25.8	
I have not seen or heard any ads about	35.5	19.4	20.4	14.8	22.5	
underage drinking in the past 12 months.						
N of Valid	124	129	113	122	488	
N of Miss	47	29	51	13	140	

Table 260: How honest were you in filling out this survey?

Response	6	8	10	12	Total
I was very honest	82.0	76.1	85.2	82.9	81.5
I was honest pretty much of the time	15.8	18.7	13.1	16.3	16.0
I was honest some of the time	1.4	3.7	1.6	8.0	1.9
I was honest once in a while	0.7	1.5	0.0	0.0	0.6
I was not honest at all	0.0	0.0	0.0	0.0	0.0
N of Valid	139	134	122	123	518
N of Miss	33	24	42	12	111