2015 APNA

Arkansas Prevention Needs Assessment Student Survey



Contents

1	INTRODUCTION	11
2	PERCENTAGE TABLES	16

List of Tables

1	Sex	17
2	Age	17
3	Are you Hispanic or Latino?	17
4	What is your race? Black or African American	18
5	What is your race? Asian	18
6	What is your race? American Indian	18
7	What is your race? Alaska Native	18
8	What is your race? White	19
9	What is your race? Native Hawaiian or Other Pacific Islander	19
10	What is your race? Other	19
11	What is the highest level of schooling completed by your mother or	
	father?	20
12	Think of where you live most of the time. Which of the following	
	people live there with you? Mother	20
13	Think of where you live most of the time. Which of the following	
	people live there with you? Stepmother	20
14	Think of where you live most of the time. Which of the following	
	people live there with you? Foster Mother	21
15	Think of where you live most of the time. Which of the following	
	people live there with you? Grandmother	21
16	Think of where you live most of the time. Which of the following	0.1
	people live there with you? Aunt	21
17	Think of where you live most of the time. Which of the following	01
10	people live there with you? Father	21
18	Think of where you live most of the time. Which of the following	00
10	people live there with you? Stepfather	22
19	Think of where you live most of the time. Which of the following	22
20	people live there with you? Foster Father	22
20	people live there with you? Grandfather	22
21	Think of where you live most of the time. Which of the following	22
21	people live there with you? Uncle	22
22	Think of where you live most of the time. Which of the following	22
22	people live there with you? Other Adults	23
23	Think of where you live most of the time. Which of the following	23
25	people live there with you? Brother(s)	23
24	Think of where you live most of the time. Which of the following	25
- '	people live there with you? Stepbrother(s)	23
25	Think of where you live most of the time. Which of the following	_5
	people live there with you? Sister(s)	23
26	Think of where you live most of the time. Which of the following	
	people live there with you? Stepsister(s)	24
	(-)	

27	Think of where you live most of the time. Which of the following		52	What are the chances you would be seen as cool if you: used e-	
	people live there with you? Other Children	24		cigarettes, e-cigars or e-hookahs?	32
28	In my school, students have lots of chances to help decide things		53	What are the chances you would be seen as cool if you: bullied	
	like class activities and rules.	24		someone or cyber bullied someone?	32
29	Teachers ask me to work on special classroom projects	24	54	Think of your four best friends (the friends you feel closest to). In	
30	My teacher(s) notices when I am doing a good job and lets me know			the past year (12 months), how many of your best friends have:	
	about it	25		participated in clubs, organizations or activities at school?	33
31	There are lots of chances for students in my school to get involved		55	Think of your four best friends (the friends you feel closest to). In	
	in sports, clubs, and other school activities outside of class	25		the past year (12 months), how many of your best friends have:	
32	There are lots of chances for students in my school to talk with a			smoked cigarettes?	33
	teacher one-on-one	25	56	Think of your four best friends (the friends you feel closest to). In	
33	I feel safe at my school	26		the past year (12 months), how many of your best friends have:	
34	The school lets my parents know when I have done something well.	26		tried beer, wine or hard liquor (for example, vodka, whiskey, or gin)	
35	My teachers praise me when I work hard in school	26		when their parents didn't know about it?	33
36	Are your school grades better than the grades of most students in		57	Think of your four best friends (the friends you feel closest to). In	
	your class?	27		the past year (12 months), how many of your best friends have:	
37	I have lots of chances to be part of class discussions or activities	27		used e-cigarettes, e-cigars, or e-hookahs?	34
38	Now thinking back over the past year in school, how often did you:		58	Think of your four best friends (the friends you feel closest to). In	
	enjoy being in school?	27		the past year (12 months), how many of your best friends have:	
39	Now thinking back over the past year in school, how often did you:				34
	hate being in school?	28	59	Think of your four best friends (the friends you feel closest to). In	
40	Now thinking back over the past year in school, how often did you:			the past year (12 months), how many of your best friends have:	
	try to do your best work in school?	28		used prescription drugs or non-prescription drugs for the purpose of	
41	How often do you feel that the school work you are assigned is			getting high?	34
	meaningful and important?	28	60	Think of your four best friends (the friends you feel closest to). In	
42	Putting them all together, what were your grades like last year?	29		the past year (12 months), how many of your best friends have:	
43	How important do you think the things you are learning in school			used synthetic marijuana (K2, spice) or bath salts?	35
	are going to be for your later life?	29	61	Think of your four best friends (the friends you feel closest to). In	
44	Do your parents care about your skipping or cutting school?	29		the past year (12 months), how many of your best friends have:	
45	During the LAST FOUR WEEKS how many whole days of school			used LSD, cocaine, amphetamines, or other illegal drugs?	35
	· · · · · · · · · · · · · · · · · · ·	30	62	Think of your four best friends (the friends you feel closest to). In	
46	What are the chances you would be seen as cool if you: smoked			the past year (12 months), how many of your best friends have:	
	8	30		been bullied?	35
47	What are the chances you would be seen as cool if you: worked hard		63	Think of your four best friends (the friends you feel closest to). In	
	at school?	30		the past year (12 months), how many of your best friends have:	
48	What are the chances you would be seen as cool if you: began			been suspended from school?	36
	drinking alcoholic beverages regularly, that is, at least once or twice			Think of your four best friends (the friends you feel closest to). In	
	a month?	31		the past year (12 months), how many of your best friends have:	
49	What are the chances you would be seen as cool if you: defended			carried a handgun?	36
	someone who was being bullied?	31	65	Think of your four best friends (the friends you feel closest to). In	
50	What are the chances you would be seen as cool if you: smoked	_ [the past year (12 months), how many of your best friends have: sold	
	marijuana?	31		illegal drugs?	36
51	What are the chances you would be seen as cool if you: carried a		66	Think of your four best friends (the friends you feel closest to). In	
	handgun?	32		the past year (12 months), how many of your best friends have:	
				regularly attended religious services?	37

67	Think of your four best friends (the friends you feel closest to). In the past year (12 months), how many of your best friends have:	
68	stolen or tried to steal a motor vehicle such as a car or motorcycle? Think of your four best friends (the friends you feel closest to). In	37
00	the past year (12 months), how many of your best friends have:	o=
69	been arrested?	37
	dropped out of school?	38
70	Think of your four best friends (the friends you feel closest to). In the past year (12 months), how many of your best friends have:	20
71	been members of a gang?	38 38
72	How old were you when you first: smoked a cigarette, even just a puff?	39
73	How old were you when you first: had more than a sip or two of beer, wine or hard liquor (for example, vodka, whiskey, or gin)?	39
74	How old were you when you first: began drinking alcoholic beverages regularly, that is, at least once or twice a month?	40
75	How old were you when you first: used Daztrex?	40
76	How old were you when you first: got suspended from school?	41
77	How old were you when you first: got arrested?	41
78	How old were you when you first: carried a handgun?	42
79	How old were you when you first: used e-cigarettes, e-cigars, or e-hookahs?	42
80	How old were you when you first: belonged to a gang?	43
81	How old were you when you first: used prescription drugs not prescribed to you?	43
82	How wrong do you think it is for someone your age to: take a handgun to school?	44
83	How wrong do you think it is for someone your age to: steal anything?	44
84	How wrong do you think it is for someone your age to: steal anything: with someone?	44
85	How wrong do you think it is for someone your age to: attack	44
	someone with the idea of seriously hurting them?	45
86	How wrong do you think it is for someone your age to: stay away from school all day when their parents think they are at school?	45
87	How wrong do you think it is for someone your age to: drink beer, wine or hard liquor (for example, vodka, whiskey, or gin) regularly? .	45
88	How wrong do you think it is for someone your age to: smoke cigarettes?	46
89	How wrong do you think it is for someone your age to: smoke marijuana?	46

90	How wrong do you think it is for someone your age to: use prescription drugs or non-prescription drugs for the purpose of getting	
	high?	46
91	How wrong do you think it is for someone your age to: use synthetic marijuana (K2, spice) or bath salts?	47
92	How wrong do you think it is for someone your age to: use LSD, cocaine, amphetamines or another illegal drug?	47
93	How wrong do you think it is for someone your age to: use ecigarettes, e-cigars or e-hookahs?	47
94	At school during the past 12 months, did you receive help from the	48
95	How many times in the past year (12 months) have you: been	
96	suspended from school?	48
97	handgun?	48
	drugs?	49
98	How many times in the past year (12 months) have you: stolen or tried to steal a motor vehicle such as a car or motorcycle?	49
99	How many times in the past year (12 months) have you: participated in clubs, organizations or activities at school?	50
100	How many times in the past year (12 months) have you: been arrested?	5(
101	How many times in the past year (12 months) have you: attacked someone with the idea of seriously hurting them?	51
102	How many times in the past year (12 months) have you: been drunk or high at school?	51
103	How many times in the past year (12 months) have you: taken a handgun to school?	52
104	Are you currently on probation, or assigned a probation officer with Juvenile Court?	52
105	Have you ever belonged to a gang?	52
106	If you have ever belonged to a gang, did that gang have a name?	53
107	You are at a party at someone's house, and one of your friends offers	
	you a drink containing alcohol. What would you say or do?	53
108	How often do you attend religious services or activities?	53
109	I think sometimes it's okay to cheat at school	54
110	It is important to think before you act	54
111	Sometimes I think that life is not worth it.	54
112	At times I think I am no good at all	55
113	All in all, I am inclined to think that I am a failure.	55
114	In the past year, have you felt depressed or sad MOST days, even	
	if you felt okay sometimes?	55
115	It is all right to beat up people if they start the fight	56
116	I think it is okay to take something without asking if you can get	_
	away with it	56

117	Where do you get the most information about living a drug and alcohol free life? Parents/guardians	56
118	Where do you get the most information about living a drug and	- 7
110	alcohol free life? Friends	57
119	Where do you get the most information about living a drug and alcohol free life? Family members	57
120	Where do you get the most information about living a drug and	
	alcohol free life? School	57
121	Where do you get the most information about living a drug and	
100	alcohol free life? Internet	58
122	Where do you get the most information about living a drug and alcohol free life? TV	58
123	Where do you get the most information about living a drug and	30
123	alcohol free life? Social media	58
124	How much do you think people risk harming themselves (physically	30
	or in other ways) if they: smoked one or more packs of cigarettes	
	per day?	59
125	How much do you think people risk harming themselves (physically	
	or in other ways) if they: try marijuana once or twice?	59
126	How much do you think people risk harming themselves (physically	
	or in other ways) if they: smoke marijuana once or twice a week? .	59
127	How much do you think people risk harming themselves (physically	
	or in other ways) if they: take one or two drinks of an alcoholic	
100	beverage (beer, wine, liquor) nearly every day?	60
128	How much do you think people risk harming themselves (physically or in other ways) if they: have five or more drinks of an alcoholic	
	beverage once or twice a weekend?	60
129	How much do you think people risk harming themselves (physically	00
123	or in other ways) if they: use prescription drugs that are not pre-	
	scribed to them?	60
130	How much do you think people risk harming themselves (physically	
	or in other ways) if they: use non-prescription drugs to get high?	61
131	How much do you think people risk harming themselves (physically	
	or in other ways) if they: use e-cigarettes, e-cigars, or e-hookahs? .	61
132	Have you ever used smokeless tobacco (chew, snuff, plug, dipping	
122	tobacco, or chewing tobacco)?	61
133	How often have you used smokeless tobacco during the past 30 days?	62 62
135	Have you ever smoked cigarettes? How frequently have you smoked cigarettes during the past 30 days?	62
136	Which statement best describes rules about smoking inside your	02
130	home or your family cars?	63
137	Have you ever used e-cigrettes, e-cigars, or e-hookahs?	63
138	How frequently have you used e-cigarettes, e-cigars, or e-hookahs?	64
139	During this school year, were you taught in any of your classes about	
	the dangers of tobacco use?	64

140	During the past 12 months, have you participated in any community activities to discourage people your age from using cigarettes, chew-	
141	ing tobacco, snuff, dip or cigars, e-cigarettes, e-cigars, or e-hookahs? Think back over the last two weeks. How many times have you had	64
	five or more alcoholic drinks in a row?	65
142	During the past 30 days, how many times did you ride in a car or other vehicle driven by someone who had been drinking alcohol or using drugs to get high?	65
143	During the past 30 days, how many times did you drive a car or other vehicle when you had been drinking alcohol or using drugs to	
144	get high?	65
	did you usually get it?	66
145	If you drank alcohol (not just a sip or taste) in the past year, where did you usually drink it?	66
146	How do you feel about someone your age having one or two drinks of an alcoholic beverage nearly every day?	67
147	On how many occasions have you had alcoholic beverages (beer, wine or hard liquor) to drink in your lifetime - more than just a few	01
	sips?	67
148	On how many occasions have you drunk one of more drinks of an alcoholic beverage during the past 30 days?	67
149	On how many occasions have you used marijuana (grass, pot) or	
	hashish (hash, hash oil) in your lifetime?	68
150	On how many occasions have you used marijuana (grass, pot) or hashish (hash, hash oil) during the past 30 days?	68
151	On how many occasions have you used LSD or other psychedelics in your lifetime?	68
152	On how many occasions have you used LSD or other psychedelics during the past 30 days?	69
153	On how many occasions have you used cocaine or crack in your lifetime?	69
154	On how many occasions have you used cocaine or crack during the past 30 days?	69
155	On how many occasions have you sniffed glue, breathed the contents of an aerosol spray can, or inhaled other gases or sprays, in order to	
156	get high in your lifetime?	70
130	of an aerosol spray can, or inhaled other gases or sprays, in order to	70
167	get high during the past 30 days?	70 71
157 158	On how many occasions have you used Daztrex in your lifetime? On how many occasions have you used Daztrex during the past 30	11
130	days?	71
159	On how many occasions have you used synthetic marijuana (K2,	
	spice) in your lifetime?	71

160	On how many occasions have you used synthetic marijuana (K2, spice) during the past 30 days?	72	177	If you used prescription drugs or over the counter drugs without a doctor telling you to use it or for the purpose of getting high, where	
161	On how many occasions have you used methamphetamines (meth,	12		did you get these drugs? - Bought or took from store or shop	78
101	speed, crank, crystal meth) in your lifetime?	72	178	If you used prescription drugs or over the counter drugs without a	10
162	On how many occasions have you used methamphetamines (meth,	'-	170	doctor telling you to use it or for the purpose of getting high, where	
102	speed, crank, crystal meth) in the past 30 days?	72		did you get these drugs? - Got from parents with permission	79
163	On how many occasions have you used other chemical products	'-	179	If you used prescription drugs or over the counter drugs without a	
-00	(bath salts, plant food, etc.) in your lifetime?	73	2,0	doctor telling you to use it or for the purpose of getting high, where	
164	On how many occasions have you used other chemical products	, ,		did you get these drugs? - Got from home without permission	79
10.	(bath salts, plant food, etc.) during the past 30 days?	73	180	If you used prescription drugs or over the counter drugs without a	
165	On how many occasions have you used heroin or other opiates in		100	doctor telling you to use it or for the purpose of getting high, where	
-00	your lifetime?	73		did you get these drugs? - Got from relative with permission	79
166	On how many occasions have you used heroin or other opiates during		181	If you used prescription drugs or over the counter drugs without a	
100	the past 30 days?	74	101	doctor telling you to use it or for the purpose of getting high, where	
167	On how many occasions have you used MDMA ('X', 'E', or ecstasy)	٠. ا		did you get these drugs? - Got from relative without permission	79
101	in your lifetime?	74	182	If you used prescription drugs or over the counter drugs without a	
168	On how many occasions have you used MDMA ('X', 'E', or ecstasy)	· ·	102	doctor telling you to use it or for the purpose of getting high, where	
100	during the past 30 days?	74		did you get these drugs? - Got from friend's home with permission .	80
169	On how many occasions have you taken prescription drugs (such as	٠. ا	183	If you used prescription drugs or over the counter drugs without a	00
-00	Valium, Xanax, Ritalin, Adderall, OxyContin, Darvocet, or sleeping			doctor telling you to use it or for the purpose of getting high, where	
	pills) not prescribed to you in your lifetime?	75		did you get these drugs? - Got from friend's home without permission	80
170	On how many occasions have you taken prescription drugs (such as		184	If you used prescription drugs or over the counter drugs without a	
	Valium, Xanax, Ritalin, Adderall, OxyContin, Darvocet, or sleeping			doctor telling you to use it or for the purpose of getting high, where	
	pills) not prescribed to you during the past 30 days?	75		did you get these drugs? - Got from friend at school	80
171	On how many occasions have you taken non-prescription medicines		185	If you used prescription drugs or over the counter drugs without a	
	such as diet pills (for example, Dietac, Dexatrim or Prolamine),			doctor telling you to use it or for the purpose of getting high, where	
	stay-awake pills (for example No-Doz, Vivarin, or Wake), or cough				80
	or cold medicines (robos, DXM, etc.) to get high in your lifetime?	76	186	If you used prescription drugs or over the counter drugs without a	
172	On how many occasions have you taken non-prescription medicines			doctor telling you to use it or for the purpose of getting high, where	
	such as diet pills (for example, Dietac, Dexatrim or Prolamine),			did you get these drugs? - Got from friend, elsewhere	81
	stay-awake pills (for example No-Doz, Vivarin, or Wake), or cough		187	If you used prescription drugs or over the counter drugs without a	
	or cold medicines (robos, DXM, etc.) to get high during the past			doctor telling you to use it or for the purpose of getting high, where	
	30 days?	76		did you get these drugs? - Got from internet sale	81
173	On how many occasions have you been drunk or very high from		188	During the last month, about how many marijuana cigarettes, or	
	drinking alcoholic beverages during the past 30 days?	77		the equivalent, did you smoke a day, on the average?	81
174	On how many occasions have you drunk flavored alcoholic bev-		189	How wrong do your friends feel it would be for YOU to: have one	
	erages, sometimes called 'alcopops' (like Mike's Hard Lemonade,			or two drinks of an alcoholic beverage nearly every day?	82
	Smirnoff Ice, Bacardi Breezers, etc.) in your lifetime?	77	190	How wrong do your friends feel it would be for YOU to: smoke	
175	On how many occasions have you drunk flavored alcoholic bev-			tobacco?	82
	erages, sometimes called 'alcopops' (like Mike's Hard Lemonade,		191	How wrong do your friends feel it would be for YOU to: smoke	
	Smirnoff Ice, Bacardi Breezers, etc.) during the past 30 days?	78		marijuana?	82
176	If you used prescription drugs or over the counter drugs without a		192	How wrong do your friends feel it would be for YOU to: use pre-	
	doctor telling you to use it or for the purpose of getting high, where	70	100	scription drugs not prescribed to you?	83
	did you get these drugs? - Did not use	78	193	How wrong would most adults (over 21) in your neighborhood think	00
				it is for kids your age: to use marijuana?	83

194	How wrong would most adults (over 21) in your neighborhood think it is for kids your age: to drink alcohol?	83
195	How wrong would most adults (over 21) in your neighborhood think	
100	it is for kids your age: to smoke cigarettes?	84
196	How much do each of the following statements describe your neighborhood? crime and/or drug selling	84
197	How much do each of the following statements describe your neigh-	04
	borhood? fights	84
198	How much do each of the following statements describe your neigh-	
	borhood? lots of empty or abandoned buildings	85
199	How much do each of the following statements describe your neigh-	٥٦
200	borhood? lots of graffiti	85 85
201	If a kid smoked marijuana in your neighborhood would he or she be	03
	caught by the police?	86
202	If a kid drank some beer, wine or hard liquor (for example, vodka,	
	whiskey, or gin) in your neighborhood would he or she be caught by	
202	the police?	86
203	If a kid carried a handgun in your neighborhood would he or she be caught by the police?	86
204	If you wanted to get some cigarettes, how easy would it be for you	00
	to get some?	87
205	If you wanted to get some beer, wine or hard liquor (for example,	
	vodka, whiskey, or gin), how easy would it be for you to get some? .	87
206	If you wanted to get a drug like cocaine, LSD, or amphetamines,	07
207	how easy would it be for you to get some?	87
201	get one?	88
208	If you wanted to get some marijuana, how easy would it be for you	
	to get some?	88
209	If you wanted to get prescription drugs for the purpose of getting	
210	high, how easy would it be for you to get some?	88
210	If you wanted to get synthetic marijuana such as K2 or chemical products such as bath salts to get high, how easy would it be for	
	you to get some?	89
211	If you wanted to get steroids to use or to enhance athletic perfor-	
	mance, how easy would it be for you to get some?	89
212	If you wanted to get e-cigarettes, e-cigars, or e-hookahs, how easy	
212	would it be for you to get some?	89
213	During the past 12 months, have you participated in any alcohol prevention programs or seen any alcohol prevention messages in	
	your school or community? Yes, a school-based program focused	
	on preventing underage drinking and/or drinking and driving	90

214	During the past 12 months, have you participated in any alcohol prevention programs or seen any alcohol prevention messages in your school or community? Yes, a community-based program focused	
	on preventing underage drinking and/or drinking and driving (for	
	example, through your church or temple or through youth groups	90
215	like Boys and Girls Club or 4-H)	90
210	prevention programs or seen any alcohol prevention messages in your	
	school or community? Yes, a media campaign addressing underage	
	drinking and/or drinking and driving (for example, newspaper ads,	00
216	posters, pamphlets, radio, TV)	90
210	prevention programs or seen any alcohol prevention messages in	
	your school or community? No	90
217	How wrong do your parents feel it would be for YOU to: have one	
218	or two drinks of an alcoholic beverate nearly every day? How wrong do your parents feel it would be for YOU to: smoke	91
210	tobacco?	91
219	How wrong do your parents feel it would be for YOU to: smoke	-
	marijuana?	91
220	How wrong do your parents feel it would be for YOU to: use prescription drugs not prescribed to you?	92
221		92
	something worth more than \$5?	92
222	How wrong do your parents feel it would be for YOU to: draw	
	graffiti, write things, or draw pictures on buildings or other property (without the owner's permission)?	92
223		92
	fight with someone?	93
224	During the past 12 months, have you talked with at least one of your	
	parents about the dangers of underage drinking and/or drinking and driving? By parents, we mean either your biological parents,	
	adoptive parents, stepparents, or adult guardians - whether or not	
	they live with you.	93
225	The state of the s	93
226	People in my family have serious arguments about the same things, and often insult or yell at each other	94
227	When I am not at home, one of my parents knows where I am and	94
	who I am with.	94
228	My family has clear rules about alcohol and drug use	94
229		95
230 231	My parents ask if I've gotten my homework done	95 95
232	Do you know how to properly dispose of leftover prescription drugs?	96

233	Have any of your brothers or sisters ever: drunk beer, wine or hard	
	liquor (for example, vodka, whiskey or gin)?	96
234	Have any of your brothers or sisters ever: smoked marijuana?	96
235	Have any of your brothers or sisters ever: smoked cigarettes?	96
236	Have any of your brothers or sisters ever: taken a handgun to school?	97
237	Have any of your brothers or sisters ever: been suspended or expelled	
•	from school?	97
238	Have any of your brothers or sisters ever: used e-cigarettes, e-cigars	
	or e-hookahs?	97
239	Have any of your brothers or sisters ever: used prescription drugs	
	not prescribed to him/her?	97
240	Have you changed homes in the past year (the last 12 months)?	98
241	How many times have you changed homes since kindergarten?	98
242	Have you changed schools (including changing from elementary to	
	middle and middle to high school) in the past year?	98
243	How many times have you changed schools since kindergarten (in-	
	cluding changing from elementary to middle and middle to high	
	school)?	99
244	Has anyone in your family ever had severe alcohol or drug problems?	99
245	About how many adults (over 21) have you known personally who	
	in the past year have: used marijuana, crack, cocaine, or other drugs?	99
246	About how many adults (over 21) have you known personally who	
	in the past year have: sold or dealt drugs?	100
247	About how many adults (over 21) have you known personally who	
	in the past year have: done other things that could get them in	
	trouble with the police, like stealing, selling stolen goods, mugging	
	or assaulting others, etc.?	100
248	About how many adults (over 21) have you known personally who	
	in the past year have: gotten drunk or high?	100
249	Have you seen or heard information about underage drinking in the	
	past 12 months from the following sources? Radio	101
250	Have you seen or heard information about underage drinking in the	
	past 12 months from the following sources? TV	101
251	Have you seen or heard information about underage drinking in the	
	past 12 months from the following sources? Print. This includes	
	information on underage drinking you may have seen in the news-	
	paper, on a billboard, in pamphlets, on stickers, etc	l
252	Have you seen or heard information about underage drinking in the	.01
232	past 12 months from the following sources? Website or social me-	
	dia? (Facebook, Myspace, website, etc.)	I N 1
253	The next questions ask about your opinions of the information you	LOI
در_	saw or heard. If you have seen or heard more than one ad, please	
	think about your favorite ad when answering these questions. The	
	information about underage drinking that I saw or heard was con-	
		102
	VIIICHIP	11/

254	The next questions ask about your opinions of the information you saw or heard. If you have seen or heard more than one ad, please think about your favorite ad when answering these questions. The	
	information about underage drinking that I saw or heard grabbed	100
٥٥٥	my attention.	. 102
255	The next questions ask about your opinions of the information you saw or heard. If you have seen or heard more than one ad, please think about your favorite ad when answering these questions. The	
	information about underage drinking that I saw or heard said something important to me.	. 102
256	The next questions ask about your opinions of the information you saw or heard. If you have seen or heard more than one ad, please think about your favorite ad when answering these questions. Seeing or hearing this information about underage drinking made me want	
	to stop or decrease my drinking.	. 103
257		

List of Figures

1	Grade Chart														12
2	Gender Chart														13
3	Age Chart														14
4	Ethnic Origin Chart														15

1 INTRODUCTION

This report was generated from data collected on the 2015 Arkansas Prevention Needs Assessment Student Survey. This report contains basic frequency tables of all data collected and graphs on the selected demographic variables of grade, gender, age and ethnic origin. The graph on ethnic origin is represented as a bar chart rather than as a pie chart. This is because students were allowed to mark more than one response for ethnic origin as opposed to being allowed to mark only one response. The bars represent the percent of students who marked each of the ethnic categories.

Questions regarding the information found in this report can be directed to:

Pride Surveys

2140 Newmarket Parkway Suite 116 Marietta, GA 30067 1-800-279-6361 www.pridesurveys.com

Grade Chart

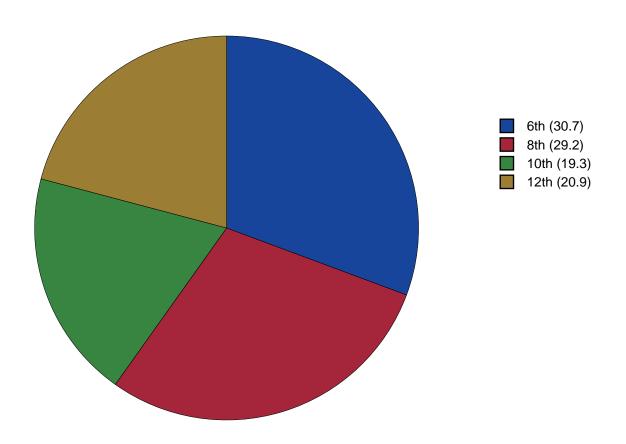


Figure 1: Grade Chart

Gender Chart

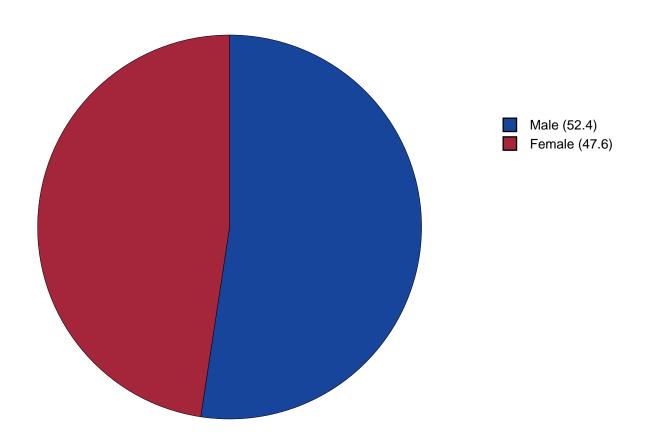


Figure 2: Gender Chart

Age Chart

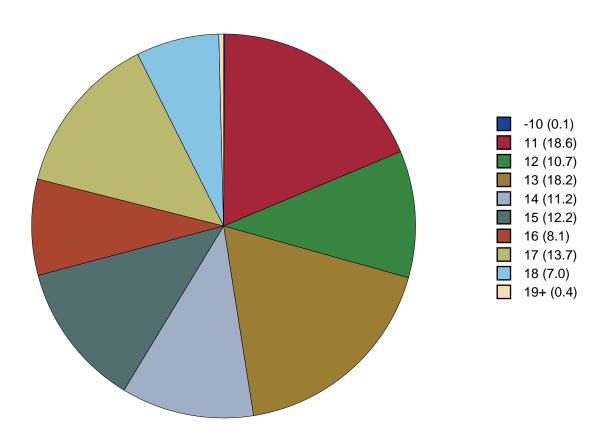


Figure 3: Age Chart

Ethnic Origin Chart

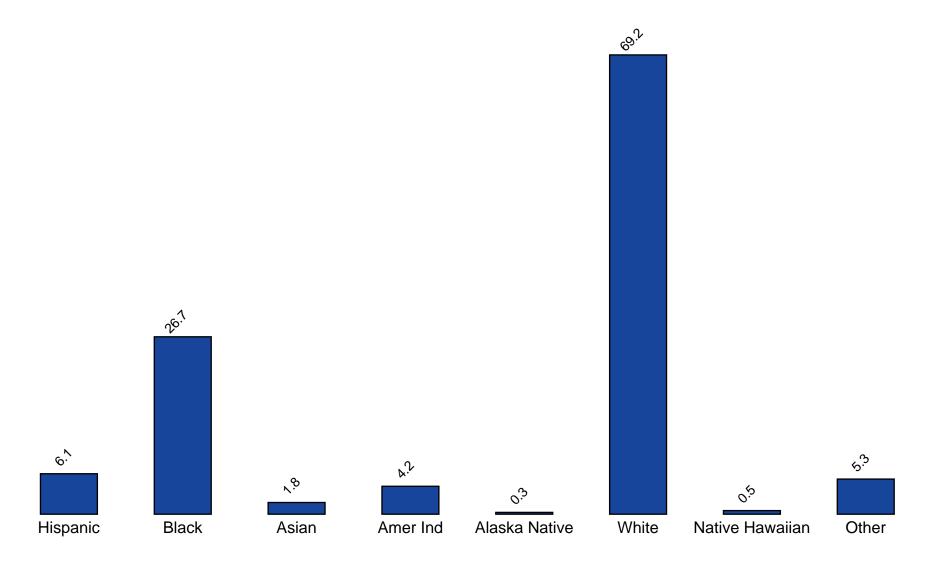


Figure 4: Ethnic Origin Chart

2 PERCENTAGE TABLES

The following tables contain frequency distribution detailing how your students responded to each question on the survey. The tables appear in the same order as the questions on the survey. The tables include breakdowns by grade level as well as overall percentages. The *N* of *Valid* row is a frequency count of the number of valid responses to each question for each grade and overall. The *N* of *Miss* row is a frequency count of the number of invalid(marked more than one response) or missing (i.e. did not respond) responses to each question for each grade and overall.

For the questions that allowed more than one response (i.e. race, live with, etc.) each response becomes a separate table. If a student did not mark the response, that was counted as a NO response, and if they did mark the response, that was counted as a YES response. Since a non response is a valid response for these questions, the *N of Miss* will always be zero for these questions.

Table 1: Sex

Response	6	8	10	12	Total	
Male	52.2	51.6	57.7	48.7	52.4	
Female	47.8	48.4	42.3	51.3	47.6	
N of Valid	224	213	142	152	731	
N of Miss	2	2	0	2	6	

Table 2: Age

Response	6	8	10	12	Total	
10 or younger	0.4	0.0	0.0	0.0	0.1	
11	60.7	0.0	0.0	0.0	18.6	
12	34.8	0.0	0.0	0.0	10.7	
13	4.0	58.5	0.0	0.0	18.2	
14	0.0	38.2	0.7	0.0	11.2	
15	0.0	2.8	58.5	0.0	12.2	
16	0.0	0.5	38.7	1.9	8.1	
17	0.0	0.0	2.1	63.0	13.7	
18	0.0	0.0	0.0	33.1	7.0	
19 or older	0.0	0.0	0.0	1.9	0.4	
N of Valid	224	212	142	154	732	
N of Miss	2	3	0	0	5	

Table 3: Are you Hispanic or Latino?

Response	6	8	10	12	Total	
No	95.2	94.7	90.1	94.7	93.9	
Yes	4.8	5.3	9.9	5.3	6.1	
N of Valid	188	209	141	151	689	
N of Miss	38	6	1	3	48	

Table 4: What is your race? Black or African American

Response	6	8	10	12	Total	
No	69.0	79.1	76.1	68.8	73.3	
Yes	31.0	20.9	23.9	31.2	26.7	
N of Valid	226	215	142	154	737	
N of Miss	0	0	0	0	0	

Table 5: What is your race? Asian

Response	6	8	10	12	Total
No	98.7	98.1	97.9	98.1	98.2
Yes	1.3	1.9	2.1	1.9	1.8
N of Valid	226	215	142	154	737
N of Miss	0	0	0	0	0

Table 6: What is your race? American Indian

Response	6	8	10	12	Total
No	94.7	94.4	97.2	98.1	95.8
Yes	5.3	5.6	2.8	1.9	4.2
N of Valid	226	215	142	154	737
N of Miss	0	0	0	0	0

Table 7: What is your race? Alaska Native

Response	6	8	10	12	Total
No	99.6	99.5	100.0	100.0	99.7
Yes	0.4	0.5	0.0	0.0	0.3
N of Valid	226	215	142	154	737
N of Miss	0	0	0	0	0

Table 8: What is your race? White

Response	6	8	10	12	Total	
No	35.8	26.0	28.2	32.5	30.8	
Yes	64.2	74.0	71.8	67.5	69.2	
N of Valid	226	215	142	154	737	
N of Miss	0	0	0	0	0	

Table 9: What is your race? Native Hawaiian or Other Pacific Islander

Response	6	8	10	12	Total	
No	100.0	98.1	100.0	100.0	99.5	
Yes	0.0	1.9	0.0	0.0	0.5	
N of Valid	226	215	142	154	737	
N of Miss	0	0	0	0	0	

Table 10: What is your race? Other

Response	6	8	10	12	Total
No	95.1	94.9	93.0	95.5	94.7
Yes	4.9	5.1	7.0	4.5	5.3
N of Valid	226	215	142	154	737
N of Miss	0	0	0	0	0

Table 11: What is the highest level of schooling completed by your mother or father?

Response	6	8	10	12	Total
Completed grade school or less	2.8	3.3	0.7	2.0	2.4
Some high school	4.7	4.3	10.0	7.9	6.3
Completed high school	12.6	12.4	17.9	20.5	15.2
Some college	7.4	12.9	22.9	25.8	15.9
Completed college	24.2	19.5	29.3	27.8	24.6
Graduate or professional school after col-	12.1	18.1	6.4	11.3	12.6
lege					
Don't know	35.3	27.6	12.1	4.6	22.1
Does not apply	0.9	1.9	0.7	0.0	1.0
N of Valid	215	210	140	151	716
N of Miss	11	5	2	3	21

Table 12: Think of where you live most of the time. Which of the following people live there with you? Mother

Response	6	8	10	12	Total	
No	13.3	16.7	19.7	18.8	16.7	
Yes	86.7	83.3	80.3	81.2	83.3	
N of Valid	226	215	142	154	737	
N of Miss	0	0	0	0	0	

Table 13: Think of where you live most of the time. Which of the following people live there with you? Stepmother

Response	6	8	10	12	Total	
No	96.9	92.1	86.6	95.5	93.2	
Yes	3.1	7.9	13.4	4.5	6.8	
N of Valid	226	215	142	154	737	
N of Miss	0	0	0	0	0	

Table 14: Think of where you live most of the time. Which of the following people live there with you? Foster Mother

Response	6	8	10	12	Total
No	99.1	99.5	100.0	100.0	99.6
Yes	0.9	0.5	0.0	0.0	0.4
N of Valid	226	215	142	154	737
N of Miss	0	0	0	0	0

Table 15: Think of where you live most of the time. Which of the following people live there with you? Grandmother

Response	6	8	10	12	Total	
No	85.4	85.1	88.7	87.0	86.3	
Yes	14.6	14.9	11.3	13.0	13.7	
N of Valid	226	215	142	154	737	
N of Miss	0	0	0	0	0	

Table 16: Think of where you live most of the time. Which of the following people live there with you? Aunt

Response	6	8	10	12	Total
No	92.9	94.4	99.3	96.1	95.3
Yes	7.1	5.6	0.7	3.9	4.7
N of Valid	226	215	142	154	737
N of Miss	0	0	0	0	0

Table 17: Think of where you live most of the time. Which of the following people live there with you? Father

Response	6	8	10	12	Total	
No	49.6	46.5	40.1	46.1	46.1	
Yes	50.4	53.5	59.9	53.9	53.9	
N of Valid	226	215	142	154	737	
N of Miss	0	0	0	0	0	

Table 18: Think of where you live most of the time. Which of the following people live there with you? Stepfather

Response	6	8	10	12	Total	
No	84.5	83.3	83.1	76.6	82.2	
Yes	15.5	16.7	16.9	23.4	17.8	
N of Valid	226	215	142	154	737	
N of Miss	0	0	0	0	0	

Table 19: Think of where you live most of the time. Which of the following people live there with you? Foster Father

Response	6	8	10	12	Total	
No	99.1	99.5	100.0	100.0	99.6	
Yes	0.9	0.5	0.0	0.0	0.4	
N of Valid	226	215	142	154	737	
N of Miss	0	0	0	0	0	

Table 20: Think of where you live most of the time. Which of the following people live there with you? Grandfather

Response	6	8	10	12	Total
No	90.3	93.5	93.0	94.2	92.5
Yes	9.7	6.5	7.0	5.8	7.5
N of Valid	226	215	142	154	737
N of Miss	0	0	0	0	0

Table 21: Think of where you live most of the time. Which of the following people live there with you? Uncle

Response	6	8	10	12	Total	
No	95.6	95.3	98.6	98.7	96.7	
Yes	4.4	4.7	1.4	1.3	3.3	
N of Valid	226	215	142	154	737	
N of Miss	0	0	0	0	0	

Table 22: Think of where you live most of the time. Which of the following people live there with you? Other Adults

Response	6	8	10	12	Total	
No	98.7	95.3	99.3	98.1	97.7	
Yes	1.3	4.7	0.7	1.9	2.3	
N of Valid	226	215	142	154	737	
N of Miss	0	0	0	0	0	

Table 23: Think of where you live most of the time. Which of the following people live there with you? Brother(s)

Response	6	8	10	12	Total	
No	45.1	57.7	64.8	70.8	57.9	
Yes	54.9	42.3	35.2	29.2	42.1	
N of Valid	226	215	142	154	737	
N of Miss	0	0	0	0	0	

Table 24: Think of where you live most of the time. Which of the following people live there with you? Stepbrother(s)

Response	6	8	10	12	Total
No	93.4	94.9	93.0	96.8	94.4
Yes	6.6	5.1	7.0	3.2	5.6
N of Valid	226	215	142	154	737
N of Miss	0	0	0	0	0

Table 25: Think of where you live most of the time. Which of the following people live there with you? Sister(s)

Response	6	8	10	12	Total	
No	63.3	61.9	62.0	66.2	63.2	
Yes	36.7	38.1	38.0	33.8	36.8	
N of Valid	226	215	142	154	737	
N of Miss	0	0	0	0	0	

Table 26: Think of where you live most of the time. Which of the following people live there with you? Stepsister(s)

Response	6	8	10	12	Total	
No	93.8	92.1	93.7	98.1	94.2	
Yes	6.2	7.9	6.3	1.9	5.8	
N of Valid	226	215	142	154	737	
N of Miss	0	0	0	0	0	

Table 27: Think of where you live most of the time. Which of the following people live there with you? Other Children

Response	6	8	10	12	Total	
No	94.2	94.0	97.2	94.8	94.8	
Yes	5.8	6.0	2.8	5.2	5.2	
N of Valid	226	215	142	154	737	
N of Miss	0	0	0	0	0	

Table 28: In my school, students have lots of chances to help decide things like class activities and rules.

Response	6	8	10	12	Total
NO!	14.0	30.2	9.2	28.9	20.9
no	31.1	38.7	29.1	32.9	33.3
yes	48.6	27.4	48.9	34.9	39.6
YES!	6.3	3.8	12.8	3.3	6.2
N of Valid	222	212	141	152	727
N of Miss	4	3	1	2	10

Table 29: Teachers ask me to work on special classroom projects.

Response	6	8	10	12	Total	
NO!	10.0	13.9	7.1	8.5	10.2	
no	31.7	39.7	36.9	35.3	35.8	
yes	41.2	39.2	46.1	46.4	42.7	
YES!	17.2	7.2	9.9	9.8	11.3	
N of Valid	221	209	141	153	724	
N of Miss	5	6	1	1	13	

Table 30: My teacher(s) notices when I am doing a good job and lets me know about it.

Response	6	8	10	12	Total	
NO!	10.3	18.3	8.6	9.8	12.2	
no	19.2	35.7	26.4	28.8	27.4	
yes	48.7	36.6	49.3	45.1	44.5	
YES!	21.9	9.4	15.7	16.3	15.9	
N of Valid	224	213	140	153	730	
N of Miss	2	2	2	1	7	

Table 31: There are lots of chances for students in my school to get involved in sports, clubs, and other school activities outside of class.

Response	6	8	10	12	Total
NO!	4.5	5.7	0.7	2.0	3.6
no	13.4	13.8	7.1	3.9	10.3
yes	40.6	42.9	32.1	43.1	40.2
YES!	41.5	37.6	60.0	51.0	45.9
N of Valid	224	210	140	153	727
N of Miss	2	5	2	1	10

Table 32: There are lots of chances for students in my school to talk with a teacher one-on-one.

Response	6	8	10	12	Total	
NO!	6.3	10.4	2.1	5.9	6.6	
no	13.5	27.5	20.7	30.1	22.5	
yes	49.5	44.1	52.9	47.7	48.2	
YES!	30.6	18.0	24.3	16.3	22.7	
N of Valid	222	211	140	153	726	
N of Miss	4	4	2	1	11	

Table 33: I feel safe at my school.

Response	6	8	10	12	Total	
NO!	6.2	7.1	7.8	11.1	7.8	
no	9.8	16.2	15.6	24.8	15.9	
yes	46.9	54.3	60.3	54.9	53.3	
YES!	37.1	22.4	16.3	9.2	22.9	
N of Valid	224	210	141	153	728	
N of Miss	2	5	1	1	9	

Table 34: The school lets my parents know when I have done something well.

Response	6	8	10	12	Total
NO!	12.3	29.9	20.7	25.0	21.7
no	33.6	42.2	45.7	45.4	40.9
yes	37.3	22.7	27.9	27.0	29.0
YES!	16.8	5.2	5.7	2.6	8.3
N of Valid	220	211	140	152	723
N of Miss	6	4	2	2	14

Table 35: My teachers praise me when I work hard in school.

Response	6	8	10	12	Total	
NO!	17.8	28.9	18.6	23.4	22.4	
no	37.9	39.8	41.4	35.1	38.5	
yes	33.3	27.0	35.7	33.8	32.0	
YES!	11.0	4.3	4.3	7.8	7.0	
N of Valid	219	211	140	154	724	
N of Miss	7	4	2	0	13	

Table 36: Are your school grades better than the grades of most students in your class?

Response	6	8	10	12	Total	
NO!	8.2	8.5	7.1	1.3	6.6	
no	25.5	21.3	26.2	20.1	23.3	
yes	45.9	45.5	51.1	57.1	49.2	
YES!	20.5	24.6	15.6	21.4	20.9	
N of Valid	220	211	141	154	726	
N of Miss	6	4	1	0	11	

Table 37: I have lots of chances to be part of class discussions or activities.

Response	6	8	10	12	Total	
NO!	3.1	8.5	3.5	3.9	4.9	
no	11.7	21.7	9.9	14.4	14.8	
yes	53.8	50.9	55.3	58.2	54.2	
YES!	31.4	18.9	31.2	23.5	26.1	
N of Valid	223	212	141	153	729	
N of Miss	3	3	1	1	8	

Table 38: Now thinking back over the past year in school, how often did you: enjoy being in school?

Response	6	8	10	12	Total	
Never	9.5	13.1	10.8	17.2	12.4	
Seldom	8.2	21.1	15.8	19.9	15.9	
Sometimes	37.7	39.4	35.3	39.7	38.2	
Often	25.9	21.1	25.2	18.5	22.8	
Almost always	18.6	5.2	12.9	4.6	10.7	
N of Valid	220	213	139	151	723	
N of Miss	6	2	3	3	14	

Table 39: Now thinking back over the past year in school, how often did you: hate being in school?

Response	6	8	10	12	Total	
Never	12.3	5.2	5.8	3.3	7.1	
Seldom	26.5	20.7	18.0	11.9	20.1	
Sometimes	38.4	26.8	39.6	35.8	34.6	
Often	10.0	24.9	20.9	34.4	21.6	
Almost always	12.8	22.5	15.8	14.6	16.6	
N of Valid	219	213	139	151	722	
N of Miss	7	2	3	3	15	

Table 40: Now thinking back over the past year in school, how often did you: try to do your best work in school?

Response	6	8	10	12	Total		
Never	0.5	0.9	1.4	0.0	0.7		
Seldom	0.9	1.4	0.7	4.6	1.8		
Sometimes	6.4	9.9	7.2	11.3	8.6		
Often	19.6	32.5	35.3	43.0	31.3		
Almost always	72.6	55.2	55.4	41.1	57.6		
N of Valid	219	212	139	151	721		
N of Miss	7	3	3	3	16		

Table 41: How often do you feel that the school work you are assigned is meaningful and important?

Response	6	8	10	12	Total	
Never	5.0	14.2	5.8	6.0	8.0	
Seldom	8.6	18.4	15.9	30.0	17.3	
Sometimes	23.5	33.0	40.6	40.7	33.1	
Often	32.1	18.9	31.2	14.7	24.4	
Almost always	30.8	15.6	6.5	8.7	17.1	
N of Valid	221	212	138	150	721	
N of Miss	5	3	4	4	16	

Table 42: Putting them all together, what were your grades like last year?

Response	6	8	10	12	Total
Mostly F's	2.0	1.5	0.0	0.7	1.2
Mostly D's	1.5	3.5	1.5	1.4	2.1
Mostly C's	10.9	13.9	19.1	18.9	15.1
Mostly B's	39.6	38.8	40.5	48.6	41.5
Mostly A's	46.0	42.3	38.9	30.4	40.
N of Valid	202	201	131	148	6
N of Miss	24	14	11	6	Ę

Table 43: How important do you think the things you are learning in school are going to be for your later life?

Response	6	8	10	12	Total	
Very important	50.5	23.5	21.6	11.3	28.8	
Quite important	29.1	24.4	22.3	18.0	24.1	
Fairly important	14.1	24.9	32.4	31.3	24.4	
Slightly important	3.6	20.7	21.6	31.3	17.9	
Not at all important	2.7	6.6	2.2	8.0	4.8	
N of Valid	220	213	139	150	722	
N of Miss	6	2	3	4	15	

Table 44: Do your parents care about your skipping or cutting school?

Response	6	8	10	12	Total	
Yes	96.4	94.7	95.7	92.7	95.0	
No	3.6	5.3	4.3	7.3	5.0	
N of Valid	222	209	139	150	720	
N of Miss	4	6	3	4	17	

Table 45: During the LAST FOUR WEEKS how many whole days of school have you missed because you skipped or 'cut'?

Response	6	8	10	12	Total
None	68.9	70.3	78.4	65.6	70.4
1	13.1	11.8	10.1	11.9	11.9
2	10.4	7.1	3.6	7.3	7.5
3	2.7	5.2	4.3	8.6	5.0
4-5	3.6	3.8	2.2	4.6	3.6
6-10	1.4	0.5	0.7	1.3	1.0
11 or more	0.0	1.4	0.7	0.7	0.7
N of Valid	222	212	139	151	72
N of Miss	4	3	3	3	

Table 46: What are the chances you would be seen as cool if you: smoked cigarettes?

Response	6	8	10	12	Total		
No or very little chance	85.7	73.9	61.9	60.3	72.3		
Little chance	6.5	14.2	15.1	18.5	13.0		
Some chance	3.7	8.5	15.1	11.9	9.1		
Pretty good chance	1.8	2.4	5.8	6.0	3.6		
Very good chance	2.3	0.9	2.2	3.3	2.1		
N of Valid	217	211	139	151	718		
N of Miss	9	4	3	3	19		

Table 47: What are the chances you would be seen as cool if you: worked hard at school?

Response	6	8	10	12	Total	
No or very little chance	7.8	11.8	4.3	17.2	10.3	
Little chance	8.3	13.7	15.8	17.2	13.2	
Some chance	14.2	16.5	26.6	22.5	19.0	
Pretty good chance	24.3	29.7	25.9	23.2	26.0	
Very good chance	45.4	28.3	27.3	19.9	31.5	
N of Valid	218	212	139	151	720	
N of Miss	8	3	3	3	17	

Table 48: What are the chances you would be seen as cool if you: began drinking alcoholic beverages regularly, that is, at least once or twice a month?

Response	6	8	10	12	Total			
No or very little chance	82.6	64.6	41.7	41.3	60.8			
Little chance	9.6	16.5	20.1	16.0	15.0			
Some chance	2.7	11.3	13.7	14.0	9.7			
Pretty good chance	3.2	4.2	16.5	20.0	9.6			
Very good chance	1.8	3.3	7.9	8.7	4.9			
N of Valid	219	212	139	150	720			
N of Miss	7	3	3	4	17			

Table 49: What are the chances you would be seen as cool if you: defended someone who was being bullied?

Response	6	8	10	12	Total	
No or very little chance	9.6	11.3	9.5	12.7	10.7	
Little chance	9.6	14.2	12.4	21.3	13.9	
Some chance	18.3	26.4	25.5	22.7	23.0	
Pretty good chance	25.2	20.8	27.7	24.7	24.3	
Very good chance	37.2	27.4	24.8	18.7	28.0	
N of Valid	218	212	137	150	717	
N of Miss	8	3	5	4	20	

Table 50: What are the chances you would be seen as cool if you: smoked marijuana?

Response	6	8	10	12	Total	
No or very little chance	87.0	70.0	52.5	44.7	66.4	
Little chance	7.0	11.4	10.1	12.7	10.1	
Some chance	1.4	8.1	10.8	14.7	8.0	
Pretty good chance	1.4	5.2	12.2	15.3	7.6	
Very good chance	3.3	5.2	14.4	12.7	8.0	
N of Valid	215	210	139	150	714	
N of Miss	11	5	3	4	23	

Table 51: What are the chances you would be seen as cool if you: carried a handgun?

Response	6	8	10	12	Total
No or very little chance	79.7	74.4	63.8	62.4	71.4
Little chance	7.5	13.3	14.5	18.1	12.8
Some chance	5.2	5.7	8.0	8.7	6.6
Pretty good chance	3.3	2.4	7.2	5.4	4.2
Very good chance	4.2	4.3	6.5	5.4	4.9
N of Valid	212	211	138	149	710
N of Miss	14	4	4	5	27

Table 52: What are the chances you would be seen as cool if you: used e-cigarettes, e-cigars or e-hookahs?

Response	6	8	10	12	Total
No or very little chance	88.0	70.8	54.3	48.0	68.0
Little chance	3.2	11.3	15.9	14.7	10.5
Some chance	4.2	7.1	10.9	18.7	9.4
Pretty good chance	0.9	5.7	10.9	12.0	6.6
Very good chance	3.7	5.2	8.0	6.7	5.6
N of Valid	216	212	138	150	716
N of Miss	10	3	4	4	21

Table 53: What are the chances you would be seen as cool if you: bullied someone or cyber bullied someone?

Response	6	8	10	12	Total
No or very little chance	79.0	72.6	72.7	69.3	73.8
Little chance	10.7	13.2	16.5	18.0	14.1
Some chance	2.8	7.1	5.0	6.0	5.2
Pretty good chance	3.7	4.2	2.9	4.0	3.8
Very good chance	3.7	2.8	2.9	2.7	3.1
N of Valid	214	212	139	150	715
N of Miss	12	3	3	4	22

Table 54: Think of your four best friends (the friends you feel closest to). In the past year (12 months), how many of your best friends have: participated in clubs, organizations or activities at school?

Response	6	8	10	12	Total	
0 2	24.8	15.0	3.6	9.4	14.5	
1	12.6	12.1	9.4	12.8	11.9	
2	14.5	14.5	16.7	14.1	14.8	
3	14.0	20.8	16.7	21.5	18.1	
4	34.1	37.7	53.6	42.3	40.7	
N of Valid	214	207	138	149	708	
N of Miss	12	8	4	5	29	

Table 55: Think of your four best friends (the friends you feel closest to). In the past year (12 months), how many of your best friends have: smoked cigarettes?

Response	6	8	10	12	Total		
0	92.6	73.8	56.5	52.7	71.7		
1	5.5	12.4	19.6	14.0	12.0		
2	0.5	6.7	13.8	16.7	8.3		
3	0.0	1.0	5.8	6.0	2.7		
4	1.4	6.2	4.3	10.7	5.3		
N of Valid	217	210	138	150	715		
N of Miss	9	5	4	4	22		

Table 56: Think of your four best friends (the friends you feel closest to). In the past year (12 months), how many of your best friends have: tried beer, wine or hard liquor (for example, vodka, whiskey, or gin) when their parents didn't know about it?

Response	6	8	10	12	Total	
0	85.4	62.6	37.4	23.5	56.5	
1	10.0	10.4	12.2	13.4	11.3	
2	1.4	10.4	19.4	17.4	10.9	
3	0.9	8.5	14.4	15.4	8.8	
4	2.3	8.1	16.5	30.2	12.5	
N of Valid	219	211	139	149	718	
N of Miss	7	4	3	5	19	

Table 57: Think of your four best friends (the friends you feel closest to). In the past year (12 months), how many of your best friends have: used e-cigarettes, e-cigars, or e-hookahs?

Response	6	8	10	12	Total
0	93.6	78.7	62.8	55.0	75.2
1	3.7	9.5	14.6	11.3	ç
2	0.5	4.7	13.9	11.3	
3	0.9	3.8	0.7	6.6	
4	1.4	3.3	8.0	15.9	
N of Valid	219	211	137	151	
N of Miss	7	4	5	3	

Table 58: Think of your four best friends (the friends you feel closest to). In the past year (12 months), how many of your best friends have: used marijuana?

Response	6	8	10	12	Total
0	96.3	78.8	57.2	45.7	73.0
1	1.8	6.7	15.2	17.9	9.
2	0.0	7.2	12.3	12.6	
3	0.5	2.9	8.7	8.6	
4	1.4	4.3	6.5	15.2	
N of Valid	217	208	138	151	
N of Miss	9	7	4	3	

Table 59: Think of your four best friends (the friends you feel closest to). In the past year (12 months), how many of your best friends have: used prescription drugs or non-prescription drugs for the purpose of getting high?

Response 6	8	10	12	Total
0 97.2	87.6	76.3	73.6	85.5
1 1.4	5.2	12.2	7.4	5.9
2 0.0	3.3	5.8	8.1	3.8
3 0.0	1.9	2.9	3.4	1.8
4 1.4	1.9	2.9	7.4	3.1
N of Valid 218	210	139	148	715
N of Miss 8	5	3	6	22

Table 60: Think of your four best friends (the friends you feel closest to). In the past year (12 months), how many of your best friends have: used synthetic marijuana (K2, spice) or bath salts?

Response	6	8	10	12	Total
0	97.7	95.3	93.4	90.7	94.7
1	1.4	1.9	2.2	4.0	:
2	0.5	1.4	2.2	2.0	
3	0.0	0.9	0.7	0.7	
4	0.5	0.5	1.5	2.7	
N of Valid	215	212	137	150	
N of Miss	11	3	5	4	

Table 61: Think of your four best friends (the friends you feel closest to). In the past year (12 months), how many of your best friends have: used LSD, cocaine, amphetamines, or other illegal drugs?

Response	6	8	10	12	Total
0	99.1	95.7	87.8	90.7	94.1
1	0.5	2.8	7.9	3.3	3.2
2	0.5	0.0	2.2	4.0	1.4
3	0.0	0.5	1.4	0.7	0
4	0.0	0.9	0.7	1.3	
N of Valid	214	211	139	150	
N of Miss	12	4	3	4	:

Table 62: Think of your four best friends (the friends you feel closest to). In the past year (12 months), how many of your best friends have: been bullied?

Response	6	8	10	12	Total	
0	36.6	44.4	58.7	69.1	50.0	
1	28.2	23.2	14.5	14.1	21.1	
2	14.4	14.5	12.3	10.7	13.2	
3	6.0	6.8	6.5	2.7	5.6	
4	14.8	11.1	8.0	3.4	10.0	
N of Valid	216	207	138	149	710	
N of Miss	10	8	4	5	27	

Table 63: Think of your four best friends (the friends you feel closest to). In the past year (12 months), how many of your best friends have: been suspended from school?

Response	6	8	10	12	Total
0	66.7	68.2	71.7	65.8	67.9
1	17.8	17.5	15.2	15.4	16.7
2	7.5	6.6	6.5	10.7	7.7
3	3.3	3.3	4.3	3.4	3.5
4	4.7	4.3	2.2	4.7	4
N of Valid	213	211	138	149	
N of Miss	13	4	4	5	

Table 64: Think of your four best friends (the friends you feel closest to). In the past year (12 months), how many of your best friends have: carried a handgun?

Response	6	8	10	12	Total
0	94.4	93.9	90.6	88.7	92.3
1	2.8	3.3	4.3	4.6	
2	0.5	0.9	4.3	4.6	
3	0.5	0.0	0.0	0.7	
4	1.9	1.9	0.7	1.3	
N of Valid	216	212	138	151	
N of Miss	10	3	4	3	

Table 65: Think of your four best friends (the friends you feel closest to). In the past year (12 months), how many of your best friends have: sold illegal drugs?

Response	6	8	10	12	Total
0	99.1	95.2	86.2	81.5	91.8
1	0.9	2.4	9.4	9.9	4.9
2	0.0	0.0	1.4	4.0	1.1
3	0.0	1.4	0.7	3.3	1.3
4	0.0	1.0	2.2	1.3	1.0
N of Valid	217	210	138	151	716
N of Miss	9	5	4	3	21

Table 66: Think of your four best friends (the friends you feel closest to). In the past year (12 months), how many of your best friends have: regularly attended religious services?

Response	6	8	10	12	Total	
0	45.5	22.6	23.0	24.0	29.8	
1	9.6	9.1	18.5	18.7	13.1	
2	8.6	19.2	15.6	22.0	16.0	
3	12.9	16.3	11.1	10.7	13.1	
4	23.4	32.7	31.9	24.7	28.1	
N of Valid	209	208	135	150	702	
N of Miss	17	7	7	4	35	

Table 67: Think of your four best friends (the friends you feel closest to). In the past year (12 months), how many of your best friends have: stolen or tried to steal a motor vehicle such as a car or motorcycle?

Response	6	8	10	12	Total
0	96.8	94.3	94.1	94.7	95.1
1	2.8	4.7	2.9	2.6	3.4
2	0.5	0.5	2.2	1.3	1.
3	0.0	0.0	0.0	1.3	
4	0.0	0.5	0.7	0.0	
N of Valid	217	211	136	151	
N of Miss	9	4	6	3	

Table 68: Think of your four best friends (the friends you feel closest to). In the past year (12 months), how many of your best friends have: been arrested?

Response	6	8	10	12	Total		
0	96.8	89.1	79.6	79.5	87.6		
1	2.3	7.6	13.1	9.9	7.5		
2	0.5	1.9	5.8	4.6	2.8		
3	0.0	0.5	0.7	4.6	1.3		
4	0.5	0.9	0.7	1.3	0.8		
N of Valid	217	211	137	151	716		
N of Miss	9	4	5	3	21		

Table 69: Think of your four best friends (the friends you feel closest to). In the past year (12 months), how many of your best friends have: dropped out of school?

Response	6	8	10	12	Total
0	94.4	92.9	93.4	90.7	93.0
1	3.7	5.7	4.4	7.3	5.2
2	1.4	0.5	0.7	0.7	0.
3	0.5	0.5	1.5	0.7	(
4	0.0	0.5	0.0	0.7	
N of Valid	216	210	137	151	
N of Miss	10	5	5	3	

Table 70: Think of your four best friends (the friends you feel closest to). In the past year (12 months), how many of your best friends have: been members of a gang?

Response	6	8	10	12	Total
0	90.2	89.9	89.8	86.7	89.3
1	3.3	2.4	2.9	7.3	3.8
2	2.3	3.4	2.9	4.0	3
3	0.9	1.4	2.2	0.0	
4	3.3	2.9	2.2	2.0	
N of Valid	215	208	137	150	
N of Miss	11	7	5	4	

Table 71: How old were you when you first: smoked marijuana?

Response	6	8	10	12	Total
Never	98.6	89.9	74.5	61.3	83.5
10 or younger	0.0	1.0	1.5	1.3	0.8
11	1.4	2.9	3.6	1.3	2
12	0.0	1.4	2.9	2.0	
13	0.0	4.3	5.1	3.3	
14	0.0	0.5	5.8	6.0	
15	0.0	0.0	5.1	10.0	
16	0.0	0.0	1.5	10.0	
17 or older	0.0	0.0	0.0	4.7	
N of Valid	216	208	137	150	
N of Miss	10	7	5	4	

Table 72: How old were you when you first: smoked a cigarette, even just a puff?

Response	6	8	10	12	Total
Never	94.1	79.7	65.7	54.1	76.1
10 or younger	4.6	7.2	8.8	4.7	6.2
11	0.9	2.4	3.6	3.4	2.4
12	0.5	5.8	2.9	5.4	3.5
13	0.0	3.9	5.1	5.4	3.2
14	0.0	1.0	7.3	10.1	3.8
15	0.0	0.0	3.6	2.7	1.
16	0.0	0.0	2.9	11.5	3
17 or older	0.0	0.0	0.0	2.7	
N of Valid	219	207	137	148	
N of Miss	7	8	5	6	

Table 73: How old were you when you first: had more than a sip or two of beer, wine or hard liquor (for example, vodka, whiskey, or gin)?

Response	6	8	10	12	Total		
Never 8	3.5	61.8	42.3	27.7	57.6		
10 or younger 1	0.6	10.1	8.0	12.8	10.4		
11	4.1	5.8	3.6	2.0	4.1		
12	1.4	9.2	8.8	3.4	5.5		
13	0.5	11.1	8.8	5.4	6.2	1	
14	0.0	1.9	14.6	12.8	6.1	1	
15	0.0	0.0	12.4	11.5	4.8		
16	0.0	0.0	1.5	14.9	3.4		
17 or older	0.0	0.0	0.0	9.5	2.0		
N of Valid	218	207	137	148	710		
N of Miss	8	8	5	6	27		

Table 74: How old were you when you first: began drinking alcoholic beverages regularly, that is, at least once or twice a month?

Response	6	8	10	12	Total
Never	98.6	93.8	78.1	60.4	85.3
10 or younger	0.5	0.5	0.7	0.7	0.6
11	0.5	0.5	1.5	0.7	0.
12	0.5	1.9	1.5	1.3	1.
13	0.0	2.4	3.6	3.4	
14	0.0	1.0	5.1	4.0	
15	0.0	0.0	6.6	5.4	
16	0.0	0.0	2.9	12.8	
17 or older	0.0	0.0	0.0	11.4	
N of Valid	218	209	137	149	Ī
N of Miss	8	6	5	5	

Table 75: How old were you when you first: used Daztrex?

Response	6	8	10	12	Total	
Never	100.0	100.0	100.0	100.0	100.0	
10 or younger	0.0	0.0	0.0	0.0	0.0	
11	0.0	0.0	0.0	0.0	0.0	
12	0.0	0.0	0.0	0.0	0.0	
13	0.0	0.0	0.0	0.0	0.0	
14	0.0	0.0	0.0	0.0	0.0	
15	0.0	0.0	0.0	0.0	0.0	
16	0.0	0.0	0.0	0.0	0.0	
17 or older	0.0	0.0	0.0	0.0	0.0	
N of Valid	217	205	136	149	707	
N of Miss	9	10	6	5	30	

Table 76: How old were you when you first: got suspended from school?

Response	6	8	10	12	Total
Never	87.0	85.6	76.3	77.0	82.5
10 or younger	9.3	4.8	6.7	3.4	6.3
11	1.9	4.3	0.7	2.7	2
12	1.9	2.4	3.7	0.7	
13	0.0	2.9	5.9	1.4	
14	0.0	0.0	1.5	3.4	
15	0.0	0.0	4.4	4.7	
16	0.0	0.0	0.7	6.1	
17 or older	0.0	0.0	0.0	0.7	
N of Valid	216	209	135	148	
N of Miss	10	6	7	6	

Table 77: How old were you when you first: got arrested?

Response	6	8	10	12	Total
Never	99.1	98.1	94.2	87.9	95.5
10 or younger	0.5	0.5	0.0	0.7	0.4
11	0.0	0.0	0.7	0.7	0.3
12	0.5	0.5	1.5	0.0	0.6
13	0.0	0.5	0.0	1.3	0.4
14	0.0	0.5	2.2	1.3	0.8
15	0.0	0.0	0.7	0.7	0.3
16	0.0	0.0	0.7	5.4	1.3
17 or older	0.0	0.0	0.0	2.0	0.4
N of Valid	218	209	137	149	713
N of Miss	8	6	5	5	24

Table 78: How old were you when you first: carried a handgun?

Response	6	8	10	12	Total
Never	95.0	93.7	92.8	91.9	93.5
10 or younger	4.1	3.9	0.7	1.4	2.8
11	0.5	0.5	0.7	1.4	(
12	0.5	1.5	1.4	0.7	
13	0.0	0.0	0.7	0.0	
14	0.0	0.5	1.4	0.7	
15	0.0	0.0	2.2	1.4	
16	0.0	0.0	0.0	0.7	
17 or older	0.0	0.0	0.0	2.0	
N of Valid	218	206	138	148	
N of Miss	8	9	4	6	

Table 79: How old were you when you first: used e-cigarettes, e-cigars, or e-hookahs?

Response	6	8	10	12	Total
Never	96.8	89.4	78.8	73.6	86.3
10 or younger	2.3	0.5	2.2	0.7	1.4
11	0.9	0.5	0.7	0.0	0.6
12	0.0	2.9	0.0	0.0	0.8
13	0.0	4.3	2.2	2.0	2.1
14	0.0	2.4	7.3	1.4	2.
15	0.0	0.0	7.3	4.7	
16	0.0	0.0	1.5	10.1	
17 or older	0.0	0.0	0.0	7.4	
N of Valid	217	207	137	148	
N of Miss	9	8	5	6	

Table 80: How old were you when you first: belonged to a gang?

Response	6	8	10	12	Total
Never	95.4	97.1	95.7	98.0	96.5
10 or younger	0.9	1.9	1.4	0.0	1.1
11	2.8	0.5	0.0	0.0	1.
12	0.9	0.0	1.4	0.0	0
13	0.0	0.5	0.7	0.0	
14	0.0	0.0	0.7	0.0	
15	0.0	0.0	0.0	0.7	
16	0.0	0.0	0.0	1.3	
17 or older	0.0	0.0	0.0	0.0	
N of Valid	217	208	138	149	Ì
N of Miss	9	7	4	5	

Table 81: How old were you when you first: used prescription drugs not prescribed to you?

Response	6	8	10	12	Total	
Never	98.2	95.7	87.6	79.2	91.4	
10 or younger	0.0	2.4	2.9	1.3	1.5	
11	1.8	0.5	0.7	0.7	1.0	
12	0.0	0.5	0.7	0.7	0.4	
13	0.0	0.5	2.9	1.3	1.0	
14	0.0	0.5	1.5	2.0	0.8	
15	0.0	0.0	2.2	4.0	1.3	
16	0.0	0.0	0.7	8.1	1.8	
17 or older	0.0	0.0	0.7	2.7	0.7	
N of Valid	218	209	137	149	713	
N of Miss	8	6	5	5	24	

Table 82: How wrong do you think it is for someone your age to: take a handgun to school?

Response	6	8	10	12	Total
Very wrong	85.5	86.2	86.3	84.5	85.6
Wrong	10.0	9.0	7.9	12.2	9.8
A little bit wrong	3.6	3.3	3.6	3.4	3.5
Not at all wrong	0.9	1.4	2.2	0.0	1.
N of Valid	220	210	139	148	
N of Miss	6	5	3	6	

Table 83: How wrong do you think it is for someone your age to: steal anything?

Response	6	8	10	12	Total	
Very wrong 7	6.5	63.0	70.3	65.3	69.0	
Wrong 1	.8.0	28.9	22.5	29.9	24.5	
A little bit wrong	4.1	7.6	7.2	4.8	5.9	
Not at all wrong	1.4	0.5	0.0	0.0	0.6	
N of Valid	217	211	138	147	713	
N of Miss	9	4	4	7	24	

Table 84: How wrong do you think it is for someone your age to: pick a fight with someone?

Response	6	8	10	12	Total	
Very wrong	52.7	42.9	53.2	43.8	48.1	
Wrong	32.7	29.0	31.7	34.2	31.7	
A little bit wrong	9.1	20.0	12.2	20.5	15.2	
Not at all wrong	5.5	8.1	2.9	1.4	4.9	
N of Valid	220	210	139	146	715	
N of Miss	6	5	3	8	22	

Table 85: How wrong do you think it is for someone your age to: attack someone with the idea of seriously hurting them?

Response	6	8	10	12	Total
Very wrong	87.7	74.4	79.1	66.9	77.9
Wrong	8.2	19.9	8.6	24.3	15.0
A little bit wrong	3.2	3.8	10.1	6.8	5.4
Not at all wrong	0.9	1.9	2.2	2.0	1.7
N of Valid	220	211	139	148	718
N of Miss	6	4	3	6	19

Table 86: How wrong do you think it is for someone your age to: stay away from school all day when their parents think they are at school?

Response	6	8	10	12	Total
Very wrong	80.3	64.0	63.8	52.0	66.4
Wrong	14.2	23.7	27.5	25.7	22.0
A little bit wrong	3.7	9.5	7.2	20.3	9.5
Not at all wrong	1.8	2.8	1.4	2.0	2.1
N of Valid	218	211	138	148	715
N of Miss	8	4	4	6	22

Table 87: How wrong do you think it is for someone your age to: drink beer, wine or hard liquor (for example, vodka, whiskey, or gin) regularly?

Response	6	8	10	12	Total	
Very wrong	86.4	67.3	53.6	34.0	63.7	
Wrong	8.6	15.6	19.6	19.7	15.1	
A little bit wrong	3.6	12.3	17.4	26.5	13.5	
Not at all wrong	1.4	4.7	9.4	19.7	7.7	
N of Valid	221	211	138	147	717	
N of Miss	5	4	4	7	20	

Table 88: How wrong do you think it is for someone your age to: smoke cigarettes?

Response	6	8	10	12	Total	
Very wrong 89).5	76.8	64.7	43.9	71.6	
Wrong 7	'.3	12.3	18.0	28.4	15.2	
A little bit wrong 1	8	7.6	10.1	17.6	8.4	
Not at all wrong 1	4	3.3	7.2	10.1	4.9	
N of Valid 22	20	211	139	148	718	
N of Miss	6	4	3	6	19	

Table 89: How wrong do you think it is for someone your age to: smoke marijuana?

Response	6	8	10	12	Total
Very wrong 94	4.5	77.5	64.7	44.9	73.5
Wrong 2	2.3	7.7	13.7	21.8	10.1
A little bit wrong 1	1.8	6.7	12.2	16.3	8.3
Not at all wrong 1	1.4	8.1	9.4	17.0	8.1
N of Valid 22	18	209	139	147	713
N of Miss	8	6	3	7	24

Table 90: How wrong do you think it is for someone your age to: use prescription drugs or non-prescription drugs for the purpose of getting high?

Response	6	8	10	12	Total	
Very wrong	93.2	87.2	82.7	71.4	84.9	
Wrong	4.6	9.0	12.9	19.7	10.6	
A little bit wrong	1.4	2.4	2.9	6.1	2.9	
Not at all wrong	0.9	1.4	1.4	2.7	1.5	
N of Valid	219	211	139	147	716	
N of Miss	7	4	3	7	21	

Table 91: How wrong do you think it is for someone your age to: use synthetic marijuana (K2, spice) or bath salts?

Response	6	8	10	12	Total
Very wrong	93.2	88.6	89.9	83.8	89.3
Wrong	5.0	7.1	7.9	10.8	7.4
A little bit wrong	0.5	1.4	2.2	4.1	1.8
Not at all wrong	1.4	2.8	0.0	1.4	1.5
N of Valid	219	211	139	148	717
N of Miss	7	4	3	6	20

Table 92: How wrong do you think it is for someone your age to: use LSD, cocaine, amphetamines or another illegal drug?

Response	6	8	10	12	Total
Very wrong	96.8	90.0	91.3	83.7	91.1
Wrong	2.3	5.7	7.2	10.9	6.0
A little bit wrong	0.9	3.8	1.4	4.1	2.5
Not at all wrong	0.0	0.5	0.0	1.4	0.4
N of Valid	220	211	138	147	716
N of Miss	6	4	4	7	21

Table 93: How wrong do you think it is for someone your age to: use e-cigarettes, e-cigars or e-hookahs?

Response	6	8	10	12	Total	
Very wrong	91.4	73.0	62.3	47.3	71.3	
Wrong	5.9	13.7	15.2	12.8	11.4	
A little bit wrong	0.9	8.5	11.6	21.6	9.5	
Not at all wrong	1.8	4.7	10.9	18.2	7.8	
N of Valid	220	211	138	148	717	
N of Miss	6	4	4	6	20	

Table 94: At school during the past 12 months, did you receive help from the resource teacher, speech therapist or other special education teacher?

Response	6	8	10	12	Total	
No	70.4	81.2	93.4	94.2	83.1	
Yes	29.6	18.8	6.6	5.8	16.9	
N of Valid	189	181	122	137	629	
N of Miss	37	34	20	17	108	

Table 95: How many times in the past year (12 months) have you: been suspended from school?

Response	6	8	10	12	Total
Never	93.1	90.5	87.7	88.6	90.3
1 to 2 times	5.1	9.0	8.7	9.4	7.8
3 to 5 times	1.4	0.5	2.9	2.0	
6 to 9 times	0.0	0.0	0.7	0.0	
10 to 19 times	0.5	0.0	0.0	0.0	
20 to 29 times	0.0	0.0	0.0	0.0	
30 to 39 times	0.0	0.0	0.0	0.0	
40+ times	0.0	0.0	0.0	0.0	
N of Valid	217	210	138	149	
N of Miss	9	5	4	5	

Table 96: How many times in the past year (12 months) have you: carried a handgun?

Response	6	8	10	12	Total
Never	94.9	93.8	94.2	94.6	94.4
1 to 2 times	2.8	2.9	2.2	0.7	2.2
3 to 5 times	0.9	0.5	1.4	1.4	1.0
6 to 9 times	0.0	0.0	0.7	0.0	0.
10 to 19 times	0.5	1.0	0.0	0.7	(
20 to 29 times	0.0	0.0	0.0	0.7	
30 to 39 times	0.0	0.0	0.0	0.0	
40+ times	0.9	1.9	1.4	2.0	
N of Valid	217	209	139	148	Ī
N of Miss	9	6	3	6	

Table 97: How many times in the past year (12 months) have you: sold illegal drugs?

Response	6	8	10	12	Total
Never	100.0	96.6	94.2	93.3	96.5
1 to 2 times	0.0	1.0	5.1	0.0	1.3
3 to 5 times	0.0	1.9	0.7	2.0] 1
6 to 9 times	0.0	0.0	0.0	0.7	
10 to 19 times	0.0	0.5	0.0	1.3	
20 to 29 times	0.0	0.0	0.0	2.0	
30 to 39 times	0.0	0.0	0.0	0.0	
40+ times	0.0	0.0	0.0	0.7	
N of Valid	220	207	137	149	
N of Miss	6	8	5	5	

Table 98: How many times in the past year (12 months) have you: stolen or tried to steal a motor vehicle such as a car or motorcycle?

Response	6	8	10	12	Total
Never	99.5	99.0	99.3	97.9	99.0
1 to 2 times	0.5	0.0	0.0	0.7	0.3
3 to 5 times	0.0	0.0	0.7	0.0	0.1
6 to 9 times	0.0	1.0	0.0	0.0	0.3
10 to 19 times	0.0	0.0	0.0	0.7	0.1
20 to 29 times	0.0	0.0	0.0	0.7	0.1
30 to 39 times	0.0	0.0	0.0	0.0	0.0
40+ times	0.0	0.0	0.0	0.0	0.0
N of Valid	220	207	138	145	710
N of Miss	6	8	4	9	27

Table 99: How many times in the past year (12 months) have you: participated in clubs, organizations or activities at school?

Response	6	8	10	12	Total	
Never	41.7	35.2	29.4	29.1	34.8	
1 to 2 times	23.6	20.5	14.7	10.1	18.2	
3 to 5 times	16.2	12.9	8.8	10.8	12.7	
6 to 9 times	7.4	4.8	9.6	7.4	7.0	
10 to 19 times	2.3	3.3	8.1	5.4	4.4	
20 to 29 times	1.9	1.9	2.2	8.8	3.4	
30 to 39 times	0.5	0.5	3.7	3.4	1.7	
40+ times	6.5	21.0	23.5	25.0	17.9	
N of Valid	216	210	136	148	710	
N of Miss	10	5	6	6	27	

Table 100: How many times in the past year (12 months) have you: been arrested?

Response	6	8	10	12	Total
Never	99.5	98.6	94.9	94.6	97.3
1 to 2 times	0.5	0.0	3.6	4.7	
3 to 5 times	0.0	0.5	0.7	0.0	
6 to 9 times	0.0	0.0	0.0	0.7	
10 to 19 times	0.0	0.0	0.7	0.0	
20 to 29 times	0.0	0.5	0.0	0.0	
30 to 39 times	0.0	0.0	0.0	0.0	
40+ times	0.0	0.5	0.0	0.0	
N of Valid	218	208	137	148	
N of Miss	8	7	5	6	

Table 101: How many times in the past year (12 months) have you: attacked someone with the idea of seriously hurting them?

Response	6	8	10	12	Total
Never	92.2	89.9	91.4	88.5	90.6
1 to 2 times	6.4	6.2	6.5	7.4	6.0
3 to 5 times	0.0	2.4	1.4	2.7	
6 to 9 times	0.9	0.5	0.7	0.7	
10 to 19 times	0.5	0.0	0.0	0.7	
20 to 29 times	0.0	0.0	0.0	0.0	
30 to 39 times	0.0	0.5	0.0	0.0	
40+ times	0.0	0.5	0.0	0.0	
N of Valid	219	208	139	148	
N of Miss	7	7	3	6	

Table 102: How many times in the past year (12 months) have you: been drunk or high at school?

Response	6	8	10	12	Total
Never	98.6	95.2	91.4	87.2	93.8
1 to 2 times	0.9	2.4	3.6	6.1	2
3 to 5 times	0.5	1.0	1.4	1.4	l
6 to 9 times	0.0	0.0	2.2	2.0	
10 to 19 times	0.0	0.0	0.0	1.4	
20 to 29 times	0.0	0.5	0.0	1.4	
30 to 39 times	0.0	0.0	0.0	0.0	
40+ times	0.0	1.0	1.4	0.7	
N of Valid	218	210	139	148	
N of Miss	8	5	3	6	

Table 103: How many times in the past year (12 months) have you: taken a handgun to school?

Response	6	8	10	12	Total
Never	99.5	99.0	99.3	98.0	99.0
1 to 2 times	0.5	0.0	0.0	0.7	0.3
3 to 5 times	0.0	0.0	0.7	0.7	0.3
6 to 9 times	0.0	0.0	0.0	0.7	0.1
10 to 19 times	0.0	0.0	0.0	0.0	0.0
20 to 29 times	0.0	0.0	0.0	0.0	0.0
30 to 39 times	0.0	0.5	0.0	0.0	0.1
40+ times	0.0	0.5	0.0	0.0	0.1
N of Valid	216	207	139	147	709
N of Miss	10	8	3	7	28

Table 104: Are you currently on probation, or assigned a probation officer with Juvenile Court?

Response	6	8	10	12	Total	
No	99.0	99.0	97.7	95.6	98.0	
Yes	1.0	1.0	2.3	4.4	2.0	
N of Valid	192	192	132	137	653	
N of Miss	34	23	10	17	84	

Table 105: Have you ever belonged to a gang?

Response	6	8	10	12	Total
No	92.8	93.8	94.9	94.0	93.7
No, but would like to	1.8	1.9	2.2	2.0	1.9
Yes, in the past	3.2	2.8	0.7	2.7	2.5
Yes, belong now	1.8	1.4	2.2	1.3	1.7
Yes, but would like to get out	0.5	0.0	0.0	0.0	0.1
N of Valid	221	211	138	149	719
N of Miss	5	4	4	5	18

Table 106: If you have ever belonged to a gang, did that gang have a name?

Response	6	8	10	12	Total
No	6.8	6.6	5.9	12.9	7.9
Yes	4.6	3.8	3.7	4.8	4.2
I have never belonged to a gang	88.6	89.6	90.4	82.3	87.9
N of Valid	219	211	136	147	713
N of Miss	7	4	6	7	24

Table 107: You are at a party at someone's house, and one of your friends offers you a drink containing alcohol. What would you say or do?

Response	6	8	10	12	Total	
Drink it	4.2	18.0	32.4	49.3	23.0	
Tell your friend, 'No thanks, I don't drink'	36.6	39.8	33.1	19.9	33.4	
and suggest that you and your friend go						
and do something else						
Just say, 'No thanks' and walk away	37.0	28.9	25.7	24.0	29.8	
Make up a good excuse, tell your friend	22.2	13.3	8.8	6.8	13.8	
you had something else to do, and leave						
N of Valid	216	211	136	146	709	
N of Miss	10	4	6	8	28	

Table 108: How often do you attend religious services or activities?

Response	6	8	10	12	Total	
Never	21.5	14.1	15.9	13.4	16.5	
Rarely	21.5	17.0	16.7	25.5	20.1	
1-2 Times a Month	13.1	15.0	13.8	13.4	13.9	
About Once a Week or More	43.9	53.9	53.6	47.7	49.5	
N of Valid	214	206	138	149	707	
N of Miss	12	9	4	5	30	

Table 109: I think sometimes it's okay to cheat at school.

Response	6	8	10	12	Total	
NO!	63.0	30.3	35.5	16.3	38.5	
no	29.7	47.4	35.5	35.4	37.2	
yes	6.4	17.5	22.5	40.1	19.7	
YES!	0.9	4.7	6.5	8.2	4.6	
N of Valid	219	211	138	147	715	
N of Miss	7	4	4	7	22	

Table 110: It is important to think before you act.

Response	6	8	10	12	Total		
NO!	5.0	1.0	0.7	1.4	2.2		
no	3.6	9.0	2.2	2.0	4.6		
yes	29.5	33.8	28.9	34.5	31.7		
YES!	61.8	56.2	68.1	62.2	61.4		
N of Valid	220	210	135	148	713		
N of Miss	6	5	7	6	24		

Table 111: Sometimes I think that life is not worth it.

Response	6	8	10	12	Total	
NO!	62.1	52.4	48.5	39.9	52.0	
no	21.5	20.0	16.9	25.7	21.0	
yes	12.1	17.6	24.3	25.7	18.9	
YES!	4.2	10.0	10.3	8.8	8.1	
N of Valid	214	210	136	148	708	
N of Miss	12	5	6	6	29	

Table 112: At times I think I am no good at all.

Response	6	8	10	12	Total	
NO!	39.9	33.8	32.8	25.7	33.8	
no	22.1	24.8	27.7	27.7	25.1	
yes	30.5	28.1	24.1	35.8	29.7	
YES!	7.5	13.3	15.3	10.8	11.4	
N of Valid	213	210	137	148	708	
N of Miss	13	5	5	6	29	

Table 113: All in all, I am inclined to think that I am a failure.

Response	6	8	10	12	Total	
NO!	54.0	52.2	49.3	43.9	50.4	
no	29.8	29.2	25.0	35.8	29.9	
yes	10.7	10.5	15.4	14.2	12.3	
YES!	5.6	8.1	10.3	6.1	7.3	
N of Valid	215	209	136	148	708	
N of Miss	11	6	6	6	29	

Table 114: In the past year, have you felt depressed or sad MOST days, even if you felt okay sometimes?

Response	6	8	10	12	Total	
NO!	39.5	37.1	30.9	29.7	35.1	
no	20.5	20.5	22.1	23.0	21.3	
yes	24.7	21.9	28.7	27.0	25.1	
YES!	15.3	20.5	18.4	20.3	18.5	
N of Valid	215	210	136	148	709	
N of Miss	11	5	6	6	28	

Table 115: It is all right to beat up people if they start the fight.

Response	6	8	10	12	Total	
NO!	41.2	26.8	23.4	23.6	29.8	
no	23.2	17.2	18.2	16.9	19.1	
yes	19.4	27.3	25.5	23.6	23.8	
YES!	16.1	28.7	32.8	35.8	27.2	
N of Valid	211	209	137	148	705	
N of Miss	15	6	5	6	32	

Table 116: I think it is okay to take something without asking if you can get away with it.

Response	6	8	10	12	Total		
NO!	79.4	63.8	67.4	62.2	68.9		
no	17.8	30.0	23.0	31.8	25.3		
yes	2.3	3.8	7.4	5.4	4.4		
YES!	0.5	2.4	2.2	0.7	1.4		
N of Valid	214	210	135	148	707		
N of Miss	12	5	7	6	30		

Table 117: Where do you get the most information about living a drug and alcohol free life? Parents/guardians

Response	6	8	10	12	Total	
All the time	61.2	53.4	52.2	45.0	53.7	
Most	16.5	22.3	22.1	20.1	20.1	
Some	13.6	15.5	14.0	18.8	15.4	
Very little	8.7	8.7	11.8	16.1	10.9	
N of Valid	206	206	136	149	697	
N of Miss	20	9	6	5	40	

Table 118: Where do you get the most information about living a drug and alcohol free life? Friends

Response	6	8	10	12	Total	
All the time	23.5	15.4	7.4	9.5	14.9	
Most	16.0	11.4	16.9	16.2	14.9	
Some	19.5	27.9	36.0	29.1	27.3	
Very little	41.0	45.3	39.7	45.3	42.9	
N of Valid	200	201	136	148	685	
N of Miss	26	14	6	6	52	

Table 119: Where do you get the most information about living a drug and alcohol free life? Family members

Response	6	8	10	12	Total	
All the time	52.7	44.4	38.7	33.1	43.3	
Most	20.5	18.8	27.7	18.2	20.9	
Some	14.1	23.7	17.5	24.3	19.8	
Very little	12.7	13.0	16.1	24.3	15.9	
N of Valid	205	207	137	148	697	
N of Miss	21	8	5	6	40	

Table 120: Where do you get the most information about living a drug and alcohol free life? School

Response	6	8	10	12	Total	
All the time	65.8	62.6	42.3	35.8	53.8	
Most	14.9	13.1	24.8	24.3	18.3	
Some	8.9	11.2	19.7	19.6	14.0	
Very little	10.4	13.1	13.1	20.3	13.9	
N of Valid	202	206	137	148	693	
N of Miss	24	9	5	6	44	

Table 121: Where do you get the most information about living a drug and alcohol free life? Internet

Response	6	8	10	12	Total	
All the time	17.6	19.7	8.0	10.2	14.7	
Most	13.1	15.3	15.3	11.6	13.8	
Some	20.1	25.1	28.5	29.9	25.4	
Very little	49.2	39.9	48.2	48.3	46.1	
N of Valid	199	203	137	147	686	
N of Miss	27	12	5	7	51	

Table 122: Where do you get the most information about living a drug and alcohol free life? TV

Response	6	8	10	12	Total	
All the time	26.7	26.5	13.9	12.8	21.1	
Most	14.4	17.6	16.1	18.9	16.6	
Some	25.2	27.9	34.3	29.1	28.7	
Very little	33.7	27.9	35.8	39.2	33.6	
N of Valid	202	204	137	148	691	
N of Miss	24	11	5	6	46	

Table 123: Where do you get the most information about living a drug and alcohol free life? Social media

Response	6	8	10	12	Total	
All the time	21.4	18.3	7.3	13.7	16.0	
Most	5.6	13.4	15.3	8.9	10.6	
Some	22.4	27.7	26.3	27.4	25.8	
Very little	50.5	40.6	51.1	50.0	47.6	
N of Valid	196	202	137	146	681	
N of Miss	30	13	5	8	56	

Table 124: How much do you think people risk harming themselves (physically or in other ways) if they: smoked one or more packs of cigarettes per day?

Response	6	8	10	12	Total
No risk	20.1	6.7	10.4	2.7	10.7
Slight risk	5.1	6.2	6.7	8.8	6.5
Moderate risk	19.2	16.3	18.7	21.6	18.8
Great risk	55.6	70.7	64.2	66.9	64.1
N of Valid	214	208	134	148	704
N of Miss	12	7	8	6	33

Table 125: How much do you think people risk harming themselves (physically or in other ways) if they: try marijuana once or twice?

Response	6	8	10	12	Total
No risk	21.1	19.8	28.1	40.5	26.2
Slight risk	16.0	20.8	30.4	31.1	23.3
Moderate risk	18.3	21.7	17.0	12.8	17.9
Great risk	44.6	37.7	24.4	15.5	32.6
N of Valid	213	207	135	148	703
N of Miss	13	8	7	6	34

Table 126: How much do you think people risk harming themselves (physically or in other ways) if they: smoke marijuana once or twice a week?

Response	6	8	10	12	Total	
No risk	21.3	15.5	23.9	28.1	21.6	
Slight risk	5.7	12.0	18.7	27.4	14.6	
Moderate risk	20.4	25.0	21.6	20.5	22.0	
Great risk	52.6	47.5	35.8	24.0	41.8	
N of Valid	211	200	134	146	691	
N of Miss	15	15	8	8	46	

Table 127: How much do you think people risk harming themselves (physically or in other ways) if they: take one or two drinks of an alcoholic beverage (beer, wine, liquor) nearly every day?

Response	6	8	10	12	Total	
No risk	21.5	12.6	10.4	12.9	14.9	
Slight risk	16.4	17.9	15.6	28.6	19.2	
Moderate risk	20.1	30.4	33.3	29.9	27.7	
Great risk	42.1	39.1	40.7	28.6	38.1	
N of Valid	214	207	135	147	703	
N of Miss	12	8	7	7	34	

Table 128: How much do you think people risk harming themselves (physically or in other ways) if they: have five or more drinks of an alcoholic beverage once or twice a weekend?

Response	6	8	10	12	Total
No risk	20.1	7.8	10.4	12.2	12.9
Slight risk	8.9	9.2	10.4	20.9	11.8
Moderate risk	20.6	23.8	26.7	27.7	24.2
Great risk	50.5	59.2	52.6	39.2	51.1
N of Valid	214	206	135	148	703
N of Miss	12	9	7	6	34

Table 129: How much do you think people risk harming themselves (physically or in other ways) if they: use prescription drugs that are not prescribed to them?

Response	6	8	10	12	Total	
No risk	20.1	6.8	6.7	3.4	10.1	
Slight risk	4.7	6.8	10.4	12.2	8.0	
Moderate risk	12.6	15.1	15.6	28.4	17.2	
Great risk	62.6	71.2	67.4	56.1	64.7	
N of Valid	214	205	135	148	702	
N of Miss	12	10	7	6	35	

Table 130: How much do you think people risk harming themselves (physically or in other ways) if they: use non-prescription drugs to get high?

Response	6	8	10	12	Total		
No risk	20.7	7.2	7.4	2.7	10.4		
Slight risk	3.3	4.8	6.7	10.8	6.0		
Moderate risk	10.3	13.9	11.1	28.4	15.3		
Great risk	65.7	74.0	74.8	58.1	68.3		
N of Valid	213	208	135	148	704		
N of Miss	13	7	7	6	33		

Table 131: How much do you think people risk harming themselves (physically or in other ways) if they: use e-cigarettes, e-cigars, or e-hookahs?

Response	6	8	10	12	Total	
No risk	22.2	18.4	22.2	25.7	21.8	
Slight risk	8.0	17.9	28.9	33.8	20.4	
Moderate risk	19.3	20.8	20.0	18.2	19.7	
Great risk	50.5	43.0	28.9	22.3	38.2	
N of Valid	212	207	135	148	702	
N of Miss	14	8	7	6	35	

Table 132: Have you ever used smokeless tobacco (chew, snuff, plug, dipping tobacco, or chewing tobacco)?

Response	6	8	10	12	Total
Never	91.7	84.3	78.5	77.0	83.9
Once or Twice	6.5	9.0	10.4	8.8	8.5
Once in a while but not regularly	0.9	3.3	1.5	4.1	2.4
Regularly in the past	0.5	1.0	3.7	5.4	2.3
Regularly now	0.5	2.4	5.9	4.7	3.0
N of Valid	216	210	135	148	709
N of Miss	10	5	7	6	28

Table 133: How often have you used smokeless tobacco during the past 30 days?

Response	6	8	10	12	Total
Not at all	98.6	92.9	90.4	88.4	93.2
Once or twice	1.4	3.8	3.0	4.8	3.1
Once or twice per week	0.0	1.4	0.0	0.7	0.6
Three to five times per week	0.0	0.5	0.7	1.4	0.6
About once a day	0.0	1.0	0.7	1.4	0.7
More than once a day	0.0	0.5	5.2	3.4	1.8
N of Valid	215	210	135	147	70
N of Miss	11	5	7	7	3

Table 134: Have you ever smoked cigarettes?

Response	6	8	10	12	Total
Never	93.0	80.6	66.7	60.3	77.5
Once or Twice	3.7	12.8	19.3	15.8	11.9
Once in a while but not regularly	1.9	3.8	3.7	14.4	5.4
Regularly in the past	0.9	1.4	4.4	3.4	2.3
Regularly now	0.5	1.4	5.9	6.2	3.0
N of Valid	214	211	135	146	706
N of Miss	12	4	7	8	31

Table 135: How frequently have you smoked cigarettes during the past 30 days?

Response	6	8	10	12	Total
Not at all	99.1	90.5	89.6	86.5	92.1
Less than one cigarette per day	0.0	8.1	3.7	6.1	4.4
One to five cigarettes per day	0.5	0.9	5.2	4.1	2.3
About one-half pack per day	0.0	0.5	1.5	2.0	0.8
About one pack per day	0.0	0.0	0.0	1.4	0.3
About one and one-half packs per day	0.0	0.0	0.0	0.0	0.0
Two packs or more per day	0.5	0.0	0.0	0.0	0.1
N of Valid	215	211	134	148	708
N of Miss	11	4	8	6	29

Table 136: Which statement best describes rules about smoking inside your home or your family cars?

Response	6	8	10	12	Total	
Smoking is not allowed anywhere inside	62.4	63.3	63.7	67.3	64.0	
your home or cars						
Smoking is allowed in some places and at	11.7	11.6	12.6	6.8	10.8	
some times or in some cars						
Smoking is allowed anywhere inside the	5.2	3.9	3.0	4.1	4.1	
home or cars						
There are no rules about smoking inside	2.8	4.3	5.2	5.4	4.3	
the home or cars						
I don't know	17.8	16.9	15.6	16.3	16.8	
N of Valid	213	207	135	147	702	
N of Miss	13	8	7	7	35	

Table 137: Have you ever used e-cigrettes, e-cigars, or e-hookahs?

Response	6	8	10	12	Total	
Never	95.3	84.6	69.4	59.9	79.8	
Once or Twice	2.8	9.1	14.9	22.4	11.1	
Once in a while but not regularly	1.4	3.4	10.4	6.8	4.8	
Regularly in the past	0.0	0.5	3.0	6.8	2.1	
Regularly now	0.5	2.4	2.2	4.1	2.1	
N of Valid	213	208	134	147	702	
N of Miss	13	7	8	7	35	

Table 138: How frequently have you used e-cigarettes, e-cigars, or e-hookahs?

Response	6	8	10	12	Total
Not at all	98.6	93.2	88.6	83.6	91.9
Less than 10 puffs per day	0.9	3.4	6.8	8.9	4.5
10 to 50 puffs per day	0.0	1.5	3.0	6.2	2.3
About one-half cartomiser per day	0.5	0.0	1.5	0.0	0.4
About one cartomiser per day	0.0	1.0	0.0	0.7	0.
About one and one-half cartomisers per	0.0	0.5	0.0	0.7	0.
day					
Two cartomisers or more per day	0.0	0.5	0.0	0.0	
N of Valid	211	205	132	146	
N of Miss	15	10	10	8	

Table 139: During this school year, were you taught in any of your classes about the dangers of tobacco use?

Response	6	8	10	12	Total	
Never	19.6	25.0	45.5	49.7	32.6	
Rarely	17.2	26.0	23.1	23.1	22.2	
Sometimes	21.1	21.1	15.7	16.3	19.0	
Often	21.5	16.2	9.7	7.5	14.7	
Almost always	20.6	11.8	6.0	3.4	11.5	
N of Valid	209	204	134	147	694	
N of Miss	17	11	8	7	43	

Table 140: During the past 12 months, have you participated in any community activities to discourage people your age from using cigarettes, chewing tobacco, snuff, dip or cigars, e-cigarettes, e-cigars, or e-hookahs?

Response	6	8	10	12	Total
Never	60.1	72.5	73.3	81.5	70.9
Rarely	13.9	13.2	13.3	8.2	12.4
Sometimes	9.1	3.4	8.9	6.8	6.9
Often	9.6	7.4	2.2	2.7	6.1
Almost always	7.2	3.4	2.2	0.7	3.8
N of Valid	208	204	135	146	693
N of Miss	18	11	7	8	44

Table 141: Think back over the last two weeks. How many times have you had five or more alcoholic drinks in a row?

Response	6	8	10	12	Total
None	96.2	89.2	85.1	74.7	87.4
Once	2.4	4.9	7.5	5.5	4.8
Twice	0.5	2.5	0.7	8.2	2.7
3-5 times	0.0	1.5	5.2	5.5	2.6
6-9 times	0.0	1.0	0.0	1.4	0.6
10 or more times	1.0	1.0	1.5	4.8	1.9
N of Valid	209	204	134	146	69
N of Miss	17	11	8	8	2

Table 142: During the past 30 days, how many times did you ride in a car or other vehicle driven by someone who had been drinking alcohol or using drugs to get high?

Response	6	8	10	12	Total
0 times	92.7	86.2	85.1	78.9	86.4
1 time	2.9	5.4	4.5	6.8	4.8
2 or 3 times	2.4	5.4	9.0	8.2	5
4 or 5 times	0.5	0.5	0.0	3.4	
6 or more times	1.5	2.5	1.5	2.7	
N of Valid	206	203	134	147	
N of Miss	20	12	8	7	

Table 143: During the past 30 days, how many times did you drive a car or other vehicle when you had been drinking alcohol or using drugs to get high?

Response	6	8	10	12	Total	
I did not drive a car in the past 30 days	49.8	51.8	33.8	17.0	40.1	
0 times	48.8	44.7	59.4	70.1	54.3	
1 time	1.0	2.0	3.8	6.8	3.1	
2 or 3 times	0.0	1.0	1.5	1.4	0.9	
4 or 5 times	0.0	0.0	1.5	1.4	0.6	
6 or more times	0.5	0.5	0.0	3.4	1.0	
N of Valid	201	199	133	147	680	
N of Miss	25	16	9	7	57	

Table 144: If you drank alcohol (not just a sip or taste) in the past year, how did you usually get it?

Response	6	8	10	12	Total
I did not drink alcohol in the past year	92.7	79.4	59.2	41.5	71.7
I bought it myself with a fake ID	0.0	0.5	0.0	0.0	0.1
I bought it myself without a fake ID	0.0	0.5	0.0	0.7	0.3
I got it from someone I know age $21\ \mathrm{or}$	0.0	4.9	18.5	26.1	10.4
older					
I got it from someone I know under age	0.5	2.0	3.8	4.9	2.5
21					
I got it from my brother or sister	0.5	0.5	2.3	1.4	1.0
I got it from home with my parents' per-	2.0	3.4	6.9	7.7	4.6
mission					
I got it from home without my parents'	0.5	3.9	1.5	2.1	2.1
permission					
I got it from another relative	1.0	1.5	3.1	7.0	2.8
A stranger bought it for me	0.0	0.0	0.0	2.8	0.6
I took it from a store or shop	0.0	0.5	0.0	1.4	0.4
Other	2.9	2.9	4.6	4.2	3.5
N of Valid	205	204	130	142	681
N of Miss	21	11	12	12	56

Table 145: If you drank alcohol (not just a sip or taste) in the past year, where did you usually drink it?

Response	6	8	10	12	Total
I did not drink alcohol in the past year	93.6	79.7	61.9	41.8	72.7
At my home	3.9	7.9	11.1	14.2	8.6
At someone else's home	1.5	10.4	19.0	35.5	14.6
At an open area like a park, beach, field,	0.5	0.5	4.8	7.1	2.7
back road, woods, or a street corner					
At a sporting event or concert	0.0	0.5	0.0	0.7	0.3
At a restaurant, bar, or a nightclub	0.0	0.0	0.0	0.0	0.0
At an empty building or a construction	0.0	0.0	8.0	0.0	0.1
site					
At a hotel/motel	0.0	0.5	0.8	0.0	0.3
An a car	0.0	0.0	1.6	0.7	0.4
At school	0.5	0.5	0.0	0.0	0.3
N of Valid	204	202	126	141	673
N of Miss	22	13	16	13	64

Table 146: How do you feel about someone your age having one or two drinks of an alcoholic beverage nearly every day?

Response	6	8	10	12	Total	
Neither approve nor disapprove	24.9	29.6	34.1	35.6	30.4	
Somewhat disapprove	9.6	10.8	17.4	29.5	15.8	
Strongly disapprove	50.8	40.9	37.1	26.0	39.8	
Don't know or can't say	14.7	18.7	11.4	8.9	14.0	
N of Valid	197	203	132	146	678	
N of Miss	29	12	10	8	59	

Table 147: On how many occasions have you had alcoholic beverages (beer, wine or hard liquor) to drink in your lifetime - more than just a few sips?

Response	6	8	10	12	Total
0	90.9	73.4	51.5	34.2	66.0
1-2	6.7	9.7	14.2	10.1	9.7
3-5	1.4	9.7	9.7	14.8	8.3
6-9	0.0	1.9	7.5	8.1	3.7
10-19	0.0	2.9	6.7	12.1	4.7
20-39	0.0	0.5	3.0	6.7	2.
40	1.0	1.9	7.5	14.1	5
N of Valid	208	207	134	149	6
N of Miss	18	8	8	5	3

Table 148: On how many occasions have you drunk one of more drinks of an alcoholic beverage during the past 30 days?

Response	6	8	10	12	Total
0	97.6	88.4	78.2	65.8	84.4
1-2	2.0	8.7	10.5	11.6	7.7
3-5	0.5	1.4	5.3	15.1	4.8
6-9	0.0	0.5	3.8	1.4	1.2
10-19	0.0	0.5	1.5	3.4	1.
20-39	0.0	0.0	0.0	2.1	(
40	0.0	0.5	8.0	0.7	
N of Valid	205	207	133	146	
N of Miss	21	8	9	8	

Table 149: On how many occasions have you used marijuana (grass, pot) or hashish (hash, hash oil) in your lifetime?

Response	6	8	10	12	Total
0	99.5	91.7	71.4	61.7	83.7
1-2	0.5	2.9	14.3	10.7	6.1
3-5	0.0	1.0	2.3	6.7	2.
6-9	0.0	0.5	1.5	2.0	(
10-19	0.0	1.0	2.3	6.0	
20-39	0.0	0.5	2.3	2.7	
40	0.0	2.4	6.0	10.1	
N of Valid	205	206	133	149	
N of Miss	21	9	9	5	

Table 150: On how many occasions have you used marijuana (grass, pot) or hashish (hash, hash oil) during the past 30 days?

Response	6	8	10	12	Total
0	99.5	95.6	92.5	84.5	93.8
1-2	0.5	2.4	3.0	3.4	2.2
3-5	0.0	0.5	1.5	5.4	1.6
6-9	0.0	0.0	1.5	0.0	0.3
10-19	0.0	0.5	0.7	2.0	0.7
20-39	0.0	0.0	0.0	1.4	0.3
40	0.0	1.0	0.7	3.4	1
N of Valid	207	206	134	148	69
N of Miss	19	9	8	6	2

Table 151: On how many occasions have you used LSD or other psychedelics in your lifetime?

Response	6	8	10	12	Total	
0	100.0	99.0	99.3	95.3	98.6	
1-2	0.0	0.5	0.7	3.4	1.0	
3-5	0.0	0.0	0.0	0.7	0.1	
6-9	0.0	0.5	0.0	0.7	0.3	
10-19	0.0	0.0	0.0	0.0	0.0	
20-39	0.0	0.0	0.0	0.0	0.0	
40	0.0	0.0	0.0	0.0	0.0	
N of Valid	207	203	134	148	692	
N of Miss	19	12	8	6	45	

Table 152: On how many occasions have you used LSD or other psychedelics during the past 30 days?

Response	6	8	10	12	Total
0	100.0	99.0	100.0	99.3	99.6
1-2	0.0	1.0	0.0	0.7	0.4
3-5	0.0	0.0	0.0	0.0	0.0
6-9	0.0	0.0	0.0	0.0	0.
10-19	0.0	0.0	0.0	0.0	0.
20-39	0.0	0.0	0.0	0.0	C
40	0.0	0.0	0.0	0.0	
N of Valid	207	204	134	148	
N of Miss	19	11	8	6	

Table 153: On how many occasions have you used cocaine or crack in your lifetime?

Response	6	8	10	12	Total
0	99.5	98.5	98.5	96.6	98.4
1-2	0.0	0.5	0.0	2.0	0.6
3-5	0.5	0.5	0.7	0.7	0.6
6-9	0.0	0.5	0.0	0.0	0.1
10-19	0.0	0.0	0.7	0.0	0.1
20-39	0.0	0.0	0.0	0.7	0.1
40	0.0	0.0	0.0	0.0	0.0
N of Valid	207	206	134	148	695
N of Miss	19	9	8	6	42

Table 154: On how many occasions have you used cocaine or crack during the past 30 days?

Response	6	8	10	12	Total	
0	99.5	99.0	99.3	100.0	99.4	
1-2	0.5	1.0	0.7	0.0	0.6	
3-5	0.0	0.0	0.0	0.0	0.0	
6-9	0.0	0.0	0.0	0.0	0.0	
10-19	0.0	0.0	0.0	0.0	0.0	
20-39	0.0	0.0	0.0	0.0	0.0	
40	0.0	0.0	0.0	0.0	0.0	
N of Valid	204	204	134	148	690	
N of Miss	22	11	8	6	47	

Table 155: On how many occasions have you sniffed glue, breathed the contents of an aerosol spray can, or inhaled other gases or sprays, in order to get high in your lifetime?

Response	6	8	10	12	Total
0	95.1	93.2	98.5	92.6	94.6
1-2	2.0	3.9	0.0	3.4	2.5
3-5	1.5	1.5	0.7	2.7	1.6
6-9	0.5	1.0	0.0	0.0	0.4
10-19	0.0	0.5	0.0	0.0	0.1
20-39	0.0	0.0	0.7	0.7	0.3
40	1.0	0.0	0.0	0.7	0
N of Valid	204	205	134	148	6
N of Miss	22	10	8	6	4

Table 156: On how many occasions have you sniffed glue, breathed the contents of an aerosol spray can, or inhaled other gases or sprays, in order to get high during the past 30 days?

Response	6	8	10	12	Total
0	96.6	96.6	100.0	98.0	97.5
1-2	2.0	2.0	0.0	1.4	1.4
3-5	0.5	1.0	0.0	0.0	0.4
6-9	0.0	0.0	0.0	0.0	0.0
10-19	0.0	0.0	0.0	0.7	0.1
20-39	0.5	0.5	0.0	0.0	0.3
40	0.5	0.0	0.0	0.0	0.1
N of Valid	203	205	134	148	690
N of Miss	23	10	8	6	47

Table 157: On how many occasions have you used Daztrex in your lifetime?

Response	6	8	10	12	Total
0	100.0	100.0	100.0	100.0	100.0
1-2	0.0	0.0	0.0	0.0	0.0
3-5	0.0	0.0	0.0	0.0	0.
6-9	0.0	0.0	0.0	0.0	
10-19	0.0	0.0	0.0	0.0	
20-39	0.0	0.0	0.0	0.0	
40	0.0	0.0	0.0	0.0	
N of Valid	205	202	134	148	
N of Miss	21	13	8	6	

Table 158: On how many occasions have you used Daztrex during the past 30 days?

Response	6	8	10	12	Total
0	100.0	100.0	100.0	100.0	100.0
1-2	0.0	0.0	0.0	0.0	0.0
3-5	0.0	0.0	0.0	0.0	0.0
6-9	0.0	0.0	0.0	0.0	0.0
10-19	0.0	0.0	0.0	0.0	0.0
20-39	0.0	0.0	0.0	0.0	0.0
40	0.0	0.0	0.0	0.0	0.0
N of Valid	204	202	133	149	688
N of Miss	22	13	9	5	49

Table 159: On how many occasions have you used synthetic marijuana (K2, spice) in your lifetime?

Response	6	8	10	12	Total
0	99.5	97.5	99.3	93.9	97.7
1-2	0.0	1.5	0.7	3.4	1.3
3-5	0.0	0.0	0.0	2.0	0.4
6-9	0.5	0.5	0.0	0.7	0.4
10-19	0.0	0.0	0.0	0.0	0.0
20-39	0.0	0.0	0.0	0.0	0.0
40	0.0	0.5	0.0	0.0	0.1
N of Valid	203	203	134	148	688
N of Miss	23	12	8	6	49

Table 160: On how many occasions have you used synthetic marijuana (K2, spice) during the past 30 days?

Response	6	8	10	12	Total
0	99.5	99.0	100.0	99.3	99.4
1-2	0.0	0.5	0.0	0.0	0.1
3-5	0.5	0.0	0.0	0.7	0.3
6-9	0.0	0.0	0.0	0.0	0.0
10-19	0.0	0.0	0.0	0.0	0.0
20-39	0.0	0.0	0.0	0.0	0.0
40	0.0	0.5	0.0	0.0	0.1
N of Valid	203	204	134	148	689
N of Miss	23	11	8	6	48

Table 161: On how many occasions have you used methamphetamines (meth, speed, crank, crystal meth) in your lifetime?

Response	6	8	10	12	Total
0	99.5	99.0	99.3	95.9	98.5
1-2	0.5	0.5	0.0	2.7	0.9
3-5	0.0	0.0	0.7	0.7	0.3
6-9	0.0	0.5	0.0	0.7	0.3
10-19	0.0	0.0	0.0	0.0	0
20-39	0.0	0.0	0.0	0.0	
40	0.0	0.0	0.0	0.0	
N of Valid	202	203	134	148	
N of Miss	24	12	8	6	!

Table 162: On how many occasions have you used methamphetamines (meth, speed, crank, crystal meth) in the past 30 days?

Response	6	8	10	12	Total
0	100.0	99.0	100.0	100.0	99.7
1-2	0.0	1.0	0.0	0.0	0.3
3-5	0.0	0.0	0.0	0.0	0.0
6-9	0.0	0.0	0.0	0.0	0.0
10-19	0.0	0.0	0.0	0.0	0.0
20-39	0.0	0.0	0.0	0.0	0.0
40	0.0	0.0	0.0	0.0	0.0
N of Valid	203	204	134	148	689
N of Miss	23	11	8	6	4

Table 163: On how many occasions have you used other chemical products (bath salts, plant food, etc.) in your lifetime?

Response	6	8	10	12	Total
0	98.0	97.1	100.0	98.6	98.3
1-2	1.0	2.5	0.0	0.7	1.2
3-5	0.5	0.0	0.0	0.7	0.3
6-9	0.0	0.5	0.0	0.0	0.1
10-19	0.0	0.0	0.0	0.0	0.
20-39	0.0	0.0	0.0	0.0	(
40	0.5	0.0	0.0	0.0	
N of Valid	205	204	134	148	
N of Miss	21	11	8	6	

Table 164: On how many occasions have you used other chemical products (bath salts, plant food, etc.) during the past 30 days?

Response	6	8	10	12	Total
0	99.0	97.1	100.0	100.0	98.8
1-2	1.0	2.5	0.0	0.0	1.0
3-5	0.0	0.0	0.0	0.0	0
6-9	0.0	0.0	0.0	0.0	
10-19	0.0	0.5	0.0	0.0	
20-39	0.0	0.0	0.0	0.0	
40	0.0	0.0	0.0	0.0	
N of Valid	205	204	134	148	
N of Miss	21	11	8	6	

Table 165: On how many occasions have you used heroin or other opiates in your lifetime?

Response	6	8	10	12	Total	
0	99.5	98.0	98.5	99.3	98.8	
1-2	0.0	1.0	0.0	0.7	0.4	
3-5	0.0	1.0	8.0	0.0	0.4	
6-9	0.0	0.0	0.0	0.0	0.0	
10-19	0.5	0.0	0.0	0.0	0.1	
20-39	0.0	0.0	0.0	0.0	0.0	
40	0.0	0.0	0.8	0.0	0.1	
N of Valid	205	202	133	148	688	
N of Miss	21	13	9	6	49	

Table 166: On how many occasions have you used heroin or other opiates during the past 30 days?

Response	6	8	10	12	Total
0	99.5	99.0	99.3	100.0	99.4
1-2	0.0	1.0	0.0	0.0	0.3
3-5	0.0	0.0	0.0	0.0	0.0
6-9	0.5	0.0	0.0	0.0	0.1
10-19	0.0	0.0	0.7	0.0	0.
20-39	0.0	0.0	0.0	0.0	
40	0.0	0.0	0.0	0.0	
N of Valid	205	203	134	148	
N of Miss	21	12	8	6	

Table 167: On how many occasions have you used MDMA ('X', 'E', or ecstasy) in your lifetime?

Response	6	8	10	12	Total
0	100.0	99.5	99.3	95.3	98.7
1-2	0.0	0.0	0.0	3.4	0.
3-5	0.0	0.5	0.7	0.7	C
6-9	0.0	0.0	0.0	0.0	
10-19	0.0	0.0	0.0	0.7	
20-39	0.0	0.0	0.0	0.0	ĺ
40	0.0	0.0	0.0	0.0	
N of Valid	203	202	134	148	
N of Miss	23	13	8	6	

Table 168: On how many occasions have you used MDMA ('X', 'E', or ecstasy) during the past 30 days?

Response	6	8	10	12	Total	
0	100.0	99.0	100.0	98.6	99.4	
1-2	0.0	0.5	0.0	0.0	0.1	
3-5	0.0	0.0	0.0	0.7	0.1	
6-9	0.0	0.0	0.0	0.7	0.1	
10-19	0.0	0.0	0.0	0.0	0.0	
20-39	0.0	0.0	0.0	0.0	0.0	
40	0.0	0.5	0.0	0.0	0.1	
N of Valid	204	202	134	148	688	
N of Miss	22	13	8	6	49	

Table 169: On how many occasions have you taken prescription drugs (such as Valium, Xanax, Ritalin, Adderall, OxyContin, Darvocet, or sleeping pills) not prescribed to you in your lifetime?

Response	6	8	10	12	Total
0	98.0	94.1	88.8	79.7	91.1
1-2	1.0	2.0	3.0	6.1	2.8
3-5	0.5	2.5	4.5	5.4	2.9
6-9	0.0	1.0	0.0	2.0	0.7
10-19	0.0	0.0	2.2	4.1	1.
20-39	0.0	0.0	0.0	2.0	
40	0.5	0.5	1.5	0.7	
N of Valid	202	203	134	148	
N of Miss	24	12	8	6	

Table 170: On how many occasions have you taken prescription drugs (such as Valium, Xanax, Ritalin, Adderall, OxyContin, Darvocet, or sleeping pills) not prescribed to you during the past 30 days?

Response	6	8	10	12	Total
0	99.0	96.0	96.3	89.9	95.6
1-2	1.0	3.0	0.7	6.8	2.8
3-5	0.0	0.0	3.0	2.0	1.0
6-9	0.0	0.5	0.0	0.7	0.3
10-19	0.0	0.0	0.0	0.0	0.0
20-39	0.0	0.5	0.0	0.7	0.3
40	0.0	0.0	0.0	0.0	0.0
N of Valid	204	202	134	148	68
N of Miss	22	13	8	6	4

Table 171: On how many occasions have you taken non-prescription medicines such as diet pills (for example, Dietac, Dexatrim or Prolamine), stay-awake pills (for example No-Doz, Vivarin, or Wake), or cough or cold medicines (robos, DXM, etc.) to get high in your lifetime?

Response	6	8	10	12	Total
0	99.5	95.0	95.5	91.2	95.6
1-2	0.5	1.0	0.7	3.4	1.3
3-5	0.0	1.5	0.7	2.0	1.0
6-9	0.0	1.0	0.7	1.4	0.7
10-19	0.0	1.0	1.5	1.4	0.9
20-39	0.0	0.0	0.7	0.7	0.
40	0.0	0.5	0.0	0.0	0
N of Valid	201	202	134	148	6
N of Miss	25	13	8	6	

Table 172: On how many occasions have you taken non-prescription medicines such as diet pills (for example, Dietac, Dexatrim or Prolamine), stay-awake pills (for example No-Doz, Vivarin, or Wake), or cough or cold medicines (robos, DXM, etc.) to get high during the past 30 days?

Response	6	8	10	12	Total
0	100.0	97.0	98.5	96.6	98.1
1-2	0.0	1.5	1.5	2.7	1.3
3-5	0.0	0.0	0.0	0.7	0.1
6-9	0.0	0.5	0.0	0.0	0.
10-19	0.0	0.5	0.0	0.0	(
20-39	0.0	0.0	0.0	0.0	
40	0.0	0.5	0.0	0.0	
N of Valid	201	203	133	148	
N of Miss	25	12	9	6	52

Table 173: On how many occasions have you been drunk or very high from drinking alcoholic beverages during the past 30 days?

Response	6	8	10	12	Total
0	99.0	94.0	87.9	79.7	91.2
1-2	1.0	2.5	6.8	10.1	4.5
3-5	0.0	1.5	5.3	6.8	2.
6-9	0.0	1.0	0.0	2.0	(
10-19	0.0	0.0	0.0	1.4	
20-39	0.0	0.5	0.0	0.0	
40	0.0	0.5	0.0	0.0	
N of Valid	203	200	132	148	
N of Miss	23	15	10	6	

Table 174: On how many occasions have you drunk flavored alcoholic beverages, sometimes called 'alcopops' (like Mike's Hard Lemonade, Smirnoff Ice, Bacardi Breezers, etc.) in your lifetime?

Response	6	8	10	12	Total
0 9	96.5	82.8	66.4	51.7	77.0
1-2	3.0	7.4	11.9	10.9	7.7
3-5	0.0	3.4	8.2	7.5	4.2
6-9	0.5	3.0	4.5	10.2	4.1
10-19	0.0	2.5	4.5	7.5	3.2
20-39	0.0	0.5	1.5	6.1	1.7
40	0.0	0.5	3.0	6.1	2.0
N of Valid	202	203	134	147	686
N of Miss	24	12	8	7	51

Table 175: On how many occasions have you drunk flavored alcoholic beverages, sometimes called 'alcopops' (like Mike's Hard Lemonade, Smirnoff Ice, Bacardi Breezers, etc.) during the past 30 days?

Response	6	8	10	12	Total
0	99.5	92.2	88.1	79.7	90.9
1-2	0.5	4.9	10.4	8.8	5.5
3-5	0.0	1.5	0.7	7.4	2.2
6-9	0.0	1.0	0.7	2.0	0.9
10-19	0.0	0.0	0.0	1.4	0.3
20-39	0.0	0.0	0.0	0.7	0.
40	0.0	0.5	0.0	0.0	0
N of Valid	203	204	134	148	6
N of Miss	23	11	8	6	

Table 176: If you used prescription drugs or over the counter drugs without a doctor telling you to use it or for the purpose of getting high, where did you get these drugs? - Did not use

Response	6	8	10	12	Total
No 11.9	9 1	10.7	14.1	15.6	12.8
Yes 88.1	1 8	89.3	85.9	84.4	87.2
N of Valid 220	6 :	215	142	154	737
N of Miss	0	0	0	0	0

Table 177: If you used prescription drugs or over the counter drugs without a doctor telling you to use it or for the purpose of getting high, where did you get these drugs? - Bought or took from store or shop

Response	6	8	10	12	Total
No	99.6	99.5	99.3	96.8	98.9
Yes	0.4	0.5	0.7	3.2	1.1
N of Valid	226	215	142	154	737
N of Miss	0	0	0	0	0

Table 178: If you used prescription drugs or over the counter drugs without a doctor telling you to use it or for the purpose of getting high, where did you get these drugs? Got from parents with permission

Response	6	8	10	12	Total
No	100.0	98.1	99.3	99.4	99.2
Yes	0.0	1.9	0.7	0.6	0.8
N of Valid	226	215	142	154	737
N of Miss	0	0	0	0	C

Table 179: If you used prescription drugs or over the counter drugs without a doctor telling you to use it or for the purpose of getting high, where did you get these drugs? Got from home without permission

Response	6	8	10	12	Total
No	100.0	100.0	97.9	98.1	99.2
Yes	0.0	0.0	2.1	1.9	0.8
N of Valid	226	215	142	154	73
N of Miss	0	0	0	0	(

Table 180: If you used prescription drugs or over the counter drugs without a doctor telling you to use it or for the purpose of getting high, where did you get these drugs? Got from relative with permission

Response	6	8	10	12	Total		
No	100.0	99.1	98.6	100.0	99.5		
Yes	0.0	0.9	1.4	0.0	0.5		
N of Valid	226	215	142	154	737		
N of Miss	0	0	0	0	0		

Table 181: If you used prescription drugs or over the counter drugs without a doctor telling you to use it or for the purpose of getting high, where did you get these drugs?
Got from relative without permission

Response	6	8	10	12	Total	
No	100.0	100.0	100.0	98.7	99.7	
Yes	0.0	0.0	0.0	1.3	0.3	
N of Valid	226	215	142	154	737	
N of Miss	0	0	0	0	0	

Table 182: If you used prescription drugs or over the counter drugs without a doctor telling you to use it or for the purpose of getting high, where did you get these drugs? Got from friend's home with permission

Response	6	8	10	12	Total
No	100.0	100.0	100.0	98.1	99.6
Yes	0.0	0.0	0.0	1.9	0.4
N of Valid	226	215	142	154	737
N of Miss	0	0	0	0	0

Table 183: If you used prescription drugs or over the counter drugs without a doctor telling you to use it or for the purpose of getting high, where did you get these drugs? Got from friend's home without permission

Response	6	8	10	12	Total
No	100.0	100.0	100.0	100.0	100.0
Yes	0.0	0.0	0.0	0.0	0.0
N of Valid	226	215	142	154	737
N of Miss	0	0	0	0	0

Table 184: If you used prescription drugs or over the counter drugs without a doctor telling you to use it or for the purpose of getting high, where did you get these drugs?
Got from friend at school

Response	6	8	10	12	Total	
No	100.0	99.5	99.3	98.1	99.3	
Yes	0.0	0.5	0.7	1.9	0.7	
N of Valid	226	215	142	154	737	
N of Miss	0	0	0	0	0	

Table 185: If you used prescription drugs or over the counter drugs without a doctor telling you to use it or for the purpose of getting high, where did you get these drugs?
Got from friend at party

Response	6	8	10	12	Total	
No	100.0	99.5	98.6	98.1	99.2	
Yes	0.0	0.5	1.4	1.9	0.8	
N of Valid	226	215	142	154	737	
N of Miss	0	0	0	0	0	

Table 186: If you used prescription drugs or over the counter drugs without a doctor telling you to use it or for the purpose of getting high, where did you get these drugs? Got from friend, elsewhere

Response	6	8	10	12	Total
No	100.0	98.6	95.8	96.8	98.1
Yes	0.0	1.4	4.2	3.2	1.9
N of Valid	226	215	142	154	737
N of Miss	0	0	0	0	0

Table 187: If you used prescription drugs or over the counter drugs without a doctor telling you to use it or for the purpose of getting high, where did you get these drugs?
Got from internet sale

Response	6	8	10	12	Total	
No	99.6	100.0	99.3	100.0	99.7	
Yes	0.4	0.0	0.7	0.0	0.3	
N of Valid	226	215	142	154	737	
N of Miss	0	0	0	0	0	

Table 188: During the last month, about how many marijuana cigarettes, or the equivalent, did you smoke a day, on the average?

Response	6	8	10	12	Total
None	99.0	94.1	90.2	84.1	92.7
Less than 1 a day	0.0	2.5	4.5	6.2	2.9
1 a day	0.0	0.5	3.0	2.1	1.2
2-3 a day	0.0	1.0	1.5	5.5	1.7
4-6 a day	0.5	1.5	8.0	1.4	1.0
7-10 a day	0.5	0.0	0.0	0.0	0.1
11 or more a day	0.0	0.5	0.0	0.7	0.3
N of Valid	204	204	133	145	686
N of Miss	22	11	9	9	51

Table 189: How wrong do your friends feel it would be for YOU to: have one or two drinks of an alcoholic beverage nearly every day?

Response	6	8	10	12	Total		
Very wrong	80.9	56.7	44.4	32.4	56.4		
Wrong	11.8	21.7	21.1	20.0	18.2		
A little bit wrong	4.4	11.3	19.5	25.5	13.9		
Not at all wrong	2.9	10.3	15.0	22.1	11.5		
N of Valid	204	203	133	145	685		
N of Miss	22	12	9	9	52		

Table 190: How wrong do your friends feel it would be for YOU to: smoke tobacco?

Response	6	8	10	12	Total	
Very wrong 8	37.6	65.3	57.1	39.3	64.8	
Wrong	6.9	19.8	18.0	24.1	16.6	
A little bit wrong	3.5	7.4	11.3	22.1	10.1	
Not at all wrong	2.0	7.4	13.5	14.5	8.5	
N of Valid	202	202	133	145	682	
N of Miss	24	13	9	9	55	

Table 191: How wrong do your friends feel it would be for YOU to: smoke marijuana?

Response	6	8	10	12	Total		
Very wrong	92.1	69.2	58.6	37.2	67.1		
Wrong	3.5	10.9	12.0	16.6	10.1		
A little bit wrong	2.5	6.5	12.8	23.4	10.1		
Not at all wrong	2.0	13.4	16.5	22.8	12.6		
N of Valid	202	201	133	145	681		
N of Miss	24	14	9	9	56		

Table 192: How wrong do your friends feel it would be for YOU to: use prescription drugs not prescribed to you?

Response	6	8	10	12	Total
Very wrong	85.6	76.7	72.2	63.4	75.7
Wrong	10.9	14.4	12.8	16.6	13.5
A little bit wrong	1.5	1.5	9.0	12.4	5.3
Not at all wrong	2.0	7.4	6.0	7.6	5.6
N of Valid	202	202	133	145	682
N of Miss	24	13	9	9	55

Table 193: How wrong would most adults (over 21) in your neighborhood think it is for kids your age: to use marijuana?

Response	6	8	10	12	Total
Very wrong	92.5	78.7	73.7	64.8	78.8
Wrong	3.5	13.2	9.8	17.9	10.7
A little bit wrong	2.5	4.1	7.5	9.0	5.3
Not at all wrong	1.5	4.1	9.0	8.3	5.2
N of Valid	200	197	133	145	675
N of Miss	26	18	9	9	62

Table 194: How wrong would most adults (over 21) in your neighborhood think it is for kids your age: to drink alcohol?

Response	6	8	10	12	Total	
Very wrong	82.6	73.1	63.9	48.3	68.8	
Wrong	8.5	15.2	17.3	20.7	14.8	
A little bit wrong	5.5	7.1	9.0	19.3	9.6	
Not at all wrong	3.5	4.6	9.8	11.7	6.8	
N of Valid	201	197	133	145	676	
N of Miss	25	18	9	9	61	

Table 195: How wrong would most adults (over 21) in your neighborhood think it is for kids your age: to smoke cigarettes?

Response	6	8	10	12	Total
Very wrong	83.5	79.5	71.4	51.7	73.1
Wrong	6.0	12.8	14.3	24.1	13.5
A little bit wrong	5.5	3.6	7.5	13.8	7.1
Not at all wrong	5.0	4.1	6.8	10.3	6.2
N of Valid	200	195	133	145	673
N of Miss	26	20	9	9	64

Table 196: How much do each of the following statements describe your neighborhood? crime and/or drug selling

Response	6	8	10	12	Total
NO!	83.4	69.7	68.4	65.1	72.5
no	11.1	18.5	15.0	17.8	15.5
yes	3.0	8.2	10.5	11.0	7.7
YES!	2.5	3.6	6.0	6.2	4.3
N of Valid	199	195	133	146	673
N of Miss	27	20	9	8	64

Table 197: How much do each of the following statements describe your neighborhood? fights

Response	6	8	10	12	Total	
NO!	68.0	65.4	62.4	67.8	66.1	
no	16.2	19.9	19.5	14.4	17.5	
yes	7.6	12.0	12.8	8.9	10.2	
YES!	8.1	2.6	5.3	8.9	6.1	
N of Valid	197	191	133	146	667	
N of Miss	29	24	9	8	70	

Table 198: How much do each of the following statements describe your neighborhood? lots of empty or abandoned buildings

Response	6	8	10	12	Total
NO!	71.9	69.9	61.7	67.8	68.4
no	18.6	18.1	20.3	17.8	18.6
yes	6.5	7.8	11.3	9.6	8.5
YES!	3.0	4.1	6.8	4.8	4.5
N of Valid	199	193	133	146	671
N of Miss	27	22	9	8	66

Table 199: How much do each of the following statements describe your neighborhood? lots of graffiti

Response	6	8	10	12	Total	
NO! 7	77.8	77.8	72.9	75.9	76.4	
no 1	5.7	16.0	18.0	17.2	16.6	
yes	3.5	3.1	7.5	4.1	4.3	
YES!	3.0	3.1	1.5	2.8	2.7	
N of Valid	198	194	133	145	670	
N of Miss	28	21	9	9	67	

Table 200: I feel safe in my neighborhood.

Response	6	8	10	12	Total	
NO!	12.2	9.3	6.8	2.7	8.2	
no	5.6	6.2	5.3	10.3	6.7	
yes	23.9	35.1	30.1	37.0	31.2	
YES!	58.4	49.5	57.9	50.0	53.9	
N of Valid	197	194	133	146	670	
N of Miss	29	21	9	8	67	

Table 201: If a kid smoked marijuana in your neighborhood would he or she be caught by the police?

Response	6	8	10	12	Total	
NO!	16.5	18.0	30.5	26.0	21.8	
no	21.1	30.7	41.2	44.5	33.0	
yes	22.7	33.3	16.8	18.5	23.6	
YES!	39.7	18.0	11.5	11.0	21.5	
N of Valid	194	189	131	146	660	
N of Miss	32	26	11	8	77	

Table 202: If a kid drank some beer, wine or hard liquor (for example, vodka, whiskey, or gin) in your neighborhood would he or she be caught by the police?

Response 6	8	10	12	Total
NO! 21.8	20.2	32.8	28.3	25.0
no 23.8	39.9	43.5	49.7	38.1
yes 23.3	21.3	13.7	17.2	19.5
YES! 31.1	18.6	9.9	4.8	17.5
N of Valid 193	188	131	145	657
N of Miss 33	27	11	9	80

Table 203: If a kid carried a handgun in your neighborhood would he or she be caught by the police?

Response	6	8	10	12	Total	
NO!	15.1	17.8	27.7	25.3	20.7	
no	15.1	22.2	34.6	31.5	24.7	
yes	25.0	28.6	21.5	24.0	25.1	
YES!	44.8	31.4	16.2	19.2	29.6	
N of Valid	192	185	130	146	653	
N of Miss	34	30	12	8	84	

Table 204: If you wanted to get some cigarettes, how easy would it be for you to get some?

Response	6	8	10	12	Total	
Very hard	78.7	50.3	32.3	19.2	47.9	
Sort of hard	8.0	17.1	12.3	6.8	11.2	
Sort of easy	8.5	17.6	13.1	24.7	15.7	
Very easy	4.8	15.0	42.3	49.3	25.2	
N of Valid	188	187	130	146	651	
N of Miss	38	28	12	8	86	

Table 205: If you wanted to get some beer, wine or hard liquor (for example, vodka, whiskey, or gin), how easy would it be for you to get some?

Response	6	8	10	12	Total
Very hard	75.4	47.6	26.9	13.8	43.9
Sort of hard	10.2	17.6	20.0	14.5	15.3
Sort of easy	9.1	19.3	15.4	29.0	17.7
Very easy	5.3	15.5	37.7	42.8	23.1
N of Valid	187	187	130	145	649
N of Miss	39	28	12	9	88

Table 206: If you wanted to get a drug like cocaine, LSD, or amphetamines, how easy would it be for you to get some?

Response	6	8	10	12	Total
Very hard	96.3	88.2	71.5	54.8	79.7
Sort of hard	1.1	5.3	15.4	21.9	9.8
Sort of easy	1.1	3.2	3.8	13.7	5.1
Very easy	1.6	3.2	9.2	9.6	5.4
N of Valid	188	187	130	146	651
N of Miss	38	28	12	8	86

Table 207: If you wanted to get a handgun, how easy would it be for you to get one?

Response	6	8	10	12	Total	
Very hard	74.3	59.4	46.2	43.8	57.5	
Sort of hard	7.0	12.8	15.4	18.5	12.9	
Sort of easy	10.2	12.3	12.3	14.4	12.2	
Very easy	8.6	15.5	26.2	23.3	17.4	
N of Valid	187	187	130	146	650	
N of Miss	39	28	12	8	87	

Table 208: If you wanted to get some marijuana, how easy would it be for you to get some?

Response	6	8	10	12	Total	
Very hard	93.5	76.3	39.5	22.1	61.8	
Sort of hard	2.7	5.4	16.3	10.3	7.9	
Sort of easy	1.1	8.1	12.4	20.7	9.8	
Very easy	2.7	10.2	31.8	46.9	20.6	
N of Valid	186	186	129	145	646	
N of Miss	40	29	13	9	91	

Table 209: If you wanted to get prescription drugs for the purpose of getting high, how easy would it be for you to get some?

Response	6	8	10	12	Total
Very hard	86.1	67.2	51.6	38.4	63.1
Sort of hard	6.4	11.8	16.4	9.6	10.7
Sort of easy	3.2	10.8	7.8	24.7	11.1
Very easy	4.3	10.2	24.2	27.4	15.1
N of Valid	187	186	128	146	647
N of Miss	39	29	14	8	90

Table 210: If you wanted to get synthetic marijuana such as K2 or chemical products such as bath salts to get high, how easy would it be for you to get some?

Response	6	8	10	12	Total
Very hard	95.7	84.0	70.5	52.7	77.6
Sort of hard	1.1	8.6	13.2	18.5	9.6
Sort of easy	1.6	3.7	3.9	15.1	5.7
Very easy	1.6	3.7	12.4	13.7	7.1
N of Valid	185	187	129	146	647
N of Miss	41	28	13	8	90

Table 211: If you wanted to get steroids to use or to enhance athletic performance, how easy would it be for you to get some?

Response	6	8	10	12	Total
Very hard	93.5	81.2	64.3	56.2	75.7
Sort of hard	4.3	10.8	17.8	17.1	11.7
Sort of easy	0.5	4.3	6.2	15.8	6.2
Very easy	1.6	3.8	11.6	11.0	6.3
N of Valid	186	186	129	146	647
N of Miss	40	29	13	8	90

Table 212: If you wanted to get e-cigarettes, e-cigars, or e-hookahs, how easy would it be for you to get some?

Response	6	8	10	12	Total		
Very hard	88.2	72.6	45.0	29.5	61.8		
Sort of hard	4.3	6.5	15.5	9.6	8.3		
Sort of easy	3.2	7.5	14.7	20.5	10.7		
Very easy	4.3	13.4	24.8	40.4	19.2		
N of Valid	186	186	129	146	647		
N of Miss	40	29	13	8	90		

Table 213: During the past 12 months, have you participated in any alcohol prevention programs or seen any alcohol prevention messages in your school or community? Yes, a school-based program focused on preventing underage drinking and/or drinking and driving.

Response	6	8	10	12	Total
No	65.5	69.3	89.4	90.3	76.4
Yes	34.5	30.7	10.6	9.7	23.6
N of Valid	226	215	142	154	737
N of Miss	0	0	0	0	0

Table 214: During the past 12 months, have you participated in any alcohol prevention programs or seen any alcohol prevention messages in your school or community? Yes, a community-based program focused on preventing underage drinking and/or drinking and driving (for example, through your church or temple or through youth groups like Boys and Girls Club or 4-H).

Response	6	8	10	12	Total
No	90.7	92.1	95.8	93.5	92.7
Yes	9.3	7.9	4.2	6.5	7.3
N of Valid	226	215	142	154	737
N of Miss	0	0	0	0	0

Table 215: During the past 12 months, have you participated in any alcohol prevention programs or seen any alcohol prevention messages in your school or community? Yes, a media campaign addressing underage drinking and/or drinking and driving (for example, newspaper ads, posters, pamphlets, radio, TV).

Response	6	8	10	12	Total
No	93.4	92.6	91.5	92.9	92.7
Yes	6.6	7.4	8.5	7.1	7.3
N of Valid	226	215	142	154	737
N of Miss	0	0	0	0	0

Table 216: During the past 12 months, have you participated in any alcohol prevention programs or seen any alcohol prevention messages in your school or community? No

Response	6	8	10	12	Total	
No	59.3	47.0	28.9	28.6	43.4	
Yes	40.7	53.0	71.1	71.4	56.6	
N of Valid	226	215	142	154	737	
N of Miss	0	0	0	0	0	

Table 217: How wrong do your parents feel it would be for YOU to: have one or two drinks of an alcoholic beverate nearly every day?

Response	6	8	10	12	Total
Very wrong	91.6	89.0	85.6	70.3	85.0
Wrong	6.3	5.2	9.8	14.5	8.5
A little bit wrong	1.1	5.2	3.8	8.3	4.4
Not at all wrong	1.1	0.5	8.0	6.9	2.1
N of Valid	190	191	132	145	658
N of Miss	36	24	10	9	79

Table 218: How wrong do your parents feel it would be for YOU to: smoke tobacco?

Response	6	8	10	12	Total
Very wrong	96.3	90.6	92.4	75.7	89.3
Wrong	3.2	7.3	6.1	14.6	7.5
A little bit wrong	0.0	1.0	1.5	5.6	1.8
Not at all wrong	0.5	1.0	0.0	4.2	1.4
N of Valid	189	191	132	144	656
N of Miss	37	24	10	10	81

Table 219: How wrong do your parents feel it would be for YOU to: smoke marijuana?

Response	6	8	10	12	Total	
Very wrong	97.9	88.0	87.8	80.0	89.0	
Wrong	1.6	6.3	8.4	11.0	6.4	
A little bit wrong	0.0	3.1	2.3	6.9	2.9	
Not at all wrong	0.5	2.6	1.5	2.1	1.7	
N of Valid	187	191	131	145	654	
N of Miss	39	24	11	9	83	

Table 220: How wrong do your parents feel it would be for YOU to: use prescription drugs not prescribed to you?

Response	6	8	10	12	Total
Very wrong	94.7	90.6	92.5	86.8	91.3
Wrong	2.6	4.7	6.0	6.9	4.9
A little bit wrong	2.1	2.1	8.0	4.2	2.3
Not at all wrong	0.5	2.6	0.8	2.1	1.5
N of Valid	189	192	133	144	658
N of Miss	37	23	9	10	79

Table 221: How wrong do your parents feel it would be for YOU to: steal something worth more than \$5?

Response	6	8	10	12	Total
Very wrong	90.4	88.0	88.7	88.2	88.9
Wrong	6.4	8.9	11.3	8.3	8.5
A little bit wrong	2.7	2.1	0.0	2.1	1.8
Not at all wrong	0.5	1.0	0.0	1.4	0.8
N of Valid	187	192	133	144	656
N of Miss	39	23	9	10	81

Table 222: How wrong do your parents feel it would be for YOU to: draw graffiti, write things, or draw pictures on buildings or other property (without the owner's permission)?

Response	6	8	10	12	Total
Very wrong	92.5	89.5	90.9	85.4	89.8
Wrong	5.3	6.8	6.1	9.0	6.7
A little bit wrong	1.6	2.1	1.5	4.9	2.4
Not at all wrong	0.5	1.6	1.5	0.7	1.1
N of Valid	187	191	132	144	654
N of Miss	39	24	10	10	83

Table 223: How wrong do your parents feel it would be for YOU to: pick a fight with someone?

Response	6	8	10	12	Total
Very wrong	73.7	67.7	71.4	66.2	69.8
Wrong	15.1	16.4	22.6	17.9	17.6
A little bit wrong	8.6	13.2	4.5	14.5	10.4
Not at all wrong	2.7	2.6	1.5	1.4	2.1
N of Valid	186	189	133	145	653
N of Miss	40	26	9	9	84

Table 224: During the past 12 months, have you talked with at least one of your parents about the dangers of underage drinking and/or drinking and driving? By parents, we mean either your biological parents, adoptive parents, stepparents, or adult guardians - whether or not they live with you.

Response	6	8	10	12	Total
No	44.6	59.8	49.2	58.0	53.1
Yes	55.4	40.2	50.8	42.0	46.9
N of Valid	175	189	130	143	637
N of Miss	51	26	12	11	100

Table 225: The rules in my family are clear.

Response	6	8	10	12	Total	
NO!	2.7	4.7	3.8	3.5	3.7	
no	5.5	4.2	5.3	3.5	4.6	
yes	19.2	34.0	26.7	40.3	29.8	
YES!	72.5	57.1	64.1	52.8	61.9	
N of Valid	182	191	131	144	648	
N of Miss	44	24	11	10	89	

Table 226: People in my family have serious arguments about the same things, and often insult or yell at each other.

Response	6	8	10	12	Total
NO!	39.6	33.7	32.6	25.0	33.2
no	33.5	39.0	34.9	36.8	36.1
yes	17.0	16.0	19.4	24.3	18.8
YES!	9.9	11.2	13.2	13.9	11.8
N of Valid	182	187	129	144	642
N of Miss	44	28	13	10	95

Table 227: When I am not at home, one of my parents knows where I am and who I am with.

Response	6	8	10	12	Total
NO!	4.5	3.6	6.1	3.5	4.3
no	3.9	3.1	3.8	5.6	4.0
yes	17.9	31.8	28.0	38.9	28.8
YES!	73.7	61.5	62.1	52.1	62.9
N of Valid	179	195	132	144	650
N of Miss	47	20	10	10	87

Table 228: My family has clear rules about alcohol and drug use.

Response	6	8	10	12	Total	
NO!	3.4	4.7	4.5	5.5	4.5	
no	1.7	4.7	6.8	10.3	5.6	
yes	14.0	28.8	26.5	33.1	25.2	
YES!	80.9	61.8	62.1	51.0	64.7	
N of Valid	178	191	132	145	646	
N of Miss	48	24	10	9	91	

Table 229: If you skipped school would you be caught by your parents?

Response	6	8	10	12	Total	
NO!	5.1	6.8	6.1	5.5	5.9	
no	4.0	13.0	10.7	21.4	11.9	
yes	15.3	20.3	24.4	26.2	21.1	
YES!	75.7	59.9	58.8	46.9	61.1	
N of Valid	177	192	131	145	645	
N of Miss	49	23	11	9	92	

Table 230: My parents ask if I've gotten my homework done.

Response	6	8	10	12	Total		
NO!	4.5	6.7	9.1	11.8	7.7		
no	3.4	14.0	16.7	22.9	13.6		
yes	23.5	27.5	33.3	29.2	27.9		
YES!	68.7	51.8	40.9	36.1	50.8		
N of Valid	179	193	132	144	648		
N of Miss	47	22	10	10	89		

Table 231: Would your parents know if you did not come home on time?

Response	6	8	10	12	Total	
NO!	3.4	4.1	5.4	6.2	4.7	
no	2.9	7.8	9.2	13.9	8.1	
yes	21.1	25.4	26.2	30.6	25.5	
YES!	72.6	62.7	59.2	49.3	61.7	
N of Valid	175	193	130	144	642	
N of Miss	51	22	12	10	95	

Table 232: Do you know how to properly dispose of leftover prescription drugs?

Response	6	8	10	12	Total	
No	65.3	71.1	58.0	58.9	64.0	
Yes	34.7	28.9	42.0	41.1	36.0	
N of Valid	167	180	131	141	619	
N of Miss	59	35	11	13	118	

Table 233: Have any of your brothers or sisters ever: drunk beer, wine or hard liquor (for example, vodka, whiskey or gin)?

Response	6	8	10	12	Total	
No	78.2	59.8	40.9	37.4	55.6	
Yes	19.4	34.9	55.3	59.2	40.6	
I don't have any brothers or sisters	2.4	5.3	3.8	3.4	3.8	
N of Valid	170	189	132	147	638	
N of Miss	56	26	10	7	99	

Table 234: Have any of your brothers or sisters ever: smoked marijuana?

Response	6	8	10	12	Total	
No	94.6	77.1	60.6	59.3	74.2	
Yes	3.6	18.1	35.6	37.2	22.3	
I don't have any brothers or sisters	1.8	4.8	3.8	3.4	3.5	
N of Valid	167	188	132	145	632	
N of Miss	59	27	10	9	105	

Table 235: Have any of your brothers or sisters ever: smoked cigarettes?

Response	6	8	10	12	Total	
No	82.5	66.5	53.4	56.2	65.8	
Yes	15.2	28.2	42.7	40.3	30.4	
I don't have any brothers or sisters	2.3	5.3	3.8	3.5	3.8	
N of Valid	171	188	131	144	634	
N of Miss	55	27	11	10	103	

Table 236: Have any of your brothers or sisters ever: taken a handgun to school?

Response	6	8	10	12	Total
No	97.0	93.6	91.7	93.1	94.0
Yes	0.6	2.1	4.5	3.4	2.5
I don't have any brothers or sisters	2.4	4.3	3.8	3.4	3.5
N of Valid	169	187	132	145	633
N of Miss	57	28	10	9	104

Table 237: Have any of your brothers or sisters ever: been suspended or expelled from school?

Response	6	8	10	12	Total	
No	78.1	70.4	65.2	66.0	70.4	
Yes	20.1	25.3	31.1	30.6	26.3	
I don't have any brothers or sisters	1.8	4.3	3.8	3.5	3.3	
N of Valid	169	186	132	144	631	
N of Miss	57	29	10	10	106	

Table 238: Have any of your brothers or sisters ever: used e-cigarettes, e-cigars or e-hookahs?

Response	6	8	10	12	Total	
No	92.4	77.7	72.5	68.8	78.5	
Yes	5.3	17.6	23.7	27.8	17.8	
I don't have any brothers or sisters	2.3	4.8	3.8	3.5	3.6	
N of Valid	171	188	131	144	634	
N of Miss	55	27	11	10	103	

Table 239: Have any of your brothers or sisters ever: used prescription drugs not prescribed to him/her?

Response	6	8	10	12	Total	
No	95.3	86.7	78.8	78.6	85.5	
Yes	3.0	8.0	17.4	17.9	10.9	
I don't have any brothers or sisters	1.8	5.3	3.8	3.4	3.6	
N of Valid	169	188	132	145	634	
N of Miss	57	27	10	9	103	

Table 240: Have you changed homes in the past year (the last 12 months)?

Response	6	8	10	12	Total	
No	71.5	79.1	75.9	84.2	77.6	
Yes	28.5	20.9	24.1	15.8	22.4	
N of Valid	172	191	133	146	642	
N of Miss	54	24	9	8	95	

Table 241: How many times have you changed homes since kindergarten?

Response	6	8	10	12	Total	
Never	31.4	33.0	30.1	28.5	30.9	
1 or 2 times	35.5	25.0	28.6	33.3	30.4	
3 or 4 times	23.1	22.3	20.3	22.2	22.1	
5 or 6 times	5.9	14.4	12.8	6.9	10.1	
7 or more times	4.1	5.3	8.3	9.0	6.5	
N of Valid	169	188	133	144	634	
N of Miss	57	27	9	10	103	

Table 242: Have you changed schools (including changing from elementary to middle and middle to high school) in the past year?

Response	6	8	10	12	Total		
No	51.7	78.2	78.2	81.2	71.7		
Yes	48.3	21.8	21.8	18.8	28.3		
N of Valid	172	188	133	144	637		
N of Miss	54	27	9	10	100		

Table 243: How many times have you changed schools since kindergarten (including changing from elementary to middle and middle to high school)?

Response	6	8	10	12	Total
Never	41.8	19.5	17.4	28.1	27.0
1 or 2 times	30.6	39.5	23.5	19.9	29.3
3 or 4 times	18.2	33.2	37.1	36.3	30.7
5 or 6 times	3.5	4.7	12.9	9.6	7.2
7 or more times	5.9	3.2	9.1	6.2	5.8
N of Valid	170	190	132	146	638
N of Miss	56	25	10	8	99

Table 244: Has anyone in your family ever had severe alcohol or drug problems?

Response	6	8	10	12	Total	
No	74.0	64.7	57.3	49.0	62.0	
Yes	26.0	35.3	42.7	51.0	38.0	
N of Valid	169	190	131	147	637	
N of Miss	57	25	11	7	100	

Table 245: About how many adults (over 21) have you known personally who in the past year have: used marijuana, crack, cocaine, or other drugs?

Response	6	8	10	12	Total	
0	78.5	69.1	50.8	44.4	62.3	
1	13.4	16.8	18.9	20.8	17.2	
2	5.2	6.8	10.6	13.2	8.6	
3-4	1.2	3.1	7.6	10.4	5.2	
5	1.7	4.2	12.1	11.1	6.7	
N of Valid	172	191	132	144	639	
N of Miss	54	24	10	10	98	

Table 246: About how many adults (over 21) have you known personally who in the past year have: sold or dealt drugs?

Response	6	8	10	12	Total
0	89.5	80.4	67.2	62.5	76.1
1	8.2	10.6	13.7	16.0	11.8
2	0.6	3.2	8.4	6.9	4.4
3-4	1.2	3.2	3.8	7.6	3.8
5	0.6	2.6	6.9	6.9	3.9
N of Valid	171	189	131	144	635
N of Miss	55	26	11	10	102

Table 247: About how many adults (over 21) have you known personally who in the past year have: done other things that could get them in trouble with the police, like stealing, selling stolen goods, mugging or assaulting others, etc.?

Response	6	8	10	12	Total		
0 80).3	71.1	59.8	64.3	69.7		
1 15	5.6	10.0	16.7	14.0	13.8		
2	0.6	11.6	6.1	7.0	6.4		
3-4	1.2	2.1	5.3	6.3	3.4		
5	2.3	5.3	12.1	8.4	6.6		
N of Valid 1	73	190	132	143	638		
N of Miss	53	25	10	11	99		

Table 248: About how many adults (over 21) have you known personally who in the past year have: gotten drunk or high?

Response	6	8	10	12	Total	
0	65.9	47.1	36.2	22.2	44.2	
1	18.8	19.6	13.1	15.3	17.1	
2	7.6	10.1	13.8	16.0	11.5	
3-4	2.4	10.1	6.9	16.7	8.8	
5	5.3	13.2	30.0	29.9	18.3	
N of Valid	170	189	130	144	633	
N of Miss	56	26	12	10	104	

Table 249: Have you seen or heard information about underage drinking in the past 12 months from the following sources? Radio

Response	6	8	10	12	Total	
No	55.7	63.4	59.8	67.3	61.6	
Yes	44.3	36.6	40.2	32.7	38.4	
N of Valid	167	191	132	150	640	
N of Miss	59	24	10	4	97	

Table 250: Have you seen or heard information about underage drinking in the past 12 months from the following sources? TV.

Response	6	8	10	12	Total	
No	33.5	33.0	35.6	33.3	33.7	
Yes	66.5	67.0	64.4	66.7	66.3	
N of Valid	170	191	132	150	643	
N of Miss	56	24	10	4	94	

Table 251: Have you seen or heard information about underage drinking in the past 12 months from the following sources? Print. This includes information on underage drinking you may have seen in the newspaper, on a billboard, in pamphlets, on stickers, etc.

Response	6	8	10	12	Total
No	51.5	47.7	54.2	59.3	52.7
Yes	48.5	52.3	45.8	40.7	47.3
N of Valid	169	193	131	150	643
N of Miss	57	22	11	4	94

Table 252: Have you seen or heard information about underage drinking in the past 12 months from the following sources? Website or social media? (Facebook, Myspace, website, etc.)

Response	6	8	10	12	Total	
No	46.4	44.2	45.5	45.6	45.4	
Yes	53.6	55.8	54.5	54.4	54.6	
N of Valid	168	190	132	149	639	
N of Miss	58	25	10	5	98	

Table 253: The next questions ask about your opinions of the information you saw or heard. If you have seen or heard more than one ad, please think about your favorite ad when answering these questions. The information about underage drinking that I saw or heard was convincing.

Response	6	8	10	12	Total	
NO!	33.7	18.5	18.3	19.9	22.7	
no	5.5	14.3	16.0	19.9	13.7	
yes	15.3	20.1	30.5	33.1	24.1	
YES!	25.8	27.5	14.5	9.9	20.2	
I have not seen or heard any ads about	19.6	19.6	20.6	17.2	19.2	
underage drinking in the past 12 months.						
N of Valid	163	189	131	151	634	
N of Miss	63	26	11	3	103	

Table 254: The next questions ask about your opinions of the information you saw or heard. If you have seen or heard more than one ad, please think about your favorite ad when answering these questions. The information about underage drinking that I saw or heard grabbed my attention.

Response	6	8	10	12	Total	
NO!	31.1	15.3	14.0	18.8	19.9	
no	10.6	18.0	20.2	22.8	17.7	
yes	13.7	22.2	29.5	30.9	23.6	
YES!	26.1	24.9	14.7	10.1	19.6	
I have not seen or heard any ads about	18.6	19.6	21.7	17.4	19.3	
underage drinking in the past 12 months.						
N of Valid	161	189	129	149	628	
N of Miss	65	26	13	5	109	

Table 255: The next questions ask about your opinions of the information you saw or heard. If you have seen or heard more than one ad, please think about your favorite ad when answering these questions. The information about underage drinking that I saw or heard said something important to me.

Response	6	8	10	12	Total	
NO!	28.2	18.1	13.7	18.0	19.8	
no	10.4	17.6	20.6	28.7	19.0	
yes	14.1	19.7	27.5	25.3	21.2	
YES!	27.6	24.5	14.5	10.7	19.9	
I have not seen or heard any ads about	19.6	20.2	23.7	17.3	20.1	
underage drinking in the past 12 months.						
N of Valid	163	188	131	150	632	
N of Miss	63	27	11	4	105	

Table 256: The next questions ask about your opinions of the information you saw or heard. If you have seen or heard more than one ad, please think about your favorite ad when answering these questions. Seeing or hearing this information about underage drinking made me want to stop or decrease my drinking.

Response	6	8	10	12	Total	
NO!	30.7	18.6	15.5	21.5	21.7	
no	3.9	15.3	15.5	27.5	15.5	
yes	7.2	12.4	20.9	18.1	14.3	
YES!	22.2	25.4	21.7	11.4	20.4	
I have not seen or heard any ads about	35.9	28.2	26.4	21.5	28.1	
underage drinking in the past 12 months.						
N of Valid	153	177	129	149	608	
N of Miss	73	38	13	5	129	

Table 257: How honest were you in filling out this survey?

Response	6	8	10	12	Total	
I was very honest	79.9	70.1	86.3	80.8	78.4	
I was honest pretty much of the time	16.0	21.1	9.2	14.6	15.8	
I was honest some of the time	2.4	5.7	3.1	2.6	3.6	
I was honest once in a while	1.8	3.1	1.5	2.0	2.2	
I was not honest at all	0.0	0.0	0.0	0.0	0.0	
N of Valid	169	194	131	151	645	
N of Miss	57	21	11	3	92	