2013 APNA



Arkansas Prevention Needs Assessment Student Survey

Hot Spring County Tables

Arkansas Department of Human Services
Division of Behavioral Health Services
Prevention Services

Contents

INTRODUCTION	10
PERCENTAGE TABLES	15

List of Tables

1	Sex	16
2	Age	
3	Are you Hispanic or Latino?	16
4	What is your race? Black or African American	
5	What is your race? Asian	
6	What is your race? American Indian	
7	What is your race? Alaska Native	17
8	What is your race? White	
9	What is your race? Native Hawaiian or Other Pacific Islander	
10	What is your race? Other	18
11	What is the highest level of schooling completed by your mother or	
	father?	19
12	Think of where you live most of the time. Which of the following	
	people live there with you? Mother	19
13	Think of where you live most of the time. Which of the following	
	people live there with you? Stepmother	19
14	Think of where you live most of the time. Which of the following	
	people live there with you? Foster Mother	20
15	Think of where you live most of the time. Which of the following	
	people live there with you? Grandmother	20
16	Think of where you live most of the time. Which of the following	
	people live there with you? Aunt	20
17	Think of where you live most of the time. Which of the following	
	people live there with you? Father	20
18	Think of where you live most of the time. Which of the following	
	people live there with you? Stepfather	21
19	Think of where you live most of the time. Which of the following	
	people live there with you? Foster Father	21
20	Think of where you live most of the time. Which of the following	-
0.1	people live there with you? Grandfather	21
21	Think of where you live most of the time. Which of the following	01
00	people live there with you? Uncle	21
22	Think of where you live most of the time. Which of the following	00
00	people live there with you? Other Adults	22
23	Think of where you live most of the time. Which of the following	22
24	people live there with you? Brother(s)	22
24	Think of where you live most of the time. Which of the following	22
25	people live there with you? Stepbrother(s)	22
25	Think of where you live most of the time. Which of the following people live there with you? Sister(s)	22
26	Think of where you live most of the time. Which of the following	22
20	people live there with you? Stepsister(s)	23
	people live there with your Stepsister(s)	23

27	Think of where you live most of the time. Which of the following		52	Think of your four best friends (the friends you feel closest to). In	
	people live there with you? Other Children	23		the past year (12 months), how many of your best friends have:	
28	In my school, students have lots of chances to help decide things			participated in clubs, organizations or activities at school?	31
	like class activities and rules	23	53	Think of your four best friends (the friends you feel closest to). In	
29	Teachers ask me to work on special classroom projects	23		the past year (12 months), how many of your best friends have:	
30	My teacher(s) notices when I am doing a good job and lets me know			smoked cigarettes?	31
	about it	24	54	Think of your four best friends (the friends you feel closest to). In	
31	There are lots of chances for students in my school to get involved			the past year (12 months), how many of your best friends have:	
	in sports, clubs, and other school activities outside of class	24		tried beer, wine or hard liquor (for example, vodka, whiskey, or gin)	
32	There are lots of chances for students in my school to talk with a			when their parents didn't know about it?	32
	teacher one-on-one	24	55	Think of your four best friends (the friends you feel closest to). In	
33	I feel safe at my school	25		the past year (12 months), how many of your best friends have:	
34	The school lets my parents know when I have done something well.	25		made a commitment to stay drug-free?	32
35	My teachers praise me when I work hard in school	25	56	Think of your four best friends (the friends you feel closest to). In	
36	Are your school grades better than the grades of most students in			the past year (12 months), how many of your best friends have:	
	your class?	26		used marijuana?	32
37	I have lots of chances to be part of class discussions or activities	26	57	Think of your four best friends (the friends you feel closest to). In	
38	Now thinking back over the past year in school, how often did you:			the past year (12 months), how many of your best friends have:	
	enjoy being in school?	26		used prescription drugs or non-prescription drugs for the purposes	
39	Now thinking back over the past year in school, how often did you:			of getting high?	33
	hate being in school?	27	58	Think of your four best friends (the friends you feel closest to). In	
40	Now thinking back over the past year in school, how often did you:			the past year (12 months), how many of your best friends have:	
	try to do your best work in school?	27		used synthetic marijuana (K2, spice) or bath salts?	33
41	How often do you feel that the school work you are assigned is		59	Think of your four best friends (the friends you feel closest to). In	
	meaningful and important?	27		the past year (12 months), how many of your best friends have:	
42	Putting them all together, what were your grades like last year?	28		used LSD, cocaine, amphetamines, or other illegal drugs?	33
43	How important do you think the things you are learning in school		60	Think of your four best friends (the friends you feel closest to). In	
	are going to be for your later life?	28		the past year (12 months), how many of your best friends have:	
44	How interesting are most of your courses to you?	28		tried to do well in school?	34
45	During the LAST FOUR WEEKS how many whole days of school		61	Think of your four best friends (the friends you feel closest to). In	
	have you missed because you skipped or 'cut'?	29		the past year (12 months), how many of your best friends have:	
46	What are the chances you would be seen as cool if you: smoked			been suspended from school?	34
	cigarettes?	29	62	Think of your four best friends (the friends you feel closest to). In	
47	What are the chances you would be seen as cool if you: worked hard			the past year (12 months), how many of your best friends have:	
	at school?	29		liked school?	34
48	What are the chances you would be seen as cool if you: began		63	Think of your four best friends (the friends you feel closest to). In	
	drinking alcoholic beverages regularly, that is, at least once or twice			the past year (12 months), how many of your best friends have:	
	a month?	30		carried a handgun?	35
49	What are the chances you would be seen as cool if you: defended		64	Think of your four best friends (the friends you feel closest to). In	
	someone who was being verbally abused at school?	30		the past year (12 months), how many of your best friends have: sold	
50	What are the chances you would be seen as cool if you: smoked				35
	marijuana?	30	65	Think of your four best friends (the friends you feel closest to). In	
51	What are the chances you would be seen as cool if you: carried a			the past year (12 months), how many of your best friends have:	
	handgun?	31		regularly attended religious services?	35

66	Think of your four best friends (the friends you feel closest to). In the past year (12 months), how many of your best friends have:	
67	stolen or tried to steal a motor vehicle such as a car or motorcycle? Think of your four best friends (the friends you feel closest to). In	36
	the past year (12 months), how many of your best friends have: been arrested?	36
68	Think of your four best friends (the friends you feel closest to). In the past year (12 months), how many of your best friends have:	
69	dropped out of school?	36
	been members of a gang?	37
70	How old were you when you first: smoked marijuana?	37
71	How old were you when you first: smoked a cigarette, even just a puff?	38
72	How old were you when you first: had more than a sip or two of	
73	beer, wine or hard liquor (for example, vodka, whiskey, or gin)? How old were you when you first: began drinking alcoholic beverages	38
	regularly, that is, at least once or twice a month?	39
74	How old were you when you first: used Daztrex?	39
75	How old were you when you first: got suspended from school?	40
76	How old were you when you first: got arrested?	40
77	How old were you when you first: carried a handgun?	41
78	How old were you when you first: attacked someone with the idea of seriously hurting them?	41
79 80	How old were you when you first: belonged to a gang? How wrong do you think it is for someone your age to: take a	42
	handgun to school?	42
81	How wrong do you think it is for someone your age to: steal anything worth more than \$5?	42
82	How wrong do you think it is for someone your age to: pick a fight with someone?	43
83	How wrong do you think it is for someone your age to: attack someone with the idea of seriously hurting them?	43
84	How wrong do you think it is for someone your age to: stay away from school all day when their parents think they are at school?	43
85	How wrong do you think it is for someone your age to: drink beer, wine or hard liquor (for example, vodka, whiskey, or gin) regularly? .	44
86	How wrong do you think it is for someone your age to: smoke cigarettes?	44
87	How wrong do you think it is for someone your age to: smoke marijuana?	44
88	How wrong do you think it is for someone your age to: use pre- scription drugs or non-prescription drugs for the purpose of getting	
	high?	45

89	How wrong do you think it is for someone your age to: use synthetic marijuana (K2, spice) or bath salts?	45
90	How wrong do you think it is for someone your age to: use LSD,	43
	cocaine, amphetamines or another illegal drug?	45
91	At school during the past 12 months, did you receive help from the	
	resource teacher, speech therapist or other special education teacher?	46
92	How many times in the past year (12 months) have you: been	
	suspended from school?	46
93	How many times in the past year (12 months) have you: carried a	
	handgun?	46
94	How many times in the past year (12 months) have you: sold illegal	
	drugs?	47
95	How many times in the past year (12 months) have you: stolen or	
	tried to steal a motor vehicle such as a car or motorcycle?	47
96	How many times in the past year (12 months) have you: participated	
	in clubs, organizations or activities at school?	48
97	How many times in the past year (12 months) have you: been arrested?	48
98	How many times in the past year (12 months) have you: attacked	
	someone with the idea of seriously hurting them?	49
99	How many times in the past year (12 months) have you: been drunk	
	or high at school?	49
100	How many times in the past year (12 months) have you: taken a	
100	handgun to school?	50
101	Are you currently on probation, or assigned a probation officer with	00
-01	Juvenile Court?	50
102	Have you ever belonged to a gang?	50
103	If you have ever belonged to a gang, did that gang have a name?	51
104	You are at a party at someone's house, and one of your friends offers	01
101	you a drink containing alcohol. What would you say or do?	51
105	How often do you attend religious services or activities?	51
106	I think sometimes it's okay to cheat at school	52
107	It is important to think before you act	52
108	Sometimes I think that life is not worth it.	52
109	At times I think I am no good at all	53
110	All in all, I am inclined to think that I am a failure.	53
111	In the past year, have you felt depressed or sad MOST days, even	00
	if you felt okay sometimes?	53
112	It is all right to beat up people if they start the fight	54
	I think it is okay to take something without asking if you can get	٠.
110	away with it.	54
114	Where do you get the most information about living a drug and	J 1
117	alcohol free life? Parents/guardians	54
115	Where do you get the most information about living a drug and	J-7
113	alcohol free life? Friends	55
	disense nee met i nends	55

116	Where do you get the most information about living a drug and alcohol free life? Family members	55
117	Where do you get the most information about living a drug and	
110	alcohol free life? School	55
118	alcohol free life? Internet	56
119	Where do you get the most information about living a drug and alcohol free life? TV	56
120	Where do you get the most information about living a drug and alcohol free life? Social media	56
121	How much do you think people risk harming themselves (physically or in other ways) if they: smoked one or more packs of cigarettes per day?	57
122	How much do you think people risk harming themselves (physically	
123	or in other ways) if they: try marijuana once or twice?	57
125	or in other ways) if they: smoke marijuana once or twice a week?	57
124	How much do you think people risk harming themselves (physically or in other ways) if they: take one or two drinks of an alcoholic	
125	beverage (beer, wine, liquor) nearly every day?	58
120	or in other ways) if they: have five or more drinks of an alcoholic	
	beverage once or twice each weekend?	58
126	How much do you think people risk harming themselves (physically or in other ways) if they: use prescription drugs that are not pre-	
127	scribed to them?	58
121	or in other ways) if they: use non-prescription drugs to get high?	59
128	Have you ever used smokeless tobacco (chew, snuff, plug, dipping	
100	tobacco, or chewing tobacco)?	59
129 130	How often have you taken smokeless tobacco during the past 30 days? Have you ever smoked cigarettes?	59 60
131	How frequently have you smoked cigarettes during the past 30 days?	60
132	Which statement best describes rules about smoking inside your	00
	home?	60
133	Which statement best describes rules about smoking in your family	
	cars?	61
134	During this school year, were you taught in any of your classes about the dangers of tobacco use?	61
135	During the past 12 months, have you participated in any commu-	01
	nity activities to discourage people your age from using cigarettes, chewing tobacco, snuff, dip or cigars?	61
136	Think back over the last two weeks. How many times have you had	60
	five or more alcoholic drinks in a row?	62

137	During the past 30 days, how many times did you ride in a car or other vehicle driven by someone who had been drinking alcohol or using drugs to get high?	62
138	During the past 30 days, how many times did you drive a car or other vehicle when you had been drinking alcohol or using drugs to	02
139	get high?	
	did you usually get it?	63
140	If you drank alcohol (not just a sip or taste) in the past year, where did you usually drink it?	63
141	How do you feel about someone your age having one or two drinks of an alcoholic beverage nearly every day?	64
142	On how many occasions have you had alcoholic beverages (beer, wine or hard liquor) to drink in your lifetime - more than just a few	<i>C</i> 4
143	sips?	64
	alcoholic beverage during the past 30 days?	64
144	hashish (hash, hash oil) in your lifetime?	65
145	On how many occasions have you used marijuana (grass, pot) or hashish (hash, hash oil) during the past 30 days?	65
146	On how many occasions have you used LSD or other psychedelics in your lifetime?	65
147	On how many occasions have you used LSD or other psychedelics during the past 30 days?	
148	On how many occasions have you used cocaine or crack in your lifetime?	
149	On how many occasions have you used cocaine or crack during the	
150	on how many occasions have you sniffed glue, breathed the contents of an aerosol spray can, or inhaled other gases or sprays, in order to	
151	get high in your lifetime?	67
	get high during the past 30 days?	
152		68
153	On how many occasions have you used Daztrex during the past 30	60
154	days?	68
	lifetime?	68
155	On how many occasions have you used synthetic marijuana during the past 30 days?	69
156	On how many occasions have you used methamphetamines (meth, speed, crank, crystal meth) in your lifetime?	69

157	On how many occasions have you used methamphetamines (meth, speed, crank, crystal meth) in the past 30 days?	69
158	On how many occasions have you used other chemical products (bath salts, plant food, etc.) in your lifetime?	70
159	On how many occasions have you used other chemical products (bath salts, plant food, etc.) during the past 30 days?	70
160	On how many occasions have you used heroin or other opiates in	
161	your lifetime?	70
	the past 30 days?	71
162	On how many occasions have you used MDMA ('X', 'E', or ecstasy) in your lifetime?	71
163	On how many occasions have you used MDMA ('X', 'E', or ecstasy)	71
164	during the past 30 days? On how many occasions have you taken prescription drugs (such as Valium, Xanax, Ritalin, Adderall, OxyContin, Darvocet, or sleeping	71
165	pills) not prescribed to you in your lifetime? On how many occasions have you taken prescription drugs (such as Valium, Xanax, Ritalin, Adderall, OxyContin, Darvocet, or sleeping	72
166	pills) not prescribed to you during the past 30 days?	72
	such as diet pills (for example, Dietac, Dexatrim or Prolamine), stay-awake pills (for example No-Doz, Vivarin, or Wake), or cough	
167	or cold medicines (robos, DXM, etc.) to get high in your lifetime? . On how many occasions have you taken non-prescription medicines such as diet pills (for example, Dietac, Dexatrim or Prolamine), stay-awake pills (for example No-Doz, Vivarin, or Wake), or cough or cold medicines (robos, DXM, etc.) to get high during the past	73
168	30 days?	73 74
169	On how many occasions have you drunk flavored alcoholic beverages, sometimes called 'alcopops' (like Mike's Hard Lemonade,	74
170	Smirnoff Ice, Bacardi Breezers, etc.) in your lifetime? On how many occasions have you drunk flavored alcoholic bev-	74
	erages, sometimes called 'alcopops' (like Mike's Hard Lemonade, Smirnoff Ice, Bacardi Breezers, etc.) during the past 30 days?	75
171	If you used prescription drugs or over the counter drugs without a doctor telling you to use it or for the purpose of getting high, where	
172	did you get these drugs? During the last month, about how many marijuana cigarettes, or	75 7 5
173	the equivalent, did you smoke a day, on the average? How wrong do your friends feel it would be for YOU to: drink alcohol?	76 76
174	How wrong do your friends feel it would be for YOU to: smoke	
	tobacco?	76

175	How wrong do your friends feel it would be for YOU to: smoke marijuana?		77
176	How wrong do your friends feel it would be for YOU to: use prescription drugs not prescribed to you		77
177	How wrong would most adults (over 21) in your neighborhood think it is for kids your age: to use marijuana?		77
178	How wrong would most adults (over 21) in your neighborhood think it is for kids your age: to drink alcohol?		78
179	How wrong would most adults (over 21) in your neighborhood think it is for kids your age: to smoke cigarettes?	•	78
180	How much do each of the following statements describe your neighborhood? crime and/or drug selling	•	78
181	How much do each of the following statements describe your neighborhood? fights	•	79
182	How much do each of the following statements describe your neighborhood? lots of empty or abandoned buildings	•	79
183	How much do each of the following statements describe your neigh-	•	79
184	borhood? lots of graffiti		80
185	If a kid smoked marijuana in your neighborhood would he or she be		00
186	caught by the police?	•	80
	whiskey, or gin) in your neighborhood would he or she be caught by the police?		80
187	If a kid carried a handgun in your neighborhood would he or she be caught by the police?		81
188	If you wanted to get some cigarettes, how easy would it be for you to get some?		81
189	If you wanted to get some beer, wine or hard liquor (for example, vodka, whiskey, or gin), how easy would it be for you to get some?		81
190	If you wanted to get a drug like cocaine, LSD, or amphetamines,		00
191	how easy would it be for you to get some?		82
192	get one?		82
192	to get some?		82
193	If you wanted to get prescription drugs for the purpose of getting high, how easy would it be for you to get some?		83
194	If you wanted to get synthetic marijuana such as K2 or chemical products such as bath salts to get high, how easy would it be for	•	03
105	you to get some?		83
195	If you wanted to get steroids to enhance athletic performance, how easy would it be for you to get some?		83

196	During the past 12 months, have you participated in any alcohol prevention programs or seen any alcohol prevention messages in your school or community? Yes, a school-based program focused	0.4
197	on preventing underage drinking and/or drinking and driving During the past 12 months, have you participated in any alcohol prevention programs or seen any alcohol prevention messages in your school or community? Yes, a community-based program focused on preventing underage drinking and/or drinking and driving (for	84
198	example, through your church or temple or through youth groups like Boys and Girls Club or 4-H)	84
	drinking and/or drinking and driving (for example, newspaper ads, posters, pamphlets, radio, TV)	84
199	During the past 12 months, have you participated in any alcohol prevention programs or seen any alcohol prevention messages in	
200	your school or community? No	84
200	wine or hard liquor (for example, vodka, whiskey or gin) regularly?	85
201	How wrong do your parents feel it would be for YOU to: smoke	
202	tobacco?	85
202	marijuana?	85
203	How wrong do your parents feel it would be for YOU to: use prescription drugs not prescribed to you?	
204	How wrong do your parents feel it would be for YOU to: steal something worth more than \$5?	
205	How wrong do your parents feel it would be for YOU to: draw graffiti, write things, or draw pictures on buildings or other property	
206	(without the owner's permission)? How wrong do your parents feel it would be for YOU to: pick a fight with someone?	
207	During the past 12 months, have you talked with at least one of your parents about the dangers of underage drinking and/or drinking and driving? By parents, we mean either your biological parents, adoptive parents, stepparents, or adult guardians - whether or not	01
	they live with you	
208	The rules in my family are clear	
209210	People in my family often insult or yell at each other	88
	who I am with.	
211	We argue about the same things in my family over and over	88

212	If you drank some beer or wine or liquor (for example, vodka, whiskey, or gin) without your parents' permission, would you be	
	caught by your parents?	89
213	My family has clear rules about alcohol and drug use	89
214	If you carried a handgun without your parents' permission, would	
	you be caught by your parents?	89
215	If you skipped school would you be caught by your parents?	90
216	My parents ask if I've gotten my homework done	90
217	People in my family have serious arguments	90
218	Would your parents know if you did not come home on time?	91
219	Have any of your brothers or sisters ever: drunk beer, wine or hard	
	liquor (for example, vodka, whiskey or gin)?	91
220	Have any of your brothers or sisters ever: smoked marijuana?	91
221	Have any of your brothers or sisters ever: smoked cigarettes?	91
222	Have any of your brothers or sisters ever: taken a handgun to school?	92
223	Have any of your brothers or sisters ever: been suspended or expelled	-
	from school?	92
224	Have you changed homes in the past year (the last 12 months)?	92
225	How many times have you changed homes since kindergarten?	92
226	Have you changed schools (including changing from elementary to	-
	middle and middle to high school) in the past year?	93
227	How many times have you changed schools since kindergarten (in-	
	cluding changing from elementary to middle and middle to high	
	school)?	93
228	Has anyone in your family ever had severe alcohol or drug problems?	93
229	About how many adults (over 21) have you known personally who	
	in the past year have: used marijuana, crack, cocaine, or other drugs?	94
230	About how many adults (over 21) have you known personally who	•
	in the past year have: sold or dealt drugs?	94
231	About how many adults (over 21) have you known personally who	•
	in the past year have: done other things that could get them in	
	trouble with the police, like stealing, selling stolen goods, mugging	
	or assaulting others, etc.?	94
232	About how many adults (over 21) have you known personally who	•
	in the past year have: gotten drunk or high?	95
233	Have you seen or heard information about underage drinking in the	
	past 12 months from the following sources? Radio	95
234	Have you seen or heard information about underage drinking in the	
	past 12 months from the following sources? TV	95
235	Have you seen or heard information about underage drinking in the	
	past 12 months from the following sources? Print. This includes	
	information on underage drinking you may have seen in the news-	
	paper, on a billboard, in pamphlets, on stickers, etc	95

236	Have you seen or heard information about underage drinking in the past 12 months from the following sources? Website or social media? (Facebook, Myspace, website, etc.)	96
237		
	vincing	96
238	The next questions ask about your opinions of the information you saw or heard. If you have seen or heard more than one ad, please think about your favorite ad when answering these questions. The	
	information about underage drinking that I saw or heard grabbed	0.0
239	my attention	96
239	saw or heard. If you have seen or heard more than one ad, please think about your favorite ad when answering these questions. The information about underage drinking that I saw or heard said some-	
	thing important to me.	97
240	The next questions ask about your opinions of the information you saw or heard. If you have seen or heard more than one ad, please think about your favorite ad when answering these questions. Seeing	
	or hearing this information about underage drinking made me want to stop or decrease my drinking.	97
241	How honest were you in filling out this survey?	97

List of Figures

1	Grade Chart														11
2	Gender Chart .														12
3	Age Chart														13
4	Ethnic Origin Ch	art													14

1 INTRODUCTION

This report was generated from data collected on the 2013 Arkansas Prevention Needs Assessment Student Survey. This report contains basic frequency tables of all data collected and graphs on the selected demographic variables of grade, gender, age and ethnic origin. The graph on ethnic origin is represented as a bar chart rather than as a pie chart. This is because students were allowed to mark more than one response for ethnic origin as opposed to being allowed to mark only one response. The bars represent the percent of students who marked each of the ethnic categories.

Questions regarding the information found in this report can be directed to:

Pride Surveys 160 Vanderbilt Court Bowling Green, KY 42103 1-800-279-6361 www.pridesurveys.com

Grade Chart

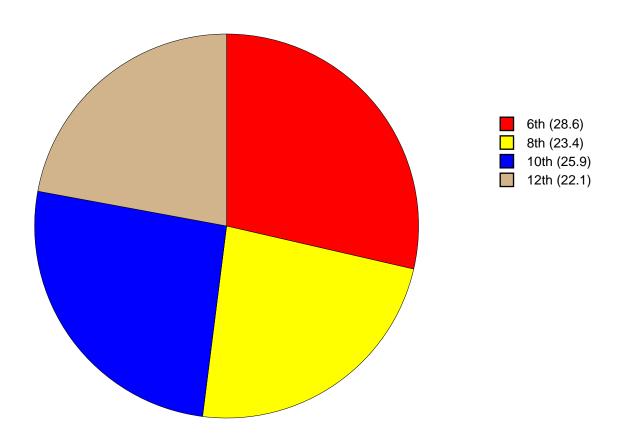


Figure 1: Grade Chart

Gender Chart

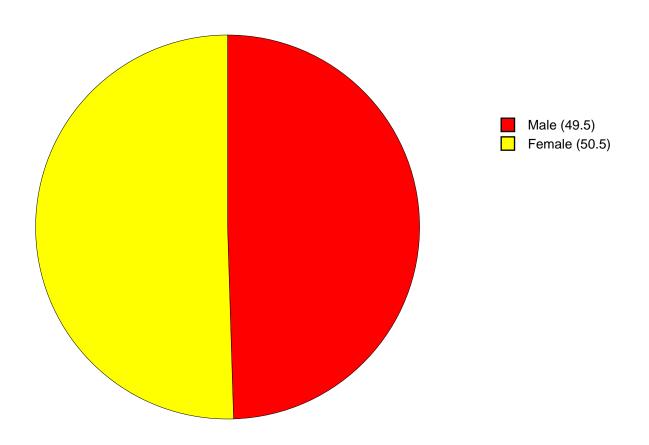


Figure 2: Gender Chart

Age Chart

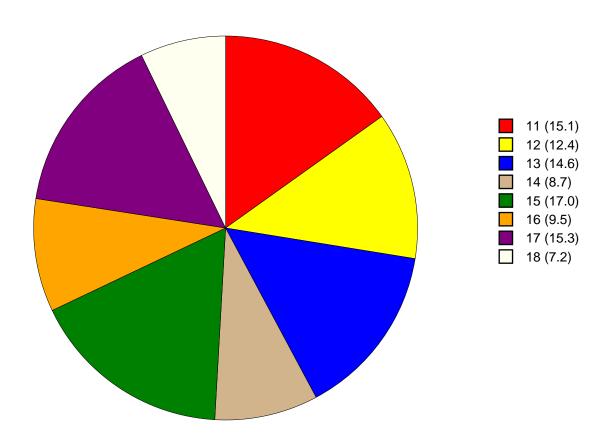


Figure 3: Age Chart

Ethnic Origin Chart

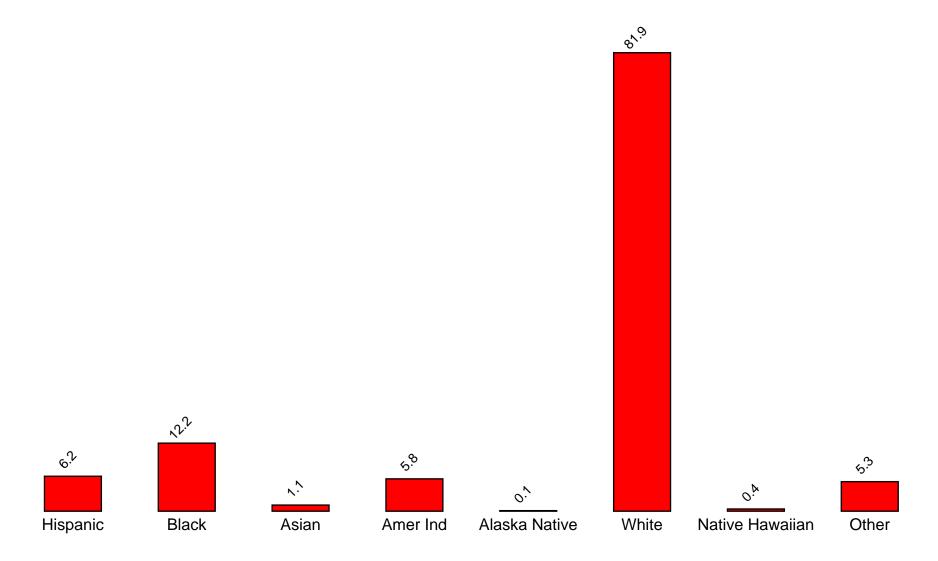


Figure 4: Ethnic Origin Chart

2 PERCENTAGE TABLES

The following tables contain frequency distribution detailing how your students responded to each question on the survey. The tables appear in the same order as the questions on the survey. The tables include breakdowns by grade level as well as overall percentages. The *N* of *Valid* row is a frequency count of the number of valid responses to each question for each grade and overall. The *N* of *Miss* row is a frequency count of the number of invalid(marked more than one response) or missing (i.e. did not respond) responses to each question for each grade and overall.

For the questions that allowed more than one response (i.e. race, live with, etc.) each response becomes a separate table. If a student did not mark the response, that was counted as a NO response, and if they did mark the response, that was counted as a YES response. Since a non response is a valid response for these questions, the *N of Miss* will always be zero for these questions.

Table 1: Sex

Response	6	8	10	12	Total	
Male	49.5	53.4	45.7	49.8	49.5	
Female	50.5	46.6	54.3	50.2	50.5	
N of Valid	287	234	258	221	1000	
N of Miss	0	1	2	1	4	

Table 2: Age

Response	6	8	10	12	Total	
10 or younger	0.0	0.0	0.0	0.0	0.0	
11	53.2	0.0	0.0	0.0	15.1	
12	43.7	0.0	0.0	0.0	12.4	
13	3.2	58.5	0.0	0.0	14.6	
14	0.0	37.2	0.0	0.0	8.7	
15	0.0	4.3	61.8	0.0	17.0	
16	0.0	0.0	35.9	0.9	9.5	
17	0.0	0.0	2.3	66.5	15.3	
18	0.0	0.0	0.0	32.6	7.2	
19 or older	0.0	0.0	0.0	0.0	0.0	
N of Valid	284	234	259	221	998	
N of Miss	3	1	1	1	6	

Table 3: Are you Hispanic or Latino?

Response	6	8	10	12	Total																																																																					
No	93.0	93.1	94.1	95.0	93.8																																																																					
Yes	7.0	6.9	5.9	5.0	6.2																																																																					
N of Valid	270	232	255	220	977																																																																					
N of Miss	17	3	5	2	27																																																																					

Table 4: What is your race? Black or African American

Response	6	8	10	12	Total		
No	84.0	91.1	91.2	85.6	87.8		
Yes	16.0	8.9	8.8	14.4	12.2		
N of Valid	287	235	260	222	1004		
N of Miss	0	0	0	0	0		

Table 5: What is your race? Asian

Response	6	8	10	12	Total
No	99.0	98.3	99.2	99.1	98.9
Yes	1.0	1.7	0.8	0.9	1.1
N of Valid	287	235	260	222	1004
N of Miss	0	0	0	0	0

Table 6: What is your race? American Indian

Response	6	8	10	12	Total
No	92.0	92.3	96.2	96.8	94.2
Yes	8.0	7.7	3.8	3.2	5.8
N of Valid	287	235	260	222	1004
N of Miss	0	0	0	0	0

Table 7: What is your race? Alaska Native

Response	6	8	10	12	Total		
No	100.0	99.6	100.0	100.0	99.9		
Yes	0.0	0.4	0.0	0.0	0.1		
N of Valid	287	235	260	222	1004		
N of Miss	0	0	0	0	0		

Table 8: What is your race? White

Response	6	8	10	12	Total	
No	23.3	17.9	13.5	17.1	18.1	
Yes	76.7	82.1	86.5	82.9	81.9	
N of Valid	287	235	260	222	1004	
N of Miss	0	0	0	0	0	

Table 9: What is your race? Native Hawaiian or Other Pacific Islander

Response	6	8	10	12	Total	
No	100.0	99.6	99.2	99.5	99.6	
Yes	0.0	0.4	0.8	0.5	0.4	
N of Valid	287	235	260	222	1004	
N of Miss	0	0	0	0	0	

Table 10: What is your race? Other

Response	6	8	10	12	Total
No	93.4	94.0	95.4	96.4	94.7
Yes	6.6	6.0	4.6	3.6	5.3
N of Valid	287	235	260	222	1004
N of Miss	0	0	0	0	0

Table 11: What is the highest level of schooling completed by your mother or father?

Response	6	8	10	12	Total
Completed grade school or less	2.8	2.2	1.2	1.4	1.9
Some high school	6.0	3.4	8.1	13.4	7.6
Completed high school	11.0	13.8	22.1	15.2	15.5
Some college	14.2	19.4	20.2	26.7	19.7
Completed college	28.8	25.4	27.1	27.6	27.3
Graduate or professional school after col-	7.1	10.8	7.0	8.3	8.2
lege					
Don't know	28.8	23.7	13.2	5.1	18.3
Does not apply	1.1	1.3	1.2	2.3	1.4
N of Valid	281	232	258	217	988
N of Miss	6	3	2	5	16

Table 12: Think of where you live most of the time. Which of the following people live there with you? Mother

Response	6	8	10	12	Total	
No	17.1	17.4	20.0	21.6	18.9	
Yes	82.9	82.6	80.0	78.4	81.1	
N of Valid	287	235	260	222	1004	
N of Miss	0	0	0	0	0	

Table 13: Think of where you live most of the time. Which of the following people live there with you? Stepmother

Response	6	8	10	12	Total	
No	92.3	94.0	91.2	94.6	92.9	
Yes	7.7	6.0	8.8	5.4	7.1	
N of Valid	287	235	260	222	1004	
N of Miss	0	0	0	0	0	

Table 14: Think of where you live most of the time. Which of the following people live there with you? Foster Mother

Response	6	8	10	12	Total
No	99.3	100.0	99.2	100.0	99.6
Yes	0.7	0.0	0.8	0.0	0.4
N of Valid	287	235	260	222	1004
N of Miss	0	0	0	0	0

Table 15: Think of where you live most of the time. Which of the following people live there with you? Grandmother

Response	6	8	10	12	Total	
No	86.8	89.4	88.8	91.9	89.0	
Yes	13.2	10.6	11.2	8.1	11.0	
N of Valid	287	235	260	222	1004	
N of Miss	0	0	0	0	0	

Table 16: Think of where you live most of the time. Which of the following people live there with you? Aunt

Response	6	8	10	12	Total
No	97.6	97.4	96.9	95.9	97.0
Yes	2.4	2.6	3.1	4.1	3.0
N of Valid	287	235	260	222	1004
N of Miss	0	0	0	0	0

Table 17: Think of where you live most of the time. Which of the following people live there with you? Father

Response	6	8	10	12	Total	
No	41.5	40.9	40.8	41.4	41.1	
Yes	58.5	59.1	59.2	58.6	58.9	
N of Valid	287	235	260	222	1004	
N of Miss	0	0	0	0	0	

Table 18: Think of where you live most of the time. Which of the following people live there with you? Stepfather

Response	6	8	10	12	Total	
No	81.9	81.7	80.8	85.1	82.3	
Yes	18.1	18.3	19.2	14.9	17.7	
N of Valid	287	235	260	222	1004	
N of Miss	0	0	0	0	0	

Table 19: Think of where you live most of the time. Which of the following people live there with you? Foster Father

Response	6	8	10	12	Total	
No	99.7	99.6	99.6	100.0	99.7	
Yes	0.3	0.4	0.4	0.0	0.3	
N of Valid	287	235	260	222	1004	
N of Miss	0	0	0	0	0	

Table 20: Think of where you live most of the time. Which of the following people live there with you? Grandfather

Response	6	8	10	12	Total
No	92.3	93.6	95.0	95.5	94.0
Yes	7.7	6.4	5.0	4.5	6.0
N of Valid	287	235	260	222	1004
N of Miss	0	0	0	0	0

Table 21: Think of where you live most of the time. Which of the following people live there with you? Uncle

Response	6	8	10	12	Total	
No	95.1	97.0	97.3	97.7	96.7	
Yes	4.9	3.0	2.7	2.3	3.3	
N of Valid	287	235	260	222	1004	
N of Miss	0	0	0	0	0	

Table 22: Think of where you live most of the time. Which of the following people live there with you? Other Adults

Response	6	8	10	12	Total
No	98.6	98.3	98.8	97.3	98.3
Yes	1.4	1.7	1.2	2.7	1.7
N of Valid	287	235	260	222	1004
N of Miss	0	0	0	0	0

Table 23: Think of where you live most of the time. Which of the following people live there with you? Brother(s)

Response	6	8	10	12	Total	
No	45.3	54.5	58.8	65.3	55.4	
Yes	54.7	45.5	41.2	34.7	44.6	
N of Valid	287	235	260	222	1004	
N of Miss	0	0	0	0	0	

Table 24: Think of where you live most of the time. Which of the following people live there with you? Stepbrother(s)

Response	6	8	10	12	Total
No	90.9	95.3	93.5	93.2	93.1
Yes	9.1	4.7	6.5	6.8	6.9
N of Valid	287	235	260	222	1004
N of Miss	0	0	0	0	0

Table 25: Think of where you live most of the time. Which of the following people live there with you? Sister(s)

Response	6	8	10	12	Total	
No	56.1	61.7	64.2	65.8	61.7	
Yes	43.9	38.3	35.8	34.2	38.3	
N of Valid	287	235	260	222	1004	
N of Miss	0	0	0	0	0	

Table 26: Think of where you live most of the time. Which of the following people live there with you? Stepsister(s)

Response	6	8	10	12	Total	
No	93.7	94.9	94.6	96.4	94.8	
Yes	6.3	5.1	5.4	3.6	5.2	
N of Valid	287	235	260	222	1004	
N of Miss	0	0	0	0	0	

Table 27: Think of where you live most of the time. Which of the following people live there with you? Other Children

Response	6	8	10	12	Total
No	95.8	94.9	96.2	93.7	95.2
Yes	4.2	5.1	3.8	6.3	4.8
N of Valid	287	235	260	222	1004
N of Miss	0	0	0	0	0

Table 28: In my school, students have lots of chances to help decide things like class activities and rules.

Response	6	8	10	12	Total	
NO! 15	5.6	14.6	15.1	11.8	14.4	
no 37	.9	38.1	35.7	36.2	37.0	
yes 39	0.0	41.2	40.3	44.8	41.1	
YES! 7	' .4	6.2	8.9	7.2	7.5	
N of Valid 28	82	226	258	221	987	
N of Miss	5	9	2	1	17	

Table 29: Teachers ask me to work on special classroom projects.

Response	6	8	10	12	Total	
NO!	9.3	8.8	10.5	5.4	8.6	
no	41.6	38.2	36.2	38.5	38.7	
yes	41.6	46.9	47.9	49.8	46.3	
YES!	7.5	6.1	5.4	6.3	6.4	
N of Valid	281	228	257	221	987	
N of Miss	6	7	3	1	17	

Table 30: My teacher(s) notices when I am doing a good job and lets me know about it.

Response	6	8	10	12	Total
NO!	3.9	5.7	5.5	4.5	4.9
no	10.9	15.4	24.2	13.2	15.9
yes	52.5	59.2	54.7	65.9	57.6
YES!	32.7	19.7	15.6	16.4	21.7
N of Valid	284	228	256	220	988
N of Miss	3	7	4	2	16

Table 31: There are lots of chances for students in my school to get involved in sports, clubs, and other school activities outside of class.

Response	6	8	10	12	Total
NO!	2.1	4.4	1.2	0.5	2.0
no	8.1	5.8	5.5	2.3	5.6
yes	33.2	39.1	38.7	50.7	39.9
YES!	56.5	50.7	54.7	46.6	52.5
N of Valid	283	225	256	221	9
N of Miss	4	10	4	1	

Table 32: There are lots of chances for students in my school to talk with a teacher one-on-one.

Response	6	8	10	12	Total	
NO!	2.9	5.8	4.3	2.3	3.8	
no	13.9	17.5	22.6	18.2	18.0	
yes	47.1	56.5	47.9	52.7	50.7	
YES!	36.1	20.2	25.3	26.8	27.6	
N of Valid	280	223	257	220	980	
N of Miss	7	12	3	2	24	

Table 33: I feel safe at my school.

Response	6	8	10	12	Total	
NO!	6.7	7.7	4.3	6.3	6.2	
no	8.1	11.4	18.2	10.9	12.1	
yes	42.5	48.2	51.2	59.7	49.9	
YES!	42.8	32.7	26.4	23.1	31.8	
N of Valid	285	220	258	221	984	
N of Miss	2	15	2	1	20	

Table 34: The school lets my parents know when I have done something well.

Response	5 8	10	12	Total
NO! 11.3	15.6	17.6	16.4	15.1
no 29.8	38.8	50.0	46.8	40.9
yes 39.0	32.6	26.2	31.4	32.5
YES! 19.9	12.9	6.2	5.5	11.5
N of Valid 282	224	256	220	982
N of Miss	11	4	2	22

Table 35: My teachers praise me when I work hard in school.

Response	6	8	10	12	Total	
NO!	11.5	12.6	13.4	10.9	12.1	
no	29.1	37.7	43.7	32.6	35.7	
yes	45.3	39.9	34.3	46.2	41.4	
YES!	14.0	9.9	8.7	10.4	10.9	
N of Valid	278	223	254	221	976	
N of Miss	9	12	6	1	28	

Table 36: Are your school grades better than the grades of most students in your class?

Response	6	8	10	12	Total
NO!	8.6	6.3	4.3	4.6	6.1
no	24.8	31.1	24.7	14.6	23.9
yes	47.1	46.8	52.2	54.3	50.0
YES!	19.4	15.8	18.8	26.5	20.0
N of Valid	278	222	255	219	974
N of Miss	9	13	5	3	30

Table 37: I have lots of chances to be part of class discussions or activities.

Response	6	8	10	12	Total	
NO!	4.6	5.0	2.3	2.3	3.6	
no	13.4	10.9	11.3	11.4	11.8	
yes	45.2	58.6	61.9	64.5	56.9	
YES!	36.7	25.5	24.5	21.8	27.7	
N of Valid	283	220	257	220	980	
N of Miss	4	15	3	2	24	

Table 38: Now thinking back over the past year in school, how often did you: enjoy being in school?

Response	6	8	10	12	Total	
Never	6.7	11.6	10.4	6.0	8.6	
Seldom	7.1	14.3	15.4	13.8	12.4	
Sometimes	36.4	42.0	36.2	46.3	39.8	
Often	31.1	21.4	24.6	26.1	26.1	
Almost always	18.7	10.7	13.5	7.8	13.1	
N of Valid	283	224	260	218	985	
N of Miss	4	11	0	4	19	

Table 39: Now thinking back over the past year in school, how often did you: hate being in school?

Response	6	8	10	12	Total	
Never	17.6	7.2	5.8	4.1	9.1	
Seldom	28.3	23.9	22.7	26.0	25.3	
Sometimes	36.6	39.6	35.8	40.6	38.0	
Often	7.9	14.0	22.3	20.5	15.9	
Almost always	9.7	15.3	13.5	8.7	11.7	
N of Valid	279	222	260	219	980	
N of Miss	8	13	0	3	24	

Table 40: Now thinking back over the past year in school, how often did you: try to do your best work in school?

Response	6	8	10	12	Total	
Never	0.0	1.4	1.2	0.9	0.8	
Seldom	1.1	2.3	1.9	1.4	1.6	
Sometimes	3.6	9.2	15.8	17.1	11.1	
Often	18.6	31.7	32.8	44.7	31.1	
Almost always	76.7	55.5	48.3	35.9	55.3	
N of Valid	279	218	259	217	973	 ·
N of Miss	8	17	1	5	31	

Table 41: How often do you feel that the school work you are assigned is meaningful and important?

Response	6	8	10	12	Total	
Never	4.0	7.1	7.7	7.3	6.4	
Seldom	7.9	9.4	25.9	19.7	15.6	
Sometimes	19.4	34.8	32.0	39.4	30.7	
Often	36.7	30.4	25.5	25.7	29.8	
Almost always	32.0	18.3	8.9	7.8	17.4	
N of Valid	278	224	259	218	979	
N of Miss	9	11	1	4	25	

Table 42: Putting them all together, what were your grades like last year?

Response	6	8	10	12	Total	
Mostly F's	0.0	0.0	0.8	0.9	0.4	
Mostly D's	2.6	4.1	3.5	1.8	3.0	
Mostly C's	9.9	17.9	17.6	12.9	14.4	
Mostly B's	42.3	42.7	45.1	37.8	42.1	
Mostly A's	45.2	35.3	32.9	46.5	40.0	
N of Valid	272	218	255	217	962	
N of Miss	15	17	5	5	42	

Table 43: How important do you think the things you are learning in school are going to be for your later life?

Response	6	8	10	12	Total	
Very important	54.1	31.8	17.8	13.8	30.5	
Quite important	24.7	27.4	25.6	27.1	26.1	
Fairly important	14.1	24.2	32.2	30.3	24.7	
Slightly important	5.7	13.0	19.4	24.8	15.2	
Not at all important	1.4	3.6	5.0	4.1	3.5	
N of Valid	283	223	258	218	982	
N of Miss	4	12	2	4	22	

Table 44: How interesting are most of your courses to you?

Response	6	8	10	12	Total	
Very interesting and stimulating	16.0	8.0	8.5	6.8	10.2	
Quite interesting	40.6	26.8	26.4	20.5	29.2	
Fairly interesting	31.0	43.3	43.0	51.1	41.4	
Slightly dull	6.4	15.2	14.3	12.8	11.9	
Very dull	6.0	6.7	7.8	8.7	7.2	
N of Valid	281	224	258	219	982	
N of Miss	6	11	2	3	22	

Table 45: During the LAST FOUR WEEKS how many whole days of school have you missed because you skipped or 'cut'?

Response	6	8	10	12	Total
None	73.4	75.6	67.3	63.3	70.1
1	11.0	8.0	18.3	15.6	13.2
2	7.1	8.0	7.0	9.2	7.7
3	4.3	4.9	3.1	5.0	4.3
04/05/13	3.2	2.7	3.1	4.6	3.4
06/10/13	1.1	0.9	8.0	2.3	1
11 or more	0.0	0.0	0.4	0.0	
N of Valid	282	225	257	218	
N of Miss	5	10	3	4	

Table 46: What are the chances you would be seen as cool if you: smoked cigarettes?

Response	6	8	10	12	Total	
No or very little chance	91.6	77.7	60.1	58.2	72.6	
Little chance	5.5	11.2	18.6	20.9	13.7	
Some chance	1.5	5.4	10.5	9.5	6.6	
Pretty good chance	1.1	1.8	6.6	5.0	3.6	
Very good chance	0.4	4.0	4.3	6.4	3.6	
N of Valid	275	224	258	220	977	
N of Miss	12	11	2	2	27	

Table 47: What are the chances you would be seen as cool if you: worked hard at school?

Response	6	8	10	12	Total	
No or very little chance	5.1	10.3	14.4	13.7	10.7	
Little chance	5.8	9.0	15.6	21.0	12.5	
Some chance	13.7	26.9	28.0	28.3	23.8	
Pretty good chance	24.9	31.8	25.3	22.4	26.0	
Very good chance	50.5	22.0	16.7	14.6	27.0	
N of Valid	277	223	257	219	976	
N of Miss	10	12	3	3	28	

Table 48: What are the chances you would be seen as cool if you: began drinking alcoholic beverages regularly, that is, at least once or twice a month?

Response	6	8	10	12	Total			
No or very little chance	89.9	70.6	39.1	34.1	59.5			
Little chance	6.1	14.0	19.0	16.8	13.7			
Some chance	1.1	7.2	14.0	17.7	9.6			
Pretty good chance	1.1	5.0	17.1	17.7	9.9			
Very good chance	1.8	3.2	10.9	13.6	7.2			
N of Valid	277	221	258	220	976			
N of Miss	10	14	2	2	28			

Table 49: What are the chances you would be seen as cool if you: defended someone who was being verbally abused at school?

Response	6	8	10	12	Total	
No or very little chance	15.4	12.6	12.8	11.5	13.2	
Little chance	9.0	9.9	14.0	16.1	12.1	
Some chance	12.5	20.7	25.3	28.4	21.3	
Pretty good chance	20.8	22.5	24.9	29.8	24.3	
Very good chance	42.3	34.2	23.0	14.2	29.1	
N of Valid	279	222	257	218	976	
N of Miss	8	13	3	4	28	

Table 50: What are the chances you would be seen as cool if you: smoked marijuana?

Response	6	8	10	12	Total	
No or very little chance	91.3	78.0	42.4	40.2	63.9	
Little chance	3.2	9.9	12.1	11.9	9.0	
Some chance	2.2	4.5	11.7	14.6	8.0	
Pretty good chance	1.1	1.8	11.3	15.5	7.2	
Very good chance	2.2	5.8	22.6	17.8	11.9	
N of Valid	277	223	257	219	976	
N of Miss	10	12	3	3	28	

Table 51: What are the chances you would be seen as cool if you: carried a handgun?

Response	6	8	10	12	Total
No or very little chance	83.8	76.8	69.8	68.5	75.1
Little chance	7.6	8.5	10.5	13.2	9.8
Some chance	2.2	4.9	10.5	9.6	6
Pretty good chance	2.5	3.1	5.0	2.7	
Very good chance	4.0	6.7	4.3	5.9	
N of Valid	277	224	258	219	
N of Miss	10	11	2	3	

Table 52: Think of your four best friends (the friends you feel closest to). In the past year (12 months), how many of your best friends have: participated in clubs, organizations or activities at school?

Response	6	8	10	12	Total
0	13.2	8.8	7.4	9.7	9.9
1	11.1	9.7	10.2	10.6	10.4
2	14.6	16.1	17.6	14.7	15.8
3	16.1	11.1	18.4	11.1	14.4
4	45.0	54.4	46.5	53.9	49.5
N of Valid	280	217	256	217	970
N of Miss	7	18	4	5	34

Table 53: Think of your four best friends (the friends you feel closest to). In the past year (12 months), how many of your best friends have: smoked cigarettes?

Response	6	8	10	12	Total	
0	90.3	79.4	58.8	57.1	72.1	
1	5.4	9.6	18.0	17.1	12.3	
2	2.5	6.0	11.0	13.4	8.0	
3	0.4	3.2	5.5	3.7	3.1	
4	1.4	1.8	6.7	8.8	4.5	
N of Valid	278	218	255	217	968	
N of Miss	9	17	5	5	36	

Table 54: Think of your four best friends (the friends you feel closest to). In the past year (12 months), how many of your best friends have: tried beer, wine or hard liquor (for example, vodka, whiskey, or gin) when their parents didn't know about it?

Response	6	8	10	12	Total			
0	83.2	71.4	33.1	29.6	55.4			
1	10.0	9.2	16.0	15.7	12.7			
2	2.9	6.9	17.1	20.4	11.4			
3	0.7	3.2	12.5	10.6	6.6			
4	3.2	9.2	21.4	23.6	13.9			
N of Valid	280	217	257	216	970			
N of Miss	7	18	3	6	34			

Table 55: Think of your four best friends (the friends you feel closest to). In the past year (12 months), how many of your best friends have: made a commitment to stay drug-free?

Response	8	10	12	Total
0 10.3	22.9	27.8	42.7	24.9
1 6.5	7.8	17.3	16.4	11.9
2 6.3	10.1	11.0	11.3	9.5
3 7.3	10.1	7.8	7.5	8.1
4 69.9	49.1	36.1	22.1	45.6
N of Valid 276	218	255	213	962
N of Miss	17	5	9	42

Table 56: Think of your four best friends (the friends you feel closest to). In the past year (12 months), how many of your best friends have: used marijuana?

Response	6	8	10	12	Total		
0	94.6	81.2	48.2	45.3	68.4		
1	2.1	9.6	13.6	20.1	10.8		
2	1.8	3.7	13.2	12.1	7.5		
3	0.7	1.4	11.7	7.0	5.2		
4	0.7	4.1	13.2	15.4	8.0		
N of Valid	280	218	257	214	969		
N of Miss	7	17	3	8	35		

Table 57: Think of your four best friends (the friends you feel closest to). In the past year (12 months), how many of your best friends have: used prescription drugs or non-prescription drugs for the purposes of getting high?

Response	6	8	10	12	Total
0	96.8	90.4	66.8	70.0	81.5
1	1.8	3.7	14.1	12.7	7.9
2	0.7	2.3	9.0	8.5	5.
3	0.4	1.4	3.9	3.3	
4	0.4	2.3	6.2	5.6	
N of Valid	280	218	256	213	
N of Miss	7	17	4	9	

Table 58: Think of your four best friends (the friends you feel closest to). In the past year (12 months), how many of your best friends have: used synthetic marijuana (K2, spice) or bath salts?

Response	6	8	10	12	Total
0	97.5	92.7	81.2	85.5	89.4
1	1.1	3.2	12.1	5.6	5.5
2	0.7	0.9	3.1	3.3	2
3	0.4	0.9	1.6	1.4	
4	0.4	2.3	2.0	4.2	
N of Valid	277	218	256	214	
N of Miss	10	17	4	8	

Table 59: Think of your four best friends (the friends you feel closest to). In the past year (12 months), how many of your best friends have: used LSD, cocaine, amphetamines, or other illegal drugs?

Response	6	8	10	12	Total
0	96.7	90.8	85.6	88.3	90.6
1	1.4	4.1	9.7	6.1	5.3
2	0.4	2.3	1.9	2.3	1.7
3	1.1	1.8	8.0	0.9	1.3
4	0.4	0.9	1.9	2.3	
N of Valid	276	217	257	214	
N of Miss	11	18	3	8	

Table 60: Think of your four best friends (the friends you feel closest to). In the past year (12 months), how many of your best friends have: tried to do well in school?

Response	6	8	10	12	Total
0	2.5	6.8	3.1	7.5	4.8
1	3.2	4.6	6.2	6.5	5.1
2	3.2	8.7	8.6	18.2	9.2
3	10.8	18.3	23.7	22.0	18.4
4	80.2	61.6	58.4	45.8	62.6
N of Valid	278	219	257	214	968
N of Miss	9	16	3	8	36

Table 61: Think of your four best friends (the friends you feel closest to). In the past year (12 months), how many of your best friends have: been suspended from school?

Response	6	8	10	12	Total
0	68.8	68.3	70.4	74.9	70.5
1	20.4	14.2	16.0	12.6	16.1
2	6.1	8.3	7.8	7.0	7.2
3	1.1	3.2	4.3	0.9	2.4
4	3.6	6.0	1.6	4.7	3.8
N of Valid	279	218	257	215	969
N of Miss	8	17	3	7	35

Table 62: Think of your four best friends (the friends you feel closest to). In the past year (12 months), how many of your best friends have: liked school?

Response	6	8	10	12	Total	
0	15.1	26.9	32.0	31.3	25.9	
1	11.5	11.4	13.7	11.2	12.0	
2	24.1	25.1	23.0	27.1	24.7	
3	16.9	17.8	16.8	15.9	16.9	
4	32.4	18.7	14.5	14.5	20.6	
N of Valid	278	219	256	214	967	
N of Miss	9	16	4	8	37	

Table 63: Think of your four best friends (the friends you feel closest to). In the past year (12 months), how many of your best friends have: carried a handgun?

Response	6	8	10	12	Total
0	94.0	91.2	89.8	88.7	91.1
1	3.5	5.5	5.1	5.2	4.8
2	1.1	1.4	8.0	2.8	1
3	0.0	0.5	1.2	0.9	
4	1.4	1.4	3.1	2.3	
N of Valid	282	217	255	213	
N of Miss	5	18	5	9	

Table 64: Think of your four best friends (the friends you feel closest to). In the past year (12 months), how many of your best friends have: sold illegal drugs?

Response	6	8	10	12	Total
0	98.6	92.2	71.4	81.2	86.1
1	1.4	3.2	17.3	7.5	7
2	0.0	2.8	5.9	6.6	
3	0.0	0.0	2.0	1.9	
4	0.0	1.8	3.5	2.8	
N of Valid	278	217	255	213	
N of Miss	9	18	5	9	

Table 65: Think of your four best friends (the friends you feel closest to). In the past year (12 months), how many of your best friends have: regularly attended religious services?

Response	6	8	10	12	Total	
0	22.8	18.0	14.5	15.1	17.8	
1	9.7	9.7	16.9	13.7	12.5	
2	12.0	18.9	22.0	26.4	19.5	
3	15.7	20.3	19.2	13.7	17.2	
4	39.7	33.2	27.5	31.1	33.0	
N of Valid	267	217	255	212	951	
N of Miss	20	18	5	10	53	

Table 66: Think of your four best friends (the friends you feel closest to). In the past year (12 months), how many of your best friends have: stolen or tried to steal a motor vehicle such as a car or motorcycle?

Response	6	8	10	12	Total
0	96.8	94.1	91.8	95.8	94.6
1	1.8	1.8	3.5	2.8	
2	0.7	0.9	1.6	0.9	
3	0.4	1.4	2.0	0.0	
4	0.4	1.8	1.2	0.5	
N of Valid	281	220	256	214	
N of Miss	6	15	4	8	

Table 67: Think of your four best friends (the friends you feel closest to). In the past year (12 months), how many of your best friends have: been arrested?

Response	6	8	10	12	Total
0	93.5	88.1	79.4	81.2	85.8
1	3.6	5.0	13.2	10.3	
2	1.8	2.7	5.1	4.7	
3	0.4	1.4	0.0	0.9	
4	0.7	2.7	2.3	2.8	
N of Valid	278	219	257	213	
N of Miss	9	16	3	9	

Table 68: Think of your four best friends (the friends you feel closest to). In the past year (12 months), how many of your best friends have: dropped out of school?

Response 6	8	10	12	Total
0 96.1	92.2	87.9	88.3	91.3
1 2.9	4.1	8.2	8.0	5.7
2 0.7	2.3	2.3	2.8	2.0
3 0.4	0.5	1.2	0.0	0.5
4 0.0	0.9	0.4	0.9	0.5
N of Valid 280	218	257	213	968
N of Miss 7	17	3	9	36

Table 69: Think of your four best friends (the friends you feel closest to). In the past year (12 months), how many of your best friends have: been members of a gang?

Response	6	8	10	12	Total
0	92.5	90.0	86.8	90.2	89.9
1	3.6	3.2	6.6	4.2	4.
2	0.0	0.9	3.1	1.9	
3	1.4	1.8	0.0	0.5	
4	2.5	4.1	3.5	3.3	
N of Valid	280	219	257	214	
N of Miss	7	16	3	8	

Table 70: How old were you when you first: smoked marijuana?

Response	6	8	10	12	Total
Never	98.6	94.6	66.3	62.8	81.2
10 or younger	0.7	1.8	3.5	1.4	1.8
11	0.7	1.4	2.3	1.4	1.4
12	0.0	0.9	3.5	2.3	1.6
13	0.0	1.4	7.8	5.1	3.5
14	0.0	0.0	8.1	6.0	3.5
15	0.0	0.0	7.0	7.9	3.6
16	0.0	0.0	1.6	7.0	2.0
17 or older	0.0	0.0	0.0	6.0	1.3
N of Valid	279	221	258	215	973
N of Miss	8	14	2	7	3:

Table 71: How old were you when you first: smoked a cigarette, even just a puff?

Response	6	8	10	12	Total
Never	89.6	78.7	58.8	57.5	71.9
10 or younger	8.2	10.0	14.4	8.9	10.4
11	1.1	2.7	4.7	5.6	3.
12	1.1	4.1	5.8	3.7	3
13	0.0	4.1	4.3	4.7	
14	0.0	0.0	5.8	2.3	
15	0.0	0.5	5.1	4.7	
16	0.0	0.0	1.2	8.9	
17 or older	0.0	0.0	0.0	3.7	
N of Valid	280	221	257	214	Ī
N of Miss	7	14	3	8	

Table 72: How old were you when you first: had more than a sip or two of beer, wine or hard liquor (for example, vodka, whiskey, or gin)?

Response	6	8	10	12	Total	
Never	81.8	74.9	41.5	30.7	58.2	
10 or younger	11.8	8.2	12.0	10.7	10.8	
11	4.6	4.6	7.8	2.3	4.9	
12	1.1	6.4	6.2	5.1	4.5	
13	0.4	4.1	9.3	6.0	4.8	
14	0.0	1.8	14.7	8.8	6.3	
15	0.0	0.0	7.0	10.2	4.1	
16	0.0	0.0	1.6	14.0	3.5	
17 or older	0.4	0.0	0.0	12.1	2.8	
N of Valid	280	219	258	215	972	
N of Miss	7	16	2	7	32	

Table 73: How old were you when you first: began drinking alcoholic beverages regularly, that is, at least once or twice a month?

Response	6	8	10	12	Total
Never	98.2	95.9	73.3	68.4	84.5
10 or younger	0.4	0.5	2.3	1.4	1.1
11	0.4	0.5	1.9	0.5	C
12	0.7	1.4	2.3	0.0	
13	0.0	1.8	3.9	1.4	
14	0.0	0.0	8.9	5.6	
15	0.0	0.0	6.2	4.7	
16	0.0	0.0	1.2	10.2	
17 or older	0.4	0.0	0.0	7.9	
N of Valid	281	220	258	215	
N of Miss	6	15	2	7	

Table 74: How old were you when you first: used Daztrex?

Response	6	8	10	12	Total	
Never	100.0	100.0	100.0	100.0	100.0	
10 or younger	0.0	0.0	0.0	0.0	0.0	
11	0.0	0.0	0.0	0.0	0.0	
12	0.0	0.0	0.0	0.0	0.0	
13	0.0	0.0	0.0	0.0	0.0	
14	0.0	0.0	0.0	0.0	0.0	
15	0.0	0.0	0.0	0.0	0.0	
16	0.0	0.0	0.0	0.0	0.0	
17 or older	0.0	0.0	0.0	0.0	0.0	
N of Valid	273	217	258	214	962	
N of Miss	14	18	2	8	42	

Table 75: How old were you when you first: got suspended from school?

Response	6	8	10	12	Total
Never	86.2	85.3	77.1	80.5	82.3
10 or younger	7.1	5.5	6.2	5.6	6.2
11	5.0	2.8	1.9	3.7	3.
12	1.8	4.1	4.3	1.4	
13	0.0	1.8	3.5	2.3	
14	0.0	0.5	5.0	0.9	
15	0.0	0.0	1.2	3.3	
16	0.0	0.0	8.0	1.9	ı
17 or older	0.0	0.0	0.0	0.5	ĺ
N of Valid	282	218	258	215	
N of Miss	5	17	2	7	

Table 76: How old were you when you first: got arrested?

Response	6	8	10	12	Total
Never	98.6	95.0	90.7	93.0	94.5
10 or younger	1.1	0.9	3.5	1.4	1.7
11	0.4	2.7	8.0	0.0	0
12	0.0	0.9	0.4	0.9	
13	0.0	0.0	8.0	0.5	
14	0.0	0.5	1.9	1.4	
15	0.0	0.0	1.2	0.9	
16	0.0	0.0	8.0	1.4	
17 or older	0.0	0.0	0.0	0.5	
N of Valid	280	221	257	215	
N of Miss	7	14	3	7	

Table 77: How old were you when you first: carried a handgun?

Response	6	8	10	12	Total
Never	92.5	91.3	92.6	93.0	92.4
10 or younger	3.6	3.7	3.5	1.9	3.2
11	1.8	1.4	0.4	0.5	1.0
12	1.8	1.4	0.4	0.5	1.
13	0.0	0.9	8.0	0.5	
14	0.0	0.9	1.6	0.5	
15	0.0	0.5	0.0	0.9	
16	0.0	0.0	8.0	1.4	
17 or older	0.4	0.0	0.0	0.9	
N of Valid	280	219	256	215	
N of Miss	7	16	4	7	

Table 78: How old were you when you first: attacked someone with the idea of seriously hurting them?

Response	6	8	10	12	Total
Never	93.2	87.3	82.2	78.3	85.7
10 or younger	3.9	3.2	5.8	3.3	4.1
11	1.8	2.3	2.3	0.9	1.
12	1.1	3.2	1.6	2.4	2
13	0.0	1.8	3.1	3.8	
14	0.0	2.3	2.3	3.8	
15	0.0	0.0	1.9	2.8	
16	0.0	0.0	8.0	3.3	
17 or older	0.0	0.0	0.0	1.4	
N of Valid	279	221	258	212	
N of Miss	8	14	2	10	

Table 79: How old were you when you first: belonged to a gang?

Response	6	8	10	12	Total
Never	96.4	97.7	94.6	94.9	95.9
10 or younger	1.8	1.4	1.6	0.9	1.4
11	1.8	0.0	0.4	0.0	0.6
12	0.0	0.5	0.4	0.0	0.2
13	0.0	0.0	1.2	1.9	0.7
14	0.0	0.5	1.6	0.5	0.6
15	0.0	0.0	0.4	0.0	0.1
16	0.0	0.0	0.0	0.5	0.1
17 or older	0.0	0.0	0.0	1.4	0.3
N of Valid	279	221	257	215	972
N of Miss	8	14	3	7	32

Table 80: How wrong do you think it is for someone your age to: take a handgun to school?

Response	6	8	10	12	Total
Very wrong	91.5	88.2	86.9	83.6	87.8
Wrong	7.4	7.2	9.7	11.3	8.8
A little bit wrong	0.7	3.2	3.5	3.3	2.6
Not wrong at all	0.4	1.4	0.0	1.9	0.8
N of Valid	282	221	259	213	975
N of Miss	5	14	1	9	29

Table 81: How wrong do you think it is for someone your age to: steal anything worth more than \$5?

Response	6	8	10	12	Total	
Very wrong	74.5	64.5	60.6	54.2	64.1	
Wrong	18.8	27.7	30.1	34.0	27.1	
A little bit wrong	6.4	5.9	7.3	10.8	7.5	
Not wrong at all	0.4	1.8	1.9	0.9	1.2	
N of Valid	282	220	259	212	973	
N of Miss	5	15	1	10	31	

Table 82: How wrong do you think it is for someone your age to: pick a fight with someone?

Response	6	8	10	12	Total	
Very wrong	66.8	44.5	31.4	33.3	45.0	
Wrong	23.6	32.3	38.0	33.8	31.6	
A little bit wrong	5.7	17.7	24.8	26.7	18.1	
Not wrong at all	3.9	5.5	5.8	6.2	5.3	
N of Valid	280	220	258	210	968	
N of Miss	7	15	2	12	36	

Table 83: How wrong do you think it is for someone your age to: attack someone with the idea of seriously hurting them?

Response	6	8	10	12	Total
Very wrong	86.9	69.4	62.4	59.6	70.5
Wrong	7.4	19.6	22.9	23.0	17.7
A little bit wrong	2.8	8.7	11.2	15.5	9.2
Not wrong at all	2.8	2.3	3.5	1.9	2.7
N of Valid	282	219	258	213	972
N of Miss	5	16	2	9	32

Table 84: How wrong do you think it is for someone your age to: stay away from school all day when their parents think they are at school?

Response	6	8	10	12	Total	
Very wrong	87.7	72.1	50.2	36.0	62.9	
Wrong	10.2	18.7	28.6	34.6	22.3	
A little bit wrong	1.4	6.8	16.6	22.4	11.3	
Not wrong at all	0.7	2.3	4.6	7.0	3.5	
N of Valid	284	219	259	214	976	
N of Miss	3	16	1	8	28	

Table 85: How wrong do you think it is for someone your age to: drink beer, wine or hard liquor (for example, vodka, whiskey, or gin) regularly?

Response	6	8	10	12	Total
Very wrong	88.7	72.4	40.5	32.2	59.8
Wrong	7.4	17.6	24.3	27.1	18.5
A little bit wrong	2.8	7.2	24.7	27.1	15.0
Not wrong at all	1.1	2.7	10.4	13.6	6.7
N of Valid	282	221	259	214	976
N of Miss	5	14	1	8	28

Table 86: How wrong do you think it is for someone your age to: smoke cigarettes?

Response	6	8	10	12	Total		
Very wrong	90.8	75.6	49.8	47.7	67.0		
Wrong	5.0	14.9	28.6	22.9	17.4		
A little bit wrong	3.2	6.8	12.7	17.3	9.6		
Not wrong at all	1.1	2.7	8.9	12.1	5.9		
N of Valid	282	221	259	214	976		
N of Miss	5	14	1	8	28		

Table 87: How wrong do you think it is for someone your age to: smoke marijuana?

Response	6	8	10	12	Total	
Very wrong	94.7	79.8	53.3	48.6	70.2	
Wrong	2.8	11.9	15.8	16.8	11.4	
A little bit wrong	0.7	4.1	16.2	13.1	8.3	
Not wrong at all	1.8	4.1	14.7	21.5	10.1	
N of Valid	282	218	259	214	973	
N of Miss	5	17	1	8	31	

Table 88: How wrong do you think it is for someone your age to: use prescription drugs or non-prescription drugs for the purpose of getting high?

Response	6	8	10	12	Total
Very wrong	96.5	86.8	71.8	67.1	81.3
Wrong	2.5	9.1	17.0	17.8	11.2
A little bit wrong	0.4	3.2	6.9	7.5	4.3
Not wrong at all	0.7	0.9	4.2	7.5	3.2
N of Valid	283	220	259	213	97
N of Miss	4	15	1	9	29

Table 89: How wrong do you think it is for someone your age to: use synthetic marijuana (K2, spice) or bath salts?

Response	6	8	10	12	Total
Very wrong	97.5	86.4	81.1	73.6	85.4
Wrong	1.4	10.0	12.0	14.6	9.1
A little bit wrong	0.4	2.3	3.9	7.1	3.2
Not wrong at all	0.7	1.4	3.1	4.7	2.4
N of Valid	280	220	259	212	971
N of Miss	7	15	1	10	33

Table 90: How wrong do you think it is for someone your age to: use LSD, cocaine, amphetamines or another illegal drug?

Response	6	8	10	12	Total
Very wrong	97.5	90.0	87.6	85.9	90.6
Wrong	1.4	7.7	7.7	6.6	5.7
A little bit wrong	0.7	0.5	2.3	3.8	1.7
Not wrong at all	0.4	1.8	2.3	3.8	2.0
N of Valid	281	220	259	213	97
N of Miss	6	15	1	9	3.

Table 91: At school during the past 12 months, did you receive help from the resource teacher, speech therapist or other special education teacher?

Response	6	8	10	12	Total	
No	77.8	89.1	87.6	94.0	86.5	
Yes	22.2	10.9	12.4	6.0	13.5	
N of Valid	257	201	241	200	899	
N of Miss	30	34	19	22	105	

Table 92: How many times in the past year (12 months) have you: been suspended from school?

Response	6	8	10	12	Total
Never	89.4	90.4	92.6	95.2	91.7
1 to 2 times	8.9	6.8	5.8	3.8	6.
3 to 5 times	0.7	2.3	1.6	1.0	
6 to 9 times	0.4	0.0	0.0	0.0	
10 to 19 times	0.4	0.0	0.0	0.0	
20 to 29 times	0.0	0.0	0.0	0.0	
30 to 39 times	0.4	0.0	0.0	0.0	
40+ times	0.0	0.5	0.0	0.0	
N of Valid	282	219	257	210	
N of Miss	5	16	3	12	

Table 93: How many times in the past year (12 months) have you: carried a handgun?

Response	6	8	10	12	Tota
Never	93.6	93.5	94.1	92.4	93
1 to 2 times	2.8	2.8	1.2	3.8	
3 to 5 times	1.1	0.0	1.6	1.9	
6 to 9 times	0.4	1.4	8.0	0.0	
10 to 19 times	1.1	0.9	0.4	1.4	
20 to 29 times	0.4	0.0	0.0	0.0	
30 to 39 times	0.0	0.5	0.0	0.0	
40+ times	0.7	0.9	2.0	0.5	
N of Valid	281	217	256	211	
N of Miss	6	18	4	11	

Table 94: How many times in the past year (12 months) have you: sold illegal drugs?

Response	6	8	10	12	Total
Never	99.3	97.7	92.1	90.9	95.2
1 to 2 times	0.7	1.4	2.4	3.3	1.9
3 to 5 times	0.0	0.0	1.6	2.4	C
6 to 9 times	0.0	0.0	0.4	0.0	
10 to 19 times	0.0	0.0	0.4	1.4	
20 to 29 times	0.0	0.9	1.2	0.0	
30 to 39 times	0.0	0.0	0.0	0.0	
40+ times	0.0	0.0	2.0	1.9	
N of Valid	280	217	254	209	
N of Miss	7	18	6	13	

Table 95: How many times in the past year (12 months) have you: stolen or tried to steal a motor vehicle such as a car or motorcycle?

Response	6	8	10	12	Total
Never	98.6	96.8	98.4	98.6	98.1
1 to 2 times	1.4	2.3	1.2	0.0	1.2
3 to 5 times	0.0	0.0	0.0	0.0	0.0
6 to 9 times	0.0	0.5	0.0	1.0	0.3
10 to 19 times	0.0	0.0	0.4	0.5	0.2
20 to 29 times	0.0	0.0	0.0	0.0	0.0
30 to 39 times	0.0	0.5	0.0	0.0	0.1
40+ times	0.0	0.0	0.0	0.0	0.0
N of Valid	281	218	257	209	965
N of Miss	6	17	3	13	39

Table 96: How many times in the past year (12 months) have you: participated in clubs, organizations or activities at school?

Response	6	8	10	12	Total	
Never	29.3	28.4	22.7	19.7	25.3	
1 to 2 times	25.7	18.8	13.3	14.4	18.4	
3 to 5 times	15.4	13.8	17.6	10.6	14.6	
6 to 9 times	11.4	7.8	5.5	7.2	8.1	
10 to 19 times	4.3	8.3	9.8	11.1	8.1	
20 to 29 times	3.6	3.7	5.1	4.3	4.2	
30 to 39 times	1.1	0.9	3.5	1.4	1.8	
40+ times	9.3	18.3	22.7	31.2	19.6	
N of Valid	280	218	256	208	962	
N of Miss	7	17	4	14	42	

Table 97: How many times in the past year (12 months) have you: been arrested?

Response	6	8	10	12	Total	
Never	99.3	95.0	94.6	94.7	96.1	
1 to 2 times	0.4	3.2	3.9	4.3	2.8	
3 to 5 times	0.4	1.4	0.8	0.0	0.6	
6 to 9 times	0.0	0.5	0.4	1.0	0.4	
10 to 19 times	0.0	0.0	0.0	0.0	0.0	
20 to 29 times	0.0	0.0	0.0	0.0	0.0	
30 to 39 times	0.0	0.0	0.0	0.0	0.0	
40+ times	0.0	0.0	0.4	0.0	0.1	
N of Valid	281	219	257	208	965	
N of Miss	6	16	3	14	39	

Table 98: How many times in the past year (12 months) have you: attacked someone with the idea of seriously hurting them?

Response	6	8	10	12	Total
Never	93.2	90.3	89.9	85.1	89.9
1 to 2 times	3.9	5.1	4.7	8.7	5.
3 to 5 times	1.4	1.4	3.9	4.3	
6 to 9 times	0.0	0.9	8.0	1.4	
10 to 19 times	1.1	1.4	0.0	0.5	
20 to 29 times	0.4	0.0	0.0	0.0	
30 to 39 times	0.0	0.0	0.0	0.0	
40+ times	0.0	0.9	0.8	0.0	
N of Valid	281	217	257	208	
N of Miss	6	18	3	14	

Table 99: How many times in the past year (12 months) have you: been drunk or high at school?

Response	6	8	10	12	Total	
Never	97.9	93.1	82.8	78.0	88.5	
1 to 2 times	1.4	5.0	9.0	6.2	5.3	
3 to 5 times	0.0	0.0	2.0	5.7	1.8	
6 to 9 times	0.4	0.5	8.0	1.9	0.8	
10 to 19 times	0.0	0.0	2.7	3.3	1.5	
20 to 29 times	0.4	0.5	8.0	1.4	0.7	
30 to 39 times	0.0	0.0	0.0	0.5	0.1	
40+ times	0.0	0.9	2.0	2.9	1.3	
N of Valid	281	218	256	209	964	
N of Miss	6	17	4	13	40	

Table 100: How many times in the past year (12 months) have you: taken a handgun to school?

Response	6	8	10	12	Total
Never	99.6	99.1	98.4	98.6	99.0
1 to 2 times	0.4	0.5	1.2	0.5	0.6
3 to 5 times	0.0	0.0	0.0	0.5	0.1
6 to 9 times	0.0	0.0	0.0	0.0	0.
10 to 19 times	0.0	0.0	0.0	0.5	0.
20 to 29 times	0.0	0.0	0.4	0.0	0
30 to 39 times	0.0	0.0	0.0	0.0	0.
40+ times	0.0	0.5	0.0	0.0	C
N of Valid	281	216	257	209	ç
N of Miss	6	19	3	13	

Table 101: Are you currently on probation, or assigned a probation officer with Juvenile Court?

Response	6	8	10	12	Total	
No	98.8	98.0	95.9	97.4	97.5	
Yes	1.2	2.0	4.1	2.6	2.5	
N of Valid	253	200	241	196	890	
N of Miss	34	35	19	26	114	

Table 102: Have you ever belonged to a gang?

Response	6	8	10	12	Total
No	94.7	93.2	93.4	91.8	93.4
No, but would like to	1.1	1.4	1.2	3.4	1.6
Yes, in the past	2.1	2.7	2.7	1.9	2.4
Yes, belong now	2.1	2.3	2.7	2.9	2.5
Yes, but would like to get out	0.0	0.5	0.0	0.0	0.1
N of Valid	285	220	257	208	970
N of Miss	2	15	3	14	34

Table 103: If you have ever belonged to a gang, did that gang have a name?

Response	6	8	10	12	Total
No	8.0	11.1	9.6	11.2	9.8
Yes	4.5	4.6	5.2	5.3	4.9
I have never belonged to a gang	87.4	84.3	85.2	83.5	85.3
N of Valid	286	216	250	206	958
N of Miss	1	19	10	16	46

Table 104: You are at a party at someone's house, and one of your friends offers you a drink containing alcohol. What would you say or do?

Response	6	8	10	12	Total
Drink it	3.2	16.8	39.2	41.7	24.0
Tell your friend, 'No thanks, I don't drink'	45.3	39.1	26.3	27.7	35.1
and suggest that you and your friend go					
and do something else					
Just say, 'No thanks' and walk away	32.3	30.9	27.1	25.2	29.1
Make up a good excuse, tell your friend	19.3	13.2	7.5	5.3	11.8
you had something else to do, and leave					
N of Valid	285	220	255	206	966
N of Miss	2	15	5	16	38

Table 105: How often do you attend religious services or activities?

Response	6	8	10	12	Total	
Never	20.9	12.9	11.0	13.2	14.8	
Rarely	19.8	20.3	24.0	25.4	22.2	
1-2 Times a Month	13.3	15.2	14.2	17.6	14.9	
About Once a Week or More	46.0	51.6	50.8	43.9	48.1	
N of Valid	278	217	254	205	954	
N of Miss	9	18	6	17	50	

Table 106: I think sometimes it's okay to cheat at school.

Response	6	8	10	12	Total
NO!	75.4	42.9	24.5	24.3	43.6
no	19.4	39.7	40.5	36.4	33.2
yes	4.2	14.6	29.2	33.0	19.4
YES!	1.1	2.7	5.8	6.3	3.8
N of Valid	284	219	257	206	966
N of Miss	3	16	3	16	38

Table 107: It is important to think before you act.

Response	6	8	10	12	Total	
NO!	2.5	6.0	1.6	1.9	2.9	
no	3.5	5.0	2.3	1.0	3.0	
yes	23.9	35.3	37.9	34.8	32.5	
YES!	70.1	53.7	58.2	62.3	61.6	
N of Valid	284	218	256	207	965	
N of Miss	3	17	4	15	39	

Table 108: Sometimes I think that life is not worth it.

Response	6	8	10	12	Total	
NO!	68.5	55.7	48.0	44.4	55.0	
no	18.3	19.2	24.0	26.6	21.8	
yes	10.8	17.8	22.8	20.8	17.7	
YES!	2.5	7.3	5.1	8.2	5.5	
N of Valid	279	219	254	207	959	
N of Miss	8	16	6	15	45	

Table 109: At times I think I am no good at all.

Response	6	8	10	12	Total	
NO!	39.7	40.7	31.4	34.3	36.6	
no	25.9	22.2	26.7	28.0	25.7	
yes	27.0	26.9	32.5	29.0	28.9	
YES!	7.4	10.2	9.4	8.7	8.9	
N of Valid	282	216	255	207	960	
N of Miss	5	19	5	15	44	

Table 110: All in all, I am inclined to think that I am a failure.

Response	6	8	10	12	Total
NO! 5	9.9	56.9	48.8	47.1	53.5
no 2	26.5	26.6	29.7	35.9	29.4
yes 1	L0.4	11.9	14.8	12.6	12.4
YES!	3.2	4.6	6.6	4.4	4.7
N of Valid	279	218	256	206	959
N of Miss	8	17	4	16	45

Table 111: In the past year, have you felt depressed or sad MOST days, even if you felt okay sometimes?

Response	6	8	10	12	Total	
NO!	30.8	41.3	32.9	36.1	34.9	
no	24.4	20.6	23.1	24.4	23.2	
yes	28.0	25.7	25.1	28.3	26.8	
YES!	16.8	12.4	18.8	11.2	15.2	
N of Valid	279	218	255	205	957	
N of Miss	8	17	5	17	47	

Table 112: It is all right to beat up people if they start the fight.

Response	6	8	10	12	Total	
NO!	56.7	31.3	22.7	19.9	34.1	
no	18.4	27.6	24.7	20.4	22.6	
yes	11.3	24.0	24.3	30.6	21.8	
YES!	13.5	17.1	28.2	29.1	21.6	
N of Valid	282	217	255	206	960	
N of Miss	5	18	5	16	44	

Table 113: I think it is okay to take something without asking if you can get away with it.

Response	6	8	10	12	Total	
NO!	84.1	69.3	59.8	53.7	67.8	
no	12.7	25.2	33.2	36.9	26.1	
yes	2.5	4.6	5.1	7.4	4.7	
YES!	0.7	0.9	2.0	2.0	1.4	
N of Valid	283	218	256	203	960	
N of Miss	4	17	4	19	44	

Table 114: Where do you get the most information about living a drug and alcohol free life? Parents/guardians

Response	6	8	10	12	Total	
All the time	50.0	44.2	42.5	30.7	42.5	
Most	26.3	30.0	27.0	30.7	28.3	
Some	13.1	15.7	19.0	21.8	17.1	
Very little	10.6	10.1	11.5	16.8	12.1	
N of Valid	274	217	252	202	945	
N of Miss	13	18	8	20	59	

Table 115: Where do you get the most information about living a drug and alcohol free life? Friends

Response	6	8	10	12	Total	
All the time	20.6	20.0	10.5	7.1	14.9	
Most	21.7	16.7	15.3	14.1	17.2	
Some	27.0	25.1	29.8	29.8	27.9	
Very little	30.7	38.1	44.4	49.0	40.0	
N of Valid	267	215	248	198	928	
N of Miss	20	20	12	24	76	

Table 116: Where do you get the most information about living a drug and alcohol free life? Family members

Response	6	8	10	12	Total	
All the time	38.6	36.3	30.5	21.2	32.2	
Most	30.1	28.8	26.1	22.2	27.1	
Some	19.1	20.5	26.1	32.3	24.1	
Very little	12.1	14.4	17.3	24.2	16.6	
N of Valid	272	215	249	198	934	
N of Miss	15	20	11	24	70	

Table 117: Where do you get the most information about living a drug and alcohol free life? School

Response	6	8	10	12	Total	
All the time	53.8	48.4	36.1	30.0	42.8	
Most	24.9	28.4	28.9	32.0	28.3	
Some	11.7	14.0	20.5	21.7	16.7	
Very little	9.5	9.3	14.5	16.3	12.2	
N of Valid	273	215	249	203	940	
N of Miss	14	20	11	19	64	

Table 118: Where do you get the most information about living a drug and alcohol free life? Internet

Response	6	8	10	12	Total	
All the time	12.8	14.9	7.7	6.1	10.5	
Most	10.5	6.5	7.7	8.6	8.4	
Some	17.3	23.3	21.5	27.9	22.1	
Very little	59.4	55.3	63.2	57.4	59.0	
N of Valid	266	215	247	197	925	
N of Miss	21	20	13	25	79	

Table 119: Where do you get the most information about living a drug and alcohol free life? TV

Response	6	8	10	12	Total	
All the time	15.2	17.2	10.1	8.6	12.9	
Most	17.8	10.2	8.9	11.6	12.4	
Some	26.3	24.7	27.9	28.8	26.9	
Very little	40.7	47.9	53.0	51.0	47.8	
N of Valid	270	215	247	198	930	
N of Miss	17	20	13	24	74	

Table 120: Where do you get the most information about living a drug and alcohol free life? Social media

Response	6	8	10	12	Total	
All the time	14.8	12.7	8.9	7.6	11.2	
Most	8.4	9.4	6.9	7.1	7.9	
Some	19.8	21.1	27.9	27.9	24.0	
Very little	57.0	56.8	56.3	57.4	56.8	
N of Valid	263	213	247	197	920	
N of Miss	24	22	13	25	84	

Table 121: How much do you think people risk harming themselves (physically or in other ways) if they: smoked one or more packs of cigarettes per day?

Response	6	8	10	12	Total
No risk	13.2	9.7	5.9	6.8	9.1
Slight risk	6.0	8.3	5.9	3.9	6.1
Moderate risk	15.3	18.9	26.0	21.0	20.2
Great risk	65.5	63.1	62.2	68.3	64.7
N of Valid	281	217	254	205	957
N of Miss	6	18	6	17	47

Table 122: How much do you think people risk harming themselves (physically or in other ways) if they: try marijuana once or twice?

Response	6	8	10	12	Total	
No risk	17.4	21.2	34.6	37.3	27.0	
Slight risk	12.4	21.2	28.7	28.9	22.2	
Moderate risk	30.1	26.7	13.8	13.4	21.5	
Great risk	40.1	30.9	22.8	20.4	29.2	
N of Valid	282	217	254	201	954	
N of Miss	5	18	6	21	50	

Table 123: How much do you think people risk harming themselves (physically or in other ways) if they: smoke marijuana once or twice a week?

Response	6	8	10	12	Total	
No risk	15.7	17.9	23.8	24.4	20.2	
Slight risk	6.4	11.8	20.2	24.4	15.1	
Moderate risk	17.1	16.5	21.8	22.4	19.3	
Great risk	60.7	53.8	34.3	28.9	45.4	
N of Valid	280	212	248	201	941	
N of Miss	7	23	12	21	63	

Table 124: How much do you think people risk harming themselves (physically or in other ways) if they: take one or two drinks of an alcoholic beverage (beer, wine, liquor) nearly every day?

Response	6	8	10	12	Total	
No risk	17.4	14.3	11.5	13.4	14.3	
Slight risk	13.8	18.9	26.9	28.2	21.5	
Moderate risk	19.9	24.0	33.2	29.7	26.4	
Great risk	48.9	42.9	28.5	28.7	37.8	
N of Valid	282	217	253	202	954	
N of Miss	5	18	7	20	50	

Table 125: How much do you think people risk harming themselves (physically or in other ways) if they: have five or more drinks of an alcoholic beverage once or twice each weekend?

Response	6	8	10	12	Total	
No risk	15.6	12.4	7.9	12.9	12.3	
Slight risk	7.8	15.2	18.2	17.3	14.3	
Moderate risk	20.2	20.3	26.9	28.7	23.8	
Great risk	56.4	52.1	47.0	41.1	49.7	
N of Valid	282	217	253	202	954	
N of Miss	5	18	7	20	50	

Table 126: How much do you think people risk harming themselves (physically or in other ways) if they: use prescription drugs that are not prescribed to them?

Response	6	8	10	12	Total
No risk	13.9	10.2	4.0	6.4	8.8
Slight risk	3.2	3.7	8.4	9.4	6.0
Moderate risk	8.6	18.1	19.1	23.2	16.6
Great risk	74.3	68.1	68.5	61.1	68.5
N of Valid	280	216	251	203	950
N of Miss	7	19	9	19	54

Table 127: How much do you think people risk harming themselves (physically or in other ways) if they: use non-prescription drugs to get high?

Response	6	8	10	12	Total		
No risk	14.5	10.7	3.6	8.4	9.5		
Slight risk	2.8	1.9	9.6	7.4	5.4		
Moderate risk	10.2	14.0	15.9	19.8	14.6		
Great risk	72.4	73.4	70.9	64.4	70.5		
N of Valid	283	214	251	202	950		
N of Miss	4	21	9	20	54		

Table 128: Have you ever used smokeless tobacco (chew, snuff, plug, dipping tobacco, or chewing tobacco)?

Response	6	8	10	12	Total
Never	93.2	81.7	74.4	72.3	81.2
Once or Twice	6.0	8.7	14.6	11.4	10.1
Once in a while but not regularly	0.4	2.8	3.9	3.5	2.5
Regularly in the past	0.4	0.9	2.8	3.0	1.7
Regularly now	0.0	6.0	4.3	9.9	4.6
N of Valid	281	218	254	202	955
N of Miss	6	17	6	20	49

Table 129: How often have you taken smokeless tobacco during the past 30 days?

Response	6	8	10	12	Total
Not at all	98.9	91.3	92.1	85.0	92.4
Once or twice	1.1	3.7	2.8	6.0	3.1
Once or twice per week	0.0	1.4	0.4	0.5	0.5
Three to five times per week	0.0	1.4	8.0	0.0	0.5
About once a day	0.0	0.5	0.0	1.5	0.4
More than once a day	0.0	1.8	3.9	7.0	2.9
N of Valid	281	218	254	200	953
N of Miss	6	17	6	22	51

Table 130: Have you ever smoked cigarettes?

Response	6	8	10	12	Total	
Never	89.7	80.6	61.8	61.2	74.2	
Once or Twice	7.8	13.9	20.1	21.4	15.3	
Once in a while but not regularly	1.1	1.9	8.7	7.5	4.6	
Regularly in the past	1.4	1.9	4.3	5.0	3.0	
Regularly now	0.0	1.9	5.1	5.0	2.8	
N of Valid	282	216	254	201	953	
N of Miss	5	19	6	21	51	

Table 131: How frequently have you smoked cigarettes during the past 30 days?

Response	6	8	10	12	Total
Not at all	98.6	95.4	89.4	87.0	93.0
Less than one cigarette per day	1.4	2.3	4.7	7.5	3.8
One to five cigarettes per day	0.0	1.4	3.9	3.5	2.1
About one-half pack per day	0.0	0.5	1.2	1.0	0.6
About one pack per day	0.0	0.0	0.0	1.0	0.2
About one and one-half packs per day	0.0	0.5	0.4	0.0	0.2
Two packs or more per day	0.0	0.0	0.4	0.0	0.1
N of Valid	283	217	254	200	954
N of Miss	4	18	6	22	50

Table 132: Which statement best describes rules about smoking inside your home?

Response	6	8	10	12	Total
Smoking is not allowed anywhere inside	67.9	69.2	67.3	66.7	67.8
your home					
Smoking is allowed in some places and at	9.6	6.1	7.5	6.0	7.5
some times					
Smoking is allowed anywhere inside the	3.2	3.7	5.1	8.0	4.8
home					
There are no rules about smoking inside	4.3	6.1	11.4	10.0	
the home					
I don't know	15.0	15.0	8.7	9.5	
N of Valid	280	214	254	201	
N of Miss	7	21	6	21	

Table 133: Which statement best describes rules about smoking in your family cars?

Response	6	8	10	12	Total
Smoking is never allowed in any car	66.2	56.1	56.7	55.5	59.1
Smoking is allowed sometimes or in some	12.8	14.0	11.0	17.0	13.5
cars					
Smoking is allowed in any car anytime	2.8	5.6	7.9	8.5	6.0
There are no rules about smoking in the	7.1	9.3	13.4	10.0	9.9
car					
We do not have a family car	0.7	0.5	1.2	2.0	1.1
I don't know	10.3	14.5	9.8	7.0	10.4
N of Valid	281	214	254	200	949
N of Miss	6	21	6	22	55

Table 134: During this school year, were you taught in any of your classes about the dangers of tobacco use?

Response	6	8	10	12	Total	
Strongly agree	50.4	28.6	22.8	10.5	29.7	
Agree	28.8	35.2	31.7	35.5	32.4	
Disagree	2.2	8.0	13.8	14.5	9.2	
Strongly disagree	1.8	3.3	14.2	20.0	9.3	
I don't know	16.9	24.9	17.5	19.5	19.4	
N of Valid	278	213	246	200	937	
N of Miss	9	22	14	22	67	

Table 135: During the past 12 months, have you participated in any community activities to discourage people your age from using cigarettes, chewing tobacco, snuff, dip or cigars?

Response	6	8	10	12	Total	
Strongly agree	16.4	16.6	13.8	11.6	14.7	
Agree	19.7	16.1	15.0	12.6	16.1	
Disagree	12.0	14.7	21.1	21.1	17.0	
Strongly disagree	19.7	20.9	28.5	35.7	25.7	
I don't know	32.1	31.8	21.5	19.1	26.5	
N of Valid	274	211	246	199	930	
N of Miss	13	24	14	23	74	

Table 136: Think back over the last two weeks. How many times have you had five or more alcoholic drinks in a row?

Response	6	8	10	12	Total
None	97.9	96.3	83.5	81.0	90.1
Once	1.4	1.9	5.2	4.5	3.2
Twice	0.0	0.5	4.0	5.5	2.
3-5 times	0.4	0.5	4.0	2.5	1
6-9 times	0.0	0.5	2.0	2.0	
10 or more times	0.4	0.5	1.2	4.5	
N of Valid	280	214	248	200	
N of Miss	7	21	12	22	

Table 137: During the past 30 days, how many times did you ride in a car or other vehicle driven by someone who had been drinking alcohol or using drugs to get high?

Response	6	8	10	12	Total
0 times	90.4	90.7	81.2	81.2	86.1
1 time	3.2	4.7	6.4	5.1	4.
2 or 3 times	3.6	2.3	5.6	4.6	4
4 or 5 times	0.0	0.5	2.0	3.0	
6 or more times	2.9	1.9	4.8	6.1	
N of Valid	280	214	250	197	
N of Miss	7	21	10	25	

Table 138: During the past 30 days, how many times did you drive a car or other vehicle when you had been drinking alcohol or using drugs to get high?

Response	6	8	10	12	Total
I did not drive a car in the past 30 days	59.3	53.1	40.5	17.7	44.0
0 times	38.5	45.4	55.1	70.7	51.4
1 time	1.1	1.0	2.4	5.6	2.4
2 or 3 times	0.4	0.5	2.0	1.5	1.1
4 or 5 times	0.0	0.0	0.0	1.0	0.2
6 or more times	0.7	0.0	0.0	3.5	1.0
N of Valid	273	207	247	198	925
N of Miss	14	28	13	24	79

Table 139: If you drank alcohol (not just a sip or taste) in the past year, how did you usually get it?

Response	6	8	10	12	Total	
I did not drink alcohol in the past year	94.6	82.9	62.6	50.0	74.2	
I bought it myself with a fake ID	0.0	0.5	0.4	0.5	0.3	
I bought it myself without a fake ID	0.0	0.0	0.0	1.6	0.3	
I got it from someone I know age 21 or	0.4	0.9	13.4	20.8	8.2	
older						
I got it from someone I know under age	0.7	1.4	5.7	6.8	3.5	
21						
I got it from my brother or sister	0.0	0.5	3.3	1.0	1.2	
I got it from home with my parents' per-	0.4	2.8	3.7	6.8	3.1	
mission						
I got it from home without my parents'	1.4	2.8	4.1	0.5	2.3	
permission						
I got it from another relative	0.4	0.9	1.6	2.1	1.2	
A stranger bought it for me	0.4	0.0	0.0	1.0	0.3	
I took it from a store or shop	0.0	0.5	0.0	0.0	0.1	
Other	1.8	6.6	5.3	8.9	5.3	
N of Valid	278	211	246	192	927	
N of Miss	9	24	14	30	77	

Table 140: If you drank alcohol (not just a sip or taste) in the past year, where did you usually drink it?

Response	6	8	10	12	Total
I did not drink alcohol in the past year	94.6	88.1	62.7	48.9	75.3
at my home	1.1	6.2	14.3	13.7	8.3
at someone else's home	1.8	1.4	16.0	26.3	10.5
at an open area like a park, beach, field,	2.1	2.9	4.1	8.4	4.1
back road, woods, or a street corner					
at a sporting event or concert	0.0	0.5	0.4	0.5	0.3
at a restaurant, bar, or a nightclub	0.0	0.0	0.0	0.0	0.0
at an empty building or a construction	0.0	0.0	0.4	0.0	0.1
site					
at a hotel/motel	0.0	0.0	0.4	0.0	0.1
in a car	0.4	0.0	1.2	1.1	0.6
at school	0.0	1.0	0.4	1.1	0.5
N of Valid	280	210	244	190	924
N of Miss	7	25	16	32	80

Table 141: How do you feel about someone your age having one or two drinks of an alcoholic beverage nearly every day?

Response	6	8	10	12	Total	
Neither approve nor disapprove	19.5	27.6	30.2	36.2	27.7	
Somewhat disapprove	5.1	10.0	21.8	23.0	14.4	
Strongly disapprove	60.6	49.5	39.1	32.7	46.5	
Don't know or can't say	14.8	12.9	8.9	8.2	11.4	
N of Valid	277	210	248	196	931	
N of Miss	10	25	12	26	73	

Table 142: On how many occasions have you had alcoholic beverages (beer, wine or hard liquor) to drink in your lifetime - more than just a few sips?

Response	6	8	10	12	Total
0	86.5	78.4	52.2	40.3	65.9
01/02/13	10.0	12.2	11.9	11.7	11.3
03/05/13	1.4	3.3	7.9	13.8	6.2
06/09/13	0.4	2.3	5.9	5.1	3.3
10/19/13	0.0	0.9	5.5	9.2	3.6
20-39	0.7	1.4	7.5	6.6	3.9
40	1.1	1.4	9.1	13.3	5.8
N of Valid	281	213	253	196	943
N of Miss	6	22	7	26	61

Table 143: On how many occasions have you drunk one of more drinks of an alcoholic beverage during the past 30 days?

Response	6	8	10	12	Total
0	97.5	93.0	76.3	71.8	85.5
01/02/13	1.8	4.2	11.5	11.3	6.9
03/05/13	0.0	0.9	6.7	7.7	3.
06/09/13	0.7	0.5	2.4	3.6	1
10/19/13	0.0	0.9	1.6	1.5	
20-39	0.0	0.5	8.0	2.1	
40	0.0	0.0	8.0	2.1	
N of Valid	282	213	253	195	
N of Miss	5	22	7	27	

Table 144: On how many occasions have you used marijuana (grass, pot) or hashish (hash, hash oil) in your lifetime?

Response	6	8	10	12	Total
0	97.9	94.3	71.3	68.2	83.8
01/02/13	1.8	3.8	6.4	5.6	4.3
03/05/13	0.4	0.9	4.4	6.2	2.8
06/09/13	0.0	0.0	2.8	4.1	1.6
10/19/13	0.0	0.0	4.0	4.6	2.0
20-39	0.0	0.0	1.6	1.0	0.6
40	0.0	0.9	9.6	10.3	4.9
N of Valid	282	211	251	195	939
N of Miss	5	24	9	27	65

Table 145: On how many occasions have you used marijuana (grass, pot) or hashish (hash, hash oil) during the past 30 days?

Response	6	8	10	12	Total
0	99.3	98.1	89.7	85.1	93.5
01/02/13	0.7	0.5	2.0	4.6	1.8
03/05/13	0.0	0.5	2.4	1.5	1.1
06/09/13	0.0	0.5	2.4	1.5	1.1
10/19/13	0.0	0.5	0.8	1.5	0.6
20-39	0.0	0.0	2.0	2.1	1.0
40	0.0	0.0	8.0	3.6	1.0
N of Valid	282	211	252	194	939
N of Miss	5	24	8	28	65

Table 146: On how many occasions have you used LSD or other psychedelics in your lifetime?

Response	6	8	10	12	Total	
0	100.0	99.1	98.8	99.5	99.4	
01/02/13	0.0	0.9	0.4	0.5	0.4	
03/05/13	0.0	0.0	0.4	0.0	0.1	
06/09/13	0.0	0.0	0.0	0.0	0.0	_
10/19/13	0.0	0.0	0.0	0.0	0.0	
20-39	0.0	0.0	0.0	0.0	0.0	
40	0.0	0.0	0.4	0.0	0.1	
N of Valid	279	212	252	195	938	
N of Miss	8	23	8	27	66	

Table 147: On how many occasions have you used LSD or other psychedelics during the past 30 days?

Response	6	8	10	12	Total
0	100.0	100.0	99.6	100.0	99.9
01/02/13	0.0	0.0	0.0	0.0	0.0
03/05/13	0.0	0.0	0.4	0.0	0.1
06/09/13	0.0	0.0	0.0	0.0	0.0
10/19/13	0.0	0.0	0.0	0.0	0.0
20-39	0.0	0.0	0.0	0.0	0.0
40	0.0	0.0	0.0	0.0	0.0
N of Valid	280	213	252	196	ć
N of Miss	7	22	8	26	

Table 148: On how many occasions have you used cocaine or crack in your lifetime?

Response	6	8	10	12	Total
0	100.0	99.1	98.4	98.5	99.0
01/02/13	0.0	0.9	1.2	1.5	0.8
03/05/13	0.0	0.0	0.0	0.0	0.
06/09/13	0.0	0.0	0.4	0.0	C
10/19/13	0.0	0.0	0.0	0.0	
20-39	0.0	0.0	0.0	0.0	
40	0.0	0.0	0.0	0.0	
N of Valid	282	212	252	196	
N of Miss	5	23	8	26	

Table 149: On how many occasions have you used cocaine or crack during the past 30 days?

Response	6	8	10	12	Total
0	100.0	100.0	99.6	100.0	99.9
01/02/13	0.0	0.0	0.4	0.0	0.1
03/05/13	0.0	0.0	0.0	0.0	0.0
06/09/13	0.0	0.0	0.0	0.0	0.0
10/19/13	0.0	0.0	0.0	0.0	0.0
20-39	0.0	0.0	0.0	0.0	0.0
40	0.0	0.0	0.0	0.0	0.0
N of Valid	282	212	252	196	942
N of Miss	5	23	8	26	62

Table 150: On how many occasions have you sniffed glue, breathed the contents of an aerosol spray can, or inhaled other gases or sprays, in order to get high in your lifetime?

Response	6	8	10	12	Total
0	96.8	93.9	91.3	92.8	93.8
01/02/13	2.5	2.3	3.6	4.6	3.2
03/05/13	0.4	2.3	2.0	1.0	1.4
06/09/13	0.0	0.5	2.0	0.0	0.6
10/19/13	0.0	0.5	0.0	0.5	0
20-39	0.4	0.0	0.4	0.0	
40	0.0	0.5	8.0	1.0	
N of Valid	282	213	252	195	
N of Miss	5	22	8	27	

Table 151: On how many occasions have you sniffed glue, breathed the contents of an aerosol spray can, or inhaled other gases or sprays, in order to get high during the past 30 days?

Response	6	8	10	12	Total	
0 98	.9	96.7	97.6	96.9	97.7	
01/02/13 0	.7	1.9	1.2	1.5	1.3	
03/05/13 0	.0	1.4	0.0	0.0	0.3	
06/09/13 0	.0	0.0	1.2	0.5	0.4	
10/19/13 0	.4	0.0	0.0	0.5	0.2	
20-39 0	.0	0.0	0.0	0.5	0.1	
40 0	.0	0.0	0.0	0.0	0.0	
N of Valid 28	32	213	252	196	943	
N of Miss	5	22	8	26	61	

Table 152: On how many occasions have you used Daztrex in your lifetime?

Response	6	8	10	12	Total
0	100.0	100.0	100.0	100.0	100.0
01/02/13	0.0	0.0	0.0	0.0	0.0
03/05/13	0.0	0.0	0.0	0.0	0.0
06/09/13	0.0	0.0	0.0	0.0	0.0
10/19/13	0.0	0.0	0.0	0.0	0.0
20-39	0.0	0.0	0.0	0.0	0.0
40	0.0	0.0	0.0	0.0	0.0
N of Valid	278	212	252	195	937
N of Miss	9	23	8	27	67

Table 153: On how many occasions have you used Daztrex during the past 30 days?

Response	6	8	10	12	Total
0	100.0	100.0	100.0	100.0	100.0
01/02/13	0.0	0.0	0.0	0.0	0.0
03/05/13	0.0	0.0	0.0	0.0	0.0
06/09/13	0.0	0.0	0.0	0.0	0.0
10/19/13	0.0	0.0	0.0	0.0	0.0
20-39	0.0	0.0	0.0	0.0	0.0
40	0.0	0.0	0.0	0.0	0.0
N of Valid	277	213	252	193	935
N of Miss	10	22	8	29	69

Table 154: On how many occasions have you used synthetic marijuana in your lifetime?

Response	6	8	10	12	Total
0	99.3	99.1	90.8	91.8	95.4
01/02/13	0.7	0.0	5.6	4.6	2.7
03/05/13	0.0	0.0	0.0	1.0	0.
06/09/13	0.0	0.5	2.0	1.0	C
10/19/13	0.0	0.5	0.4	0.5	
20-39	0.0	0.0	0.0	0.0	
40	0.0	0.0	1.2	1.0	
N of Valid	279	212	250	194	
N of Miss	8	23	10	28	

Table 155: On how many occasions have you used synthetic marijuana during the past 30 days?

Response	6	8	10	12	Total
0	99.6	99.5	98.0	97.9	98.8
01/02/13	0.4	0.0	1.6	1.0	0.8
03/05/13	0.0	0.5	0.0	0.5	0.2
06/09/13	0.0	0.0	0.4	0.0	0.1
10/19/13	0.0	0.0	0.0	0.5	0.1
20-39	0.0	0.0	0.0	0.0	0.0
40	0.0	0.0	0.0	0.0	0.0
N of Valid	278	210	251	192	931
N of Miss	9	25	9	30	73

Table 156: On how many occasions have you used methamphetamines (meth, speed, crank, crystal meth) in your lifetime?

Response	6	8	10	12	Total
0	100.0	98.6	98.4	97.9	98.8
01/02/13	0.0	1.4	1.2	1.0	0.9
03/05/13	0.0	0.0	0.0	0.5	0.:
06/09/13	0.0	0.0	0.4	0.0	0.
10/19/13	0.0	0.0	0.0	0.5	(
20-39	0.0	0.0	0.0	0.0	(
40	0.0	0.0	0.0	0.0	
N of Valid	280	210	251	193	,
N of Miss	7	25	9	29	

Table 157: On how many occasions have you used methamphetamines (meth, speed, crank, crystal meth) in the past 30 days?

Response	6	8	10	12	Total
0	100.0	100.0	99.2	99.5	99.7
01/02/13	0.0	0.0	8.0	0.5	0.3
03/05/13	0.0	0.0	0.0	0.0	C
06/09/13	0.0	0.0	0.0	0.0	
10/19/13	0.0	0.0	0.0	0.0	
20-39	0.0	0.0	0.0	0.0	
40	0.0	0.0	0.0	0.0	
N of Valid	277	211	251	194	Ì
N of Miss	10	24	9	28	

Table 158: On how many occasions have you used other chemical products (bath salts, plant food, etc.) in your lifetime?

Response	6	8	10	12	Total
0	98.9	99.5	98.8	99.0	99.0
01/02/13	0.4	0.0	8.0	0.0	0.3
03/05/13	0.4	0.5	0.4	1.0	0.5
06/09/13	0.0	0.0	0.0	0.0	0.0
10/19/13	0.0	0.0	0.0	0.0	0.0
20-39	0.0	0.0	0.0	0.0	0.0
40	0.4	0.0	0.0	0.0	0.1
N of Valid	278	211	251	192	932
N of Miss	9	24	9	30	72

Table 159: On how many occasions have you used other chemical products (bath salts, plant food, etc.) during the past 30 days?

Response	6	8	10	12	Total
0	99.3	99.5	99.6	100.0	99.6
01/02/13	0.0	0.5	0.4	0.0	0.2
03/05/13	0.0	0.0	0.0	0.0	0.0
06/09/13	0.4	0.0	0.0	0.0	0.1
10/19/13	0.0	0.0	0.0	0.0	0.0
20-39	0.0	0.0	0.0	0.0	0.0
40	0.4	0.0	0.0	0.0	0.
N of Valid	280	213	251	193	93
N of Miss	7	22	9	29	6

Table 160: On how many occasions have you used heroin or other opiates in your lifetime?

Response	6	8	10	12	Total	
0	100.0	99.5	98.0	98.4	99.0	
01/02/13	0.0	0.0	1.2	1.0	0.5	
03/05/13	0.0	0.0	8.0	0.0	0.2	
06/09/13	0.0	0.5	0.0	0.0	0.1	
10/19/13	0.0	0.0	0.0	0.0	0.0	
20-39	0.0	0.0	0.0	0.5	0.1	
40	0.0	0.0	0.0	0.0	0.0	
N of Valid	278	211	251	193	933	
N of Miss	9	24	9	29	71	

Table 161: On how many occasions have you used heroin or other opiates during the past 30 days?

Response	6	8	10	12	Total
0	100.0	99.5	99.2	99.5	99.6
01/02/13	0.0	0.0	8.0	0.5	0.3
03/05/13	0.0	0.5	0.0	0.0	0.1
06/09/13	0.0	0.0	0.0	0.0	0.0
10/19/13	0.0	0.0	0.0	0.0	0.0
20-39	0.0	0.0	0.0	0.0	0.
40	0.0	0.0	0.0	0.0	0.
N of Valid	278	212	251	193	93
N of Miss	9	23	9	29	

Table 162: On how many occasions have you used MDMA ('X', 'E', or ecstasy) in your lifetime?

Response	6	8	10	12	Total
0	100.0	99.5	98.0	97.9	98.9
01/02/13	0.0	0.0	1.6	2.1	0.9
03/05/13	0.0	0.0	0.0	0.0	0.0
06/09/13	0.0	0.0	0.4	0.0	0.1
10/19/13	0.0	0.5	0.0	0.0	0.1
20-39	0.0	0.0	0.0	0.0	0.0
40	0.0	0.0	0.0	0.0	0.0
N of Valid	277	210	250	193	930
N of Miss	10	25	10	29	74

Table 163: On how many occasions have you used MDMA ('X', 'E', or ecstasy) during the past 30 days?

Response	6	8	10	12	Total
0	100.0	99.1	99.6	100.0	99.7
01/02/13	0.0	0.9	0.4	0.0	0.3
03/05/13	0.0	0.0	0.0	0.0	0.0
06/09/13	0.0	0.0	0.0	0.0	0.0
10/19/13	0.0	0.0	0.0	0.0	(
20-39	0.0	0.0	0.0	0.0	
40	0.0	0.0	0.0	0.0	
N of Valid	277	211	249	190	
N of Miss	10	24	11	32	

Table 164: On how many occasions have you taken prescription drugs (such as Valium, Xanax, Ritalin, Adderall, OxyContin, Darvocet, or sleeping pills) not prescribed to you in your lifetime?

Response	6	8	10	12	Total
0	98.9	95.7	88.0	87.4	92.9
01/02/13	0.7	1.4	3.2	5.2	2.5
03/05/13	0.4	1.0	2.8	3.1	1.7
06/09/13	0.0	0.5	1.6	0.5	0.6
10/19/13	0.0	0.5	1.6	2.1	1.
20-39	0.0	0.5	0.4	0.0	C
40	0.0	0.5	2.4	1.6	
N of Valid	278	209	251	191	
N of Miss	9	26	9	31	

Table 165: On how many occasions have you taken prescription drugs (such as Valium, Xanax, Ritalin, Adderall, OxyContin, Darvocet, or sleeping pills) not prescribed to you during the past 30 days?

Response	j	8	10	12	Total	
0 98.9	98.	1	93.2	94.8	96.3	
01/02/13 0.5	0.	5	3.6	2.6	1.8	
03/05/13 0.4	1.	0	1.2	1.6	1.0	
06/09/13 0.0	0.	0	8.0	0.5	0.3	
10/19/13 0.0	0.	0	8.0	0.5	0.3	
20-39 0.0	0.	5	0.0	0.0	0.1	
40 0.0	0.	0	0.4	0.0	0.1	
N of Valid 278	3 21	0	250	191	929	
N of Miss) 2	5	10	31	75	

Table 166: On how many occasions have you taken non-prescription medicines such as diet pills (for example, Dietac, Dexatrim or Prolamine), stay-awake pills (for example No-Doz, Vivarin, or Wake), or cough or cold medicines (robos, DXM, etc.) to get high in your lifetime?

Response	6	8	10	12	Total
0	98.2	98.1	95.2	93.8	96.5
01/02/13	1.4	0.9	1.6	2.6	1.6
03/05/13	0.0	0.0	0.4	0.0	0.1
06/09/13	0.0	0.5	1.2	1.0	0.6
10/19/13	0.0	0.5	0.4	1.0	0.4
20-39	0.0	0.0	0.0	0.5	0.
40	0.4	0.0	1.2	1.0	0
N of Valid	278	211	251	192	ç
N of Miss	9	24	9	30	

Table 167: On how many occasions have you taken non-prescription medicines such as diet pills (for example, Dietac, Dexatrim or Prolamine), stay-awake pills (for example No-Doz, Vivarin, or Wake), or cough or cold medicines (robos, DXM, etc.) to get high during the past 30 days?

Response	6	8	10	12	Total
0	99.6	99.0	97.2	97.9	98.5
01/02/13	0.4	1.0	1.6	1.6	1.1
03/05/13	0.0	0.0	0.4	0.0	0.
06/09/13	0.0	0.0	0.0	0.0	c
10/19/13	0.0	0.0	0.4	0.5	
20-39	0.0	0.0	0.0	0.0	
40	0.0	0.0	0.4	0.0	
N of Valid	276	209	250	191	
N of Miss	11	26	10	31	

Table 168: On how many occasions have you been drunk or very high from drinking alcoholic beverages during the past 30 days?

Response	6	8	10	12	Total
0	98.2	97.6	83.9	81.2	90.7
01/02/13	0.7	1.4	8.4	8.4	4.5
03/05/13	0.4	0.5	2.8	5.2	2.1
06/09/13	0.0	0.0	2.4	0.5	0.8
10/19/13	0.0	0.5	2.0	4.2	1
20-39	0.0	0.0	0.0	0.5	
40	0.7	0.0	0.4	0.0	
N of Valid	277	208	249	191	
N of Miss	10	27	11	31	

Table 169: On how many occasions have you drunk flavored alcoholic beverages, sometimes called 'alcopops' (like Mike's Hard Lemonade, Smirnoff Ice, Bacardi Breezers, etc.) in your lifetime?

Response	6	8	10	12	Total		
0	94.2	88.6	64.9	63.2	78.6		
01/02/13	3.2	5.2	8.8	7.3	6.0		
03/05/13	1.4	3.8	9.2	9.8	5.8		
06/09/13	0.7	1.0	4.0	6.7	2.9		
10/19/13	0.0	0.0	3.6	5.2	2.0		
20-39	0.0	0.0	5.2	2.6	1.9		
40	0.4	1.4	4.4	5.2	2.7		
N of Valid	278	210	251	193	932		
N of Miss	9	25	9	29	72		

Table 170: On how many occasions have you drunk flavored alcoholic beverages, sometimes called 'alcopops' (like Mike's Hard Lemonade, Smirnoff Ice, Bacardi Breezers, etc.) during the past 30 days?

Response	6	8	10	12	Total
0	98.2	95.7	84.1	83.3	90.8
01/02/13	1.4	3.8	10.8	9.9	6.2
03/05/13	0.4	0.0	2.0	4.2	1.5
06/09/13	0.0	0.0	8.0	1.0	0.4
10/19/13	0.0	0.0	8.0	0.5	0.3
20-39	0.0	0.5	1.2	0.5	0.
40	0.0	0.0	0.4	0.5	
N of Valid	280	208	251	192	
N of Miss	7	27	9	30	-

Table 171: If you used prescription drugs or over the counter drugs without a doctor telling you to use it or for the purpose of getting high, where did you get these drugs?

Response	6	8	10	12	Total
I did not use prescription drugs or over	98.6	94.2	87.3	89.9	92.8
the counter drugs to get high.					
I bought it or took it from a store or shop.	0.0	1.0	8.0	1.6	0.8
I got it from my parents with permission.	0.4	0.0	0.4	1.1	0.4
I got it from home without permission.	0.4	1.0	2.0	1.1	1.1
I got it from a relative with permission.	0.4	0.0	0.0	1.1	0.3
I got it from a relative without permis-	0.0	0.5	0.4	0.0	0.2
sion.					
I got it from a friends home with permis-	0.0	0.0	8.0	1.1	0.4
sion.					
I got it from a friends home without per-	0.0	1.5	8.0	0.0	0.5
mission.					
I got it from a friend while at school.	0.0	0.0	2.8	0.5	0.9
I got it from a friend while at a party.	0.0	0.5	8.0	0.5	0.4
I got it from a friend, elsewhere	0.4	1.5	4.0	3.2	2.2
N of Valid	279	206	251	189	925
N of Miss	8	29	9	33	79

Table 172: During the last month, about how many marijuana cigarettes, or the equivalent, did you smoke a day, on the average?

Response	6	8	10	12	Total
None	97.5	96.6	87.6	86.3	92.4
Less than 1 a day	1.4	0.5	5.2	3.2	2.6
1 a day	0.7	2.4	2.0	1.6	1.6
2-3 a day	0.4	0.0	1.6	5.3	1.6
4-6 a day	0.0	0.5	1.6	1.6	0.9
7-10 a day	0.0	0.0	0.4	1.6	0.
11 or more a day	0.0	0.0	1.6	0.5	
N of Valid	282	207	251	190	
N of Miss	5	28	9	32	

Table 173: How wrong do your friends feel it would be for YOU to: drink alcohol?

Response	6	8	10	12	Total		
Very wrong	85.1	67.5	33.7	34.2	56.9		
Wrong	9.2	16.5	23.7	21.2	17.2		
A little bit wrong	3.5	8.3	24.1	25.9	14.7		
Not wrong at all	2.1	7.8	18.5	18.7	11.2		
N of Valid	282	206	249	193	930		
N of Miss	5	29	11	29	74		

Table 174: How wrong do your friends feel it would be for YOU to: smoke tobacco?

Response	6	8	10	12	Total
Very wrong	87.2	69.6	49.4	39.5	63.3
Wrong	8.5	15.5	18.9	21.1	15.4
A little bit wrong	2.1	7.2	17.7	21.6	11.4
Not wrong at all	2.1	7.7	14.1	17.9	9.8
N of Valid	281	207	249	190	927
N of Miss	6	28	11	32	77

Table 175: How wrong do your friends feel it would be for YOU to: smoke marijuana?

Response	6	8	10	12	Total			
Very wrong	89.3	75.2	49.2	36.6	64.5			
Wrong	6.1	11.7	13.7	18.8	12.0			
A little bit wrong	1.4	5.8	17.3	18.8	10.3			
Not wrong at all	3.2	7.3	19.8	25.7	13.2			
N of Valid	280	206	248	191	925			
N of Miss	7	29	12	31	79			

Table 176: How wrong do your friends feel it would be for YOU to: use prescription drugs not prescribed to you

Response	6	8	10	12	Total	
Very wrong	92.1	78.3	61.3	53.4	72.8	
Wrong	5.4	12.1	16.9	21.5	13.3	
A little bit wrong	1.4	5.3	14.5	14.7	8.5	
Not wrong at all	1.1	4.3	7.3	10.5	5.4	
N of Valid	280	207	248	191	926	
N of Miss	7	28	12	31	78	

Table 177: How wrong would most adults (over 21) in your neighborhood think it is for kids your age: to use marijuana?

Response	6	8	10	12	Total		
Very wrong	91.0	81.4	62.5	59.8	74.7		
Wrong	7.2	12.3	21.0	20.6	14.8		
A little bit wrong	1.8	4.4	8.9	12.4	6.5		
Not wrong at all	0.0	2.0	7.7	7.2	4.0		
N of Valid	279	204	248	194	925		
N of Miss	8	31	12	28	79		

Table 178: How wrong would most adults (over 21) in your neighborhood think it is for kids your age: to drink alcohol?

Response	6	8	10	12	Total
Very wrong	85.3	75.5	51.2	49.7	66.6
Wrong	9.7	12.3	23.4	24.4	17.0
A little bit wrong	3.6	6.9	16.5	15.5	10.3
Not wrong at all	1.4	5.4	8.9	10.4	6.2
N of Valid	279	204	248	193	924
N of Miss	8	31	12	29	80

Table 179: How wrong would most adults (over 21) in your neighborhood think it is for kids your age: to smoke cigarettes?

Response	5	8	10	12	Total
Very wrong 87.	3 7	75.4	55.2	51.0	68.6
Wrong 8.	3 1	12.8	25.8	20.1	16.5
A little bit wrong 2.	5	7.4	10.9	21.1	9.8
Not wrong at all 1.	4	4.4	8.1	7.7	5.2
N of Valid 27	3 2	203	248	194	923
N of Miss	9	32	12	28	81

Table 180: How much do each of the following statements describe your neighborhood? crime and/or drug selling

Response	6	8	10	12	Total	
NO!	75.2	75.5	61.1	52.6	66.7	
no	14.0	14.7	19.4	27.8	18.5	
yes	7.2	6.9	15.8	14.4	10.9	
YES!	3.6	2.9	3.6	5.2	3.8	
N of Valid	278	204	247	194	923	
N of Miss	9	31	13	28	81	

Table 181: How much do each of the following statements describe your neighborhood? fights

Response	6	8	10	12	Total	
NO!	67.3	67.3	58.3	48.7	61.0	
no	19.1	22.4	25.5	34.7	24.8	
yes	8.3	8.3	13.0	13.5	10.6	
YES!	5.4	2.0	3.2	3.1	3.6	
N of Valid	278	205	247	193	923	
N of Miss	9	30	13	29	81	

Table 182: How much do each of the following statements describe your neighborhood? lots of empty or abandoned buildings

Response	6	8	10	12	Total
NO!	67.1	68.0	57.7	52.6	61.7
no	21.7	20.2	28.6	35.6	26.1
yes	7.9	10.8	10.1	10.3	9.7
YES!	3.2	1.0	3.6	1.5	2.5
N of Valid	277	203	248	194	922
N of Miss	10	32	12	28	82

Table 183: How much do each of the following statements describe your neighborhood? lots of graffiti

Response	6	8	10	12	Total	
NO!	81.2	76.4	71.7	63.0	73.7	
no	15.5	17.7	26.3	31.8	22.3	
yes	2.6	3.4	8.0	4.7	2.7	
YES!	0.7	2.5	1.2	0.5	1.2	
N of Valid	271	203	247	192	913	
N of Miss	16	32	13	30	91	

Table 184: I feel safe in my neighborhood.

Response	6	8	10	12	Total		
NO!	9.0	8.3	7.7	6.2	7.9		
no	9.0	8.3	6.0	8.9	8.0		
yes 2	29.5	29.3	39.1	44.8	35.2		
YES! 5	52.5	54.1	47.2	40.1	48.9		
N of Valid	278	205	248	192	923		
N of Miss	9	30	12	30	81		

Table 185: If a kid smoked marijuana in your neighborhood would he or she be caught by the police?

Response	6	8	10	12	Total	
NO!	15.6	17.8	26.9	29.2	22.0	
no	18.1	35.6	46.1	52.1	36.6	
yes	31.2	26.2	17.1	14.6	22.8	
YES!	35.1	20.3	9.8	4.2	18.6	
N of Valid	276	202	245	192	915	
N of Miss	11	33	15	30	89	

Table 186: If a kid drank some beer, wine or hard liquor (for example, vodka, whiskey, or gin) in your neighborhood would he or she be caught by the police?

Response	6	8	10	12	Total	
NO!	16.1	20.3	33.5	34.9	25.6	
no	23.7	39.1	47.8	51.0	39.3	
yes	31.4	24.3	10.2	12.0	20.0	
YES!	28.8	16.3	8.6	2.1	15.0	
N of Valid	274	202	245	192	913	
N of Miss	13	33	15	30	91	

Table 187: If a kid carried a handgun in your neighborhood would he or she be caught by the police?

Response	6	8	10	12	Total
NO! 1	5.7	18.9	25.6	26.6	21.4
no 1	7.2	30.3	36.6	41.1	30.3
yes 2	9.6	28.9	22.4	21.9	25.8
YES! 3	7.6	21.9	15.4	10.4	22.5
N of Valid	274	201	246	192	913
N of Miss	13	34	14	30	91

Table 188: If you wanted to get some cigarettes, how easy would it be for you to get some?

Response	6	8	10	12	Total	
Very hard	77.0	58.9	28.0	12.6	46.3	
Sort of hard	8.0	11.2	13.8	12.6	11.2	
Sort of easy	7.3	14.2	23.2	20.9	16.0	
Very easy	7.7	15.7	35.0	53.9	26.5	
N of Valid	274	197	246	191	908	
N of Miss	13	38	14	31	96	

Table 189: If you wanted to get some beer, wine or hard liquor (for example, vodka, whiskey, or gin), how easy would it be for you to get some?

Response	6	8	10	12	Total	
Very hard	79.5	58.7	21.5	13.5	45.3	
Sort of hard	6.6	14.3	15.8	13.0	12.1	
Sort of easy	7.0	13.8	26.3	33.9	19.4	
Very easy	7.0	13.3	36.4	39.6	23.2	
N of Valid	273	196	247	192	908	
N of Miss	14	39	13	30	96	

Table 190: If you wanted to get a drug like cocaine, LSD, or amphetamines, how easy would it be for you to get some?

Response	6	8	10	12	Total
Very hard	92.3	85.7	66.3	57.1	76.4
Sort of hard	4.8	7.1	20.7	27.5	14.4
Sort of easy	1.1	4.1	5.3	7.4	4.2
Very easy	1.8	3.1	7.7	7.9	5.0
N of Valid	273	196	246	189	904
N of Miss	14	39	14	33	100

Table 191: If you wanted to get a handgun, how easy would it be for you to get one?

Response	6	8	10	12	Total
Very hard 76	5.0	57.7	48.4	36.5	56.3
Sort of hard 11	1.3	17.3	13.9	19.6	15.0
Sort of easy 3	3.6	10.7	15.6	17.5	11.3
Very easy 9	9.1	14.3	22.1	26.5	17.4
N of Valid 2	75	196	244	189	904
N of Miss	12	39	16	33	100

Table 192: If you wanted to get some marijuana, how easy would it be for you to get some?

Response	6	8	10	12	Total	
Very hard	88.8	78.5	36.3	24.5	58.8	
Sort of hard	5.2	6.7	8.2	17.6	8.9	
Sort of easy	1.9	8.2	17.6	15.4	10.4	
Very easy	4.1	6.7	38.0	42.6	22.0	
N of Valid	269	195	245	188	897	
N of Miss	18	40	15	34	107	

Table 193: If you wanted to get prescription drugs for the purpose of getting high, how easy would it be for you to get some?

Response	6	8	10	12	Total
Very hard	89.0	70.9	39.6	34.4	60.2
Sort of hard	4.0	13.3	13.1	22.2	12.3
Sort of easy	3.7	6.6	22.9	18.5	12.6
Very easy	3.3	9.2	24.5	24.9	14.8
N of Valid	273	196	245	189	903
N of Miss	14	39	15	33	101

Table 194: If you wanted to get synthetic marijuana such as K2 or chemical products such as bath salts to get high, how easy would it be for you to get some?

Response	6	8	10	12	Total
Very hard	94.5	85.2	54.3	47.6	71.7
Sort of hard	1.5	9.7	15.5	27.0	12.4
Sort of easy	1.5	1.5	13.1	13.8	7.2
Very easy	2.6	3.6	17.1	11.6	8.6
N of Valid	272	196	245	189	902
N of Miss	15	39	15	33	102

Table 195: If you wanted to get steroids to enhance athletic performance, how easy would it be for you to get some?

Response	6	8	10	12	Total			
Very hard	91.4	82.7	64.5	51.3	73.7			
Sort of hard	3.4	7.1	19.6	27.5	13.7			
Sort of easy	2.6	5.1	6.9	11.1	6.1			
Very easy	2.6	5.1	9.0	10.1	6.5			
N of Valid	268	196	245	189	898			
N of Miss	19	39	15	33	106			

Table 196: During the past 12 months, have you participated in any alcohol prevention programs or seen any alcohol prevention messages in your school or community? Yes, a school-based program focused on preventing underage drinking and driving.

Response	6	8	10	12	Total
No	50.9	74.9	66.5	77.9	66.5
Yes	49.1	25.1	33.5	22.1	33.5
N of Valid	287	235	260	222	1004
N of Miss	0	0	0	0	0

Table 197: During the past 12 months, have you participated in any alcohol prevention programs or seen any alcohol prevention messages in your school or community? Yes, a community-based program focused on preventing underage drinking and/or drinking and driving (for example, through your church or temple or through youth groups like Boys and Girls Club or 4-H).

Response	6	8	10	12	Total
No	84.0	95.3	95.8	95.0	92.1
Yes	16.0	4.7	4.2	5.0	7.9
N of Valid	287	235	260	222	1004
N of Miss	0	0	0	0	0

Table 198: During the past 12 months, have you participated in any alcohol prevention programs or seen any alcohol prevention messages in your school or community? Yes, a media campaign addressing underage drinking and/or drinking and driving (for example, newspaper ads, posters, pamphlets, radio, TV).

Response	6	8	10	12	Total	
No	82.6	90.2	90.4	93.2	88.7	
Yes	17.4	9.8	9.6	6.8	11.3	
N of Valid	287	235	260	222	1004	
N of Miss	0	0	0	0	0	

Table 199: During the past 12 months, have you participated in any alcohol prevention programs or seen any alcohol prevention messages in your school or community? No

Response	6	8	10	12	Total	
No	63.1	48.1	44.6	45.5	50.9	
Yes	36.9	51.9	55.4	54.5	49.1	
N of Valid	287	235	260	222	1004	
N of Miss	0	0	0	0	0	

Table 200: How wrong do your parents feel it would be for YOU to: drink beer, wine or hard liquor (for example, vodka, whiskey or gin) regularly?

Response	6	8	10	12	Total
Very wrong	94.2	87.3	71.8	65.8	80.8
Wrong	3.2	8.3	16.3	17.6	10.8
A little bit wrong	2.2	2.5	8.6	12.8	6.1
Not wrong at all	0.4	2.0	3.3	3.7	2.2
N of Valid	277	204	245	187	913
N of Miss	10	31	15	35	91

Table 201: How wrong do your parents feel it would be for YOU to: smoke tobacco?

Response	6	8	10	12	Total
Very wrong	96.8	90.7	78.8	69.5	85.0
Wrong	2.9	7.4	13.9	15.5	9.4
A little bit wrong	0.0	1.5	4.5	10.7	3.7
Not wrong at all	0.4	0.5	2.9	4.3	1.9
N of Valid	277	204	245	187	913
N of Miss	10	31	15	35	91

Table 202: How wrong do your parents feel it would be for YOU to: smoke marijuana?

Response	6	8	10	12	Total	
Very wrong	97.1	93.7	81.1	73.0	87.1	
Wrong	1.8	2.4	9.0	15.1	6.6	
A little bit wrong	1.1	3.4	6.1	6.5	4.1	
Not wrong at all	0.0	0.5	3.7	5.4	2.2	
N of Valid	275	205	244	185	909	
N of Miss	12	30	16	37	95	

Table 203: How wrong do your parents feel it would be for YOU to: use prescription drugs not prescribed to you?

Response	6	8	10	12	Total
Very wrong	97.4	94.1	88.2	80.6	90.7
Wrong	1.8	4.4	6.9	9.1	5.3
A little bit wrong	0.0	1.0	2.0	5.4	1.
Not wrong at all	0.7	0.5	2.9	4.8	
N of Valid	272	204	245	186	
N of Miss	15	31	15	36	

Table 204: How wrong do your parents feel it would be for YOU to: steal something worth more than \$5?

Response	6	8	10	12	Total
Very wrong	90.6	85.9	88.1	77.0	86.1
Wrong	8.0	9.7	9.4	15.5	10.3
A little bit wrong	0.7	3.4	0.4	5.3	2.2
Not wrong at all	0.7	1.0	2.0	2.1	1.4
N of Valid	276	206	244	187	913
N of Miss	11	29	16	35	91

Table 205: How wrong do your parents feel it would be for YOU to: draw graffiti, write things, or draw pictures on buildings or other property (without the owner's permission)?

Response	6	8	10	12	Total
Very wrong	92.3	87.7	83.3	75.9	85.5
Wrong	4.7	6.4	11.8	12.8	8.7
A little bit wrong	1.5	4.4	3.3	7.5	3.8
Not wrong at all	1.5	1.5	1.6	3.7	2.0
N of Valid	274	204	245	187	910
N of Miss	13	31	15	35	94

Table 206: How wrong do your parents feel it would be for YOU to: pick a fight with someone?

Response	6	8	10	12	Total
Very wrong	84.8	68.1	57.1	53.0	67.1
Wrong	9.1	22.1	22.9	25.4	19.0
A little bit wrong	4.0	8.8	15.5	15.1	10.4
Not wrong at all	2.2	1.0	4.5	6.5	3.4
N of Valid	276	204	245	185	910
N of Miss	11	31	15	37	94

Table 207: During the past 12 months, have you talked with at least one of your parents about the dangers of underage drinking and/or drinking and driving? By parents, we mean either your biological parents, adoptive parents, stepparents, or adult guardians - whether or not they live with you.

Response	6	8	10	12	Total
No	47.4	54.7	57.3	62.9	54.9
Yes	52.6	45.3	42.7	37.1	45.1
N of Valid	268	201	239	178	886
N of Miss	19	34	21	44	118

Table 208: The rules in my family are clear.

Response	6	8	10	12	Total	
NO!	2.2	4.4	3.3	4.4	3.4	
no	3.2	5.9	9.8	9.3	6.8	
yes	25.6	34.1	36.3	39.3	33.2	
YES!	69.0	55.6	50.6	47.0	56.6	
N of Valid	277	205	245	183	910	
N of Miss	10	30	15	39	94	

Table 209: People in my family often insult or yell at each other.

Response	6	8	10	12	Total
NO!	38.0	34.5	20.6	22.0	29.3
no 3	31.8	41.4	42.8	41.2	38.8
yes 2	21.9	17.7	23.0	26.9	22.3
YES!	8.4	6.4	13.6	9.9	9.6
N of Valid	274	203	243	182	902
N of Miss	13	32	17	40	102

Table 210: When I am not at home, one of my parents knows where I am and who I am with.

Response	6	8	10	12	Total
NO!	2.2	6.4	2.9	2.7	3.4
no	1.8	4.4	8.2	12.6	6.3
yes	23.5	32.8	37.0	39.6	32.5
YES!	72.4	56.4	51.9	45.1	57.7
N of Valid	272	204	243	182	90
N of Miss	15	31	17	40	10

Table 211: We argue about the same things in my family over and over.

Response	6	8	10	12	Total	
NO!	38.6	31.7	14.0	12.7	25.3	
no	33.6	40.1	42.1	40.3	38.7	
yes	15.2	18.3	28.9	32.6	23.1	
YES!	12.6	9.9	14.9	14.4	13.0	
N of Valid	277	202	242	181	902	
N of Miss	10	33	18	41	102	

Table 212: If you drank some beer or wine or liquor (for example, vodka, whiskey, or gin) without your parents' permission, would you be caught by your parents?

Response	6	8	10	12	Total		
NO!	11.2	12.2	17.4	18.8	14.6		
no	4.7	14.1	29.3	35.4	19.6		
yes	12.7	23.4	24.0	28.7	21.3		
YES!	71.4	50.2	29.3	17.1	44.5		
N of Valid	276	205	242	181	904		
N of Miss	11	30	18	41	100		

Table 213: My family has clear rules about alcohol and drug use.

Response	6	8	10	12	Total
NO!	4.4	8.4	5.0	3.9	5.3
no	4.7	6.4	8.7	13.3	7.9
yes	13.5	27.6	34.7	35.6	26.8
YES!	77.4	57.6	51.7	47.2	60.0
N of Valid	274	203	242	180	899
N of Miss	13	32	18	42	105

Table 214: If you carried a handgun without your parents' permission, would you be caught by your parents?

Response	6	8	10	12	Total	
NO!	8.1	9.4	9.6	8.4	8.8	
no	3.7	9.9	16.2	22.9	12.3	
yes	12.1	21.8	26.7	32.4	22.3	
YES!	76.2	58.9	47.5	36.3	56.6	
N of Valid	273	202	240	179	894	
N of Miss	14	33	20	43	110	

Table 215: If you skipped school would you be caught by your parents?

Response	6	8	10	12	Total	
NO!	4.7	6.4	8.7	8.8	7.0	
no	4.4	5.9	16.6	27.6	12.7	
yes	13.9	26.1	30.3	30.9	24.5	
YES!	77.0	61.6	44.4	32.6	55.8	
N of Valid	274	203	241	181	899	
N of Miss	13	32	19	41	105	

Table 216: My parents ask if I've gotten my homework done.

Response	6	8	10	12	Total	
NO!	4.8	7.9	12.0	11.7	8.8	
no	1.8	12.4	12.4	26.3	11.9	
yes	21.2	26.7	35.5	31.8	28.5	
YES!	72.2	53.0	40.1	30.2	50.8	
N of Valid	273	202	242	179	896	
N of Miss	14	33	18	43	108	

Table 217: People in my family have serious arguments.

Response	6	8	10	12	Total	
NO!	46.9	33.7	19.6	26.1	32.4	
no	33.0	40.2	44.2	37.8	38.6	
yes	10.6	16.6	17.9	24.4	16.7	
YES!	9.5	9.5	18.3	11.7	12.3	
N of Valid	273	199	240	180	892	
N of Miss	14	36	20	42	112	

Table 218: Would your parents know if you did not come home on time?

Response	6	8	10	12	Total	
NO!	4.4	7.4	5.5	7.2	5.9	
no	5.9	5.9	10.1	10.6	8.0	
yes	22.7	35.6	36.1	40.0	32.7	
YES!	67.0	51.0	48.3	42.2	53.4	
N of Valid	273	202	238	180	893	
N of Miss	14	33	22	42	111	

Table 219: Have any of your brothers or sisters ever: drunk beer, wine or hard liquor (for example, vodka, whiskey or gin)?

Response	6	8	10	12	Total	
No	78.6	63.5	40.1	35.9	56.2	
Yes	19.6	34.5	55.0	59.1	40.5	
I don't have any brothers or sisters	1.8	2.0	5.0	5.0	3.3	
N of Valid	271	203	242	181	897	
N of Miss	16	32	18	41	107	

Table 220: Have any of your brothers or sisters ever: smoked marijuana?

Response	6	8	10	12	Total		
No	94.0	80.5	55.4	57.2	73.1		
Yes	4.1	17.5	39.2	38.9	23.6		
I don't have any brothers or sisters	1.9	2.0	5.4	3.9	3.3		
N of Valid	268	200	240	180	888		
N of Miss	19	35	20	42	116		

Table 221: Have any of your brothers or sisters ever: smoked cigarettes?

Response	6	8	10	12	Total	
No	84.8	73.3	52.1	50.6	66.5	
Yes	13.3	24.8	42.5	44.4	30.0	
I don't have any brothers or sisters	1.9	2.0	5.4	5.1	3.5	
N of Valid	270	202	240	178	890	
N of Miss	17	33	20	44	114	

Table 222: Have any of your brothers or sisters ever: taken a handgun to school?

Response	6	8	10	12	Total
No	97.4	95.5	92.0	90.5	94.1
Yes	0.7	2.5	3.0	4.5	2.5
I don't have any brothers or sisters	1.9	2.0	5.1	5.0	3.4
N of Valid	270	201	237	179	887
N of Miss	17	34	23	43	117

Table 223: Have any of your brothers or sisters ever: been suspended or expelled from school?

Response	6	8	10	12	Total		
No	78.4	76.6	64.2	64.8	71.4		
Yes	19.7	20.9	30.8	30.2	25.1		
I don't have any brothers or sisters	1.9	2.5	5.0	5.0	3.5		
N of Valid	269	201	240	179	889		
N of Miss	18	34	20	43	115		

Table 224: Have you changed homes in the past year (the last 12 months)?

Response	6	8	10	12	Total	
No	70.2	76.1	80.2	82.0	76.6	
Yes	29.8	23.9	19.8	18.0	23.4	
N of Valid	275	205	242	183	905	
N of Miss	12	30	18	39	99	

Table 225: How many times have you changed homes since kindergarten?

Response	6	8	10	12	Total	
Never	37.2	39.9	31.1	32.0	35.2	
1 or 2 times	32.8	28.1	29.4	27.6	29.8	
3 or 4 times	16.4	15.8	17.6	22.1	17.7	
5 or 6 times	8.4	9.4	8.8	8.3	8.7	
7 or more times	5.1	6.9	13.0	9.9	8.6	
N of Valid	274	203	238	181	896	
N of Miss	13	32	22	41	108	

Table 226: Have you changed schools (including changing from elementary to middle and middle to high school) in the past year?

Response	6	8	10	12	Total		
No	70.8	69.7	74.5	84.4	74.4		
Yes	29.2	30.3	25.5	15.6	25.6		
N of Valid	271	195	239	180	885		
N of Miss	16	40	21	42	119		

Table 227: How many times have you changed schools since kindergarten (including changing from elementary to middle and middle to high school)?

Response	6	8	10	12	Total	
Never	37.6	38.4	31.4	33.0	35.2	
1 or 2 times	44.9	38.4	26.8	21.2	33.8	
3 or 4 times	10.2	10.6	21.8	27.9	17.0	
5 or 6 times	6.2	5.1	13.0	9.5	8.4	
7 or more times	1.1	7.6	7.1	8.4	5.6	
N of Valid	274	198	239	179	890	
N of Miss	13	37	21	43	114	

Table 228: Has anyone in your family ever had severe alcohol or drug problems?

Response	6	8	10	12	Total	
No	77.2	67.2	52.3	47.2	62.3	
Yes	22.8	32.8	47.7	52.8	37.7	
N of Valid	276	201	239	180	896	
N of Miss	11	34	21	42	108	

Table 229: About how many adults (over 21) have you known personally who in the past year have: used marijuana, crack, cocaine, or other drugs?

Response	6	8	10	12	Total			
0	76.9	74.6	49.0	45.9	62.6			
1	12.5	9.1	14.2	14.4	12.6			
2	3.7	5.1	14.6	11.0	8.4			
03/04/13	1.8	3.6	10.0	8.3	5.7			
5	5.1	7.6	12.1	20.4	10.7			
N of Valid	273	197	239	181	890			
N of Miss	14	38	21	41	114			

Table 230: About how many adults (over 21) have you known personally who in the past year have: sold or dealt drugs?

Response	6	8	10	12	Total
0	89.7	84.6	64.9	65.0	76.8
1	4.0	5.6	12.1	9.8	7.
2	2.2	3.6	9.6	9.8	
03/04/13	1.1	3.1	4.2	6.6	
5	2.9	3.1	9.2	8.7	
N of Valid	272	195	239	183	
N of Miss	15	40	21	39	

Table 231: About how many adults (over 21) have you known personally who in the past year have: done other things that could get them in trouble with the police, like stealing, selling stolen goods, mugging or assaulting others, etc.?

Response	6	8	10	12	Total
0	83.5	76.0	65.3	56.4	71.4
1	9.9	11.7	11.3	17.1	12.1
2	1.8	3.1	10.9	11.6	6.5
03/04/13	1.5	3.1	5.0	2.2	2.9
5	3.3	6.1	7.5	12.7	7
N of Valid	273	196	239	181	:
N of Miss	14	39	21	41	11!

Table 232: About how many adults (over 21) have you known personally who in the past year have: gotten drunk or high?

Response	6	8	10	12	Total	
0	65.2	49.7	30.1	31.3	45.5	
1	16.8	16.2	16.3	14.8	16.2	
2	5.9	9.6	14.2	12.6	10.3	
03/04/13	3.7	8.6	12.1	8.2	8.0	
5	8.4	15.7	27.2	33.0	20.1	
N of Valid	273	197	239	182	891	
N of Miss	14	38	21	40	113	

Table 233: Have you seen or heard information about underage drinking in the past 12 months from the following sources? Radio

Response	6	8	10	12	Total	
No	56.5	52.0	53.3	51.9	53.7	
Yes	43.5	48.0	46.7	48.1	46.3	
N of Valid	278	200	240	185	903	
N of Miss	9	35	20	37	101	

Table 234: Have you seen or heard information about underage drinking in the past 12 months from the following sources? TV.

Response	6	8	10	12	Total	
No	34.9	38.4	36.2	28.5	34.7	
Yes	65.1	61.6	63.7	71.5	65.3	
N of Valid	272	198	240	186	896	
N of Miss	15	37	20	36	108	

Table 235: Have you seen or heard information about underage drinking in the past 12 months from the following sources? Print. This includes information on underage drinking you may have seen in the newspaper, on a billboard, in pamphlets, on stickers, etc.

Response	6	8	10	12	Total	
No	48.0	48.7	43.3	46.5	46.6	
Yes	52.0	51.3	56.7	53.5	53.4	
N of Valid	275	199	240	185	899	
N of Miss	12	36	20	37	105	

Table 236: Have you seen or heard information about underage drinking in the past 12 months from the following sources? Website or social media? (Facebook, Myspace, website, etc.)

Response	6	8	10	12	Total	
No	57.0	51.8	50.4	46.5	51.9	
Yes	43.0	48.2	49.6	53.5	48.1	
N of Valid	270	199	240	187	896	
N of Miss	17	36	20	35	108	

Table 237: The next questions ask about your opinions of the information you saw or heard. If you have seen or heard more than one ad, please think about your favorite ad when answering these questions. The information about underage drinking that I saw or heard was convincing.

Response	6	8	10	12	Total	
NO!	19.4	16.4	25.5	14.1	19.3	
no	7.7	10.8	18.8	27.7	15.5	
yes	15.0	25.6	27.2	35.9	24.9	
YES!	31.1	28.2	16.7	12.0	22.7	
I have not seen or heard any ads about	26.7	19.0	11.7	10.3	17.6	
underage drinking in the past 12 months.						
N of Valid	273	195	239	184	891	
N of Miss	14	40	21	38	113	

Table 238: The next questions ask about your opinions of the information you saw or heard. If you have seen or heard more than one ad, please think about your favorite ad when answering these questions. The information about underage drinking that I saw or heard grabbed my attention.

Response	6	8	10	12	Total	
NO!	19.6	14.8	22.2	13.2	17.9	
no	10.3	15.3	25.1	31.3	19.7	
yes	15.5	25.5	25.1	31.9	23.6	
YES!	27.7	24.5	16.3	13.2	20.9	
I have not seen or heard any ads about	26.9	19.9	11.3	10.4	17.8	
underage drinking in the past 12 months.						
N of Valid	271	196	239	182	888	
N of Miss	16	39	21	40	116	

Table 239: The next questions ask about your opinions of the information you saw or heard. If you have seen or heard more than one ad, please think about your favorite ad when answering these questions. The information about underage drinking that I saw or heard said something important to me.

Response	6	8	10	12	Total	
NO!	19.3	14.2	23.4	15.3	18.5	
no	9.3	17.8	20.9	27.9	18.1	
yes	14.9	24.9	27.6	32.2	24.1	
YES!	29.4	24.4	16.7	13.7	21.6	
I have not seen or heard any ads about	27.1	18.8	11.3	10.9	17.7	
underage drinking in the past 12 months.						
N of Valid	269	197	239	183	888	
N of Miss	18	38	21	39	116	

Table 240: The next questions ask about your opinions of the information you saw or heard. If you have seen or heard more than one ad, please think about your favorite ad when answering these questions. Seeing or hearing this information about underage drinking made me want to stop or decrease my drinking.

Response	6	8	10	12	Total	
NO!	17.5	17.5	30.9	18.1	21.3	
no	6.3	9.8	18.0	28.0	14.9	
yes	6.7	13.7	19.7	22.0	15.1	
YES!	30.6	24.6	16.7	17.6	22.7	
I have not seen or heard any ads about	38.9	34.4	14.6	14.3	26.0	
underage drinking in the past 12 months.						
N of Valid	252	183	233	182	850	
N of Miss	35	52	27	40	154	

Table 241: How honest were you in filling out this survey?

Response	6	8	10	12	Total
I was very honest	84.8	81.6	85.0	79.8	83.1
I was honest pretty much of the time	12.3	12.9	9.6	17.6	12.8
I was honest some of the time	2.2	3.0	3.3	2.1	2.6
I was honest once in a while	0.7	2.5	2.1	0.5	1.4
I was not honest at all	0.0	0.0	0.0	0.0	0.0
N of Valid	277	201	240	188	906
N of Miss	10	34	20	34	98