

### Contents

1	INTRODUCTION	11
2	PERCENTAGE TABLES	16

#### List of Tables

1	Sex	17
2	Age	17
3	Are you Hispanic or Latino?	17
4	What is your race? Black or African American	18
5	What is your race? Asian	18
6	What is your race? American Indian	18
7	What is your race? Alaska Native	18
8	What is your race? White	19
9	What is your race? Native Hawaiian or Other Pacific Islander	19
10	What is your race? Other	19
11	What is the highest level of schooling completed by your mother or	
	father?	20
12	Think of where you live most of the time. Which of the following	
	people live there with you? Mother	20
13	Think of where you live most of the time. Which of the following	
	people live there with you? Stepmother	20
14	Think of where you live most of the time. Which of the following	
	people live there with you? Foster Mother	21
15	Think of where you live most of the time. Which of the following	
	people live there with you? Grandmother	21
16	Think of where you live most of the time. Which of the following	0.1
	people live there with you? Aunt	21
17	Think of where you live most of the time. Which of the following	01
10	people live there with you? Father	21
18	Think of where you live most of the time. Which of the following	00
10	people live there with you? Stepfather	22
19	Think of where you live most of the time. Which of the following	22
20	people live there with you? Foster Father	22
20	people live there with you? Grandfather	22
21	Think of where you live most of the time. Which of the following	22
21	people live there with you? Uncle	22
22	Think of where you live most of the time. Which of the following	22
22	people live there with you? Other Adults	23
23	Think of where you live most of the time. Which of the following	23
25	people live there with you? Brother(s)	23
24	Think of where you live most of the time. Which of the following	25
- '	people live there with you? Stepbrother(s)	23
25	Think of where you live most of the time. Which of the following	_5
	people live there with you? Sister(s)	23
26	Think of where you live most of the time. Which of the following	
	people live there with you? Stepsister(s)	24
	(-)	

27	Think of where you live most of the time. Which of the following		52	What are the chances you would be seen as cool if you: used e-	
	people live there with you? Other Children	24		cigarettes, e-cigars or e-hookahs?	32
28	In my school, students have lots of chances to help decide things		53	What are the chances you would be seen as cool if you: bullied	
	like class activities and rules.	24		someone or cyber bullied someone?	32
29	Teachers ask me to work on special classroom projects	24	54	Think of your four best friends (the friends you feel closest to). In	
30	My teacher(s) notices when I am doing a good job and lets me know			the past year (12 months), how many of your best friends have:	
	about it	25		participated in clubs, organizations or activities at school?	33
31	There are lots of chances for students in my school to get involved		55	Think of your four best friends (the friends you feel closest to). In	
	in sports, clubs, and other school activities outside of class	25		the past year (12 months), how many of your best friends have:	
32	There are lots of chances for students in my school to talk with a			smoked cigarettes?	33
	teacher one-on-one	25	56	Think of your four best friends (the friends you feel closest to). In	
33	I feel safe at my school	26		the past year (12 months), how many of your best friends have:	
34	The school lets my parents know when I have done something well.	26		tried beer, wine or hard liquor (for example, vodka, whiskey, or gin)	
35	My teachers praise me when I work hard in school	26		when their parents didn't know about it?	33
36	Are your school grades better than the grades of most students in		57	Think of your four best friends (the friends you feel closest to). In	
	your class?	27		the past year (12 months), how many of your best friends have:	
37	I have lots of chances to be part of class discussions or activities	27		used e-cigarettes, e-cigars, or e-hookahs?	34
38	Now thinking back over the past year in school, how often did you:		58	Think of your four best friends (the friends you feel closest to). In	
	enjoy being in school?	27		the past year (12 months), how many of your best friends have:	
39	Now thinking back over the past year in school, how often did you:				34
	hate being in school?	28	59	Think of your four best friends (the friends you feel closest to). In	
40	Now thinking back over the past year in school, how often did you:			the past year (12 months), how many of your best friends have:	
	try to do your best work in school?	28		used prescription drugs or non-prescription drugs for the purpose of	
41	How often do you feel that the school work you are assigned is			getting high?	34
	meaningful and important?	28	60	Think of your four best friends (the friends you feel closest to). In	
42	Putting them all together, what were your grades like last year?	29		the past year (12 months), how many of your best friends have:	
43	How important do you think the things you are learning in school			used synthetic marijuana (K2, spice) or bath salts?	35
	are going to be for your later life?	29	61	Think of your four best friends (the friends you feel closest to). In	
44	Do your parents care about your skipping or cutting school?	29		the past year (12 months), how many of your best friends have:	
45	During the LAST FOUR WEEKS how many whole days of school			used LSD, cocaine, amphetamines, or other illegal drugs?	35
	· · · · · · · · · · · · · · · · · · ·	30	62	Think of your four best friends (the friends you feel closest to). In	
46	What are the chances you would be seen as cool if you: smoked			the past year (12 months), how many of your best friends have:	
	8	30		been bullied?	35
47	What are the chances you would be seen as cool if you: worked hard		63	Think of your four best friends (the friends you feel closest to). In	
	at school?	30		the past year (12 months), how many of your best friends have:	
48	What are the chances you would be seen as cool if you: began			been suspended from school?	36
	drinking alcoholic beverages regularly, that is, at least once or twice			Think of your four best friends (the friends you feel closest to). In	
	a month?	31		the past year (12 months), how many of your best friends have:	
49	What are the chances you would be seen as cool if you: defended			carried a handgun?	36
	someone who was being bullied?	31	65	Think of your four best friends (the friends you feel closest to). In	
50	What are the chances you would be seen as cool if you: smoked	_ [		the past year (12 months), how many of your best friends have: sold	
	marijuana?	31		illegal drugs?	36
51	What are the chances you would be seen as cool if you: carried a		66	Think of your four best friends (the friends you feel closest to). In	
	handgun?	32		the past year (12 months), how many of your best friends have:	
				regularly attended religious services?	37

67	Think of your four best friends (the friends you feel closest to). In the past year (12 months), how many of your best friends have:	
68	stolen or tried to steal a motor vehicle such as a car or motorcycle? Think of your four best friends (the friends you feel closest to). In	37
00	the past year (12 months), how many of your best friends have:	o=
69	been arrested?	37
	dropped out of school?	38
70	Think of your four best friends (the friends you feel closest to). In the past year (12 months), how many of your best friends have:	20
71	been members of a gang?	38 38
72	How old were you when you first: smoked a cigarette, even just a puff?	39
73	How old were you when you first: had more than a sip or two of beer, wine or hard liquor (for example, vodka, whiskey, or gin)?	39
74	How old were you when you first: began drinking alcoholic beverages regularly, that is, at least once or twice a month?	40
75	How old were you when you first: used Daztrex?	40
76	How old were you when you first: got suspended from school?	41
77	How old were you when you first: got arrested?	41
78	How old were you when you first: carried a handgun?	42
79	How old were you when you first: used e-cigarettes, e-cigars, or e-hookahs?	42
80	How old were you when you first: belonged to a gang?	43
81	How old were you when you first: used prescription drugs not prescribed to you?	43
82	How wrong do you think it is for someone your age to: take a handgun to school?	44
83	How wrong do you think it is for someone your age to: steal anything?	44
84	How wrong do you think it is for someone your age to: steal anything: with someone?	44
85	How wrong do you think it is for someone your age to: attack	44
	someone with the idea of seriously hurting them?	45
86	How wrong do you think it is for someone your age to: stay away from school all day when their parents think they are at school?	45
87	How wrong do you think it is for someone your age to: drink beer, wine or hard liquor (for example, vodka, whiskey, or gin) regularly? .	45
88	How wrong do you think it is for someone your age to: smoke cigarettes?	46
89	How wrong do you think it is for someone your age to: smoke marijuana?	46

90	How wrong do you think it is for someone your age to: use prescription drugs or non-prescription drugs for the purpose of getting	
	high?	46
91	How wrong do you think it is for someone your age to: use synthetic marijuana (K2, spice) or bath salts?	47
92	How wrong do you think it is for someone your age to: use LSD, cocaine, amphetamines or another illegal drug?	47
93	How wrong do you think it is for someone your age to: use ecigarettes, e-cigars or e-hookahs?	47
94	At school during the past 12 months, did you receive help from the	48
95	How many times in the past year (12 months) have you: been	
96	suspended from school?	48
97	handgun?	48
	drugs?	49
98	How many times in the past year (12 months) have you: stolen or tried to steal a motor vehicle such as a car or motorcycle?	49
99	How many times in the past year (12 months) have you: participated in clubs, organizations or activities at school?	50
100	How many times in the past year (12 months) have you: been arrested?	5(
101	How many times in the past year (12 months) have you: attacked someone with the idea of seriously hurting them?	51
102	How many times in the past year (12 months) have you: been drunk or high at school?	51
103	How many times in the past year (12 months) have you: taken a handgun to school?	52
104	Are you currently on probation, or assigned a probation officer with Juvenile Court?	52
105	Have you ever belonged to a gang?	52
106	If you have ever belonged to a gang, did that gang have a name?	53
107	You are at a party at someone's house, and one of your friends offers	
	you a drink containing alcohol. What would you say or do?	53
108	How often do you attend religious services or activities?	53
109	I think sometimes it's okay to cheat at school	54
110	It is important to think before you act	54
111	Sometimes I think that life is not worth it.	54
112	At times I think I am no good at all	55
113	All in all, I am inclined to think that I am a failure.	55
114	In the past year, have you felt depressed or sad MOST days, even	
	if you felt okay sometimes?	55
115	It is all right to beat up people if they start the fight	56
116	I think it is okay to take something without asking if you can get	_
	away with it	56

117	Where do you get the most information about living a drug and alcohol free life? Parents/guardians	56
118	Where do you get the most information about living a drug and	
110	alcohol free life? Friends	57
119	Where do you get the most information about living a drug and alcohol free life? Family members	57
120	Where do you get the most information about living a drug and alcohol free life? School	57
121	Where do you get the most information about living a drug and	31
121	alcohol free life? Internet	58
122	Where do you get the most information about living a drug and	
	alcohol free life? TV	58
123	Where do you get the most information about living a drug and	
	alcohol free life? Social media	58
124	How much do you think people risk harming themselves (physically or in other ways) if they: smoked one or more packs of cigarettes	
	per day?	59
125	How much do you think people risk harming themselves (physically	
	or in other ways) if they: try marijuana once or twice?	59
126	How much do you think people risk harming themselves (physically	
	or in other ways) if they: smoke marijuana once or twice a week? .	59
127	How much do you think people risk harming themselves (physically	
	or in other ways) if they: take one or two drinks of an alcoholic	
	beverage (beer, wine, liquor) nearly every day?	60
128	How much do you think people risk harming themselves (physically	
	or in other ways) if they: have five or more drinks of an alcoholic	
	beverage once or twice a weekend?	60
129	How much do you think people risk harming themselves (physically	
	or in other ways) if they: use prescription drugs that are not pre-	60
120	scribed to them?	60
130	How much do you think people risk harming themselves (physically	61
131	or in other ways) if they: use non-prescription drugs to get high? How much do you think people risk harming themselves (physically	01
131	or in other ways) if they: use e-cigarettes, e-cigars, or e-hookahs?	61
132	Have you ever used smokeless tobacco (chew, snuff, plug, dipping	01
152	tobacco, or chewing tobacco)?	61
133	How often have you used smokeless tobacco during the past 30 days?	62
	Have you ever smoked cigarettes?	62
135	How frequently have you smoked cigarettes during the past 30 days?	62
136	Which statement best describes rules about smoking inside your	<b>-</b>
	home or your family cars?	63
137	Have you ever used e-cigarettes, e-cigars, or e-hookahs?	63
138	How frequently have you used e-cigarettes, e-cigars, or e-hookahs?	64
139	During this school year, were you taught in any of your classes about	
	the dangers of tobacco use?	64

140	During the past 12 months, have you participated in any community activities to discourage people your age from using cigarettes, chew-	
141	ing tobacco, snuff, dip or cigars, e-cigarettes, e-cigars, or e-hookahs? Think back over the last two weeks. How many times have you had	64
	five or more alcoholic drinks in a row?	65
142	During the past 30 days, how many times did you ride in a car or other vehicle driven by someone who had been drinking alcohol or	6.5
143	using drugs to get high?	65
144	get high?	65 66
145	did you usually get it?	66
146	How do you feel about someone your age having one or two drinks of an alcoholic beverage nearly every day?	67
147	On how many occasions have you had alcoholic beverages (beer, wine or hard liquor) to drink in your lifetime - more than just a few	
148	on how many occasions have you drunk one of more drinks of an alcoholic beverage during the past 30 days?	67 67
149	On how many occasions have you used marijuana (grass, pot) or hashish (hash, hash oil) in your lifetime?	68
150	On how many occasions have you used marijuana (grass, pot) or hashish (hash, hash oil) during the past 30 days?	68
151	On how many occasions have you used LSD or other psychedelics in your lifetime?	68
152	On how many occasions have you used LSD or other psychedelics during the past 30 days?	69
153	On how many occasions have you used cocaine or crack in your lifetime?	69
154	On how many occasions have you used cocaine or crack during the past 30 days?	69
155	On how many occasions have you sniffed glue, breathed the contents of an aerosol spray can, or inhaled other gases or sprays, in order to get high in your lifetime?	70
156	On how many occasions have you sniffed glue, breathed the contents of an aerosol spray can, or inhaled other gases or sprays, in order to get high during the past 30 days?	70
157	On how many occasions have you used Daztrex in your lifetime?	71
158	On how many occasions have you used Daztrex during the past 30	, 1
	days?	71
159	On how many occasions have you used synthetic marijuana (K2, spice) in your lifetime?	71

160	On how many occasions have you used synthetic marijuana (K2, spice) during the past 30 days?	72	177	If you used prescription drugs or over the counter drugs without a doctor telling you to use it or for the purpose of getting high, where	
161	On how many occasions have you used methamphetamines (meth,	12		did you get these drugs? - Bought or took from store or shop	78
101	speed, crank, crystal meth) in your lifetime?	72	178	If you used prescription drugs or over the counter drugs without a	10
162	On how many occasions have you used methamphetamines (meth,	'-	170	doctor telling you to use it or for the purpose of getting high, where	
102	speed, crank, crystal meth) in the past 30 days?	72		did you get these drugs? - Got from parents with permission	79
163	On how many occasions have you used other chemical products	'-	179	If you used prescription drugs or over the counter drugs without a	
-00	(bath salts, plant food, etc.) in your lifetime?	73	2,0	doctor telling you to use it or for the purpose of getting high, where	
164	On how many occasions have you used other chemical products	, ,		did you get these drugs? - Got from home without permission	79
10.	(bath salts, plant food, etc.) during the past 30 days?	73	180	If you used prescription drugs or over the counter drugs without a	
165	On how many occasions have you used heroin or other opiates in		100	doctor telling you to use it or for the purpose of getting high, where	
-00	your lifetime?	73		did you get these drugs? - Got from relative with permission	79
166	On how many occasions have you used heroin or other opiates during		181	If you used prescription drugs or over the counter drugs without a	
100	the past 30 days?	74	101	doctor telling you to use it or for the purpose of getting high, where	
167	On how many occasions have you used MDMA ('X', 'E', or ecstasy)	٠. ا		did you get these drugs? - Got from relative without permission	79
101	in your lifetime?	74	182	If you used prescription drugs or over the counter drugs without a	
168	On how many occasions have you used MDMA ('X', 'E', or ecstasy)	· ·	102	doctor telling you to use it or for the purpose of getting high, where	
100	during the past 30 days?	74		did you get these drugs? - Got from friend's home with permission .	80
169	On how many occasions have you taken prescription drugs (such as	٠. ا	183	If you used prescription drugs or over the counter drugs without a	00
-00	Valium, Xanax, Ritalin, Adderall, OxyContin, Darvocet, or sleeping			doctor telling you to use it or for the purpose of getting high, where	
	pills) not prescribed to you in your lifetime?	75		did you get these drugs? - Got from friend's home without permission	80
170	On how many occasions have you taken prescription drugs (such as		184	If you used prescription drugs or over the counter drugs without a	
	Valium, Xanax, Ritalin, Adderall, OxyContin, Darvocet, or sleeping			doctor telling you to use it or for the purpose of getting high, where	
	pills) not prescribed to you during the past 30 days?	75		did you get these drugs? - Got from friend at school	80
171	On how many occasions have you taken non-prescription medicines		185	If you used prescription drugs or over the counter drugs without a	
	such as diet pills (for example, Dietac, Dexatrim or Prolamine),			doctor telling you to use it or for the purpose of getting high, where	
	stay-awake pills (for example No-Doz, Vivarin, or Wake), or cough				80
	or cold medicines (robos, DXM, etc.) to get high in your lifetime?	76	186	If you used prescription drugs or over the counter drugs without a	
172	On how many occasions have you taken non-prescription medicines			doctor telling you to use it or for the purpose of getting high, where	
	such as diet pills (for example, Dietac, Dexatrim or Prolamine),			did you get these drugs? - Got from friend, elsewhere	81
	stay-awake pills (for example No-Doz, Vivarin, or Wake), or cough		187	If you used prescription drugs or over the counter drugs without a	
	or cold medicines (robos, DXM, etc.) to get high during the past			doctor telling you to use it or for the purpose of getting high, where	
	30 days?	76		did you get these drugs? - Got from internet sale	81
173	On how many occasions have you been drunk or very high from		188	During the last month, about how many marijuana cigarettes, or	
	drinking alcoholic beverages during the past 30 days?	77		the equivalent, did you smoke a day, on the average?	81
174	On how many occasions have you drunk flavored alcoholic bev-		189	How wrong do your friends feel it would be for YOU to: have one	
	erages, sometimes called 'alcopops' (like Mike's Hard Lemonade,			or two drinks of an alcoholic beverage nearly every day?	82
	Smirnoff Ice, Bacardi Breezers, etc.) in your lifetime?	77	190	How wrong do your friends feel it would be for YOU to: smoke	
175	On how many occasions have you drunk flavored alcoholic bev-			tobacco?	82
	erages, sometimes called 'alcopops' (like Mike's Hard Lemonade,		191	How wrong do your friends feel it would be for YOU to: smoke	
	Smirnoff Ice, Bacardi Breezers, etc.) during the past 30 days?	78		marijuana?	82
176	If you used prescription drugs or over the counter drugs without a		192	How wrong do your friends feel it would be for YOU to: use pre-	
	doctor telling you to use it or for the purpose of getting high, where	70	100	scription drugs not prescribed to you?	83
	did you get these drugs? - Did not use	78	193	How wrong would most adults (over 21) in your neighborhood think	00
				it is for kids your age: to use marijuana?	83

194	How wrong would most adults (over 21) in your neighborhood think it is for kids your age: to drink alcohol?	83
195	How wrong would most adults (over 21) in your neighborhood think	
100	it is for kids your age: to smoke cigarettes?	84
196	How much do each of the following statements describe your neighborhood? crime and/or drug selling	84
197	How much do each of the following statements describe your neigh-	04
	borhood? fights	84
198	How much do each of the following statements describe your neigh-	
	borhood? lots of empty or abandoned buildings	85
199	How much do each of the following statements describe your neigh-	٥٦
200	borhood? lots of graffiti	85 85
201	If a kid smoked marijuana in your neighborhood would he or she be	03
	caught by the police?	86
202	If a kid drank some beer, wine or hard liquor (for example, vodka,	
	whiskey, or gin) in your neighborhood would he or she be caught by	
202	the police?	86
203	If a kid carried a handgun in your neighborhood would he or she be caught by the police?	86
204	If you wanted to get some cigarettes, how easy would it be for you	00
	to get some?	87
205	If you wanted to get some beer, wine or hard liquor (for example,	
	vodka, whiskey, or gin), how easy would it be for you to get some? .	87
206	If you wanted to get a drug like cocaine, LSD, or amphetamines,	07
207	how easy would it be for you to get some?	87
201	get one?	88
208	If you wanted to get some marijuana, how easy would it be for you	
	to get some?	88
209	If you wanted to get prescription drugs for the purpose of getting	
210	high, how easy would it be for you to get some?	88
210	If you wanted to get synthetic marijuana such as K2 or chemical products such as bath salts to get high, how easy would it be for	
	you to get some?	89
211	If you wanted to get steroids to use or to enhance athletic perfor-	
	mance, how easy would it be for you to get some?	89
212	If you wanted to get e-cigarettes, e-cigars, or e-hookahs, how easy	
212	would it be for you to get some?	89
213	During the past 12 months, have you participated in any alcohol prevention programs or seen any alcohol prevention messages in	
	your school or community? Yes, a school-based program focused	
	on preventing underage drinking and/or drinking and driving.	90

214	During the past 12 months, have you participated in any alcohol prevention programs or seen any alcohol prevention messages in your school or community? Yes, a community-based program focused	
	on preventing underage drinking and/or drinking and driving (for	
	example, through your church or temple or through youth groups	90
215	like Boys and Girls Club or 4-H)	90
210	prevention programs or seen any alcohol prevention messages in your	
	school or community? Yes, a media campaign addressing underage	
	drinking and/or drinking and driving (for example, newspaper ads,	00
216	posters, pamphlets, radio, TV)	90
210	prevention programs or seen any alcohol prevention messages in	
	your school or community? No	90
217	How wrong do your parents feel it would be for YOU to: have one	
218	or two drinks of an alcoholic beverate nearly every day?	91
210	tobacco?	91
219	How wrong do your parents feel it would be for YOU to: smoke	-
	marijuana?	91
220	How wrong do your parents feel it would be for YOU to: use prescription drugs not prescribed to you?	92
221		92
	something worth more than \$5?	92
222	How wrong do your parents feel it would be for YOU to: draw	
	graffiti, write things, or draw pictures on buildings or other property (without the owner's permission)?	92
223		92
	fight with someone?	93
224	During the past 12 months, have you talked with at least one of your	
	parents about the dangers of underage drinking and/or drinking and driving? By parents, we mean either your biological parents,	
	adoptive parents, stepparents, or adult guardians - whether or not	
	they live with you	93
225	The state of the s	93
226	People in my family have serious arguments about the same things, and often insult or yell at each other	94
227	When I am not at home, one of my parents knows where I am and	94
	who I am with.	94
228	My family has clear rules about alcohol and drug use	94
229		95
230 231	My parents ask if I've gotten my homework done	95 95
232	Do you know how to properly dispose of leftover prescription drugs?	96

233	Have any of your brothers or sisters ever: drunk beer, wine or hard	
	liquor (for example, vodka, whiskey or gin)?	96
234	Have any of your brothers or sisters ever: smoked marijuana?	96
235	Have any of your brothers or sisters ever: smoked cigarettes?	96
236	Have any of your brothers or sisters ever: taken a handgun to school?	97
237	Have any of your brothers or sisters ever: been suspended or expelled	
•	from school?	97
238	Have any of your brothers or sisters ever: used e-cigarettes, e-cigars	
	or e-hookahs?	97
239	Have any of your brothers or sisters ever: used prescription drugs	
	not prescribed to him/her?	97
240	Have you changed homes in the past year (the last 12 months)?	98
241	How many times have you changed homes since kindergarten?	98
242	Have you changed schools (including changing from elementary to	
	middle and middle to high school) in the past year?	98
243	How many times have you changed schools since kindergarten (in-	
	cluding changing from elementary to middle and middle to high	
	school)?	99
244	Has anyone in your family ever had severe alcohol or drug problems?	99
245	About how many adults (over 21) have you known personally who	
	in the past year have: used marijuana, crack, cocaine, or other drugs?	99
246	About how many adults (over 21) have you known personally who	
	in the past year have: sold or dealt drugs?	100
247	About how many adults (over 21) have you known personally who	
	in the past year have: done other things that could get them in	
	trouble with the police, like stealing, selling stolen goods, mugging	
	or assaulting others, etc.?	100
248	About how many adults (over 21) have you known personally who	
	in the past year have: gotten drunk or high?	100
249	Have you seen or heard information about underage drinking in the	
	past 12 months from the following sources? Radio	101
250	Have you seen or heard information about underage drinking in the	
	past 12 months from the following sources? TV	101
251	Have you seen or heard information about underage drinking in the	
	past 12 months from the following sources? Print. This includes	
	information on underage drinking you may have seen in the news-	
	paper, on a billboard, in pamphlets, on stickers, etc	l
252	Have you seen or heard information about underage drinking in the	.01
232	past 12 months from the following sources? Website or social me-	
	dia? (Facebook, Myspace, website, etc.)	I N 1
253	The next questions ask about your opinions of the information you	LOI
در_	saw or heard. If you have seen or heard more than one ad, please	
	think about your favorite ad when answering these questions. The	
	information about underage drinking that I saw or heard was con-	
		102
	VIIICHIP	11/

254	The next questions ask about your opinions of the information you saw or heard. If you have seen or heard more than one ad, please think about your favorite ad when answering these questions. The	
	information about underage drinking that I saw or heard grabbed	100
255	my attention.	. 102
255	The next questions ask about your opinions of the information you saw or heard. If you have seen or heard more than one ad, please think about your favorite ad when answering these questions. The	
	information about underage drinking that I saw or heard said something important to me.	. 102
256	The next questions ask about your opinions of the information you saw or heard. If you have seen or heard more than one ad, please think about your favorite ad when answering these questions. Seeing or hearing this information about underage drinking made me want	
	to stop or decrease my drinking.	. 103
257		

### List of Figures

1	Grade Chart														12
2	Gender Chart														13
3	Age Chart														14
4	Ethnic Origin Chart														15

#### 1 INTRODUCTION

This report was generated from data collected on the 2016 Arkansas Prevention Needs Assessment Student Survey. This report contains basic frequency tables of all data collected and graphs on the selected demographic variables of grade, gender, age and ethnic origin. The graph on ethnic origin is represented as a bar chart rather than as a pie chart. This is because students were allowed to mark more than one response for ethnic origin as opposed to being allowed to mark only one response. The bars represent the percent of students who marked each of the ethnic categories.

Questions regarding the information found in this report can be directed to:

#### International Survey Associates dba Pride Surveys

Mr. Jay Gleaton 2140 Newmarket Parkway Suite 116 Marietta, GA 30067

Telephone: (800) 279-6361 Fax: (770) 726-9327

Website: http://www.pridesurveys.com

## **Grade Chart**

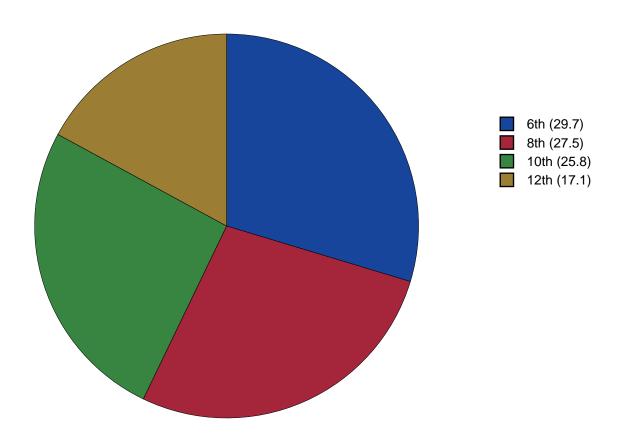


Figure 1: Grade Chart

### **Gender Chart**

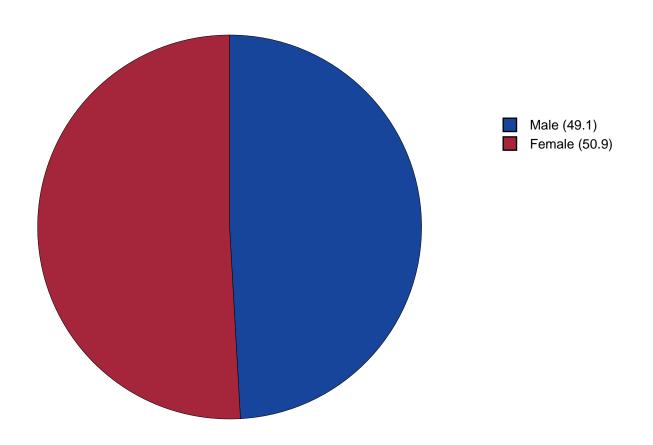


Figure 2: Gender Chart

# Age Chart

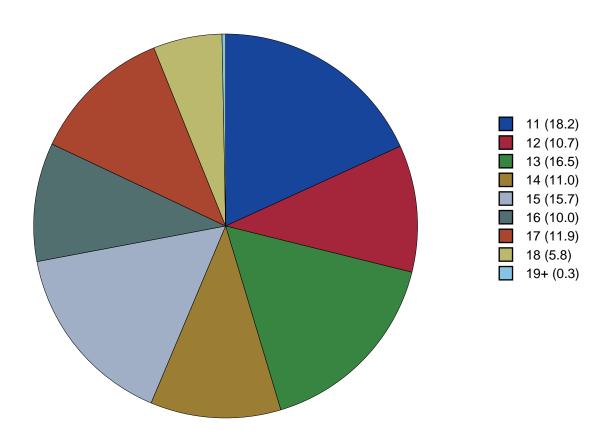


Figure 3: Age Chart

# **Ethnic Origin Chart**

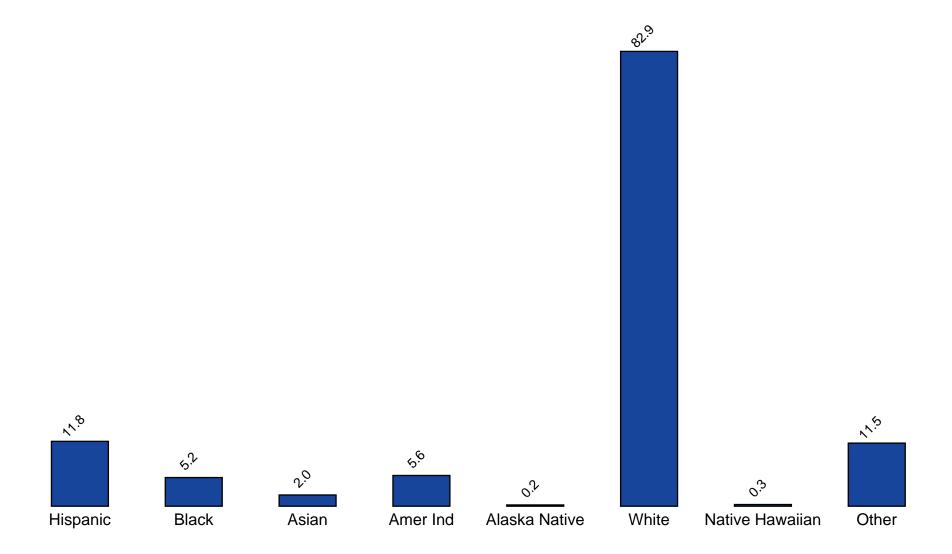


Figure 4: Ethnic Origin Chart

#### 2 PERCENTAGE TABLES

The following tables contain frequency distribution detailing how your students responded to each question on the survey. The tables appear in the same order as the questions on the survey. The tables include breakdowns by grade level as well as overall percentages. The *N* of *Valid* row is a frequency count of the number of valid responses to each question for each grade and overall. The *N* of *Miss* row is a frequency count of the number of invalid(marked more than one response) or missing (i.e. did not respond) responses to each question for each grade and overall.

For the questions that allowed more than one response (i.e. race, live with, etc.) each response becomes a separate table. If a student did not mark the response, that was counted as a NO response, and if they did mark the response, that was counted as a YES response. Since a non response is a valid response for these questions, the *N of Miss* will always be zero for these questions.

Table 1: Sex

Response	6	8	10	12	Total	
Male	49.1	50.0	51.8	43.8	49.1	
Female	50.9	50.0	48.2	56.2	50.9	
N of Valid	391	358	338	224	1311	
N of Miss	1	5	3	2	11	

Table 2: Age

Response	6	8	10	12	Total	
10 or younger	0.0	0.0	0.0	0.0	0.0	
11	61.4	0.0	0.0	0.0	18.2	
12	36.0	0.3	0.0	0.0	10.7	
13	2.6	57.7	0.0	0.0	16.5	
14	0.0	39.6	0.6	0.0	11.0	
15	0.0	2.5	58.1	0.0	15.7	
16	0.0	0.0	38.1	0.4	10.0	
17	0.0	0.0	3.2	64.2	11.9	
18	0.0	0.0	0.0	33.6	5.8	
19 or older	0.0	0.0	0.0	1.8	0.3	
N of Valid	389	359	341	226	1315	
N of Miss	3	4	0	0	7	

Table 3: Are you Hispanic or Latino?

Response	6	8	10	12	Total	
No	87.9	84.3	87.8	95.1	88.2	
Yes	12.1	15.7	12.2	4.9	11.8	
N of Valid	371	338	335	225	1269	
N of Miss	21	25	6	1	53	

Table 4: What is your race? Black or African American

Response	6	8	10	12	Total
No	93.1	94.8	96.5	95.1	94.8
Yes	6.9	5.2	3.5	4.9	5.2
N of Valid	392	363	341	226	1322
N of Miss	0	0	0	0	0

Table 5: What is your race? Asian

Response	6	8	10	12	Total	
No	98.0	98.3	97.9	97.3	98.0	
Yes	2.0	1.7	2.1	2.7	2.0	
N of Valid	392	363	341	226	1322	
N of Miss	0	0	0	0	0	

Table 6: What is your race? American Indian

Response	6	8	10	12	Total
No	92.1	93.9	95.9	96.9	94.4
Yes	7.9	6.1	4.1	3.1	5.6
N of Valid	392	363	341	226	1322
N of Miss	0	0	0	0	0

Table 7: What is your race? Alaska Native

Response	6	8	10	12	Total
No	99.5	99.7	100.0	100.0	99.8
Yes	0.5	0.3	0.0	0.0	0.2
N of Valid	392	363	341	226	1322
N of Miss	0	0	0	0	0

Table 8: What is your race? White

Response	6	8	10	12	Total	
No	21.2	18.7	16.1	8.8	17.1	
Yes	78.8	81.3	83.9	91.2	82.9	
N of Valid	392	363	341	226	1322	
N of Miss	0	0	0	0	0	

Table 9: What is your race? Native Hawaiian or Other Pacific Islander

Response	6	8	10	12	Total	
No	100.0	99.4	99.4	100.0	99.7	
Yes	0.0	0.6	0.6	0.0	0.3	
N of Valid	392	363	341	226	1322	
N of Miss	0	0	0	0	0	

Table 10: What is your race? Other

Response	6	8	10	12	Total	
No	85.5	86.0	89.4	96.5	88.5	
Yes	14.5	14.0	10.6	3.5	11.5	
N of Valid	392	363	341	226	1322	
N of Miss	0	0	0	0	0	

Table 11: What is the highest level of schooling completed by your mother or father?

Response	6	8	10	12	Total
Completed grade school or less	3.7	3.4	1.2	1.4	2.6
Some high school	4.0	4.6	8.3	13.5	6.9
Completed high school	10.3	12.0	14.8	15.8	12.9
Some college	10.8	9.7	17.8	18.0	13.6
Completed college	21.2	31.8	34.6	26.6	28.5
Graduate or professional school after col-	9.8	8.9	9.8	13.1	10.1
lege					
Don't know	38.4	27.5	13.3	9.9	23.9
Does not apply	1.9	2.0	0.3	1.8	1.
N of Valid	378	349	338	222	128
N of Miss	14	14	3	4	3

Table 12: Think of where you live most of the time. Which of the following people live there with you? Mother

Response	6	8	10	12	Total	
No	13.8	14.6	17.3	19.9	16.0	
Yes	86.2	85.4	82.7	80.1	84.0	
N of Valid	392	363	341	226	1322	
N of Miss	0	0	0	0	0	

Table 13: Think of where you live most of the time. Which of the following people live there with you? Stepmother

Response	6	8	10	12	Total	
No	93.9	92.0	92.1	95.1	93.1	
Yes	6.1	8.0	7.9	4.9	6.9	
N of Valid	392	363	341	226	1322	
N of Miss	0	0	0	0	0	

Table 14: Think of where you live most of the time. Which of the following people live there with you? Foster Mother

Response	6	8	10	12	Total	
No	99.2	98.9	99.1	97.3	98.8	
Yes	8.0	1.1	0.9	2.7	1.2	
N of Valid	392	363	341	226	1322	
N of Miss	0	0	0	0	0	

Table 15: Think of where you live most of the time. Which of the following people live there with you? Grandmother

Response	6	8	10	12	Total			
No	84.2	90.4	88.9	94.2	88.8			
Yes	15.8	9.6	11.1	5.8	11.2			
N of Valid	392	363	341	226	1322			
N of Miss	0	0	0	0	0			

Table 16: Think of where you live most of the time. Which of the following people live there with you? Aunt

Response	6	8	10	12	Total
No	94.4	97.0	97.7	98.2	96.6
Yes	5.6	3.0	2.3	1.8	3.4
N of Valid	392	363	341	226	1322
N of Miss	0	0	0	0	0

Table 17: Think of where you live most of the time. Which of the following people live there with you? Father

Response	6	8	10	12	Total	
No	39.3	32.5	41.9	46.0	39.3	
Yes	60.7	67.5	58.1	54.0	60.7	
N of Valid	392	363	341	226	1322	
N of Miss	0	0	0	0	0	

Table 18: Think of where you live most of the time. Which of the following people live there with you? Stepfather

Response	6	8	10	12	Total	
No	83.2	84.3	85.0	83.2	84.0	
Yes	16.8	15.7	15.0	16.8	16.0	
N of Valid	392	363	341	226	1322	
N of Miss	0	0	0	0	0	

Table 19: Think of where you live most of the time. Which of the following people live there with you? Foster Father

Response	6	8	10	12	Total	
No	99.0	99.4	99.4	97.8	99.0	
Yes	1.0	0.6	0.6	2.2	1.0	
N of Valid	392	363	341	226	1322	
N of Miss	0	0	0	0	0	

Table 20: Think of where you live most of the time. Which of the following people live there with you? Grandfather

Response	6	8	10	12	Total
No	92.3	94.2	95.6	96.5	94.4
Yes	7.7	5.8	4.4	3.5	5.6
N of Valid	392	363	341	226	1322
N of Miss	0	0	0	0	0

Table 21: Think of where you live most of the time. Which of the following people live there with you? Uncle

Response	6	8	10	12	Total	
No	94.6	95.9	97.4	98.7	96.4	
Yes	5.4	4.1	2.6	1.3	3.6	
N of Valid	392	363	341	226	1322	
N of Miss	0	0	0	0	0	

Table 22: Think of where you live most of the time. Which of the following people live there with you? Other Adults

Response	6	8	10	12	Total	
No	96.4	96.4	97.9	97.3	97.0	
Yes	3.6	3.6	2.1	2.7	3.0	
N of Valid	392	363	341	226	1322	
N of Miss	0	0	0	0	0	

Table 23: Think of where you live most of the time. Which of the following people live there with you? Brother(s)

Response	6	8	10	12	Total	
No	53.6	54.0	62.2	67.3	58.2	
Yes	46.4	46.0	37.8	32.7	41.8	
N of Valid	392	363	341	226	1322	
N of Miss	0	0	0	0	0	

Table 24: Think of where you live most of the time. Which of the following people live there with you? Stepbrother(s)

Response	6	8	10	12	Total
No	92.1	91.7	95.0	96.0	93.4
Yes	7.9	8.3	5.0	4.0	6.6
N of Valid	392	363	341	226	1322
N of Miss	0	0	0	0	0

Table 25: Think of where you live most of the time. Which of the following people live there with you? Sister(s)

Response	6	8	10	12	Total	
No	50.0	51.0	61.6	69.9	56.7	
Yes	50.0	49.0	38.4	30.1	43.3	
N of Valid	392	363	341	226	1322	
N of Miss	0	0	0	0	0	

Table 26: Think of where you live most of the time. Which of the following people live there with you? Stepsister(s)

Response	6	8	10	12	Total
No	94.1	95.0	96.8	96.9	95.5
Yes	5.9	5.0	3.2	3.1	4.5
N of Valid	392	363	341	226	13
N of Miss	0	0	0	0	

Table 27: Think of where you live most of the time. Which of the following people live there with you? Other Children

Response	6	8	10	12	Total	
No	96.7	97.5	94.1	91.2	95.3	
Yes	3.3	2.5	5.9	8.8	4.7	
N of Valid	392	363	341	226	1322	
N of Miss	0	0	0	0	0	

Table 28: In my school, students have lots of chances to help decide things like class activities and rules.

Response	6	8	10	12	Total
NO!	12.9	6.5	8.6	11.1	9.7
no	27.7	27.8	34.2	33.8	30.5
yes	45.4	53.5	44.0	43.1	46.9
YES!	14.0	12.2	13.1	12.0	12.9
N of Valid	379	353	336	225	1293
N of Miss	13	10	5	1	29

Table 29: Teachers ask me to work on special classroom projects.

Response	6	8	10	12	Total	
NO!	10.2	7.4	8.6	7.6	8.6	
no	30.5	43.3	41.7	37.2	38.0	
yes	45.4	41.3	42.6	46.6	43.8	
YES!	13.8	8.0	7.1	8.5	9.6	
N of Valid	383	349	336	223	1291	
N of Miss	9	14	5	3	31	

Table 30: My teacher(s) notices when I am doing a good job and lets me know about it.

Response	6	8	10	12	Total	
NO!	3.6	5.1	4.5	5.8	4.6	
no	18.8	23.6	31.6	25.4	24.6	
yes	50.5	50.6	51.0	50.9	50.7	
YES!	27.1	20.8	12.8	17.9	20.1	
N of Valid	384	356	335	224	1299	
N of Miss	8	7	6	2	23	

Table 31: There are lots of chances for students in my school to get involved in sports, clubs, and other school activities outside of class.

Response	6	8	10	12	Total
NO!	2.6	1.4	0.6	1.8	1.6
no	5.4	4.7	4.2	5.3	4.9
yes	31.3	26.9	36.6	43.1	33.5
YES!	60.6	66.9	58.6	49.8	60.0
N of Valid	386	360	336	225	1307
N of Miss	6	3	5	1	15

Table 32: There are lots of chances for students in my school to talk with a teacher one-on-one.

Response	6	8	10	12	Total	
NO!	2.9	2.0	5.1	3.1	3.2	
no	14.7	14.7	18.5	16.5	16.0	
yes	47.5	53.8	53.3	54.0	51.9	
YES!	34.9	29.5	23.2	26.3	28.9	
N of Valid	381	353	336	224	1294	
N of Miss	11	10	5	2	28	

Table 33: I feel safe at my school.

Response	6	8	10	12	Total		
NO!	6.1	3.6	4.5	5.8	4.9		
no	7.9	12.3	12.3	7.1	10.1		
yes	33.5	46.6	53.3	58.5	46.6		
YES!	52.5	37.4	29.9	28.6	38.4		
N of Valid	379	358	334	224	1295		
N of Miss	13	5	7	2	27		

Table 34: The school lets my parents know when I have done something well.

Response	6	8	10	12	Total	
NO!	11.2	17.1	20.0	19.7	16.6	
no	29.9	42.3	48.4	40.4	39.9	
yes	40.9	30.0	26.6	31.4	32.6	
YES!	18.0	10.6	5.1	8.5	11.0	
N of Valid	384	350	335	223	1292	
N of Miss	8	13	6	3	30	

Table 35: My teachers praise me when I work hard in school.

Response	6	8	10	12	Total	
NO!	10.9	14.5	18.0	13.4	14.2	
no	29.8	42.0	42.3	34.8	37.2	
yes	43.6	34.5	35.7	42.0	38.8	
YES!	15.7	9.0	3.9	9.8	9.8	
N of Valid	376	345	333	224	1278	
N of Miss	16	18	8	2	44	

Table 36: Are your school grades better than the grades of most students in your class?

Response	6	8	10	12	Total	
NO!	9.3	4.3	6.9	4.0	6.4	
no	32.1	25.9	30.2	19.2	27.7	
yes	43.5	54.8	44.9	52.7	48.6	
YES!	15.1	15.1	18.0	24.1	17.4	
N of Valid	377	352	334	224	1287	
N of Miss	15	11	7	2	35	

Table 37: I have lots of chances to be part of class discussions or activities.

Response	6	8	10	12	Total	
NO!	3.6	2.8	2.1	3.6	3.0	
no	14.0	14.0	11.6	12.9	13.2	
yes	41.6	52.2	62.7	62.9	53.6	
YES!	40.8	30.9	23.6	20.5	30.2	
N of Valid	385	356	335	224	1300	
N of Miss	7	7	6	2	22	

Table 38: Now thinking back over the past year in school, how often did you: enjoy being in school?

Response	6	8	10	12	Total	
Never	5.9	6.4	10.4	12.1	8.2	
Seldom	11.0	10.6	15.1	20.1	13.5	
Sometimes	27.4	37.6	42.3	33.0	35.0	
Often	31.8	29.0	24.6	25.9	28.1	
Almost always	23.8	16.4	7.7	8.9	15.1	
N of Valid	390	359	338	224	1311	
N of Miss	2	4	3	2	11	

Table 39: Now thinking back over the past year in school, how often did you: hate being in school?

Response	6	8	10	12	Total
Never	13.0	9.5	5.0	7.6	9.0
Seldom	34.4	31.7	16.5	21.0	26.7
Sometimes	27.1	31.1	42.2	35.3	33.5
Often	15.6	16.8	23.6	23.2	19.3
Almost always	9.9	10.9	12.7	12.9	11.4
N of Valid	384	357	339	224	1304
N of Miss	8	6	2	2	18

Table 40: Now thinking back over the past year in school, how often did you: try to do your best work in school?

Response	6	8	10	12	Total	
Never	0.0	0.8	0.9	1.3	0.7	
Seldom	1.3	1.4	2.4	3.6	2.0	
Sometimes	3.9	7.3	16.0	13.5	9.6	
Often 1	6.1	27.5	37.6	31.8	27.5	
Almost always 7	8.7	62.9	43.2	49.8	60.1	
N of Valid	380	356	338	223	1297	
N of Miss	12	7	3	3	25	

Table 41: How often do you feel that the school work you are assigned is meaningful and important?

Response	6	8	10	12	Total	
Never	4.1	4.8	6.3	11.2	6.1	
Seldom	9.8	14.1	23.9	26.0	17.4	
Sometimes	20.4	31.5	38.5	34.1	30.4	
Often	28.9	31.3	23.9	21.5	27.0	
Almost always	36.9	18.3	7.5	7.2	19.1	
N of Valid	388	355	335	223	1301	
N of Miss	4	8	6	3	21	

Table 42: Putting them all together, what were your grades like last year?

Response	6	8	10	12	Total
Mostly F's	0.5	1.7	1.5	0.0	1.0
Mostly D's	1.9	0.9	3.9	2.7	2.3
Mostly C's	17.9	10.4	19.9	12.2	15.4
Mostly B's	39.7	38.3	37.7	34.2	37.8
Mostly A's	39.9	48.7	37.0	50.9	43.5
N of Valid	368	347	332	222	1269
N of Miss	24	16	9	4	53

Table 43: How important do you think the things you are learning in school are going to be for your later life?

Response	6	8	10	12	Total	
Very important	52.3	28.3	13.1	11.6	28.6	
Quite important	21.9	24.7	23.4	19.6	22.7	
Fairly important	18.0	28.9	35.3	29.5	27.4	
Slightly important	5.4	13.6	24.0	30.8	16.8	
Not at all important	2.3	4.4	4.2	8.5	4.4	
N of Valid	388	360	337	224	1309	
N of Miss	4	3	4	2	13	

Table 44: Do your parents care about your skipping or cutting school?

Response	6	8	10	12	Total	
Yes	96.1	98.6	95.5	89.2	95.5	
No	3.9	1.4	4.5	10.8	4.5	
N of Valid	388	356	336	223	1303	
N of Miss	4	7	5	3	19	

Table 45: During the LAST FOUR WEEKS how many whole days of school have you missed because you skipped or 'cut'?

Response	6	8	10	12	Total
None	69.7	73.5	74.2	71.7	72.2
1	13.1	9.7	11.3	9.9	11.2
2	8.7	5.8	5.0	6.7	6.7
3	4.4	4.5	3.9	5.4	4.4
4-5	3.3	5.6	3.9	3.6	4
6-10	0.5	0.3	0.9	1.3	
11 or more	0.3	0.6	0.9	1.3	
N of Valid	389	359	337	223	
N of Miss	3	4	4	3	

Table 46: What are the chances you would be seen as cool if you: smoked cigarettes?

Response	6	8	10	12	Total
No or very little chance	89.1	77.5	64.1	58.0	74.2
Little chance	6.2	11.8	17.5	22.3	13.4
Some chance	2.8	5.9	11.3	12.5	7.5
Pretty good chance	1.3	2.8	4.7	4.0	3.1
Very good chance	0.5	2.0	2.4	3.1	1.8
N of Valid	387	356	337	224	130
N of Miss	5	7	4	2	18

Table 47: What are the chances you would be seen as cool if you: worked hard at school?

Response	6	8	10	12	Total	
No or very little chance	5.7	8.4	10.1	11.7	8.6	
Little chance	8.5	15.2	20.2	20.7	15.4	
Some chance	12.4	18.5	26.8	30.2	20.8	
Pretty good chance	27.6	28.7	24.7	20.3	25.9	
Very good chance	45.9	29.2	18.2	17.1	29.3	
N of Valid	388	356	336	222	1302	
N of Miss	4	7	5	4	20	

Table 48: What are the chances you would be seen as cool if you: began drinking alcoholic beverages regularly, that is, at least once or twice a month?

Response	6	8	10	12	Total			
No or very little chance	86.8	73.9	52.1	42.3	66.7			
Little chance	7.3	13.4	16.1	16.2	12.8			
Some chance	3.1	6.7	12.8	16.2	8.8			
Pretty good chance	0.8	4.5	14.6	17.1	8.2			
Very good chance	2.1	1.4	4.5	8.1	3.5			
N of Valid	385	357	336	222	1300			
N of Miss	7	6	5	4	22			

Table 49: What are the chances you would be seen as cool if you: defended someone who was being bullied?

Response	6	8	10	12	Total	
No or very little chance	5.4	7.6	6.8	9.0	7.0	
Little chance	4.6	11.6	15.4	14.9	11.1	
Some chance	12.6	19.5	23.7	23.9	19.3	
Pretty good chance	22.4	25.4	29.7	26.6	25.8	
Very good chance	54.9	35.9	24.3	25.7	36.8	
N of Valid	388	354	337	222	1301	
N of Miss	4	9	4	4	21	

Table 50: What are the chances you would be seen as cool if you: smoked marijuana?

Response	6	8	10	12	Total			
No or very little chance	93.3	77.8	56.7	46.0	71.5			
Little chance	3.6	6.7	13.9	17.0	9.4			
Some chance	0.3	6.2	11.3	12.1	6.7			
Pretty good chance	0.5	4.8	8.0	14.3	6.0			
Very good chance	2.3	4.5	10.1	10.7	6.4			
N of Valid	387	356	337	224	1304			
N of Miss	5	7	4	2	18			

Table 51: What are the chances you would be seen as cool if you: carried a handgun?

Response	6	8	10	12	Total
No or very little chance	77.3	75.7	67.9	67.3	72.7
Little chance	11.9	11.9	15.2	12.1	12.8
Some chance	5.7	7.3	8.3	13.9	8.2
Pretty good chance	2.1	2.5	4.2	3.1	2.9
Very good chance	3.1	2.5	4.5	3.6	3.4
N of Valid	387	354	336	223	1300
N of Miss	5	9	5	3	22

Table 52: What are the chances you would be seen as cool if you: used e-cigarettes, e-cigars or e-hookahs?

Response	6	8	10	12	Total
No or very little chance	91.1	79.0	61.6	52.3	73.5
Little chance	4.7	7.6	14.6	14.4	9.7
Some chance	2.1	4.2	11.0	16.2	7.4
Pretty good chance	0.3	6.2	8.3	9.5	5.6
Very good chance	1.8	2.8	4.5	7.7	3.8
N of Valid	384	353	336	222	1295
N of Miss	8	10	5	4	27

Table 53: What are the chances you would be seen as cool if you: bullied someone or cyber bullied someone?

Response	6	8	10	12	Total
No or very little chance	87.8	81.6	78.9	77.2	82.0
Little chance	7.3	10.8	11.3	13.8	10.4
Some chance	1.6	3.7	5.7	6.2	4.0
Pretty good chance	1.6	1.7	2.7	1.3	1.
Very good chance	1.8	2.3	1.5	1.3	
N of Valid	386	353	336	224	
N of Miss	6	10	5	2	

Table 54: Think of your four best friends (the friends you feel closest to). In the past year (12 months), how many of your best friends have: participated in clubs, organizations or activities at school?

Response	6	8	10	12	Total	
0	7.6	9.5	9.9	12.1	9.5	
1	9.4	10.4	9.9	9.4	9.8	
2	16.4	16.8	21.9	17.5	18.1	
3	16.9	14.7	14.4	17.0	15.7	
4	49.7	48.6	44.0	43.9	46.9	
N of Valid	384	346	334	223	1287	
N of Miss	8	17	7	3	35	

Table 55: Think of your four best friends (the friends you feel closest to). In the past year (12 months), how many of your best friends have: smoked cigarettes?

Response	6	8	10	12	Total
0	92.1	85.9	60.7	50.2	75.0
1	6.1	8.1	18.0	14.8	11.2
2	0.8	2.6	8.4	14.8	5.7
3	0.3	1.4	6.0	4.0	2.7
4	0.8	2.0	6.9	16.1	5
N of Valid	379	347	333	223	12
N of Miss	13	16	8	3	

Table 56: Think of your four best friends (the friends you feel closest to). In the past year (12 months), how many of your best friends have: tried beer, wine or hard liquor (for example, vodka, whiskey, or gin) when their parents didn't know about it?

Response	6	8	10	12	Total	
0	86.1	72.6	40.7	36.3	62.1	
1	7.1	11.2	16.1	15.7	12.0	
2	3.4	7.5	17.0	13.5	9.8	
3	1.6	3.2	8.2	9.0	5.0	
4	1.8	5.5	17.9	25.6	11.1	
N of Valid	381	347	329	223	1280	
N of Miss	11	16	12	3	42	

Table 57: Think of your four best friends (the friends you feel closest to). In the past year (12 months), how many of your best friends have: used e-cigarettes, e-cigars, or e-hookahs?

Response	6	8	10	12	Total
0	95.3	83.9	66.6	61.0	78.9
1	3.1	7.5	10.2	11.2	7
2	0.5	3.4	9.3	10.3	
3	0.3	2.3	5.1	4.5	
4	0.8	2.9	8.7	13.0	
N of Valid	385	348	332	223	
N of Miss	7	15	9	3	

Table 58: Think of your four best friends (the friends you feel closest to). In the past year (12 months), how many of your best friends have: used marijuana?

Response	6	8	10	12	Total
0	97.4	88.3	65.5	50.2	78.5
1	2.1	5.1	13.3	20.6	
2	0.3	2.9	8.5	7.2	
3	0.3	1.7	5.5	7.6	
4	0.0	2.0	7.3	14.3	
N of Valid	379	350	330	223	
N of Miss	13	13	11	3	

Table 59: Think of your four best friends (the friends you feel closest to). In the past year (12 months), how many of your best friends have: used prescription drugs or non-prescription drugs for the purpose of getting high?

Response 6	8	10	12	Total
0 96.6	93.1	82.5	78.2	88.8
1 3.1	3.8	6.9	8.2	5.2
2 0.3	0.9	4.5	5.0	2.3
3 0.0	1.2	2.1	1.8	1.2
4 0.0	1.2	3.9	6.8	2.5
N of Valid 382	346	332	220	1280
N of Miss 10	17	9	6	42

Table 60: Think of your four best friends (the friends you feel closest to). In the past year (12 months), how many of your best friends have: used synthetic marijuana (K2, spice) or bath salts?

Response	6	8	10	12	Total
0	98.2	97.1	88.2	90.1	93.9
1	1.3	0.9	5.4	2.7	
2	0.5	1.2	3.6	1.8	
3	0.0	0.0	1.2	0.0	
4	0.0	0.9	1.5	5.4	
N of Valid	382	344	331	223	
N of Miss	10	19	10	3	

Table 61: Think of your four best friends (the friends you feel closest to). In the past year (12 months), how many of your best friends have: used LSD, cocaine, amphetamines, or other illegal drugs?

Response	6	8	10	12	Total
0	98.2	97.1	90.1	87.4	93.9
1	1.8	1.7	4.8	4.0	3
2	0.0	0.0	2.4	4.5	
3	0.0	0.6	0.9	0.9	
4	0.0	0.6	1.8	3.1	
N of Valid	380	345	333	223	
N of Miss	12	18	8	3	

Table 62: Think of your four best friends (the friends you feel closest to). In the past year (12 months), how many of your best friends have: been bullied?

Response	6	8	10	12	Total	
0	36.5	44.7	46.7	64.0	46.1	
1	23.6	25.4	26.1	16.2	23.4	
2	17.6	13.3	13.3	10.8	14.1	
3	6.3	5.8	4.2	2.7	5.0	
4	16.0	11.0	9.7	6.3	11.3	
N of Valid	381	347	330	222	1280	
N of Miss	11	16	11	4	42	

Table 63: Think of your four best friends (the friends you feel closest to). In the past year (12 months), how many of your best friends have: been suspended from school?

Response	6	8	10	12	Total			
0	75.5	69.5	63.7	76.2	71.0			
1	16.4	18.2	19.9	10.8	16.8	1		
2	4.4	4.6	9.4	7.2	6.2			
3	2.3	2.0	3.6	2.7	2.6			
4	1.3	5.8	3.3	3.1	3.3			
N of Valid	384	347	331	223	1285			
N of Miss	8	16	10	3	37			

Table 64: Think of your four best friends (the friends you feel closest to). In the past year (12 months), how many of your best friends have: carried a handgun?

Response	6	8	10	12	Total
0	92.4	94.5	90.0	89.2	91.8
1	3.2	2.3	4.8	4.0	
2	2.1	1.7	2.7	2.7	
3	1.1	0.6	0.6	0.4	
4	1.3	0.9	1.8	3.6	
N of Valid	380	346	331	223	
N of Miss	12	17	10	3	

Table 65: Think of your four best friends (the friends you feel closest to). In the past year (12 months), how many of your best friends have: sold illegal drugs?

Response	6	8	10	12	Total
0	97.3	94.7	85.7	83.9	91.3
1	2.1	3.2	8.2	10.3	5.4
2	0.3	1.2	2.7	2.7	1.6
3	0.3	0.0	1.2	0.9	0.6
4	0.0	0.9	2.1	2.2	1.2
N of Valid	376	342	328	223	126
N of Miss	16	21	13	3	5

Table 66: Think of your four best friends (the friends you feel closest to). In the past year (12 months), how many of your best friends have: regularly attended religious services?

Response	6	8	10	12	Total	
0	31.2	24.8	16.3	23.9	24.3	
1	9.5	8.7	19.0	14.9	12.7	
2	11.9	14.9	21.2	23.9	17.3	
3	14.1	17.9	20.6	16.2	17.2	
4	33.3	33.7	23.0	21.2	28.6	
N of Valid	369	335	326	222	1252	
N of Miss	23	28	15	4	70	

Table 67: Think of your four best friends (the friends you feel closest to). In the past year (12 months), how many of your best friends have: stolen or tried to steal a motor vehicle such as a car or motorcycle?

Response	6	8	10	12	Total
0	96.6	96.2	95.2	95.9	96.0
1	2.4	2.0	2.4	0.9	2.0
2	0.5	0.9	1.8	1.8	1.
3	0.0	0.3	0.0	0.0	(
4	0.5	0.6	0.6	1.4	
N of Valid	380	345	333	222	
N of Miss	12	18	8	4	

Table 68: Think of your four best friends (the friends you feel closest to). In the past year (12 months), how many of your best friends have: been arrested?

Response	6	8	10	12	Total
0	93.7	92.1	85.8	88.7	90.4
1	4.2	4.1	8.4	7.7	5.9
2	1.3	2.1	3.6	2.3	2.3
3	0.0	0.6	0.9	0.0	0.4
4	0.8	1.2	1.2	1.4	1
N of Valid	380	341	332	222	1
N of Miss	12	22	9	4	

Table 69: Think of your four best friends (the friends you feel closest to). In the past year (12 months), how many of your best friends have: dropped out of school?

Response	6	8	10	12	Total
0	94.9	95.9	88.3	84.8	91.7
1	3.2	2.0	8.4	9.4	5.3
2	0.8	0.6	2.4	2.7	1.
3	0.3	0.6	0.6	0.9	(
4	0.8	0.9	0.3	2.2	
N of Valid	376	343	332	223	
N of Miss	16	20	9	3	

Table 70: Think of your four best friends (the friends you feel closest to). In the past year (12 months), how many of your best friends have: been members of a gang?

Response	6	8	10	12	Total
0	90.8	92.6	91.2	95.0	92.1
1	4.2	2.6	4.2	1.4	3
2	1.6	1.8	2.1	0.9	
3	1.1	0.6	0.9	0.5	
4	2.4	2.4	1.5	2.3	
N of Valid	380	340	331	222	
N of Miss	12	23	10	4	

Table 71: How old were you when you first: smoked marijuana?

Response	6	8	10	12	Total	
Never	97.9	93.1	82.8	70.1	88.0	
10 or younger	1.3	1.4	0.6	0.9	1.1	
11	0.5	0.9	1.8	1.8	1.2	
12	0.3	2.0	1.5	3.2	1.6	
13	0.0	1.7	1.8	2.7	1.4	
14	0.0	0.9	4.8	3.2	2.0	
15	0.0	0.0	5.7	5.4	2.4	
16	0.0	0.0	0.9	5.4	1.2	
17 or older	0.0	0.0	0.0	7.2	1.2	
N of Valid	386	349	332	221	1288	
N of Miss	6	14	9	5	34	

Table 72: How old were you when you first: smoked a cigarette, even just a puff?

Response	6	8	10	12	Total
Never	89.4	83.8	70.2	60.5	78.0
10 or younger	8.3	6.8	5.7	4.9	6.7
11	1.6	2.0	1.8	4.9	2
12	0.8	2.8	3.9	3.1	
13	0.0	3.7	3.6	3.6	
14	0.0	0.9	5.4	4.5	
15	0.0	0.0	6.9	6.7	
16	0.0	0.0	2.4	6.3	
17 or older	0.0	0.0	0.0	5.4	
N of Valid	386	352	332	223	
N of Miss	6	11	9	3	

Table 73: How old were you when you first: had more than a sip or two of beer, wine or hard liquor (for example, vodka, whiskey, or gin)?

Response	6	8	10	12	Total		
Never	83.9	76.1	56.2	43.7	67.7		
10 or younger	11.4	6.0	4.5	7.2	7.4		
11	3.1	3.1	3.0	1.4	2.8		
12	1.6	8.3	5.4	2.7	4.6		
13	0.0	5.4	6.0	4.5	3.8		
14	0.0	1.1	9.6	9.5	4.4		
15	0.0	0.0	13.5	9.9	5.2		
16	0.0	0.0	1.8	12.2	2.6		
17 or older	0.0	0.0	0.0	9.0	1.5		
N of Valid	386	351	333	222	1292		
N of Miss	6	12	8	4	30		

Table 74: How old were you when you first: began drinking alcoholic beverages regularly, that is, at least once or twice a month?

Response	6	8	10	12	Total
Never	99.0	94.9	86.4	74.9	90.5
10 or younger	0.3	0.6	0.6	0.9	0.5
11	0.3	0.8	0.3	0.4	0.5
12	0.3	0.6	0.6	0.9	0.5
13	0.0	2.5	2.4	0.0	1.3
14	0.0	0.6	2.4	2.2	1.2
15	0.0	0.0	6.1	6.3	2.6
16	0.0	0.0	1.2	7.2	1.
17 or older	0.3	0.0	0.0	7.2	1
N of Valid	386	353	330	223	1
N of Miss	6	10	11	3	

Table 75: How old were you when you first: used Daztrex?

Response	6	8	10	12	Total	
Never	100.0	100.0	100.0	100.0	100.0	
10 or younger	0.0	0.0	0.0	0.0	0.0	
11	0.0	0.0	0.0	0.0	0.0	
12	0.0	0.0	0.0	0.0	0.0	
13	0.0	0.0	0.0	0.0	0.0	
14	0.0	0.0	0.0	0.0	0.0	
15	0.0	0.0	0.0	0.0	0.0	
16	0.0	0.0	0.0	0.0	0.0	
17 or older	0.0	0.0	0.0	0.0	0.0	
N of Valid	383	345	330	223	1281	
N of Miss	9	18	11	3	41	

Table 76: How old were you when you first: got suspended from school?

Response	6	8	10	12	Total
Never	88.9	86.2	81.2	85.6	85.7
10 or younger	6.9	4.6	6.1	1.8	5.2
11	1.8	4.0	1.8	0.9	2
12	2.1	1.4	1.8	1.4	
13	0.0	2.6	2.7	1.4	
14	0.3	1.1	2.7	3.2	
15	0.0	0.0	2.7	1.4	
16	0.0	0.0	0.9	3.2	
17 or older	0.0	0.0	0.0	1.4	
N of Valid	389	349	330	222	
N of Miss	3	14	11	4	

Table 77: How old were you when you first: got arrested?

Response	6	8	10	12	Total
Never	98.7	97.7	95.2	95.5	97.0
10 or younger	0.3	0.3	0.0	0.0	0.2
11	0.3	0.6	0.3	0.4	0.4
12	8.0	0.3	0.6	0.0	0.5
13	0.0	0.6	0.3	0.9	0.4
14	0.0	0.6	1.2	0.9	0.6
15	0.0	0.0	1.5	0.0	0.4
16	0.0	0.0	0.9	0.9	0.4
17 or older	0.0	0.0	0.0	1.3	0.2
N of Valid	382	352	330	223	1287
N of Miss	10	11	11	3	35

Table 78: How old were you when you first: carried a handgun?

Response	6	8	10	12	Total
Never	92.9	96.5	92.1	89.2	93.0
10 or younger	3.7	1.2	2.1	3.2	2.5
11	2.4	0.3	0.9	0.0	1.0
12	0.8	0.9	0.9	0.9	0.9
13	0.0	1.2	1.5	0.9	0.9
14	0.0	0.0	1.5	0.9	0.5
15	0.0	0.0	0.6	1.4	0.4
16	0.0	0.0	0.3	0.5	0.2
17 or older	0.3	0.0	0.0	3.2	0.6
N of Valid	381	347	329	222	1279
N of Miss	11	16	12	4	43

Table 79: How old were you when you first: used e-cigarettes, e-cigars, or e-hookahs?

Response	6	8	10	12	Total
Never	98.2	90.5	77.9	74.4	86.8
10 or younger	0.8	1.7	0.6	0.4	0.9
11	0.5	0.9	0.6	0.0	0.5
12	0.3	2.0	1.2	0.4	1.0
13	0.0	3.7	4.2	1.3	2.3
14	0.0	1.1	7.3	4.5	3.0
15	0.0	0.0	7.6	6.3	3.0
16	0.0	0.0	0.6	9.9	1.9
17 or older	0.3	0.0	0.0	2.7	0.5
N of Valid	382	349	330	223	1284
N of Miss	10	14	11	3	38

Table 80: How old were you when you first: belonged to a gang?

Response	6	8	10	12	Total
Never	96.4	96.5	97.0	97.3	96.7
10 or younger	0.8	0.9	1.2	0.0	0.8
11	2.3	0.0	0.0	0.0	0.
12	0.5	1.4	0.9	0.4	(
13	0.0	0.9	0.0	0.9	
14	0.0	0.3	0.9	1.3	
15	0.0	0.0	0.0	0.0	
16	0.0	0.0	0.0	0.0	
17 or older	0.0	0.0	0.0	0.0	
N of Valid	384	346	328	223	
N of Miss	8	17	13	3	

Table 81: How old were you when you first: used prescription drugs not prescribed to you?

Response	6	8	10	12	Total
Never	96.9	96.6	90.9	88.3	93.8
10 or younger	1.8	0.3	0.9	0.9	1.0
11	0.8	0.6	0.6	0.4	0.6
12	0.5	0.9	1.5	0.9	0.9
13	0.0	1.1	0.3	0.9	0.5
14	0.0	0.6	2.4	2.7	1.2
15	0.0	0.0	3.0	2.7	1.2
16	0.0	0.0	0.3	1.8	0.4
17 or older	0.0	0.0	0.0	1.3	0.
N of Valid	383	348	331	223	12
N of Miss	9	15	10	3	

Table 82: How wrong do you think it is for someone your age to: take a handgun to school?

Response	6	8	10	12	Total
Very wrong	87.2	85.7	84.4	83.0	85.4
Wrong	9.7	11.5	12.6	10.8	11.1
A little bit wrong	2.0	1.7	1.5	5.4	2.
Not at all wrong	1.0	1.1	1.5	0.9	
N of Valid	392	357	334	223	ĺ
N of Miss	0	6	7	3	

Table 83: How wrong do you think it is for someone your age to: steal anything?

Response	6	8	10	12	Total	
Very wrong	70.8	71.6	69.0	76.2	71.5	
Wrong	25.6	22.5	25.6	19.7	23.7	
A little bit wrong	2.6	5.6	3.9	4.0	4.0	
Not at all wrong	1.0	0.3	1.5	0.0	0.8	
N of Valid	391	356	332	223	1302	
N of Miss	1	7	9	3	20	

Table 84: How wrong do you think it is for someone your age to: pick a fight with someone?

Response	6	8	10	12	Total	
Very wrong	56.6	48.7	40.9	50.9	49.5	
Wrong	28.9	35.2	31.5	32.0	31.8	
A little bit wrong	11.1	14.1	22.7	15.3	15.6	
Not at all wrong	3.4	2.0	4.8	1.8	3.1	
N of Valid	387	355	330	222	1294	
N of Miss	5	8	11	4	28	

Table 85: How wrong do you think it is for someone your age to: attack someone with the idea of seriously hurting them?

Response	6	8	10	12	Total
Very wrong	87.4	82.8	74.4	76.1	80.9
Wrong	9.5	13.6	17.5	17.1	13.9
A little bit wrong	1.0	2.0	6.3	5.4	3.4
Not at all wrong	2.1	1.7	1.8	1.4	1.8
N of Valid	390	354	332	222	1298
N of Miss	2	9	9	4	24

Table 86: How wrong do you think it is for someone your age to: stay away from school all day when their parents think they are at school?

Response	6	8	10	12	Total
Very wrong	80.9	74.4	57.4	56.5	68.9
Wrong	13.7	19.7	31.8	28.7	22.6
A little bit wrong	3.6	3.9	8.7	13.9	6.8
Not at all wrong	1.8	2.0	2.1	0.9	1.8
N of Valid	387	355	333	223	1298
N of Miss	5	8	8	3	24

Table 87: How wrong do you think it is for someone your age to: drink beer, wine or hard liquor (for example, vodka, whiskey, or gin) regularly?

Response	6	8	10	12	Total			
Very wrong	87.0	77.7	51.9	45.3	68.3			
Wrong	9.5	12.1	22.7	24.2	16.1			
A little bit wrong	2.3	8.5	16.7	17.5	10.3			
Not at all wrong	1.3	1.7	8.7	13.0	5.3			
N of Valid	391	355	335	223	1304			
N of Miss	1	8	6	3	18			

Table 88: How wrong do you think it is for someone your age to: smoke cigarettes?

Response	6	8	10	12	Total
Very wrong	88.4	81.0	58.9	47.5	71.8
Wrong	9.3	12.0	20.7	25.6	15.7
A little bit wrong	1.8	4.2	12.9	13.0	7.2
Not at all wrong	0.5	2.8	7.5	13.9	5.2
N of Valid	389	357	333	223	1302
N of Miss	3	6	8	3	20

Table 89: How wrong do you think it is for someone your age to: smoke marijuana?

Response	6	8	10	12	Total
Very wrong	95.1	83.7	59.1	54.3	75.8
Wrong	3.1	7.3	15.8	19.0	10.2
A little bit wrong	1.3	4.5	12.5	12.2	6.9
Not at all wrong	0.5	4.5	12.5	14.5	7.1
N of Valid	388	356	335	221	1300
N of Miss	4	7	6	5	22

Table 90: How wrong do you think it is for someone your age to: use prescription drugs or non-prescription drugs for the purpose of getting high?

Response	6	8	10	12	Total	
Very wrong	95.4	91.5	82.3	80.2	88.4	
Wrong	3.3	6.5	11.7	14.0	8.2	
A little bit wrong	0.8	1.1	3.9	3.6	2.2	
Not at all wrong	0.5	0.8	2.1	2.3	1.3	
N of Valid	390	355	333	222	1300	
N of Miss	2	8	8	4	22	

Table 91: How wrong do you think it is for someone your age to: use synthetic marijuana (K2, spice) or bath salts?

Response	6	8	10	12	Total
Very wrong	95.5	92.7	85.9	87.8	90.9
Wrong	3.7	5.9	9.6	9.5	6.8
A little bit wrong	0.3	0.3	2.7	1.8	1.2
Not at all wrong	0.5	1.1	1.8	0.9	1.1
N of Valid	382	354	333	222	1291
N of Miss	10	9	8	4	31

Table 92: How wrong do you think it is for someone your age to: use LSD, cocaine, amphetamines or another illegal drug?

Response	6	8	10	12	Total
Very wrong	97.2	93.2	88.0	89.1	92.4
Wrong	2.3	4.5	8.1	7.7	5.3
A little bit wrong	0.0	1.4	1.8	2.7	1.3
Not at all wrong	0.5	0.8	2.1	0.5	1.0
N of Valid	389	354	333	221	1297
N of Miss	3	9	8	5	25

Table 93: How wrong do you think it is for someone your age to: use e-cigarettes, e-cigars or e-hookahs?

Response	6	8	10	12	Total	
Very wrong	91.3	82.8	59.4	49.1	73.5	
Wrong	6.7	9.2	15.8	16.7	11.4	
A little bit wrong	1.3	5.7	13.7	16.7	8.3	
Not at all wrong	0.8	2.3	11.0	17.6	6.7	
N of Valid	390	348	335	222	1295	
N of Miss	2	15	6	4	27	

Table 94: At school during the past 12 months, did you receive help from the resource teacher, speech therapist or other special education teacher?

Response	6	8	10	12	Total	
No	70.9	87.0	90.2	84.8	82.6	
Yes	29.1	13.0	9.8	15.2	17.4	
N of Valid	347	300	305	198	1150	
N of Miss	45	63	36	28	172	

Table 95: How many times in the past year (12 months) have you: been suspended from school?

Response	6	8	10	12	Total
Never	94.1	92.1	90.2	91.8	92.2
1 to 2 times	5.1	4.5	8.6	6.4	6.1
3 to 5 times	0.8	2.5	0.6	1.4	
6 to 9 times	0.0	0.0	0.3	0.5	
10 to 19 times	0.0	0.6	0.0	0.0	
20 to 29 times	0.0	0.0	0.3	0.0	
30 to 39 times	0.0	0.0	0.0	0.0	
40+ times	0.0	0.3	0.0	0.0	
N of Valid	392	355	337	220	
N of Miss	0	8	4	6	

Table 96: How many times in the past year (12 months) have you: carried a handgun?

Response	6	8	10	12	Total
Never	93.1	96.9	94.3	93.6	94.5
1 to 2 times	3.3	8.0	1.5	1.4	1.8
3 to 5 times	2.1	8.0	0.9	2.3	1.5
6 to 9 times	0.8	0.8	0.6	0.0	0.
10 to 19 times	0.3	0.0	0.9	0.0	C
20 to 29 times	0.3	0.0	0.6	0.5	
30 to 39 times	0.0	0.0	0.0	0.0	
40+ times	0.3	0.6	1.2	2.3	
N of Valid	389	355	335	220	
N of Miss	3	8	6	6	

Table 97: How many times in the past year (12 months) have you: sold illegal drugs?

Response	6	8	10	12	Total
Never	100.0	99.1	97.6	95.4	98.4
1 to 2 times	0.0	0.6	0.9	1.4	0.
3 to 5 times	0.0	0.3	0.6	0.9	
6 to 9 times	0.0	0.0	0.0	1.8	
10 to 19 times	0.0	0.0	0.3	0.0	
20 to 29 times	0.0	0.0	0.3	0.5	
30 to 39 times	0.0	0.0	0.0	0.0	
40+ times	0.0	0.0	0.3	0.0	
N of Valid	387	351	328	219	
N of Miss	5	12	13	7	

Table 98: How many times in the past year (12 months) have you: stolen or tried to steal a motor vehicle such as a car or motorcycle?

Response	6	8	10	12	Total
Never	99.5	99.2	100.0	99.1	99.5
1 to 2 times	0.5	0.6	0.0	0.9	0
3 to 5 times	0.0	0.3	0.0	0.0	ı
6 to 9 times	0.0	0.0	0.0	0.0	ı
10 to 19 times	0.0	0.0	0.0	0.0	
20 to 29 times	0.0	0.0	0.0	0.0	
30 to 39 times	0.0	0.0	0.0	0.0	I
40+ times	0.0	0.0	0.0	0.0	
N of Valid	389	353	333	219	
N of Miss	3	10	8	7	

Table 99: How many times in the past year (12 months) have you: participated in clubs, organizations or activities at school?

Response	6	8	10	12	Total	
Never	21.6	34.5	28.2	32.7	28.7	
1 to 2 times	24.7	16.1	14.4	12.4	17.6	
3 to 5 times	18.0	13.6	11.4	8.3	13.5	
6 to 9 times	9.3	7.1	9.6	6.9	8.4	
10 to 19 times	8.7	5.1	7.5	6.5	7.0	
20 to 29 times	3.9	4.0	5.1	7.8	4.9	
30 to 39 times	2.6	1.7	4.5	4.1	3.1	
40+ times	11.3	18.1	19.2	21.2	16.9	
N of Valid	389	354	333	217	1293	
N of Miss	3	9	8	9	29	

Table 100: How many times in the past year (12 months) have you: been arrested?

Response	6	8	10	12	Total	
Never	99.0	98.3	96.4	97.7	97.9	
1 to 2 times	0.8	1.4	2.7	1.4	1.5	
3 to 5 times	0.0	0.0	0.9	0.9	0.4	
6 to 9 times	0.0	0.0	0.0	0.0	0.0	
10 to 19 times	0.0	0.0	0.0	0.0	0.0	
20 to 29 times	0.0	0.0	0.0	0.0	0.0	
30 to 39 times	0.0	0.0	0.0	0.0	0.0	
40+ times	0.3	0.3	0.0	0.0	0.2	
N of Valid	387	353	336	219	1295	
N of Miss	5	10	5	7	27	

Table 101: How many times in the past year (12 months) have you: attacked someone with the idea of seriously hurting them?

Response	6	8	10	12	Total
Never	88.5	92.7	92.8	94.1	91.7
1 to 2 times	8.7	5.6	6.3	5.5	6.7
3 to 5 times	1.0	1.7	0.3	0.0	0
6 to 9 times	0.8	0.0	0.0	0.0	C
10 to 19 times	0.3	0.0	0.3	0.0	
20 to 29 times	0.0	0.0	0.3	0.5	
30 to 39 times	0.3	0.0	0.0	0.0	
40+ times	0.5	0.0	0.0	0.0	
N of Valid	392	354	335	220	İ
N of Miss	0	9	6	6	

Table 102: How many times in the past year (12 months) have you: been drunk or high at school?

Response	6	8	10	12	Total
Never	99.0	97.2	91.7	92.2	95.5
1 to 2 times	0.5	2.5	4.7	3.2	2
3 to 5 times	0.5	0.3	1.8	1.8	
6 to 9 times	0.0	0.0	0.9	0.5	
10 to 19 times	0.0	0.0	0.0	1.4	
20 to 29 times	0.0	0.0	0.0	0.0	
30 to 39 times	0.0	0.0	0.0	0.0	
40+ times	0.0	0.0	0.9	0.9	
N of Valid	390	353	338	219	
N of Miss	2	10	3	7	

Table 103: How many times in the past year (12 months) have you: taken a handgun to school?

Response	6	8	10	12	Total
Never	100.0	100.0	99.7	99.5	99.8
1 to 2 times	0.0	0.0	0.3	0.5	0.2
3 to 5 times	0.0	0.0	0.0	0.0	0.
6 to 9 times	0.0	0.0	0.0	0.0	0.
10 to 19 times	0.0	0.0	0.0	0.0	0.0
20 to 29 times	0.0	0.0	0.0	0.0	0.0
30 to 39 times	0.0	0.0	0.0	0.0	0.
40+ times	0.0	0.0	0.0	0.0	(
N of Valid	391	352	335	220	1
N of Miss	1	11	6	6	

Table 104: Are you currently on probation, or assigned a probation officer with Juvenile Court?

Response	6	8	10	12	Total	
No	97.8	98.4	96.0	97.5	97.4	
Yes	2.2	1.6	4.0	2.5	2.6	
N of Valid	358	314	321	204	1197	
N of Miss	34	49	20	22	125	

Table 105: Have you ever belonged to a gang?

Response	6	8	10	12	Total
No	91.3	95.5	95.3	95.9	94.2
No, but would like to	2.1	1.4	0.9	0.9	1.4
Yes, in the past	2.8	2.0	1.8	1.8	2.1
Yes, belong now	3.6	0.6	1.8	0.9	1.8
Yes, but would like to get out	0.3	0.6	0.3	0.5	0.4
N of Valid	389	355	339	220	1303
N of Miss	3	8	2	6	19

Table 106: If you have ever belonged to a gang, did that gang have a name?

Response	6	8	10	12	Total
No	7.1	6.3	11.7	12.8	9.1
Yes	5.5	2.3	3.9	2.8	3.7
I have never belonged to a gang	87.4	91.4	84.4	84.4	87.2
N of Valid	382	348	333	218	1281
N of Miss	10	15	8	8	41

Table 107: You are at a party at someone's house, and one of your friends offers you a drink containing alcohol. What would you say or do?

Response	6	8	10	12	Total	
Drink it	4.9	12.9	27.2	34.1	17.8	
Tell your friend, 'No thanks, I don't drink'	52.3	47.4	33.2	30.9	42.4	
and suggest that you and your friend go						
and do something else						
Just say, 'No thanks' and walk away	25.9	26.0	29.0	25.9	26.7	
Make up a good excuse, tell your friend	16.8	13.7	10.5	9.1	13.0	
you had something else to do, and leave						
N of Valid	386	350	334	220	1290	
N of Miss	6	13	7	6	32	

Table 108: How often do you attend religious services or activities?

Response	6	8	10	12	Total	
Never	17.2	11.0	15.4	17.7	15.1	
Rarely	15.0	15.2	19.8	23.2	17.7	
1-2 Times a Month	11.9	9.9	13.6	18.2	12.8	
About Once a Week or More	55.9	63.9	51.2	40.9	54.3	
N of Valid	379	355	338	220	1292	
N of Miss	13	8	3	6	30	

Table 109: I think sometimes it's okay to cheat at school.

Response	6	8	10	12	Total
NO!	70.8	50.1	24.0	24.1	45.2
no	22.0	34.5	42.4	38.6	33.5
yes	6.4	14.3	28.5	32.7	18.7
YES!	0.8	1.1	5.0	4.5	2.6
N of Valid	391	357	337	220	1305
N of Miss	1	6	4	6	17

Table 110: It is important to think before you act.

Response	6	8	10	12	Total
NO!	1.8	2.5	3.3	2.7	2.5
no	3.6	3.7	2.4	3.2	3.2
yes	20.1	32.3	37.8	40.9	31.5
YES!	74.6	61.5	56.5	53.2	62.7
N of Valid	389	356	336	220	1301
N of Miss	3	7	5	6	21

Table 111: Sometimes I think that life is not worth it.

Response	6	8	10	12	Total	
NO!	62.2	57.0	41.8	43.6	52.3	
no	18.9	20.3	27.9	26.1	22.9	
yes	15.0	15.2	21.7	21.1	17.8	
YES!	3.9	7.4	8.6	9.2	7.0	
N of Valid	381	349	337	218	1285	
N of Miss	11	14	4	8	37	

Table 112: At times I think I am no good at all.

Response	6	8	10	12	Total	
NO!	40.3	43.4	26.8	29.9	35.9	
no	24.5	22.3	31.9	33.6	27.3	
yes	27.4	22.8	30.4	27.6	26.9	
YES!	7.9	11.5	10.8	8.9	9.8	
N of Valid	380	355	332	214	1281	
N of Miss	12	8	9	12	41	

Table 113: All in all, I am inclined to think that I am a failure.

Response	6	8	10	12	Total
NO!	55.6	54.2	40.9	43.6	49.3
no	25.6	24.6	33.4	35.8	29.1
yes	13.8	12.6	17.0	15.1	14.6
YES!	5.0	8.6	8.7	5.5	7.0
N of Valid	383	349	335	218	1285
N of Miss	9	14	6	8	37

Table 114: In the past year, have you felt depressed or sad MOST days, even if you felt okay sometimes?

Response	6	8	10	12	Total	
NO!	35.1	45.0	30.6	33.0	36.2	
no	24.6	22.3	28.2	29.4	25.7	
yes	23.6	19.2	26.4	24.8	23.3	
YES!	16.8	13.5	14.8	12.8	14.7	
N of Valid	382	349	337	218	1286	
N of Miss	10	14	4	8	36	

Table 115: It is all right to beat up people if they start the fight.

Response	6	8	10	12	Total	
NO!	54.3	39.8	24.9	29.8	38.6	
no	19.8	19.5	23.1	23.9	21.3	
yes	15.1	21.2	27.2	29.4	22.3	
YES!	10.7	19.5	24.9	17.0	17.8	
N of Valid	383	354	334	218	1289	
N of Miss	9	9	7	8	33	

Table 116: I think it is okay to take something without asking if you can get away with it.

Response	8	10	12	Total
NO! 81.1	74.9	64.3	62.7	72.0
no 16.5	21.4	32.4	33.6	24.8
yes 1.8	2.5	3.3	3.2	2.6
YES! 0.5	1.1	0.0	0.5	0.5
N of Valid 387	355	333	217	1292
N of Miss 5	8	8	9	30

Table 117: Where do you get the most information about living a drug and alcohol free life? Parents/guardians

Response	6	8	10	12	Total	
All the time	56.1	60.8	52.7	45.9	54.7	
Most	19.6	15.6	25.3	20.6	20.2	
Some	13.0	10.1	13.6	18.8	13.3	
Very little	11.4	13.5	8.4	14.7	11.8	
N of Valid	378	347	332	218	1275	
N of Miss	14	16	9	8	47	

Table 118: Where do you get the most information about living a drug and alcohol free life? Friends

Response	6	8	10	12	Total	
All the time	18.5	19.8	10.0	16.5	16.3	
Most	15.8	18.9	15.5	15.6	16.5	
Some	20.6	24.2	34.2	24.3	25.8	
Very little	45.0	37.2	40.3	43.6	41.4	
N of Valid	373	339	330	218	1260	
N of Miss	19	24	11	8	62	

Table 119: Where do you get the most information about living a drug and alcohol free life? Family members

Response	6	8	10	12	Total	
All the time	47.4	51.0	39.8	34.9	44.3	
Most	19.7	21.2	21.3	22.9	21.1	
Some	15.4	14.2	24.6	21.1	18.4	
Very little	17.5	13.6	14.3	21.1	16.2	
N of Valid	371	345	329	218	1263	
N of Miss	21	18	12	8	59	

Table 120: Where do you get the most information about living a drug and alcohol free life? School

Response	6	8	10	12	Total	
All the time	58.4	53.8	46.3	41.3	51.1	
Most	21.6	16.1	25.0	26.6	21.8	
Some	10.4	17.5	20.7	19.3	16.5	
Very little	9.6	12.6	8.0	12.8	10.6	
N of Valid	385	342	324	218	1269	
N of Miss	7	21	17	8	53	

Table 121: Where do you get the most information about living a drug and alcohol free life? Internet

Response	6	8	10	12	Total	
All the time	19.8	16.7	11.7	12.4	15.6	
Most	10.6	14.1	12.6	11.1	12.1	
Some	22.0	24.9	28.9	34.6	26.8	
Very little	47.7	44.3	46.8	41.9	45.5	
N of Valid	369	341	325	217	1252	
N of Miss	23	22	16	9	70	

Table 122: Where do you get the most information about living a drug and alcohol free life? TV

Response	6	8	10	12	Total	
All the time	28.8	21.8	12.6	13.7	20.0	
Most	15.1	19.7	14.4	9.6	15.2	
Some	22.3	27.9	35.0	36.5	29.6	
Very little	33.9	30.6	38.0	40.2	35.2	
N of Valid	372	340	326	219	1257	
N of Miss	20	23	15	7	65	

Table 123: Where do you get the most information about living a drug and alcohol free life? Social media

Response	6	8	10	12	Total	
All the time	19.9	15.6	11.8	10.6	15.0	
Most	9.9	12.7	12.5	7.8	11.0	
Some	17.1	23.9	29.9	34.4	25.3	
Very little	53.0	47.8	45.8	47.2	48.7	
N of Valid	362	339	321	218	1240	
N of Miss	30	24	20	8	82	

Table 124: How much do you think people risk harming themselves (physically or in other ways) if they: smoked one or more packs of cigarettes per day?

Response	6	8	10	12	Total
No risk 1	10.1	6.3	5.2	7.8	7.4
Slight risk	6.5	7.8	8.5	6.9	7.4
Moderate risk 1	18.7	22.4	22.0	21.2	21.0
Great risk 6	54.8	63.5	64.3	64.1	64.2
N of Valid	386	348	328	217	1279
N of Miss	6	15	13	9	43

Table 125: How much do you think people risk harming themselves (physically or in other ways) if they: try marijuana once or twice?

Response	6	8	10	12	Total
No risk	11.8	17.3	30.7	35.9	22.3
Slight risk	24.5	21.4	27.9	28.6	25.2
Moderate risk	22.6	19.4	19.9	15.2	19.8
Great risk	41.1	41.9	21.5	20.3	32.7
N of Valid	380	346	326	217	1269
N of Miss	12	17	15	9	53

Table 126: How much do you think people risk harming themselves (physically or in other ways) if they: smoke marijuana once or twice a week?

Response	6	8	10	12	Total	
No risk	9.6	13.5	21.8	28.5	17.0	
Slight risk	9.6	12.6	17.2	17.8	13.8	
Moderate risk	22.9	19.3	25.2	21.0	22.2	
Great risk	57.9	54.7	35.9	32.7	47.0	
N of Valid	375	342	326	214	1257	
N of Miss	17	21	15	12	65	

Table 127: How much do you think people risk harming themselves (physically or in other ways) if they: take one or two drinks of an alcoholic beverage (beer, wine, liquor) nearly every day?

Response	6	8	10	12	Total	
No risk	11.9	11.0	14.3	15.7	12.9	
Slight risk	17.1	18.8	24.3	19.9	19.9	
Moderate risk	27.8	24.0	27.7	28.2	26.8	
Great risk	43.1	46.2	33.7	36.1	40.4	
N of Valid	385	346	329	216	1276	
N of Miss	7	17	12	10	46	

Table 128: How much do you think people risk harming themselves (physically or in other ways) if they: have five or more drinks of an alcoholic beverage once or twice a weekend?

Response	6	8	10	12	Total
No risk	11.3	9.8	7.7	13.8	10.4
Slight risk	13.1	10.1	16.3	13.8	13.2
Moderate risk	25.4	20.5	30.7	27.2	25.7
Great risk	50.3	59.5	45.4	45.2	50.7
N of Valid	382	346	326	217	1271
N of Miss	10	17	15	9	51

Table 129: How much do you think people risk harming themselves (physically or in other ways) if they: use prescription drugs that are not prescribed to them?

Response	6	8	10	12	Total
No risk	10.3	6.7	4.3	5.1	6.9
Slight risk	6.5	3.2	8.6	8.3	6.4
Moderate risk	14.7	16.6	18.7	19.8	17.1
Great risk	68.5	73.5	68.5	66.8	69.6
N of Valid	387	344	327	217	1275
N of Miss	5	19	14	9	47

Table 130: How much do you think people risk harming themselves (physically or in other ways) if they: use non-prescription drugs to get high?

Response	6	8	10	12	Total
No risk	9.4	6.7	3.7	5.5	6.5
Slight risk	4.4	4.3	8.9	7.4	6.1
Moderate risk	14.4	11.0	17.1	17.5	14.7
Great risk	71.8	78.0	70.3	69.6	72.7
N of Valid	383	345	327	217	1272
N of Miss	9	18	14	9	50

Table 131: How much do you think people risk harming themselves (physically or in other ways) if they: use e-cigarettes, e-cigars, or e-hookahs?

Response	6	8	10	12	Total
No risk 11	1.0	13.5	19.6	21.7	15.7
Slight risk 14	ŀ.1	17.5	27.9	30.4	21.4
Moderate risk 22	2.7	17.0	22.7	23.5	21.3
Great risk 52	2.2	52.0	29.8	24.4	41.6
N of Valid 38	83	342	326	217	1268
N of Miss	9	21	15	9	54

Table 132: Have you ever used smokeless tobacco (chew, snuff, plug, dipping tobacco, or chewing tobacco)?

Response	6	8	10	12	Total	
Never	95.3	88.9	76.3	73.3	84.8	
Once or Twice	3.4	6.9	11.1	12.4	7.9	
Once in a while but not regularly	0.8	2.0	4.8	4.6	2.8	
Regularly in the past	0.5	2.3	3.3	4.6	2.4	
Regularly now	0.0	0.0	4.5	5.1	2.0	
N of Valid	379	350	333	217	1279	
N of Miss	13	13	8	9	43	

Table 133: How often have you used smokeless tobacco during the past 30 days?

Response	6	8	10	12	Total
Not at all	98.4	96.8	88.5	84.8	93.1
Once or twice	1.1	1.7	3.6	5.1	2.6
Once or twice per week	0.3	1.2	0.9	1.8	0.9
Three to five times per week	0.0	0.3	0.6	1.8	0.5
About once a day	0.0	0.0	1.2	1.8	0.6
More than once a day	0.3	0.0	5.1	4.6	2.2
N of Valid	378	347	331	217	1273
N of Miss	14	16	10	9	49

Table 134: Have you ever smoked cigarettes?

Response	6	8	10	12	Total		
Never	90.7	83.7	71.2	61.3	78.6		
Once or Twice	7.7	10.3	17.4	12.4	11.8		
Once in a while but not regularly	1.1	2.6	4.5	14.3	4.6		
Regularly in the past	0.5	2.0	2.1	6.0	2.3		
Regularly now	0.0	1.4	4.8	6.0	2.7		
N of Valid	375	349	333	217	1274		
N of Miss	17	14	8	9	48		

Table 135: How frequently have you smoked cigarettes during the past 30 days?

Response	6	8	10	12	Total
Not at all	99.5	96.8	89.1	79.7	92.6
Less than one cigarette per day	0.5	2.3	4.0	10.1	3.6
One to five cigarettes per day	0.0	0.6	4.6	4.1	2.1
About one-half pack per day	0.0	0.0	1.2	2.8	0.8
About one pack per day	0.0	0.0	0.6	0.9	0.3
About one and one-half packs per day	0.0	0.3	0.0	1.4	0.3
Two packs or more per day	0.0	0.0	0.6	0.9	0.3
N of Valid	366	349	329	217	1261
N of Miss	26	14	12	9	61

Table 136: Which statement best describes rules about smoking inside your home or your family cars?

Response	6	8	10	12	Total	
Smoking is not allowed anywhere inside	63.9	69.0	69.6	67.7	67.5	
your home or cars						
Smoking is allowed in some places and at	10.6	11.3	12.3	12.4	11.6	
some times or in some cars						
Smoking is allowed anywhere inside the	2.2	2.9	4.5	4.6	3.4	
home or cars						
There are no rules about smoking inside	3.3	3.5	3.6	5.1	3.7	
the home or cars						
I don't know	20.0	13.3	9.9	10.1	13.8	
N of Valid	360	345	332	217	1254	
N of Miss	32	18	9	9	68	

Table 137: Have you ever used e-cigarettes, e-cigars, or e-hookahs?

Response	6	8	10	12	Total
Never	97.0	90.2	71.0	63.6	82.5
Once or Twice	3.0	5.8	15.1	16.1	9.2
Once in a while but not regularly	0.0	2.3	6.0	10.6	4.1
Regularly in the past	0.0	1.4	5.1	6.0	2.8
Regularly now	0.0	0.3	2.7	3.7	1.4
N of Valid	362	346	331	217	1256
N of Miss	30	17	10	9	66

Table 138: How frequently have you used e-cigarettes, e-cigars, or e-hookahs?

Response	6	8	10	12	Total
Not at all	99.2	95.3	87.4	83.4	92.3
Less than 10 puffs per day	0.6	3.2	7.1	7.4	4.2
10 to 50 puffs per day	0.0	0.9	2.5	3.2	1.5
About one-half cartomiser per day	0.0	0.6	0.9	3.2	1.0
About one cartomiser per day	0.3	0.0	0.6	1.4	0.5
About one and one-half cartomisers per	0.0	0.0	0.6	0.5	0.2
day					
Two cartomisers or more per day	0.0	0.0	0.9	0.9	0.4
N of Valid	354	342	326	217	1239
N of Miss	38	21	15	9	83

Table 139: During this school year, were you taught in any of your classes about the dangers of tobacco use?

Response	6	8	10	12	Total	
Never	24.4	30.0	24.8	40.4	28.8	
Rarely	13.3	19.5	19.6	21.1	18.0	
Sometimes	24.6	21.9	30.4	22.1	24.9	
Often	22.4	16.6	17.4	9.4	17.2	
Almost always	15.3	12.0	7.8	7.0	11.0	
N of Valid	353	343	322	213	1231	
N of Miss	39	20	19	13	91	

Table 140: During the past 12 months, have you participated in any community activities to discourage people your age from using cigarettes, chewing tobacco, snuff, dip or cigars, e-cigarettes, e-cigars, or e-hookahs?

Response	6	8	10	12	Total	
Never	61.7	67.3	63.5	66.5	64.6	
Rarely	14.5	13.4	16.1	12.6	14.3	
Sometimes	14.5	11.7	10.8	14.0	12.6	
Often	4.3	5.2	5.6	4.7	5.0	
Almost always	4.9	2.3	4.0	2.3	3.5	
N of Valid	345	343	323	215	1226	
N of Miss	47	20	18	11	96	

Table 141: Think back over the last two weeks. How many times have you had five or more alcoholic drinks in a row?

Response	6	8	10	12	Total
None	98.6	97.4	86.1	82.4	92.1
Once	0.8	1.5	5.0	5.1	2.8
Twice	0.6	0.3	3.7	4.2	1.9
3-5 times	0.0	0.9	2.2	3.7	1.5
6-9 times	0.0	0.0	1.2	1.9	0.6
10 or more times	0.0	0.0	1.9	2.8	1.0
N of Valid	353	341	323	216	12
N of Miss	39	22	18	10	

Table 142: During the past 30 days, how many times did you ride in a car or other vehicle driven by someone who had been drinking alcohol or using drugs to get high?

Response	6	8	10	12	Total
0 times	89.6	92.6	86.7	87.4	89.3
1 time	5.8	2.4	5.6	1.9	4.1
2 or 3 times	2.0	2.7	5.3	5.6	3.7
4 or 5 times	0.6	1.2	1.2	3.3	1.4
6 or more times	2.0	1.2	1.2	1.9	1.
N of Valid	347	338	323	215	122
N of Miss	45	25	18	11	99

Table 143: During the past 30 days, how many times did you drive a car or other vehicle when you had been drinking alcohol or using drugs to get high?

Response	6	8	10	12	Total	
I did not drive a car in the past 30 days	50.3	55.1	41.4	14.2	42.8	
0 times	47.9	43.7	54.2	78.8	53.9	
1 time	1.2	0.3	1.9	3.3	1.5	
2 or 3 times	0.3	0.9	0.9	1.4	0.8	
4 or 5 times	0.0	0.0	0.6	1.9	0.5	
6 or more times	0.3	0.0	0.9	0.5	0.4	
N of Valid	334	325	321	212	1192	
N of Miss	58	38	20	14	130	

Table 144: If you drank alcohol (not just a sip or taste) in the past year, how did you usually get it?

Response	6	8	10	12	Total	
I did not drink alcohol in the past year	95.0	89.3	72.5	64.0	82.0	
I bought it myself with a fake ID	0.0	0.3	0.0	0.5	0.2	
I bought it myself without a fake ID	0.0	0.0	1.2	0.9	0.5	
I got it from someone I know age $21$ or	1.5	2.1	8.0	14.2	5.6	
older						
I got it from someone I know under age	0.0	0.6	1.9	7.6	2.0	
21						
I got it from my brother or sister	0.0	0.6	0.9	0.0	0.4	
I got it from home with my parents' per-	0.6	1.5	4.0	5.2	2.6	
mission						
I got it from home without my parents'	0.6	2.1	2.8	0.9	1.7	
permission						
I got it from another relative	0.3	0.6	0.6	0.0	0.4	
A stranger bought it for me	0.3	0.0	0.6	0.5	0.3	
I took it from a store or shop	0.0	0.0	0.0	0.0	0.0	
Other	1.8	2.7	7.4	6.2	4.3	
N of Valid	342	328	324	211	1205	
N of Miss	50	35	17	15	117	

Table 145: If you drank alcohol (not just a sip or taste) in the past year, where did you usually drink it?

Response	6	8	10	12	Total
I did not drink alcohol in the past year	97.0	90.2	73.0	62.9	82.7
At my home	1.2	5.2	9.7	9.0	6.0
At someone else's home	0.9	3.1	10.7	18.1	7.1
At an open area like a park, beach, field,	0.3	0.9	4.7	10.0	3.4
back road, woods, or a street corner					
At a sporting event or concert	0.0	0.3	0.0	0.0	0.1
At a restaurant, bar, or a nightclub	0.0	0.3	0.0	0.0	0.1
At an empty building or a construction	0.0	0.0	0.6	0.0	0.2
site					
At a hotel/motel	0.3	0.0	0.0	0.0	0.1
An a car	0.3	0.0	0.6	0.0	0.3
At school	0.0	0.0	0.6	0.0	0.2
N of Valid	337	326	318	210	1191
N of Miss	55	37	23	16	13

Table 146: How do you feel about someone your age having one or two drinks of an alcoholic beverage nearly every day?

Response	6	8	10	12	Total
Neither approve nor disapprove	16.1	24.7	32.4	34.0	26.0
Somewhat disapprove	3.5	11.6	20.1	24.5	13.9
Strongly disapprove	63.3	54.4	38.0	34.0	48.9
Don't know or can't say	17.0	9.4	9.6	7.5	11.3
N of Valid	341	320	324	212	1197
N of Miss	51	43	17	14	125

Table 147: On how many occasions have you had alcoholic beverages (beer, wine or hard liquor) to drink in your lifetime - more than just a few sips?

Response	6	8	10	12	Total
0	92.0	82.5	61.5	54.0	74.7
1-2	5.7	7.7	14.9	11.3	9.6
3-5	1.1	4.1	8.4	7.5	5.0
6-9	0.9	2.1	3.4	4.2	2.5
10-19	0.3	1.5	4.0	7.0	2.8
20-39	0.0	0.9	3.1	5.2	2.0
40	0.0	1.2	4.7	10.8	3.4
N of Valid	350	338	322	213	1223
N of Miss	42	25	19	13	99

Table 148: On how many occasions have you drunk one of more drinks of an alcoholic beverage during the past 30 days?

Response	6	8	10	12	Total
0	99.4	96.7	81.9	77.1	90.2
1-2	0.6	2.1	9.1	12.1	5.3
3-5	0.0	0.9	4.4	2.3	1.8
6-9	0.0	0.3	0.6	2.3	0.7
10-19	0.0	0.0	1.6	2.8	0.9
20-39	0.0	0.0	1.2	2.3	0
40	0.0	0.0	1.2	0.9	
N of Valid	347	338	320	214	
N of Miss	45	25	21	12	

Table 149: On how many occasions have you used marijuana (grass, pot) or hashish (hash, hash oil) in your lifetime?

Response	6	8	10	12	Total
0	98.6	92.3	83.0	73.4	88.4
1-2	1.1	3.6	6.9	5.6	4.1
3-5	0.3	1.8	2.5	5.6	2.2
6-9	0.0	0.3	0.6	1.4	0.5
10-19	0.0	0.0	0.3	1.9	0.
20-39	0.0	1.2	2.2	2.8	
40	0.0	0.9	4.4	9.3	
N of Valid	351	337	318	214	
N of Miss	41	26	23	12	

Table 150: On how many occasions have you used marijuana (grass, pot) or hashish (hash, hash oil) during the past 30 days?

Response	6	8	10	12	Total
0	99.7	96.7	91.6	91.5	95.3
1-2	0.3	2.4	3.1	3.3	2.1
3-5	0.0	0.6	0.9	1.4	0.7
6-9	0.0	0.3	0.3	0.5	0.2
10-19	0.0	0.0	0.9	0.9	0
20-39	0.0	0.0	0.3	0.5	
40	0.0	0.0	2.8	1.9	
N of Valid	348	337	320	213	
N of Miss	44	26	21	13	

Table 151: On how many occasions have you used LSD or other psychedelics in your lifetime?

Response	6	8	10	12	Total
0	100.0	99.7	97.2	94.9	98.3
1-2	0.0	0.3	1.9	2.8	1.1
3-5	0.0	0.0	0.3	2.3	0.5
6-9	0.0	0.0	0.3	0.0	0.1
10-19	0.0	0.0	0.0	0.0	0.0
20-39	0.0	0.0	0.3	0.0	0.
40	0.0	0.0	0.0	0.0	0
N of Valid	348	335	319	215	121
N of Miss	44	28	22	11	10

Table 152: On how many occasions have you used LSD or other psychedelics during the past 30 days?

Response	6	8	10	12	Total
0	100.0	100.0	98.4	98.6	99.3
1-2	0.0	0.0	1.2	1.4	(
3-5	0.0	0.0	0.0	0.0	
6-9	0.0	0.0	0.3	0.0	
10-19	0.0	0.0	0.0	0.0	
20-39	0.0	0.0	0.0	0.0	
40	0.0	0.0	0.0	0.0	
N of Valid	348	334	320	214	
N of Miss	44	29	21	12	

Table 153: On how many occasions have you used cocaine or crack in your lifetime?

Response	6	8	10	12	Total
0	100.0	99.1	97.5	97.7	98.7
1-2	0.0	0.9	1.6	1.9	1
3-5	0.0	0.0	0.6	0.0	
6-9	0.0	0.0	0.3	0.5	
10-19	0.0	0.0	0.0	0.0	l
20-39	0.0	0.0	0.0	0.0	
40	0.0	0.0	0.0	0.0	
N of Valid	349	338	319	215	
N of Miss	43	25	22	11	

Table 154: On how many occasions have you used cocaine or crack during the past 30 days?

Response	6	8	10	12	Total	
0	100.0	99.7	99.4	99.1	99.6	
1-2	0.0	0.3	0.6	0.9	0.4	
3-5	0.0	0.0	0.0	0.0	0.0	
6-9	0.0	0.0	0.0	0.0	0.0	
10-19	0.0	0.0	0.0	0.0	0.0	
20-39	0.0	0.0	0.0	0.0	0.0	
40	0.0	0.0	0.0	0.0	0.0	
N of Valid	349	335	318	214	1216	
N of Miss	43	28	23	12	106	

Table 155: On how many occasions have you sniffed glue, breathed the contents of an aerosol spray can, or inhaled other gases or sprays, in order to get high in your lifetime?

Response	6	8	10	12	Total
0	96.0	91.7	94.7	94.0	94.1
1-2	3.2	5.0	2.8	2.3	3.4
3-5	0.0	1.2	0.3	1.4	0.7
6-9	0.0	0.6	0.6	1.4	0.6
10-19	0.3	0.9	0.9	0.0	0.6
20-39	0.3	0.3	0.0	0.0	0.2
40	0.3	0.3	0.6	0.9	0.
N of Valid	347	338	320	215	122
N of Miss	45	25	21	11	10

Table 156: On how many occasions have you sniffed glue, breathed the contents of an aerosol spray can, or inhaled other gases or sprays, in order to get high during the past 30 days?

Response	6	8	10	12	Total	
0	98.9	96.5	97.5	99.1	97.9	
1-2	0.9	2.1	1.3	0.5	1.2	
3-5	0.0	1.2	0.6	0.0	0.5	
6-9	0.3	0.0	0.0	0.0	0.1	
10-19	0.0	0.3	0.0	0.5	0.2	
20-39	0.0	0.0	0.0	0.0	0.0	
40	0.0	0.0	0.6	0.0	0.2	
N of Valid	348	340	316	215	1219	
N of Miss	44	23	25	11	103	

Table 157: On how many occasions have you used Daztrex in your lifetime?

Response	6	8	10	12	Total
0	100.0	100.0	100.0	100.0	100.0
1-2	0.0	0.0	0.0	0.0	0.0
3-5	0.0	0.0	0.0	0.0	0.0
6-9	0.0	0.0	0.0	0.0	0.0
10-19	0.0	0.0	0.0	0.0	0.0
20-39	0.0	0.0	0.0	0.0	0.0
40	0.0	0.0	0.0	0.0	0.0
N of Valid	350	335	318	215	1218
N of Miss	42	28	23	11	104

Table 158: On how many occasions have you used Daztrex during the past 30 days?

Response	6	8	10	12	Total
0	100.0	100.0	100.0	100.0	100.0
1-2	0.0	0.0	0.0	0.0	0.0
3-5	0.0	0.0	0.0	0.0	0.0
6-9	0.0	0.0	0.0	0.0	0.0
10-19	0.0	0.0	0.0	0.0	0.0
20-39	0.0	0.0	0.0	0.0	0.0
40	0.0	0.0	0.0	0.0	0.0
N of Valid	347	335	319	215	1216
N of Miss	45	28	22	11	106

Table 159: On how many occasions have you used synthetic marijuana (K2, spice) in your lifetime?

Response	6	8	10	12	Total	
0	99.7	99.1	97.8	93.0	97.9	
1-2	0.0	0.6	0.6	4.2	1.1	
3-5	0.3	0.3	0.0	0.9	0.3	
6-9	0.0	0.0	0.3	0.0	0.1	
10-19	0.0	0.0	0.3	0.9	0.2	
20-39	0.0	0.0	0.3	0.5	0.2	
40	0.0	0.0	0.6	0.5	0.2	
N of Valid	349	336	318	214	1217	
N of Miss	43	27	23	12	105	

Table 160: On how many occasions have you used synthetic marijuana (K2, spice) during the past 30 days?

Response	6	8	10	12	Total
0	99.7	100.0	99.4	99.5	99.7
1-2	0.0	0.0	0.3	0.0	0.1
3-5	0.3	0.0	0.0	0.5	0.2
6-9	0.0	0.0	0.3	0.0	0.1
10-19	0.0	0.0	0.0	0.0	0.0
20-39	0.0	0.0	0.0	0.0	0.0
40	0.0	0.0	0.0	0.0	0.0
N of Valid	348	337	318	214	1217
N of Miss	44	26	23	12	105

Table 161: On how many occasions have you used methamphetamines (meth, speed, crank, crystal meth) in your lifetime?

Response	6	8	10	12	Total
0	100.0	99.4	99.4	96.7	99.1
1-2	0.0	0.3	0.3	2.3	0.
3-5	0.0	0.0	0.3	0.5	
6-9	0.0	0.0	0.0	0.0	
10-19	0.0	0.0	0.0	0.0	
20-39	0.0	0.0	0.0	0.0	
40	0.0	0.3	0.0	0.5	
N of Valid	349	335	317	215	
N of Miss	43	28	24	11	

Table 162: On how many occasions have you used methamphetamines (meth, speed, crank, crystal meth) in the past 30 days?

Response	6	8	10	12	Total
0	100.0	100.0	100.0	100.0	100.0
1-2	0.0	0.0	0.0	0.0	0.0
3-5	0.0	0.0	0.0	0.0	0.0
6-9	0.0	0.0	0.0	0.0	0.0
10-19	0.0	0.0	0.0	0.0	0.0
20-39	0.0	0.0	0.0	0.0	0.0
40	0.0	0.0	0.0	0.0	0.0
N of Valid	349	336	319	214	1218
N of Miss	43	27	22	12	104

Table 163: On how many occasions have you used other chemical products (bath salts, plant food, etc.) in your lifetime?

Response	6	8	10	12	Total
0	96.8	98.8	99.4	98.6	98.4
1-2	2.0	0.9	0.6	0.5	1.1
3-5	0.9	0.0	0.0	0.9	0.4
6-9	0.0	0.0	0.0	0.0	0.0
10-19	0.0	0.0	0.0	0.0	0.0
20-39	0.3	0.0	0.0	0.0	0.1
40	0.0	0.3	0.0	0.0	0.1
N of Valid	342	337	321	214	1214
N of Miss	50	26	20	12	108

Table 164: On how many occasions have you used other chemical products (bath salts, plant food, etc.) during the past 30 days?

Response	6	8	10	12	Total
0	98.8	99.4	100.0	99.5	99.4
1-2	1.2	0.3	0.0	0.5	0.5
3-5	0.0	0.0	0.0	0.0	0.0
6-9	0.0	0.0	0.0	0.0	0
10-19	0.0	0.0	0.0	0.0	
20-39	0.0	0.0	0.0	0.0	
40	0.0	0.3	0.0	0.0	
N of Valid	340	331	319	214	
N of Miss	52	32	22	12	

Table 165: On how many occasions have you used heroin or other opiates in your lifetime?

Response	6	8	10	12	Total	
0	100.0	99.1	99.1	97.7	99.1	
1-2	0.0	0.6	0.9	1.4	0.7	
3-5	0.0	0.0	0.0	0.5	0.1	
6-9	0.0	0.0	0.0	0.0	0.0	
10-19	0.0	0.3	0.0	0.5	0.2	
20-39	0.0	0.0	0.0	0.0	0.0	
40	0.0	0.0	0.0	0.0	0.0	
N of Valid	345	337	321	215	1218	
N of Miss	47	26	20	11	104	

Table 166: On how many occasions have you used heroin or other opiates during the past 30 days?

Response	6	8	10	12	Total
0	100.0	100.0	99.7	99.5	99.8
1-2	0.0	0.0	0.3	0.0	0.1
3-5	0.0	0.0	0.0	0.5	0.1
6-9	0.0	0.0	0.0	0.0	0.
10-19	0.0	0.0	0.0	0.0	0
20-39	0.0	0.0	0.0	0.0	
40	0.0	0.0	0.0	0.0	
N of Valid	345	337	320	215	
N of Miss	47	26	21	11	

Table 167: On how many occasions have you used MDMA ('X', 'E', or ecstasy) in your lifetime?

Response	6	8	10	12	Total
0	100.0	99.1	99.4	97.2	99.1
1-2	0.0	0.9	0.3	2.3	0.7
3-5	0.0	0.0	0.0	0.5	0.1
6-9	0.0	0.0	0.0	0.0	0.0
10-19	0.0	0.0	0.3	0.0	0.1
20-39	0.0	0.0	0.0	0.0	0.0
40	0.0	0.0	0.0	0.0	0.0
N of Valid	344	331	320	215	1210
N of Miss	48	32	21	11	112

Table 168: On how many occasions have you used MDMA ('X', 'E', or ecstasy) during the past 30 days?

Response	6	8	10	12	Total
0	100.0	99.7	99.7	100.0	99.8
1-2	0.0	0.3	0.3	0.0	0.2
3-5	0.0	0.0	0.0	0.0	0.0
6-9	0.0	0.0	0.0	0.0	0.0
10-19	0.0	0.0	0.0	0.0	0.0
20-39	0.0	0.0	0.0	0.0	0.0
40	0.0	0.0	0.0	0.0	0.0
N of Valid	342	331	317	214	1204
N of Miss	50	32	24	12	118

Table 169: On how many occasions have you taken prescription drugs (such as Valium, Xanax, Ritalin, Adderall, OxyContin, Darvocet, or sleeping pills) not prescribed to you in your lifetime?

Response	6	8	10	12	Total
0	97.7	94.7	93.7	88.4	94.2
1-2	1.5	2.1	1.6	2.8	1.9
3-5	0.9	1.2	0.6	2.3	1.2
6-9	0.0	0.3	2.5	2.8	1.2
10-19	0.0	0.3	0.6	1.9	0.6
20-39	0.0	0.0	0.0	0.5	0.1
40	0.0	1.5	0.9	1.4	0.
N of Valid	344	339	318	215	121
N of Miss	48	24	23	11	10

Table 170: On how many occasions have you taken prescription drugs (such as Valium, Xanax, Ritalin, Adderall, OxyContin, Darvocet, or sleeping pills) not prescribed to you during the past 30 days?

Response	6	8	10	12	Total
0	98.6	96.7	96.0	95.8	96.9
1-2	0.9	2.1	1.6	2.8	1
3-5	0.3	0.3	1.9	0.9	
6-9	0.0	0.3	0.3	0.5	
10-19	0.0	0.3	0.0	0.0	
20-39	0.3	0.0	0.0	0.0	
40	0.0	0.3	0.3	0.0	
N of Valid	345	336	321	215	
N of Miss	47	27	20	11	

Table 171: On how many occasions have you taken non-prescription medicines such as diet pills (for example, Dietac, Dexatrim or Prolamine), stay-awake pills (for example No-Doz, Vivarin, or Wake), or cough or cold medicines (robos, DXM, etc.) to get high in your lifetime?

Response	6	8	10	12	Total
0	98.5	97.0	96.9	95.8	97.2
1-2	0.6	0.6	1.3	3.3	1.2
3-5	0.0	0.9	0.3	0.0	0.3
6-9	0.3	0.3	0.0	0.0	0.2
10-19	0.0	0.3	0.3	0.0	0.2
20-39	0.3	0.3	0.3	0.0	0.
40	0.3	0.6	0.9	0.9	(
N of Valid	344	338	319	214	12
N of Miss	48	25	22	12	

Table 172: On how many occasions have you taken non-prescription medicines such as diet pills (for example, Dietac, Dexatrim or Prolamine), stay-awake pills (for example No-Doz, Vivarin, or Wake), or cough or cold medicines (robos, DXM, etc.) to get high during the past 30 days?

Response	6	8	10	12	Total
0	99.4	98.2	98.1	99.1	98.7
1-2	0.3	0.9	0.6	0.9	
3-5	0.0	0.3	0.3	0.0	
6-9	0.3	0.3	0.6	0.0	
10-19	0.0	0.3	0.0	0.0	
20-39	0.0	0.0	0.3	0.0	
40	0.0	0.0	0.0	0.0	
N of Valid	344	337	316	213	
N of Miss	48	26	25	13	

Table 173: On how many occasions have you been drunk or very high from drinking alcoholic beverages during the past 30 days?

Response	6	8	10	12	Total
0	99.4	97.9	90.8	86.3	94.5
1-2	0.3	1.2	4.7	7.1	2.9
3-5	0.3	0.6	1.6	3.3	1.2
6-9	0.0	0.3	0.3	1.9	0.5
10-19	0.0	0.0	1.3	0.9	0.5
20-39	0.0	0.0	0.3	0.0	0.
40	0.0	0.0	0.9	0.5	0.
N of Valid	344	337	316	212	120
N of Miss	48	26	25	14	11

Table 174: On how many occasions have you drunk flavored alcoholic beverages, sometimes called 'alcopops' (like Mike's Hard Lemonade, Smirnoff Ice, Bacardi Breezers, etc.) in your lifetime?

Response	6	8	10	12	Total		
0	98.0	90.2	76.5	65.9	84.5		
1-2	1.2	3.3	11.0	7.5	5.4		
3-5	0.0	2.7	3.1	7.0	2.8		
6-9	0.3	2.4	3.4	5.6	2.6		
10-19	0.6	0.9	2.5	6.1	2.1		
20-39	0.0	0.6	0.9	4.2	1.2		
40	0.0	0.0	2.5	3.7	1.3		
N of Valid	345	336	319	214	1214		
N of Miss	47	27	22	12	108		

Table 175: On how many occasions have you drunk flavored alcoholic beverages, sometimes called 'alcopops' (like Mike's Hard Lemonade, Smirnoff Ice, Bacardi Breezers, etc.) during the past 30 days?

Response	6	8	10	12	Total
0	98.8	97.9	89.0	88.2	94.1
1-2	1.2	2.1	6.6	3.3	
3-5	0.0	0.0	2.5	3.3	
6-9	0.0	0.0	0.9	2.8	
10-19	0.0	0.0	0.9	1.4	
20-39	0.0	0.0	0.0	0.5	
40	0.0	0.0	0.0	0.5	
N of Valid	342	337	318	212	Ì
N of Miss	50	26	23	14	

Table 176: If you used prescription drugs or over the counter drugs without a doctor telling you to use it or for the purpose of getting high, where did you get these drugs? - Did not use

Response	6	8	10	12	Total			
No	15.6	12.9	13.5	16.8	14.5			
Yes	84.4	87.1	86.5	83.2	85.5			
N of Valid	392	363	341	226	1322			
N of Miss	0	0	0	0	0			

Table 177: If you used prescription drugs or over the counter drugs without a doctor telling you to use it or for the purpose of getting high, where did you get these drugs? - Bought or took from store or shop

Response	6	8	10	12	Total
No	99.5	99.7	99.4	98.2	99.3
Yes	0.5	0.3	0.6	1.8	0.7
N of Valid	392	363	341	226	1322
N of Miss	0	0	0	0	0

Table 178: If you used prescription drugs or over the counter drugs without a doctor telling you to use it or for the purpose of getting high, where did you get these drugs? Got from parents with permission

Response	6	8	10	12	Total	
No	99.5	99.4	99.1	98.2	99.2	
Yes	0.5	0.6	0.9	1.8	0.8	
N of Valid	392	363	341	226	1322	
N of Miss	0	0	0	0	0	

Table 179: If you used prescription drugs or over the counter drugs without a doctor telling you to use it or for the purpose of getting high, where did you get these drugs? Got from home without permission

Response	6	8	10	12	Total
No	100.0	99.2	98.8	99.6	99.4
Yes	0.0	0.8	1.2	0.4	0.6
N of Valid	392	363	341	226	1322
N of Miss	0	0	0	0	0

Table 180: If you used prescription drugs or over the counter drugs without a doctor telling you to use it or for the purpose of getting high, where did you get these drugs? Got from relative with permission

Response	6	8	10	12	Total
No	100.0	99.7	98.8	99.6	99.5
Yes	0.0	0.3	1.2	0.4	0.5
N of Valid	392	363	341	226	1322
N of Miss	0	0	0	0	0

Table 181: If you used prescription drugs or over the counter drugs without a doctor telling you to use it or for the purpose of getting high, where did you get these drugs? 
Got from relative without permission

Response	6	8	10	12	Total	
No	100.0	99.7	98.2	99.1	99.3	
Yes	0.0	0.3	1.8	0.9	0.7	
N of Valid	392	363	341	226	1322	
N of Miss	0	0	0	0	0	

Table 182: If you used prescription drugs or over the counter drugs without a doctor telling you to use it or for the purpose of getting high, where did you get these drugs? Got from friend's home with permission

Response	6	8	10	12	Total
No	100.0	99.7	98.8	97.8	99.2
Yes	0.0	0.3	1.2	2.2	0.8
N of Valid	392	363	341	226	13
N of Miss	0	0	0	0	

Table 183: If you used prescription drugs or over the counter drugs without a doctor telling you to use it or for the purpose of getting high, where did you get these drugs? Got from friend's home without permission

Response	6	8	10	12	Total
No	100.0	100.0	99.4	99.6	99.8
Yes	0.0	0.0	0.6	0.4	0.2
N of Valid	392	363	341	226	13
N of Miss	0	0	0	0	

Table 184: If you used prescription drugs or over the counter drugs without a doctor telling you to use it or for the purpose of getting high, where did you get these drugs? - Got from friend at school

Response	6	8	10	12	Total
No	100.0	100.0	98.8	97.8	99.3
Yes	0.0	0.0	1.2	2.2	0.7
N of Valid	392	363	341	226	1322
N of Miss	0	0	0	0	0

Table 185: If you used prescription drugs or over the counter drugs without a doctor telling you to use it or for the purpose of getting high, where did you get these drugs? 
Got from friend at party

Response	6	8	10	12	Total	
No	99.7	99.7	99.4	96.0	99.0	
Yes	0.3	0.3	0.6	4.0	1.0	
N of Valid	392	363	341	226	1322	
N of Miss	0	0	0	0	0	

Table 186: If you used prescription drugs or over the counter drugs without a doctor telling you to use it or for the purpose of getting high, where did you get these drugs? Got from friend, elsewhere

Response	6	8	10	12	Total
No	100.0	100.0	97.9	94.7	98.6
Yes	0.0	0.0	2.1	5.3	1.4
N of Valid	392	363	341	226	1322
N of Miss	0	0	0	0	0

Table 187: If you used prescription drugs or over the counter drugs without a doctor telling you to use it or for the purpose of getting high, where did you get these drugs? 
Got from internet sale

Response	6	8	10	12	Total	
No	100.0	100.0	100.0	100.0	100.0	
Yes	0.0	0.0	0.0	0.0	0.0	
N of Valid	392	363	341	226	1322	
N of Miss	0	0	0	0	0	

Table 188: During the last month, about how many marijuana cigarettes, or the equivalent, did you smoke a day, on the average?

Response	6	8	10	12	Total
None	99.1	97.0	90.9	89.6	94.7
Less than 1 a day	0.3	1.8	3.8	5.2	2.5
1 a day	0.0	0.0	0.6	1.9	0.5
2-3 a day	0.6	0.9	0.9	1.9	1.0
4-6 a day	0.0	0.3	1.6	0.5	0.6
7-10 a day	0.0	0.0	0.6	0.5	0.
11 or more a day	0.0	0.0	1.6	0.5	(
N of Valid	344	330	317	211	1
N of Miss	48	33	24	15	

Table 189: How wrong do your friends feel it would be for YOU to: have one or two drinks of an alcoholic beverage nearly every day?

Response	6	8	10	12	Total
Very wrong	79.1	66.7	43.4	41.5	59.5
Wrong	13.6	16.4	25.3	25.5	19.6
A little bit wrong	4.4	10.9	16.2	16.5	11.5
Not at all wrong	2.9	6.1	15.0	16.5	9.4
N of Valid	339	330	320	212	1201
N of Miss	53	33	21	14	121

Table 190: How wrong do your friends feel it would be for YOU to: smoke tobacco?

Response	6	8	10	12	Total					
Very wrong 85	5.8	71.6	49.1	45.8	65.0					
Wrong	9.8	14.6	21.1	19.8	15.9					
A little bit wrong	2.1	6.4	16.0	15.6	9.4					
Not at all wrong	2.4	7.3	13.8	18.9	9.7					
N of Valid 3	337	328	318	212	1195					
N of Miss	55	35	23	14	127					

Table 191: How wrong do your friends feel it would be for YOU to: smoke marijuana?

Response	6	8	10	12	Total	
Very wrong	90.2	75.0	51.1	43.1	67.4	
Wrong	5.9	9.5	17.8	20.4	12.6	
A little bit wrong	1.5	6.1	14.9	14.2	8.6	
Not at all wrong	2.4	9.5	16.2	22.3	11.5	
N of Valid	338	328	315	211	1192	
N of Miss	54	35	26	15	130	

Table 192: How wrong do your friends feel it would be for YOU to: use prescription drugs not prescribed to you?

Response 6	8	10	12	Total
Very wrong 86.9	80.5	71.0	66.8	77.4
Wrong 9.2	12.8	16.7	19.0	13.9
A little bit wrong 1.5	3.0	5.4	5.7	3.7
Not at all wrong 2.4	3.7	6.9	8.5	5.0
N of Valid 337	328	317	211	1193
N of Miss 55	35	24	15	129

Table 193: How wrong would most adults (over 21) in your neighborhood think it is for kids your age: to use marijuana?

Response	6	8	10	12	Total
Very wrong	91.1	81.8	65.7	59.2	76.2
Wrong	4.7	10.0	19.5	19.4	12.7
A little bit wrong	2.1	6.1	9.7	14.2	7.4
Not at all wrong	2.1	2.1	5.0	7.1	3.8
N of Valid	337	330	318	211	1196
N of Miss	55	33	23	15	126

Table 194: How wrong would most adults (over 21) in your neighborhood think it is for kids your age: to drink alcohol?

Response	6	8	10	12	Total		
Very wrong	84.2	75.5	59.4	47.4	68.7		
Wrong	9.2	14.4	20.4	24.6	16.4		
A little bit wrong	2.4	6.7	12.6	15.6	8.6		
Not at all wrong	4.2	3.4	7.5	12.3	6.3		
N of Valid	336	327	318	211	1192		
N of Miss	56	36	23	15	130		

Table 195: How wrong would most adults (over 21) in your neighborhood think it is for kids your age: to smoke cigarettes?

Response	6	8	10	12	Total
Very wrong	86.8	76.7	64.8	47.9	71.2
Wrong	6.0	13.2	18.2	22.7	14.2
A little bit wrong	3.9	5.8	10.4	17.1	8.5
Not at all wrong	3.3	4.3	6.6	12.3	6.1
N of Valid	334	326	318	211	1189
N of Miss	58	37	23	15	133

Table 196: How much do each of the following statements describe your neighborhood? crime and/or drug selling

Response	6	8	10	12	Total	
NO!	80.5	77.2	66.0	59.5	72.0	
no	11.1	14.2	21.6	24.8	17.1	
yes	6.6	6.2	10.2	11.9	8.4	
YES!	1.8	2.5	2.2	3.8	2.4	
N of Valid	334	325	315	210	1184	
N of Miss	58	38	26	16	138	

Table 197: How much do each of the following statements describe your neighborhood? fights

Response	6	8	10	12	Total	
NO!	71.9	72.7	66.9	65.2	69.6	
no	16.6	15.6	26.1	24.3	20.2	
yes	9.1	8.6	5.7	9.0	8.0	
YES!	2.4	3.1	1.3	1.4	2.1	
N of Valid	331	326	314	210	1181	
N of Miss	61	37	27	16	141	

Table 198: How much do each of the following statements describe your neighborhood? lots of empty or abandoned buildings

Response	6	8	10	12	Total		
NO!	71.3	71.4	64.6	64.1	68.3		
no	16.3	20.1	24.8	27.8	21.7		
yes	9.7	5.7	7.6	6.2	7.4		
YES!	2.7	2.8	2.9	1.9	2.6		
N of Valid	331	318	314	209	1172		
N of Miss	61	45	27	17	150		

Table 199: How much do each of the following statements describe your neighborhood? lots of graffiti

Response	6	8	10	12	Total
NO!	84.0	80.1	76.6	70.3	78.5
no	13.5	17.1	20.8	25.8	18.7
yes	1.2	2.2	1.9	2.9	2.0
YES!	1.2	0.6	0.6	1.0	0.9
N of Valid	325	322	312	209	116
N of Miss	67	41	29	17	154

Table 200: I feel safe in my neighborhood.

Response	6	8	10	12	Total	
NO!	6.6	5.5	7.2	8.7	6.8	
no	9.6	5.2	4.4	6.8	6.5	
yes	31.7	32.6	37.3	32.4	33.6	
YES!	52.1	56.6	51.1	52.2	53.1	
N of Valid	334	325	319	207	1185	
N of Miss	58	38	22	19	137	

Table 201: If a kid smoked marijuana in your neighborhood would he or she be caught by the police?

Response	6	8	10	12	Total	
NO!	12.5	12.6	19.2	22.6	16.1	
no	20.8	38.1	45.2	46.6	36.7	
yes	32.7	25.8	23.7	18.8	25.9	
YES!	33.9	23.6	11.9	12.0	21.3	
N of Valid	327	318	312	208	1165	
N of Miss	65	45	29	18	157	

Table 202: If a kid drank some beer, wine or hard liquor (for example, vodka, whiskey, or gin) in your neighborhood would he or she be caught by the police?

Response	6	8	10	12	Total	
NO!	14.1	17.6	26.0	29.3	21.0	
no	27.0	42.3	50.2	51.0	41.7	
yes	28.2	21.9	15.8	11.5	20.2	
YES!	30.7	18.2	8.0	8.2	17.2	
N of Valid	326	319	311	208	1164	
N of Miss	66	44	30	18	158	

Table 203: If a kid carried a handgun in your neighborhood would he or she be caught by the police?

Response	6	8	10	12	Total	
NO!	12.5	16.3	22.7	21.3	17.8	
no	19.3	29.5	32.4	35.3	28.4	
yes	27.2	25.4	28.8	23.7	26.5	
YES!	41.0	28.8	16.2	19.8	27.3	
N of Valid	327	319	309	207	1162	
N of Miss	65	44	32	19	160	

Table 204: If you wanted to get some cigarettes, how easy would it be for you to get some?

Response	6	8	10	12	Total	
Very hard	76.1	61.0	34.7	19.7	50.8	
Sort of hard	9.7	14.2	18.3	10.6	13.4	
Sort of easy	7.0	13.9	18.6	15.9	13.5	
Very easy	7.3	11.0	28.3	53.8	22.3	
N of Valid	330	310	311	208	1159	
N of Miss	62	53	30	18	163	

Table 205: If you wanted to get some beer, wine or hard liquor (for example, vodka, whiskey, or gin), how easy would it be for you to get some?

Response	6	8	10	12	Total
Very hard 75.	5 5	59.9	36.5	24.2	51.6
Sort of hard 11.	3 1	15.9	11.0	14.0	12.9
Sort of easy 5.	5 1	12.0	24.2	25.1	15.8
Very easy 7.	6 1	12.3	28.4	36.7	19.7
N of Valid 32	7	309	310	207	1153
N of Miss 6	5	54	31	19	169

Table 206: If you wanted to get a drug like cocaine, LSD, or amphetamines, how easy would it be for you to get some?

Response	6	8	10	12	Total
Very hard	93.9	88.9	71.4	61.2	80.6
Sort of hard	4.0	5.6	16.1	20.1	10.6
Sort of easy	0.6	3.0	6.1	8.6	4.2
Very easy	1.5	2.6	6.4	10.0	4.7
N of Valid	327	305	311	209	1152
N of Miss	65	58	30	17	170

Table 207: If you wanted to get a handgun, how easy would it be for you to get one?

Response	6	8	10	12	Total	
Very hard 6	59.1	62.4	48.4	39.6	56.4	
Sort of hard 1	L4.4	12.2	17.1	17.9	15.2	
Sort of easy	8.0	13.9	14.8	17.9	13.2	
Very easy	8.6	11.6	19.7	24.6	15.3	
N of Valid	327	303	310	207	1147	
N of Miss	65	60	31	19	175	

Table 208: If you wanted to get some marijuana, how easy would it be for you to get some?

Response 6	8	10	12	Total	
Very hard 92.9	79.1	46.8	39.2	67.1	
Sort of hard 2.8	8.3	12.0	10.5	8.1	
Sort of easy 1.5	6.3	17.5	16.7	9.9	
Very easy 2.8	6.3	23.7	33.5	14.9	
N of Valid 326	302	308	209	1145	
N of Miss 66	61	33	17	177	

Table 209: If you wanted to get prescription drugs for the purpose of getting high, how easy would it be for you to get some?

Response	6	8	10	12	Total		
Very hard	82.7	74.8	58.6	42.5	66.8		
Sort of hard	6.2	7.9	15.0	15.9	10.8		
Sort of easy	4.3	5.9	9.4	15.0	8.1		
Very easy	6.8	11.5	16.9	26.6	14.4	1	
N of Valid	323	305	307	207	1142		
N of Miss	69	58	34	19	180		

Table 210: If you wanted to get synthetic marijuana such as K2 or chemical products such as bath salts to get high, how easy would it be for you to get some?

Response	6	8	10	12	Total
Very hard	93.0	88.3	72.0	56.2	79.4
Sort of hard	3.4	4.2	12.9	17.8	8.8
Sort of easy	1.5	3.9	4.8	11.5	4.9
Very easy	2.1	3.6	10.3	14.4	6.9
N of Valid	327	307	311	208	1153
N of Miss	65	56	30	18	169

Table 211: If you wanted to get steroids to use or to enhance athletic performance, how easy would it be for you to get some?

Response	6	8	10	12	Total
Very hard	91.4	86.2	69.7	55.6	77.7
Sort of hard	5.5	7.2	14.2	19.8	10.9
Sort of easy	0.9	3.0	7.4	11.6	5.1
Very easy	2.1	3.6	8.7	13.0	6.3
N of Valid	327	305	310	207	1149
N of Miss	65	58	31	19	173

Table 212: If you wanted to get e-cigarettes, e-cigars, or e-hookahs, how easy would it be for you to get some?

Response	6	8	10	12	Total		
Very hard	89.0	77.5	55.8	37.8	67.7		
Sort of hard	5.5	9.2	8.1	8.1	7.7		
Sort of easy	1.8	6.5	11.4	16.7	8.3		
Very easy	3.7	6.9	24.7	37.3	16.3		
N of Valid	327	306	308	209	1150		
N of Miss	65	57	33	17	172		

Table 213: During the past 12 months, have you participated in any alcohol prevention programs or seen any alcohol prevention messages in your school or community? Yes, a school-based program focused on preventing underage drinking and driving.

Response	6	8	10	12	Total
No	70.2	83.7	78.0	81.4	77.8
Yes	29.8	16.3	22.0	18.6	22.2
N of Valid	392	363	341	226	1322
N of Miss	0	0	0	0	0

Table 214: During the past 12 months, have you participated in any alcohol prevention programs or seen any alcohol prevention messages in your school or community? Yes, a community-based program focused on preventing underage drinking and/or drinking and driving (for example, through your church or temple or through youth groups like Boys and Girls Club or 4-H).

Response	6	8	10	12	Total
No	89.0	94.2	92.4	96.9	92.7
Yes	11.0	5.8	7.6	3.1	7.3
N of Valid	392	363	341	226	1322
N of Miss	0	0	0	0	0

Table 215: During the past 12 months, have you participated in any alcohol prevention programs or seen any alcohol prevention messages in your school or community? Yes, a media campaign addressing underage drinking and/or drinking and driving (for example, newspaper ads, posters, pamphlets, radio, TV).

Response	6	8	10	12	Total
No	89.0	92.6	90.3	92.5	90.9
Yes	11.0	7.4	9.7	7.5	9.1
N of Valid	392	363	341	226	1322
N of Miss	0	0	0	0	0

Table 216: During the past 12 months, have you participated in any alcohol prevention programs or seen any alcohol prevention messages in your school or community? No

Response	6	8	10	12	Total
No	55.9	41.9	41.3	35.0	44.7
Yes	44.1	58.1	58.7	65.0	55.3
N of Valid	392	363	341	226	1322
N of Miss	0	0	0	0	0

Table 217: How wrong do your parents feel it would be for YOU to: have one or two drinks of an alcoholic beverate nearly every day?

Response	6	8	10	12	Total
Very wrong	90.1	86.0	77.5	69.6	82.0
Wrong	5.7	9.3	13.9	16.9	10.9
A little bit wrong	2.1	3.7	6.0	10.1	5.0
Not at all wrong	2.1	0.9	2.5	3.4	2.1
N of Valid	332	321	316	207	1176
N of Miss	60	42	25	19	146

Table 218: How wrong do your parents feel it would be for YOU to: smoke tobacco?

Response	6	8	10	12	Total
Very wrong	94.0	90.3	81.5	70.9	85.6
Wrong	3.0	6.0	11.5	17.5	8.6
A little bit wrong	1.5	2.8	3.2	5.8	3.1
Not at all wrong	1.5	0.9	3.8	5.8	2.7
N of Valid	331	319	314	206	1170
N of Miss	61	44	27	20	152

Table 219: How wrong do your parents feel it would be for YOU to: smoke marijuana?

Response	6	8	10	12	Total
Very wrong	97.9	90.6	79.9	74.3	86.9
Wrong	0.3	5.9	9.9	12.6	6.6
A little bit wrong	0.3	2.2	6.1	8.3	3.8
Not at all wrong	1.5	1.2	4.2	4.9	2.7
N of Valid	331	320	313	206	1170
N of Miss	61	43	28	20	152

Table 220: How wrong do your parents feel it would be for YOU to: use prescription drugs not prescribed to you?

Response	6	8	10	12	Total
Very wrong	94.9	92.8	91.4	84.5	91.6
Wrong	2.1	4.4	5.1	11.6	5.2
A little bit wrong	1.2	0.9	1.3	1.0	1.1
Not at all wrong	1.8	1.9	2.2	2.9	2.1
N of Valid	332	320	314	207	1173
N of Miss	60	43	27	19	149

Table 221: How wrong do your parents feel it would be for YOU to: steal something worth more than \$5?

Response	6	8	10	12	Total
Very wrong	86.1	84.1	84.4	84.1	84.7
Wrong	10.3	10.6	12.1	10.1	10.8
A little bit wrong	2.1	5.0	2.2	2.9	3.1
Not at all wrong	1.5	0.3	1.3	2.9	1.4
N of Valid	330	321	314	207	1172
N of Miss	62	42	27	19	150

Table 222: How wrong do your parents feel it would be for YOU to: draw graffiti, write things, or draw pictures on buildings or other property (without the owner's permission)?

Response	6	8	10	12	Total
Very wrong	90.0	86.0	82.5	81.6	85.4
Wrong	6.4	8.4	11.8	13.6	9.6
A little bit wrong	1.8	3.7	3.5	2.4	2.9
Not at all wrong	1.8	1.9	2.2	2.4	2.0
N of Valid	330	322	314	206	1172
N of Miss	62	41	27	20	150

Table 223: How wrong do your parents feel it would be for YOU to: pick a fight with someone?

Response	6	8	10	12	Total
Very wrong	74.8	69.2	64.2	64.7	68.7
Wrong	17.7	17.4	20.1	15.9	18.0
A little bit wrong	5.1	10.3	10.5	15.0	9.7
Not at all wrong	2.4	3.1	5.1	4.3	3.7
N of Valid	333	321	313	207	1174
N of Miss	59	42	28	19	148

Table 224: During the past 12 months, have you talked with at least one of your parents about the dangers of underage drinking and/or drinking and driving? By parents, we mean either your biological parents, adoptive parents, stepparents, or adult guardians - whether or not they live with you.

Response	6	8	10	12	Total
No 47.	4 51	.6	50.2	57.1	51.0
Yes 52.	6 48	.4	49.8	42.9	49.0
N of Valid 32	5 3:	10	311	205	1151
N of Miss 6	7 !	53	30	21	171

Table 225: The rules in my family are clear.

Response	6	8	10	12	Total	
NO!	3.7	1.9	3.2	2.9	2.9	
no	4.3	4.4	3.5	6.2	4.4	
yes	26.2	31.9	38.3	41.8	33.8	
YES!	65.9	61.9	55.0	49.0	58.9	
N of Valid	328	320	313	208	1169	
N of Miss	64	43	28	18	153	

Table 226: People in my family have serious arguments about the same things, and often insult or yell at each other.

Response	6	8	10	12	Total
NO!	40.4	38.0	30.4	30.3	35.2
no	31.5	36.4	42.5	41.8	37.6
yes	16.8	17.1	18.2	18.8	17.6
YES!	11.3	8.5	8.9	9.1	9.5
N of Valid	327	316	313	208	1164
N of Miss	65	47	28	18	158

Table 227: When I am not at home, one of my parents knows where I am and who I am with.

Response	6	8	10	12	Total
NO!	2.7	2.2	2.9	2.4	2.6
no	2.1	3.4	4.8	7.7	4.2
yes	21.6	27.9	37.0	40.9	30.9
YES!	73.5	66.5	55.3	49.0	62.3
N of Valid	328	319	311	208	1166
N of Miss	64	44	30	18	156

Table 228: My family has clear rules about alcohol and drug use.

Response	6	8	10	12	Total	
NO!	4.3	3.1	2.9	2.9	3.4	
no	5.5	7.8	8.7	9.3	7.7	
yes	12.8	15.3	31.4	39.5	23.1	
YES!	77.4	73.8	57.0	48.3	65.8	
N of Valid	328	320	309	205	1162	
N of Miss	64	43	32	21	160	

Table 229: If you skipped school would you be caught by your parents?

Response	6	8	10	12	Total	
NO!	2.8	4.4	4.2	4.4	3.9	
no	4.3	6.9	12.3	18.0	9.6	
yes	18.1	21.9	32.5	37.1	26.3	
YES!	74.8	66.8	51.0	40.5	60.2	
N of Valid	326	319	308	205	1158	
N of Miss	66	44	33	21	164	

Table 230: My parents ask if I've gotten my homework done.

Response	6	8	10	12	Total
NO!	2.7	5.7	8.4	9.1	6.2
no	4.6	9.7	11.9	25.5	11.7
yes 2	23.1	27.7	37.0	33.2	29.8
YES! 6	69.6	56.9	42.8	32.2	52.3
N of Valid	329	318	311	208	1166
N of Miss	63	45	30	18	156

Table 231: Would your parents know if you did not come home on time?

Response	6	8	10	12	Total	
NO!	2.2	3.8	3.5	3.9	3.3	
no	4.0	7.2	11.3	11.1	8.1	
yes	23.7	24.5	32.2	40.6	29.2	
YES!	70.2	64.6	53.1	44.4	59.5	
N of Valid	325	319	311	207	1162	
N of Miss	67	44	30	19	160	

Table 232: Do you know how to properly dispose of leftover prescription drugs?

Response	6	8	10	12	Total	
No	74.6	70.1	61.6	49.0	65.3	
Yes	25.4	29.9	38.4	51.0	34.7	
N of Valid	315	298	302	200	1115	
N of Miss	77	65	39	26	207	

Table 233: Have any of your brothers or sisters ever: drunk beer, wine or hard liquor (for example, vodka, whiskey or gin)?

Response	6	8	10	12	Total	
No	79.3	66.8	47.2	46.6	61.5	
Yes	16.4	28.8	45.0	48.5	33.2	
I don't have any brothers or sisters	4.3	4.4	7.8	4.9	5.4	
N of Valid	323	319	307	206	1155	
N of Miss	69	44	34	20	167	

Table 234: Have any of your brothers or sisters ever: smoked marijuana?

Response	6	8	10	12	Total
No	90.7	86.2	66.8	62.9	78.1
Yes	5.3	9.7	25.7	32.2	16.7
I don't have any brothers or sisters	4.0	4.1	7.5	4.9	5.1
N of Valid	323	318	307	205	1153
N of Miss	69	45	34	21	169

Table 235: Have any of your brothers or sisters ever: smoked cigarettes?

Response	6	8	10	12	Total	
No	84.2	73.3	56.6	56.1	68.9	
Yes	11.8	22.6	35.9	39.0	26.0	
I don't have any brothers or sisters	4.0	4.1	7.6	4.9	5.1	
N of Valid	323	318	304	205	1150	
N of Miss	69	45	37	21	172	

Table 236: Have any of your brothers or sisters ever: taken a handgun to school?

Response	6	8	10	12	Total
No	95.1	95.0	91.2	92.2	93.5
Yes	0.9	0.9	1.3	2.9	1.4
I don't have any brothers or sisters	4.0	4.1	7.5	4.9	5.1
N of Valid	325	319	306	206	1156
N of Miss	67	44	35	20	166

Table 237: Have any of your brothers or sisters ever: been suspended or expelled from school?

Response	6	8	10	12	Total
No	81.8	77.1	67.2	76.6	75.7
Yes	14.1	18.8	25.2	19.0	19.3
I don't have any brothers or sisters	4.1	4.1	7.5	4.4	5.1
N of Valid	319	319	305	205	1148
N of Miss	73	44	36	21	174

Table 238: Have any of your brothers or sisters ever: used e-cigarettes, e-cigars or e-hookahs?

Response	6	8	10	12	Total	
No	89.1	84.9	70.3	68.8	79.3	
Yes	6.9	11.0	21.5	25.4	15.2	
I don't have any brothers or sisters	4.0	4.1	8.3	5.9	5.5	
N of Valid	321	318	303	205	1147	
N of Miss	71	45	38	21	175	

Table 239: Have any of your brothers or sisters ever: used prescription drugs not prescribed to him/her?

Response	6	8	10	12	Total
No	90.4	88.9	81.1	84.5	86.5
Yes	5.6	6.7	11.0	11.2	8.3
I don't have any brothers or sisters	4.0	4.4	8.0	4.4	5.2
N of Valid	323	315	301	206	1145
N of Miss	69	48	40	20	177

Table 240: Have you changed homes in the past year (the last 12 months)?

Response	6	8	10	12	Total	
No 7	1.9	78.0	74.5	76.9	75.2	
Yes 2	8.1	22.0	25.5	23.1	24.8	
N of Valid	331	318	306	208	1163	
N of Miss	61	45	35	18	159	

Table 241: How many times have you changed homes since kindergarten?

Response	6	8	10	12	Total	
Never	28.6	29.6	26.3	28.8	28.3	
1 or 2 times	36.6	35.5	34.5	31.2	34.8	
3 or 4 times	14.6	14.2	21.4	19.2	17.1	
5 or 6 times	8.7	8.2	9.5	13.5	9.6	
7 or more times	11.5	12.6	8.2	7.2	10.2	
N of Valid	322	318	304	208	1152	
N of Miss	70	45	37	18	170	

Table 242: Have you changed schools (including changing from elementary to middle and middle to high school) in the past year?

Response	6	8	10	12	Total
No	66.9	66.8	53.8	78.3	65.5
Yes	33.1	33.2	46.2	21.7	34.5
N of Valid	323	316	301	207	1147
N of Miss	69	47	40	19	175

Table 243: How many times have you changed schools since kindergarten (including changing from elementary to middle and middle to high school)?

Response	6	8	10	12	Total	
Never	43.7	19.5	20.9	23.1	27.3	
1 or 2 times	35.6	42.1	32.7	28.4	35.3	
3 or 4 times	13.3	23.9	30.1	32.2	24.1	
5 or 6 times	4.3	4.1	9.2	10.6	6.7	
7 or more times	3.1	10.4	7.2	5.8	6.7	
N of Valid	323	318	306	208	1155	
N of Miss	69	45	35	18	167	

Table 244: Has anyone in your family ever had severe alcohol or drug problems?

Response	6	8	10	12	Total	
No	69.9	67.0	50.3	56.7	61.5	
Yes	30.1	33.0	49.7	43.3	38.5	
N of Valid	322	321	306	208	1157	
N of Miss	70	42	35	18	165	

Table 245: About how many adults (over 21) have you known personally who in the past year have: used marijuana, crack, cocaine, or other drugs?

Response	6	8	10	12	Total	
0	78.2	71.2	54.6	56.3	66.1	
1	10.8	14.9	16.3	11.7	13.5	
2	4.0	5.1	14.1	12.6	8.5	
3-4	2.5	3.8	5.6	8.3	4.7	
5	4.6	5.1	9.5	11.2	7.2	
N of Valid	325	316	306	206	1153	
N of Miss	67	47	35	20	169	

Table 246: About how many adults (over 21) have you known personally who in the past year have: sold or dealt drugs?

Response	6	8	10	12	Total
0	84.6	84.1	70.1	67.3	77.5
1	9.1	7.6	12.5	13.0	10
2	2.2	2.2	7.6	8.2	
3-4	2.5	2.2	3.9	7.7	
5	1.6	3.8	5.9	3.8	
N of Valid	319	314	304	208	
N of Miss	73	49	37	18	

Table 247: About how many adults (over 21) have you known personally who in the past year have: done other things that could get them in trouble with the police, like stealing, selling stolen goods, mugging or assaulting others, etc.?

Response	6	8	10	12	Total
0	82.3	79.7	66.8	69.1	75.1
1	9.3	9.2	16.1	10.6	11.3
2	3.4	3.2	5.3	5.3	4.2
3-4	1.6	3.8	5.6	8.7	4.5
5	3.4	4.1	6.2	6.3	4
N of Valid	322	315	304	207	1:
N of Miss	70	48	37	19	1

Table 248: About how many adults (over 21) have you known personally who in the past year have: gotten drunk or high?

Response	6	8	10	12	Total	
0	63.8	55.2	37.3	37.2	49.7	
1	15.5	19.0	18.8	14.0	17.1	
2	8.7	7.3	12.5	9.2	9.4	
3-4	5.0	6.7	10.2	14.0	8.4	
5	7.1	11.7	21.1	25.6	15.4	
N of Valid	323	315	303	207	1148	
N of Miss	69	48	38	19	174	

Table 249: Have you seen or heard information about underage drinking in the past 12 months from the following sources? Radio

Response	6	8	10	12	Total	
No	61.5	59.8	62.3	59.9	60.9	
Yes	38.5	40.2	37.7	40.1	39.1	
N of Valid	327	328	305	212	1172	
N of Miss	65	35	36	14	150	

Table 250: Have you seen or heard information about underage drinking in the past 12 months from the following sources? TV.

Response	6	8	10	12	Total
No	36.7	34.7	35.7	35.7	35.7
Yes	63.3	65.3	64.3	64.3	64.3
N of Valid	324	323	305	210	1162
N of Miss	68	40	36	16	160

Table 251: Have you seen or heard information about underage drinking in the past 12 months from the following sources? Print. This includes information on underage drinking you may have seen in the newspaper, on a billboard, in pamphlets, on stickers, etc.

Response	6	8	10	12	Total	
No	55.5	52.9	48.4	55.2	52.9	
Yes	44.5	47.1	51.6	44.8	47.1	
N of Valid	326	323	304	210	1163	
N of Miss	66	40	37	16	159	

Table 252: Have you seen or heard information about underage drinking in the past 12 months from the following sources? Website or social media? (Facebook, Myspace, website, etc.)

Response	6	8	10	12	Total	
No	53.3	44.6	45.8	43.6	47.1	
Yes	46.7	55.4	54.2	56.4	52.9	
N of Valid	319	325	308	211	1163	
N of Miss	73	38	33	15	159	

Table 253: The next questions ask about your opinions of the information you saw or heard. If you have seen or heard more than one ad, please think about your favorite ad when answering these questions. The information about underage drinking that I saw or heard was convincing.

Response	6	8	10	12	Total	
NO!	26.6	20.3	18.3	19.1	21.3	
no	7.8	8.1	22.2	18.2	13.6	
yes	16.6	24.8	27.5	34.0	24.9	
YES!	22.3	19.4	16.7	14.4	18.5	
I have not seen or heard any ads about	26.6	27.4	15.4	14.4	21.6	
underage drinking in the past 12 months.						
N of Valid	319	310	306	209	1144	
N of Miss	73	53	35	17	178	

Table 254: The next questions ask about your opinions of the information you saw or heard. If you have seen or heard more than one ad, please think about your favorite ad when answering these questions. The information about underage drinking that I saw or heard grabbed my attention.

Response	6	8	10	12	Total	
NO!	26.4	19.6	17.0	17.6	20.4	
no	8.7	14.4	24.8	22.9	17.1	
yes	17.4	19.9	25.2	30.0	22.4	
YES!	21.4	20.2	16.7	15.2	18.7	
I have not seen or heard any ads about	26.1	26.0	16.3	14.3	21.3	
underage drinking in the past 12 months.						
N of Valid	322	312	306	210	1150	
N of Miss	70	51	35	16	172	

Table 255: The next questions ask about your opinions of the information you saw or heard. If you have seen or heard more than one ad, please think about your favorite ad when answering these questions. The information about underage drinking that I saw or heard said something important to me.

Response	6	8	10	12	Total	
NO!	25.7	17.0	17.8	19.5	20.1	
no	6.9	15.4	24.7	20.0	16.3	
yes	18.5	20.3	24.3	29.0	22.5	
YES!	23.2	20.3	16.8	15.7	19.3	
I have not seen or heard any ads about	25.7	27.0	16.4	15.7	21.8	
underage drinking in the past 12 months.						
N of Valid	319	311	304	210	1144	
N of Miss	73	52	37	16	178	

Table 256: The next questions ask about your opinions of the information you saw or heard. If you have seen or heard more than one ad, please think about your favorite ad when answering these questions. Seeing or hearing this information about underage drinking made me want to stop or decrease my drinking.

Response	6	8	10	12	Total	
NO!	24.7	19.4	20.6	19.3	21.1	
no	3.8	9.7	20.3	22.2	13.4	
yes	7.6	14.2	15.0	21.7	14.1	
YES!	22.0	20.1	21.9	17.4	20.6	
I have not seen or heard any ads about	41.9	36.7	22.3	19.3	30.8	
underage drinking in the past $12$ months.						
N of Valid	291	289	301	207	1088	
N of Miss	101	74	40	19	234	

Table 257: How honest were you in filling out this survey?

Response	6	8	10	12	Total
I was very honest	87.6	85.6	77.9	76.2	82.5
I was honest pretty much of the time	10.3	13.1	15.9	16.7	13.7
I was honest some of the time	2.1	0.9	5.5	4.8	3.1
I was honest once in a while	0.0	0.3	0.6	2.4	0.7
I was not honest at all	0.0	0.0	0.0	0.0	0.0
N of Valid	330	327	308	210	1175
N of Miss	62	36	33	16	147