2019 APNA Arkansas Prevention Needs Assessment Survey

Marion County Tables

> Arkansas Department of Human Services, Division of Aging, Adults, and Behavioral Health Services And University of Arkansas at Little Rock MidSOUTH Center for Prevention and Training

Survey Conducted by International Survey Associates LLC

Contents

- 1 INTRODUCTION
- 2 PERCENTAGE TABLES

1	1
1	5

List of Frequency Distribution Tables

1	Gender	16
2	Age	16
3	Are you Hispanic or Latino?	16
4	What is your race? Black or African American	17
5	What is your race? Asian	17
6	What is your race? American Indian	17
7	What is your race? Alaska Native	17
8	What is your race? White	18
9	What is your race? Native Hawaiian or Other Pacific Islander	18
10	What is your race? Other	18
11	What is the highest level of schooling completed by your mother or	
	father?	19
12	Think of where you live most of the time. Which of the following	
	people live there with you? Mother	19
13	Think of where you live most of the time. Which of the following	
	people live there with you? Stepmother	19
14	Think of where you live most of the time. Which of the following	
	people live there with you? Foster Mother	20
15	Think of where you live most of the time. Which of the following	
	people live there with you? Grandmother	20
16	Think of where you live most of the time. Which of the following	
	people live there with you? Aunt	20
17	Think of where you live most of the time. Which of the following	
	people live there with you? Father	20
18	Think of where you live most of the time. Which of the following	
	people live there with you? Stepfather	21
19	Think of where you live most of the time. Which of the following	
	people live there with you? Foster Father	21
20	Think of where you live most of the time. Which of the following	
	people live there with you? Grandfather	21
21	Think of where you live most of the time. Which of the following	
	people live there with you? Uncle	21
22	Think of where you live most of the time. Which of the following	
	people live there with you? Other Adults	22
23	Think of where you live most of the time. Which of the following	
_	people live there with you? Brother(s)	22
24	Think of where you live most of the time. Which of the following	
	people live there with you? Stepbrother(s)	22
25	Think of where you live most of the time. Which of the following	
	people live there with you? Sister(s)	22
26	Think of where you live most of the time. Which of the following	
	people live there with you? Stepsister(s)	23

27	Think of where you live most of the time. Which of the following people live there with you? Other Children	. 23
28	In my school, students have lots of chances to help decide things	
	like class activities and rules.	. 23
29	Teachers ask me to work on special classroom projects	. 23
30	My teacher(s) notices when I am doing a good job and lets me know	
	about it	. 24
31	There are lots of chances for students in my school to get involved	
	in sports, clubs, and other school activities outside of class	. 24
32	There are lots of chances for students in my school to talk with a	
	teacher one-on-one.	
33	I feel safe at my school.	. 25
34	The school lets my parents know when I have done something well.	25
35	My teachers praise me when I work hard in school.	. 25
36	Are your school grades better than the grades of most students in	00
27	your class?	. 26
37	I have lots of chances to be part of class discussions or activities.	. 26
38	Now thinking back over the past year in school, how often did you: enjoy being in school?	. 26
39	Now thinking back over the past year in school, how often did you:	0
39	hate being in school?	. 27
40	Now thinking back over the past year in school, how often did you:	~ ~1
40	try to do your best work in school?	. 27
41	How often do you feel that the school work you are assigned is	~ ~ 1
	meaningful and important?	. 27
42	Putting them all together, what were your grades like last year?	
43	How important do you think the things you are learning in school	
	are going to be for your later life?	. 28
44	During the LAST FOUR WEEKS how many whole days of school	
	have you missed because you skipped or "cut"?	. 28
45	What are the chances you would be seen as cool if you: smoked	
	cigarettes?	. 29
46	What are the chances you would be seen as cool if you: worked hard	
	at school?	. 29
47	What are the chances you would be seen as cool if you: began	
	drinking alcoholic beverages regularly, that is, at least once or twice	
	a month?	. 29
48	What are the chances you would be seen as cool if you: defended	
	someone who was being bullied?	. 30
49	What are the chances you would be seen as cool if you: smoked	20
50	marijuana?	. 30
50	What are the chances you would be seen as cool if you: carried a	20
F 1	handgun?	. 30
51	cigarettes, e-cigars or e-hookahs (vaping)?	. 31
	cigarettes, e-cigars or e-nookans (Vaping)!	

52	What are the chances you would be seen as cool if you: bullied someone or cyber bullied someone?	31
53	Think of your four best friends (the friends you feel closest to). In the past year (12 months), how many of your best friends have:	
54	participated in clubs, organizations or activities at school? Think of your four best friends (the friends you feel closest to). In	31
54	the past year (12 months), how many of your best friends have:	
55	smoked cigarettes?	32
	the past year (12 months), how many of your best friends have: tried beer, wine or hard liquor (for example, vodka, whiskey, or gin)	
56	when their parents didn't know about it?	32
50	the past year (12 months), how many of your best friends have:	
57	used e-cigarettes, e-cigars, or e-hookahs?	32
	the past year (12 months), how many of your best friends have: used marijuana?	33
58	Think of your four best friends (the friends you feel closest to). In the past year (12 months), how many of your best friends have:	
	used prescription drugs or non-prescription drugs for the purpose of	22
59	getting high?	33
	the past year (12 months), how many of your best friends have: used synthetic marijuana (K2, spice) or bath salts?	33
60	Think of your four best friends (the friends you feel closest to). In the past year (12 months), how many of your best friends have:	
61	used LSD, cocaine, amphetamines, or other illegal drugs? Think of your four best friends (the friends you feel closest to). In	34
01	the past year (12 months), how many of your best friends have:	24
62	been bullied?	34
	the past year (12 months), how many of your best friends have: been suspended from school?	34
63	Think of your four best friends (the friends you feel closest to). In the past year (12 months), how many of your best friends have:	
64	carried a handgun?	35
-	the past year (12 months), how many of your best friends have: sold illegal drugs?	35
65	Think of your four best friends (the friends you feel closest to). In	55
	the past year (12 months), how many of your best friends have: regularly attended religious services?	35

66	Think of your four best friends (the friends you feel closest to). In the past year (12 months), how many of your best friends have:	
67	stolen or tried to steal a motor vehicle such as a car or motorcycle? Think of your four best friends (the friends you feel closest to). In the past year (12 months), how many of your best friends have:	36
68	been arrested?	36
	the past year (12 months), how many of your best friends have: dropped out of school?	36
69	Think of your four best friends (the friends you feel closest to). In the past year (12 months), how many of your best friends have:	
70	been members of a gang?	37 37
70	How old were you when you first: smoked a cigarette, even just a	
72	puff?	38
12	beer, wine or hard liquor (for example, vodka, whiskey, or gin)?	38
73	How old were you when you first: began drinking alcoholic beverages regularly, that is, at least once or twice a month?	39
74	How old were you when you first: used Pegaramide (peg, Peggy)?	39
75	How old were you when you first: got suspended from school?	40
76	How old were you when you first: got suspended norm school?	40
77	How old were you when you first: carried a handgun?	41
78	How old were you when you first: used e-cigarettes, e-cigars, or	
70	e-hookahs (vaping)?	41
79	How old were you when you first: belonged to a gang?	42
80	How old were you when you first: used prescription drugs not pre- scribed to you?	42
81	How wrong do you think it is for someone your age to: take a	
	handgun to school?	43
82	How wrong do you think it is for someone your age to: steal anything?	43
83	How wrong do you think it is for someone your age to: pick a fight	
	with someone?	43
84	How wrong do you think it is for someone your age to: attack someone with the idea of seriously hurting them?	44
85	How wrong do you think it is for someone your age to: stay away	44
86	How wrong do you think it is for someone your age to: drink beer,	44
07	wine or hard liquor (for example, vodka, whiskey, or gin) regularly?	44
87	How wrong do you think it is for someone your age to: smoke cigarettes?	45
88	How wrong do you think it is for someone your age to: smoke	40
00	marijuana?	45
		.0

89	How wrong do you think it is for someone your age to: use pre-	
09	scription drugs or non-prescription drugs for the purpose of getting	
	high?	45
90	How wrong do you think it is for someone your age to: use synthetic	
	marijuana (K2, spice) or bath salts?	46
91	How wrong do you think it is for someone your age to: use LSD,	
~~	cocaine, amphetamines or another illegal drug?	46
92	How wrong do you think it is for someone your age to: use e-	10
93	cigarettes, e-cigars or e-hookahs (vaping)?	46
95	resource teacher, speech therapist or other special education teacher?	47
94	How many times in the past year (12 months) have you: been	77
51	suspended from school?	47
95	How many times in the past year (12 months) have you: carried a	
	handgun?	47
96	How many times in the past year (12 months) have you: sold illegal	
	drugs?	48
97	How many times in the past year (12 months) have you: stolen or	
	tried to steal a motor vehicle such as a car or motorcycle?	48
98	How many times in the past year (12 months) have you: participated	40
00	in clubs, organizations or activities at school?	48 40
99 100	How many times in the past year (12 months) have you: been arrested? How many times in the past year (12 months) have you: attacked	49
100	someone with the idea of seriously hurting them?	49
101	How many times in the past year (12 months) have you: been drunk	чJ
	or high at school?	49
102	How many times in the past year (12 months) have you: taken a	
	handgun to school?	50
103	How many times in the past year (12 months) have you: used e-	
	cigarettes, e-cigars, or e-hookahs (vaping)?	50
104	Are you currently on probation, or assigned a probation officer with	- 0
105	Juvenile Court?	50
105 106	Have you ever belonged to a gang?	51 51
100	You are at a party at someone's house, and one of your friends offers	51
101	you a drink containing alcohol. What would you say or do?	51
108	How often do you attend religious services or activities?	52
109	I think sometimes it's okay to cheat at school	52
110	It is important to think before you act	52
111	Sometimes I think that life is not worth it	53
112	At times I think I am no good at all	53
113	All in all, I am inclined to think that I am a failure.	53
114	In the past year, have you felt depressed or sad MOST days, even	F (
115	if you felt okay sometimes?	54 54
115	It is all right to beat up people if they start the fight.	54

116	I think it is okay to take something without asking if you can get away with it.	54
117	Where do you get the most information about living a drug and alcohol free life? Parents/guardians	55
118	Where do you get the most information about living a drug and alcohol free life? Friends	55
119	Where do you get the most information about living a drug and alcohol free life? Family members	55
120	Where do you get the most information about living a drug and alcohol free life? School	56
121	Where do you get the most information about living a drug and alcohol free life? Internet	56
122	Where do you get the most information about living a drug and alcohol free life? TV	56
123	Where do you get the most information about living a drug and alcohol free life? Social media	57
124	How much do you think people risk harming themselves (physically or in other ways) if they: smoked one or more packs of cigarettes per day?	57
125	How much do you think people risk harming themselves (physically or in other ways) if they: try marijuana once or twice?	57
126	How much do you think people risk harming themselves (physically or in other ways) if they: smoke marijuana once or twice a week?	58
127	How much do you think people risk harming themselves (physically or in other ways) if they: take one or two drinks of an alcoholic beverage (beer, wine, liquor) nearly every day?	58
128	How much do you think people risk harming themselves (physically or in other ways) if they: have five or more drinks of an alcoholic	
129	beverage once or twice a weekend?	58
130	scribed to them?	59 59
131	How much do you think people risk harming themselves (physically or in other ways) if they: use e-cigarettes, e-cigars, or e-hookahs?	59
132	Have you ever used smokeless tobacco (chew, snuff, plug, dipping tobacco, or chewing tobacco)?	60
133	How often have you used smokeless tobacco during the past 30 days?	60
134	Have you ever smoked cigarettes?	60
135 136	How frequently have you smoked cigarettes during the past 30 days? Which statement best describes rules about smoking inside your	61
137	home or your family cars?	61 61

138	How frequently have you used e-cigarettes, e-cigars, or e-hookahs	60
139	(vaping)?	62 62
140	the dangers of tobacco use?	02
141	ing tobacco, snuff, dip or cigars, e-cigarettes, e-cigars, or e-hookahs? Think back over the last two weeks. How many times have you had	62
142	five or more alcoholic drinks in a row?	63
	other vehicle driven by someone who had been drinking alcohol or using drugs to get high?	63
143	During the past 30 days, how many times did you drive a car or other vehicle when you had been drinking alcohol or using drugs to	
144	get high?	63
145	did you usually drink it?	64
146	of an alcoholic beverage nearly every day?	64
140	wine or hard liquor) to drink in your lifetime - more than just a few sips?	64
147	On how many occasions have you drunk one of more drinks of an alcoholic beverage during the past 30 days?	65
148	On how many occasions have you used marijuana (grass, pot) or hashish (hash, hash oil) in your lifetime?	65
149	On how many occasions have you used marijuana (grass, pot) or hashish (hash, hash oil) during the past 30 days?	65
150	On how many occasions have you used LSD or other psychedelics in your lifetime?	66
151	On how many occasions have you used LSD or other psychedelics	
152	during the past 30 days?	66
153	On how many occasions have you used cocaine or crack during the	66 67
154	On how many occasions have you sniffed glue, breathed the contents	07
165	of an aerosol spray can, or inhaled other gases or sprays, in order to get high in your lifetime?	67
155	On how many occasions have you sniffed glue, breathed the contents of an aerosol spray can, or inhaled other gases or sprays, in order to	67
156	get high during the past 30 days?	67
	etc.) in your lifetime?	68

157	On how many occasions have you used Pegaramide (peg, Peggy, etc.) during the past 30 days?	68
158	On how many occasions have you used synthetic marijuana (K2,	00
	spice) in your lifetime?	68
159	On how many occasions have you used synthetic marijuana (K2,	
160	spice) during the past 30 days?	69
160	On how many occasions have you used methamphetamines (meth, speed, crank, crystal meth) in your lifetime?	69
161	On how many occasions have you used methamphetamines (meth,	05
	speed, crank, crystal meth) in the past 30 days?	69
162	On how many occasions have you used other chemical products	
	(bath salts, plant food, etc.) in your lifetime?	70
163	On how many occasions have you used other chemical products	70
164	(bath salts, plant food, etc.) during the past 30 days? On how many occasions have you used heroin or other opiates in	70
104	your lifetime?	70
165	On how many occasions have you used heroin or other opiates during	10
	the past 30 days?	71
166	On how many occasions have you used MDMA ('X', 'E', or ecstasy)	
1.67	in your lifetime?	71
167	On how many occasions have you used MDMA ('X', 'E', or ecstasy)	71
168	during the past 30 days?	71
100	Valium, Xanax, Ritalin, Adderall, OxyContin, Tramadol, or sleeping	
	pills) not prescribed to you in your lifetime?	72
169	On how many occasions have you taken prescription drugs (such as	
	Valium, Xanax, Ritalin, Adderall, OxyContin, Tramadol, or sleeping	
170	pills) not prescribed to you during the past 30 days?	72
170	On how many occasions have you taken non-prescription medicines such as diet pills (for example, Dietac, Dexatrim or Prolamine),	
	stay-awake pills (for example No-Doz, Vivarin, or Wake), or cough	
	or cold medicines (robos, DXM, etc.) to get high in your lifetime?	72
171	On how many occasions have you taken non-prescription medicines	
	such as diet pills (for example, Dietac, Dexatrim or Prolamine),	
	stay-awake pills (for example No-Doz, Vivarin, or Wake), or cough	
	or cold medicines (robos, DXM, etc.) to get high during the past 30 days?	73
172	On how many occasions have you been drunk or very high from	15
	drinking alcoholic beverages during the past 30 days?	73
173	On how many occasions have you drunk flavored alcoholic bev-	
	erages, sometimes called 'alcopops' (like Mike's Hard Lemonade,	
	Smirnoff Ice, Bacardi Breezers, etc.) in your lifetime?	73
174	On how many occasions have you drunk flavored alcoholic bev- erages, sometimes called 'alcopops' (like Mike's Hard Lemonade,	
	Smirnoff Ice, Bacardi Breezers, etc.) during the past 30 days?	74
	entitien ice, Ducural Dicezers, etc.) during the past of days:	

175	If you smoked cigarettes (not just a puff or drag) in the past year, how did you usually get them?	74
176	If you used e-cigarettes, e-cigars, or e-hookahs (not just a puff or drag) in the past year, how did you usually get them? - I did not	
177	use e-cigarettes, e-cigars, or e-hookahs in the past year If you used e-cigarettes, e-cigars, or e-hookahs (not just a puff or	75
	drag) in the past year, how did you usually get them? - I bought them in a store such as a convenience store, supermarket, discount	
178	store, or gas station	75
170	drag) in the past year, how did you usually get them? - I got them on the Internet	75
179	If you used e-cigarettes, e-cigars, or e-hookahs (not just a puff or drag) in the past year, how did you usually get them? - I got them at a store that sells electronic cigarettes, such as a "vape shop"	75
180	If you used e-cigarettes, e-cigars, or e-hookahs (not just a puff or drag) in the past year, how did you usually get them? - I got them	15
181	from a family member	76
	drag) in the past year, how did you usually get them? - I got them from a friend	76
182	If you used e-cigarettes, e-cigars, or e-hookahs (not just a puff or drag) in the past year, how did you usually get them? - A stranger	
183	got them for me	76
	drag) in the past year, how did you usually get them? - I took them from a store or shop	76
184	If you used e-cigarettes, e-cigars, or e-hookahs (not just a puff or drag) in the past year, how did you usually get them? - I got them	
185	some other way	77
186	past year, how did you usually get it? - I did not use marijuana (grass, pot) in the past year	77
187	past year, how did you usually get it? - I bought it myself If you used marijuana (grass, pot) (not just a puff or drag) in the	77
	past year, how did you usually get it? - I got it from someone at school	77
188	If you used marijuana (grass, pot) (not just a puff or drag) in the past year, how did you usually get it? - I got it from someone with	
189	a medical marijuana card	78
	past year, how did you usually get it? - I got it from my brother or sister	78

190	If you used marijuana (grass, pot) (not just a puff or drag) in the past year, how did you usually get it? - I got it from another relative	78
191	If you used marijuana (grass, pot) (not just a puff or drag) in the past year, how did you usually get it? - Other	78
192	If you drank alcohol (not just a sip or taste) in the past year, how did you usually get it?	79
193	If you used prescription drugs or over the counter drugs without a doctor telling you to use it or for the purpose of getting high, where	
194	did you get these drugs? - Did not use	79
195	did you get these drugs? - Bought or took from store or shop If you used prescription drugs or over the counter drugs without a doctor telling you to use it or for the purpose of getting high, where	80
196	did you get these drugs? - Got from parents with permission If you used prescription drugs or over the counter drugs without a doctor telling you to use it or for the purpose of getting high, where	80
197	did you get these drugs? - Got from home without permission If you used prescription drugs or over the counter drugs without a	80
198	doctor telling you to use it or for the purpose of getting high, where did you get these drugs? - Got from relative with permission If you used prescription drugs or over the counter drugs without a	80
199	doctor telling you to use it or for the purpose of getting high, where did you get these drugs? - Got from relative without permission If you used prescription drugs or over the counter drugs without a	81
100	doctor telling you to use it or for the purpose of getting high, where did you get these drugs? - Got from friend's home with permission	81
200	If you used prescription drugs or over the counter drugs without a doctor telling you to use it or for the purpose of getting high, where did you get these drugs? - Got from friend's home without permission	01
201	If you used prescription drugs or over the counter drugs without a doctor telling you to use it or for the purpose of getting high, where	01
202	did you get these drugs? - Got from friend at school	81
203	did you get these drugs? - Got from friend at party	82
204	doctor telling you to use it or for the purpose of getting high, where did you get these drugs? - Got from friend, elsewhere If you used prescription drugs or over the counter drugs without a	82
205	doctor telling you to use it or for the purpose of getting high, where did you get these drugs? - Got from internet sale	82
205	During the last month, about how many marijuana cigarettes, or the equivalent, did you smoke a day, on the average?	83

206	How wrong do your friends feel it would be for YOU to: have one or two drinks of an alcoholic beverage nearly every day?	83
207	How wrong do your friends feel it would be for YOU to: smoke tobacco?	83
208	How wrong do your friends feel it would be for YOU to: smoke marijuana?	84
209	How wrong do your friends feel it would be for YOU to: use pre- scription drugs not prescribed to you?	84
210	How wrong would most adults (over 21) in your neighborhood think it is for kids your age: to use marijuana?	
211	How wrong would most adults (over 21) in your neighborhood think it is for kids your age: to drink alcohol?	
212	How wrong would most adults (over 21) in your neighborhood think it is for kids your age: to smoke cigarettes?	
213	How much do each of the following statements describe your neigh- borhood? crime and/or drug selling	
214	How much do each of the following statements describe your neigh- borhood? fights	
215	How much do each of the following statements describe your neigh- borhood? lots of empty or abandoned buildings	
216	How much do each of the following statements describe your neigh- borhood? lots of graffiti	
217	I feel safe in my neighborhood.	
218	If a kid smoked marijuana in your neighborhood would he or she be caught by the police?	
219	If a kid drank some beer, wine or hard liquor (for example, vodka, whiskey, or gin) in your neighborhood would he or she be caught by	
220	the police?	87
220	If a kid carried a handgun in your neighborhood would he or she be caught by the police?	88
221	If you wanted to get some cigarettes, how easy would it be for you to get some?	88
222	If you wanted to get some beer, wine or hard liquor (for example, vodka, whiskey, or gin), how easy would it be for you to get some? .	88
223	If you wanted to get a drug like cocaine, LSD, or amphetamines, how easy would it be for you to get some?	89
224	If you wanted to get a handgun, how easy would it be for you to get one?	89
225	If you wanted to get some marijuana, how easy would it be for you to get some?	89
226	If you wanted to get prescription drugs for the purpose of getting high, how easy would it be for you to get some?	90
227	If you wanted to get synthetic marijuana such as K2 or chemical products such as bath salts to get high, how easy would it be for	
	you to get some?	90

228	If you wanted to get steroids to use or to enhance athletic perfor- mance, how easy would it be for you to get some?	90
229	If you wanted to get e-cigarettes, e-cigars, or e-hookahs, how easy	
230	would it be for you to get some?	91
231	your school or community? Yes, a school-based program focused on preventing underage drinking and/or drinking and driving During the past 12 months, have you participated in any alcohol prevention programs or seen any alcohol prevention messages in your school or community? Yes, a community-based program focused on preventing underage drinking and/or drinking and driving (for	91
232	example, through your church or temple or through youth groups like Boys and Girls Club or 4-H)	91
233	drinking and/or drinking and driving (for example, newspaper ads, posters, pamphlets, radio, TV)	92
234	your school or community? No	92
235	or two drinks of an alcoholic beverate nearly every day? How wrong do your parents feel it would be for YOU to: smoke	92
236	tobacco?	92
237	marijuana?	93
238	scription drugs not prescribed to you?	93
239	something?	93
200	graffiti, write things, or draw pictures on buildings or other property (without the owner's permission)?	94
240	How wrong do your parents feel it would be for YOU to: pick a	-
241	fight with someone?	94
242	they live with you	94 95
243	People in my family have serious arguments about the same things, and often insult or yell at each other.	95

244	When I am not at home, one of my parents knows where I am and	05
	who I am with.	95
245	My family has clear rules about alcohol and drug use	96
246	If you skipped school would you be caught by your parents?	96
247	My parents ask if I've gotten my homework done	96
248	Would your parents know if you did not come home on time?	97
249	Do you know how to properly dispose of leftover prescription drugs?	97
250	Have any of your brothers or sisters ever: drunk beer, wine or hard	
	liquor (for example, vodka, whiskey or gin)?	97
251	Have any of your brothers or sisters ever: smoked marijuana?	97
252	Have any of your brothers or sisters ever: smoked cigarettes?	98
253	Have any of your brothers or sisters ever: taken a handgun to school?	98
254	Have any of your brothers or sisters ever: been suspended or expelled	
	from school?	98
255	Have any of your brothers or sisters ever: used e-cigarettes, e-cigars	
	or e-hookahs (vaping)?	98
256	Have any of your brothers or sisters ever: used prescription drugs	
	not prescribed to him/her?	99
257	Have you changed homes in the past year (the last 12 months)?	99
258	How many times have you changed homes since kindergarten?	99
259	Have you changed schools (including changing from elementary to	
	middle and middle to high school) in the past year?	99
260	How many times have you changed schools since kindergarten (in-	55
	cluding changing from elementary to middle and middle to high	
		L00
261	Has anyone in your family ever had severe alcohol or drug problems?	
262	About how many adults (over 21) have you known personally who	
202	in the past year have: used marijuana, crack, cocaine, or other drugs?	00
263	About how many adults (over 21) have you known personally who	
200	in the past year have: sold or dealt drugs?	01
264	About how many adults (over 21) have you known personally who	
	in the past year have: done other things that could get them in	
	trouble with the police, like stealing, selling stolen goods, mugging	
	or assaulting others, etc.?	01
265	About how many adults (over 21) have you known personally who	101
200	in the past year have: gotten drunk or high?	01
266	How honest were you in filling out this survey?	
200		102

List of Figures

1	Grade Chart	12
2	Gender Chart	13
3	Age Chart	14

1 INTRODUCTION

This report was generated from data collected on the *2019 Arkansas Prevention Needs Assessment Student Survey.* This report contains basic frequency tables of all data collected and graphs on the selected demographic variables of grade, gender and age.

Questions regarding the information found in this report can be directed to:

International Survey Associates dba Pride Surveys Mr. Jay Gleaton 2140 Newmarket Parkway Suite 116 Marietta, GA 30067 Telephone: (800) 279-6361 Fax: (770) 726-9327 Website: http://www.pridesurveys.com

Grade Chart

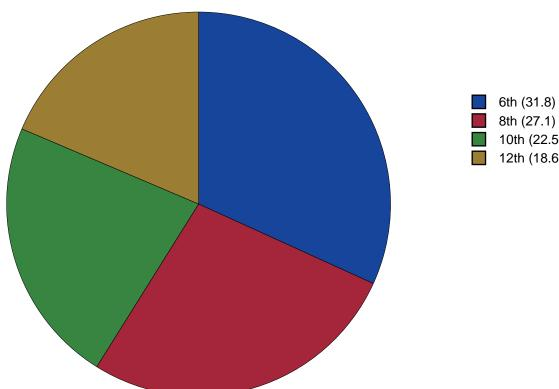




Figure 1: Grade Chart

Gender Chart

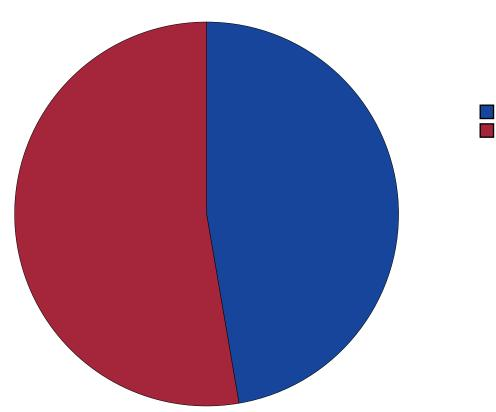
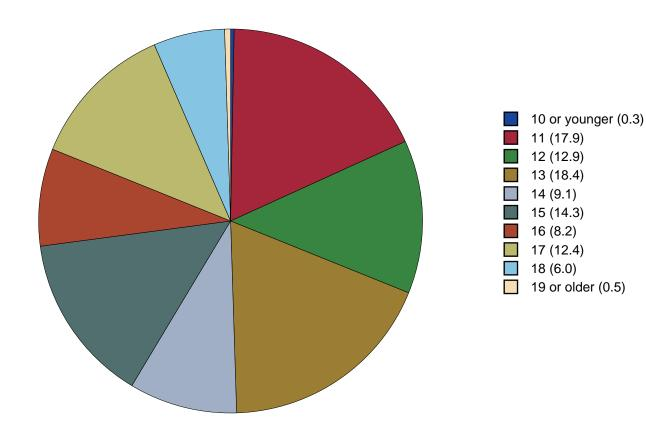
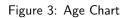




Figure 2: Gender Chart

Age Chart





2 PERCENTAGE TABLES

The following tables contain frequency distribution detailing how your students responded to each question on the survey. The tables appear in the same order as the questions on the survey. The tables include breakdowns by grade level as well as overall percentages. The *N* of *Valid* row is a frequency count of the number of valid responses to each question for each grade and overall. The *N* of *Miss* row is a frequency count of the number of invalid(marked more than one response) or missing (i.e. did not respond) responses to each question for each grade and overall.

For the questions that allowed more than one response (i.e. race, live with, etc.) each response becomes a separate table. If a student did not mark the response, that was counted as a NO response, and if they did mark the response, that was counted as a YES response. Since a non response is a valid response for these questions, the *N* of *Miss* will always be zero for these questions.

Table 1: Gender

Response	6	8	10	12	Total	
Male	45.2	46.2	50.0	49.2	47.3	
Female	54.8	53.8	50.0	50.8	52.7	
N of Valid	115	93	78	63	349	
N of Miss	1	6	4	5	16	

٦	Га	b	le	2:	Age

Response	6	8	10	12	Total	
10 or younger	0.9	0.0	0.0	0.0	0.3	
11 5	56.5	0.0	0.0	0.0	17.9	
12 4	40.9	0.0	0.0	0.0	12.9	
13	1.7	65.7	0.0	0.0	18.4	
14	0.0	33.3	0.0	0.0	9.1	
15	0.0	1.0	62.2	0.0	14.3	
16	0.0	0.0	35.4	1.5	8.2	
17	0.0	0.0	2.4	63.2	12.4	
18	0.0	0.0	0.0	32.4	6.0	
19 or older	0.0	0.0	0.0	2.9	0.5	
N of Valid	115	99	82	68	364	
N of Miss	1	0	0	0	1	

Table 3: Are you Hispanic or Latino?

Response	6	8	10	12	Total
No	94.5	90.5	88.9	86.4	90.6
Yes	5.5	9.5	11.1	13.6	9.4
N of Valid	109	95	81	66	351
N of Miss	7	4	1	2	14

Table 4: What is your race? Black or African American

Response	6	8	10	12	Total
No	97.4	96.9	98.8	95.6	97.3
Yes	2.6	3.1	1.2	4.4	2.7
N of Valid	116	98	82	68	364
N of Miss	0	0	0	0	0

Table 5: What is your race? Asian

Response	6	8	10	12	Total
No	99.1	95.9	97.6	98.5	97.8
Yes	0.9	4.1	2.4	1.5	2.2
N of Valid	116	98	82	68	364
N of Miss	0	0	0	0	0

Table 6: What is your race? American Indian

Response	6	8	10	12	Total
No	88.8	91.8	95.1	98.5	92.9
Yes	11.2	8.2	4.9	1.5	7.1
N of Valid	116	98	82	68	364
N of Miss	0	0	0	0	0

Table 7: What is your race? Alaska Native

Response	6	8	10	12	Total
No	98.3	100.0	100.0	100.0	99.5
Yes	1.7	0.0	0.0	0.0	0.5
N of Valid	116	98	82	68	364
N of Miss	0	0	0	0	0

Table 8: What is your race? White

Response 6	8	10	12	Total	
No 12.1	8.2	7.3	5.9	8.8	
Yes 87.9	91.8	92.7	94.1	91.2	
N of Valid 116	98	82	68	364	
N of Miss 0	0	0	0	0	

Table 9: What is your race? Native Hawaiian or Other Pacific Islander

Response	6	8	10	12	Total
No	99.1	99.0	97.6	100.0	98.9
Yes	0.9	1.0	2.4	0.0	1.1
N of Valid	116	98	82	68	30
N of Miss	0	0	0	0	

Table 10: What is your race? Other

Response	6	8	10	12	Total
No	86.2	90.8	91.5	94.1	90.1
Yes	13.8	9.2	8.5	5.9	9.9
N of Valid	116	98	82	68	364
N of Miss	0	0	0	0	0

Response	6	8	10	12	Total	
Completed grade school or less	1.8	2.0	0.0	0.0	1.1	
Some high school	4.4	4.1	11.0	20.6	8.9	
Completed high school	11.5	22.4	19.5	13.2	16.6	
Some college	12.4	18.4	22.0	23.5	18.3	
Completed college	14.2	29.6	24.4	20.6	21.9	
Graduate or professional school after col-	4.4	5.1	9.8	11.8	7.2	
lege						
Don't know	47.8	17.3	12.2	8.8	24.1	
Does not apply	3.5	1.0	1.2	1.5	1.9	
N of Valid	113	98	82	68	361	
N of Miss	3	1	0	0	4	

Table 11: What is the highest level of schooling completed by your mother or father?

Table 12: Think of where you live most of the time. Which of the following people live there with you? Mother

Response	6	8	10	12	Total	
No	10.8	20.2	20.7	30.9	19.4	
Yes	89.2	79.8	79.3	69.1	80.6	
N of Valid	111	99	82	68	360	
N of Miss	0	0	0	0	0	

Table 13: Think of where you live most of the time. Which of the following people live there with you? Stepmother

Response	6 8	10	12	Total		
No 91.	91.9	90.2	85.3	90.3		
Yes 8.1	. 8.1	9.8	14.7	9.7	1	
N of Valid 11	. 99	82	68	360		
N of Miss) (0	0	0		

Table 14: Think of where you live most of the time. Which of the following people live there with you? Foster Mother

Response	6	8	10	12	Total
No	100.0	98.0	97.6	100.0	98.9
Yes	0.0	2.0	2.4	0.0	1.1
N of Valid	111	99	82	68	360
N of Miss	0	0	0	0	0

Table 15: Think of where you live most of the time. Which of the following people live there with you? Grandmother

Response	6	8	10	12	Total	
No	82.9	80.8	82.9	85.3	82.8	
Yes	17.1	19.2	17.1	14.7	17.2	
N of Valid	111	99	82	68	360	
N of Miss	0	0	0	0	0	

Table 16: Think of where you live most of the time. Which of the following people live there with you? Aunt

Response	6	8	10	12	Total
No	93.7	92.9	98.8	95.6	95.0
Yes	6.3	7.1	1.2	4.4	5.0
N of Valid	111	99	82	68	360
N of Miss	0	0	0	0	0

Table 17: Think of where you live most of the time. Which of the following people live there with you? Father

Response	6	8	10	12	Total	
No	41.4	39.4	37.8	50.0	41.7	
Yes	58.6	60.6	62.2	50.0	58.3	
N of Valid	111	99	82	68	360	
N of Miss	0	0	0	0	0	

Table 18: Think of where you live most of the time. Which of the following people live there with you? Stepfather

Response	6	8	10	12	Total	
No	80.2	77.8	85.4	83.8	81.4	
Yes	19.8	22.2	14.6	16.2	18.6	
N of Valid	111	99	82	68	360	
N of Miss	0	0	0	0	0	

Table 19: Think of where you live most of the time. Which of the following people live there with you? Foster Father

Response	6	8	10	12	Total	
No	100.0	98.0	96.3	100.0	98.6	
Yes	0.0	2.0	3.7	0.0	1.4	
N of Valid	111	99	82	68	360	
N of Miss	0	0	0	0	0	

Table 20: Think of where you live most of the time. Which of the following people live there with you? Grandfather

Response	6	8	10	12	Total
No	90.1	90.9	92.7	92.6	91.4
Yes	9.9	9.1	7.3	7.4	8.6
N of Valid	111	99	82	68	360
N of Miss	0	0	0	0	0

Table 21: Think of where you live most of the time. Which of the following people live there with you? Uncle

Response	6	8	10	12	Total	
No	96.4	94.9	97.6	100.0	96.9	
Yes	3.6	5.1	2.4	0.0	3.1	
N of Valid	111	99	82	68	360	
N of Miss	0	0	0	0	0	

Table 22: Think of where you live most of the time. Which of the following people live there with you? Other Adults

Response	6	8	10	12	Total
No	96.4	93.9	98.8	95.6	96.1
Yes	3.6	6.1	1.2	4.4	3.9
N of Valid	111	99	82	68	360
N of Miss	0	0	0	0	0

Table 23: Think of where you live most of the time. Which of the following people live there with you? Brother(s)

Response	6	8	10	12	Total	
No	46.8	49.5	46.3	61.8	50.3	
Yes	53.2	50.5	53.7	38.2	49.7	
N of Valid	111	99	82	68	360	
N of Miss	0	0	0	0	0	

Table 24: Think of where you live most of the time. Which of the following people live there with you? Stepbrother(s)

Response	6	8	10	12	Total
No	89.2	93.9	95.1	95.6	93.1
Yes	10.8	6.1	4.9	4.4	6.9
N of Valid	111	99	82	68	360
N of Miss	0	0	0	0	0

Table 25: Think of where you live most of the time. Which of the following people live there with you? Sister(s)

Response	6	8	10	12	Total	
No	52.3	55.6	56.1	67.6	56.9	
Yes	47.7	44.4	43.9	32.4	43.1	
N of Valid	111	99	82	68	360	
N of Miss	0	0	0	0	0	

Table 26: Think of where you live most of the time. Which of the following people live there with you? Stepsister(s)

Response	6	8	10	12	Total
No	91.9	96.0	96.3	97.1	95.0
Yes	8.1	4.0	3.7	2.9	5.0
N of Valid	111	99	82	68	360
N of Miss	0	0	0	0	0

Table 27: Think of where you live most of the time. Which of the following people live there with you? Other Children

Response	6	8	10	12	Total
No	95.5	97.0	92.7	89.7	94.2
Yes	4.5	3.0	7.3	10.3	5.8
N of Valid	111	99	82	68	360
N of Miss	0	0	0	0	0

Table 28: In my school, students have lots of chances to help decide things like class activities and rules.

Response	6	8	10	12	Total
NO!	11.5	3.1	6.1	9.0	7.5
no	42.5	38.8	36.6	32.8	38.3
yes	39.8	48.0	46.3	40.3	43.6
YES!	6.2	10.2	11.0	17.9	10.6
N of Valid	113	98	82	67	360
N of Miss	3	1	0	1	5

Table 29: Teachers ask me to work on special classroom projects.

Response	6	8	10	12	Total
NO!	5.5	5.2	6.2	13.4	7.1
no	52.7	49.5	45.0	32.8	46.3
yes	37.3	36.1	43.8	44.8	39.8
YES!	4.5	9.3	5.0	9.0	6.8
N of Valid	110	97	80	67	354
N of Miss	6	2	2	1	11

Response	6	8	10	12	Total
NO!	6.4	2.2	6.2	9.1	5.8
no	19.3	37.4	32.5	28.8	28.9
yes	52.3	50.5	51.2	47.0	50.6
YES!	22.0	9.9	10.0	15.2	14.7
N of Valid	109	91	80	66	346
N of Miss	7	8	2	2	19

Table 30: My teacher(s) notices when I am doing a good job and lets me know about it.

Table 31: There are lots of chances for students in my school to get involved in sports, clubs, and other school activities outside of class.

Response	6	8	10	12	Total
NO!	0.9	0.0	0.0	3.0	0.8
no	8.8	6.1	3.7	6.0	6.4
yes	36.3	41.8	42.7	40.3	40.0
YES!	54.0	52.0	53.7	50.7	52.8
N of Valid	113	98	82	67	360
N of Miss	3	1	0	1	5

Table 32: There are lots of chances for students in my school to talk with a teacher one-on-one.

Response	6	8	10	12	Total	
NO!	1.8	1.0	8.5	4.4	3.6	
no	16.7	20.4	18.3	10.3	16.9	
yes	48.2	46.9	56.1	58.8	51.7	
YES!	33.3	31.6	17.1	26.5	27.9	
N of Valid	114	98	82	68	362	
N of Miss	2	1	0	0	3	

Table 33: I feel safe at my school.

Response	6	8	10	12	Total	
NO!	3.6	4.1	7.3	4.4	4.7	
no	2.7	11.2	19.5	16.2	11.5	
yes	50.9	63.3	53.7	54.4	55.6	
YES!	42.7	21.4	19.5	25.0	28.2	
N of Valid	110	98	82	68	358	
N of Miss	6	1	0	0	7	

Table 34: The school lets my parents know when I have done something well.

Response	6	8	10	12	Total
NO!	5.4	7.1	22.2	20.6	12.6
no	38.7	56.1	44.4	42.6	45.5
yes	44.1	26.5	29.6	32.4	33.8
YES!	11.7	10.2	3.7	4.4	8.1
N of Valid	111	98	81	68	358
N of Miss	5	1	1	0	7

Table 35: My teachers praise me when I work hard in school.

Response	6	8	10	12	Total
NO! 7	7.5	8.2	13.6	11.8	9.9
no 44	4.3	49.0	45.7	33.8	43.9
yes 40	0.6	35.7	34.6	47.1	39.1
YES! 7	7.5	7.1	6.2	7.4	7.1
N of Valid 1	106	98	81	68	353
N of Miss	10	1	1	0	12

12 Total 6 8 Response 10 11.2 NO! 7.2 8.9 6.0 8.5 34.7 35.4 31.3 34.9 36.9 no 41.8 38.0 34.3 39.2 40.5 yes YES! 17.7 17.5 15.3 12.2 28.4 N of Valid 11198 79 67 355 N of Miss 5 1 3 1 10

Table 36: Are your school grades better than the grades of most students in your class?

Table 37: I have lots of chances to be part of class discussions or activities.

Response	6	8	10	12	Total		
NO!	5.4	3.1	4.9	4.4	4.5		
no	12.6	16.3	15.9	8.8	13.6		
yes	55.0	57.1	62.2	69.1	59.9		
YES!	27.0	23.5	17.1	17.6	22.0		
N of Valid	111	98	82	68	359		
N of Miss	5	1	0	0	6		

Table 38: Now thinking back over the past year in school, how often did you: enjoy being in school?

Response	6	8	10	12	Total	
Never 6	5.2	7.1	11.1	14.7	9.2	
Seldom 11	6	12.1	30.9	19.1	17.5	
Sometimes 37	7.5	34.3	30.9	36.8	35.0	
Often 24	ł.1	32.3	18.5	27.9	25.8	
Almost always 20).5	14.1	8.6	1.5	12.5	
N of Valid 1	12	99	81	68	360	
N of Miss	4	0	1	0	5	

Table 39: Now thinking back over the past year in school, how often did you: hate being in school?

Response	6	8	10	12	Total	
Never	13.5	3.1	4.9	4.4	7.0	
Seldom	28.8	24.5	13.6	13.2	21.2	
Sometimes	27.0	38.8	33.3	41.2	34.4	
Often	17.1	19.4	28.4	23.5	21.5	
Almost always	13.5	14.3	19.8	17.6	15.9	
N of Valid	111	98	81	68	358	
N of Miss	5	1	1	0	7	

Table 40: Now thinking back over the past year in school, how often did you: try to do your best work in school?

Response	6	8	10	12	Total
Never	0.9	1.0	1.2	0.0	0.8
Seldom	0.9	2.0	1.2	4.5	1.9
Sometimes	3.5	18.2	14.8	20.9	13.3
Often 1	18.6	29.3	25.9	32.8	25.8
Almost always 7	76.1	49.5	56.8	41.8	58.1
N of Valid	113	99	81	67	360
N of Miss	3	0	1	1	5

Table 41: How often do you feel that the school work you are assigned is meaningful and important?

Response	6	8	10	12	Total
Never	4.4	7.1	6.1	9.0	6.4
Seldom	11.5	15.2	24.4	29.9	18.8
Sometimes	25.7	38.4	37.8	37.3	34.1
Often	34.5	33.3	19.5	20.9	28.3
Almost always	23.9	6.1	12.2	3.0	12.5
N of Valid	113	99	82	67	361
N of Miss	3	0	0	1	4

Response	6	8	10	12	Total
Mostly F's	0.0	1.0	0.0	0.0	0.3
Mostly D's	0.9	3.1	3.7	1.5	2.2
Mostly C's	12.6	17.3	24.4	32.8	20.
Mostly B's	35.1	48.0	34.1	26.9	30
Mostly A's	51.4	30.6	37.8	38.8	
N of Valid	111	98	82	67	Γ
N of Miss	5	1	0	1	

Table 42: Putting them all together, what were your grades like last year?

Table 43: How important do you think the things you are learning in school are going to be for your later life?

Response	6	8	10	12	Total	
Very important	38.1	18.4	12.2	11.8	21.9	
Quite important	27.4	23.5	23.2	17.6	23.5	
Fairly important	27.4	33.7	35.4	33.8	32.1	
Slightly important	6.2	20.4	23.2	25.0	17.5	
Not at all important	0.9	4.1	6.1	11.8	5.0	
N of Valid	113	98	82	68	361	
N of Miss	3	1	0	0	4	

Table 44: During the LAST FOUR WEEKS how many whole days of school have you missed because you skipped or "cut"?

Response	6	8	10	12	Total
None	52.7	53.5	65.4	42.6	53.9
1	16.4	18.2	18.5	14.7	17.0
2	11.8	14.1	11.1	10.3	12.0
3	10.0	6.1	3.7	8.8	7.3
4-5	5.5	7.1	1.2	14.7	6.7
6-10	3.6	0.0	0.0	4.4	2.0
11 or more	0.0	1.0	0.0	4.4	1.1
N of Valid	110	99	81	68	358
N of Miss	6	0	1	0	7

Table 45: What are the chances you would be seen as cool if you: smoked cigarettes?	Table 45:	What a	are the	chances	you wou	ld be seen	as cool if	vou: smoked	cigarettes?
---	-----------	--------	---------	---------	---------	------------	------------	-------------	-------------

Response	6	8	10	12	Total
No or very little chance	93.8	63.6	65.4	48.5	70.6
Little chance	3.6	15.2	13.6	14.7	11.1
Some chance	1.8	13.1	9.9	13.2	8.9
Pretty good chance	0.0	6.1	7.4	17.6	6.7
Very good chance	0.9	2.0	3.7	5.9	2.8
N of Valid	112	99	81	68	360
N of Miss	4	0	1	0	5

Table 46: What are the chances you would be seen as cool if you: worked hard at school?

Response	6	8	10	12	Total	
No or very little chance	4.5	8.2	16.0	10.6	9.3	
Little chance	1.8	15.5	21.0	22.7	13.8	
Some chance	11.8	26.8	19.8	25.8	20.3	
Pretty good chance	40.9	24.7	19.8	28.8	29.4	
Very good chance	40.9	24.7	23.5	12.1	27.1	
N of Valid	110	97	81	66	354	
N of Miss	6	2	1	2	11	

Table 47: What are the chances you would be seen as cool if you: began drinking alcoholic beverages regularly, that is, at least once or twice a month?

Response	6	8	10	12	Total
No or very little chance	92.0	54.1	46.2	35.3	60.6
Little chance	3.6	17.3	16.2	19.1	13.1
Some chance	0.9	13.3	12.5	10.3	8.7
Pretty good chance	2.7	12.2	18.8	23.5	12.8
Very good chance	0.9	3.1	6.2	11.8	4.7
N of Valid	112	98	80	68	358
N of Miss	4	1	2	0	7

Table 48: What are the chances you would be seen as cool if you: defended someone who was being bullied?

Response	6	8	10	12	Total			
No or very little chance	5.5	7.1	13.6	10.3	8.7			
Little chance	10.0	17.3	17.3	22.1	16.0			
Some chance	16.4	28.6	23.5	23.5	22.7			
Pretty good chance	27.3	20.4	29.6	25.0	25.5			
Very good chance	40.9	26.5	16.0	19.1	27.2			
N of Valid	110	98	81	68	357			
N of Miss	6	1	1	0	8			

Table 49: What are the chances you would be seen as cool if you: smoked marijuana?

Response	6	8	10	12	Total		
No or very little chance	96.4	52.0	48.1	32.4	61.1		
Little chance	1.8	15.3	11.1	11.8	9.5		
Some chance	0.9	11.2	11.1	11.8	8.1		
Pretty good chance	0.0	12.2	13.6	16.2	9.5		
Very good chance	0.9	9.2	16.0	27.9	11.8		
N of Valid	110	98	81	68	357		
N of Miss	6	1	1	0	8		

Table 50: What are the chances you would be seen as cool if you: carried a handgun?

Response	6	8	10	12	Total
No or very little chance	83.0	63.6	75.3	64.7	72.5
Little chance	9.8	16.2	6.2	14.7	11.7
Some chance	1.8	13.1	12.3	8.8	8.6
Pretty good chance	3.6	5.1	1.2	7.4	4.2
Very good chance	1.8	2.0	4.9	4.4	3.1
N of Valid	112	99	81	68	360
N of Miss	4	0	1	0	5

Table 51: What are the chances you would be seen as cool if you: used e-cigarettes, e-cigars or e-hookahs (vaping)?

Response	6	8	10	12	Total
No or very little chance 92	2.8	48.0	40.7	35.3	57.8
Little chance 3	3.6	9.2	8.6	10.3	7.5
Some chance 2	2.7	13.3	8.6	5.9	7.5
Pretty good chance (0.0	19.4	16.0	14.7	11.7
Very good chance (0.9	10.2	25.9	33.8	15.4
N of Valid 1	111	98	81	68	358
N of Miss	5	1	1	0	7

Table 52: What are the chances you would be seen as cool if you: bullied someone or cyber bullied someone?

Response	6	8	10	12	Total
No or very little chance	92.8	48.0	40.7	35.3	57.8
Little chance	3.6	9.2	8.6	10.3	7.5
Some chance	2.7	13.3	8.6	5.9	7.5
Pretty good chance	0.0	19.4	16.0	14.7	11.7
Very good chance	0.9	10.2	25.9	33.8	15.4
N of Valid	111	98	81	68	358
N of Miss	5	1	1	0	7

Table 53: Think of your four best friends (the friends you feel closest to). In the past year (12 months), how many of your best friends have: participated in clubs, organizations or activities at school?

Response	6	8	10	12	Total	
0	18.6	11.2	13.8	8.8	13.6	
1	12.4	10.2	8.8	14.7	11.4	
2	15.9	16.3	17.5	11.8	15.6	
3	17.7	18.4	21.2	19.1	18.9	
4	35.4	43.9	38.8	45.6	40.4	
N of Valid	113	98	80	68	359	
N of Miss	3	1	2	0	6	

Table 54: Think of your four best friends (the friends you feel closest to). In the past year (12 months), how many of your best friends have: smoked cigarettes?

Response	6	8	10	12	Total
0	96.4	71.0	76.3	65.2	79.1
1	3.6	18.3	17.1	15.2	12.8
2	0.0	5.4	2.6	6.1	3.2
3	0.0	1.1	2.6	4.5	1.7
4	0.0	4.3	1.3	9.1	3.2
N of Valid	110	93	76	66	345
N of Miss	6	6	6	2	20

Table 55: Think of your four best friends (the friends you feel closest to). In the past year (12 months), how many of your best friends have: tried beer, wine or hard liquor (for example, vodka, whiskey, or gin) when their parents didn't know about it?

Response	6	8	10	12	Total	 		
0	92.9	56.7	45.7	50.0	64.3			
1	4.4	15.5	19.8	10.3	12.0			
2	1.8	15.5	13.6	7.4	9.2			
3	0.0	3.1	8.6	13.2	5.3			
4	0.9	9.3	12.3	19.1	9.2			
N of Valid	113	97	81	68	359	 		
N of Miss	3	2	1	0	6			

Table 56: Think of your four best friends (the friends you feel closest to). In the past year (12 months), how many of your best friends have: used e-cigarettes, e-cigars, or e-hookahs?

Response	6	8	10	12	Total
0	94.7	56.7	58.0	47.8	67.3
1	3.5	16.5	13.6	7.5	10.1
2	1.8	12.4	8.6	13.4	8.4
3	0.0	5.2	6.2	7.5	4.2
4	0.0	9.3	13.6	23.9	10.1
N of Valid	113	97	81	67	358
N of Miss	3	2	1	1	7

Table 57: Think of your four best friends (the friends you feel closest to). In the past year (12 months), how many of your best friends have: used marijuana?

Response	6	8	10	12	Total		
0	98.2	60.8	60.5	41.8	68.9		
1	1.8	18.6	18.5	13.4	12.3		
2	0.0	9.3	14.8	13.4	8.4		
3	0.0	3.1	1.2	10.4	3.1		
4	0.0	8.2	4.9	20.9	7.3		
N of Valid	112	97	81	67	357		
N of Miss	4	2	1	1	8		

Table 58: Think of your four best friends (the friends you feel closest to). In the past year (12 months), how many of your best friends have: used prescription drugs or non-prescription drugs for the purpose of getting high?

Response	6	8	10	12	Total
0	99.1	86.6	87.5	70.1	87.7
1	0.9	7.2	7.5	13.4	6.
2	0.0	3.1	3.8	3.0	2
3	0.0	0.0	0.0	7.5	
4	0.0	3.1	1.2	6.0	
N of Valid	113	97	80	67	
N of Miss	3	2	2	1	

Table 59: Think of your four best friends (the friends you feel closest to). In the past year (12 months), how many of your best friends have: used synthetic marijuana (K2, spice) or bath salts?

Response	6	8	10	12	Total
0	99.1	96.9	93.8	89.7	95.5
1	0.0	2.1	3.8	2.9	2.
2	0.0	0.0	0.0	2.9	(
3	0.0	0.0	0.0	1.5	
4	0.9	1.0	2.5	2.9	
N of Valid	113	96	80	68	
N of Miss	3	3	2	0	

Table 60: Think of your four best friends (the friends you feel closest to). In the past year (12 months), how many of your best friends have: used LSD, cocaine, amphetamines, or other illegal drugs?

Response	6	8	10	12	Total
0	99.1	93.8	91.2	83.8	93.0
1	0.0	3.1	6.2	5.9	3.4
2	0.9	2.1	1.2	4.4	2.0
3	0.0	0.0	0.0	1.5	0.3
4	0.0	1.0	1.2	4.4	1.
N of Valid	113	97	80	68	35
N of Miss	3	2	2	0	7

Table 61: Think of your four best friends (the friends you feel closest to). In the past year (12 months), how many of your best friends have: been bullied?

Response	6	8	10	12	Total	
0	35.4	43.9	53.8	69.1	48.2	
1	23.9	22.4	18.8	19.1	21.4	
2	14.2	10.2	11.2	10.3	11.7	
3	13.3	6.1	6.2	0.0	7.2	
4	13.3	17.3	10.0	1.5	11.4	
N of Valid	113	98	80	68	359	
N of Miss	3	1	2	0	6	

Table 62: Think of your four best friends (the friends you feel closest to). In the past year (12 months), how many of your best friends have: been suspended from school?

Response	6	8	10	12	Total
0	90.2	66.3	76.2	85.3	79.6
1	7.1	21.4	21.2	7.4	14.2
2	1.8	7.1	1.2	1.5	3.1
3	0.9	2.0	1.2	2.9	1.7
4	0.0	3.1	0.0	2.9	1.4
N of Valid	112	98	80	68	358
N of Miss	4	1	2	0	7

Table 63: Think of your four best friends (the friends you feel closest to). In the past year (12 months), how many of your best friends have: carried a handgun?

Response	6	8	10	12	Total
0	97.3	95.9	93.8	94.1	95.6
1	0.9	2.0	1.2	1.5	1.4
2	0.9	1.0	2.5	0.0	1
3	0.0	0.0	1.2	0.0	
4	0.9	1.0	1.2	4.4	
N of Valid	113	98	81	68	
N of Miss	3	1	1	0	

Table 64: Think of your four best friends (the friends you feel closest to). In the past year (12 months), how many of your best friends have: sold illegal drugs?

Response	6	8	10	12	Total
0	98.2	90.8	96.3	79.4	92.2
1	0.9	6.1	2.5	10.3	4.5
2	0.9	1.0	1.2	7.4	2.
3	0.0	0.0	0.0	0.0	(
4	0.0	2.0	0.0	2.9	
N of Valid	112	98	81	68	
N of Miss	4	1	1	0	

Table 65: Think of your four best friends (the friends you feel closest to). In the past year (12 months), how many of your best friends have: regularly attended religious services?

Response	6	8	10	12	Total	
0	52.8	42.6	46.9	48.5	47.9	
1	13.9	22.3	17.3	20.6	18.2	
2	15.7	19.1	19.8	17.6	17.9	
3	9.3	10.6	9.9	5.9	9.1	
4	8.3	5.3	6.2	7.4	6.8	
N of Valid	108	94	81	68	351	
N of Miss	8	5	1	0	14	

Table 66: Think of your four best friends (the friends you feel closest to). In the past year (12 months), how many of your best friends have: stolen or tried to steal a motor vehicle such as a car or motorcycle?

Response	6	8	10	12	Total
0	100.0	93.8	93.7	97.0	96.3
1	0.0	2.1	5.1	1.5	2.
2	0.0	2.1	1.3	0.0	
3	0.0	0.0	0.0	0.0	
4	0.0	2.1	0.0	1.5	
N of Valid	112	96	79	67	
N of Miss	4	3	3	1	

Table 67: Think of your four best friends (the friends you feel closest to). In the past year (12 months), how many of your best friends have: been arrested?

Response	6	8	10	12	Total
0	99.1	81.8	86.4	89.7	89.8
1	0.9	12.1	8.6	4.4	6.4
2	0.0	3.0	3.7	0.0	1
3	0.0	1.0	0.0	1.5	
4	0.0	2.0	1.2	4.4	
N of Valid	113	99	81	68	
N of Miss	3	0	1	0	

Table 68: Think of your four best friends (the friends you feel closest to). In the past year (12 months), how many of your best friends have: dropped out of school?

Response	6	8	10	12	Total
0	96.5	96.9	90.1	88.2	93.6
1	3.5	2.0	9.9	10.3	5.8
2	0.0	0.0	0.0	0.0	0.0
3	0.0	1.0	0.0	0.0	0.3
4	0.0	0.0	0.0	1.5	0.3
N of Valid	113	98	81	68	360
N of Miss	3	1	1	0	5

Table 69: Think of your four best friends (the friends you feel closest to). In the past year (12 months), how many of your best friends have: been members of a gang?

Response	6	8	10	12	Total
0	96.5	84.5	92.6	94.1	91.9
1	3.5	6.2	3.7	1.5	3.9
2	0.0	6.2	1.2	0.0	1.9
3	0.0	0.0	1.2	0.0	0.3
4	0.0	3.1	1.2	4.4	1
N of Valid	113	97	81	68	3
N of Miss	3	2	1	0	

Table 70: How old were you when you first: smoked marijuana?

Response	6	8	10	12	Total
Never	100.0	81.6	77.5	63.2	83.0
10 or younger	0.0	4.1	0.0	2.9	1.7
11	0.0	1.0	0.0	1.5	0.
12	0.0	8.2	3.8	2.9	3.
13	0.0	5.1	1.2	4.4	2
14	0.0	0.0	6.2	5.9	
15	0.0	0.0	11.2	7.4	
16	0.0	0.0	0.0	5.9	
17 or older	0.0	0.0	0.0	5.9	
N of Valid	112	98	80	68	
N of Miss	4	1	2	0	

Response	6	8	10	12	Total
Never	98.2	78.7	83.1	63.6	83.0
10 or younger	0.9	11.7	5.2	4.5	5.5
11	0.9	2.1	0.0	7.6	2.
12	0.0	3.2	2.6	4.5	2
13	0.0	4.3	2.6	3.0	
14	0.0	0.0	2.6	3.0	
15	0.0	0.0	2.6	6.1	
16	0.0	0.0	0.0	3.0	
17 or older	0.0	0.0	1.3	4.5	
N of Valid	110	94	77	66	
N of Miss	6	5	5	2	

Table 71: How old were you when you first: smoked a cigarette, even just a puff?

Table 72: How old were you when you first: had more than a sip or two of beer, wine or hard liquor (for example, vodka, whiskey, or gin)?

Response	6	8	10	12	Total
Never	91.1	62.2	56.2	43.9	66.6
10 or younger	5.4	14.3	13.8	10.6	10.7
11	3.6	7.1	0.0	0.0	3.1
12	0.0	7.1	2.5	3.0	3.1
13	0.0	8.2	7.5	3.0	4.5
14	0.0	1.0	15.0	6.1	4.8
15	0.0	0.0	3.8	10.6	2.8
16	0.0	0.0	1.2	12.1	2.5
17 or older	0.0	0.0	0.0	10.6	2.0
N of Valid	112	98	80	66	35
N of Miss	4	1	2	2	

Response	6	8	10	12	Total
Never	100.0	88.8	90.0	80.9	91.1
10 or younger	0.0	0.0	1.2	1.5	0.6
11	0.0	1.0	0.0	0.0	0.3
12	0.0	2.0	0.0	0.0	0.6
13	0.0	6.1	0.0	0.0	1.7
14	0.0	2.0	3.8	0.0	1.4
15	0.0	0.0	5.0	1.5	1.4
16	0.0	0.0	0.0	5.9	1.1
17 or older	0.0	0.0	0.0	10.3	2.0
N of Valid	112	98	80	68	358
N of Miss	4	1	2	0	7

Table 73: How old were you when you first: began drinking alcoholic beverages regularly, that is, at least once or twice a month?

Table 74: How old were you when you first: used Pegaramide (peg, Peggy)?

Response	6	8	10	12	Total
Never	100.0	100.0	100.0	100.0	100.0
10 or younger	0.0	0.0	0.0	0.0	0.0
11	0.0	0.0	0.0	0.0	0.0
12	0.0	0.0	0.0	0.0	0.0
13	0.0	0.0	0.0	0.0	0.0
14	0.0	0.0	0.0	0.0	0.0
15	0.0	0.0	0.0	0.0	0.0
16	0.0	0.0	0.0	0.0	0.0
17 or older	0.0	0.0	0.0	0.0	0.0
N of Valid	112	96	81	68	357
N of Miss	4	3	1	0	8

Response	6	8	10	12	Total
Never	92.0	87.6	86.4	80.9	87.4
10 or younger	6.2	6.2	6.2	4.4	5.9
11	1.8	1.0	0.0	1.5	1.1
12	0.0	3.1	0.0	2.9	1.4
13	0.0	2.1	1.2	2.9	1.4
14	0.0	0.0	3.7	0.0	0.8
15	0.0	0.0	2.5	2.9	1.
16	0.0	0.0	0.0	1.5	0.3
17 or older	0.0	0.0	0.0	2.9	0.
N of Valid	112	97	81	68	3
N of Miss	4	2	1	0	

Table 75: How old were you when you first: got suspended from school?

Table 76: How old were you when you first: got arrested?

Response	6	8	10	12	Total
Never	100.0	94.9	97.5	91.2	96.4
10 or younger	0.0	1.0	1.2	0.0	0.6
11	0.0	2.0	0.0	1.5	0.8
12	0.0	0.0	0.0	0.0	0.0
13	0.0	2.0	1.2	0.0	0.8
14	0.0	0.0	0.0	0.0	0.0
15	0.0	0.0	0.0	1.5	0.3
16	0.0	0.0	0.0	2.9	0.6
17 or older	0.0	0.0	0.0	2.9	0.6
N of Valid	112	98	81	68	359
N of Miss	4	1	1	0	6

Response	6	8	10	12	Total
Never	93.8	94.8	92.6	95.6	94.1
10 or younger	2.7	3.1	1.2	1.5	2.2
11	1.8	0.0	0.0	1.5	0.8
12	1.8	0.0	1.2	0.0	0.8
13	0.0	2.1	1.2	0.0	0
14	0.0	0.0	0.0	0.0	
15	0.0	0.0	2.5	0.0	
16	0.0	0.0	1.2	1.5	
17 or older	0.0	0.0	0.0	0.0	
N of Valid	112	97	81	68	
N of Miss	4	2	1	0	

Table 77: How old were you when you first: carried a handgun?

Table 78: How old were you when you first: used e-cigarettes, e-cigars, or e-hookahs (vaping)?

Response	6	8	10	12	Total
Never	97.3	70.4	66.2	58.8	75.7
10 or younger	0.0	3.1	1.2	0.0	1.1
11	2.7	3.1	5.0	1.5	3.1
12	0.0	7.1	1.2	2.9	2.8
13	0.0	14.3	2.5	1.5	4.7
14	0.0	2.0	8.8	4.4	3.4
15	0.0	0.0	13.8	8.8	4.7
16	0.0	0.0	1.2	11.8	2.5
17 or older	0.0	0.0	0.0	10.3	2.0
N of Valid	112	98	80	68	358
N of Miss	4	1	2	0	7

Response	6	8	10	12	Total
Never	99.1	92.9	98.8	100.0	97.5
10 or younger	0.0	0.0	0.0	0.0	0
11	0.9	1.0	0.0	0.0	
12	0.0	2.0	0.0	0.0	
13	0.0	4.1	1.2	0.0	
14	0.0	0.0	0.0	0.0	
15	0.0	0.0	0.0	0.0	
16	0.0	0.0	0.0	0.0	
17 or older	0.0	0.0	0.0	0.0	
N of Valid	112	98	81	68	
N of Miss	4	1	1	0	

Table 79: How old were you when you first: belonged to a gang?

Table 80: How old were you when you first: used prescription drugs not prescribed to you?

Response	6	8	10	12	Total
Never	98.2	88.8	96.3	85.3	92.8
10 or younger	1.8	3.1	0.0	1.5	1.7
11	0.0	0.0	0.0	0.0	0.0
12	0.0	4.1	1.2	1.5	1.7
13	0.0	3.1	0.0	0.0	0.8
14	0.0	1.0	0.0	5.9	1.4
15	0.0	0.0	2.5	1.5	0.8
16	0.0	0.0	0.0	1.5	0.3
17 or older	0.0	0.0	0.0	2.9	0.6
N of Valid	112	98	81	68	359
N of Miss	4	1	1	0	6

Table 81: How wrong do you think it is for someone your age to: take a handgun to school?

Response	6	8	10	12	Total
Very wrong	96.5	80.8	87.7	92.6	89.5
Wrong	2.7	18.2	8.6	5.9	8.9
A little bit wrong	0.9	1.0	1.2	1.5	1.1
Not at all wrong	0.0	0.0	2.5	0.0	0.6
N of Valid	113	99	81	68	361
N of Miss	3	0	1	0	4

Table 82: How wrong do you think it is for someone your age to: steal anything?

Response	6	8	10	12	Total
Very wrong	80.2	53.6	68.8	63.2	67.1
Wrong	18.0	38.1	25.0	33.8	28.1
A little bit wrong	1.8	7.2	6.2	1.5	4.2
Not at all wrong	0.0	1.0	0.0	1.5	0.6
N of Valid	111	97	80	68	356
N of Miss	5	2	2	0	9

Table 83: How wrong do you think it is for someone your age to: pick a fight with someone?

Response	6	8	10	12	Total	
Very wrong	57.5	26.3	42.0	39.7	42.1	
Wrong	30.1	47.5	28.4	35.3	35.5	
A little bit wrong	10.6	23.2	23.5	23.5	19.4	
Not at all wrong	1.8	3.0	6.2	1.5	3.0	
N of Valid	113	99	81	68	361	
N of Miss	3	0	1	0	4	

Table 84: How wrong do you think it is for someone your age to: attack someone with the idea of seriously hurting them?

Response	6	8	10	12	Total
Very wrong	85.8	73.5	75.3	70.1	77.2
Wrong	10.6	17.3	18.5	25.4	17.0
A little bit wrong	2.7	8.2	3.7	3.0	4.5
Not at all wrong	0.9	1.0	2.5	1.5	1.4
N of Valid	113	98	81	67	359
N of Miss	3	1	1	1	6

Table 85: How wrong do you think it is for someone your age to: stay away from school all day when their parents think they are at school?

Response	6	8	10	12	Total
Very wrong	77.0	55.1	61.7	45.6	61.7
Wrong	19.5	32.7	23.5	27.9	25.6
A little bit wrong	3.5	10.2	13.6	25.0	11.7
Not at all wrong	0.0	2.0	1.2	1.5	1.1
N of Valid	113	98	81	68	360
N of Miss	3	1	1	0	5

Table 86: How wrong do you think it is for someone your age to: drink beer, wine or hard liquor (for example, vodka, whiskey, or gin) regularly?

Response	6	8	10	12	Total	 	
Very wrong	95.6	64.3	56.8	45.6	68.9		
Wrong	3.5	20.4	16.0	25.0	15.0		
A little bit wrong	0.0	11.2	24.7	16.2	11.7		
Not at all wrong	0.9	4.1	2.5	13.2	4.4		
N of Valid	113	98	81	68	360	 	
N of Miss	3	1	1	0	5		

Table 87: How wrong do you think it is for someone your age to: smoke cigarettes?

Response	6	8	10	12	Total	
Very wrong	94.7	72.2	71.6	52.9	75.5	
Wrong	4.4	17.5	16.0	22.1	13.9	
A little bit wrong	0.0	9.3	12.3	17.6	8.6	
Not at all wrong	0.9	1.0	0.0	7.4	1.9	
N of Valid	113	97	81	68	359	
N of Miss	3	2	1	0	6	

Table 88: How wrong do you think it is for someone your age to: smoke marijuana?

Response	6	8	10	12	Total
Very wrong	98.2	63.3	64.2	44.1	70.8
Wrong	0.9	21.4	9.9	20.6	12.2
A little bit wrong	0.9	9.2	18.5	11.8	9.2
Not at all wrong	0.0	6.1	7.4	23.5	7.8
N of Valid	113	98	81	68	360
N of Miss	3	1	1	0	5

Table 89: How wrong do you think it is for someone your age to: use prescription drugs or non-prescription drugs for the purpose of getting high?

Response	6	8	10	12	Total
Very wrong	97.3	79.6	85.2	75.0	85.6
Wrong	2.7	12.2	11.1	14.7	9.4
A little bit wrong	0.0	8.2	2.5	10.3	4.7
Not at all wrong	0.0	0.0	1.2	0.0	0.3
N of Valid	113	98	81	68	360
N of Miss	3	1	1	0	5

Table 90: How wrong do you think it is for someone your age to: use synthetic marijuana (K2, spice) or bath salts?

Response	6	8	10	12	Total
Very wrong	99.1	78.6	92.6	79.4	88.3
Wrong	0.9	15.3	4.9	17.6	8.9
A little bit wrong	0.0	4.1	1.2	2.9	2.0
Not at all wrong	0.0	2.0	1.2	0.0	0.8
N of Valid	111	98	81	68	358
N of Miss	5	1	1	0	7

Table 91: How wrong do you think it is for someone your age to: use LSD, cocaine, amphetamines or another illegal drug?

Response	6	8	10	12	Total
Very wrong	99.1	86.6	93.8	80.9	91.1
Wrong	0.9	10.3	5.0	14.7	7.0
A little bit wrong	0.0	2.1	1.2	0.0	0.8
Not at all wrong	0.0	1.0	0.0	4.4	1.1
N of Valid	113	97	80	68	35
N of Miss	3	2	2	0	

Table 92: How wrong do you think it is for someone your age to: use e-cigarettes, e-cigars or e-hookahs (vaping)?

Response	6	8	10	12	Total	
Very wrong 9	94.7	57.7	50.6	45.6	65.5	
Wrong	5.3	25.8	25.9	16.2	17.5	
A little bit wrong	0.0	10.3	16.0	22.1	10.6	
Not at all wrong	0.0	6.2	7.4	16.2	6.4	
N of Valid	113	97	81	68	359	
N of Miss	3	2	1	0	6	

Table 93: At school during the past 12 months, did you receive help from the resource teacher, speech therapist or other special education teacher?

Response	6	8	10	12	Total	
No	0.0	0.0	0.0	0.0	0.0	
Yes	0.0	0.0	0.0	0.0	0.0	
N of Valid	0	0	0	0	0	
N of Miss	0	0	0	0	0	

Table 94: How many times in the past year (12 months) have you: been suspended from school?

Response	6	8	10	12	Total
Never	96.4	92.9	95.1	91.2	94.2
1 to 2 times	2.7	6.1	4.9	7.4	5
3 to 5 times	0.9	0.0	0.0	1.5	
6 to 9 times	0.0	1.0	0.0	0.0	
10+ times	0.0	0.0	0.0	0.0	
N of Valid	112	98	81	68	
N of Miss	4	1	1	0	

Table 95: How many times in the past year (12 months) have you: carried a handgun?

Response	6	8	10	12	Total
Never	93.8	95.9	92.6	98.5	95.0
1 to 2 times	1.8	2.0	6.2	0.0	2.5
3 to 5 times	1.8	0.0	1.2	0.0	0.
6 to 9 times	0.0	0.0	0.0	0.0	
10+ times	2.7	2.0	0.0	1.5	
N of Valid	112	98	81	68	
N of Miss	4	1	1	0	

Response	6	8	10	12	Total
Never	100.0	96.9	100.0	94.0	98.0
1 to 2 times	0.0	0.0	0.0	6.0	1
3 to 5 times	0.0	2.0	0.0	0.0	
6 to 9 times	0.0	1.0	0.0	0.0	
10+ times	0.0	0.0	0.0	0.0	
N of Valid	111	98	81	67	
N of Miss	5	1	1	1	

Table 96: How many times in the past year (12 months) have you: sold illegal drugs?

Table 97: How many times in the past year (12 months) have you: stolen or tried to steal a motor vehicle such as a car or motorcycle?

Response	6	8	10	12	Total
Never	100.0	99.0	97.5	98.5	98.9
1 to 2 times	0.0	1.0	2.5	1.5	1
3 to 5 times	0.0	0.0	0.0	0.0	
6 to 9 times	0.0	0.0	0.0	0.0	
10+ times	0.0	0.0	0.0	0.0	
N of Valid	112	98	81	68	
N of Miss	4	1	1	0	

Table 98: How many times in the past year (12 months) have you: participated in clubs, organizations or activities at school?

Response 6	8	10	12	Total
Never 49.1	36.7	23.5	35.3	37.3
1 to 2 times 27.7	25.5	14.8	11.8	21.2
3 to 5 times 9.8	15.3	24.7	11.8	15.0
6 to 9 times 4.5	3.1	2.5	2.9	3.3
10+ times 8.9	19.4	34.6	38.2	23.1
N of Valid 112	98	81	68	359
N of Miss 4	1	1	0	6

Response	6	8	10	12	Total
Never	99.1	98.0	98.8	92.4	97.5
1 to 2 times	0.9	1.0	1.2	7.6	2.2
3 to 5 times	0.0	0.0	0.0	0.0	0.0
6 to 9 times	0.0	0.0	0.0	0.0	0.
10+ times	0.0	1.0	0.0	0.0	(
N of Valid	112	98	81	66	
N of Miss	4	1	1	2	8

Table 99: How many times in the past year (12 months) have you: been arrested?

Table 100: How many times in the past year (12 months) have you: attacked someone with the idea of seriously hurting them?

Response	6	8	10	12	Total
Never	98.2	88.8	95.1	97.0	94.7
1 to 2 times	0.9	9.2	3.7	3.0	4
3 to 5 times	0.0	1.0	1.2	0.0	
6 to 9 times	0.0	0.0	0.0	0.0	
10+ times	0.9	1.0	0.0	0.0	
N of Valid	112	98	81	67	
N of Miss	4	1	1	1	

Table 101: How many times in the past year (12 months) have you: been drunk or high at school?

Response	6	8	10	12	Total
Never	100.0	86.6	93.8	85.3	92.2
1 to 2 times	0.0	11.3	6.2	4.4	5.
3 to 5 times	0.0	0.0	0.0	1.5	(
6 to 9 times	0.0	2.1	0.0	0.0	
10+ times	0.0	0.0	0.0	8.8	
N of Valid	112	97	81	68	
N of Miss	4	2	1	0	

Table 102: How many times in the past year (12 months) have you: taken a handgun to school?

Response	6	8	10	12	Total
Never	100.0	99.0	100.0	98.5	99.4
1 to 2 times	0.0	0.0	0.0	0.0	0.0
3 to 5 times	0.0	1.0	0.0	0.0	0.3
6 to 9 times	0.0	0.0	0.0	0.0	0.0
10+ times	0.0	0.0	0.0	1.5	0.3
N of Valid	112	98	81	67	358
N of Miss	4	1	1	1	7

Table 103: How many times in the past year (12 months) have you: used e-cigarettes, e-cigars, or e-hookahs (vaping)?

Response	6	8	10	12	Total
Never	100.0	99.0	100.0	98.5	99.4
1 to 2 times	0.0	0.0	0.0	0.0	0.0
3 to 5 times	0.0	1.0	0.0	0.0	0.3
6 to 9 times	0.0	0.0	0.0	0.0	0
10+ times	0.0	0.0	0.0	1.5	
N of Valid	112	98	81	67	
N of Miss	4	1	1	1	

Table 104: Are you currently on probation, or assigned a probation officer with Juvenile Court?

Response	6	8	10	12	Total
No	99.1	98.0	97.5	97.0	98.0
Yes	0.9	2.0	2.5	3.0	2.0
N of Valid	109	98	80	67	354
N of Miss	7	1	2	1	11

Response	6	8	10	12	Total
No	94.5	84.5	95.1	94.0	91.8
No, but would like to	3.7	4.1	2.5	6.0	4.0
Yes, in the past	1.8	5.2	2.5	0.0	2.5
Yes, belong now	0.0	6.2	0.0	0.0	1.7
Yes, but would like to get out	0.0	0.0	0.0	0.0	0.0
N of Valid	109	97	81	67	354
N of Miss	7	2	1	1	11

Table 106: If you have ever belonged to a gang, did that gang have a name?

Response	6	8	10	12	Total	
No	17.9	13.3	18.5	25.0	18.1	
Yes	1.8	11.2	1.2	2.9	4.5	
I have never belonged to a gang	80.4	75.5	80.2	72.1	77.4	
N of Valid	112	98	81	68	359	
N of Miss	4	1	1	0	6	

Table 107: You are at a party at someone's house, and one of your friends offers you a drink containing alcohol. What would you say or do?

Response	6	8	10	12	Total
Drink it	0.9	29.9	24.7	35.3	20.9
Tell your friend, 'No thanks, I don't drink'	50.0	34.0	37.0	23.5	37.6
and suggest that you and your friend go					
and do something else					
Just say, 'No thanks' and walk away	37.0	24.7	29.6	36.8	31.9
Make up a good excuse, tell your friend	12.0	11.3	8.6	4.4	9.6
you had something else to do, and leave					
N of Valid	108	97	81	68	354
N of Miss	8	2	1	0	11

T I I 100			1	•	
Table IUX.	How often do	vou attend	religious	Services o	r activities (
Tuble 100.	now oncen do	you utteriu	rengious	301 11005 0	activities.

Response	6	8	10	12	Total	
Never	29.7	27.6	24.7	29.4	27.9	
Rarely	29.7	27.6	27.2	32.4	29.1	
1-2 Times a Month	11.7	12.2	17.3	8.8	12.6	
About Once a Week or More	28.8	32.7	30.9	29.4	30.4	
N of Valid	111	98	81	68	358	
N of Miss	5	1	1	0	7	

Table 109: I think sometimes it's okay to cheat at school.

Response	6	8	10	12	Total
NO!	67.9	20.4	33.3	16.2	37.3
no	26.8	52.0	32.1	41.2	37.6
yes	4.5	25.5	28.4	33.8	21.2
YES!	0.9	2.0	6.2	8.8	3.9
N of Valid	112	98	81	68	359
N of Miss	4	1	1	0	6

Table 110: It is important to think before you act.

Response	6	8	10	12	Total
NO!	2.7	4.1	2.5	1.5	2.8
no	1.8	4.1	1.2	1.5	2.2
yes	31.2	43.3	39.5	38.8	37.8
YES!	64.3	48.5	56.8	58.2	57.1
N of Valid	112	97	81	67	357
N of Miss	4	2	1	1	8

Table 111: Sometimes I think that life is not worth it.

Response	6	8	10	12	Total
NO!	48.6	35.4	39.5	33.8	40.2
no	22.5	25.0	18.5	27.9	23.3
yes	22.5	18.8	27.2	19.1	21.9
YES!	6.3	20.8	14.8	19.1	14.6
N of Valid	111	96	81	68	356
N of Miss	5	3	1	0	9

Table 112: At times I think I am no good at all.

Response	6	8	10	12	Total	
NO!	28.6	15.3	25.9	22.1	23.1	
no	25.9	24.5	18.5	25.0	23.7	
yes	32.1	37.8	35.8	30.9	34.3	
YES!	13.4	22.4	19.8	22.1	18.9	
N of Valid	112	98	81	68	359	
N of Miss	4	1	1	0	6	

Table 113: All in all, I am inclined to think that I am a failure.

Response	6	8	10	12	Total	
NO!	44.5	27.8	28.7	23.5	32.4	
no	36.4	34.0	32.5	39.7	35.5	
yes	11.8	21.6	25.0	14.7	18.0	
YES!	7.3	16.5	13.8	22.1	14.1	
N of Valid	110	97	80	68	355	
N of Miss	6	2	2	0	10	

Table 114: In the past year, have you felt depressed or sad MOST days, even if you felt okay sometimes?

Response	6	8	10	12	Total	
NO!	36.0	25.5	25.0	19.1	27.5	
no	20.7	21.4	22.5	19.1	21.0	
yes	32.4	31.6	28.7	33.8	31.7	
YES!	10.8	21.4	23.8	27.9	19.9	
N of Valid	111	98	80	68	357	
N of Miss	5	1	2	0	8	

Table 115: It is all right to beat up people if they start the fight.

Response	6	8	10	12	Total		
NO!	46.4	26.5	20.3	22.1	30.5		
no	33.0	27.6	24.1	17.6	26.6		
yes	11.6	23.5	27.8	25.0	21.0		
YES!	8.9	22.4	27.8	35.3	21.8		
N of Valid	112	98	79	68	357		
N of Miss	4	1	3	0	8		

Table 116: I think it is okay to take something without asking if you can get away with it.

Response	6	8	10	12	Total	
NO!	78.6	56.1	61.3	54.4	64.0	
no	20.5	37.8	33.8	35.3	31.0	
yes	0.9	4.1	3.8	4.4	3.1	
YES!	0.0	2.0	1.2	5.9	2.0	
N of Valid	112	98	80	68	358	
N of Miss	4	1	2	0	7	

Table 117: Where do you get the most information about living a drug and alcohol free life? Parents/guardians

Response	6	8	10	12	Total	
All the time	42.2	43.9	50.6	37.3	43.6	
Most	16.5	26.5	17.7	26.9	21.5	
Some	20.2	15.3	17.7	14.9	17.3	
Very little	21.1	14.3	13.9	20.9	17.6	
N of Valid	109	98	79	67	353	
N of Miss	7	1	3	1	12	

Table 118: Where do you get the most information about living a drug and alcohol free life? Friends

Response	6	8	10	12	Total	
All the time	16.2	14.4	12.8	12.1	14.2	
Most	12.4	18.6	11.5	16.7	14.7	
Some	16.2	27.8	26.9	24.2	23.4	
Very little	55.2	39.2	48.7	47.0	47.7	
N of Valid	105	97	78	66	346	
N of Miss	11	2	4	2	19	

Table 119: Where do you get the most information about living a drug and alcohol free life? Family members

Response	6	8	10	12	Total	
All the time	36.4	38.9	35.4	31.3	35.9	
Most	20.6	24.2	22.8	25.4	23.0	
Some	18.7	21.1	25.3	19.4	21.0	
Very little	24.3	15.8	16.5	23.9	20.1	
N of Valid	107	95	79	67	348	
N of Miss	9	4	3	1	17	

Table 120: Where do you get the most information about living a drug and alcohol free life? School

Response	6	8	10	12	Total	
All the time	59.3	54.6	48.1	35.3	50.9	
Most	18.5	19.6	16.5	16.2	17.9	
Some	6.5	18.6	16.5	33.8	17.3	
Very little	15.7	7.2	19.0	14.7	13.9	
N of Valid	108	97	79	68	352	
N of Miss	8	2	3	0	13	

Table 121: Where do you get the most information about living a drug and alcohol free life? Internet

Response	6	8	10	12	Total	
All the time 13	.5 1	17.3	14.3	16.4	15.3	
Most 16	.3 2	22.4	22.1	25.4	21.1	
Some 29	.8 2	26.5	26.0	29.9	28.0	
Very little 40	.4 3	33.7	37.7	28.4	35.5	
N of Valid 10)4	98	77	67	346	
N of Miss 1	.2	1	5	1	19	

Table 122: Where do you get the most information about living a drug and alcohol free life? TV

Response	6	8	10	12	Total	
All the time	19.2	18.6	12.8	14.9	16.8	
Most	20.2	15.5	21.8	16.4	18.5	
Some	24.0	38.1	26.9	31.3	30.1	
Very little	36.5	27.8	38.5	37.3	34.7	
N of Valid	104	97	78	67	346	
N of Miss	12	2	4	1	19	

Table 123: Where do you get the most information about living a drug and alcohol free life? Social media

Response	6	8	10	12	Total	
All the time	14.3	15.5	11.7	11.9	13.6	
Most	16.2	15.5	16.9	14.9	15.9	
Some	23.8	30.9	24.7	35.8	28.3	
Very little	45.7	38.1	46.8	37.3	42.2	
N of Valid	105	97	77	67	346	
N of Miss	11	2	5	1	19	

Table 124: How much do you think people risk harming themselves (physically or in other ways) if they: smoked one or more packs of cigarettes per day?

Response	6	8	10	12	Total	
No risk	17.1	5.2	6.3	7.4	9.6	
Slight risk	4.5	6.2	6.3	7.4	5.9	
Moderate risk	20.7	26.8	20.3	25.0	23.1	
Great risk	57.7	61.9	67.1	60.3	61.4	
N of Valid	111	97	79	68	355	
N of Miss	5	2	3	0	10	

Table 125: How much do you think people risk harming themselves (physically or in other ways) if they: try marijuana once or twice?

Response	6	8	10	12	Total	
No risk	20.2	29.2	44.3	59.1	35.4	
Slight risk	20.2	32.3	22.8	16.7	23.4	
Moderate risk	28.4	22.9	20.3	13.6	22.3	
Great risk	31.2	15.6	12.7	10.6	18.9	
N of Valid	109	96	79	66	350	
N of Miss	7	3	3	2	15	

Table 126: How much do you think people risk harming themselves (physically or in other ways) if they: smoke marijuana once or twice a week?

Response	6	8	10	12	Total
No risk	17.1	22.9	25.3	42.6	25.4
Slight risk	10.8	16.7	25.3	20.6	17.5
Moderate risk	18.0	25.0	22.8	20.6	21.5
Great risk	54.1	35.4	26.6	16.2	35.6
N of Valid	111	96	79	68	354
N of Miss	5	3	3	0	11

Table 127: How much do you think people risk harming themselves (physically or in other ways) if they: take one or two drinks of an alcoholic beverage (beer, wine, liquor) nearly every day?

Response	6	8	10	12	Total
No risk	17.3	11.5	11.4	13.2	13.6
Slight risk	16.4	22.9	19.0	25.0	20.4
Moderate risk	29.1	33.3	31.6	38.2	32.6
Great risk	37.3	32.3	38.0	23.5	33.4
N of Valid	110	96	79	68	353
N of Miss	6	3	3	0	12

Table 128: How much do you think people risk harming themselves (physically or in other ways) if they: have five or more drinks of an alcoholic beverage once or twice a weekend?

Response	6	8	10	12	Total	
No risk	18.9	6.2	10.1	8.8	11.5	
Slight risk	6.3	17.5	20.3	14.7	14.1	
Moderate risk	24.3	32.0	29.1	47.1	31.8	
Great risk	50.5	44.3	40.5	29.4	42.5	
N of Valid	111	97	79	68	355	
N of Miss	5	2	3	0	10	

Table 129: How much do you think people risk harming themselves (physically or in other ways) if they: use prescription drugs that are not prescribed to them?

Response	6	8	10	12	Total	
No risk	17.1	5.2	2.5	5.9	8.5	
Slight risk	2.7	10.3	7.6	4.4	6.2	
Moderate risk	15.3	17.5	22.8	27.9	20.0	
Great risk	64.9	67.0	67.1	61.8	65.4	
N of Valid	111	97	79	68	355	
N of Miss	5	2	3	0	10	

Table 130: How much do you think people risk harming themselves (physically or in other ways) if they: use non-prescription drugs to get high?

Response	6	8	10	12	Total		
No risk	18.0	5.2	2.5	5.9	8.7		
Slight risk	0.9	7.2	2.5	5.9	3.9		
Moderate risk	15.3	17.5	20.3	20.6	18.0		
Great risk	65.8	70.1	74.7	67.6	69.3		
N of Valid	111	97	79	68	355		
N of Miss	5	2	3	0	10		

Table 131: How much do you think people risk harming themselves (physically or in other ways) if they: use e-cigarettes, e-cigars, or e-hookahs?

Response	6	8	10	12	Total	
No risk	18.0	8.2	12.8	11.8	13.0	
Slight risk	4.5	19.6	19.2	35.3	17.8	
Moderate risk	21.6	30.9	24.4	30.9	26.6	
Great risk	55.9	41.2	43.6	22.1	42.7	
N of Valid	111	97	78	68	354	
N of Miss	5	2	4	0	11	

Table 132: Have you ever used smokeless tobacco (chew, snuff, plug, dipping tobacco, or chewing tobacco)?

Response	6	8	10	12	Total
Never	96.3	89.6	83.3	72.7	87.1
Once or Twice	2.8	6.2	6.4	13.6	6.6
Once in a while but not regularly	0.0	2.1	9.0	4.5	3.4
Regularly in the past	0.9	2.1	1.3	3.0	1.7
Regularly now	0.0	0.0	0.0	6.1	1.1
N of Valid	109	96	78	66	349
N of Miss	7	3	4	2	16

Table 133: How often have you used smokeless tobacco during the past 30 days?

Response	6	8	10	12	Total
Not at all	100.0	95.8	88.5	87.9	93.9
Once or twice	0.0	3.1	10.3	3.0	3.8
Once or twice per week	0.0	1.0	1.3	1.5	0.9
Three to five times per week	0.0	0.0	0.0	4.5	0.9
About once a day	0.0	0.0	0.0	0.0	0.0
More than once a day	0.0	0.0	0.0	3.0	0.6
N of Valid	105	96	78	66	345
N of Miss	11	3	4	2	20

Table 134: Have you ever smoked cigarettes?

Response	6	8	10	12	Total
Never	99.1	77.9	83.8	59.7	82.3
Once or Twice	0.9	9.5	7.5	14.9	7.4
Once in a while but not regularly	0.0	6.3	6.2	13.4	5.7
Regularly in the past	0.0	4.2	1.2	6.0	2.6
Regularly now	0.0	2.1	1.2	6.0	2.0
N of Valid	109	95	80	67	351
N of Miss	7	4	2	1	14

Response	6	8	10	12	Total
Not at all	100.0	89.6	94.9	81.8	92.6
Less than one cigarette per day	0.0	8.3	3.8	6.1	4.3
One to five cigarettes per day	0.0	2.1	1.3	7.6	2.3
About one-half pack per day	0.0	0.0	0.0	3.0	0.6
About one pack per day	0.0	0.0	0.0	0.0	0.0
About one and one-half packs per day	0.0	0.0	0.0	1.5	0.3
Two packs or more per day	0.0	0.0	0.0	0.0	c
N of Valid	110	96	78	66	
N of Miss	6	3	4	2	

Table 135: How frequently have you smoked cigarettes during the past 30 days?

Table 136: Which statement best describes rules about smoking inside your home or your family cars?

Response	6	8	10	12	Total	
Smoking is not allowed anywhere inside	61.8	59.2	62.0	67.6	62.3	
your home or cars						
Smoking is allowed in some places and at	8.2	14.3	12.7	7.4	10.7	
some times or in some cars						
Smoking is allowed anywhere inside the	6.4	9.2	2.5	7.4	6.5	
home or cars						
There are no rules about smoking inside	2.7	4.1	5.1	4.4	3.9	
the home or cars						
l don't know	20.9	13.3	17.7	13.2	16.6	
N of Valid	110	98	79	68	355	
N of Miss	6	1	3	0	10	

Table 137: Have you ever used e-cigarettes, e-cigars, or e-hookahs (vaping)?

Response	6	8	10	12	Total
Never	96.4	63.2	61.3	43.3	69.3
Once or Twice	3.6	22.1	5.0	20.9	12.2
Once in a while but not regularly	0.0	8.4	16.2	7.5	7.4
Regularly in the past	0.0	3.2	8.8	7.5	4.3
Regularly now	0.0	3.2	8.8	20.9	6.8
N of Valid	110	95	80	67	352
N of Miss	6	4	2	1	13

Table 138: How frequently have you used e-cigarettes, e-cigars, or e-hookahs (vaping)?

Response	6	8	10	12	Total
Not at all	100.0	81.9	73.4	64.7	82.2
Less than 10 puffs per day	0.0	8.5	12.7	13.2	7.8
10 to 50 puffs per day	0.0	7.4	6.3	13.2	6.0
About one-half cartomiser per day	0.0	1.1	2.5	2.9	1.4
About one cartomiser per day	0.0	0.0	5.1	2.9	1.7
About one and one-half cartomisers per	0.0	0.0	0.0	1.5	0.3
day					
Two cartomisers or more per day	0.0	1.1	0.0	1.5	0.6
N of Valid	107	94	79	68	348
N of Miss	9	5	3	0	17

Table 139: During this school year, were you taught in any of your classes about the dangers of tobacco use?

Response	5	8	10	12	Total
Never 22.5	5 8.	2	34.2	43.3	25.1
Rarely 13.5	5 21.	6	16.5	11.9	16.1
Sometimes 27.9) 30.	9	24.1	26.9	27.7
Often 22.5	5 21.	6	16.5	13.4	19.2
Almost always 13.5	5 17.	5	8.9	4.5	11.9
N of Valid 11	L 9	7	79	67	354
N of Miss	5	2	3	1	11

Table 140: During the past 12 months, have you participated in any community activities to discourage people your age from using cigarettes, chewing tobacco, snuff, dip or cigars, e-cigarettes, e-cigars, or e-hookahs?

Response	6	8	10	12	Total
Never	73.4	60.2	65.8	83.8	70.1
Rarely	11.0	13.3	19.0	7.4	12.7
Sometimes	6.4	12.2	10.1	5.9	8.
Often	6.4	8.2	2.5	2.9	5
Almost always	2.8	6.1	2.5	0.0	
N of Valid	109	98	79	68	
N of Miss	7	1	3	0	

Table 141: Think back over the last two weeks. How many times have you had five or more alcoholic drinks in a row?

Response	6	8	10	12	Total
None	99.1	91.7	88.8	79.1	90.9
Once	0.0	1.0	2.5	6.0	2.0
Twice	0.9	4.2	2.5	3.0	2.6
3-5 times	0.0	1.0	5.0	7.5	2.8
6-9 times	0.0	2.1	0.0	1.5	0.9
10 or more times	0.0	0.0	1.2	3.0	0.9
N of Valid	108	96	80	67	351
N of Miss	8	3	2	1	14

Table 142: During the past 30 days, how many times did you ride in a car or other vehicle driven by someone who had been drinking alcohol or using drugs to get high?

Response	6	8	10	12	Total
0 times	94.5	86.5	81.2	79.1	86.4
1 time	3.7	7.3	11.2	7.5	7.1
2 or 3 times	1.8	2.1	3.8	7.5	3.4
4 or 5 times	0.0	2.1	2.5	1.5	1.4
6 or more times	0.0	2.1	1.2	4.5	1.
N of Valid	109	96	80	67	3!
N of Miss	7	3	2	1	13

Table 143: During the past 30 days, how many times did you drive a car or other vehicle when you had been drinking alcohol or using drugs to get high?

Response	6	8	10	12	Total	
I did not drive a car in the past 30 days	53.6	56.2	39.2	25.0	45.6	
0 times	46.4	39.6	59.5	64.7	51.0	
1 time	0.0	3.1	1.3	0.0	1.1	
2 or 3 times	0.0	1.0	0.0	4.4	1.1	
4 or 5 times	0.0	0.0	0.0	1.5	0.3	
6 or more times	0.0	0.0	0.0	4.4	0.8	
N of Valid	110	96	79	68	353	
N of Miss	6	3	3	0	12	

Table 144: If you drank alcohol (not just a sip or taste) in the past year, where did you usually drink it?

Response	6	8	10	12	Total
I did not drink alcohol in the past year	98.2	73.4	63.7	51.5	74.6
At my home	0.9	13.8	18.8	11.8	10.5
At someone else's home	0.9	9.6	17.5	32.4	13.1
At an open area like a park, beach, field,	0.0	2.1	0.0	1.5	0.9
back road, woods, or a street corner					
At a sporting event or concert	0.0	0.0	0.0	0.0	0.0
At a restaurant, bar, or a nightclub	0.0	0.0	0.0	1.5	0.3
At an empty building or a construction	0.0	1.1	0.0	0.0	0.3
site					
At a hotel/motel	0.0	0.0	0.0	1.5	0.3
An a car	0.0	0.0	0.0	0.0	0.0
At school	0.0	0.0	0.0	0.0	0.0
N of Valid	109	94	80	68	351
N of Miss	7	5	2	0	14

Table 145: How do you feel about someone your age having one or two drinks of an alcoholic beverage nearly every day?

Response	6	8	10	12	Total
Neither approve nor disapprove	19.3	22.7	32.5	36.8	26.6
Somewhat disapprove	4.6	20.6	17.5	23.5	15.5
Strongly disapprove	65.1	41.2	36.2	29.4	45.2
Don't know or can't say	11.0	15.5	13.8	10.3	12.7
N of Valid	109	97	80	68	354
N of Miss	7	2	2	0	11

Table 146: On how many occasions have you had alcoholic beverages (beer, wine or hard liquor) to drink in your lifetime - more than just a few sips?

Response	6	8	10	12	Total
0	95.4	63.9	64.6	45.6	70.3
1-2	3.7	17.5	6.3	17.6	10.8
3-5	0.9	11.3	11.4	14.7	8.8
6-9	0.0	1.0	5.1	1.5	1.
10+	0.0	6.2	12.7	20.6	
N of Valid	109	97	79	68	
N of Miss	7	2	3	0	

Table 147: On how many occasions have you drunk one of more drinks of an alcoholic beverage during the past 30 days?

Response	6	8	10	12	Total
0	100.0	87.6	89.9	70.6	88.7
1-2	0.0	8.2	6.3	16.2	6.8
3-5	0.0	2.1	2.5	4.4	2
6-9	0.0	0.0	0.0	1.5	
10+	0.0	2.1	1.3	7.4	
N of Valid	109	97	79	68	
N of Miss	7	2	3	0	

Table 148: On how many occasions have you used marijuana (grass, pot) or hashish (hash, hash oil) in your lifetime?

Response	6	8	10	12	Total
0	100.0	79.2	80.8	60.3	82.3
1-2	0.0	12.5	11.5	13.2	8.5
3-5	0.0	3.1	1.3	1.5	1
6-9	0.0	0.0	1.3	1.5	
10+	0.0	5.2	5.1	23.5	
N of Valid	109	96	78	68	
N of Miss	7	3	4	0	

Table 149: On how many occasions have you used marijuana (grass, pot) or hashish (hash, hash oil) during the past 30 days?

Response	6	8	10	12	Total
0	100.0	89.7	91.1	77.6	90.9
1-2	0.0	6.2	6.3	4.5	4.0
3-5	0.0	1.0	0.0	0.0	0.3
6-9	0.0	1.0	1.3	1.5	0.9
10+	0.0	2.1	1.3	16.4	4
N of Valid	109	97	79	67	3
N of Miss	7	2	3	1	

Response	6	8	10	12	Total
0	100.0	99.0	100.0	85.3	96.9
1-2	0.0	1.0	0.0	10.3	
3-5	0.0	0.0	0.0	2.9	
6-9	0.0	0.0	0.0	0.0	
10+	0.0	0.0	0.0	1.5	
N of Valid	108	97	79	68	
N of Miss	8	2	3	0	

Table 150: On how many occasions have you used LSD or other psychedelics in your lifetime?

Table 151: On how many occasions have you used LSD or other psychedelics during the past 30 days?

Response	6	8	10	12	Total
0	100.0	100.0	100.0	95.5	99.1
1-2	0.0	0.0	0.0	3.0	0.6
3-5	0.0	0.0	0.0	0.0	0.0
6-9	0.0	0.0	0.0	0.0	0.0
10+	0.0	0.0	0.0	1.5	0.3
N of Valid	108	97	79	67	351
N of Miss	8	2	3	1	14

Table 152: On how many occasions have you used cocaine or crack in your lifetime?

Response	6	8	10	12	Total
0	100.0	97.9	100.0	95.6	98.6
1-2	0.0	1.0	0.0	1.5	0.
3-5	0.0	1.0	0.0	0.0	
6-9	0.0	0.0	0.0	0.0	
10+	0.0	0.0	0.0	2.9	
N of Valid	109	97	79	68	
N of Miss	7	2	3	0	

8 10 12 Total Response 6 0 100.0 99.0 100.0 98.5 99.4 0.3 1-2 0.0 1.0 0.0 0.0 3-5 0.0 0.0 0.0 0.0 0.0 6-9 0.0 0.0 0.0 0.0 0.0 10 +0.0 0.0 0.0 1.5 0.3 N of Valid 97 79 68 353 109 7 2 12 N of Miss 3 0

Table 153: On how many occasions have you used cocaine or crack during the past 30 days?

Table 154: On how many occasions have you sniffed glue, breathed the contents of an aerosol spray can, or inhaled other gases or sprays, in order to get high in your lifetime?

Response	6	8	10	12	Total
0	99.1	92.8	94.9	92.6	95.2
1-2	0.9	2.1	3.8	4.4	2.6
3-5	0.0	3.1	0.0	0.0	0.9
6-9	0.0	1.0	0.0	0.0	0.3
10+	0.0	1.0	1.3	2.9	1.1
N of Valid	108	97	79	68	352
N of Miss	8	2	3	0	13

Table 155: On how many occasions have you sniffed glue, breathed the contents of an aerosol spray can, or inhaled other gases or sprays, in order to get high during the past 30 days?

Response	6	8	10	12	Total
0	99.1	94.8	98.7	95.6	97.1
1-2	0.0	4.1	0.0	2.9	1.7
3-5	0.9	1.0	1.3	0.0	0.9
6-9	0.0	0.0	0.0	0.0	
10+	0.0	0.0	0.0	1.5	
N of Valid	107	97	78	68	
N of Miss	9	2	4	0	

Table 156:	On how many	occasions have vo	u used Pegaramide	(peg, Peggy, etc.) in your lifetime?
	• · · · • · · · · · · · · · · · · · · ·			(10,00),	, ,

Response	6	8	10	12	Total
0	100.0	100.0	100.0	100.0	100.0
1-2	0.0	0.0	0.0	0.0	
3-5	0.0	0.0	0.0	0.0	
6-9	0.0	0.0	0.0	0.0	
10+	0.0	0.0	0.0	0.0	
N of Valid	109	97	79	68	
N of Miss	7	2	3	0	

Table 157: On how many occasions have you used Pegaramide (peg, Peggy, etc.) during the past 30 days?

Response	6	8	10	12	Total
0	100.0	100.0	100.0	100.0	100.0
1-2	0.0	0.0	0.0	0.0	0.0
3-5	0.0	0.0	0.0	0.0	0
6-9	0.0	0.0	0.0	0.0	
10+	0.0	0.0	0.0	0.0	
N of Valid	108	96	79	68	Γ
N of Miss	8	3	3	0	

Table 158: On how many occasions have you used synthetic marijuana (K2, spice) in your lifetime?

Response	6	8	10	12	Total
0	100.0	94.8	98.7	98.5	98.0
1-2	0.0	4.1	1.3	1.5	1.7
3-5	0.0	0.0	0.0	0.0	0
6-9	0.0	0.0	0.0	0.0	
10+	0.0	1.0	0.0	0.0	
N of Valid	109	97	79	68	
N of Miss	7	2	3	0	

Table 159: On how many occasions have you used synthetic marijuana (K2, spice) during the past 30 days?

Response	6	8	10	12	Total
0	100.0	97.9	100.0	100.0	99.4
1-2	0.0	1.0	0.0	0.0	0
3-5	0.0	0.0	0.0	0.0	
6-9	0.0	0.0	0.0	0.0	
10+	0.0	1.0	0.0	0.0	
N of Valid	109	97	79	68	
N of Miss	7	2	3	0	

Table 160: On how many occasions have you used methamphetamines (meth, speed, crank, crystal meth) in your lifetime?

Response	6	8	10	12	Total
0	100.0	100.0	100.0	98.5	99.7
1-2	0.0	0.0	0.0	0.0	
3-5	0.0	0.0	0.0	0.0	
6-9	0.0	0.0	0.0	1.5	
10+	0.0	0.0	0.0	0.0	
N of Valid	109	97	79	68	
N of Miss	7	2	3	0	

Table 161: On how many occasions have you used methamphetamines (meth, speed, crank, crystal meth) in the past 30 days?

Response	6	8	10	12	Total
0	100.0	100.0	100.0	100.0	100.
1-2	0.0	0.0	0.0	0.0	
3-5	0.0	0.0	0.0	0.0	
6-9	0.0	0.0	0.0	0.0	
10+	0.0	0.0	0.0	0.0	
N of Valid	109	96	79	68	
N of Miss	7	3	3	0	

Total 6 8 12 Response 10 0 98.2 96.9 100.0 100.0 98.6 1-2 0.0 1.8 1.0 0.0 0.8 3-5 0.3 0.0 1.0 0.0 0.0 6-9 0.0 1.0 0.0 0.0 0.3 10 +0.0 0.0 0.0 0.0 0.0 N of Valid 109 97 79 353 68

Table 162: On how many occasions have you used other chemical products (bath salts, plant food, etc.) in your lifetime?

Table 163: On how many occasions have you used other chemical products (bath salts, plant food, etc.) during the past 30 days?

0

7

N of Miss

2

3

12

Response	6	8	10	12	Total
0	99.1	99.0	100.0	100.0	99.4
1-2	0.9	0.0	0.0	0.0	0.
3-5	0.0	1.0	0.0	0.0	
6-9	0.0	0.0	0.0	0.0	
10+	0.0	0.0	0.0	0.0	
N of Valid	109	97	79	68	
N of Miss	7	2	3	0	

Table 164: On how many occasions have you used heroin or other opiates in your lifetime?

Response	6	8	10	12	Total
0	100.0	100.0	100.0	98.5	99.7
1-2	0.0	0.0	0.0	0.0	0
3-5	0.0	0.0	0.0	0.0	
6-9	0.0	0.0	0.0	0.0	
10+	0.0	0.0	0.0	1.5	
N of Valid	108	96	79	68	
N of Miss	8	3	3	0	

Table 165: On how man		the second se	a set a second sec	+L + 20 - L 2
Table 105: Un now man	v occasions nave vou	used heroin or other	oblates during	the past 30 days?

Response	6	8	10	12	Total
0	100.0	100.0	100.0	100.0	100.0
1-2	0.0	0.0	0.0	0.0	
3-5	0.0	0.0	0.0	0.0	
6-9	0.0	0.0	0.0	0.0	
10+	0.0	0.0	0.0	0.0	
N of Valid	108	97	78	67	
N of Miss	8	2	4	1	

Table 166: On how many occasions have you used MDMA ('X', 'E', or ecstasy) in your lifetime?

Response	6	8	10	12	Total
0	100.0	99.0	100.0	98.5	99.4
1-2	0.0	0.0	0.0	1.5	0
3-5	0.0	1.0	0.0	0.0	
6-9	0.0	0.0	0.0	0.0	
10+	0.0	0.0	0.0	0.0	
N of Valid	108	97	79	68	
N of Miss	8	2	3	0	

Table 167: On how many occasions have you used MDMA ('X', 'E', or ecstasy) during the past 30 days?

Response	6	8	10	12	Total
0	100.0	99.0	100.0	98.5	99.4
1-2	0.0	0.0	0.0	1.5	0.
3-5	0.0	1.0	0.0	0.0	
6-9	0.0	0.0	0.0	0.0	
10+	0.0	0.0	0.0	0.0	
N of Valid	108	97	79	67	
N of Miss	8	2	3	1	

Table 168: On how many occasions have you taken prescription drugs (such as Valium, Xanax, Ritalin, Adderall, OxyContin, Tramadol, or sleeping pills) not prescribed to you in your lifetime?

Response	6	8	10	12	Total
0	99.1	86.6	91.1	83.8	90.9
1-2	0.9	5.2	6.3	5.9	4.2
3-5	0.0	5.2	1.3	4.4	2.5
6-9	0.0	1.0	0.0	0.0	0.3
10+	0.0	2.1	1.3	5.9	2.
N of Valid	109	97	79	68	35
N of Miss	7	2	3	0	1:

Table 169: On how many occasions have you taken prescription drugs (such as Valium, Xanax, Ritalin, Adderall, OxyContin, Tramadol, or sleeping pills) not prescribed to you during the past 30 days?

Response	6	8	10	12	Total
0	100.0	92.8	98.7	91.2	96.0
1-2	0.0	2.1	0.0	4.4	1.4
3-5	0.0	2.1	1.3	2.9	1
6-9	0.0	1.0	0.0	0.0	
10+	0.0	2.1	0.0	1.5	
N of Valid	109	97	79	68	
N of Miss	7	2	3	0	

Table 170: On how many occasions have you taken non-prescription medicines such as diet pills (for example, Dietac, Dexatrim or Prolamine), stay-awake pills (for example No-Doz, Vivarin, or Wake), or cough or cold medicines (robos, DXM, etc.) to get high in your lifetime?

Response	6	8	10	12	Total
0	100.0	95.9	97.4	95.6	97.4
1-2	0.0	3.1	1.3	2.9	1.7
3-5	0.0	1.0	0.0	1.5	0.6
6-9	0.0	0.0	0.0	0.0	0.
10+	0.0	0.0	1.3	0.0	0
N of Valid	109	97	78	68	3
N of Miss	7	2	4	0	1

Table 171: On how many occasions have you taken non-prescription medicines such as diet pills (for example, Dietac, Dexatrim or Prolamine), stay-awake pills (for example No-Doz, Vivarin, or Wake), or cough or cold medicines (robos, DXM, etc.) to get high during the past 30 days?

Response	6	8	10	12	Total
0	100.0	97.9	98.7	97.1	98.6
1-2	0.0	1.0	0.0	1.5	0.6
3-5	0.0	1.0	1.3	0.0	0.6
6-9	0.0	0.0	0.0	0.0	0.0
10+	0.0	0.0	0.0	1.5	0.3
N of Valid	109	97	79	68	35
N of Miss	7	2	3	0	12

Table 172: On how many occasions have you been drunk or very high from drinking alcoholic beverages during the past 30 days?

Response	6	8	10	12	Total
0	100.0	92.8	93.6	79.4	92.6
1-2	0.0	4.1	2.6	7.4	3.1
3-5	0.0	2.1	2.6	4.4	2.0
6-9	0.0	1.0	1.3	2.9	1.1
10+	0.0	0.0	0.0	5.9	1.
N of Valid	108	97	78	68	3
N of Miss	8	2	4	0	14

Table 173: On how many occasions have you drunk flavored alcoholic beverages, sometimes called 'alcopops' (like Mike's Hard Lemonade, Smirnoff Ice, Bacardi Breezers, etc.) in your lifetime?

Response	6	8	10	12	Total
0	99.1	80.4	75.9	67.6	82.6
1-2	0.0	9.3	8.9	10.3	6.0
3-5	0.9	5.2	7.6	4.4	4
6-9	0.0	2.1	3.8	2.9	
10+	0.0	3.1	3.8	14.7	
N of Valid	107	97	79	68	
N of Miss	9	2	3	0	

Table 174: On how many occasions have you drunk flavored alcoholic beverages, sometimes called 'alcopops' (like Mike's Hard Lemonade, Smirnoff Ice, Bacardi Breezers, etc.) during the past 30 days?

Response	6	8	10	12	Total
0	100.0	89.7	91.1	77.9	90.9
1-2	0.0	6.2	6.3	7.4	4.6
3-5	0.0	1.0	1.3	5.9	1.7
6-9	0.0	3.1	1.3	1.5	1.4
10+	0.0	0.0	0.0	7.4	1.4
N of Valid	106	97	79	68	350
N of Miss	10	2	3	0	15

Table 175: If you smoked cigarettes (not just a puff or drag) in the past year, how did you usually get them?

Response	6	8	10	12	Total
I did not smoke cigarettes in the past year	97.1	86.6	88.8	76.1	88.2
I bought them myself with a fake ID	0.0	0.0	0.0	0.0	0.0
I bought them myself without a fake ID	0.0	0.0	0.0	1.5	0.3
I got them from someone I know age 18	0.0	3.1	6.2	13.4	4.9
or older					
I got them from someone I know under	0.0	3.1	1.2	0.0	1.1
age 18					
I got them from my brother or sister	0.0	0.0	0.0	0.0	0.0
I got them from home with my parents'	0.0	0.0	0.0	1.5	0.3
permission					
I got them from home without my par-	0.0	5.2	0.0	0.0	1.4
ents' permission					
I got them from another relative	0.0	0.0	0.0	1.5	0.3
A stranger bought them for me	0.0	0.0	1.2	3.0	0.9
I took them from a store or shop	0.0	0.0	0.0	0.0	0.0
Other	2.9	2.1	2.5	3.0	2.6
N of Valid	104	97	80	67	348
N of Miss	12	2	2	1	17

Table 176: If you used e-cigarettes, e-cigars, or e-hookahs (not just a puff or drag) in the past year, how did you usually get them? - I did not use e-cigarettes, e-cigars, or e-hookahs in the past year

Response	6	8	10	12	Total	
No	1.0	21.1	29.1	33.8	19.4	
Yes	99.0	78.9	70.9	66.2	80.6	
N of Valid	104	95	79	68	346	
N of Miss	0	0	0	0	0	

Table 177: If you used e-cigarettes, e-cigars, or e-hookahs (not just a puff or drag) in the past year, how did you usually get them? - I bought them in a store such as a convenience store, supermarket, discount store, or gas station

Response	6	8	10	12	Total
No	100.0	100.0	97.5	95.6	98.6
Yes	0.0	0.0	2.5	4.4	1.4
N of Valid	104	95	79	68	340
N of Miss	0	0	0	0	C

Table 178: If you used e-cigarettes, e-cigars, or e-hookahs (not just a puff or drag) in the past year, how did you usually get them? - I got them on the Internet

Response	6	8	10	12	Total
No	100.0	98.9	100.0	95.6	98.8
Yes	0.0	1.1	0.0	4.4	1.2
N of Valid	104	95	79	68	346
N of Miss	0	0	0	0	0

Table 179: If you used e-cigarettes, e-cigars, or e-hookahs (not just a puff or drag) in the past year, how did you usually get them? - I got them at a store that sells electronic cigarettes, such as a "vape shop"

Response	6	8	10	12	Total
No	100.0	100.0	97.5	97.1	98.8
Yes	0.0	0.0	2.5	2.9	1.2
N of Valid	104	95	79	68	346
N of Miss	0	0	0	0	0

Table 180: If you used e-cigarettes, e-cigars, or e-hookahs (not just a puff or drag) in the past year, how did you usually get them? - I got them from a family member

Response	6	8	10	12	Total
No	100.0	91.6	97.5	88.2	94.8
Yes	0.0	8.4	2.5	11.8	5.2
N of Valid	104	95	79	68	346
N of Miss	0	0	0	0	0

Table 181: If you used e-cigarettes, e-cigars, or e-hookahs (not just a puff or drag) in the past year, how did you usually get them? - I got them from a friend

Response	6	8	10	12	Total
No	99.0	82.1	78.5	79.4	85.8
Yes	1.0	17.9	21.5	20.6	14.2
N of Valid	104	95	79	68	346
N of Miss	0	0	0	0	0

Table 182: If you used e-cigarettes, e-cigars, or e-hookahs (not just a puff or drag) in the past year, how did you usually get them? - A stranger got them for me

Response	6	8	10	12	Total
No	100.0	98.9	98.7	97.1	98.8
Yes	0.0	1.1	1.3	2.9	1.2
N of Valid	104	95	79	68	3
N of Miss	0	0	0	0	

Table 183: If you used e-cigarettes, e-cigars, or e-hookahs (not just a puff or drag) in the past year, how did you usually get them? - I took them from a store or shop

Response	6	8	10	12	Total
No	100.0	98.9	100.0	98.5	99.4
Yes	0.0	1.1	0.0	1.5	0.6
N of Valid	104	95	79	68	346
N of Miss	0	0	0	0	0

Table 184: If you used e-cigarettes, e-cigars, or e-hookahs (not just a puff or drag) in the past year, how did you usually get them? - I got them some other way

Response	6	8	10	12	Total
No	100.0	95.8	96.2	92.6	96.5
Yes	0.0	4.2	3.8	7.4	3.5
N of Valid	104	95	79	68	346
N of Miss	0	0	0	0	0

Table 185: If you used marijuana (grass, pot) (not just a puff or drag) in the past year, how did you usually get it? - I did not use marijuana (grass, pot) in the past year

Response	6	8	10	12	Total
No	2.0	16.1	23.8	31.3	16.7
Yes	98.0	83.9	76.2	68.7	83.3
N of Valid	102	93	80	67	342
N of Miss	0	0	0	0	0

Table 186: If you used marijuana (grass, pot) (not just a puff or drag) in the past year, how did you usually get it? - I bought it myself

Response	6	8	10	12	Total
No	100.0	96.8	97.5	83.6	95.3
Yes	0.0	3.2	2.5	16.4	4.7
N of Valid	102	93	80	67	342
N of Miss	0	0	0	0	0

Table 187: If you used marijuana (grass, pot) (not just a puff or drag) in the past year, how did you usually get it? - I got it from someone at school

Response	6	8	10	12	Total
No	100.0	92.5	93.8	88.1	94.2
Yes	0.0	7.5	6.2	11.9	5.8
N of Valid	102	93	80	67	342
N of Miss	0	0	0	0	0

Table 188: If you used marijuana (grass, pot) (not just a puff or drag) in the past year, how did you usually get it? - I got it from someone with a medical marijuana card

Response	6	8	10	12	Total
No 100.	.0	98.9	98.8	97.0	98.8
Yes 0.	.0	1.1	1.2	3.0	1.2
N of Valid 10)2	93	80	67	342
N of Miss	0	0	0	0	0

Table 189: If you used marijuana (grass, pot) (not just a puff or drag) in the past year, how did you usually get it? - I got it from my brother or sister

Response	6	8	10	12	Total
No	100.0	98.9	96.2	98.5	98.5
Yes	0.0	1.1	3.8	1.5	1.5
N of Valid	102	93	80	67	342
N of Miss	0	0	0	0	0

Table 190: If you used marijuana (grass, pot) (not just a puff or drag) in the past year, how did you usually get it? - I got it from another relative

Response	6	8	10	12	Total
No	100.0	96.8	98.8	95.5	98.0
Yes	0.0	3.2	1.2	4.5	2.0
N of Valid	102	93	80	67	342
N of Miss	0	0	0	0	0

Table 191: If you used marijuana (grass, pot) (not just a puff or drag) in the past year, how did you usually get it? - Other

Response	6	8	10	12	Total
No	96.1	93.5	85.0	88.1	91.2
Yes	3.9	6.5	15.0	11.9	8.8
N of Valid	102	93	80	67	342
N of Miss	0	0	0	0	(

Table 100. If your dwards alook al	() :	
Table 192: If you drank alcohol (not just a sip or taste) in the past year, no	w did you usually get it?

Response	6	8	10	12	Total
I did not drink alcohol in the past year	97.1	75.5	66.2	57.6	76.5
I bought it myself with a fake ID	0.0	0.0	1.2	0.0	0.3
I bought it myself without a fake ID	0.0	0.0	0.0	0.0	0.0
I got it from someone I know age 21 or	0.0	5.3	10.0	12.1	6.1
older					
I got it from someone I know under age	1.0	2.1	3.8	7.6	3.2
21					
I got it from my brother or sister	0.0	2.1	2.5	1.5	1.5
I got it from home with my parents' per-	0.0	3.2	5.0	10.6	4.1
mission					
I got it from home without my parents'	0.0	4.3	1.2	0.0	1.5
permission					
I got it from another relative	0.0	3.2	1.2	0.0	1.2
A stranger bought it for me	0.0	0.0	1.2	3.0	0.9
I took it from a store or shop	0.0	1.1	0.0	0.0	0.3
Other	1.9	3.2	7.5	7.6	4.7
N of Valid	104	94	80	66	344
N of Miss	12	5	2	2	21

Table 193: If you used prescription drugs or over the counter drugs without a doctor telling you to use it or for the purpose of getting high, where did you get these drugs? - Did not use

Response	6	8	10	12	Total	
No	0.0	3.1	3.8	13.2	4.3	
Yes	100.0	96.9	96.2	86.8	95.7	
N of Valid	104	97	79	68	348	
N of Miss	0	0	0	0	0	

Table 194: If you used prescription drugs or over the counter drugs without a doctor telling you to use it or for the purpose of getting high, where did you get these drugs? - Bought or took from store or shop

Response	6	8	10	12	Total	
No	99.0	100.0	100.0	95.6	98.9	
Yes	1.0	0.0	0.0	4.4	1.1	
N of Valid	104	97	79	68	348	
N of Miss	0	0	0	0	0	

Table 195: If you used prescription drugs or over the counter drugs without a doctor telling you to use it or for the purpose of getting high, where did you get these drugs? - Got from parents with permission

Response	6	8	10	12	Total
No	100.0	100.0	98.7	97.1	99.1
Yes	0.0	0.0	1.3	2.9	0.9
N of Valid	104	97	79	68	348
N of Miss	0	0	0	0	0

Table 196: If you used prescription drugs or over the counter drugs without a doctor telling you to use it or for the purpose of getting high, where did you get these drugs? - Got from home without permission

Response	6	8	10	12	Total
No	100.0	97.9	98.7	95.6	98.3
Yes	0.0	2.1	1.3	4.4	1.7
N of Valid	104	97	79	68	348
N of Miss	0	0	0	0	0

Table 197: If you used prescription drugs or over the counter drugs without a doctor telling you to use it or for the purpose of getting high, where did you get these drugs? - Got from relative with permission

Response	6	8	10	12	Total
No	100.0	100.0	98.7	95.6	98.9
Yes	0.0	0.0	1.3	4.4	1.1
N of Valid	104	97	79	68	3
N of Miss	0	0	0	0	

Table 198: If you used prescription drugs or over the counter drugs without a doctor telling you to use it or for the purpose of getting high, where did you get these drugs? - Got from relative without permission

Response	6	8	10	12	Total
No	100.0	100.0	100.0	98.5	99.7
Yes	0.0	0.0	0.0	1.5	0.3
N of Valid	104	97	79	68	348
N of Miss	0	0	0	0	0

Table 199: If you used prescription drugs or over the counter drugs without a doctor telling you to use it or for the purpose of getting high, where did you get these drugs? - Got from friend's home with permission

Response	6	8	10	12	Total
No	100.0	100.0	100.0	97.1	99.4
Yes	0.0	0.0	0.0	2.9	0.6
N of Valid	104	97	79	68	348
N of Miss	0	0	0	0	0

Table 200: If you used prescription drugs or over the counter drugs without a doctor telling you to use it or for the purpose of getting high, where did you get these drugs? - Got from friend's home without permission

Response	6	8	10	12	Total
No	100.0	99.0	100.0	98.5	99.4
Yes	0.0	1.0	0.0	1.5	0.6
N of Valid	104	97	79	68	348
N of Miss	0	0	0	0	0

Table 201: If you used prescription drugs or over the counter drugs without a doctor telling you to use it or for the purpose of getting high, where did you get these drugs? - Got from friend at school

Response	6	8	10	12	Total
No	100.0	100.0	98.7	97.1	99.1
Yes	0.0	0.0	1.3	2.9	0.9
N of Valid	104	97	79	68	348
N of Miss	0	0	0	0	0

Table 202: If you used prescription drugs or over the counter drugs without a doctor telling you to use it or for the purpose of getting high, where did you get these drugs? - Got from friend at party

Response	6	8	10	12	Total
No	100.0	99.0	98.7	92.6	98.0
Yes	0.0	1.0	1.3	7.4	2.0
N of Valid	104	97	79	68	348
N of Miss	0	0	0	0	C

Table 203: If you used prescription drugs or over the counter drugs without a doctor telling you to use it or for the purpose of getting high, where did you get these drugs? - Got from friend, elsewhere

Response	6	8	10	12	Total
No	100.0	100.0	98.7	95.6	98.9
Yes	0.0	0.0	1.3	4.4	1.
N of Valid	104	97	79	68	
N of Miss	0	0	0	0	

Table 204: If you used prescription drugs or over the counter drugs without a doctor telling you to use it or for the purpose of getting high, where did you get these drugs? - Got from internet sale

Response	6	8	10	12	Total
No	100.0	99.0	100.0	97.1	99.1
Yes	0.0	1.0	0.0	2.9	0.9
N of Valid	104	97	79	68	348
N of Miss	0	0	0	0	0

Table 205: During the last month, about how many marijuana cigarettes, or the equivalent, did you smoke a day, on the average?

Response	6	8	10	12	Total
None	100.0	90.6	92.5	80.3	92.0
Less than 1 a day	0.0	6.2	6.2	4.5	4.0
1 a day	0.0	2.1	0.0	1.5	0.9
2-3 a day	0.0	0.0	1.2	9.1	2.0
4-6 a day	0.0	0.0	0.0	0.0	0.0
7-10 a day	0.0	1.0	0.0	1.5	0.6
11 or more a day	0.0	0.0	0.0	3.0	0.6
N of Valid	107	96	80	66	349
N of Miss	9	3	2	2	16

Table 206: How wrong do your friends feel it would be for YOU to: have one or two drinks of an alcoholic beverage nearly every day?

Response	6	8	10	12	Total	
Very wrong	81.7	44.9	41.2	32.4	53.0	
Wrong	13.8	29.6	27.5	20.6	22.5	
A little bit wrong	3.7	17.3	17.5	25.0	14.6	
Not at all wrong	0.9	8.2	13.8	22.1	9.9	
N of Valid	109	98	80	68	355	
N of Miss	7	1	2	0	10	

Table 207: How wrong do your friends feel it would be for YOU to: smoke tobacco?

Response	6	8	10	12	Total
Very wrong 8	86.2	54.1	56.2	29.4	59.7
Wrong	11.0	30.6	15.0	32.4	21.4
A little bit wrong	1.8	9.2	17.5	11.8	9.3
Not at all wrong	0.9	6.1	11.2	26.5	9.6
N of Valid	109	98	80	68	355
N of Miss	7	1	2	0	10

Table 208: How wrong do your friends feel it would be for YOU to: smoke marijuana?

Response	6	8	10	12	Total	
Very wrong	89.0	48.0	46.2	23.5	55.5	
Wrong	6.4	23.5	11.2	17.6	14.4	
A little bit wrong	2.8	16.3	21.2	14.7	13.0	
Not at all wrong	1.8	12.2	21.2	44.1	17.2	
N of Valid	109	98	80	68	355	
N of Miss	7	1	2	0	10	

Table 209: How wrong do your friends feel it would be for YOU to: use prescription drugs not prescribed to you?

Response	6	8	10	12	Total
Very wrong	86.2	66.3	67.5	63.2	72.1
Wrong	10.1	20.4	20.0	16.2	16.3
A little bit wrong	3.7	7.1	8.8	10.3	7.0
Not at all wrong	0.0	6.1	3.8	10.3	4.5
N of Valid	109	98	80	68	355
N of Miss	7	1	2	0	10

Table 210: How wrong would most adults (over 21) in your neighborhood think it is for kids your age: to use marijuana?

Response 6	8	10	12	Total
Very wrong 91.7	68.0	65.0	51.5	71.4
Wrong 4.6	17.5	20.0	22.1	15.0
A little bit wrong 1.9	7.2	10.0	8.8	6.5
Not at all wrong 1.9	7.2	5.0	17.6	7.1
N of Valid 108	97	80	68	353
N of Miss 8	2	2	0	12

Table 211: How wrong would most adults (over 21) in your neighborhood think it is for kids your age: to drink alcohol?

Response	6	8	10	12	Total			
Very wrong	83.3	63.2	56.2	50.0	65.2		1	
Wrong	12.0	21.1	21.2	14.7	17.1			
A little bit wrong	1.9	6.3	16.2	20.6	10.0			
Not at all wrong	2.8	9.5	6.2	14.7	7.7			
N of Valid	108	95	80	68	351			
N of Miss	8	4	2	0	14			

Table 212: How wrong would most adults (over 21) in your neighborhood think it is for kids your age: to smoke cigarettes?

Response	5	8	10	12	Total
Very wrong 82.	1 69	8	67.5	52.9	69.9
Wrong 13.) 16	7	21.2	17.6	16.8
A little bit wrong 1.	7	3	7.5	17.6	7.7
Not at all wrong 2.	3 6	2	3.8	11.8	5.7
N of Valid 10	3 9	6	80	68	352
N of Miss	3	3	2	0	13

Table 213: How much do each of the following statements describe your neighborhood? crime and/or drug selling

Response	6	8	10	12	Total			
NO!	84.3	62.9	68.8	52.9	68.8			
no	8.3	20.6	15.0	23.5	16.1			
yes	6.5	9.3	10.0	10.3	8.8			
YES!	0.9	7.2	6.2	13.2	6.2			
N of Valid	108	97	80	68	353			
N of Miss	8	2	2	0	12			

Table 214: How much do each of the following statements describe your neighborhood? fights

Response	6	8	10	12	Total		
NO!	73.4	61.9	71.2	55.9	66.4		
no	14.7	23.7	18.8	30.9	21.2		
yes	10.1	7.2	5.0	7.4	7.6		
YES!	1.8	7.2	5.0	5.9	4.8		
N of Valid	109	97	80	68	354		
N of Miss	7	2	2	0	11		

Table 215: How much do each of the following statements describe your neighborhood? lots of empty or abandoned buildings

Response	6	8	10	12	Total
NO!	74.3	62.9	62.5	57.4	65.3
no	14.7	26.8	22.5	19.1	20.6
yes	11.0	6.2	11.2	19.1	11.3
YES!	0.0	4.1	3.8	4.4	2.8
N of Valid	109	97	80	68	354
N of Miss	7	2	2	0	11

Table 216: How much do each of the following statements describe your neighborhood? lots of graffiti

Response	6	8	10	12	Total
NO! 83	3.3	73.2	73.4	66.2	75.1
no 14	4.8	24.7	26.6	26.2	22.3
yes	1.9	1.0	0.0	6.2	2.0
YES! (0.0	1.0	0.0	1.5	0.6
N of Valid 1	108	97	79	65	349
N of Miss	8	2	3	3	16

Table 217: I feel safe in my neighborhood.

Response	6	8	10	12	Total
NO!	4.6	5.2	2.5	1.5	3.7
no	4.6	3.1	10.1	5.9	5.7
yes	40.7	47.9	50.6	42.6	45.3
YES!	50.0	43.8	36.7	50.0	45.3
N of Valid	108	96	79	68	351
N of Miss	8	3	3	0	14

Table 218: If a kid smoked marijuana in your neighborhood would he or she be caught by the police?

Response	6	8	10	12	Total	
NO!	20.6	22.7	30.4	33.8	25.9	
no	24.3	37.1	44.3	42.6	35.9	
yes	26.2	26.8	22.8	14.7	23.4	
YES!	29.0	13.4	2.5	8.8	14.8	
N of Valid	107	97	79	68	351	
N of Miss	9	2	3	0	14	

Table 219: If a kid drank some beer, wine or hard liquor (for example, vodka, whiskey, or gin) in your neighborhood would he or she be caught by the police?

Response	6	8	10	12	Total		
NO!	21.7	27.1	36.7	39.7	30.1		
no	26.4	40.6	39.2	41.2	36.1		
yes	26.4	20.8	21.5	10.3	20.6		
YES!	25.5	11.5	2.5	8.8	13.2		
N of Valid	106	96	79	68	349		
N of Miss	10	3	3	0	16		

Table 220: If a kid carried a handgun in your neighborhood would he or she be caught by the police?

Response	6	8	10	12	Total	
NO!	24.3	16.7	22.8	33.8	23.7	
no	15.9	27.1	35.4	22.1	24.6	
yes	28.0	27.1	31.6	27.9	28.6	
YES!	31.8	29.2	10.1	16.2	23.1	
N of Valid	107	96	79	68	350	
N of Miss	9	3	3	0	15	

Table 221: If you wanted to get some cigarettes, how easy would it be for you to get some?

Response	6	8	10	12	Total	
Very hard	84.8	42.7	34.2	19.1	48.9	
Sort of hard	3.8	21.9	22.8	17.6	15.8	
Sort of easy	5.7	13.5	22.8	16.2	13.8	
Very easy	5.7	21.9	20.3	47.1	21.6	
N of Valid	105	96	79	68	348	
N of Miss	11	3	3	0	17	

Table 222: If you wanted to get some beer, wine or hard liquor (for example, vodka, whiskey, or gin), how easy would it be for you to get some?

Response	6	8	10	12	Total	
Very hard	84.8	38.5	30.4	20.9	47.3	
Sort of hard	7.6	17.7	19.0	14.9	14.4	
Sort of easy	2.9	21.9	22.8	23.9	16.7	
Very easy	4.8	21.9	27.8	40.3	21.6	
N of Valid	105	96	79	67	347	
N of Miss	11	3	3	1	18	

Table 223: If you wanted to get a drug like cocaine, LSD, or amphetamines, how easy would it be for you to get some?

Response	6	8	10	12	Total
Very hard	93.3	79.2	67.1	52.9	75.5
Sort of hard	3.8	12.5	20.3	14.7	12.1
Sort of easy	1.9	4.2	11.4	10.3	6.3
Very easy	1.0	4.2	1.3	22.1	6.1
N of Valid	104	96	79	68	347
N of Miss	12	3	3	0	18

Table 224: If you wanted to get a handgun, how easy would it be for you to get one?

Response	6	8	10	12	Total	
Very hard	82.9	56.2	50.6	39.7	59.8	
Sort of hard	5.7	14.6	17.7	19.1	13.5	
Sort of easy	4.8	17.7	8.9	17.6	11.8	
Very easy	6.7	11.5	22.8	23.5	14.9	
N of Valid	105	96	79	68	348	
N of Miss	11	3	3	0	17	

Table 225: If you wanted to get some marijuana, how easy would it be for you to get some?

Response	6	8	10	12	Total	
Very hard	92.4	53.1	43.0	26.5	57.5	
Sort of hard	3.8	16.7	17.7	7.4	11.2	
Sort of easy	2.9	12.5	12.7	16.2	10.3	
Very easy	1.0	17.7	26.6	50.0	21.0	
N of Valid	105	96	79	68	348	
N of Miss	11	3	3	0	17	

Table 226: If you wanted to get prescription drugs for the purpose of getting high, how easy would it be for you to get some?

Response	6	8	10	12	Total	
Very hard	90.5	63.5	55.7	41.8	65.7	
Sort of hard	4.8	9.4	17.7	19.4	11.8	
Sort of easy	1.9	13.5	13.9	13.4	10.1	
Very easy	2.9	13.5	12.7	25.4	12.4	
N of Valid	105	96	79	67	347	
N of Miss	11	3	3	1	18	

Table 227: If you wanted to get synthetic marijuana such as K2 or chemical products such as bath salts to get high, how easy would it be for you to get some?

Response	6	8	10	12	Total
Very hard	92.4	78.1	70.9	54.4	76.1
Sort of hard	3.8	12.5	13.9	19.1	11.5
Sort of easy	1.0	4.2	8.9	5.9	4.6
Very easy	2.9	5.2	6.3	20.6	7.8
N of Valid	105	96	79	68	348
N of Miss	11	3	3	0	17

Table 228: If you wanted to get steroids to use or to enhance athletic performance, how easy would it be for you to get some?

Response	6	8	10	12	Total
Very hard	92.4	77.1	73.4	55.9	76.7
Sort of hard	4.8	9.4	19.0	22.1	12.6
Sort of easy	1.0	7.3	7.6	5.9	5.2
Very easy	1.9	6.2	0.0	16.2	5.5
N of Valid	105	96	79	68	348
N of Miss	11	3	3	0	17

Table 229: If you wanted to get e-cigarettes, e-cigars, or e-hookahs, how easy would it be for you to get some?

Response	6	8	10	12	Total
Very hard 88	8.6	45.8	35.4	32.4	53.7
Sort of hard	3.8	12.5	7.6	5.9	7.5
Sort of easy	4.8	13.5	17.7	13.2	11.8
Very easy	2.9	28.1	39.2	48.5	27.0
N of Valid 1	105	96	79	68	348
N of Miss	11	3	3	0	17

Table 230: During the past 12 months, have you participated in any alcohol prevention programs or seen any alcohol prevention messages in your school or community? Yes, a school-based program focused on preventing underage drinking and/or drinking and driving.

Response	6	8	10	12	Total
No	61.5	71.9	89.6	86.6	75.6
Yes	38.5	28.1	10.4	13.4	24.4
N of Valid	104	96	77	67	344
N of Miss	0	0	0	0	0

Table 231: During the past 12 months, have you participated in any alcohol prevention programs or seen any alcohol prevention messages in your school or community? Yes, a community-based program focused on preventing underage drinking and/or drinking and driving (for example, through your church or temple or through youth groups like Boys and Girls Club or 4-H).

Response	ô	8	10	12	Total
No 93.	3 9	92.7	96.1	95.5	94.2
Yes 6.	7	7.3	3.9	4.5	5.8
N of Valid 104	1	96	77	67	344
N of Miss)	0	0	0	0

Table 232: During the past 12 months, have you participated in any alcohol prevention programs or seen any alcohol prevention messages in your school or community? Yes, a media campaign addressing underage drinking and/or drinking and driving (for example, newspaper ads, posters, pamphlets, radio, TV).

Response	6	8	10	12	Total
No	93.3	87.5	85.7	95.5	90.4
Yes	6.7	12.5	14.3	4.5	9.6
N of Valid	104	96	77	67	344
N of Miss	0	0	0	0	0

Table 233: During the past 12 months, have you participated in any alcohol prevention programs or seen any alcohol prevention messages in your school or community? No

Response	6	8	10	12	Total
No	39.4	30.2	22.1	16.4	28.5
Yes	60.6	69.8	77.9	83.6	71.5
N of Valid	104	96	77	67	344
N of Miss	0	0	0	0	0

Table 234: How wrong do your parents feel it would be for YOU to: have one or two drinks of an alcoholic beverate nearly every day?

Response	6	8	10	12	Total
Very wrong	89.7	84.2	73.4	64.2	79.6
Wrong	6.5	11.6	15.2	17.9	12.1
A little bit wrong	1.9	2.1	7.6	9.0	4.6
Not at all wrong	1.9	2.1	3.8	9.0	3.7
N of Valid	107	95	79	67	348
N of Miss	9	4	3	1	17

Table 235: How wrong do your parents feel it would be for YOU to: smoke tobacco?

Response	6	8	10	12	Total
Very wrong	92.5	91.6	82.3	63.6	84.4
Wrong	4.7	5.3	11.4	18.2	8.9
A little bit wrong	0.9	2.1	5.1	9.1	3.7
Not at all wrong	1.9	1.1	1.3	9.1	2.9
N of Valid	107	95	79	66	347
N of Miss	9	4	3	2	18

Table 236: How wrong do your parents feel it would be for YOU to: smoke marijuana?

Response	6	8	10	12	Total
Very wrong	93.5	87.4	78.5	56.7	81.3
Wrong	2.8	5.3	6.3	23.9	8.3
A little bit wrong	1.9	6.3	10.1	6.0	5.7
Not at all wrong	1.9	1.1	5.1	13.4	4.6
N of Valid	107	95	79	67	348
N of Miss	9	4	3	1	17

Table 237: How wrong do your parents feel it would be for YOU to: use prescription drugs not prescribed to you?

Response	6	8	10	12	Total
Very wrong	92.5	92.6	88.6	84.8	90.2
Wrong	5.6	4.2	7.6	10.6	6.6
A little bit wrong	0.0	2.1	3.8	3.0	2.0
Not at all wrong	1.9	1.1	0.0	1.5	1.2
N of Valid	107	95	79	66	34
N of Miss	9	4	3	2	18

Table 238: How wrong do your parents feel it would be for YOU to: steal something?

Response 6	8	10	12	Total
Very wrong 86.0	83.2	84.8	82.1	84.2
Wrong 10.3	13.7	12.7	14.9	12.6
A little bit wrong 1.9	2.1	2.5	1.5	2.0
Not at all wrong 1.9	1.1	0.0	1.5	1.1
N of Valid 107	95	79	67	348
N of Miss 9	4	3	1	17

Table 239: How wrong do your parents feel it would be for YOU to: draw graffiti, write things, or draw pictures on buildings or other property (without the owner's permission)?

Response	6	8	10	12	Total
Very wrong	90.6	81.1	83.5	74.6	83.3
Wrong	7.5	16.8	11.4	16.4	12.7
A little bit wrong	0.0	1.1	3.8	6.0	2.3
Not at all wrong	1.9	1.1	1.3	3.0	1.
N of Valid	106	95	79	67	3
N of Miss	10	4	3	1	:

Table 240: How wrong do your parents feel it would be for YOU to: pick a fight with someone?

Response	6	8	10	12	Total
Very wrong	72.9	52.6	59.5	59.7	61.8
Wrong	16.8	26.3	25.3	20.9	22.1
A little bit wrong	7.5	18.9	13.9	13.4	13.2
Not at all wrong	2.8	2.1	1.3	6.0	2.9
N of Valid	107	95	79	67	348
N of Miss	9	4	3	1	17

Table 241: During the past 12 months, have you talked with at least one of your parents about the dangers of underage drinking and/or drinking and driving? By parents, we mean either your biological parents, adoptive parents, stepparents, or adult guardians - whether or not they live with you.

Response	6	8	10	12	Total
No	59.2	47.3	46.7	58.7	52.9
Yes	40.8	52.7	53.3	41.3	47.1
N of Valid	98	93	75	63	329
N of Miss	18	6	7	5	36

Table 242: The rules in my family are clear.

Response	6	8	10	12	Total		
NO!	7.6	6.5	2.5	9.1	6.4		
no	5.7	8.6	6.3	3.0	6.1		
yes	27.6	36.6	45.6	36.4	35.9		
YES!	59.0	48.4	45.6	51.5	51.6		
N of Valid	105	93	79	66	343		
N of Miss	11	6	3	2	22		

Table 243: People in my family have serious arguments about the same things, and often insult or yell at each other.

Response	6	8	10	12	Total
NO! 46.	.2 2	28.7	29.1	36.4	35.6
no 34.	.6 4	44.7	39.2	30.3	37.6
yes 11.	.5 2	20.2	25.3	21.2	19.0
YES! 7.	.7	6.4	6.3	12.1	7.9
N of Valid 10)4	94	79	66	343
N of Miss 1	12	5	3	2	22

Table 244: When I am not at home, one of my parents knows where I am and who I am with.

Response	6	8	10	12	Total		
NO!	9.5	6.3	3.8	13.6	8.1		
no	8.6	6.3	3.8	6.1	6.4		
yes	25.7	35.8	48.1	30.3	34.5		
YES!	56.2	51.6	44.3	50.0	51.0		
N of Valid	105	95	79	66	345		
N of Miss	11	4	3	2	20		

Table 245: My family has clear rules about alcohol and drug use.

Response	6	8	10	12	Total	
NO!	10.6	7.5	3.8	10.6	8.2	
no	7.7	12.9	7.7	9.1	9.4	
yes	17.3	28.0	32.1	36.4	27.3	
YES!	64.4	51.6	56.4	43.9	55.1	
N of Valid	104	93	78	66	341	
N of Miss	12	6	4	2	24	

Table 246: If you skipped school would you be caught by your parents?

Response	6	8	10	12	Total
NO!	8.7	7.4	5.1	15.2	8.8
no	5.8	9.6	7.7	9.1	7.9
yes	21.4	29.8	33.3	34.8	29.0
YES!	64.1	53.2	53.8	40.9	54.3
N of Valid	103	94	78	66	341
N of Miss	13	5	4	2	24

Table 247: My parents ask if I've gotten my homework done.

Response	6	8	10	12	Total
NO! 10).5	12.6	10.1	16.7	12.2
no 6	i.7	18.9	22.8	16.7	15.7
yes 28	6.6	35.8	34.2	45.5	35.1
YES! 54	.3	32.6	32.9	21.2	37.1
N of Valid 10	05	95	79	66	345
N of Miss	11	4	3	2	20

Response	6	8	10	12	Total	-
NO!	8.6	7.4	3.8	16.7	8.7	
no	6.7	13.8	10.3	9.1	9.9	
yes	25.7	33.0	35.9	36.4	32.1	
YES!	59.0	45.7	50.0	37.9	49.3	
N of Valid	105	94	78	66	343	
N of Miss	11	5	4	2	22	

Table 248: Would your parents know if you did not come home on time?

Table 249: Do you know how to properly dispose of leftover prescription drugs?

Response	6	8	10	12	Total	
No	81.2	62.6	66.2	55.7	67.9	
Yes	18.8	37.4	33.8	44.3	32.1	
N of Valid	101	91	77	61	330	
N of Miss	15	8	5	7	35	

Table 250: Have any of your brothers or sisters ever: drunk beer, wine or hard liquor (for example, vodka, whiskey or gin)?

Response	6	8	10	12	Total	
No	85.7	60.6	46.8	43.9	61.9	
Yes	12.4	30.9	48.1	51.5	33.1	
I don't have any brothers or sisters	1.9	8.5	5.1	4.5	4.9	
N of Valid	105	94	79	66	344	
N of Miss	11	5	3	2	21	

Table 251: Have any of your brothers or sisters ever: smoked marijuana?

Response	6	8	10	12	Total	
No	95.3	72.3	59.0	54.5	73.0	
Yes	2.8	19.1	35.9	40.9	22.1	
I don't have any brothers or sisters	1.9	8.5	5.1	4.5	4.9	
N of Valid	106	94	78	66	344	
N of Miss	10	5	4	2	21	

Table 252: Have any of your brothers or sisters ever: smoked cigarettes?

Response	6	8	10	12	Total
No	85.8	67.0	54.4	56.1	67.8
Yes	12.3	24.5	40.5	39.4	27.2
I don't have any brothers or sisters	1.9	8.5	5.1	4.5	4.9
N of Valid	106	94	79	66	345
N of Miss	10	5	3	2	20

Table 253: Have any of your brothers or sisters ever: taken a handgun to school?

Response	6	8	10	12	Total
No	96.2	90.4	93.4	90.9	93.0
Yes	1.9	1.1	1.3	4.5	2.0
I don't have any brothers or sisters	1.9	8.5	5.3	4.5	5.0
N of Valid	106	94	76	66	342
N of Miss	10	5	6	2	23

Table 254: Have any of your brothers or sisters ever: been suspended or expelled from school?

Response	6	8	10	12	Total	
No	87.7	77.4	66.7	72.7	77.3	
Yes	10.4	14.0	28.2	22.7	17.8	
I don't have any brothers or sisters	1.9	8.6	5.1	4.5	5.0	
N of Valid	106	93	78	66	343	
N of Miss	10	6	4	2	22	

Table 255: Have any of your brothers or sisters ever: used e-cigarettes, e-cigars or e-hookahs (vaping)?

Response	6	8	10	12	Total
No	86.8	59.6	47.4	53.0	64.0
Yes	11.3	31.9	47.4	42.4	31.1
I don't have any brothers or sisters	1.9	8.5	5.1	4.5	4.9
N of Valid	106	94	78	66	344
N of Miss	10	5	4	2	21

Table 256: Have any of your brothers or sisters ever: used prescription drugs not prescribed to him/her?

Response	6	8	10	12	Total
No	94.3	85.1	80.5	75.8	85.1
Yes	3.8	6.4	14.3	19.7	9.9
I don't have any brothers or sisters	1.9	8.5	5.2	4.5	5.0
N of Valid	106	94	77	66	343
N of Miss	10	5	5	2	22

Table 257: Have you changed homes in the past year (the last 12 months)?

Response	6	8	10	12	Total
No	72.4	65.2	82.1	64.1	71.1
Yes	27.6	34.8	17.9	35.9	28.9
N of Valid	105	92	78	64	339
N of Miss	11	7	4	4	26

Table 258: How many times have you changed homes since kindergarten?

Response	6	8	10	12	Total
Never	33.3	28.7	31.6	25.8	30.2
1 or 2 times	30.5	27.7	27.8	21.2	27.3
3 or 4 times	21.0	13.8	15.2	22.7	18.0
5 or 6 times	9.5	14.9	15.2	13.6	13.1
7 or more times	5.7	14.9	10.1	16.7	11.3
N of Valid	105	94	79	66	344
N of Miss	11	5	3	2	21

Table 259: Have you changed schools (including changing from elementary to middle and middle to high school) in the past year?

Response	6	8	10	12	Total
No	58.3	61.3	76.6	66.7	64.9
Yes	41.7	38.7	23.4	33.3	35.1
N of Valid	103	93	77	66	339
N of Miss	13	6	5	2	26

Table 260: How many times have you changed schools since kindergarten (including changing from elementary to middle and middle to high school)?

Response	6	8	10	12	Total
Never	35.0	32.3	34.6	36.4	34.4
1 or 2 times	40.8	31.2	23.1	21.2	30.3
3 or 4 times	14.6	21.5	23.1	22.7	20.0
5 or 6 times	4.9	5.4	10.3	7.6	6.8
7 or more times	4.9	9.7	9.0	12.1	8.5
N of Valid	103	93	78	66	340
N of Miss	13	6	4	2	25

Table 261: Has anyone in your family ever had severe alcohol or drug problems?

Response	6	8	10	12	Total
No	71.2	57.4	44.3	48.5	56.9
Yes	28.8	42.6	55.7	51.5	43.1
N of Valid	104	94	79	66	343
N of Miss	12	5	3	2	22

Table 262: About how many adults (over 21) have you known personally who in the past year have: used marijuana, crack, cocaine, or other drugs?

Response	6	8	10	12	Total	
0 87	.7	60.6	56.4	54.5	66.9	
1 8	.5	18.1	20.5	12.1	14.5	
2 1	.9	8.5	11.5	10.6	7.6	
3-4 0	.0	6.4	6.4	6.1	4.4	
5 1	.9	6.4	5.1	16.7	6.7	
N of Valid 10	06	94	78	66	344	
N of Miss	10	5	4	2	21	

Response	6	8	10	12	Total
0	92.5	69.1	73.1	66.7	76.7
1	3.8	17.0	20.5	10.6	12
2	0.0	6.4	3.8	7.6	
3-4	0.9	3.2	1.3	4.5	
5	2.8	4.3	1.3	10.6	
N of Valid	106	94	78	66	
N of Miss	10	5	4	2	

Table 263: About how many adults (over 21) have you known personally who in the past year have: sold or dealt drugs?

Table 264: About how many adults (over 21) have you known personally who in the past year have: done other things that could get them in trouble with the police, like stealing, selling stolen goods, mugging or assaulting others, etc.?

Response	6	8	10	12	Total
0	88.6	71.3	75.6	71.2	77.6
1	6.7	19.1	15.4	10.6	12.8
2	1.0	4.3	1.3	7.6	3.2
3-4	0.0	2.1	5.1	1.5	2.0
5	3.8	3.2	2.6	9.1	4.4
N of Valid	105	94	78	66	343
N of Miss	11	5	4	2	22

Table 265: About how many adults (over 21) have you known personally who in the past year have: gotten drunk or high?

Response 6	8	10	12	Total	
0 73.8	50.0	37.2	45.5	53.4	
1 13.6	12.8	19.2	13.6	14.7	
2 4.9	9.6	15.4	12.1	10.0	
3-4 1.0	9.6	10.3	3.0	5.9	
5 6.8	18.1	17.9	25.8	16.1	
N of Valid 103	94	78	66	341	
N of Miss 13	5	4	2	24	

Table 266: How honest were you in filling out this survey?

Response	6	8	10	12	Total
I was very honest	83.2	71.9	82.5	80.3	79.4
I was honest pretty much of the time	10.3	24.0	12.5	15.2	15.5
I was honest some of the time	4.7	4.2	3.8	3.0	4.0
I was honest once in a while	1.9	0.0	1.2	1.5	1.1
I was not honest at all	0.0	0.0	0.0	0.0	0.0
N of Valid	107	96	80	66	349
N of Miss	9	3	2	2	16