2015 APNA

Arkansas Prevention Needs Assessment Student Survey



Conducted by International Survey Associates dba Pride Surveys

Contents

1	INTRODUCTION	11
2	PERCENTAGE TABLES	16

List of Tables

1	Sex	17
2	Age	17
3	Are you Hispanic or Latino?	17
4	What is your race? Black or African American	18
5	What is your race? Asian	18
6	What is your race? American Indian	18
7	What is your race? Alaska Native	18
8	What is your race? White	19
9	What is your race? Native Hawaiian or Other Pacific Islander	19
10	What is your race? Other	19
11	What is the highest level of schooling completed by your mother or	
	father?	20
12	Think of where you live most of the time. Which of the following	
	people live there with you? Mother	20
13	Think of where you live most of the time. Which of the following	
	people live there with you? Stepmother	20
14	Think of where you live most of the time. Which of the following	
	people live there with you? Foster Mother	21
15	Think of where you live most of the time. Which of the following	
	people live there with you? Grandmother	21
16	Think of where you live most of the time. Which of the following	0.1
	people live there with you? Aunt	21
17	Think of where you live most of the time. Which of the following	01
10	people live there with you? Father	21
18	Think of where you live most of the time. Which of the following	00
10	people live there with you? Stepfather	22
19	Think of where you live most of the time. Which of the following	22
20	people live there with you? Foster Father	22
20	people live there with you? Grandfather	22
21	Think of where you live most of the time. Which of the following	22
21	people live there with you? Uncle	22
22	Think of where you live most of the time. Which of the following	22
22	people live there with you? Other Adults	23
23	Think of where you live most of the time. Which of the following	23
25	people live there with you? Brother(s)	23
24	Think of where you live most of the time. Which of the following	25
- '	people live there with you? Stepbrother(s)	23
25	Think of where you live most of the time. Which of the following	_5
	people live there with you? Sister(s)	23
26	Think of where you live most of the time. Which of the following	
	people live there with you? Stepsister(s)	24
	(-)	

27	Think of where you live most of the time. Which of the following		52	What are the chances you would be seen as cool if you: used e-	
	people live there with you? Other Children	24		cigarettes, e-cigars or e-hookahs?	32
28	In my school, students have lots of chances to help decide things		53	What are the chances you would be seen as cool if you: bullied	
	like class activities and rules.	24		someone or cyber bullied someone?	32
29	Teachers ask me to work on special classroom projects	24	54	Think of your four best friends (the friends you feel closest to). In	
30	My teacher(s) notices when I am doing a good job and lets me know			the past year (12 months), how many of your best friends have:	
	about it	25		participated in clubs, organizations or activities at school?	33
31	There are lots of chances for students in my school to get involved		55	Think of your four best friends (the friends you feel closest to). In	
	in sports, clubs, and other school activities outside of class	25		the past year (12 months), how many of your best friends have:	
32	There are lots of chances for students in my school to talk with a			smoked cigarettes?	33
	teacher one-on-one	25	56	Think of your four best friends (the friends you feel closest to). In	
33	I feel safe at my school	26		the past year (12 months), how many of your best friends have:	
34	The school lets my parents know when I have done something well.	26		tried beer, wine or hard liquor (for example, vodka, whiskey, or gin)	
35	My teachers praise me when I work hard in school	26		when their parents didn't know about it?	33
36	Are your school grades better than the grades of most students in		57	Think of your four best friends (the friends you feel closest to). In	
	your class?	27		the past year (12 months), how many of your best friends have:	
37	I have lots of chances to be part of class discussions or activities	27		used e-cigarettes, e-cigars, or e-hookahs?	34
38	Now thinking back over the past year in school, how often did you:		58	Think of your four best friends (the friends you feel closest to). In	
	enjoy being in school?	27		the past year (12 months), how many of your best friends have:	
39	Now thinking back over the past year in school, how often did you:				34
	hate being in school?	28	59	Think of your four best friends (the friends you feel closest to). In	
40	Now thinking back over the past year in school, how often did you:			the past year (12 months), how many of your best friends have:	
	try to do your best work in school?	28		used prescription drugs or non-prescription drugs for the purpose of	
41	How often do you feel that the school work you are assigned is			getting high?	34
	meaningful and important?	28	60	Think of your four best friends (the friends you feel closest to). In	
42	Putting them all together, what were your grades like last year?	29		the past year (12 months), how many of your best friends have:	
43	How important do you think the things you are learning in school			used synthetic marijuana (K2, spice) or bath salts?	35
	are going to be for your later life?	29	61	Think of your four best friends (the friends you feel closest to). In	
44	Do your parents care about your skipping or cutting school?	29		the past year (12 months), how many of your best friends have:	
45	During the LAST FOUR WEEKS how many whole days of school			used LSD, cocaine, amphetamines, or other illegal drugs?	35
	· · · · · · · · · · · · · · · · · · ·	30	62	Think of your four best friends (the friends you feel closest to). In	
46	What are the chances you would be seen as cool if you: smoked			the past year (12 months), how many of your best friends have:	
	8	30		been bullied?	35
47	What are the chances you would be seen as cool if you: worked hard		63	Think of your four best friends (the friends you feel closest to). In	
	at school?	30		the past year (12 months), how many of your best friends have:	
48	What are the chances you would be seen as cool if you: began			been suspended from school?	36
	drinking alcoholic beverages regularly, that is, at least once or twice			Think of your four best friends (the friends you feel closest to). In	
	a month?	31		the past year (12 months), how many of your best friends have:	
49	What are the chances you would be seen as cool if you: defended			carried a handgun?	36
	someone who was being bullied?	31	65	Think of your four best friends (the friends you feel closest to). In	
50	What are the chances you would be seen as cool if you: smoked	_ [the past year (12 months), how many of your best friends have: sold	
	marijuana?	31		illegal drugs?	36
51	What are the chances you would be seen as cool if you: carried a		66	Think of your four best friends (the friends you feel closest to). In	
	handgun?	32		the past year (12 months), how many of your best friends have:	
				regularly attended religious services?	37

67	Think of your four best friends (the friends you feel closest to). In the past year (12 months), how many of your best friends have:	
68	stolen or tried to steal a motor vehicle such as a car or motorcycle? Think of your four best friends (the friends you feel closest to). In	37
00	the past year (12 months), how many of your best friends have:	0-
69	been arrested?	37
	dropped out of school?	38
70	Think of your four best friends (the friends you feel closest to). In the past year (12 months), how many of your best friends have:	20
71	been members of a gang?	38 38
72	How old were you when you first: smoked a cigarette, even just a puff?	39
73	How old were you when you first: had more than a sip or two of beer, wine or hard liquor (for example, vodka, whiskey, or gin)?	39
74	How old were you when you first: began drinking alcoholic beverages regularly, that is, at least once or twice a month?	40
75	How old were you when you first: used Daztrex?	40
76	How old were you when you first: got suspended from school?	41
77	How old were you when you first: got arrested?	41
78	How old were you when you first: carried a handgun?	42
79	How old were you when you first: used e-cigarettes, e-cigars, or e-hookahs?	42
80	How old were you when you first: belonged to a gang?	43
81	How old were you when you first: used prescription drugs not prescribed to you?	43
82	How wrong do you think it is for someone your age to: take a handgun to school?	44
83	How wrong do you think it is for someone your age to: steal anything?	44
84	How wrong do you think it is for someone your age to: steal anything: with someone?	44
85	How wrong do you think it is for someone your age to: attack	44
	someone with the idea of seriously hurting them?	45
86	How wrong do you think it is for someone your age to: stay away from school all day when their parents think they are at school?	45
87	How wrong do you think it is for someone your age to: drink beer, wine or hard liquor (for example, vodka, whiskey, or gin) regularly? .	45
88	How wrong do you think it is for someone your age to: smoke cigarettes?	46
89	How wrong do you think it is for someone your age to: smoke marijuana?	46

90	How wrong do you think it is for someone your age to: use prescription drugs or non-prescription drugs for the purpose of getting	
	high?	46
91	How wrong do you think it is for someone your age to: use synthetic marijuana (K2, spice) or bath salts?	47
92	How wrong do you think it is for someone your age to: use LSD, cocaine, amphetamines or another illegal drug?	47
93	How wrong do you think it is for someone your age to: use ecigarettes, e-cigars or e-hookahs?	47
94	At school during the past 12 months, did you receive help from the	48
95	How many times in the past year (12 months) have you: been	
96	suspended from school?	48
97	handgun?	48
	drugs?	49
98	How many times in the past year (12 months) have you: stolen or tried to steal a motor vehicle such as a car or motorcycle?	49
99	How many times in the past year (12 months) have you: participated in clubs, organizations or activities at school?	50
100	How many times in the past year (12 months) have you: been arrested?	5(
101	How many times in the past year (12 months) have you: attacked someone with the idea of seriously hurting them?	51
102	How many times in the past year (12 months) have you: been drunk or high at school?	51
103	How many times in the past year (12 months) have you: taken a handgun to school?	52
104	Are you currently on probation, or assigned a probation officer with Juvenile Court?	52
105	Have you ever belonged to a gang?	52
106	If you have ever belonged to a gang, did that gang have a name?	53
107	You are at a party at someone's house, and one of your friends offers	
	you a drink containing alcohol. What would you say or do?	53
108	How often do you attend religious services or activities?	53
109	I think sometimes it's okay to cheat at school	54
110	It is important to think before you act	54
111	Sometimes I think that life is not worth it.	54
112	At times I think I am no good at all	55
113	All in all, I am inclined to think that I am a failure.	55
114	In the past year, have you felt depressed or sad MOST days, even	
	if you felt okay sometimes?	55
115	It is all right to beat up people if they start the fight	56
116	I think it is okay to take something without asking if you can get	_
	away with it	56

117	Where do you get the most information about living a drug and alcohol free life? Parents/guardians	56
118	Where do you get the most information about living a drug and	- 7
110	alcohol free life? Friends	57
119	Where do you get the most information about living a drug and alcohol free life? Family members	57
120	Where do you get the most information about living a drug and	
	alcohol free life? School	57
121	Where do you get the most information about living a drug and	
100	alcohol free life? Internet	58
122	Where do you get the most information about living a drug and alcohol free life? TV	58
123	Where do you get the most information about living a drug and	30
123	alcohol free life? Social media	58
124	How much do you think people risk harming themselves (physically	30
	or in other ways) if they: smoked one or more packs of cigarettes	
	per day?	59
125	How much do you think people risk harming themselves (physically	
	or in other ways) if they: try marijuana once or twice?	59
126	How much do you think people risk harming themselves (physically	
	or in other ways) if they: smoke marijuana once or twice a week? .	59
127	How much do you think people risk harming themselves (physically	
	or in other ways) if they: take one or two drinks of an alcoholic	
100	beverage (beer, wine, liquor) nearly every day?	60
128	How much do you think people risk harming themselves (physically or in other ways) if they: have five or more drinks of an alcoholic	
	beverage once or twice a weekend?	60
129	How much do you think people risk harming themselves (physically	00
123	or in other ways) if they: use prescription drugs that are not pre-	
	scribed to them?	60
130	How much do you think people risk harming themselves (physically	
	or in other ways) if they: use non-prescription drugs to get high?	61
131	How much do you think people risk harming themselves (physically	
	or in other ways) if they: use e-cigarettes, e-cigars, or e-hookahs? .	61
132	Have you ever used smokeless tobacco (chew, snuff, plug, dipping	
122	tobacco, or chewing tobacco)?	61
133	How often have you used smokeless tobacco during the past 30 days?	62 62
135	Have you ever smoked cigarettes? How frequently have you smoked cigarettes during the past 30 days?	62
136	Which statement best describes rules about smoking inside your	02
130	home or your family cars?	63
137	Have you ever used e-cigrettes, e-cigars, or e-hookahs?	63
138	How frequently have you used e-cigarettes, e-cigars, or e-hookahs?	64
139	During this school year, were you taught in any of your classes about	
	the dangers of tobacco use?	64

140	During the past 12 months, have you participated in any community activities to discourage people your age from using cigarettes, chew-	
141	ing tobacco, snuff, dip or cigars, e-cigarettes, e-cigars, or e-hookahs? Think back over the last two weeks. How many times have you had	64
	five or more alcoholic drinks in a row?	65
142	During the past 30 days, how many times did you ride in a car or other vehicle driven by someone who had been drinking alcohol or using drugs to get high?	65
143	During the past 30 days, how many times did you drive a car or other vehicle when you had been drinking alcohol or using drugs to	
144	get high?	65
	did you usually get it?	66
145	If you drank alcohol (not just a sip or taste) in the past year, where did you usually drink it?	66
146	How do you feel about someone your age having one or two drinks of an alcoholic beverage nearly every day?	67
147	On how many occasions have you had alcoholic beverages (beer, wine or hard liquor) to drink in your lifetime - more than just a few	01
	sips?	67
148	On how many occasions have you drunk one of more drinks of an alcoholic beverage during the past 30 days?	67
149	On how many occasions have you used marijuana (grass, pot) or	
	hashish (hash, hash oil) in your lifetime?	68
150	On how many occasions have you used marijuana (grass, pot) or hashish (hash, hash oil) during the past 30 days?	68
151	On how many occasions have you used LSD or other psychedelics in your lifetime?	68
152	On how many occasions have you used LSD or other psychedelics during the past 30 days?	69
153	On how many occasions have you used cocaine or crack in your lifetime?	69
154	On how many occasions have you used cocaine or crack during the past 30 days?	69
155	On how many occasions have you sniffed glue, breathed the contents of an aerosol spray can, or inhaled other gases or sprays, in order to	
156	get high in your lifetime?	70
130	of an aerosol spray can, or inhaled other gases or sprays, in order to	70
167	get high during the past 30 days?	70 71
157 158	On how many occasions have you used Daztrex in your lifetime? On how many occasions have you used Daztrex during the past 30	11
100	days?	71
159	On how many occasions have you used synthetic marijuana (K2,	
	spice) in your lifetime?	71

160	On how many occasions have you used synthetic marijuana (K2, spice) during the past 30 days?	72	177	If you used prescription drugs or over the counter drugs without a doctor telling you to use it or for the purpose of getting high, where	
161	On how many occasions have you used methamphetamines (meth,	12		did you get these drugs? - Bought or took from store or shop	78
101	speed, crank, crystal meth) in your lifetime?	72	178	If you used prescription drugs or over the counter drugs without a	10
162	On how many occasions have you used methamphetamines (meth,	'-	170	doctor telling you to use it or for the purpose of getting high, where	
102	speed, crank, crystal meth) in the past 30 days?	72		did you get these drugs? - Got from parents with permission	79
163	On how many occasions have you used other chemical products	'-	179	If you used prescription drugs or over the counter drugs without a	
-00	(bath salts, plant food, etc.) in your lifetime?	73	2,0	doctor telling you to use it or for the purpose of getting high, where	
164	On how many occasions have you used other chemical products	, ,		did you get these drugs? - Got from home without permission	79
10.	(bath salts, plant food, etc.) during the past 30 days?	73	180	If you used prescription drugs or over the counter drugs without a	
165	On how many occasions have you used heroin or other opiates in		100	doctor telling you to use it or for the purpose of getting high, where	
-00	your lifetime?	73		did you get these drugs? - Got from relative with permission	79
166	On how many occasions have you used heroin or other opiates during		181	If you used prescription drugs or over the counter drugs without a	
100	the past 30 days?	74	101	doctor telling you to use it or for the purpose of getting high, where	
167	On how many occasions have you used MDMA ('X', 'E', or ecstasy)	٠. ا		did you get these drugs? - Got from relative without permission	79
101	in your lifetime?	74	182	If you used prescription drugs or over the counter drugs without a	
168	On how many occasions have you used MDMA ('X', 'E', or ecstasy)	· ·	102	doctor telling you to use it or for the purpose of getting high, where	
100	during the past 30 days?	74		did you get these drugs? - Got from friend's home with permission .	80
169	On how many occasions have you taken prescription drugs (such as	٠. ا	183	If you used prescription drugs or over the counter drugs without a	00
-00	Valium, Xanax, Ritalin, Adderall, OxyContin, Darvocet, or sleeping			doctor telling you to use it or for the purpose of getting high, where	
	pills) not prescribed to you in your lifetime?	75		did you get these drugs? - Got from friend's home without permission	80
170	On how many occasions have you taken prescription drugs (such as		184	If you used prescription drugs or over the counter drugs without a	
	Valium, Xanax, Ritalin, Adderall, OxyContin, Darvocet, or sleeping			doctor telling you to use it or for the purpose of getting high, where	
	pills) not prescribed to you during the past 30 days?	75		did you get these drugs? - Got from friend at school	80
171	On how many occasions have you taken non-prescription medicines		185	If you used prescription drugs or over the counter drugs without a	
	such as diet pills (for example, Dietac, Dexatrim or Prolamine),			doctor telling you to use it or for the purpose of getting high, where	
	stay-awake pills (for example No-Doz, Vivarin, or Wake), or cough				80
	or cold medicines (robos, DXM, etc.) to get high in your lifetime?	76	186	If you used prescription drugs or over the counter drugs without a	
172	On how many occasions have you taken non-prescription medicines			doctor telling you to use it or for the purpose of getting high, where	
	such as diet pills (for example, Dietac, Dexatrim or Prolamine),			did you get these drugs? - Got from friend, elsewhere	81
	stay-awake pills (for example No-Doz, Vivarin, or Wake), or cough		187	If you used prescription drugs or over the counter drugs without a	
	or cold medicines (robos, DXM, etc.) to get high during the past			doctor telling you to use it or for the purpose of getting high, where	
	30 days?	76		did you get these drugs? - Got from internet sale	81
173	On how many occasions have you been drunk or very high from		188	During the last month, about how many marijuana cigarettes, or	
	drinking alcoholic beverages during the past 30 days?	77		the equivalent, did you smoke a day, on the average?	81
174	On how many occasions have you drunk flavored alcoholic bev-		189	How wrong do your friends feel it would be for YOU to: have one	
	erages, sometimes called 'alcopops' (like Mike's Hard Lemonade,			or two drinks of an alcoholic beverage nearly every day?	82
	Smirnoff Ice, Bacardi Breezers, etc.) in your lifetime?	77	190	How wrong do your friends feel it would be for YOU to: smoke	
175	On how many occasions have you drunk flavored alcoholic bev-			tobacco?	82
	erages, sometimes called 'alcopops' (like Mike's Hard Lemonade,		191	How wrong do your friends feel it would be for YOU to: smoke	
	Smirnoff Ice, Bacardi Breezers, etc.) during the past 30 days?	78		marijuana?	82
176	If you used prescription drugs or over the counter drugs without a		192	How wrong do your friends feel it would be for YOU to: use pre-	
	doctor telling you to use it or for the purpose of getting high, where	70	100	scription drugs not prescribed to you?	83
	did you get these drugs? - Did not use	78	193	How wrong would most adults (over 21) in your neighborhood think	00
				it is for kids your age: to use marijuana?	83

194	How wrong would most adults (over 21) in your neighborhood think it is for kids your age: to drink alcohol?	83
195	How wrong would most adults (over 21) in your neighborhood think	
100	it is for kids your age: to smoke cigarettes?	84
196	How much do each of the following statements describe your neighborhood? crime and/or drug selling	84
197	How much do each of the following statements describe your neigh-	04
	borhood? fights	84
198	How much do each of the following statements describe your neigh-	
	borhood? lots of empty or abandoned buildings	85
199	How much do each of the following statements describe your neigh-	٥٦
200	borhood? lots of graffiti	85 85
201	If a kid smoked marijuana in your neighborhood would he or she be	03
	caught by the police?	86
202	If a kid drank some beer, wine or hard liquor (for example, vodka,	
	whiskey, or gin) in your neighborhood would he or she be caught by	
202	the police?	86
203	If a kid carried a handgun in your neighborhood would he or she be caught by the police?	86
204	If you wanted to get some cigarettes, how easy would it be for you	00
	to get some?	87
205	If you wanted to get some beer, wine or hard liquor (for example,	
	vodka, whiskey, or gin), how easy would it be for you to get some? .	87
206	If you wanted to get a drug like cocaine, LSD, or amphetamines,	07
207	how easy would it be for you to get some?	87
201	get one?	88
208	If you wanted to get some marijuana, how easy would it be for you	
	to get some?	88
209	If you wanted to get prescription drugs for the purpose of getting	
210	high, how easy would it be for you to get some?	88
210	If you wanted to get synthetic marijuana such as K2 or chemical products such as bath salts to get high, how easy would it be for	
	you to get some?	89
211	If you wanted to get steroids to use or to enhance athletic perfor-	
	mance, how easy would it be for you to get some?	89
212	If you wanted to get e-cigarettes, e-cigars, or e-hookahs, how easy	
212	would it be for you to get some?	89
213	During the past 12 months, have you participated in any alcohol prevention programs or seen any alcohol prevention messages in	
	your school or community? Yes, a school-based program focused	
	on preventing underage drinking and/or drinking and driving	90

214	During the past 12 months, have you participated in any alcohol prevention programs or seen any alcohol prevention messages in your school or community? Yes, a community-based program focused	
	on preventing underage drinking and/or drinking and driving (for	
	example, through your church or temple or through youth groups	90
215	like Boys and Girls Club or 4-H)	90
210	prevention programs or seen any alcohol prevention messages in your	
	school or community? Yes, a media campaign addressing underage	
	drinking and/or drinking and driving (for example, newspaper ads,	00
216	posters, pamphlets, radio, TV)	90
210	prevention programs or seen any alcohol prevention messages in	
	your school or community? No	90
217	How wrong do your parents feel it would be for YOU to: have one	
218	or two drinks of an alcoholic beverate nearly every day? How wrong do your parents feel it would be for YOU to: smoke	91
210	tobacco?	91
219	How wrong do your parents feel it would be for YOU to: smoke	-
	marijuana?	91
220	How wrong do your parents feel it would be for YOU to: use prescription drugs not prescribed to you?	92
221		92
	something worth more than \$5?	92
222	How wrong do your parents feel it would be for YOU to: draw	
	graffiti, write things, or draw pictures on buildings or other property (without the owner's permission)?	92
223		92
	fight with someone?	93
224	During the past 12 months, have you talked with at least one of your	
	parents about the dangers of underage drinking and/or drinking and driving? By parents, we mean either your biological parents,	
	adoptive parents, stepparents, or adult guardians - whether or not	
	they live with you.	93
225	The state of the s	93
226	People in my family have serious arguments about the same things, and often insult or yell at each other	94
227	When I am not at home, one of my parents knows where I am and	94
	who I am with.	94
228	My family has clear rules about alcohol and drug use	94
229		95
230 231	My parents ask if I've gotten my homework done	95 95
232	Do you know how to properly dispose of leftover prescription drugs?	96

233	Have any of your brothers or sisters ever: drunk beer, wine or hard	
	liquor (for example, vodka, whiskey or gin)?	96
234	Have any of your brothers or sisters ever: smoked marijuana?	96
235	Have any of your brothers or sisters ever: smoked cigarettes?	96
236	Have any of your brothers or sisters ever: taken a handgun to school?	97
237	Have any of your brothers or sisters ever: been suspended or expelled	
•	from school?	97
238	Have any of your brothers or sisters ever: used e-cigarettes, e-cigars	
	or e-hookahs?	97
239	Have any of your brothers or sisters ever: used prescription drugs	
	not prescribed to him/her?	97
240	Have you changed homes in the past year (the last 12 months)?	98
241	How many times have you changed homes since kindergarten?	98
242	Have you changed schools (including changing from elementary to	
	middle and middle to high school) in the past year?	98
243	How many times have you changed schools since kindergarten (in-	
	cluding changing from elementary to middle and middle to high	
	school)?	99
244	Has anyone in your family ever had severe alcohol or drug problems?	99
245	About how many adults (over 21) have you known personally who	
	in the past year have: used marijuana, crack, cocaine, or other drugs?	99
246	About how many adults (over 21) have you known personally who	
	in the past year have: sold or dealt drugs?	100
247	About how many adults (over 21) have you known personally who	
	in the past year have: done other things that could get them in	
	trouble with the police, like stealing, selling stolen goods, mugging	
	or assaulting others, etc.?	100
248	About how many adults (over 21) have you known personally who	
	in the past year have: gotten drunk or high?	100
249	Have you seen or heard information about underage drinking in the	
	past 12 months from the following sources? Radio	101
250	Have you seen or heard information about underage drinking in the	
	past 12 months from the following sources? TV	101
251	Have you seen or heard information about underage drinking in the	
	past 12 months from the following sources? Print. This includes	
	information on underage drinking you may have seen in the news-	
	paper, on a billboard, in pamphlets, on stickers, etc	l
252	Have you seen or heard information about underage drinking in the	.01
232	past 12 months from the following sources? Website or social me-	
	dia? (Facebook, Myspace, website, etc.)	I N 1
253	The next questions ask about your opinions of the information you	LOI
در_	saw or heard. If you have seen or heard more than one ad, please	
	think about your favorite ad when answering these questions. The	
	information about underage drinking that I saw or heard was con-	
		102
	VIIICHIP	11/

254	The next questions ask about your opinions of the information you saw or heard. If you have seen or heard more than one ad, please think about your favorite ad when answering these questions. The	
	information about underage drinking that I saw or heard grabbed	100
255	my attention.	. 102
255	The next questions ask about your opinions of the information you saw or heard. If you have seen or heard more than one ad, please think about your favorite ad when answering these questions. The	
	information about underage drinking that I saw or heard said something important to me.	. 102
256	The next questions ask about your opinions of the information you saw or heard. If you have seen or heard more than one ad, please think about your favorite ad when answering these questions. Seeing or hearing this information about underage drinking made me want	
	to stop or decrease my drinking.	. 103
257		

List of Figures

1	Grade Chart														12
2	Gender Chart														13
3	Age Chart														14
4	Ethnic Origin Chart														15

1 INTRODUCTION

This report was generated from data collected on the 2015 Arkansas Prevention Needs Assessment Student Survey. This report contains basic frequency tables of all data collected and graphs on the selected demographic variables of grade, gender, age and ethnic origin. The graph on ethnic origin is represented as a bar chart rather than as a pie chart. This is because students were allowed to mark more than one response for ethnic origin as opposed to being allowed to mark only one response. The bars represent the percent of students who marked each of the ethnic categories.

Questions regarding the information found in this report can be directed to:

Pride Surveys

2140 Newmarket Parkway Suite 116 Marietta, GA 30067 1-800-279-6361 www.pridesurveys.com

Grade Chart

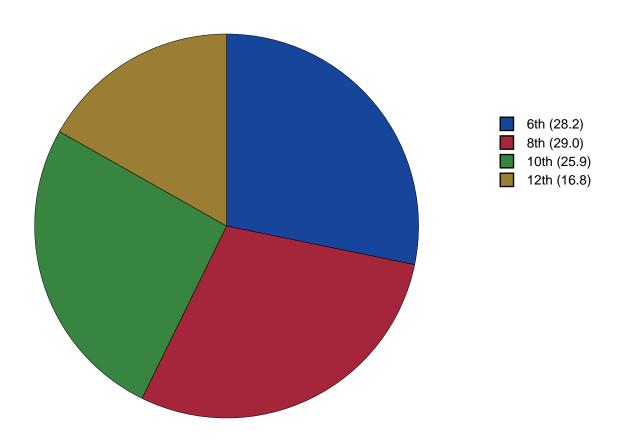


Figure 1: Grade Chart

Gender Chart

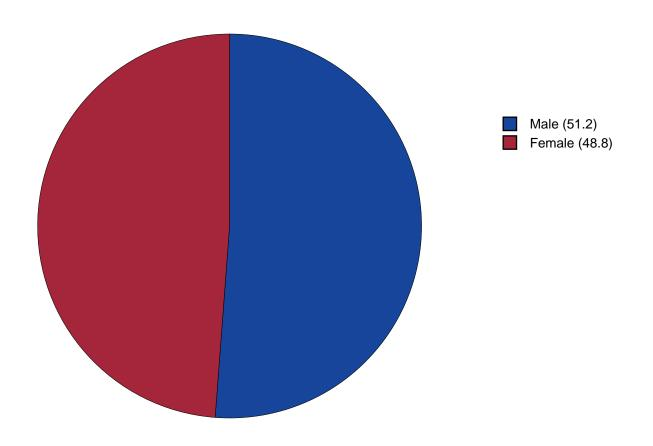


Figure 2: Gender Chart

Age Chart

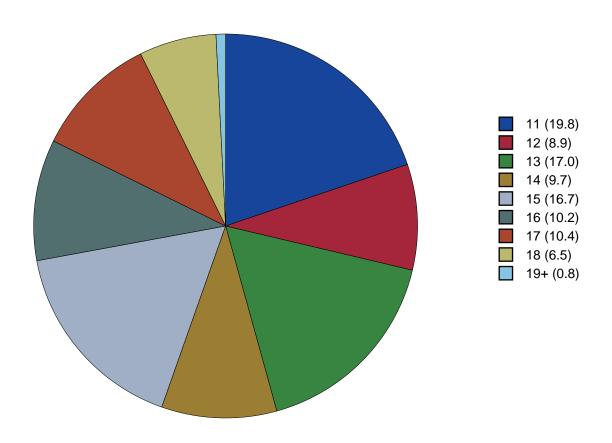


Figure 3: Age Chart

Ethnic Origin Chart

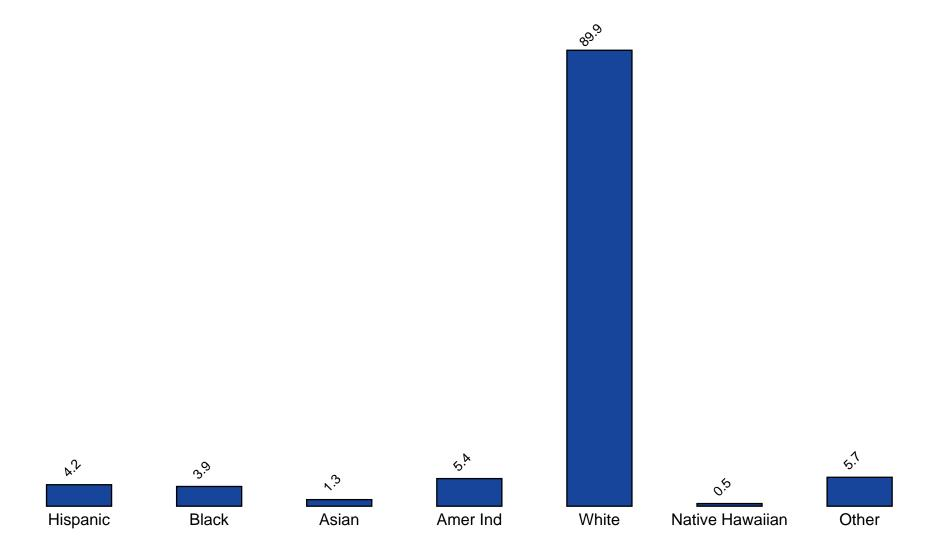


Figure 4: Ethnic Origin Chart

2 PERCENTAGE TABLES

The following tables contain frequency distribution detailing how your students responded to each question on the survey. The tables appear in the same order as the questions on the survey. The tables include breakdowns by grade level as well as overall percentages. The *N* of *Valid* row is a frequency count of the number of valid responses to each question for each grade and overall. The *N* of *Miss* row is a frequency count of the number of invalid(marked more than one response) or missing (i.e. did not respond) responses to each question for each grade and overall.

For the questions that allowed more than one response (i.e. race, live with, etc.) each response becomes a separate table. If a student did not mark the response, that was counted as a NO response, and if they did mark the response, that was counted as a YES response. Since a non response is a valid response for these questions, the *N of Miss* will always be zero for these questions.

Table 1: Sex

Response	6	8	10	12	Total	
Male	52.3	52.7	49.0	50.0	51.2	
Female	47.7	47.3	51.0	50.0	48.8	
N of Valid	109	112	98	64	383	
N of Miss	0	0	2	1	3	

Table 2: Age

Response	6	8	10	12	Total			
10 or younger	0.0	0.0	0.0	0.0	0.0			
11	69.7	0.0	0.0	0.0	19.8			
12	29.4	1.8	0.0	0.0	8.9			
13	0.9	58.2	0.0	0.0	17.0			
14	0.0	33.6	0.0	0.0	9.7			
15	0.0	5.5	58.0	0.0	16.7			
16	0.0	0.9	38.0	0.0	10.2			
17	0.0	0.0	4.0	56.2	10.4			
18	0.0	0.0	0.0	39.1	6.5			
19 or older	0.0	0.0	0.0	4.7	0.8			
N of Valid	109	110	100	64	383			
N of Miss	0	2	0	1	3			

Table 3: Are you Hispanic or Latino?

Response	6	8	10	12	Total	
No	94.4	96.3	94.8	98.5	95.8	
Yes	5.6	3.7	5.2	1.5	4.2	
N of Valid	107	109	97	65	378	
N of Miss	2	3	3	0	8	

Table 4: What is your race? Black or African American

Response	6	8	10	12	Total
No	96.3	96.4	96.0	95.4	96.1
Yes	3.7	3.6	4.0	4.6	3.9
N of Valid	109	112	100	65	386
N of Miss	0	0	0	0	0

Table 5: What is your race? Asian

Response	6	8	10	12	Total
No	99.1	99.1	98.0	98.5	98.7
Yes	0.9	0.9	2.0	1.5	1.3
N of Valid	109	112	100	65	386
N of Miss	0	0	0	0	0

Table 6: What is your race? American Indian

Response	6	8	10	12	Total
No	91.7	93.8	96.0	98.5	94.6
Yes	8.3	6.2	4.0	1.5	5.4
N of Valid	109	112	100	65	386
N of Miss	0	0	0	0	0

Table 7: What is your race? Alaska Native

Response	6	8	10	12	Total	
No	100.0	100.0	100.0	100.0	100.0	
Yes	0.0	0.0	0.0	0.0	0.0	
N of Valid	109	112	100	65	386	
N of Miss	0	0	0	0	0	

Table 8: What is your race? White

Response	6	8	10	12	Total	
No	15.6	10.7	6.0	6.2	10.1	
Yes	84.4	89.3	94.0	93.8	89.9	
N of Valid	109	112	100	65	386	
N of Miss	0	0	0	0	0	

Table 9: What is your race? Native Hawaiian or Other Pacific Islander

Response	6	8	10	12	Total	
No	100.0	99.1	100.0	98.5	99.5	
Yes	0.0	0.9	0.0	1.5	0.5	
N of Valid	109	112	100	65	386	
N of Miss	0	0	0	0	0	

Table 10: What is your race? Other

Response	6	8	10	12	Total	
No	90.8	94.6	95.0	98.5	94.3	
Yes	9.2	5.4	5.0	1.5	5.7	
N of Valid	109	112	100	65	386	
N of Miss	0	0	0	0	0	

Table 11: What is the highest level of schooling completed by your mother or father?

Response	6	8	10	12	Total
Completed grade school or less	1.9	1.8	1.0	3.1	1.8
Some high school	3.7	10.1	5.1	6.2	6.3
Completed high school	8.3	20.2	20.4	26.6	17.9
Some college	4.6	21.1	21.4	23.4	16.9
Completed college	35.2	25.7	34.7	25.0	30.6
Graduate or professional school after col-	12.0	8.3	10.2	9.4	10.0
lege					
Don't know	33.3	11.9	6.1	6.2	15.6
Does not apply	0.9	0.9	1.0	0.0	0.8
N of Valid	108	109	98	64	379
N of Miss	1	3	2	1	7

Table 12: Think of where you live most of the time. Which of the following people live there with you? Mother

Response	6	8	10	12	Total	
No	13.8	16.1	16.0	26.2	17.1	
Yes	86.2	83.9	84.0	73.8	82.9	
N of Valid	109	112	100	65	386	
N of Miss	0	0	0	0	0	

Table 13: Think of where you live most of the time. Which of the following people live there with you? Stepmother

Response	6	8	10	12	Total	
No	93.6	91.1	91.0	95.4	92.5	
Yes	6.4	8.9	9.0	4.6	7.5	
N of Valid	109	112	100	65	386	
N of Miss	0	0	0	0	0	

Table 14: Think of where you live most of the time. Which of the following people live there with you? Foster Mother

Response	6	8	10	12	Total	
No	99.1	100.0	100.0	100.0	99.7	
Yes	0.9	0.0	0.0	0.0	0.3	
N of Valid	109	112	100	65	386	
N of Miss	0	0	0	0	0	

Table 15: Think of where you live most of the time. Which of the following people live there with you? Grandmother

Response	6	8	10	12	Total	
No	81.7	91.1	94.0	89.2	88.9	
Yes	18.3	8.9	6.0	10.8	11.1	
N of Valid	109	112	100	65	386	
N of Miss	0	0	0	0	0	

Table 16: Think of where you live most of the time. Which of the following people live there with you? Aunt

Response	6	8	10	12	Total
No	94.5	97.3	95.0	95.4	95.6
Yes	5.5	2.7	5.0	4.6	4.4
N of Valid	109	112	100	65	386
N of Miss	0	0	0	0	0

Table 17: Think of where you live most of the time. Which of the following people live there with you? Father

Response	6	8	10	12	Total	
No	35.8	33.9	43.0	46.2	38.9	
Yes	64.2	66.1	57.0	53.8	61.1	
N of Valid	109	112	100	65	386	
N of Miss	0	0	0	0	0	

Table 18: Think of where you live most of the time. Which of the following people live there with you? Stepfather

Response	6	8	10	12	Total	
No	84.4	89.3	74.0	83.1	82.9	
Yes	15.6	10.7	26.0	16.9	17.1	
N of Valid	109	112	100	65	386	
N of Miss	0	0	0	0	0	

Table 19: Think of where you live most of the time. Which of the following people live there with you? Foster Father

Response	6	8	10	12	Total	
No	99.1	99.1	100.0	100.0	99.5	
Yes	0.9	0.9	0.0	0.0	0.5	
N of Valid	109	112	100	65	386	
N of Miss	0	0	0	0	0	

Table 20: Think of where you live most of the time. Which of the following people live there with you? Grandfather

Response	6	8	10	12	Total
No	86.2	92.0	95.0	89.2	90.7
Yes	13.8	8.0	5.0	10.8	9.3
N of Valid	109	112	100	65	386
N of Miss	0	0	0	0	0

Table 21: Think of where you live most of the time. Which of the following people live there with you? Uncle

Response	6	8	10	12	Total	
No	92.7	98.2	98.0	92.3	95.6	
Yes	7.3	1.8	2.0	7.7	4.4	
N of Valid	109	112	100	65	386	
N of Miss	0	0	0	0	0	

Table 22: Think of where you live most of the time. Which of the following people live there with you? Other Adults

Response	6	8	10	12	Total	
No	96.3	96.4	98.0	95.4	96.6	
Yes	3.7	3.6	2.0	4.6	3.4	
N of Valid	109	112	100	65	386	
N of Miss	0	0	0	0	0	

Table 23: Think of where you live most of the time. Which of the following people live there with you? Brother(s)

Response	6	8	10	12	Total	
No	48.6	52.7	58.0	56.9	53.6	
Yes	51.4	47.3	42.0	43.1	46.4	
N of Valid	109	112	100	65	386	
N of Miss	0	0	0	0	0	

Table 24: Think of where you live most of the time. Which of the following people live there with you? Stepbrother(s)

Response	6	8	10	12	Total
No	95.4	94.6	95.0	95.4	95.1
Yes	4.6	5.4	5.0	4.6	4.9
N of Valid	109	112	100	65	386
N of Miss	0	0	0	0	0

Table 25: Think of where you live most of the time. Which of the following people live there with you? Sister(s)

Response	6	8	10	12	Total	
No	41.3	59.8	68.0	55.4	56.0	
Yes	58.7	40.2	32.0	44.6	44.0	
N of Valid	109	112	100	65	386	
N of Miss	0	0	0	0	0	

Table 26: Think of where you live most of the time. Which of the following people live there with you? Stepsister(s)

Response	6	8	10	12	Total	
No	92.7	94.6	97.0	96.9	95.1	
Yes	7.3	5.4	3.0	3.1	4.9	
N of Valid	109	112	100	65	386	
N of Miss	0	0	0	0	0	

Table 27: Think of where you live most of the time. Which of the following people live there with you? Other Children

Response	6	8	10	12	Total	
No	97.2	94.6	97.0	92.3	95.6	
Yes	2.8	5.4	3.0	7.7	4.4	
N of Valid	109	112	100	65	386	
N of Miss	0	0	0	0	0	

Table 28: In my school, students have lots of chances to help decide things like class activities and rules.

Response	6	8	10	12	Total
NO!	19.4	5.4	11.0	20.0	13.2
no	44.4	30.4	39.0	38.5	37.9
yes	31.5	54.5	42.0	33.8	41.3
YES!	4.6	9.8	8.0	7.7	7.5
N of Valid	108	112	100	65	385
N of Miss	1	0	0	0	1

Table 29: Teachers ask me to work on special classroom projects.

Response	6	8	10	12	Total	
NO!	12.0	6.3	12.0	15.4	10.9	
no	36.1	36.9	40.0	43.1	38.5	
yes	45.4	45.0	44.0	36.9	43.5	
YES!	6.5	11.7	4.0	4.6	7.0	
N of Valid	108	111	100	65	384	
N of Miss	1	1	0	0	2	

Table 30: My teacher(s) notices when I am doing a good job and lets me know about it.

Response	6	8	10	12	Total	
NO!	7.3	6.2	9.1	9.2	7.8	
no	15.6	15.2	33.3	29.2	22.3	
yes	46.8	65.2	41.4	53.8	51.9	
YES!	30.3	13.4	16.2	7.7	17.9	
N of Valid	109	112	99	65	385	
N of Miss	0	0	1	0	1	

Table 31: There are lots of chances for students in my school to get involved in sports, clubs, and other school activities outside of class.

Response	6	8	10	12	Total
NO!	2.8	0.9	0.0	6.2	2.1
no	12.0	0.9	11.0	12.3	8.6
yes	44.4	33.9	44.0	46.2	41.6
YES!	40.7	64.3	45.0	35.4	47.8
N of Valid	108	112	100	65	385
N of Miss	1	0	0	0	1

Table 32: There are lots of chances for students in my school to talk with a teacher one-on-one.

Response	6	8	10	12	Total	
NO!	6.5	0.9	2.0	6.2	3.7	
no	17.8	10.9	26.0	16.9	17.8	
yes	47.7	55.5	52.0	61.5	53.4	
YES!	28.0	32.7	20.0	15.4	25.1	
N of Valid	107	110	100	65	382	
N of Miss	2	2	0	0	4	

Table 33: I feel safe at my school.

Response	6	8	10	12	Total
NO!	5.6	2.8	4.0	6.2	4.5
no	8.3	4.6	14.1	7.7	8.7
yes	24.1	50.0	57.6	63.1	46.8
YES!	62.0	42.6	24.2	23.1	40.0
N of Valid	108	108	99	65	380
N of Miss	1	4	1	0	6

Table 34: The school lets my parents know when I have done something well.

Response	6	8	10	12	Total
NO!	11.0	10.8	24.2	27.7	17.2
no	27.5	41.4	46.5	46.2	39.6
yes	46.8	37.8	25.3	26.2	35.2
YES!	14.7	9.9	4.0	0.0	8.1
N of Valid	109	111	99	65	384
N of Miss	0	1	1	0	2

Table 35: My teachers praise me when I work hard in school.

Response	6	8	10	12	Total	
NO!	14.0	7.3	24.2	18.8	15.5	
no	38.3	35.5	44.4	37.5	38.9	
yes	30.8	50.0	27.3	43.8	37.6	
YES!	16.8	7.3	4.0	0.0	7.9	
N of Valid	107	110	99	64	380	
N of Miss	2	2	1	1	6	

Table 36: Are your school grades better than the grades of most students in your class?

Response	6	8	10	12	Total
NO!	6.4	6.3	3.0	9.2	6.0
no	29.4	28.8	32.0	26.2	29.4
yes	46.8	45.9	56.0	47.7	49.1
YES!	17.4	18.9	9.0	16.9	15.6
N of Valid	109	111	100	65	385
N of Miss	0	1	0	0	1

Table 37: I have lots of chances to be part of class discussions or activities.

Response	6	8	10	12	Total	
NO!	5.5	1.8	4.0	6.2	4.1	
no	11.9	13.4	27.0	21.5	17.9	
yes	44.0	55.4	54.0	58.5	52.3	
YES!	38.5	29.5	15.0	13.8	25.6	
N of Valid	109	112	100	65	386	
N of Miss	0	0	0	0	0	

Table 38: Now thinking back over the past year in school, how often did you: enjoy being in school?

Response	6	8	10	12	Total	
Never	4.8	4.5	9.0	12.3	7.1	
Seldom	10.6	8.9	17.0	23.1	13.9	
Sometimes	26.9	35.7	30.0	36.9	32.0	
Often	26.0	39.3	34.0	24.6	31.8	
Almost always	31.7	11.6	10.0	3.1	15.2	
N of Valid	104	112	100	65	381	
N of Miss	5	0	0	0	5	

Table 39: Now thinking back over the past year in school, how often did you: hate being in school?

Response	6	8	10	12	Total
Never	23.3	4.5	3.0	4.6	9.2
Seldom	37.9	38.4	27.0	18.5	31.8
Sometimes	19.4	39.3	35.0	38.5	32.6
Often	8.7	9.8	23.0	26.2	15.8
Almost always	10.7	8.0	12.0	12.3	10.5
N of Valid	103	112	100	65	380
N of Miss	6	0	0	0	6

Table 40: Now thinking back over the past year in school, how often did you: try to do your best work in school?

Response	6	8	10	12	Total		
Never	1.0	0.0	0.0	1.5	0.5		
Seldom	0.0	1.8	6.0	3.1	2.6		
Sometimes	5.7	7.1	11.0	27.7	11.3		
Often	23.8	24.1	30.0	41.5	28.5		
Almost always	69.5	67.0	53.0	26.2	57.1		
N of Valid	105	112	100	65	382		
N of Miss	4	0	0	0	4		

Table 41: How often do you feel that the school work you are assigned is meaningful and important?

Response	6	8	10	12	Total	
Never	6.6	3.6	4.0	15.4	6.5	
Seldom	9.4	15.3	22.0	35.4	18.8	
Sometimes	17.9	32.4	34.0	36.9	29.6	
Often	35.8	31.5	29.0	10.8	28.5	
Almost always	30.2	17.1	11.0	1.5	16.5	
N of Valid	106	111	100	65	382	
N of Miss	3	1	0	0	4	

Table 42: Putting them all together, what were your grades like last year?

Response	6	8	10	12	Total
Mostly F's	1.0	0.0	0.0	0.0	0.3
Mostly D's	2.9	3.7	4.1	12.3	5.1
Mostly C's	10.6	20.2	25.5	26.2	19.9
Mostly B's	28.8	30.3	41.8	35.4	33.8
Mostly A's	56.7	45.9	28.6	26.2	41.0
N of Valid	104	109	98	65	376
N of Miss	5	3	2	0	10

Table 43: How important do you think the things you are learning in school are going to be for your later life?

Response	6	8	10	12	Total	
Very important	51.4	23.2	16.0	4.7	26.1	
Quite important	26.2	25.9	21.0	12.5	22.5	
Fairly important	15.9	32.1	30.0	34.4	27.4	
Slightly important	3.7	14.3	27.0	42.2	19.3	
Not at all important	2.8	4.5	6.0	6.2	4.7	
N of Valid	107	112	100	64	383	
N of Miss	2	0	0	1	3	

Table 44: Do your parents care about your skipping or cutting school?

Response	6	8	10	12	Total
Yes	96.2	94.6	97.0	95.4	95.8
No	3.8	5.4	3.0	4.6	4.2
N of Valid	106	112	99	65	382
N of Miss	3	0	1	0	4

Table 45: During the LAST FOUR WEEKS how many whole days of school have you missed because you skipped or 'cut'?

Response	6	8	10	12	Total
None	74.1	78.6	73.0	46.2	70.4
1	13.9	9.8	10.0	12.3	11.4
2	4.6	3.6	5.0	18.5	6.8
3	3.7	7.1	4.0	15.4	6.8
4-5	0.9	0.9	5.0	6.2	2.9
6-10	2.8	0.0	2.0	1.5	1.
11 or more	0.0	0.0	1.0	0.0	(
N of Valid	108	112	100	65	
N of Miss	1	0	0	0	

Table 46: What are the chances you would be seen as cool if you: smoked cigarettes?

Response	6	8	10	12	Total
No or very little chance	92.5	75.0	71.0	58.5	76.0
Little chance	6.5	9.8	16.0	15.4	11.5
Some chance	0.0	11.6	7.0	16.9	8.1
Pretty good chance	0.0	2.7	4.0	6.2	2.9
Very good chance	0.9	0.9	2.0	3.1	1.6
N of Valid	107	112	100	65	384
N of Miss	2	0	0	0	2

Table 47: What are the chances you would be seen as cool if you: worked hard at school?

Response	6	8	10	12	Total	
No or very little chance	2.8	6.2	13.0	17.2	8.9	
Little chance	5.6	12.5	16.0	12.5	11.5	
Some chance	13.0	21.4	24.0	31.2	21.4	
Pretty good chance	25.9	32.1	31.0	26.6	29.2	
Very good chance	52.8	27.7	16.0	12.5	29.2	
N of Valid	108	112	100	64	384	
N of Miss	1	0	0	1	2	

Table 48: What are the chances you would be seen as cool if you: began drinking alcoholic beverages regularly, that is, at least once or twice a month?

Response	6	8	10	12	Total		
No or very little chance	90.5	69.1	59.6	41.5	67.8		
Little chance	7.6	14.5	15.2	16.9	13.2		
Some chance	0.0	4.5	13.1	15.4	7.4		
Pretty good chance	0.0	10.0	8.1	13.8	7.4		
Very good chance	1.9	1.8	4.0	12.3	4.2		
N of Valid	105	110	99	65	379		
N of Miss	4	2	1	0	7		

Table 49: What are the chances you would be seen as cool if you: defended someone who was being bullied?

Response	6	8	10	12	Total	
No or very little chance	3.7	5.5	11.0	21.9	9.2	
Little chance	5.6	10.9	15.0	10.9	10.5	
Some chance	15.9	27.3	21.0	18.8	21.0	
Pretty good chance	24.3	30.9	34.0	28.1	29.4	
Very good chance	50.5	25.5	19.0	20.3	29.9	
N of Valid	107	110	100	64	381	
N of Miss	2	2	0	1	5	

Table 50: What are the chances you would be seen as cool if you: smoked marijuana?

Response	6	8	10	12	Total	
No or very little chance	93.4	72.3	56.0	46.2	69.5	
Little chance	5.7	11.6	14.0	18.5	11.7	
Some chance	0.0	6.2	13.0	12.3	7.3	
Pretty good chance	0.0	7.1	8.0	12.3	6.3	
Very good chance	0.9	2.7	9.0	10.8	5.2	
N of Valid	106	112	100	65	383	
N of Miss	3	0	0	0	3	

Table 51: What are the chances you would be seen as cool if you: carried a handgun?

Response	6	8	10	12	Total
No or very little chance	74.5	75.7	76.0	69.2	74.3
Little chance	12.3	12.6	13.0	15.4	13.1
Some chance	6.6	7.2	3.0	12.3	6.8
Pretty good chance	2.8	3.6	5.0	1.5	3.4
Very good chance	3.8	0.9	3.0	1.5	2.4
N of Valid	106	111	100	65	382
N of Miss	3	1	0	0	4

Table 52: What are the chances you would be seen as cool if you: used e-cigarettes, e-cigars or e-hookahs?

Response	6	8	10	12	Total
No or very little chance	94.3	74.8	58.0	50.8	71.7
Little chance	3.8	10.8	9.0	20.0	9.9
Some chance	0.0	5.4	16.0	10.8	7.6
Pretty good chance	0.9	7.2	8.0	12.3	6.5
Very good chance	0.9	1.8	9.0	6.2	4.2
N of Valid	106	111	100	65	382
N of Miss	3	1	0	0	4

Table 53: What are the chances you would be seen as cool if you: bullied someone or cyber bullied someone?

Response	6	8	10	12	Total	
No or very little chance	86.9	83.9	70.0	73.8	79.4	
Little chance	6.5	8.9	19.0	16.9	12.2	
Some chance	3.7	0.9	5.0	9.2	4.2	
Pretty good chance	0.9	3.6	1.0	0.0	1.6	
Very good chance	1.9	2.7	5.0	0.0	2.6	
N of Valid	107	112	100	65	384	
N of Miss	2	0	0	0	2	

Table 54: Think of your four best friends (the friends you feel closest to). In the past year (12 months), how many of your best friends have: participated in clubs, organizations or activities at school?

Response	6	8	10	12	Total	
0	20.4	4.5	5.1	7.7	9.7	
1	13.0	12.6	7.1	10.8	11.0	
2	12.0	15.3	10.1	15.4	13.1	
3	15.7	10.8	11.1	13.8	12.8	
4	38.9	56.8	66.7	52.3	53.5	
N of Valid	108	111	99	65	383	
N of Miss	1	1	1	0	3	

Table 55: Think of your four best friends (the friends you feel closest to). In the past year (12 months), how many of your best friends have: smoked cigarettes?

Response	6	8	10	12	Total
0	91.7	72.3	64.3	44.6	71.0
1	6.5	16.1	15.3	24.6	14.6
2	0.9	7.1	10.2	10.8	6.8
3	0.9	3.6	5.1	4.6	3.4
4	0.0	0.9	5.1	15.4	4.
N of Valid	108	112	98	65	3
N of Miss	1	0	2	0	

Table 56: Think of your four best friends (the friends you feel closest to). In the past year (12 months), how many of your best friends have: tried beer, wine or hard liquor (for example, vodka, whiskey, or gin) when their parents didn't know about it?

Response	6	8	10	12	Total	
0	94.4	64.3	50.0	25.0	62.4	
1	3.7	13.4	10.0	12.5	9.7	
2	0.9	8.9	19.0	18.8	11.0	
3	0.0	8.9	5.0	9.4	5.5	
4	0.9	4.5	16.0	34.4	11.5	
N of Valid	107	112	100	64	383	
N of Miss	2	0	0	1	3	

Table 57: Think of your four best friends (the friends you feel closest to). In the past year (12 months), how many of your best friends have: used e-cigarettes, e-cigars, or e-hookahs?

Response	6	8	10	12	Total
0	98.1	83.0	67.0	49.2	77.3
1	1.9	8.9	17.0	20.0	1
2	0.0	5.4	8.0	4.6	
3	0.0	0.9	2.0	7.7	
4	0.0	1.8	6.0	18.5	
N of Valid	107	112	100	65	
N of Miss	2	0	0	0	

Table 58: Think of your four best friends (the friends you feel closest to). In the past year (12 months), how many of your best friends have: used marijuana?

Response	6	8	10	12	Total
0	96.3	83.0	66.7	50.8	77.1
1	2.8	8.9	13.1	21.5	10.4
2	0.0	4.5	14.1	7.7	6
3	0.9	0.0	3.0	4.6	
4	0.0	3.6	3.0	15.4	
N of Valid	108	112	99	65	
N of Miss	1	0	1	0	

Table 59: Think of your four best friends (the friends you feel closest to). In the past year (12 months), how many of your best friends have: used prescription drugs or non-prescription drugs for the purpose of getting high?

Response	6	8	10	12	Total		
0	96.3	88.4	84.0	69.2	86.2		
1	3.7	7.1	9.0	10.8	7.3		
2	0.0	3.6	3.0	7.7	3.1		
3	0.0	0.9	1.0	1.5	0.8		
4	0.0	0.0	3.0	10.8	2.6		
N of Valid	107	112	100	65	384		
N of Miss	2	0	0	0	2		

Table 60: Think of your four best friends (the friends you feel closest to). In the past year (12 months), how many of your best friends have: used synthetic marijuana (K2, spice) or bath salts?

Response	6	8	10	12	Total
0	99.1	95.5	88.0	84.6	92.7
1	0.9	1.8	6.0	7.7	
2	0.0	1.8	3.0	1.5	
3	0.0	0.9	3.0	0.0	
4	0.0	0.0	0.0	6.2	
N of Valid	107	112	100	65	
N of Miss	2	0	0	0	

Table 61: Think of your four best friends (the friends you feel closest to). In the past year (12 months), how many of your best friends have: used LSD, cocaine, amphetamines, or other illegal drugs?

Response	6	8	10	12	Total
0	98.1	96.4	87.9	84.4	92.7
1	0.9	1.8	5.1	7.8	3.4
2	0.9	1.8	5.1	3.1	2.
3	0.0	0.0	0.0	0.0	(
4	0.0	0.0	2.0	4.7	
N of Valid	108	112	99	64	
N of Miss	1	0	1	1	

Table 62: Think of your four best friends (the friends you feel closest to). In the past year (12 months), how many of your best friends have: been bullied?

Response	6	8	10	12	Total	
0	45.7	49.5	47.0	64.1	50.3	
1	28.6	19.8	24.0	15.6	22.6	
2	11.4	13.5	12.0	14.1	12.6	
3	4.8	5.4	2.0	4.7	4.2	
4	9.5	11.7	15.0	1.6	10.3	
N of Valid	105	111	100	64	380	
N of Miss	4	1	0	1	6	

Table 63: Think of your four best friends (the friends you feel closest to). In the past year (12 months), how many of your best friends have: been suspended from school?

Response	6	8	10	12	Total		
0	74.1	73.2	73.0	75.4	73.8		
1	20.4	10.7	13.0	13.8	14.5		
2	2.8	10.7	9.0	7.7	7.5		
3	0.9	3.6	2.0	1.5	2.1		
4	1.9	1.8	3.0	1.5	2.1		
N of Valid	108	112	100	65	385		
N of Miss	1	0	0	0	1		

Table 64: Think of your four best friends (the friends you feel closest to). In the past year (12 months), how many of your best friends have: carried a handgun?

Response	6	8	10	12	Total
0	89.8	96.4	94.0	87.7	92.5
1	6.5	1.8	4.0	6.2	4.4
2	0.9	0.9	1.0	1.5	1
3	0.0	0.0	1.0	1.5	
4	2.8	0.9	0.0	3.1	
N of Valid	108	112	100	65	
N of Miss	1	0	0	0	

Table 65: Think of your four best friends (the friends you feel closest to). In the past year (12 months), how many of your best friends have: sold illegal drugs?

Response	6	8	10	12	Total
0	98.1	91.7	89.0	76.6	90.3
1	0.9	2.8	6.0	9.4	4.2
2	0.9	3.7	1.0	7.8	2.9
3	0.0	0.9	2.0	3.1	1.3
4	0.0	0.9	2.0	3.1	1.3
N of Valid	107	109	100	64	380
N of Miss	2	3	0	1	6

Table 66: Think of your four best friends (the friends you feel closest to). In the past year (12 months), how many of your best friends have: regularly attended religious services?

Response	6	8	10	12	Total		
0	24.8	16.5	14.0	36.9	21.6		
1	7.6	13.8	17.0	15.4	13.2		
2	9.5	16.5	21.0	20.0	16.4		
3	13.3	20.2	20.0	15.4	17.4		
4	44.8	33.0	28.0	12.3	31.4		
N of Valid	105	109	100	65	379		
N of Miss	4	3	0	0	7		

Table 67: Think of your four best friends (the friends you feel closest to). In the past year (12 months), how many of your best friends have: stolen or tried to steal a motor vehicle such as a car or motorcycle?

Response	6	8	10	12	Total
0	100.0	96.4	87.0	96.9	95.1
1	0.0	1.8	9.0	1.5	3.1
2	0.0	0.9	3.0	1.5	1
3	0.0	0.9	0.0	0.0	
4	0.0	0.0	1.0	0.0	
N of Valid	107	112	100	65	
N of Miss	2	0	0	0	

Table 68: Think of your four best friends (the friends you feel closest to). In the past year (12 months), how many of your best friends have: been arrested?

Response 6	8	10	12	Total
0 97.2	89.2	86.0	89.2	90.6
1 1.9	9.0	8.0	7.7	6.5
2 0.0	1.8	4.0	3.1	2.1
3 0.0	0.0	2.0	0.0	0.5
4 0.9	0.0	0.0	0.0	0.3
N of Valid 108	111	100	65	384
N of Miss 1	1	0	0	2

Table 69: Think of your four best friends (the friends you feel closest to). In the past year (12 months), how many of your best friends have: dropped out of school?

Response	6	8	10	12	Total
0	95.4	95.5	95.0	85.9	93.8
1	4.6	4.5	4.0	9.4	5
2	0.0	0.0	0.0	3.1	
3	0.0	0.0	1.0	1.6	
4	0.0	0.0	0.0	0.0	
N of Valid	108	112	100	64	I
N of Miss	1	0	0	1	

Table 70: Think of your four best friends (the friends you feel closest to). In the past year (12 months), how many of your best friends have: been members of a gang?

Response	6	8	10	12	Total
0	93.4	97.3	93.0	90.8	94.0
1	3.8	0.9	5.0	4.6	3
2	0.9	1.8	0.0	0.0	
3	0.0	0.0	1.0	1.5	
4	1.9	0.0	1.0	3.1	
N of Valid	106	111	100	65	
N of Miss	3	1	0	0	

Table 71: How old were you when you first: smoked marijuana?

Response	6	8	10	12	Total
Never	99.1	93.7	85.0	58.5	86.9
10 or younger	0.0	1.8	1.0	1.5	1.0
11	0.9	0.9	2.0	1.5	1.3
12	0.0	0.0	3.0	7.7	2.1
13	0.0	3.6	1.0	4.6	2.1
14	0.0	0.0	4.0	6.2	2.1
15	0.0	0.0	4.0	4.6	1.8
16	0.0	0.0	0.0	9.2	1.6
17 or older	0.0	0.0	0.0	6.2	1.0
N of Valid	106	111	100	65	382
N of Miss	3	1	0	0	4

Table 72: How old were you when you first: smoked a cigarette, even just a puff?

Response	6	8	10	12	Total
Never	95.3	79.5	69.0	44.6	75.2
10 or younger	3.8	9.8	11.0	9.2	8.4
11	0.9	0.9	4.0	6.2	
12	0.0	3.6	2.0	1.5	
13	0.0	3.6	4.0	6.2	
14	0.0	1.8	2.0	6.2	
15	0.0	0.9	6.0	7.7	
16	0.0	0.0	2.0	7.7	
17 or older	0.0	0.0	0.0	10.8	
N of Valid	106	112	100	65	
N of Miss	3	0	0	0	

Table 73: How old were you when you first: had more than a sip or two of beer, wine or hard liquor (for example, vodka, whiskey, or gin)?

Response	6	8	10	12	Total	
Never	84.0	65.8	49.0	25.0	59.6	
10 or younger	8.5	9.9	10.0	10.9	9.7	
11	6.6	8.1	4.0	3.1	5.8	
12	0.9	9.0	7.0	3.1	5.2	
13	0.0	4.5	6.0	7.8	4.2	
14	0.0	2.7	10.0	18.8	6.6	
15	0.0	0.0	9.0	10.9	4.2	
16	0.0	0.0	5.0	12.5	3.4	
17 or older	0.0	0.0	0.0	7.8	1.3	
N of Valid	106	111	100	64	381	
N of Miss	3	1	0	1	5	

Table 74: How old were you when you first: began drinking alcoholic beverages regularly, that is, at least once or twice a month?

Response	6	8	10	12	Total
Never	99.1	93.8	89.0	64.6	89.0
10 or younger	0.0	1.8	0.0	0.0	0.5
11	0.9	0.9	0.0	0.0	0.
12	0.0	1.8	0.0	3.1	1
13	0.0	1.8	2.0	1.5	
14	0.0	0.0	3.0	4.6	
15	0.0	0.0	4.0	6.2	
16	0.0	0.0	2.0	9.2	
17 or older	0.0	0.0	0.0	10.8	
N of Valid	106	112	100	65	
N of Miss	3	0	0	0	

Table 75: How old were you when you first: used Daztrex?

Response	6	8	10	12	Total	
Never	100.0	100.0	100.0	100.0	100.0	
10 or younger	0.0	0.0	0.0	0.0	0.0	
11	0.0	0.0	0.0	0.0	0.0	
12	0.0	0.0	0.0	0.0	0.0	
13	0.0	0.0	0.0	0.0	0.0	
14	0.0	0.0	0.0	0.0	0.0	
15	0.0	0.0	0.0	0.0	0.0	
16	0.0	0.0	0.0	0.0	0.0	
17 or older	0.0	0.0	0.0	0.0	0.0	
N of Valid	103	112	100	65	380	
N of Miss	6	0	0	0	6	

Table 76: How old were you when you first: got suspended from school?

Response	6	8	10	12	Total
Never	88.6	87.5	79.0	76.9	83.8
10 or younger	8.6	3.6	5.0	9.2	6.3
11	2.9	3.6	3.0	1.5	2.9
12	0.0	1.8	3.0	0.0	1.3
13	0.0	3.6	1.0	3.1	1.8
14	0.0	0.0	3.0	4.6	1.
15	0.0	0.0	3.0	0.0	0
16	0.0	0.0	3.0	1.5	
17 or older	0.0	0.0	0.0	3.1	
N of Valid	105	112	100	65	
N of Miss	4	0	0	0	

Table 77: How old were you when you first: got arrested?

Response	6	8	10	12	Total
Never	100.0	98.2	96.0	89.2	96.6
10 or younger	0.0	0.9	0.0	1.5	0.5
11	0.0	0.0	1.0	0.0	0.3
12	0.0	0.9	0.0	0.0	0.3
13	0.0	0.0	1.0	1.5	0.5
14	0.0	0.0	2.0	1.5	0.8
15	0.0	0.0	0.0	0.0	0.0
16	0.0	0.0	0.0	4.6	0.8
17 or older	0.0	0.0	0.0	1.5	0.3
N of Valid	106	111	99	65	381
N of Miss	3	1	1	0	5

Table 78: How old were you when you first: carried a handgun?

Response	6	8	10	12	Total
Never	90.6	93.6	93.9	93.8	92.9
10 or younger	4.7	2.7	0.0	1.5	2.4
11	4.7	1.8	3.0	0.0	2.
12	0.0	0.9	0.0	0.0	(
13	0.0	0.9	0.0	0.0	
14	0.0	0.0	0.0	0.0	
15	0.0	0.0	3.0	1.5	
16	0.0	0.0	0.0	1.5	
17 or older	0.0	0.0	0.0	1.5	I
N of Valid	106	110	99	65	
N of Miss	3	2	1	0	

Table 79: How old were you when you first: used e-cigarettes, e-cigars, or e-hookahs?

Response	6	8	10	12	Total
Never	98.1	90.2	77.8	63.1	84.6
10 or younger	0.9	0.9	0.0	0.0	0.5
11	0.9	0.9	0.0	0.0	0.5
12	0.0	2.7	2.0	0.0	1.3
13	0.0	4.5	4.0	3.1	2.9
14	0.0	0.0	4.0	4.6	1.8
15	0.0	0.9	8.1	4.6	3.1
16	0.0	0.0	4.0	18.5	4.2
17 or older	0.0	0.0	0.0	6.2	1.0
N of Valid	106	112	99	65	382
N of Miss	3	0	1	0	4

Table 80: How old were you when you first: belonged to a gang?

Response	6	8	10	12	Total
Never	98.1	97.3	98.0	93.8	97.1
10 or younger	0.0	0.0	0.0	1.5	0.3
11	1.9	1.8	0.0	0.0	1.0
12	0.0	0.0	0.0	0.0	0.
13	0.0	0.0	1.0	0.0	0
14	0.0	0.9	1.0	3.1	1
15	0.0	0.0	0.0	0.0	(
16	0.0	0.0	0.0	1.5	
17 or older	0.0	0.0	0.0	0.0	
N of Valid	106	111	100	65	
N of Miss	3	1	0	0	

Table 81: How old were you when you first: used prescription drugs not prescribed to you?

Response	6	8	10	12	Total
Never	100.0	98.2	90.0	78.5	93.2
10 or younger	0.0	0.9	0.0	1.5	0.5
11	0.0	0.0	0.0	0.0	0.0
12	0.0	0.9	0.0	0.0	0.3
13	0.0	0.0	3.0	3.1	1.3
14	0.0	0.0	1.0	3.1	0.8
15	0.0	0.0	5.0	4.6	2.1
16	0.0	0.0	1.0	4.6	1.0
17 or older	0.0	0.0	0.0	4.6	0.8
N of Valid	106	112	100	65	383
N of Miss	3	0	0	0	3

Table 82: How wrong do you think it is for someone your age to: take a handgun to school?

Response	6	8	10	12	Total
Very wrong	88.0	85.7	83.0	83.1	85.2
Wrong	10.2	9.8	13.0	10.8	10.9
A little bit wrong	0.0	3.6	3.0	3.1	2.3
Not at all wrong	1.9	0.9	1.0	3.1	1.6
N of Valid	108	112	100	65	385
N of Miss	1	0	0	0	1

Table 83: How wrong do you think it is for someone your age to: steal anything?

Response	6	8	10	12	Total
Very wrong	76.9	71.4	72.0	78.5	74.3
Wrong	17.6	25.0	20.0	16.9	20.3
A little bit wrong	3.7	3.6	7.0	1.5	4.2
Not at all wrong	1.9	0.0	1.0	3.1	1.3
N of Valid	108	112	100	65	385
N of Miss	1	0	0	0	1

Table 84: How wrong do you think it is for someone your age to: pick a fight with someone?

Response	6	8	10	12	Total	
Very wrong	61.1	41.4	41.0	47.6	47.9	
Wrong	30.6	31.5	32.0	25.4	30.4	
A little bit wrong	5.6	22.5	23.0	19.0	17.3	
Not at all wrong	2.8	4.5	4.0	7.9	4.5	
N of Valid	108	111	100	63	382	
N of Miss	1	1	0	2	4	

Table 85: How wrong do you think it is for someone your age to: attack someone with the idea of seriously hurting them?

Response	6	8	10	12	Total
Very wrong	89.7	78.4	75.0	72.3	79.6
Wrong	7.5	14.4	15.0	15.4	12.8
A little bit wrong	1.9	4.5	8.0	7.7	5.2
Not at all wrong	0.9	2.7	2.0	4.6	2.3
N of Valid	107	111	100	65	383
N of Miss	2	1	0	0	3

Table 86: How wrong do you think it is for someone your age to: stay away from school all day when their parents think they are at school?

Response	6	8	10	12	Total
Very wrong	87.9	64.3	57.0	43.8	65.5
Wrong	6.5	26.8	30.0	29.7	22.5
A little bit wrong	4.7	5.4	9.0	17.2	8.1
Not at all wrong	0.9	3.6	4.0	9.4	3.9
N of Valid	107	112	100	64	383
N of Miss	2	0	0	1	3

Table 87: How wrong do you think it is for someone your age to: drink beer, wine or hard liquor (for example, vodka, whiskey, or gin) regularly?

Response	6	8	10	12	Total
Very wrong	88.8	74.1	47.0	36.9	64.8
Wrong	8.4	12.5	24.0	27.7	16.9
A little bit wrong	0.9	10.7	21.0	13.8	11.2
Not at all wrong	1.9	2.7	8.0	21.5	7.0
N of Valid	107	112	100	65	384
N of Miss	2	0	0	0	2

Table 88: How wrong do you think it is for someone your age to: smoke cigarettes?

Response	6	8	10	12	Total			
Very wrong	90.7	80.4	61.0	40.0	71.4			
Wrong	5.6	9.8	20.0	21.5	13.3			
A little bit wrong	0.9	8.0	13.0	16.9	8.9			
Not at all wrong	2.8	1.8	6.0	21.5	6.5			
N of Valid	107	112	100	65	384			
N of Miss	2	0	0	0	2			

Table 89: How wrong do you think it is for someone your age to: smoke marijuana?

Response	6	8	10	12	Total
Very wrong	93.5	83.0	64.0	49.2	75.3
Wrong	4.7	6.2	15.0	21.5	10.7
A little bit wrong	0.0	6.2	11.0	9.2	6.2
Not at all wrong	1.9	4.5	10.0	20.0	7.8
N of Valid	107	112	100	65	384
N of Miss	2	0	0	0	2

Table 90: How wrong do you think it is for someone your age to: use prescription drugs or non-prescription drugs for the purpose of getting high?

Response	6	8	10	12	Total
Very wrong	93.4	89.3	82.0	73.8	85.9
Wrong	4.7	5.4	12.0	12.3	8.1
A little bit wrong	0.0	2.7	2.0	6.2	2.3
Not at all wrong	1.9	2.7	4.0	7.7	3.7
N of Valid	106	112	100	65	383
N of Miss	3	0	0	0	3

Table 91: How wrong do you think it is for someone your age to: use synthetic marijuana (K2, spice) or bath salts?

Response	6	8	10	12	Total
Very wrong	96.3	89.3	84.0	78.5	88.0
Wrong	1.9	8.0	10.0	9.2	7.0
A little bit wrong	0.0	1.8	4.0	6.2	2.6
Not at all wrong	1.9	0.9	2.0	6.2	2.3
N of Valid	107	112	100	65	384
N of Miss	2	0	0	0	2

Table 92: How wrong do you think it is for someone your age to: use LSD, cocaine, amphetamines or another illegal drug?

Response	6	8	10	12	Total
Very wrong	95.3	92.9	89.0	83.1	90.9
Wrong	1.9	5.4	8.0	10.8	6.0
A little bit wrong	0.9	0.9	2.0	0.0	1.0
Not at all wrong	1.9	0.9	1.0	6.2	2
N of Valid	107	112	100	65	
N of Miss	2	0	0	0	

Table 93: How wrong do you think it is for someone your age to: use e-cigarettes, e-cigars or e-hookahs?

Response	6	8	10	12	Total	
Very wrong	90.6	80.4	59.0	44.6	71.5	
Wrong	3.8	9.8	13.0	18.5	10.4	
A little bit wrong	3.8	5.4	18.0	13.8	9.7	
Not at all wrong	1.9	4.5	10.0	23.1	8.4	
N of Valid	106	112	100	65	383	
N of Miss	3	0	0	0	3	

Table 94: At school during the past 12 months, did you receive help from the resource teacher, speech therapist or other special education teacher?

Response	6	8	10	12	Total	
No	71.6	85.9	87.6	93.1	83.3	
Yes	28.4	14.1	12.4	6.9	16.7	
N of Valid	102	99	89	58	348	
N of Miss	7	13	11	7	38	

Table 95: How many times in the past year (12 months) have you: been suspended from school?

Response	6	8	10	12	Total
Never	94.3	88.4	93.0	90.8	91.6
1 to 2 times	5.7	10.7	7.0	7.7	7.8
3 to 5 times	0.0	0.9	0.0	0.0	0.3
6 to 9 times	0.0	0.0	0.0	0.0	0.0
10 to 19 times	0.0	0.0	0.0	1.5	0.3
20 to 29 times	0.0	0.0	0.0	0.0	0.0
30 to 39 times	0.0	0.0	0.0	0.0	0.0
40+ times	0.0	0.0	0.0	0.0	0.0
N of Valid	106	112	100	65	383
N of Miss	3	0	0	0	3

Table 96: How many times in the past year (12 months) have you: carried a handgun?

Response	6	8	10	12	Total
Never	90.7	94.6	97.0	89.2	93.2
1 to 2 times	3.7	2.7	1.0	4.6	2.9
3 to 5 times	0.9	1.8	1.0	3.1	1
6 to 9 times	0.0	0.9	1.0	0.0	
10 to 19 times	0.0	0.0	0.0	1.5	
20 to 29 times	0.0	0.0	0.0	0.0	
30 to 39 times	0.9	0.0	0.0	0.0	
40+ times	3.7	0.0	0.0	1.5	
N of Valid	107	112	100	65	
N of Miss	2	0	0	0	

Table 97: How many times in the past year (12 months) have you: sold illegal drugs?

Response	6	8	10	12	Total
Never	100.0	97.3	92.9	86.2	95.0
1 to 2 times	0.0	1.8	1.0	6.2	1.8
3 to 5 times	0.0	0.9	2.0	1.5	:
6 to 9 times	0.0	0.0	3.0	0.0	
10 to 19 times	0.0	0.0	0.0	0.0	
20 to 29 times	0.0	0.0	1.0	0.0	
30 to 39 times	0.0	0.0	0.0	0.0	
40+ times	0.0	0.0	0.0	6.2	
N of Valid	106	112	99	65	
N of Miss	3	0	1	0	

Table 98: How many times in the past year (12 months) have you: stolen or tried to steal a motor vehicle such as a car or motorcycle?

Response	6	8	10	12	Tota
Never	99.1	97.3	97.0	98.5	Г
1 to 2 times	0.9	0.9	3.0	0.0	
3 to 5 times	0.0	1.8	0.0	0.0	
6 to 9 times	0.0	0.0	0.0	1.5	
10 to 19 times	0.0	0.0	0.0	0.0	
20 to 29 times	0.0	0.0	0.0	0.0	
30 to 39 times	0.0	0.0	0.0	0.0	
40+ times	0.0	0.0	0.0	0.0	
N of Valid	107	112	100	65	
N of Miss	2	0	0	0	

Table 99: How many times in the past year (12 months) have you: participated in clubs, organizations or activities at school?

Response	6	8	10	12	Total	
Never	33.0	25.2	22.0	27.7	26.9	
1 to 2 times	23.3	16.2	18.0	10.8	17.7	
3 to 5 times	15.5	8.1	11.0	10.8	11.3	
6 to 9 times	5.8	3.6	8.0	9.2	6.3	
10 to 19 times	7.8	8.1	9.0	6.2	7.9	
20 to 29 times	1.9	5.4	3.0	4.6	3.7	
30 to 39 times	1.0	4.5	1.0	6.2	2.9	
40+ times	11.7	28.8	28.0	24.6	23.2	
N of Valid	103	111	100	65	379	
N of Miss	6	1	0	0	7	

Table 100: How many times in the past year (12 months) have you: been arrested?

Response	6	8	10	12	Total
Never	100.0	97.3	97.0	95.4	97.7
1 to 2 times	0.0	1.8	2.0	3.1	1.6
3 to 5 times	0.0	0.9	0.0	1.5	0.5
6 to 9 times	0.0	0.0	1.0	0.0	0.3
10 to 19 times	0.0	0.0	0.0	0.0	0.0
20 to 29 times	0.0	0.0	0.0	0.0	0.0
30 to 39 times	0.0	0.0	0.0	0.0	0.0
40+ times	0.0	0.0	0.0	0.0	0.0
N of Valid	107	112	100	65	384
N of Miss	2	0	0	0	

Table 101: How many times in the past year (12 months) have you: attacked someone with the idea of seriously hurting them?

Response	6	8	10	12	Total
Never	94.4	90.2	90.0	89.2	91.1
1 to 2 times	5.6	6.2	8.0	9.2	7
3 to 5 times	0.0	0.0	2.0	0.0	
6 to 9 times	0.0	2.7	0.0	0.0	
10 to 19 times	0.0	0.0	0.0	0.0	
20 to 29 times	0.0	0.9	0.0	0.0	
30 to 39 times	0.0	0.0	0.0	0.0	
40+ times	0.0	0.0	0.0	1.5	
N of Valid	107	112	100	65	
N of Miss	2	0	0	0	

Table 102: How many times in the past year (12 months) have you: been drunk or high at school?

Response	6	8	10	12	Total	
Never	98.1	95.5	93.0	78.5	92.7	
1 to 2 times	1.9	1.8	2.0	4.6	2.3	
3 to 5 times	0.0	2.7	1.0	6.2	2.1	
6 to 9 times	0.0	0.0	1.0	3.1	0.8	
10 to 19 times	0.0	0.0	2.0	0.0	0.5	
20 to 29 times	0.0	0.0	0.0	1.5	0.3	
30 to 39 times	0.0	0.0	0.0	1.5	0.3	
40+ times	0.0	0.0	1.0	4.6	1.0	
N of Valid	107	112	100	65	384	
N of Miss	2	0	0	0	2	

Table 103: How many times in the past year (12 months) have you: taken a handgun to school?

Response	6	8	10	12	Total
Never	100.0	100.0	99.0	98.4	99.5
1 to 2 times	0.0	0.0	0.0	0.0	0.
3 to 5 times	0.0	0.0	0.0	0.0	
6 to 9 times	0.0	0.0	1.0	0.0	
10 to 19 times	0.0	0.0	0.0	1.6	
20 to 29 times	0.0	0.0	0.0	0.0	
30 to 39 times	0.0	0.0	0.0	0.0	
40+ times	0.0	0.0	0.0	0.0	
N of Valid	107	112	100	64	
N of Miss	2	0	0	1	

Table 104: Are you currently on probation, or assigned a probation officer with Juvenile Court?

Response	6	8	10	12	Total	
No	99.0	99.0	97.8	98.4	98.6	
Yes	1.0	1.0	2.2	1.6	1.4	
N of Valid	97	101	92	64	354	
N of Miss	12	11	8	1	32	

Table 105: Have you ever belonged to a gang?

Response	6	8	10	12	Total	
No	96.3	93.8	97.0	93.8	95.3	
No, but would like to	1.9	3.6	1.0	0.0	1.8	
Yes, in the past	1.9	1.8	1.0	1.5	1.6	
Yes, belong now	0.0	0.0	1.0	4.6	1.0	
Yes, but would like to get out	0.0	0.9	0.0	0.0	0.3	
N of Valid	107	112	99	65	383	
N of Miss	2	0	1	0	3	

Table 106: If you have ever belonged to a gang, did that gang have a name?

Response	6	8	10	12	Total
No	7.5	2.8	8.1	19.0	8.2
Yes	0.9	2.8	2.0	4.8	2.4
I have never belonged to a gang	91.6	94.4	89.9	76.2	89.4
N of Valid	107	108	99	63	377
N of Miss	2	4	1	2	9

Table 107: You are at a party at someone's house, and one of your friends offers you a drink containing alcohol. What would you say or do?

Response	6	8	10	12	Total
Drink it	1.9	12.6	28.6	46.2	19.4
Tell your friend, 'No thanks, I don't drink'	58.9	53.2	35.7	27.7	45.9
and suggest that you and your friend go					
and do something else					
Just say, 'No thanks' and walk away	28.0	24.3	24.5	21.5	24.9
Make up a good excuse, tell your friend	11.2	9.9	11.2	4.6	9.7
you had something else to do, and leave					
N of Valid	107	111	98	65	381
N of Miss	2	1	2	0	5

Table 108: How often do you attend religious services or activities?

Response	6	8	10	12	Total	
Never	9.4	6.3	7.0	15.4	8.9	
Rarely	13.2	17.1	15.0	27.7	17.3	
1-2 Times a Month	8.5	9.9	23.0	23.1	15.2	
About Once a Week or More	68.9	66.7	55.0	33.8	58.6	
N of Valid	106	111	100	65	382	
N of Miss	3	1	0	0	4	

Table 109: I think sometimes it's okay to cheat at school.

Response	6	8	10	12	Total
NO!	77.6	44.6	26.0	15.4	44.0
no	16.8	42.9	48.0	38.5	36.2
yes	4.7	11.6	24.0	38.5	17.4
YES!	0.9	0.9	2.0	7.7	2.3
N of Valid	107	112	100	65	384
N of Miss	2	0	0	0	2

Table 110: It is important to think before you act.

Response	6	8	10	12	Total	
NO!	1.9	2.7	1.0	1.5	1.8	
no	1.9	3.6	3.0	6.2	3.4	
yes	17.8	33.0	38.0	47.7	32.6	
YES!	78.5	60.7	58.0	44.6	62.2	
N of Valid	107	112	100	65	384	
N of Miss	2	0	0	0	2	

Table 111: Sometimes I think that life is not worth it.

Response	6	8	10	12	Total	
NO!	58.5	44.1	43.4	39.1	47.1	
no	21.7	20.7	20.2	25.0	21.6	
yes	14.2	27.9	28.3	28.1	24.2	
YES!	5.7	7.2	8.1	7.8	7.1	
N of Valid	106	111	99	64	380	
N of Miss	3	1	1	1	6	

Table 112: At times I think I am no good at all.

Response	6	8	10	12	Total	
NO!	40.6	29.5	31.6	32.3	33.6	
no	27.4	20.5	27.6	23.1	24.7	
yes	23.6	36.6	26.5	36.9	30.4	
YES!	8.5	13.4	14.3	7.7	11.3	
N of Valid	106	112	98	65	381	
N of Miss	3	0	2	0	5	

Table 113: All in all, I am inclined to think that I am a failure.

Response	6	8	10	12	Total	
NO!	57.5	41.1	43.0	38.5	45.7	
no	26.4	30.4	30.0	33.8	29.8	
yes	12.3	17.9	20.0	21.5	17.5	
YES!	3.8	10.7	7.0	6.2	7.0	
N of Valid	106	112	100	65	383	
N of Miss	3	0	0	0	3	

Table 114: In the past year, have you felt depressed or sad MOST days, even if you felt okay sometimes?

Response	6	8	10	12	Total	
NO!	33.6	35.7	30.0	24.6	31.8	
no	27.1	19.6	25.0	24.6	24.0	
yes	28.0	32.1	28.0	36.9	30.7	
YES!	11.2	12.5	17.0	13.8	13.5	
N of Valid	107	112	100	65	384	
N of Miss	2	0	0	0	2	

Table 115: It is all right to beat up people if they start the fight.

Response	6	8	10	12	Total	
NO!	67.9	34.8	30.3	26.6	41.5	
no	12.3	25.9	21.2	17.2	19.4	
yes	15.1	27.7	29.3	29.7	24.9	
YES!	4.7	11.6	19.2	26.6	14.2	
N of Valid	106	112	99	64	381	
N of Miss	3	0	1	1	5	

Table 116: I think it is okay to take something without asking if you can get away with it.

Response	6	8	10	12	Total		
NO!	84.1	67.6	65.0	54.7	69.4		
no	12.1	29.7	28.0	37.5	25.7		
yes	2.8	1.8	6.0	4.7	3.7		
YES!	0.9	0.9	1.0	3.1	1.3		
N of Valid	107	111	100	64	382		
N of Miss	2	1	0	1	4		

Table 117: Where do you get the most information about living a drug and alcohol free life? Parents/guardians

Response	6	8	10	12	Total	
All the time	55.9	40.2	42.9	43.1	45.6	
Most	21.6	31.2	21.4	27.7	25.5	
Some	6.9	15.2	26.5	16.9	16.2	
Very little	15.7	13.4	9.2	12.3	12.7	
N of Valid	102	112	98	65	377	
N of Miss	7	0	2	0	9	

Table 118: Where do you get the most information about living a drug and alcohol free life? Friends

Response	6	8	10	12	Total	
All the time	26.7	15.2	10.2	10.9	16.3	
Most	18.8	12.5	13.3	12.5	14.4	
Some	17.8	30.4	36.7	31.2	28.8	
Very little	36.6	42.0	39.8	45.3	40.5	
N of Valid	101	112	98	64	375	
N of Miss	8	0	2	1	11	

Table 119: Where do you get the most information about living a drug and alcohol free life? Family members

Response	6	8	10	12	Total	
All the time	45.6	33.0	30.9	23.4	34.3	
Most	23.3	27.7	24.7	31.2	26.3	
Some	15.5	25.0	30.9	23.4	23.7	
Very little	15.5	14.3	13.4	21.9	15.7	
N of Valid	103	112	97	64	376	
N of Miss	6	0	3	1	10	

Table 120: Where do you get the most information about living a drug and alcohol free life? School

Response	6	8	10	12	Total	
All the time	70.6	52.7	43.9	41.5	53.3	
Most	12.7	29.5	20.4	33.8	23.3	
Some	5.9	12.5	22.4	15.4	13.8	
Very little	10.8	5.4	13.3	9.2	9.5	
N of Valid	102	112	98	65	377	
N of Miss	7	0	2	0	9	

Table 121: Where do you get the most information about living a drug and alcohol free life? Internet

Response	6	8	10	12	Total
All the time	12.1	12.5	12.2	9.4	11.8
Most	19.2	17.0	12.2	18.8	16.6
Some	18.2	23.2	40.8	25.0	26.8
Very little	50.5	47.3	34.7	46.9	44.8
N of Valid	99	112	98	64	373
N of Miss	10	0	2	1	13

Table 122: Where do you get the most information about living a drug and alcohol free life? TV

Response	6	8	10	12	Total	
All the time	26.7	15.2	15.3	10.9	17.6	
Most	19.8	17.0	12.2	15.6	16.3	
Some	16.8	31.2	37.8	32.8	29.3	
Very little	36.6	36.6	34.7	40.6	36.8	
N of Valid	101	112	98	64	375	
N of Miss	8	0	2	1	11	

Table 123: Where do you get the most information about living a drug and alcohol free life? Social media

Response	6	8	10	12	Total	
All the time	15.5	12.6	11.2	9.4	12.4	
Most	8.2	11.7	10.2	14.1	10.8	
Some	21.6	23.4	35.7	31.2	27.6	
Very little	54.6	52.3	42.9	45.3	49.2	
N of Valid	97	111	98	64	370	
N of Miss	12	1	2	1	16	

Table 124: How much do you think people risk harming themselves (physically or in other ways) if they: smoked one or more packs of cigarettes per day?

Response	6	8	10	12	Total
No risk	4.6	5.4	3.0	4.7	4.4
Slight risk	5.6	3.6	8.0	7.8	6.0
Moderate risk	19.4	20.5	26.0	18.8	21.4
Great risk	70.4	70.5	63.0	68.8	68.2
N of Valid	108	112	100	64	384
N of Miss	1	0	0	1	2

Table 125: How much do you think people risk harming themselves (physically or in other ways) if they: try marijuana once or twice?

Response	6	8	10	12	Total		
No risk	7.4	17.9	25.0	50.0	22.1		
Slight risk	17.6	26.8	32.0	25.0	25.3		
Moderate risk	20.4	22.3	21.0	7.8	19.0		
Great risk	54.6	33.0	22.0	17.2	33.6		
N of Valid	108	112	100	64	384		
N of Miss	1	0	0	1	2		

Table 126: How much do you think people risk harming themselves (physically or in other ways) if they: smoke marijuana once or twice a week?

Response	6	8	10	12	Total	
No risk	9.3	15.3	18.4	31.7	17.1	
Slight risk	8.3	10.8	16.3	15.9	12.4	
Moderate risk	13.9	24.3	29.6	28.6	23.4	
Great risk	68.5	49.5	35.7	23.8	47.1	
N of Valid	108	111	98	63	380	
N of Miss	1	1	2	2	6	

Table 127: How much do you think people risk harming themselves (physically or in other ways) if they: take one or two drinks of an alcoholic beverage (beer, wine, liquor) nearly every day?

Response	6	8	10	12	Total	
No risk	7.4	10.8	10.0	20.3	11.2	
Slight risk	17.6	19.8	33.0	32.8	24.8	
Moderate risk	21.3	21.6	33.0	28.1	25.6	
Great risk	53.7	47.7	24.0	18.8	38.4	
N of Valid	108	111	100	64	383	
N of Miss	1	1	0	1	3	

Table 128: How much do you think people risk harming themselves (physically or in other ways) if they: have five or more drinks of an alcoholic beverage once or twice a weekend?

Response	6	8	10	12	Total
No risk	5.6	6.2	7.0	9.4	6.8
Slight risk	11.1	13.4	12.0	18.8	13.3
Moderate risk	20.4	21.4	45.0	28.1	28.4
Great risk	63.0	58.9	36.0	43.8	51.6
N of Valid	108	112	100	64	384
N of Miss	1	0	0	1	2

Table 129: How much do you think people risk harming themselves (physically or in other ways) if they: use prescription drugs that are not prescribed to them?

Response	6	8	10	12	Total		
No risk	5.6	4.5	2.0	6.2	4.4		
Slight risk	2.8	3.6	10.0	9.4	6.0		
Moderate risk	16.7	17.9	19.0	17.2	17.7		
Great risk	75.0	74.1	69.0	67.2	71.9		
N of Valid	108	112	100	64	384	 	
N of Miss	1	0	0	1	2		

Table 130: How much do you think people risk harming themselves (physically or in other ways) if they: use non-prescription drugs to get high?

Response	6	8	10	12	Total
No risk	5.6	4.5	4.0	4.7	4.7
Slight risk	1.9	3.6	7.0	7.8	4.7
Moderate risk	12.0	13.4	21.0	15.6	15.4
Great risk	80.6	78.6	68.0	71.9	75.3
N of Valid	108	112	100	64	384
N of Miss	1	0	0	1	2

Table 131: How much do you think people risk harming themselves (physically or in other ways) if they: use e-cigarettes, e-cigars, or e-hookahs?

Response	6	8	10	12	Total
No risk	10.2	14.3	14.1	34.4	16.4
Slight risk	12.0	15.2	30.3	28.1	20.4
Moderate risk	25.0	26.8	29.3	20.3	25.8
Great risk	52.8	43.8	26.3	17.2	37.3
N of Valid	108	112	99	64	383
N of Miss	1	0	1	1	3

Table 132: Have you ever used smokeless tobacco (chew, snuff, plug, dipping tobacco, or chewing tobacco)?

Response	6	8	10	12	Total	
Never	93.5	84.8	86.0	74.6	85.9	
Once or Twice	6.5	7.1	9.0	6.3	7.3	
Once in a while but not regularly	0.0	4.5	2.0	6.3	2.9	
Regularly in the past	0.0	1.8	0.0	0.0	0.5	
Regularly now	0.0	1.8	3.0	12.7	3.4	
N of Valid	107	112	100	63	382	
N of Miss	2	0	0	2	4	

Table 133: How often have you used smokeless tobacco during the past 30 days?

Response	6	8	10	12	Total
Not at all	99.1	94.6	93.9	82.5	93.7
Once or twice	0.9	3.6	2.0	4.8	2.6
Once or twice per week	0.0	0.0	1.0	0.0	0.3
Three to five times per week	0.0	0.9	1.0	0.0	0.5
About once a day	0.0	0.0	0.0	1.6	0.3
More than once a day	0.0	0.9	2.0	11.1	2.6
N of Valid	106	112	99	63	380
N of Miss	3	0	1	2	6

Table 134: Have you ever smoked cigarettes?

Response	6	8	10	12	Total
Never	95.3	78.6	72.0	47.6	76.4
Once or Twice	3.7	15.2	13.0	19.0	12.0
Once in a while but not regularly	0.0	3.6	10.0	17.5	6.5
Regularly in the past	0.9	2.7	2.0	9.5	3.1
Regularly now	0.0	0.0	3.0	6.3	1.8
N of Valid	107	112	100	63	382
N of Miss	2	0	0	2	4

Table 135: How frequently have you smoked cigarettes during the past 30 days?

Response	6	8	10	12	Total
Not at all	99.0	96.4	89.9	78.1	92.4
Less than one cigarette per day	1.0	1.8	6.1	9.4	3.9
One to five cigarettes per day	0.0	1.8	3.0	9.4	2.9
About one-half pack per day	0.0	0.0	0.0	3.1	0.5
About one pack per day	0.0	0.0	1.0	0.0	0.3
About one and one-half packs per day	0.0	0.0	0.0	0.0	0.
Two packs or more per day	0.0	0.0	0.0	0.0	(
N of Valid	105	112	99	64	
N of Miss	4	0	1	1	

Table 136: Which statement best describes rules about smoking inside your home or your family cars?

Response	6	8	10	12	Total	
Smoking is not allowed anywhere inside	67.3	58.6	59.0	69.8	63.0	
your home or cars						
Smoking is allowed in some places and at	10.6	13.5	12.0	14.3	12.4	
some times or in some cars						
Smoking is allowed anywhere inside the	1.9	7.2	8.0	3.2	5.3	
home or cars						
There are no rules about smoking inside	1.9	4.5	7.0	6.3	4.8	
the home or cars						
I don't know	18.3	16.2	14.0	6.3	14.6	
N of Valid	104	111	100	63	378	
N of Miss	5	1	0	2	8	

Table 137: Have you ever used e-cigrettes, e-cigars, or e-hookahs?

Response	6	8	10	12	Total
Never	97.1	85.7	78.0	57.1	82.1
Once or Twice	2.9	10.7	10.0	14.3	8.9
Once in a while but not regularly	0.0	0.9	9.0	14.3	5.0
Regularly in the past	0.0	1.8	3.0	6.3	2.4
Regularly now	0.0	0.9	0.0	7.9	1.6
N of Valid	105	112	100	63	380
N of Miss	4	0	0	2	6

Table 138: How frequently have you used e-cigarettes, e-cigars, or e-hookahs?

Response	6	8	10	12	Total
Not at all	99.0	95.5	85.7	73.0	90.2
Less than 10 puffs per day	0.0	3.6	12.2	15.9	6.9
10 to 50 puffs per day	1.0	0.0	2.0	11.1	2.6
About one-half cartomiser per day	0.0	0.9	0.0	0.0	0.3
About one cartomiser per day	0.0	0.0	0.0	0.0	0.0
About one and one-half cartomisers per	0.0	0.0	0.0	0.0	0.0
day					
Two cartomisers or more per day	0.0	0.0	0.0	0.0	0.0
N of Valid	105	112	98	63	378
N of Miss	4	0	2	2	

Table 139: During this school year, were you taught in any of your classes about the dangers of tobacco use?

Response	6	8	10	12	Total	
Never	10.4	21.6	36.0	42.2	25.7	
Rarely	5.7	17.1	23.0	21.9	16.3	
Sometimes	25.5	27.9	18.0	21.9	23.6	
Often	29.2	26.1	15.0	6.2	20.7	
Almost always	29.2	7.2	8.0	7.8	13.6	
N of Valid	106	111	100	64	381	
N of Miss	3	1	0	1	5	

Table 140: During the past 12 months, have you participated in any community activities to discourage people your age from using cigarettes, chewing tobacco, snuff, dip or cigars, e-cigarettes, e-cigars, or e-hookahs?

Response	6	8	10	12	Total	
Never	52.4	54.1	74.0	75.0	62.4	
Rarely	11.7	18.0	11.0	17.2	14.3	
Sometimes	23.3	21.6	11.0	6.2	16.7	
Often	3.9	4.5	1.0	0.0	2.6	
Almost always	8.7	1.8	3.0	1.6	4.0	
N of Valid	103	111	100	64	378	
N of Miss	6	1	0	1	8	

Table 141: Think back over the last two weeks. How many times have you had five or more alcoholic drinks in a row?

Response	6	8	10	12	Total
None	98.1	89.3	89.0	70.3	88.4
Once	1.0	5.4	4.0	7.8	4.2
Twice	0.0	1.8	4.0	12.5	3.7
3-5 times	1.0	1.8	3.0	7.8	2.9
6-9 times	0.0	0.9	0.0	0.0	0.3
10 or more times	0.0	0.9	0.0	1.6	0.5
N of Valid	104	112	100	64	380
N of Miss	5	0	0	1	6

Table 142: During the past 30 days, how many times did you ride in a car or other vehicle driven by someone who had been drinking alcohol or using drugs to get high?

Response	6	8	10	12	Total
0 times	88.3	80.2	84.0	87.7	84.7
1 time	4.9	7.2	5.0	3.1	5.3
2 or 3 times	2.9	7.2	6.0	4.6	5
4 or 5 times	1.0	3.6	2.0	1.5	
6 or more times	2.9	1.8	3.0	3.1	
N of Valid	103	111	100	65	
N of Miss	6	1	0	0	

Table 143: During the past 30 days, how many times did you drive a car or other vehicle when you had been drinking alcohol or using drugs to get high?

Response	6	8	10	12	Total	
I did not drive a car in the past 30 days	43.0	51.9	32.3	17.5	38.4	
0 times	55.0	44.3	65.6	68.3	57.0	
1 time	2.0	0.9	1.0	3.2	1.6	
2 or 3 times	0.0	0.9	0.0	4.8	1.1	
4 or 5 times	0.0	0.0	1.0	1.6	0.5	
6 or more times	0.0	1.9	0.0	4.8	1.4	
N of Valid	100	106	96	63	365	
N of Miss	9	6	4	2	21	

Table 144: If you drank alcohol (not just a sip or taste) in the past year, how did you usually get it?

Response	6	8	10	12	Total
I did not drink alcohol in the past year	95.0	82.0	66.0	48.4	75.7
I bought it myself with a fake ID	1.0	0.0	0.0	0.0	0.3
I bought it myself without a fake ID	0.0	0.0	0.0	1.6	0.3
I got it from someone I know age 21 or	1.0	7.2	6.2	25.8	8.4
older					
I got it from someone I know under age	0.0	1.8	5.2	4.8	2.7
21					
I got it from my brother or sister	0.0	0.0	1.0	1.6	0.5
I got it from home with my parents' per-	2.0	2.7	5.2	6.5	3.8
mission					
I got it from home without my parents'	0.0	2.7	8.2	1.6	3.2
permission					
I got it from another relative	0.0	1.8	6.2	1.6	2.4
A stranger bought it for me	0.0	0.0	0.0	1.6	0.3
I took it from a store or shop	0.0	0.0	0.0	0.0	0.0
Other	1.0	1.8	2.1	6.5	2.4
N of Valid	101	111	97	62	371
N of Miss	8	1	3	3	15

Table 145: If you drank alcohol (not just a sip or taste) in the past year, where did you usually drink it?

Response	6	8	10	12	Total
I did not drink alcohol in the past year	95.0	82.9	67.0	48.4	76.3
At my home	3.0	7.2	11.3	17.7	8.9
At someone else's home	1.0	9.0	13.4	24.2	10.5
At an open area like a park, beach, field,	1.0	0.9	7.2	6.5	3.5
back road, woods, or a street corner					
At a sporting event or concert	0.0	0.0	0.0	1.6	0.3
At a restaurant, bar, or a nightclub	0.0	0.0	1.0	1.6	0.5
At an empty building or a construction	0.0	0.0	0.0	0.0	0.0
site					
At a hotel/motel	0.0	0.0	0.0	0.0	0.0
An a car	0.0	0.0	0.0	0.0	0.0
At school	0.0	0.0	0.0	0.0	0.0
N of Valid	101	111	97	62	371
N of Miss	8	1	3	3	15

Table 146: How do you feel about someone your age having one or two drinks of an alcoholic beverage nearly every day?

Response	6	8	10	12	Total
Neither approve nor disapprove	19.0	27.3	29.6	41.3	28.0
Somewhat disapprove	4.0	16.4	24.5	19.0	15.6
Strongly disapprove	66.0	47.3	36.7	33.3	47.2
Don't know or can't say	11.0	9.1	9.2	6.3	9.2
N of Valid	100	110	98	63	371
N of Miss	9	2	2	2	15

Table 147: On how many occasions have you had alcoholic beverages (beer, wine or hard liquor) to drink in your lifetime - more than just a few sips?

Response	6	8	10	12	Total
0	92.9	73.0	57.1	36.5	67.9
1-2	3.0	10.8	17.3	9.5	10.2
3-5	2.0	4.5	5.1	7.9	4.6
6-9	1.0	3.6	2.0	7.9	3.2
10-19	1.0	3.6	12.2	15.9	7.
20-39	0.0	1.8	3.1	4.8	2
40	0.0	2.7	3.1	17.5	
N of Valid	99	111	98	63	
N of Miss	10	1	2	2	

Table 148: On how many occasions have you drunk one of more drinks of an alcoholic beverage during the past 30 days?

Response	6	8	10	12	Total
0	98.0	90.1	85.7	65.1	86.8
1-2	2.0	4.5	10.2	15.9	7.3
3-5	0.0	2.7	3.1	9.5	3.2
6-9	0.0	2.7	0.0	4.8	1.0
10-19	0.0	0.0	0.0	0.0	0.
20-39	0.0	0.0	1.0	0.0	0
40	0.0	0.0	0.0	4.8	
N of Valid	99	111	98	63	
N of Miss	10	1	2	2	

Table 149: On how many occasions have you used marijuana (grass, pot) or hashish (hash, hash oil) in your lifetime?

Response	6	8	10	12	Total
0	98.0	92.8	84.7	58.7	86.3
1-2	2.0	3.6	2.0	12.7	4.3
3-5	0.0	0.0	1.0	3.2	0.8
6-9	0.0	0.9	2.0	6.3	1.9
10-19	0.0	0.9	3.1	3.2	1.0
20-39	0.0	0.0	2.0	0.0	0
40	0.0	1.8	5.1	15.9	4
N of Valid	99	111	98	63	
N of Miss	10	1	2	2	

Table 150: On how many occasions have you used marijuana (grass, pot) or hashish (hash, hash oil) during the past 30 days?

Response	6	8	10	12	Total
0	100.0	96.4	89.8	81.0	93.0
1-2	0.0	0.0	2.0	4.8	1.3
3-5	0.0	0.9	2.0	1.6	1.1
6-9	0.0	2.7	2.0	3.2	1.9
10-19	0.0	0.0	0.0	1.6	0.3
20-39	0.0	0.0	2.0	1.6	0.8
40	0.0	0.0	2.0	6.3	1.6
N of Valid	99	111	98	63	371
N of Miss	10	1	2	2	1

Table 151: On how many occasions have you used LSD or other psychedelics in your lifetime?

Response	6	8	10	12	Total	
0	100.0	99.1	96.9	96.8	98.4	
1-2	0.0	0.9	2.0	3.2	1.3	
3-5	0.0	0.0	1.0	0.0	0.3	
6-9	0.0	0.0	0.0	0.0	0.0	
10-19	0.0	0.0	0.0	0.0	0.0	
20-39	0.0	0.0	0.0	0.0	0.0	
40	0.0	0.0	0.0	0.0	0.0	
N of Valid	99	111	98	63	371	
N of Miss	10	1	2	2	15	

Table 152: On how many occasions have you used LSD or other psychedelics during the past 30 days?

Response	6	8	10	12	Total
0	100.0	100.0	99.0	100.0	99.7
1-2	0.0	0.0	1.0	0.0	0.3
3-5	0.0	0.0	0.0	0.0	0.0
6-9	0.0	0.0	0.0	0.0	0.0
10-19	0.0	0.0	0.0	0.0	0.0
20-39	0.0	0.0	0.0	0.0	0.0
40	0.0	0.0	0.0	0.0	0.0
N of Valid	99	111	98	63	371
N of Miss	10	1	2	2	15

Table 153: On how many occasions have you used cocaine or crack in your lifetime?

Response	6	8	10	12	Total
0	99.0	100.0	99.0	95.2	98.7
1-2	1.0	0.0	0.0	3.2	0.8
3-5	0.0	0.0	0.0	1.6	0.
6-9	0.0	0.0	0.0	0.0	(
10-19	0.0	0.0	1.0	0.0	
20-39	0.0	0.0	0.0	0.0	
40	0.0	0.0	0.0	0.0	
N of Valid	99	111	98	63	I
N of Miss	10	1	2	2	

Table 154: On how many occasions have you used cocaine or crack during the past 30 days?

Response	6	8	10	12	Total		
0	100.0	99.1	100.0	98.4	99.5		
1-2	0.0	0.0	0.0	1.6	0.3		
3-5	0.0	0.9	0.0	0.0	0.3		
6-9	0.0	0.0	0.0	0.0	0.0	_	
10-19	0.0	0.0	0.0	0.0	0.0		
20-39	0.0	0.0	0.0	0.0	0.0		
40	0.0	0.0	0.0	0.0	0.0		
N of Valid	99	111	98	63	371		
N of Miss	10	1	2	2	15		

Table 155: On how many occasions have you sniffed glue, breathed the contents of an aerosol spray can, or inhaled other gases or sprays, in order to get high in your lifetime?

Response	6	8	10	12	Total
0	98.0	95.5	96.9	96.8	96.8
1-2	2.0	2.7	0.0	1.6	1.6
3-5	0.0	0.9	1.0	0.0	0.5
6-9	0.0	0.0	1.0	0.0	0.3
10-19	0.0	0.9	1.0	0.0	0.5
20-39	0.0	0.0	0.0	0.0	0.0
40	0.0	0.0	0.0	1.6	0.
N of Valid	99	111	98	63	3
N of Miss	10	1	2	2	

Table 156: On how many occasions have you sniffed glue, breathed the contents of an aerosol spray can, or inhaled other gases or sprays, in order to get high during the past 30 days?

Response	6	8	10	12	Total
0	100.0	97.3	98.0	96.8	98.1
1-2	0.0	0.9	0.0	1.6	0.5
3-5	0.0	0.9	2.0	0.0	0.8
6-9	0.0	0.9	0.0	0.0	0.3
10-19	0.0	0.0	0.0	0.0	0.0
20-39	0.0	0.0	0.0	0.0	0.0
40	0.0	0.0	0.0	1.6	0.3
N of Valid	99	111	98	63	371
N of Miss	10	1	2	2	15

Table 157: On how many occasions have you used Daztrex in your lifetime?

Response	6	8	10	12	Total
0	100.0	100.0	100.0	100.0	100.0
1-2	0.0	0.0	0.0	0.0	0.0
3-5	0.0	0.0	0.0	0.0	0.0
6-9	0.0	0.0	0.0	0.0	0.0
10-19	0.0	0.0	0.0	0.0	0.
20-39	0.0	0.0	0.0	0.0	
40	0.0	0.0	0.0	0.0	
N of Valid	98	111	98	63	
N of Miss	11	1	2	2	

Table 158: On how many occasions have you used Daztrex during the past 30 days?

Response	6	8	10	12	Total
0	100.0	100.0	100.0	100.0	100.0
1-2	0.0	0.0	0.0	0.0	0.0
3-5	0.0	0.0	0.0	0.0	0.0
6-9	0.0	0.0	0.0	0.0	0.0
10-19	0.0	0.0	0.0	0.0	0.0
20-39	0.0	0.0	0.0	0.0	0.0
40	0.0	0.0	0.0	0.0	0.0
N of Valid	98	111	98	63	370
N of Miss	11	1	2	2	16

Table 159: On how many occasions have you used synthetic marijuana (K2, spice) in your lifetime?

Response	6	8	10	12	Total
0	99.0	97.3	96.9	88.9	96.2
1-2	1.0	1.8	1.0	7.9	2.4
3-5	0.0	0.0	0.0	1.6	0.
6-9	0.0	0.9	0.0	0.0	0
10-19	0.0	0.0	0.0	0.0	
20-39	0.0	0.0	1.0	1.6	
40	0.0	0.0	1.0	0.0	
N of Valid	98	111	98	63	
N of Miss	11	1	2	2	

Table 160: On how many occasions have you used synthetic marijuana (K2, spice) during the past 30 days?

Response	6	8	10	12	Total
0	99.0	99.1	99.0	98.4	98.9
1-2	1.0	0.9	0.0	1.6	0.8
3-5	0.0	0.0	0.0	0.0	0.0
6-9	0.0	0.0	0.0	0.0	0.0
10-19	0.0	0.0	1.0	0.0	0.3
20-39	0.0	0.0	0.0	0.0	0.0
40	0.0	0.0	0.0	0.0	0.0
N of Valid	98	111	97	63	369
N of Miss	11	1	3	2	17

Table 161: On how many occasions have you used methamphetamines (meth, speed, crank, crystal meth) in your lifetime?

Response	6	8	10	12	Total
0	100.0	99.1	97.9	98.4	98.9
1-2	0.0	0.9	1.0	0.0	0.5
3-5	0.0	0.0	0.0	0.0	0.0
6-9	0.0	0.0	1.0	0.0	0.3
10-19	0.0	0.0	0.0	0.0	0.0
20-39	0.0	0.0	0.0	0.0	0.0
40	0.0	0.0	0.0	1.6	0.
N of Valid	98	111	97	63	36
N of Miss	11	1	3	2	

Table 162: On how many occasions have you used methamphetamines (meth, speed, crank, crystal meth) in the past 30 days?

Response	6	8	10	12	Total
0	100.0	100.0	99.0	100.0	99.7
1-2	0.0	0.0	1.0	0.0	0.3
3-5	0.0	0.0	0.0	0.0	0.0
6-9	0.0	0.0	0.0	0.0	0.0
10-19	0.0	0.0	0.0	0.0	0.0
20-39	0.0	0.0	0.0	0.0	(
40	0.0	0.0	0.0	0.0	
N of Valid	97	111	97	63	
N of Miss	12	1	3	2	

Table 163: On how many occasions have you used other chemical products (bath salts, plant food, etc.) in your lifetime?

Response	6	8	10	12	Total
0	97.9	100.0	100.0	98.4	99.2
1-2	1.0	0.0	0.0	1.6	0.5
3-5	1.0	0.0	0.0	0.0	(
6-9	0.0	0.0	0.0	0.0	
10-19	0.0	0.0	0.0	0.0	
20-39	0.0	0.0	0.0	0.0	
40	0.0	0.0	0.0	0.0	
N of Valid	97	110	97	63	
N of Miss	12	2	3	2	

Table 164: On how many occasions have you used other chemical products (bath salts, plant food, etc.) during the past 30 days?

Response	6	8	10	12	Total
0	100.0	100.0	100.0	100.0	100.0
1-2	0.0	0.0	0.0	0.0	0.0
3-5	0.0	0.0	0.0	0.0	0.0
6-9	0.0	0.0	0.0	0.0	0.0
10-19	0.0	0.0	0.0	0.0	0.0
20-39	0.0	0.0	0.0	0.0	0.0
40	0.0	0.0	0.0	0.0	0.0
N of Valid	97	110	97	63	367
N of Miss	12	2	3	2	19

Table 165: On how many occasions have you used heroin or other opiates in your lifetime?

Response	6	8	10	12	Total	
0	100.0	100.0	100.0	96.8	99.5	
1-2	0.0	0.0	0.0	1.6	0.3	
3-5	0.0	0.0	0.0	0.0	0.0	
6-9	0.0	0.0	0.0	0.0	0.0	
10-19	0.0	0.0	0.0	1.6	0.3	
20-39	0.0	0.0	0.0	0.0	0.0	
40	0.0	0.0	0.0	0.0	0.0	
N of Valid	97	110	97	63	367	
N of Miss	12	2	3	2	19	

Table 166: On how many occasions have you used heroin or other opiates during the past 30 days?

Response	6	8	10	12	Total
0	100.0	100.0	100.0	100.0	100.0
1-2	0.0	0.0	0.0	0.0	0.0
3-5	0.0	0.0	0.0	0.0	0.0
6-9	0.0	0.0	0.0	0.0	0.0
10-19	0.0	0.0	0.0	0.0	0.0
20-39	0.0	0.0	0.0	0.0	0.0
40	0.0	0.0	0.0	0.0	0
N of Valid	96	110	98	63	36
N of Miss	13	2	2	2	1

Table 167: On how many occasions have you used MDMA ('X', 'E', or ecstasy) in your lifetime?

Response	6	8	10	12	Total
0	100.0	100.0	95.8	96.8	98.4
1-2	0.0	0.0	1.0	1.6	0.5
3-5	0.0	0.0	2.1	0.0	0.5
6-9	0.0	0.0	1.0	0.0	0.3
10-19	0.0	0.0	0.0	1.6	0.3
20-39	0.0	0.0	0.0	0.0	0.0
40	0.0	0.0	0.0	0.0	0.0
N of Valid	97	110	96	62	365
N of Miss	12	2	4	3	21

Table 168: On how many occasions have you used MDMA ('X', 'E', or ecstasy) during the past 30 days?

Response	6	8	10	12	Total
0	100.0	100.0	99.0	100.0	99.7
1-2	0.0	0.0	0.0	0.0	0.0
3-5	0.0	0.0	1.0	0.0	0.3
6-9	0.0	0.0	0.0	0.0	0.0
10-19	0.0	0.0	0.0	0.0	0.0
20-39	0.0	0.0	0.0	0.0	0.0
40	0.0	0.0	0.0	0.0	0.0
N of Valid	97	110	97	61	365
N of Miss	12	2	3	4	21

Table 169: On how many occasions have you taken prescription drugs (such as Valium, Xanax, Ritalin, Adderall, OxyContin, Darvocet, or sleeping pills) not prescribed to you in your lifetime?

Response	6	8	10	12	Total
0	95.8	94.5	87.6	79.0	90.4
1-2	2.1	3.6	5.2	8.1	4.4
3-5	2.1	0.0	0.0	0.0	0.5
6-9	0.0	1.8	2.1	6.5	2.2
10-19	0.0	0.0	2.1	3.2	1.
20-39	0.0	0.0	1.0	0.0	(
40	0.0	0.0	2.1	3.2	
N of Valid	96	110	97	62	
N of Miss	13	2	3	3	

Table 170: On how many occasions have you taken prescription drugs (such as Valium, Xanax, Ritalin, Adderall, OxyContin, Darvocet, or sleeping pills) not prescribed to you during the past 30 days?

Response	6	8	10	12	Total
0	97.9	98.2	92.8	85.5	94.5
1-2	2.1	0.9	2.1	8.1	2
3-5	0.0	0.9	1.0	1.6	
6-9	0.0	0.0	2.1	3.2	
10-19	0.0	0.0	2.1	0.0	
20-39	0.0	0.0	0.0	0.0	
40	0.0	0.0	0.0	1.6	
N of Valid	96	110	97	62	
N of Miss	13	2	3	3	

Table 171: On how many occasions have you taken non-prescription medicines such as diet pills (for example, Dietac, Dexatrim or Prolamine), stay-awake pills (for example No-Doz, Vivarin, or Wake), or cough or cold medicines (robos, DXM, etc.) to get high in your lifetime?

Response	6	8	10	12	Total
0	100.0	98.2	93.8	98.4	97.5
1-2	0.0	0.0	2.1	0.0	0.5
3-5	0.0	0.9	0.0	0.0	0.3
6-9	0.0	0.0	0.0	1.6	0.3
10-19	0.0	0.0	1.0	0.0	0.3
20-39	0.0	0.9	1.0	0.0	0.5
40	0.0	0.0	2.1	0.0	0.5
N of Valid	95	110	97	62	364
N of Miss	14	2	3	3	22

Table 172: On how many occasions have you taken non-prescription medicines such as diet pills (for example, Dietac, Dexatrim or Prolamine), stay-awake pills (for example No-Doz, Vivarin, or Wake), or cough or cold medicines (robos, DXM, etc.) to get high during the past 30 days?

Response	8	10	12	Total
0 100.0	98.2	95.9	98.4	98.1
1-2 0.0	0.9	2.1	0.0	0.8
3-5 0.0	0.0	0.0	0.0	0.0
6-9 0.0	0.9	1.0	1.6	0.8
10-19 0.0	0.0	0.0	0.0	0.0
20-39 0.0	0.0	1.0	0.0	0.3
40 0.0	0.0	0.0	0.0	0.0
N of Valid 97	110	97	61	365
N of Miss	2	3	4	21

Table 173: On how many occasions have you been drunk or very high from drinking alcoholic beverages during the past 30 days?

Response	6	8	10	12	Total
0	100.0	95.4	93.9	75.4	92.9
1-2	0.0	0.9	2.0	8.2	2.2
3-5	0.0	1.8	0.0	6.6	1.6
6-9	0.0	0.9	1.0	1.6	0.8
10-19	0.0	0.9	0.0	3.3	0.8
20-39	0.0	0.0	2.0	3.3	1.3
40	0.0	0.0	1.0	1.6	0.5
N of Valid	96	109	98	61	364
N of Miss	13	3	2	4	2

Table 174: On how many occasions have you drunk flavored alcoholic beverages, sometimes called 'alcopops' (like Mike's Hard Lemonade, Smirnoff Ice, Bacardi Breezers, etc.) in your lifetime?

Response	6	8	10	12	Total			
0	97.9	82.7	69.8	55.7	78.8			
1-2	2.1	9.1	10.4	9.8	7.7			
3-5	0.0	4.5	5.2	11.5	4.7			
6-9	0.0	0.0	4.2	4.9	1.9			
10-19	0.0	1.8	5.2	9.8	3.6			
20-39	0.0	0.0	2.1	0.0	0.6			
40	0.0	1.8	3.1	8.2	2.8			
N of Valid	96	110	96	61	363			
N of Miss	13	2	4	4	23			

Table 175: On how many occasions have you drunk flavored alcoholic beverages, sometimes called 'alcopops' (like Mike's Hard Lemonade, Smirnoff Ice, Bacardi Breezers, etc.) during the past 30 days?

Response	6	8	10	12	Total
0	100.0	96.4	91.8	75.4	92.6
1-2	0.0	0.0	3.1	9.8	2.5
3-5	0.0	2.7	4.1	9.8	3.6
6-9	0.0	0.0	0.0	0.0	0.0
10-19	0.0	0.9	0.0	3.3	0.
20-39	0.0	0.0	1.0	0.0	0.
40	0.0	0.0	0.0	1.6	0.
N of Valid	97	110	98	61	36
N of Miss	12	2	2	4	2

Table 176: If you used prescription drugs or over the counter drugs without a doctor telling you to use it or for the purpose of getting high, where did you get these drugs? - Did not use

Response	6	8	10	12	Total	
No	16.5	6.2	13.0	16.9	12.7	
Yes	83.5	93.8	87.0	83.1	87.3	
N of Valid	109	112	100	65	386	
N of Miss	0	0	0	0	0	

Table 177: If you used prescription drugs or over the counter drugs without a doctor telling you to use it or for the purpose of getting high, where did you get these drugs? - Bought or took from store or shop

Response	6	8	10	12	Total	
No	100.0	99.1	99.0	98.5	99.2	
Yes	0.0	0.9	1.0	1.5	0.8	
N of Valid	109	112	100	65	386	
N of Miss	0	0	0	0	0	

Table 178: If you used prescription drugs or over the counter drugs without a doctor telling you to use it or for the purpose of getting high, where did you get these drugs? Got from parents with permission

Response	6	8	10	12	Total
No	99.1	99.1	97.0	100.0	98.7
Yes	0.9	0.9	3.0	0.0	1.3
N of Valid	109	112	100	65	38
N of Miss	0	0	0	0	

Table 179: If you used prescription drugs or over the counter drugs without a doctor telling you to use it or for the purpose of getting high, where did you get these drugs? Got from home without permission

Response	6	8	10	12	Total
No	100.0	99.1	97.0	100.0	99.0
Yes	0.0	0.9	3.0	0.0	1.
N of Valid	109	112	100	65	
N of Miss	0	0	0	0	

Table 180: If you used prescription drugs or over the counter drugs without a doctor telling you to use it or for the purpose of getting high, where did you get these drugs? Got from relative with permission

Response	6	8	10	12	Total
No	100.0	100.0	98.0	96.9	99.0
Yes	0.0	0.0	2.0	3.1	1.0
N of Valid	109	112	100	65	386
N of Miss	0	0	0	0	0

Table 181: If you used prescription drugs or over the counter drugs without a doctor telling you to use it or for the purpose of getting high, where did you get these drugs?
Got from relative without permission

Response	6	8	10	12	Total	
No	100.0	100.0	98.0	98.5	99.2	
Yes	0.0	0.0	2.0	1.5	0.8	
N of Valid	109	112	100	65	386	
N of Miss	0	0	0	0	0	

Table 182: If you used prescription drugs or over the counter drugs without a doctor telling you to use it or for the purpose of getting high, where did you get these drugs? Got from friend's home with permission

Response	6	8	10	12	Total
No	100.0	99.1	95.0	96.9	97.9
Yes	0.0	0.9	5.0	3.1	2.1
N of Valid	109	112	100	65	38
N of Miss	0	0	0	0	

Table 183: If you used prescription drugs or over the counter drugs without a doctor telling you to use it or for the purpose of getting high, where did you get these drugs? Got from friend's home without permission

Response	6	8	10	12	Total
No	100.0	99.1	100.0	100.0	99.7
Yes	0.0	0.9	0.0	0.0	0.3
N of Valid	109	112	100	65	386
N of Miss	0	0	0	0	0

Table 184: If you used prescription drugs or over the counter drugs without a doctor telling you to use it or for the purpose of getting high, where did you get these drugs? - Got from friend at school

Response	6	8	10	12	Total
No	100.0	99.1	97.0	98.5	98.7
Yes	0.0	0.9	3.0	1.5	1.3
N of Valid	109	112	100	65	386
N of Miss	0	0	0	0	0

Table 185: If you used prescription drugs or over the counter drugs without a doctor telling you to use it or for the purpose of getting high, where did you get these drugs?
Got from friend at party

Response	6	8	10	12	Total
No 100	0.0	99.1	97.0	98.5	98.7
Yes 0	0.0	0.9	3.0	1.5	1.3
N of Valid	.09	112	100	65	386
N of Miss	0	0	0	0	0

Table 186: If you used prescription drugs or over the counter drugs without a doctor telling you to use it or for the purpose of getting high, where did you get these drugs? Got from friend, elsewhere

Response	6	8	10	12	Total		
No	100.0	100.0	96.0	93.8	97.9		
Yes	0.0	0.0	4.0	6.2	2.1		
N of Valid	109	112	100	65	386		
N of Miss	0	0	0	0	0		

Table 187: If you used prescription drugs or over the counter drugs without a doctor telling you to use it or for the purpose of getting high, where did you get these drugs?
Got from internet sale

Response	6	8	10	12	Total	
No	100.0	100.0	100.0	100.0	100.0	
Yes	0.0	0.0	0.0	0.0	0.0	
N of Valid	109	112	100	65	386	
N of Miss	0	0	0	0	0	

Table 188: During the last month, about how many marijuana cigarettes, or the equivalent, did you smoke a day, on the average?

Response	6	8	10	12	Total
None	100.0	94.5	89.6	83.6	92.7
Less than 1 a day	0.0	2.7	3.1	4.9	2.5
1 a day	0.0	0.9	1.0	3.3	1.1
2-3 a day	0.0	1.8	2.1	3.3	1.7
4-6 a day	0.0	0.0	2.1	4.9	1.4
7-10 a day	0.0	0.0	1.0	0.0	0.3
11 or more a day	0.0	0.0	1.0	0.0	0.3
N of Valid	91	110	96	61	358
N of Miss	18	2	4	4	28

Table 189: How wrong do your friends feel it would be for YOU to: have one or two drinks of an alcoholic beverage nearly every day?

Response	6	8	10	12	Total
Very wrong 8	83.7	60.0	41.9	34.4	57.0
Wrong 1	12.0	21.8	28.0	19.7	20.5
A little bit wrong	3.3	13.6	11.8	14.8	10.7
Not at all wrong	1.1	4.5	18.3	31.1	11.8
N of Valid	92	110	93	61	356
N of Miss	17	2	7	4	30

Table 190: How wrong do your friends feel it would be for YOU to: smoke tobacco?

Response	6	8	10	12	Total		
Very wrong	91.3	71.6	50.0	37.7	65.2		Ī
Wrong	6.5	18.3	24.5	14.8	16.3		
A little bit wrong	1.1	6.4	16.0	19.7	9.8		
Not at all wrong	1.1	3.7	9.6	27.9	8.7		
N of Valid	92	109	94	61	356		
N of Miss	17	3	6	4	30		

Table 191: How wrong do your friends feel it would be for YOU to: smoke marijuana?

Response	6	8	10	12	Total		
Very wrong	93.4	76.1	62.1	45.9	71.6		
Wrong	5.5	6.4	14.7	14.8	9.8		
A little bit wrong	0.0	11.9	8.4	14.8	8.4		
Not at all wrong	1.1	5.5	14.7	24.6	10.1	1	
N of Valid	91	109	95	61	356		
N of Miss	18	3	5	4	30		

Table 192: How wrong do your friends feel it would be for YOU to: use prescription drugs not prescribed to you?

Response	6	8	10	12	Total
Very wrong	91.3	85.2	73.4	59.0	79.2
Wrong	7.6	9.3	13.8	16.4	11.3
A little bit wrong	0.0	4.6	4.3	8.2	3.9
Not at all wrong	1.1	0.9	8.5	16.4	5.6
N of Valid	92	108	94	61	355
N of Miss	17	4	6	4	31

Table 193: How wrong would most adults (over 21) in your neighborhood think it is for kids your age: to use marijuana?

Response	6	8	10	12	Total
Very wrong	93.4	82.7	64.5	55.7	76.1
Wrong	2.2	13.6	17.2	13.1	11.5
A little bit wrong	1.1	1.8	11.8	16.4	6.8
Not at all wrong	3.3	1.8	6.5	14.8	5.6
N of Valid	91	110	93	61	355
N of Miss	18	2	7	4	31

Table 194: How wrong would most adults (over 21) in your neighborhood think it is for kids your age: to drink alcohol?

Response	6	8	10	12	Total	
Very wrong	91.2	72.7	47.3	42.6	65.6	
Wrong	5.5	19.1	24.7	18.0	16.9	
A little bit wrong	0.0	6.4	19.4	18.0	10.1	
Not at all wrong	3.3	1.8	8.6	21.3	7.3	
N of Valid	91	110	93	61	355	
N of Miss	18	2	7	4	31	

Table 195: How wrong would most adults (over 21) in your neighborhood think it is for kids your age: to smoke cigarettes?

Response	6	8	10	12	Total
Very wrong	91.2	78.0	62.1	37.1	70.0
Wrong	4.4	14.7	21.1	21.0	14.8
A little bit wrong	1.1	4.6	12.6	29.0	10.1
Not at all wrong	3.3	2.8	4.2	12.9	5.0
N of Valid	91	109	95	62	357
N of Miss	18	3	5	3	29

Table 196: How much do each of the following statements describe your neighborhood? crime and/or drug selling

Response	6	8	10	12	Total	
NO!	85.4	63.6	49.5	59.0	64.6	
no	7.9	19.1	24.7	18.0	17.6	
yes	2.2	14.5	21.5	18.0	13.9	
YES!	4.5	2.7	4.3	4.9	4.0	
N of Valid	89	110	93	61	353	
N of Miss	20	2	7	4	33	

Table 197: How much do each of the following statements describe your neighborhood? fights

Response	6	8	10	12	Total	
NO!	73.3	56.9	50.0	52.5	58.5	
no	12.2	24.8	32.6	31.1	24.7	
yes	7.8	12.8	12.0	14.8	11.6	
YES!	6.7	5.5	5.4	1.6	5.1	
N of Valid	90	109	92	61	352	
N of Miss	19	3	8	4	34	

Table 198: How much do each of the following statements describe your neighborhood? lots of empty or abandoned buildings

Response	6	8	10	12	Total
NO!	73.3	60.9	51.1	55.7	60.6
no	15.6	28.2	40.2	23.0	27.2
yes	8.9	8.2	4.3	21.3	9.6
YES!	2.2	2.7	4.3	0.0	2.5
N of Valid	90	110	92	61	353
N of Miss	19	2	8	4	33

Table 199: How much do each of the following statements describe your neighborhood? lots of graffiti

Response	6	8	10	12	Total
NO!	87.6	74.1	63.0	66.7	73.4
no	6.7	24.1	29.3	30.0	22.1
yes	2.2	0.9	5.4	3.3	2.9
YES!	3.4	0.9	2.2	0.0	1.7
N of Valid	89	108	92	60	349
N of Miss	20	4	8	5	37

Table 200: I feel safe in my neighborhood.

Response	6	8	10	12	Total		
NO!	7.8	7.3	11.7	12.9	9.6		
no	4.4	6.4	5.3	4.8	5.4		
yes	22.2	28.4	39.4	46.8	33.0		
YES!	65.6	57.8	43.6	35.5	52.1		
N of Valid	90	109	94	62	355		
N of Miss	19	3	6	3	31		

Table 201: If a kid smoked marijuana in your neighborhood would he or she be caught by the police?

Response	6	8	10	12	Total	
NO!	14.4	18.2	30.8	35.0	23.4	
no	24.4	35.5	41.8	45.0	35.9	
yes	23.3	25.5	19.8	11.7	21.1	
YES!	37.8	20.9	7.7	8.3	19.7	
N of Valid	90	110	91	60	351	
N of Miss	19	2	9	5	35	

Table 202: If a kid drank some beer, wine or hard liquor (for example, vodka, whiskey, or gin) in your neighborhood would he or she be caught by the police?

Response	6	8	10	12	Total
NO! 15.	.6 1	19.1	41.8	42.4	28.0
no 26.	.7 4	45.5	36.3	49.2	38.9
yes 26.	.7 2	22.7	15.4	3.4	18.6
YES! 31.	.1 1	12.7	6.6	5.1	14.6
N of Valid 9	90 1	110	91	59	350
N of Miss 1	19	2	9	6	36

Table 203: If a kid carried a handgun in your neighborhood would he or she be caught by the police?

Response	6	8	10	12	Total	
NO!	10.2	16.5	30.8	26.2	20.3	
no	19.3	35.8	28.6	45.9	31.5	
yes	29.5	25.7	28.6	16.4	25.8	
YES!	40.9	22.0	12.1	11.5	22.3	
N of Valid	88	109	91	61	349	
N of Miss	21	3	9	4	37	

Table 204: If you wanted to get some cigarettes, how easy would it be for you to get some?

Response	6	8	10	12	Total	
Very hard	83.3	55.0	39.6	18.6	52.1	
Sort of hard	10.0	15.6	11.0	3.4	10.9	
Sort of easy	2.2	17.4	20.9	16.9	14.3	
Very easy	4.4	11.9	28.6	61.0	22.6	
N of Valid	90	109	91	59	349	
N of Miss	19	3	9	6	37	

Table 205: If you wanted to get some beer, wine or hard liquor (for example, vodka, whiskey, or gin), how easy would it be for you to get some?

Response	6	8	10	12	Total
Very hard 80	0.0	46.8	28.3	20.3	46.0
Sort of hard 7	'.8	15.6	13.0	10.2	12.0
Sort of easy 7	.8	22.0	28.3	16.9	19.1
Very easy 4	.4	15.6	30.4	52.5	22.9
N of Valid	90	109	92	59	350
N of Miss	19	3	8	6	36

Table 206: If you wanted to get a drug like cocaine, LSD, or amphetamines, how easy would it be for you to get some?

Response	6	8	10	12	Total
Very hard	97.8	82.4	69.2	59.6	79.2
Sort of hard	0.0	10.2	12.1	12.3	8.4
Sort of easy	0.0	5.6	9.9	10.5	6.1
Very easy	2.2	1.9	8.8	17.5	6.4
N of Valid	90	108	91	57	346
N of Miss	19	4	9	8	40

Table 207: If you wanted to get a handgun, how easy would it be for you to get one?

Response	6	8	10	12	Total	
Very hard	74.4	55.0	46.7	47.5	56.6	
Sort of hard	11.1	15.6	15.2	11.9	13.7	
Sort of easy	6.7	18.3	16.3	11.9	13.7	
Very easy	7.8	11.0	21.7	28.8	16.0	
N of Valid	90	109	92	59	350	
N of Miss	19	3	8	6	36	

Table 208: If you wanted to get some marijuana, how easy would it be for you to get some?

Response	5	8	10	12	Total	
Very hard 92.	69.	4	51.6	30.0	63.7	
Sort of hard 3.	1 9.	3	7.7	11.7	7.8	
Sort of easy 1.	L 8.	3	17.6	11.7	9.5	
Very easy 3.	13.	0	23.1	46.7	19.0	
N of Valid 8	3 10	8	91	60	347	
N of Miss 2	L	4	9	5	39	

Table 209: If you wanted to get prescription drugs for the purpose of getting high, how easy would it be for you to get some?

Response	6	8	10	12	Total			
Very hard	91.0	71.6	53.8	38.3	66.2			
Sort of hard	1.1	11.0	8.8	10.0	7.7			
Sort of easy	4.5	8.3	18.7	18.3	11.7			
Very easy	3.4	9.2	18.7	33.3	14.3			
N of Valid	89	109	91	60	349			
N of Miss	20	3	9	5	37			

Table 210: If you wanted to get synthetic marijuana such as K2 or chemical products such as bath salts to get high, how easy would it be for you to get some?

Response	6	8	10	12	Total
Very hard	95.6	82.6	70.3	62.3	79.2
Sort of hard	2.2	6.4	9.9	4.9	6.0
Sort of easy	0.0	8.3	12.1	11.5	7.7
Very easy	2.2	2.8	7.7	21.3	7.1
N of Valid	90	109	91	61	351
N of Miss	19	3	9	4	35

Table 211: If you wanted to get steroids to use or to enhance athletic performance, how easy would it be for you to get some?

Response	6	8	10	12	Total
Very hard	95.6	83.5	67.0	62.3	78.6
Sort of hard	2.2	10.1	15.4	8.2	9.1
Sort of easy	0.0	3.7	9.9	9.8	5.4
Very easy	2.2	2.8	7.7	19.7	6.8
N of Valid	90	109	91	61	35
N of Miss	19	3	9	4	3

Table 212: If you wanted to get e-cigarettes, e-cigars, or e-hookahs, how easy would it be for you to get some?

Response	6	8	10	12	Total	
Very hard	90.0	67.0	49.5	25.0	61.1	
Sort of hard	3.3	11.9	9.9	10.0	8.9	
Sort of easy	3.3	9.2	16.5	20.0	11.4	
Very easy	3.3	11.9	24.2	45.0	18.6	
N of Valid	90	109	91	60	350	
N of Miss	19	3	9	5	36	

Table 213: During the past 12 months, have you participated in any alcohol prevention programs or seen any alcohol prevention messages in your school or community? Yes, a school-based program focused on preventing underage drinking and driving.

Response	6	8	10	12	Total
No 6	50.6	70.5	79.0	90.8	73.3
Yes 3	39.4	29.5	21.0	9.2	26.7
N of Valid	109	112	100	65	386
N of Miss	0	0	0	0	0

Table 214: During the past 12 months, have you participated in any alcohol prevention programs or seen any alcohol prevention messages in your school or community? Yes, a community-based program focused on preventing underage drinking and/or drinking and driving (for example, through your church or temple or through youth groups like Boys and Girls Club or 4-H).

Response	6	8	10	12	Total
No	89.0	91.1	99.0	96.9	93.5
Yes	11.0	8.9	1.0	3.1	6.5
N of Valid	109	112	100	65	386
N of Miss	0	0	0	0	0

Table 215: During the past 12 months, have you participated in any alcohol prevention programs or seen any alcohol prevention messages in your school or community? Yes, a media campaign addressing underage drinking and/or drinking and driving (for example, newspaper ads, posters, pamphlets, radio, TV).

Response	6	8	10	12	Total
No	89.9	86.6	87.0	95.4	89.1
Yes	10.1	13.4	13.0	4.6	10.9
N of Valid	109	112	100	65	386
N of Miss	0	0	0	0	0

Table 216: During the past 12 months, have you participated in any alcohol prevention programs or seen any alcohol prevention messages in your school or community? No

Response	6	8	10	12	Total
No	60.6	46.4	40.0	21.5	44.6
Yes	39.4	53.6	60.0	78.5	55.4
N of Valid	109	112	100	65	386
N of Miss	0	0	0	0	0

Table 217: How wrong do your parents feel it would be for YOU to: have one or two drinks of an alcoholic beverate nearly every day?

Response	6	8	10	12	Total
Very wrong	92.3	81.3	76.3	68.9	80.7
Wrong	4.4	8.4	17.2	16.4	11.1
A little bit wrong	2.2	8.4	4.3	6.6	5.4
Not at all wrong	1.1	1.9	2.2	8.2	2.8
N of Valid	91	107	93	61	352
N of Miss	18	5	7	4	34

Table 218: How wrong do your parents feel it would be for YOU to: smoke tobacco?

Response	6	8	10	12	Total
Very wrong	97.8	86.9	80.6	65.6	84.4
Wrong	1.1	9.3	14.0	16.4	9.7
A little bit wrong	0.0	1.9	4.3	11.5	3.7
Not at all wrong	1.1	1.9	1.1	6.6	2.3
N of Valid	91	107	93	61	352
N of Miss	18	5	7	4	34

Table 219: How wrong do your parents feel it would be for YOU to: smoke marijuana?

Response	6	8	10	12	Total	
Very wrong	97.8	87.9	83.9	73.8	86.9	
Wrong	1.1	6.5	4.3	11.5	5.4	
A little bit wrong	0.0	2.8	8.6	8.2	4.5	
Not at all wrong	1.1	2.8	3.2	6.6	3.1	
N of Valid	91	107	93	61	352	
N of Miss	18	5	7	4	34	

Table 220: How wrong do your parents feel it would be for YOU to: use prescription drugs not prescribed to you?

Response	6	8	10	12	Total
Very wrong	95.5	92.5	90.3	83.6	91.1
Wrong	2.2	4.7	6.5	8.2	5.1
A little bit wrong	1.1	0.9	2.2	3.3	1.7
Not at all wrong	1.1	1.9	1.1	4.9	:
N of Valid	89	107	93	61	
N of Miss	20	5	7	4	

Table 221: How wrong do your parents feel it would be for YOU to: steal something worth more than \$5?

Response	6	8	10	12	Total
Very wrong	91.2	81.3	81.7	86.7	84.9
Wrong	6.6	13.1	15.1	6.7	10.8
A little bit wrong	1.1	2.8	2.2	1.7	2.0
Not at all wrong	1.1	2.8	1.1	5.0	2.3
N of Valid	91	107	93	60	351
N of Miss	18	5	7	5	35

Table 222: How wrong do your parents feel it would be for YOU to: draw graffiti, write things, or draw pictures on buildings or other property (without the owner's permission)?

Response	6	8	10	12	Total
Very wrong	91.1	81.3	81.7	83.6	84.3
Wrong	5.6	13.1	12.9	6.6	10.0
A little bit wrong	2.2	3.7	4.3	3.3	3.4
Not at all wrong	1.1	1.9	1.1	6.6	2.3
N of Valid	90	107	93	61	351
N of Miss	19	5	7	4	35

Table 223: How wrong do your parents feel it would be for YOU to: pick a fight with someone?

Response	6	8	10	12	Total	
Very wrong	81.3	59.8	61.3	59.0	65.6	
Wrong	13.2	19.6	19.4	23.0	18.5	
A little bit wrong	4.4	16.8	16.1	13.1	12.8	
Not at all wrong	1.1	3.7	3.2	4.9	3.1	
N of Valid	91	107	93	61	352	
N of Miss	18	5	7	4	34	

Table 224: During the past 12 months, have you talked with at least one of your parents about the dangers of underage drinking and/or drinking and driving? By parents, we mean either your biological parents, adoptive parents, stepparents, or adult guardians - whether or not they live with you.

Response	6	8	10	12	Total
No	55.6	48.1	58.7	51.7	53.4
Yes	44.4	51.9	41.3	48.3	46.6
N of Valid	90	106	92	60	348
N of Miss	19	6	8	5	38

Table 225: The rules in my family are clear.

Response	6	8	10	12	Total	
NO!	1.1	1.9	2.1	3.3	2.0	
no	0.0	6.6	3.2	9.8	4.6	
yes	22.2	30.2	41.5	41.0	33.0	
YES!	76.7	61.3	53.2	45.9	60.4	
N of Valid	90	106	94	61	351	
N of Miss	19	6	6	4	35	

Table 226: People in my family have serious arguments about the same things, and often insult or yell at each other.

Response	6	8	10	12	Total
NO! 43	.8	29.5	29.0	28.8	32.9
no 30	.3	40.0	36.6	47.5	37.9
yes 15	.7	19.0	22.6	16.9	18.8
YES! 10	.1	11.4	11.8	6.8	10.4
N of Valid 8	39	105	93	59	346
N of Miss	20	7	7	6	40

Table 227: When I am not at home, one of my parents knows where I am and who I am with.

Response	6	8	10	12	Total
NO!	3.3	2.8	3.2	4.9	3.4
no	1.1	2.8	5.4	9.8	4.3
yes	19.8	29.2	34.4	42.6	30.5
YES!	75.8	65.1	57.0	42.6	61.8
N of Valid	91	106	93	61	351
N of Miss	18	6	7	4	35

Table 228: My family has clear rules about alcohol and drug use.

Response	6	8	10	12	Total	
NO!	0.0	2.8	4.3	5.0	2.9	
no	1.1	9.4	4.3	10.0	6.0	
yes	14.4	22.6	37.2	36.7	26.9	
YES!	84.4	65.1	54.3	48.3	64.3	
N of Valid	90	106	94	60	350	
N of Miss	19	6	6	5	36	

Table 229: If you skipped school would you be caught by your parents?

Response	6	8	10	12	Total	
NO!	2.2	1.9	5.5	11.7	4.6	
no	4.4	8.5	13.2	18.3	10.3	
yes	11.0	25.5	28.6	38.3	24.7	
YES!	82.4	64.2	52.7	31.7	60.3	
N of Valid	91	106	91	60	348	
N of Miss	18	6	9	5	38	

Table 230: My parents ask if I've gotten my homework done.

Response	6	8	10	12	Total
NO!	2.2	4.8	3.2	10.0	4.6
no	3.3	11.4	16.1	26.7	13.2
yes	24.4	32.4	39.8	46.7	34.8
YES!	70.0	51.4	40.9	16.7	47.4
N of Valid	90	105	93	60	348
N of Miss	19	7	7	5	38

Table 231: Would your parents know if you did not come home on time?

Response	6	8	10	12	Total	
NO!	2.2	6.7	2.2	11.5	5.2	
no	9.9	5.7	9.8	14.8	9.5	
yes	19.8	28.6	34.8	29.5	28.1	
YES!	68.1	59.0	53.3	44.3	57.3	
N of Valid	91	105	92	61	349	
N of Miss	18	7	8	4	37	

Table 232: Do you know how to properly dispose of leftover prescription drugs?

Response	6	8	10	12	Total	
No	70.1	71.0	56.2	55.4	64.2	
Yes	29.9	29.0	43.8	44.6	35.8	
N of Valid	87	100	89	56	332	
N of Miss	22	12	11	9	54	

Table 233: Have any of your brothers or sisters ever: drunk beer, wine or hard liquor (for example, vodka, whiskey or gin)?

Response	6	8	10	12	Total	
No	90.0	49.1	53.3	32.8	57.9	
Yes	8.9	47.2	43.5	60.7	38.7	
I don't have any brothers or sisters	1.1	3.8	3.3	6.6	3.4	
N of Valid	90	106	92	61	349	
N of Miss	19	6	8	4	37	

Table 234: Have any of your brothers or sisters ever: smoked marijuana?

Response	6	8	10	12	Total	
No	98.9	75.2	78.5	54.1	78.4	
Yes	0.0	21.0	18.3	39.3	18.1	
I don't have any brothers or sisters	1.1	3.8	3.2	6.6	3.4	
N of Valid	89	105	93	61	348	
N of Miss	20	7	7	4	38	

Table 235: Have any of your brothers or sisters ever: smoked cigarettes?

Response	6	8	10	12	Total	
No	92.2	66.3	63.4	48.3	69.2	
Yes	6.7	29.8	33.3	45.0	27.4	
I don't have any brothers or sisters	1.1	3.8	3.2	6.7	3.5	
N of Valid	90	104	93	60	347	
N of Miss	19	8	7	5	39	

Table 236: Have any of your brothers or sisters ever: taken a handgun to school?

Response	6	8	10	12	Total
No	97.8	95.3	95.7	90.2	95.1
Yes	1.1	0.9	1.1	3.3	1.4
I don't have any brothers or sisters	1.1	3.8	3.3	6.6	3.4
N of Valid	90	106	92	61	349
N of Miss	19	6	8	4	37

Table 237: Have any of your brothers or sisters ever: been suspended or expelled from school?

Response	6	8	10	12	Total	
No	87.6	70.5	70.0	61.0	73.2	
Yes	11.2	25.7	26.7	32.2	23.3	
I don't have any brothers or sisters	1.1	3.8	3.3	6.8	3.5	
N of Valid	89	105	90	59	343	
N of Miss	20	7	10	6	43	

Table 238: Have any of your brothers or sisters ever: used e-cigarettes, e-cigars or e-hookahs?

Response	6	8	10	12	Total	
No	98.9	79.2	76.3	61.7	80.5	
Yes	0.0	17.0	20.4	31.7	16.0	
I don't have any brothers or sisters	1.1	3.8	3.2	6.7	3.4	
N of Valid	90	106	93	60	349	
N of Miss	19	6	7	5	37	

Table 239: Have any of your brothers or sisters ever: used prescription drugs not prescribed to him/her?

Response	6	8	10	12	Total
No	97.8	84.9	93.5	83.1	90.2
Yes	1.1	11.3	3.3	10.2	6.4
I don't have any brothers or sisters	1.1	3.8	3.3	6.8	3.5
N of Valid	89	106	92	59	346
N of Miss	20	6	8	6	40

Table 240: Have you changed homes in the past year (the last 12 months)?

Response	6	8	10	12	Total	
No	73.3	79.0	77.2	76.7	76.7	
Yes	26.7	21.0	22.8	23.3	23.3	
N of Valid	90	105	92	60	347	
N of Miss	19	7	8	5	39	

Table 241: How many times have you changed homes since kindergarten?

Response	6	8	10	12	Total	
Never	33.3	41.5	33.0	27.9	34.8	
1 or 2 times	43.7	33.0	26.4	24.6	32.5	
3 or 4 times	10.3	15.1	17.6	24.6	16.2	
5 or 6 times	6.9	5.7	11.0	14.8	9.0	
7 or more times	5.7	4.7	12.1	8.2	7.5	
N of Valid	87	106	91	61	345	
N of Miss	22	6	9	4	41	

Table 242: Have you changed schools (including changing from elementary to middle and middle to high school) in the past year?

Response	6	8	10	12	Total	
No	83.7	67.0	75.6	76.3	75.1	
Yes	16.3	33.0	24.4	23.7	24.9	
N of Valid	86	106	90	59	341	
N of Miss	23	6	10	6	45	

Table 243: How many times have you changed schools since kindergarten (including changing from elementary to middle and middle to high school)?

Response	6	8	10	12	Total
Never	62.5	29.2	22.8	40.0	37.9
1 or 2 times	26.1	49.1	47.8	23.3	38.4
3 or 4 times	6.8	11.3	16.3	18.3	12.7
5 or 6 times	1.1	4.7	6.5	6.7	4.6
7 or more times	3.4	5.7	6.5	11.7	6.4
N of Valid	88	106	92	60	346
N of Miss	21	6	8	5	40

Table 244: Has anyone in your family ever had severe alcohol or drug problems?

Response	6	8	10	12	Total	
No	73.6	58.1	54.4	50.8	59.8	
Yes	26.4	41.9	45.6	49.2	40.2	
N of Valid	87	105	90	61	343	
N of Miss	22	7	10	4	43	

Table 245: About how many adults (over 21) have you known personally who in the past year have: used marijuana, crack, cocaine, or other drugs?

Response	6	8	10	12	Total	
0	85.2	61.3	52.2	41.0	61.4	
1	6.8	16.0	20.7	14.8	14.7	
2	5.7	10.4	9.8	11.5	9.2	
3-4	1.1	2.8	6.5	13.1	5.2	
5	1.1	9.4	10.9	19.7	9.5	
N of Valid	88	106	92	61	347	
N of Miss	21	6	8	4	39	

Table 246: About how many adults (over 21) have you known personally who in the past year have: sold or dealt drugs?

Response	6	8	10	12	Total
0	94.3	73.3	65.2	61.7	74.5
1	4.5	12.4	16.3	10.0	11.0
2	1.1	8.6	7.6	6.7	6.1
3-4	0.0	1.9	2.2	5.0	2.0
5	0.0	3.8	8.7	16.7	6.4
N of Valid	88	105	92	60	345
N of Miss	21	7	8	5	41

Table 247: About how many adults (over 21) have you known personally who in the past year have: done other things that could get them in trouble with the police, like stealing, selling stolen goods, mugging or assaulting others, etc.?

Response 6	8	10	12	Total
0 92.1	73.6	59.3	60.0	72.3
1 3.4	11.3	18.7	11.7	11.3
2 3.4	5.7	9.9	11.7	7.2
3-4 0.0	6.6	3.3	1.7	3.2
5 1.1	2.8	8.8	15.0	6.1
N of Valid 89	106	91	60	346
N of Miss 20	6	9	5	40

Table 248: About how many adults (over 21) have you known personally who in the past year have: gotten drunk or high?

Response	6	8	10	12	Total	
0	75.0	44.3	35.9	21.7	46.0	
1	9.1	17.0	15.2	11.7	13.6	
2	8.0	9.4	14.1	16.7	11.6	
3-4	3.4	9.4	16.3	15.0	10.7	
5	4.5	19.8	18.5	35.0	18.2	
N of Valid	88	106	92	60	346	
N of Miss	21	6	8	5	40	

Table 249: Have you seen or heard information about underage drinking in the past 12 months from the following sources? Radio

Response	6	8	10	12	Total	
No	67.0	52.4	46.1	54.1	54.8	
Yes	33.0	47.6	53.9	45.9	45.2	
N of Valid	88	105	89	61	343	
N of Miss	21	7	11	4	43	

Table 250: Have you seen or heard information about underage drinking in the past 12 months from the following sources? TV.

Response	6	8	10	12	Total	
No	42.0	33.0	25.8	32.8	33.4	
Yes	58.0	67.0	74.2	67.2	66.6	
N of Valid	88	106	89	61	344	
N of Miss	21	6	11	4	42	

Table 251: Have you seen or heard information about underage drinking in the past 12 months from the following sources? Print. This includes information on underage drinking you may have seen in the newspaper, on a billboard, in pamphlets, on stickers, etc.

Response	6	8	10	12	Total
No	66.7	44.3	42.7	36.1	48.1
Yes	33.3	55.7	57.3	63.9	51.9
N of Valid	87	106	89	61	343
N of Miss	22	6	11	4	43

Table 252: Have you seen or heard information about underage drinking in the past 12 months from the following sources? Website or social media? (Facebook, Myspace, website, etc.)

Response	6	8	10	12	Total	
No	63.2	48.1	36.0	36.1	46.6	
Yes	36.8	51.9	64.0	63.9	53.4	
N of Valid	87	104	89	61	341	
N of Miss	22	8	11	4	45	

Table 253: The next questions ask about your opinions of the information you saw or heard. If you have seen or heard more than one ad, please think about your favorite ad when answering these questions. The information about underage drinking that I saw or heard was convincing.

Response	6	8	10	12	Total		
NO!	40.2	22.6	10.1	27.9	24.8		
no	3.4	12.3	16.9	24.6	13.4		
yes	12.6	21.7	37.1	21.3	23.3		
YES!	14.9	22.6	16.9	13.1	17.5		
I have not seen or heard any ads about	28.7	20.8	19.1	13.1	21.0		
underage drinking in the past 12 months.							
N of Valid	87	106	89	61	343		
N of Miss	22	6	11	4	43		

Table 254: The next questions ask about your opinions of the information you saw or heard. If you have seen or heard more than one ad, please think about your favorite ad when answering these questions. The information about underage drinking that I saw or heard grabbed my attention.

Response	6	8	10	12	Total	
NO!	33.3	15.1	13.6	24.6	21.1	
no	8.0	16.0	21.6	32.8	18.4	
yes	13.8	26.4	34.1	21.3	24.3	
YES!	16.1	21.7	14.8	8.2	16.1	
I have not seen or heard any ads about	28.7	20.8	15.9	13.1	20.2	
underage drinking in the past 12 months.						
N of Valid	87	106	88	61	342	
N of Miss	22	6	12	4	44	

Table 255: The next questions ask about your opinions of the information you saw or heard. If you have seen or heard more than one ad, please think about your favorite ad when answering these questions. The information about underage drinking that I saw or heard said something important to me.

Response	6	8	10	12	Total	
NO!	25.3	13.2	15.1	26.2	19.1	
no	4.6	15.1	22.1	34.4	17.6	
yes	12.6	25.5	33.7	19.7	23.2	
YES!	24.1	25.5	12.8	6.6	18.5	
I have not seen or heard any ads about	33.3	20.8	16.3	13.1	21.5	
underage drinking in the past 12 months.						
N of Valid	87	106	86	61	340	
N of Miss	22	6	14	4	46	

Table 256: The next questions ask about your opinions of the information you saw or heard. If you have seen or heard more than one ad, please think about your favorite ad when answering these questions. Seeing or hearing this information about underage drinking made me want to stop or decrease my drinking.

Response	6	8	10	12	Total	
NO!	25.6	12.7	14.0	27.9	19.0	
no	0.0	16.7	25.6	27.9	17.1	
yes	2.6	10.8	22.1	14.8	12.5	
YES!	17.9	27.5	14.0	14.8	19.3	
I have not seen or heard any ads about	53.8	32.4	24.4	14.8	32.1	
underage drinking in the past 12 months.						
N of Valid	78	102	86	61	327	
N of Miss	31	10	14	4	59	

Table 257: How honest were you in filling out this survey?

Response	6	8	10	12	Total
I was very honest	94.4	88.6	84.3	80.6	87.5
I was honest pretty much of the time	5.6	10.5	10.1	16.1	10.1
I was honest some of the time	0.0	0.0	3.4	3.2	1.4
I was honest once in a while	0.0	1.0	2.2	0.0	0.
I was not honest at all	0.0	0.0	0.0	0.0	
N of Valid	89	105	89	62	
N of Miss	20	7	11	3	