# 2012 APNA



Arkansas Prevention Needs Assessment Student Survey

#### **Pope County Tables**

Arkansas Department of Human Services

Division of Behavioral Health Services

Prevention Services

### Contents

INTRODUCTION	10
PERCENTAGE TABLES	15

#### List of Tables

1	Sex	16
2	Age	
3	Are you Hispanic or Latino?	16
4	What is your race? Black or African American	
5	What is your race? Asian	
6	What is your race? American Indian	
7	What is your race? Alaska Native	17
8	What is your race? White	
9	What is your race? Native Hawaiian or Other Pacific Islander	
10	What is your race? Other	18
11	What is the highest level of schooling completed by your mother or	
	father?	19
12	Think of where you live most of the time. Which of the following	
	people live there with you? Mother	19
13	Think of where you live most of the time. Which of the following	
	people live there with you? Stepmother	19
14	Think of where you live most of the time. Which of the following	
	people live there with you? Foster Mother	20
15	Think of where you live most of the time. Which of the following	
	people live there with you? Grandmother	20
16	Think of where you live most of the time. Which of the following	
	people live there with you? Aunt	20
17	Think of where you live most of the time. Which of the following	
	people live there with you? Father	20
18	Think of where you live most of the time. Which of the following	
	people live there with you? Stepfather	21
19	Think of where you live most of the time. Which of the following	
	people live there with you? Foster Father	21
20	Think of where you live most of the time. Which of the following	-
0.1	people live there with you? Grandfather	21
21	Think of where you live most of the time. Which of the following	01
00	people live there with you? Uncle	21
22	Think of where you live most of the time. Which of the following	00
00	people live there with you? Other Adults	22
23	Think of where you live most of the time. Which of the following	22
24	people live there with you? Brother(s)	22
24	Think of where you live most of the time. Which of the following	22
25	people live there with you? Stepbrother(s)	22
25	Think of where you live most of the time. Which of the following people live there with you? Sister(s)	22
26	Think of where you live most of the time. Which of the following	22
20	people live there with you? Stepsister(s)	23
	people live there with your Stepsister(s)	23

27	Think of where you live most of the time. Which of the following		52	Think of your four best friends (the friends you feel closest to). In	
	people live there with you? Other Children	23		the past year (12 months), how many of your best friends have:	
28	In my school, students have lots of chances to help decide things			participated in clubs, organizations or activities at school?	31
	like class activities and rules	23	53	Think of your four best friends (the friends you feel closest to). In	
29	Teachers ask me to work on special classroom projects	23		the past year (12 months), how many of your best friends have:	
30	My teacher(s) notices when I am doing a good job and lets me know			smoked cigarettes?	31
	about it	24	54	Think of your four best friends (the friends you feel closest to). In	
31	There are lots of chances for students in my school to get involved			the past year (12 months), how many of your best friends have:	
	in sports, clubs, and other school activities outside of class	24		tried beer, wine or hard liquor (for example, vodka, whiskey, or gin)	
32	There are lots of chances for students in my school to talk with a			when their parents didn't know about it?	32
	teacher one-on-one	24	55	Think of your four best friends (the friends you feel closest to). In	
33	I feel safe at my school	25		the past year (12 months), how many of your best friends have:	
34	The school lets my parents know when I have done something well.	25		made a commitment to stay drug-free?	32
35	My teachers praise me when I work hard in school	25	56	Think of your four best friends (the friends you feel closest to). In	
36	Are your school grades better than the grades of most students in			the past year (12 months), how many of your best friends have:	
	your class?	26		used marijuana?	32
37	I have lots of chances to be part of class discussions or activities	26	57	Think of your four best friends (the friends you feel closest to). In	
38	Now thinking back over the past year in school, how often did you:			the past year (12 months), how many of your best friends have:	
	enjoy being in school?	26		used prescription drugs or non-prescription drugs for the purposes	
39	Now thinking back over the past year in school, how often did you:			of getting high?	33
	hate being in school?	27	58	Think of your four best friends (the friends you feel closest to). In	
40	Now thinking back over the past year in school, how often did you:			the past year (12 months), how many of your best friends have:	
	try to do your best work in school?	27		used synthetic marijuana (K2, spice) or bath salts?	33
41	How often do you feel that the school work you are assigned is		59	Think of your four best friends (the friends you feel closest to). In	
	meaningful and important?	27		the past year (12 months), how many of your best friends have:	
42	Putting them all together, what were your grades like last year?	28		used LSD, cocaine, amphetamines, or other illegal drugs?	33
43	How important do you think the things you are learning in school		60	Think of your four best friends (the friends you feel closest to). In	
	are going to be for your later life?	28		the past year (12 months), how many of your best friends have:	
44	How interesting are most of your courses to you?	28		tried to do well in school?	34
45	During the LAST FOUR WEEKS how many whole days of school		61	Think of your four best friends (the friends you feel closest to). In	
	have you missed because you skipped or 'cut'?	29		the past year (12 months), how many of your best friends have:	
46	What are the chances you would be seen as cool if you: smoked			been suspended from school?	34
	cigarettes?	29	62	Think of your four best friends (the friends you feel closest to). In	
47	What are the chances you would be seen as cool if you: worked hard			the past year (12 months), how many of your best friends have:	
	at school?	29		liked school?	34
48	What are the chances you would be seen as cool if you: began		63	Think of your four best friends (the friends you feel closest to). In	
	drinking alcoholic beverages regularly, that is, at least once or twice			the past year (12 months), how many of your best friends have:	
	a month?	30		carried a handgun?	35
49	What are the chances you would be seen as cool if you: defended		64	Think of your four best friends (the friends you feel closest to). In	
	someone who was being verbally abused at school?	30		the past year (12 months), how many of your best friends have: sold	
50	What are the chances you would be seen as cool if you: smoked				35
	marijuana?	30	65	Think of your four best friends (the friends you feel closest to). In	
51	What are the chances you would be seen as cool if you: carried a			the past year (12 months), how many of your best friends have:	
	handgun?	31		regularly attended religious services?	35

66	Think of your four best friends (the friends you feel closest to). In the past year (12 months), how many of your best friends have:	
67	stolen or tried to steal a motor vehicle such as a car or motorcycle? Think of your four best friends (the friends you feel closest to). In	36
	the past year (12 months), how many of your best friends have: been arrested?	36
68	Think of your four best friends (the friends you feel closest to). In the past year (12 months), how many of your best friends have:	
69	dropped out of school?	36
	been members of a gang?	37
70	How old were you when you first: smoked marijuana?	37
71	How old were you when you first: smoked a cigarette, even just a puff?	38
72	How old were you when you first: had more than a sip or two of	
73	beer, wine or hard liquor (for example, vodka, whiskey, or gin)? How old were you when you first: began drinking alcoholic beverages	38
	regularly, that is, at least once or twice a month?	39
74	How old were you when you first: used Daztrex?	39
<b>75</b>	How old were you when you first: got suspended from school?	40
76	How old were you when you first: got arrested?	40
77	How old were you when you first: carried a handgun?	41
78	How old were you when you first: attacked someone with the idea of seriously hurting them?	41
79 80	How old were you when you first: belonged to a gang? How wrong do you think it is for someone your age to: take a	42
	handgun to school?	42
81	How wrong do you think it is for someone your age to: steal anything worth more than \$5?	42
82	How wrong do you think it is for someone your age to: pick a fight with someone?	43
83	How wrong do you think it is for someone your age to: attack someone with the idea of seriously hurting them?	43
84	How wrong do you think it is for someone your age to: stay away from school all day when their parents think they are at school?	43
85	How wrong do you think it is for someone your age to: drink beer, wine or hard liquor (for example, vodka, whiskey, or gin) regularly? .	44
86	How wrong do you think it is for someone your age to: smoke cigarettes?	44
87	How wrong do you think it is for someone your age to: smoke marijuana?	44
88	How wrong do you think it is for someone your age to: use pre- scription drugs or non-prescription drugs for the purpose of getting	
	high?	45

89	How wrong do you think it is for someone your age to: use synthetic marijuana (K2, spice) or bath salts?	45
90	How wrong do you think it is for someone your age to: use LSD,	43
	cocaine, amphetamines or another illegal drug?	45
91	At school during the past 12 months, did you receive help from the	
	resource teacher, speech therapist or other special education teacher?	46
92	How many times in the past year (12 months) have you: been	
	suspended from school?	46
93	How many times in the past year (12 months) have you: carried a	
	handgun?	46
94	How many times in the past year (12 months) have you: sold illegal	
	drugs?	47
95	How many times in the past year (12 months) have you: stolen or	
	tried to steal a motor vehicle such as a car or motorcycle?	47
96	How many times in the past year (12 months) have you: participated	
	in clubs, organizations or activities at school?	48
97	How many times in the past year (12 months) have you: been arrested?	48
98	How many times in the past year (12 months) have you: attacked	
	someone with the idea of seriously hurting them?	49
99	How many times in the past year (12 months) have you: been drunk	
	or high at school?	49
100	How many times in the past year (12 months) have you: taken a	
100	handgun to school?	50
101	Are you currently on probation, or assigned a probation officer with	00
-01	Juvenile Court?	50
102	Have you ever belonged to a gang?	50
103	If you have ever belonged to a gang, did that gang have a name?	51
104	You are at a party at someone's house, and one of your friends offers	01
10.	you a drink containing alcohol. What would you say or do?	51
105	How often do you attend religious services or activities?	51
106	I think sometimes it's okay to cheat at school	52
107	It is important to think before you act	52
108	Sometimes I think that life is not worth it.	52
109	At times I think I am no good at all	53
110	All in all, I am inclined to think that I am a failure.	53
111	In the past year, have you felt depressed or sad MOST days, even	00
	if you felt okay sometimes?	53
112	It is all right to beat up people if they start the fight	54
	I think it is okay to take something without asking if you can get	٠.
110	away with it.	54
114	Where do you get the most information about living a drug and	J 1
117	alcohol free life? Parents/guardians	54
115	Where do you get the most information about living a drug and	J-7
113	alcohol free life? Friends	55
	disense nee met i nends	55

116	Where do you get the most information about living a drug and alcohol free life? Family members	55
117	Where do you get the most information about living a drug and	
110	alcohol free life? School	55
118	alcohol free life? Internet	56
119	Where do you get the most information about living a drug and alcohol free life? TV	56
120	Where do you get the most information about living a drug and alcohol free life? Social media	56
121	How much do you think people risk harming themselves (physically or in other ways) if they: smoked one or more packs of cigarettes per day?	57
122	How much do you think people risk harming themselves (physically	
123	or in other ways) if they: try marijuana once or twice?	57
125	or in other ways) if they: smoke marijuana once or twice a week?	57
124	How much do you think people risk harming themselves (physically or in other ways) if they: take one or two drinks of an alcoholic	
125	beverage (beer, wine, liquor) nearly every day?	58
120	or in other ways) if they: have five or more drinks of an alcoholic	
	beverage once or twice each weekend?	58
126	How much do you think people risk harming themselves (physically or in other ways) if they: use prescription drugs that are not pre-	
127	scribed to them?	58
121	or in other ways) if they: use non-prescription drugs to get high?	59
128	Have you ever used smokeless tobacco (chew, snuff, plug, dipping	
100	tobacco, or chewing tobacco)?	59
129 130	How often have you taken smokeless tobacco during the past 30 days? Have you ever smoked cigarettes?	59 60
131	How frequently have you smoked cigarettes during the past 30 days?	60
132	Which statement best describes rules about smoking inside your	00
	home?	60
133	Which statement best describes rules about smoking in your family	
	cars?	61
134	During this school year, were you taught in any of your classes about the dangers of tobacco use?	61
135	During the past 12 months, have you participated in any commu-	01
	nity activities to discourage people your age from using cigarettes, chewing tobacco, snuff, dip or cigars?	61
136	Think back over the last two weeks. How many times have you had	60
	five or more alcoholic drinks in a row?	62

137	During the past 30 days, how many times did you ride in a car or other vehicle driven by someone who had been drinking alcohol or using drugs to get high?	62
138	During the past 30 days, how many times did you drive a car or other vehicle when you had been drinking alcohol or using drugs to	02
139	get high?	
	did you usually get it?	63
140	If you drank alcohol (not just a sip or taste) in the past year, where did you usually drink it?	63
141	How do you feel about someone your age having one or two drinks of an alcoholic beverage nearly every day?	64
142	On how many occasions have you had alcoholic beverages (beer, wine or hard liquor) to drink in your lifetime - more than just a few	<i>C</i> 4
143	sips?	64
	alcoholic beverage during the past 30 days?	64
144	hashish (hash, hash oil) in your lifetime?	65
145	On how many occasions have you used marijuana (grass, pot) or hashish (hash, hash oil) during the past 30 days?	65
146	On how many occasions have you used LSD or other psychedelics in your lifetime?	65
147	On how many occasions have you used LSD or other psychedelics during the past 30 days?	
148	On how many occasions have you used cocaine or crack in your lifetime?	
149	On how many occasions have you used cocaine or crack during the	
150	on how many occasions have you sniffed glue, breathed the contents of an aerosol spray can, or inhaled other gases or sprays, in order to	
151	get high in your lifetime?	67
	get high during the past 30 days?	
152		68
153	On how many occasions have you used Daztrex during the past 30	60
154	days?	68
	lifetime?	68
155	On how many occasions have you used synthetic marijuana during the past 30 days?	69
156	On how many occasions have you used methamphetamines (meth, speed, crank, crystal meth) in your lifetime?	69

157	On how many occasions have you used methamphetamines (meth, speed, crank, crystal meth) in the past 30 days?	69
158	On how many occasions have you used other chemical products (bath salts, plant food, etc.) in your lifetime?	70
159	On how many occasions have you used other chemical products (bath salts, plant food, etc.) during the past 30 days?	70
160	On how many occasions have you used heroin or other opiates in	
161	your lifetime?	70
	the past 30 days?	71
162	On how many occasions have you used MDMA ('X', 'E', or ecstasy) in your lifetime?	71
163	On how many occasions have you used MDMA ('X', 'E', or ecstasy)	71
164	during the past 30 days?  On how many occasions have you taken prescription drugs (such as Valium, Xanax, Ritalin, Adderall, OxyContin, Darvocet, or sleeping	71
165	pills) not prescribed to you in your lifetime?  On how many occasions have you taken prescription drugs (such as Valium, Xanax, Ritalin, Adderall, OxyContin, Darvocet, or sleeping	72
166	pills) not prescribed to you during the past 30 days?	72
	such as diet pills (for example, Dietac, Dexatrim or Prolamine), stay-awake pills (for example No-Doz, Vivarin, or Wake), or cough	
167	or cold medicines (robos, DXM, etc.) to get high in your lifetime? . On how many occasions have you taken non-prescription medicines such as diet pills (for example, Dietac, Dexatrim or Prolamine), stay-awake pills (for example No-Doz, Vivarin, or Wake), or cough or cold medicines (robos, DXM, etc.) to get high during the past	73
168	30 days?	73 74
169	On how many occasions have you drunk flavored alcoholic beverages, sometimes called 'alcopops' (like Mike's Hard Lemonade,	74
170	Smirnoff Ice, Bacardi Breezers, etc.) in your lifetime? On how many occasions have you drunk flavored alcoholic bev-	74
	erages, sometimes called 'alcopops' (like Mike's Hard Lemonade, Smirnoff Ice, Bacardi Breezers, etc.) during the past 30 days?	75
171	If you used prescription drugs or over the counter drugs without a doctor telling you to use it or for the purpose of getting high, where	
172	did you get these drugs?  During the last month, about how many marijuana cigarettes, or	75 <b>7</b> 5
173	the equivalent, did you smoke a day, on the average?  How wrong do your friends feel it would be for YOU to: drink alcohol?	76 76
174	How wrong do your friends feel it would be for YOU to: smoke	
	tobacco?	76

175	How wrong do your friends feel it would be for YOU to: smoke marijuana?		77
176	How wrong do your friends feel it would be for YOU to: use prescription drugs not prescribed to you		77
177	How wrong would most adults (over 21) in your neighborhood think it is for kids your age: to use marijuana?		77
178	How wrong would most adults (over 21) in your neighborhood think it is for kids your age: to drink alcohol?		78
179	How wrong would most adults (over 21) in your neighborhood think it is for kids your age: to smoke cigarettes?	•	78
180	How much do each of the following statements describe your neighborhood? crime and/or drug selling	•	78
181	How much do each of the following statements describe your neighborhood? fights	•	79
182	How much do each of the following statements describe your neighborhood? lots of empty or abandoned buildings	•	79
183	How much do each of the following statements describe your neigh-	•	79
184	borhood? lots of graffiti		80
185	If a kid smoked marijuana in your neighborhood would he or she be		00
186	caught by the police?	•	80
	whiskey, or gin) in your neighborhood would he or she be caught by the police?		80
187	If a kid carried a handgun in your neighborhood would he or she be caught by the police?		81
188	If you wanted to get some cigarettes, how easy would it be for you to get some?		81
189	If you wanted to get some beer, wine or hard liquor (for example, vodka, whiskey, or gin), how easy would it be for you to get some?		81
190	If you wanted to get a drug like cocaine, LSD, or amphetamines,		00
191	how easy would it be for you to get some?	•	82
192	get one?		82
192	to get some?		82
193	If you wanted to get prescription drugs for the purpose of getting high, how easy would it be for you to get some?		83
194	If you wanted to get synthetic marijuana such as K2 or chemical products such as bath salts to get high, how easy would it be for	•	03
105	you to get some?		83
195	If you wanted to get steroids to enhance athletic performance, how easy would it be for you to get some?		83

196	During the past 12 months, have you participated in any alcohol prevention programs or seen any alcohol prevention messages in your school or community? Yes, a school-based program focused	0.4
197	on preventing underage drinking and/or drinking and driving During the past 12 months, have you participated in any alcohol prevention programs or seen any alcohol prevention messages in your school or community? Yes, a community-based program focused on preventing underage drinking and/or drinking and driving (for	84
198	example, through your church or temple or through youth groups like Boys and Girls Club or 4-H)	84
	drinking and/or drinking and driving (for example, newspaper ads, posters, pamphlets, radio, TV)	84
199	During the past 12 months, have you participated in any alcohol prevention programs or seen any alcohol prevention messages in	
200	your school or community? No	84
200	wine or hard liquor (for example, vodka, whiskey or gin) regularly?	85
201	How wrong do your parents feel it would be for YOU to: smoke	
202	tobacco?	85
202	marijuana?	85
203	How wrong do your parents feel it would be for YOU to: use prescription drugs not prescribed to you?	
204	How wrong do your parents feel it would be for YOU to: steal something worth more than \$5?	
205	How wrong do your parents feel it would be for YOU to: draw graffiti, write things, or draw pictures on buildings or other property	
206	(without the owner's permission)?  How wrong do your parents feel it would be for YOU to: pick a fight with someone?	
207	During the past 12 months, have you talked with at least one of your parents about the dangers of underage drinking and/or drinking and driving? By parents, we mean either your biological parents, adoptive parents, stepparents, or adult guardians - whether or not	01
	they live with you	
208	The rules in my family are clear	
<ul><li>209</li><li>210</li></ul>	People in my family often insult or yell at each other	88
	who I am with.	
211	We argue about the same things in my family over and over	88

212	If you drank some beer or wine or liquor (for example, vodka, whiskey, or gin) without your parents' permission, would you be	
	caught by your parents?	89
213	My family has clear rules about alcohol and drug use	89
214	If you carried a handgun without your parents' permission, would	
	you be caught by your parents?	89
215	If you skipped school would you be caught by your parents?	90
216	My parents ask if I've gotten my homework done	90
217	People in my family have serious arguments	90
218	Would your parents know if you did not come home on time?	91
219	Have any of your brothers or sisters ever: drunk beer, wine or hard	
	liquor (for example, vodka, whiskey or gin)?	91
220	Have any of your brothers or sisters ever: smoked marijuana?	91
221	Have any of your brothers or sisters ever: smoked cigarettes?	91
222	Have any of your brothers or sisters ever: taken a handgun to school?	92
223	Have any of your brothers or sisters ever: been suspended or expelled	-
	from school?	92
224	Have you changed homes in the past year (the last 12 months)?	92
225	How many times have you changed homes since kindergarten?	92
226	Have you changed schools (including changing from elementary to	-
	middle and middle to high school) in the past year?	93
227	How many times have you changed schools since kindergarten (in-	
	cluding changing from elementary to middle and middle to high	
	school)?	93
228	Has anyone in your family ever had severe alcohol or drug problems?	93
229	About how many adults (over 21) have you known personally who	
	in the past year have: used marijuana, crack, cocaine, or other drugs?	94
230	About how many adults (over 21) have you known personally who	•
	in the past year have: sold or dealt drugs?	94
231	About how many adults (over 21) have you known personally who	•
	in the past year have: done other things that could get them in	
	trouble with the police, like stealing, selling stolen goods, mugging	
	or assaulting others, etc.?	94
232	About how many adults (over 21) have you known personally who	•
	in the past year have: gotten drunk or high?	95
233	Have you seen or heard information about underage drinking in the	
	past 12 months from the following sources? Radio	95
234	Have you seen or heard information about underage drinking in the	
	past 12 months from the following sources? TV	95
235	Have you seen or heard information about underage drinking in the	
	past 12 months from the following sources? Print. This includes	
	information on underage drinking you may have seen in the news-	
	paper, on a billboard, in pamphlets, on stickers, etc	95

236	Have you seen or heard information about underage drinking in the past 12 months from the following sources? Website or social media? (Facebook, Myspace, website, etc.)	96
237		
	vincing	96
238	The next questions ask about your opinions of the information you saw or heard. If you have seen or heard more than one ad, please think about your favorite ad when answering these questions. The	
	information about underage drinking that I saw or heard grabbed	0.0
239	my attention	96
239	saw or heard. If you have seen or heard more than one ad, please think about your favorite ad when answering these questions. The information about underage drinking that I saw or heard said some-	
	thing important to me.	97
240	The next questions ask about your opinions of the information you saw or heard. If you have seen or heard more than one ad, please think about your favorite ad when answering these questions. Seeing	
	or hearing this information about underage drinking made me want to stop or decrease my drinking.	97
241	How honest were you in filling out this survey?	97

## List of Figures

1	Grade Chart														11
2	Gender Chart .														12
3	Age Chart														13
4	Ethnic Origin Ch	art													14

#### 1 INTRODUCTION

This report was generated from data collected on the 2012 Arkansas Prevention Needs Assessment Student Survey. This report contains basic frequency tables of all data collected and graphs on the selected demographic variables of grade, gender, age and ethnic origin. The graph on ethnic origin is represented as a bar chart rather than as a pie chart. This is because students were allowed to mark more than one response for ethnic origin as opposed to being allowed to mark only one response. The bars represent the percent of students who marked each of the ethnic categories.

Questions regarding the information found in this report can be directed to:

Pride Surveys 160 Vanderbilt Court Bowling Green, KY 42103 1-800-279-6361 www.pridesurveys.com

## **Grade Chart**

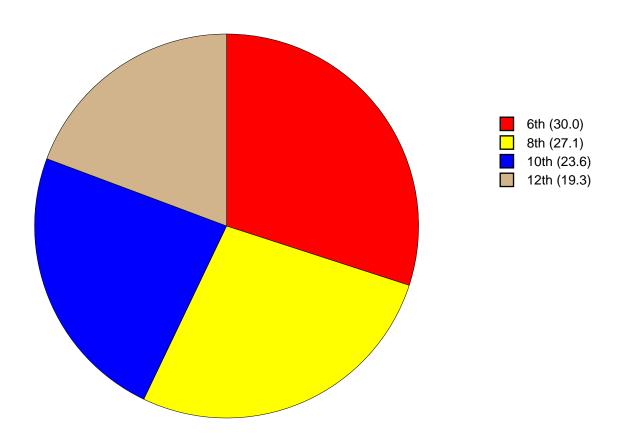


Figure 1: Grade Chart

## **Gender Chart**

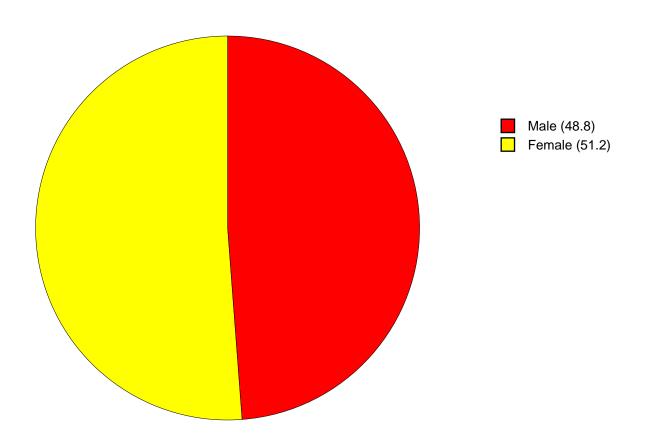


Figure 2: Gender Chart

# Age Chart

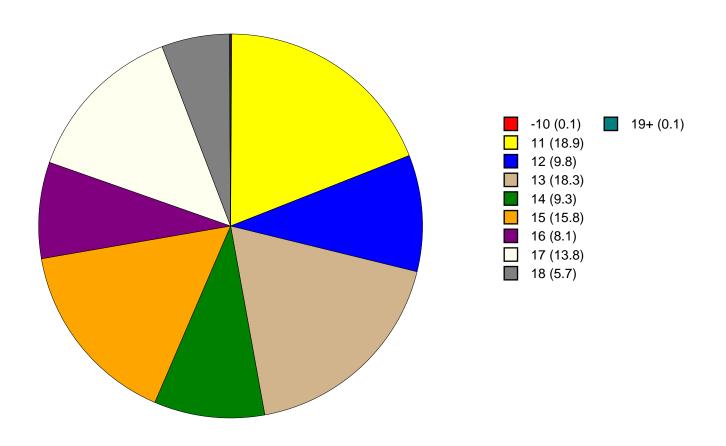


Figure 3: Age Chart

# **Ethnic Origin Chart**

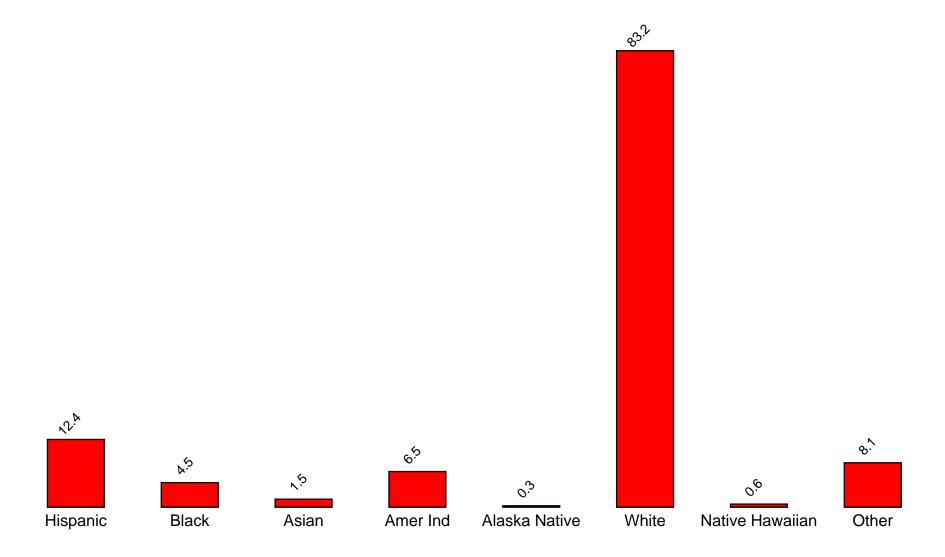


Figure 4: Ethnic Origin Chart

#### 2 PERCENTAGE TABLES

The following tables contain frequency distribution detailing how your students responded to each question on the survey. The tables appear in the same order as the questions on the survey. The tables include breakdowns by grade level as well as overall percentages. The *N* of *Valid* row is a frequency count of the number of valid responses to each question for each grade and overall. The *N* of *Miss* row is a frequency count of the number of invalid(marked more than one response) or missing (i.e. did not respond) responses to each question for each grade and overall.

For the questions that allowed more than one response (i.e. race, live with, etc.) each response becomes a separate table. If a student did not mark the response, that was counted as a NO response, and if they did mark the response, that was counted as a YES response. Since a non response is a valid response for these questions, the *N of Miss* will always be zero for these questions.

Table 1: Sex

Response	6	8	10	12	Total	
Male	52.4	47.8	47.3	46.4	48.8	
Female	47.6	52.2	52.7	53.6	51.2	
N of Valid	696	626	548	444	2314	
N of Miss	1	3	1	3	8	

Table 2: Age

Response	6	8	10	12	Total	
10 or younger	0.3	0.0	0.0	0.0	0.1	
11	63.3	0.0	0.0	0.0	18.9	
12	32.6	0.2	0.0	0.0	9.8	
13	3.9	63.5	0.0	0.0	18.3	
14	0.0	34.3	0.2	0.0	9.3	
15	0.0	2.1	64.1	0.0	15.8	
16	0.0	0.0	33.9	0.4	8.1	
17	0.0	0.0	1.5	69.8	13.8	
18	0.0	0.0	0.4	29.1	5.7	
19 or older	0.0	0.0	0.0	0.7	0.1	
N of Valid	694	627	549	447	2317	·
N of Miss	3	2	0	0	5	

Table 3: Are you Hispanic or Latino?

Response	6	8	10	12	Total	
No	86.3	87.8	85.9	91.6	87.6	
Yes	13.7	12.2	14.1	8.4	12.4	
N of Valid	662	614	540	443	2259	
N of Miss	35	15	9	4	63	

Table 4: What is your race? Black or African American

Response	6	8	10	12	Total	
No	95.3	95.5	94.5	97.1	95.5	
Yes	4.7	4.5	5.5	2.9	4.5	
N of Valid	697	629	549	447	2322	
N of Miss	0	0	0	0	0	

Table 5: What is your race? Asian

Response	6	8	10	12	Total
No	98.0	98.9	98.4	99.1	98.5
Yes	2.0	1.1	1.6	0.9	1.5
N of Valid	697	629	549	447	2322
N of Miss	0	0	0	0	0

Table 6: What is your race? American Indian

Response	6	8	10	12	Total
No	90.7	94.6	93.1	96.9	93.5
Yes	9.3	5.4	6.9	3.1	6.5
N of Valid	697	629	549	447	2322
N of Miss	0	0	0	0	0

Table 7: What is your race? Alaska Native

Response	6	8	10	12	Total	
No	99.9	99.8	99.5	99.8	99.7	
Yes	0.1	0.2	0.5	0.2	0.3	
N of Valid	697	629	549	447	2322	
N of Miss	0	0	0	0	0	

Table 8: What is your race? White

Response	6	8	10	12	Total	
No	21.5	14.6	17.7	11.4	16.8	
Yes	78.5	85.4	82.3	88.6	83.2	
N of Valid	697	629	549	447	2322	
N of Miss	0	0	0	0	0	

Table 9: What is your race? Native Hawaiian or Other Pacific Islander

Response	6	8	10	12	Total
No	99.7	99.4	98.9	99.8	99.4
Yes	0.3	0.6	1.1	0.2	0.6
N of Valid	697	629	549	447	2322
N of Miss	0	0	0	0	0

Table 10: What is your race? Other

Response	6	8	10	12	Total	
No	90.4	92.2	91.1	94.9	91.9	
Yes	9.6	7.8	8.9	5.1	8.1	
N of Valid	697	629	549	447	2322	
N of Miss	0	0	0	0	0	

Table 11: What is the highest level of schooling completed by your mother or father?

Response	6	8	10	12	Total
Completed grade school or less	2.1	2.9	1.7	1.8	2.2
Some high school	4.0	5.0	9.3	16.3	8.0
Completed high school	9.9	17.2	16.0	18.4	15.0
Some college	11.1	14.1	18.0	18.6	15.0
Completed college	27.1	27.6	26.9	24.7	26.7
Graduate or professional school after col-	8.4	10.7	13.9	13.4	11.3
lege					
Don't know	36.3	21.1	13.0	4.5	20.4
Does not apply	1.0	1.3	1.3	2.3	1.4
N of Valid	667	616	539	441	2263
N of Miss	30	13	10	6	59

Table 12: Think of where you live most of the time. Which of the following people live there with you? Mother

Response	6	8	10	12	Total	
No	13.6	13.8	15.7	16.6	14.7	
Yes	86.4	86.2	84.3	83.4	85.3	
N of Valid	697	629	549	447	2322	
N of Miss	0	0	0	0	0	

Table 13: Think of where you live most of the time. Which of the following people live there with you? Stepmother

Response	6	8	10	12	Total	
No	93.5	94.4	93.1	94.4	93.8	
Yes	6.5	5.6	6.9	5.6	6.2	
N of Valid	697	629	549	447	2322	
N of Miss	0	0	0	0	0	

Table 14: Think of where you live most of the time. Which of the following people live there with you? Foster Mother

Response	6	8	10	12	Total	
No	99.9	99.7	99.5	100.0	99.7	
Yes	0.1	0.3	0.5	0.0	0.3	
N of Valid	697	629	549	447	2322	
N of Miss	0	0	0	0	0	

Table 15: Think of where you live most of the time. Which of the following people live there with you? Grandmother

Response	6	8	10	12	Total	
No	89.1	89.0	91.3	93.1	90.4	
Yes	10.9	11.0	8.7	6.9	9.6	
N of Valid	697	629	549	447	2322	
N of Miss	0	0	0	0	0	

Table 16: Think of where you live most of the time. Which of the following people live there with you? Aunt

Response	6	8	10	12	Total
No	97.1	97.0	96.4	98.7	97.2
Yes	2.9	3.0	3.6	1.3	2.8
N of Valid	697	629	549	447	2322
N of Miss	0	0	0	0	0

Table 17: Think of where you live most of the time. Which of the following people live there with you? Father

Response	6	8	10	12	Total	
No	35.0	36.7	37.9	37.8	36.7	
Yes	65.0	63.3	62.1	62.2	63.3	
N of Valid	697	629	549	447	2322	
N of Miss	0	0	0	0	0	

Table 18: Think of where you live most of the time. Which of the following people live there with you? Stepfather

Response	6	8	10	12	Total	
No	86.7	85.2	85.6	88.4	86.3	
Yes	13.3	14.8	14.4	11.6	13.7	
N of Valid	697	629	549	447	2322	
N of Miss	0	0	0	0	0	

Table 19: Think of where you live most of the time. Which of the following people live there with you? Foster Father

Response	6	8	10	12	Total	
No	99.9	99.8	99.6	100.0	99.8	
Yes	0.1	0.2	0.4	0.0	0.2	
N of Valid	697	629	549	447	2322	
N of Miss	0	0	0	0	0	

Table 20: Think of where you live most of the time. Which of the following people live there with you? Grandfather

Response	6	8	10	12	Total
No	93.4	92.8	95.1	96.6	94.3
Yes	6.6	7.2	4.9	3.4	5.7
N of Valid	697	629	549	447	2322
N of Miss	0	0	0	0	0

Table 21: Think of where you live most of the time. Which of the following people live there with you? Uncle

Response	6	8	10	12	Total	
No	96.1	97.6	96.7	98.4	97.1	
Yes	3.9	2.4	3.3	1.6	2.9	
N of Valid	697	629	549	447	2322	
N of Miss	0	0	0	0	0	

Table 22: Think of where you live most of the time. Which of the following people live there with you? Other Adults

Response	6	8	10	12	Total	
No	97.8	98.4	97.3	97.1	97.7	
Yes	2.2	1.6	2.7	2.9	2.3	
N of Valid	697	629	549	447	2322	
N of Miss	0	0	0	0	0	

Table 23: Think of where you live most of the time. Which of the following people live there with you? Brother(s)

Response	6	8	10	12	Total	
No	57.4	55.8	55.0	63.1	57.5	
Yes	42.6	44.2	45.0	36.9	42.5	
N of Valid	697	629	549	447	2322	
N of Miss	0	0	0	0	0	

Table 24: Think of where you live most of the time. Which of the following people live there with you? Stepbrother(s)

Response	6	8	10	12	Total
No	95.3	93.6	95.1	97.5	95.2
Yes	4.7	6.4	4.9	2.5	4.8
N of Valid	697	629	549	447	2322
N of Miss	0	0	0	0	0

Table 25: Think of where you live most of the time. Which of the following people live there with you? Sister(s)

Response	6	8	10	12	Total	
No	54.4	56.1	60.1	62.0	57.7	
Yes	45.6	43.9	39.9	38.0	42.3	
N of Valid	697	629	549	447	2322	
N of Miss	0	0	0	0	0	

Table 26: Think of where you live most of the time. Which of the following people live there with you? Stepsister(s)

Response	6	8	10	12	Total
No	94.0	94.9	96.0	97.1	95.3
Yes	6.0	5.1	4.0	2.9	4.7
N of Valid	697	629	549	447	23
N of Miss	0	0	0	0	

Table 27: Think of where you live most of the time. Which of the following people live there with you? Other Children

Response	6	8	10	12	Total	
No	94.8	96.5	94.0	93.1	94.7	
Yes	5.2	3.5	6.0	6.9	5.3	
N of Valid	697	629	549	447	2322	
N of Miss	0	0	0	0	0	

Table 28: In my school, students have lots of chances to help decide things like class activities and rules.

Response	6	8	10	12	Total
NO! 14.	8 1	13.0	11.4	13.3	13.2
no 44.	5 4	42.2	37.0	36.0	40.4
yes 35.	5 3	39.8	40.9	38.7	38.6
YES! 5.	2	5.0	10.7	12.1	7.8
N of Valid 67	4	623	543	445	2285
N of Miss 2	3	6	6	2	37

Table 29: Teachers ask me to work on special classroom projects.

Response	6	8	10	12	Total	
NO!	10.0	9.6	9.4	9.2	9.6	
no	33.5	41.1	39.2	38.3	37.8	
yes	42.0	42.7	45.8	43.7	43.4	
YES!	14.5	6.6	5.7	8.8	9.1	
N of Valid	678	623	544	444	2289	
N of Miss	19	6	5	3	33	

Table 30: My teacher(s) notices when I am doing a good job and lets me know about it.

Response	6	8	10	12	Total	
NO!	2.3	6.4	6.1	4.9	4.9	
no	15.1	20.6	26.3	22.9	20.8	
yes	49.0	54.4	51.9	59.8	53.2	
YES!	33.6	18.5	15.7	12.4	21.2	
N of Valid	682	621	540	445	2288	
N of Miss	15	8	9	2	34	

Table 31: There are lots of chances for students in my school to get involved in sports, clubs, and other school activities outside of class.

Response	6	8	10	12	Total
NO!	4.3	2.1	0.9	1.6	2.4
no	14.7	5.6	5.7	4.9	8.2
yes	39.4	35.8	39.8	40.2	38.7
YES!	41.7	56.5	53.6	53.3	50.8
N of Valid	681	623	543	445	2292
N of Miss	16	6	6	2	30

Table 32: There are lots of chances for students in my school to talk with a teacher one-on-one.

Response	6	8	10	12	Total	
NO!	3.5	6.4	4.2	4.1	4.6	
no	16.2	22.7	22.6	17.2	19.7	
yes	47.6	48.3	53.9	54.3	50.6	
YES!	32.6	22.5	19.3	24.4	25.1	
N of Valid	677	621	544	442	2284	
N of Miss	20	8	5	5	38	

Table 33: I feel safe at my school.

Response	6	8	10	12	Total
NO!	3.8	5.6	4.8	4.0	4.6
no	9.5	13.0	14.0	8.8	11.4
yes	38.2	44.3	58.8	58.4	48.6
YES!	48.5	37.1	22.4	28.8	35.4
N of Valid	683	623	541	445	2292
N of Miss	14	6	8	2	30

Table 34: The school lets my parents know when I have done something well.

Response	6	8	10	12	Total	
NO!	8.4	13.2	16.9	19.5	13.9	
no	27.7	39.6	50.0	49.5	40.5	
yes	40.3	36.7	26.9	24.7	33.1	
YES!	23.6	10.5	6.3	6.3	12.6	
N of Valid	675	619	540	442	2276	
N of Miss	22	10	9	5	46	

Table 35: My teachers praise me when I work hard in school.

Response	6	8	10	12	Total	
NO!	11.2	14.2	14.1	11.9	12.9	
no	32.7	36.9	40.9	37.6	36.8	
yes	43.9	39.9	38.5	43.7	41.5	
YES!	12.2	9.0	6.5	6.8	8.9	
N of Valid	658	621	538	444	2261	
N of Miss	39	8	11	3	61	

Table 36: Are your school grades better than the grades of most students in your class?

Response	6	8	10	12	Total	
NO!	7.4	8.4	6.8	4.3	6.9	
no	32.0	25.8	25.3	23.9	27.1	
yes	46.0	47.7	50.1	49.9	48.2	
YES!	14.6	18.0	17.7	21.9	17.7	
N of Valid	663	616	541	443	2263	
N of Miss	34	13	8	4	59	

Table 37: I have lots of chances to be part of class discussions or activities.

Response	6	8	10	12	Total	
NO!	3.4	3.7	3.0	2.0	3.1	
no	15.7	16.5	15.3	12.4	15.2	
yes	47.7	59.6	62.7	65.3	58.0	
YES!	33.2	20.2	19.0	20.3	23.7	
N of Valid	669	624	542	444	2279	
N of Miss	28	5	7	3	43	

Table 38: Now thinking back over the past year in school, how often did you: enjoy being in school?

Response	6	8	10	12	Total	
Never	7.5	9.6	7.1	9.6	8.4	
Seldom	7.1	11.3	14.8	16.3	11.9	
Sometimes	36.9	38.8	41.6	41.6	39.4	
Often	26.9	25.7	27.2	24.4	26.1	
Almost always	21.6	14.5	9.3	8.1	14.2	
N of Valid	689	626	548	447	2310	
N of Miss	8	3	1	0	12	

Table 39: Now thinking back over the past year in school, how often did you: hate being in school?

Response	6	8	10	12	Total	
Never	20.5	9.4	5.8	4.9	11.0	
Seldom	23.3	29.1	22.8	21.3	24.4	
Sometimes	34.8	31.1	39.4	40.7	36.0	
Often	11.8	18.3	21.7	19.7	17.4	
Almost always	9.6	12.1	10.2	13.4	11.2	
N of Valid	687	628	548	447	2310	
N of Miss	10	1	1	0	12	

Table 40: Now thinking back over the past year in school, how often did you: try to do your best work in school?

Response	6	8	10	12	Total	
Never	0.3	0.8	1.6	0.5	0.8	
Seldom	0.4	1.8	2.2	5.2	2.1	
Sometimes	4.9	10.2	17.4	17.4	11.7	
Often	17.4	29.6	37.7	40.0	29.9	
Almost always	76.9	57.6	41.0	37.0	55.5	
N of Valid	689	625	546	443	2303	
N of Miss	8	4	3	4	19	

Table 41: How often do you feel that the school work you are assigned is meaningful and important?

Response	6	8	10	12	Total	
Never	4.0	6.4	7.3	7.2	6.0	
Seldom	9.4	14.7	22.9	24.4	17.0	
Sometimes	22.7	32.3	38.5	38.1	32.1	
Often	32.4	29.8	22.7	24.0	27.8	
Almost always	31.5	16.8	8.6	6.3	17.2	
N of Valid	682	625	546	446	2299	
N of Miss	15	4	3	1	23	

Table 42: Putting them all together, what were your grades like last year?

Response	6	8	10	12	Total	
Mostly F's	1.5	0.8	0.6	0.5	0.9	
Mostly D's	2.2	3.6	4.1	2.1	3.0	
Mostly C's	9.1	14.0	21.8	16.6	15.0	
Mostly B's	35.4	33.7	37.0	45.6	37.3	
Mostly A's	51.7	47.8	36.6	35.3	43.8	
N of Valid	669	605	541	439	2254	
N of Miss	28	24	8	8	68	

Table 43: How important do you think the things you are learning in school are going to be for your later life?

Response	6	8	10	12	Total		
Very important	53.1	29.2	16.6	17.0	31.0		
Quite important	25.9	31.5	28.5	23.0	27.5		
Fairly important	15.6	25.6	35.3	38.7	27.5		
Slightly important	4.8	11.5	15.7	18.3	11.8		
Not at all important	0.6	2.2	3.8	2.9	2.3		
N of Valid	686	626	547	447	2306		
N of Miss	11	3	2	0	16		

Table 44: How interesting are most of your courses to you?

Response	6	8	10	12	Total	
Very interesting and stimulating	18.2	9.6	7.5	7.4	11.2	
Quite interesting	38.7	28.9	28.3	29.5	31.7	
Fairly interesting	29.3	41.0	41.8	37.6	37.1	
Slightly dull	10.6	14.2	15.5	17.9	14.2	
Very dull	3.1	6.4	6.9	7.6	5.8	
N of Valid	669	627	548	447	2291	
N of Miss	28	2	1	0	31	

Table 45: During the LAST FOUR WEEKS how many whole days of school have you missed because you skipped or 'cut'?

Response	6	8	10	12	Total
None	78.7	76.1	71.9	60.8	72.9
1	9.6	10.9	10.8	12.8	10.8
2	4.9	5.9	6.8	11.0	6.8
3	3.2	2.6	3.8	6.5	3.8
04/05/13	3.0	2.9	5.1	5.4	3.9
06/10/13	0.4	0.8	1.1	2.7	1
11 or more	0.1	8.0	0.5	0.9	(
N of Valid	690	624	548	446	2
N of Miss	7	5	1	1	

Table 46: What are the chances you would be seen as cool if you: smoked cigarettes?

Response	6	8	10	12	Total	
No or very little chance	88.8	73.5	59.3	56.1	71.3	
Little chance	4.8	13.5	19.2	20.0	13.6	
Some chance	3.4	8.0	13.0	15.1	9.2	
Pretty good chance	1.5	3.0	4.9	6.1	3.6	
Very good chance	1.5	1.9	3.5	2.7	2.3	
N of Valid	681	623	546	444	2294	
N of Miss	16	6	3	3	28	

Table 47: What are the chances you would be seen as cool if you: worked hard at school?

Response	6	8	10	12	Total	
No or very little chance	6.8	11.4	16.8	15.3	12.1	
Little chance	10.4	18.0	22.0	25.7	18.2	
Some chance	17.8	22.3	27.5	26.4	23.0	
Pretty good chance	24.2	27.8	21.8	17.8	23.4	
Very good chance	40.8	20.5	11.9	14.9	23.4	
N of Valid	681	623	546	444	2294	
N of Miss	16	6	3	3	28	

Table 48: What are the chances you would be seen as cool if you: began drinking alcoholic beverages regularly, that is, at least once or twice a month?

Response	6	8	10	12	Total	
No or very little chance	85.5	65.4	40.3	35.3	59.5	
Little chance	7.9	15.7	15.7	19.2	14.0	
Some chance	3.3	9.1	19.7	19.7	11.9	
Pretty good chance	1.9	6.6	16.6	16.3	9.5	
Very good chance	1.5	3.2	7.7	9.5	5.0	
N of Valid	675	618	543	442	2278	
N of Miss	22	11	6	5	44	

Table 49: What are the chances you would be seen as cool if you: defended someone who was being verbally abused at school?

Response	6	8	10	12	Total	
No or very little chance	11.9	14.2	13.6	12.2	13.0	
Little chance	8.3	14.1	13.9	16.7	12.9	
Some chance	13.6	25.0	26.8	28.7	22.8	
Pretty good chance	25.9	24.7	26.4	23.3	25.2	
Very good chance	40.2	22.0	19.3	19.2	26.2	
N of Valid	671	619	545	443	2278	
N of Miss	26	10	4	4	44	

Table 50: What are the chances you would be seen as cool if you: smoked marijuana?

Response	6	8	10	12	Total	
No or very little chance	90.0	72.0	46.5	44.6	66.0	
Little chance	3.5	11.8	14.8	14.6	10.6	
Some chance	1.8	6.6	15.2	15.1	8.9	
Pretty good chance	1.8	4.7	10.4	15.8	7.3	
Very good chance	2.9	5.0	13.0	9.9	7.2	
N of Valid	680	621	546	444	2291	
N of Miss	17	8	3	3	31	

Table 51: What are the chances you would be seen as cool if you: carried a handgun?

Response	6	8	10	12	Total
No or very little chance	85.4	78.6	71.2	74.5	78.0
Little chance	7.2	9.7	14.5	13.3	10.8
Some chance	2.4	4.8	7.0	7.2	5.3
Pretty good chance	1.5	3.4	3.1	2.5	2
Very good chance	3.6	3.5	4.2	2.5	
N of Valid	676	621	546	443	
N of Miss	21	8	3	4	

Table 52: Think of your four best friends (the friends you feel closest to). In the past year (12 months), how many of your best friends have: participated in clubs, organizations or activities at school?

Response	6	8	10	12	Total
0	20.1	8.1	7.0	8.1	11.4
1	15.8	10.2	9.7	9.9	11.7
2	16.0	14.8	17.8	17.8	16.5
3	14.9	17.6	17.1	16.0	16.4
4	33.1	49.3	48.3	48.1	44.1
N of Valid	670	615	544	443	2272
N of Miss	27	14	5	4	50

Table 53: Think of your four best friends (the friends you feel closest to). In the past year (12 months), how many of your best friends have: smoked cigarettes?

Response	6	8	10	12	Total	
0	93.9	81.1	55.4	41.4	71.0	
1	3.3	7.6	19.7	24.8	12.6	
2	1.3	5.2	10.5	14.0	7.0	
3	0.4	2.7	6.1	9.7	4.2	
4	1.0	3.4	8.3	10.1	5.2	
N of Valid	673	619	542	444	2278	
N of Miss	24	10	7	3	44	

Table 54: Think of your four best friends (the friends you feel closest to). In the past year (12 months), how many of your best friends have: tried beer, wine or hard liquor (for example, vodka, whiskey, or gin) when their parents didn't know about it?

Response	6	8	10	12	Total
0	91.3	64.2	35.4	29.1	58.5
1	5.3	14.5	16.9	15.1	12.5
2	1.3	7.7	15.5	16.7	9.4
3	0.4	5.4	11.2	9.5	6.1
4	1.6	8.3	21.0	29.7	13.5
N of Valid	678	614	543	444	2279
N of Miss	19	15	6	3	43

Table 55: Think of your four best friends (the friends you feel closest to). In the past year (12 months), how many of your best friends have: made a commitment to stay drug-free?

Response	6	8	10	12	Total	
0	10.4	19.9	29.8	33.9	22.2	
1	4.0	8.2	15.9	18.4	10.8	
2	6.1	6.4	9.3	12.0	8.1	
3	8.6	10.9	11.3	8.6	9.9	
4	70.9	54.6	33.7	27.0	49.1	
N of Valid	673	612	540	440	2265	
N of Miss	24	17	9	7	57	

Table 56: Think of your four best friends (the friends you feel closest to). In the past year (12 months), how many of your best friends have: used marijuana?

Response	6	8	10	12	Total
0	96.1	82.6	54.8	47.5	73.1
1	2.1	7.9	16.2	18.7	10.3
2	0.6	2.7	12.4	9.7	5.8
3	0.4	2.6	5.9	9.7	4.1
4	0.7	4.2	10.7	14.4	6.7
N of Valid	673	619	542	444	2278
N of Miss	24	10	7	3	44

Table 57: Think of your four best friends (the friends you feel closest to). In the past year (12 months), how many of your best friends have: used prescription drugs or non-prescription drugs for the purposes of getting high?

Response	6	8	10	12	Total
0	96.3	87.7	75.7	68.4	83.6
1	2.8	6.5	12.3	12.6	
2	0.1	3.1	6.3	9.7	
3	0.1	1.1	2.6	4.5	
4	0.6	1.6	3.1	4.7	
N of Valid	677	618	543	443	
N of Miss	20	11	6	4	

Table 58: Think of your four best friends (the friends you feel closest to). In the past year (12 months), how many of your best friends have: used synthetic marijuana (K2, spice) or bath salts?

Response	6	8	10	12	Total
0	97.7	91.1	79.6	70.9	86.3
1	1.7	4.5	9.4	10.2	6.0
2	0.3	1.1	5.0	8.1	3
3	0.0	1.1	2.2	4.1	
4	0.3	2.1	3.9	6.8	
N of Valid	661	618	543	443	
N of Miss	36	11	6	4	

Table 59: Think of your four best friends (the friends you feel closest to). In the past year (12 months), how many of your best friends have: used LSD, cocaine, amphetamines, or other illegal drugs?

Response	6	8	10	12	Total
0	97.3	93.6	88.9	81.7	91.3
1	2.1	4.2	5.7	9.9	5.1
2	0.3	0.7	2.6	3.4	1.5
3	0.1	0.5	1.1	2.0	0.8
4	0.1	1.0	1.7	2.9	1
N of Valid	671	612	542	443	2
N of Miss	26	17	7	4	

Table 60: Think of your four best friends (the friends you feel closest to). In the past year (12 months), how many of your best friends have: tried to do well in school?

Response	6	8	10	12	Total	
0	1.2	2.8	2.4	3.4	2.3	
1	2.7	4.6	4.1	6.5	4.3	
2	4.4	9.4	14.4	12.0	9.6	
3	17.9	19.5	22.0	24.8	20.7	
4	73.8	63.7	57.1	53.3	63.1	
N of Valid	676	614	541	443	2274	
N of Miss	21	15	8	4	48	

Table 61: Think of your four best friends (the friends you feel closest to). In the past year (12 months), how many of your best friends have: been suspended from school?

Response	6	8	10	12	Total
0	71.9	62.2	66.5	76.3	68.8
1	16.4	17.2	18.5	15.3	16.9
2	6.4	10.7	6.5	4.7	7.3
3	2.2	3.6	5.4	1.4	3.
4	3.1	6.3	3.1	2.3	
N of Valid	675	616	541	443	
N of Miss	22	13	8	4	

Table 62: Think of your four best friends (the friends you feel closest to). In the past year (12 months), how many of your best friends have: liked school?

Response	6	8	10	12	Total	
0	15.5	22.5	30.3	31.2	24.0	
1	12.7	12.8	16.4	15.1	14.1	
2	19.1	23.8	23.0	21.3	21.7	
3	21.2	19.0	14.5	16.0	18.0	
4	31.6	21.9	15.8	16.4	22.2	
N of Valid	671	617	544	445	2277	
N of Miss	26	12	5	2	45	

Table 63: Think of your four best friends (the friends you feel closest to). In the past year (12 months), how many of your best friends have: carried a handgun?

Response	6	8	10	12	Total
0	96.0	94.6	96.0	92.1	94.9
1	2.8	2.4	2.0	4.3	2.5
2	0.4	1.3	0.7	1.4	(
3	0.0	8.0	0.0	0.7	
4	0.7	8.0	1.3	1.6	
N of Valid	670	615	545	443	
N of Miss	27	14	4	4	

Table 64: Think of your four best friends (the friends you feel closest to). In the past year (12 months), how many of your best friends have: sold illegal drugs?

Response	6	8	10	12	Total
0	97.6	94.1	87.7	79.3	90.7
1	1.6	3.6	7.9	12.2	5.7
2	0.4	1.1	2.6	5.2	2
3	0.0	0.5	0.7	1.1	
4	0.3	0.7	1.1	2.3	
N of Valid	670	615	544	444	
N of Miss	27	14	5	3	

Table 65: Think of your four best friends (the friends you feel closest to). In the past year (12 months), how many of your best friends have: regularly attended religious services?

Response	6	8	10	12	Total	
0	20.8	12.4	11.6	22.9	16.7	
1	9.9	10.4	13.8	17.0	12.4	
2	15.7	16.2	21.0	18.6	17.7	
3	16.6	20.8	22.1	16.3	19.0	
4	37.0	40.3	31.4	25.3	34.2	
N of Valid	638	606	542	442	2228	
N of Miss	59	23	7	5	94	

Table 66: Think of your four best friends (the friends you feel closest to). In the past year (12 months), how many of your best friends have: stolen or tried to steal a motor vehicle such as a car or motorcycle?

Response	6	8	10	12	Total
0	97.6	92.5	92.6	93.9	94.3
1	1.8	5.7	4.0	3.6	3
2	0.0	0.6	1.8	1.4	
3	0.0	0.6	0.4	0.5	
4	0.6	0.5	1.1	0.7	
N of Valid	673	616	544	444	
N of Miss	24	13	5	3	

Table 67: Think of your four best friends (the friends you feel closest to). In the past year (12 months), how many of your best friends have: been arrested?

Response	6	8	10	12	Total
0	94.3	82.2	84.7	82.5	86.5
1	3.4	9.8	8.6	11.2	
2	1.6	5.2	3.1	3.4	
3	0.0	1.1	2.0	1.1	
4	0.6	1.6	1.5	1.8	
N of Valid	672	614	544	445	
N of Miss	25	15	5	2	

Table 68: Think of your four best friends (the friends you feel closest to). In the past year (12 months), how many of your best friends have: dropped out of school?

Response	6	8	10	12	Total
0	96.6	95.3	90.8	84.2	92.4
1	2.2	3.4	6.4	11.5	5.4
2	0.7	0.5	1.3	2.5	1.1
3	0.0	0.3	0.6	0.9	0.4
4	0.4	0.5	0.9	0.9	(
N of Valid	669	617	543	444	2
N of Miss	28	12	6	3	

Table 69: Think of your four best friends (the friends you feel closest to). In the past year (12 months), how many of your best friends have: been members of a gang?

Response	6	8	10	12	Total
0	92.9	91.7	91.9	91.9	92.1
1	4.2	4.2	4.4	3.6	4
2	0.7	1.1	0.9	1.6	
3	0.4	8.0	0.6	0.4	
4	1.8	2.1	2.2	2.5	
N of Valid	673	617	544	445	
N of Miss	24	12	5	2	

Table 70: How old were you when you first: smoked marijuana?

Response	6	8	10	12	Total
Never	98.8	91.9	77.3	64.9	85.2
10 or younger	0.6	0.8	2.6	1.3	1.3
11	0.6	1.0	1.3	1.1	1.0
12	0.0	2.3	2.6	2.7	1.8
13	0.0	2.9	4.1	4.0	2.5
14	0.0	1.1	5.0	3.8	2.2
15	0.0	0.0	5.9	9.7	3.3
16	0.0	0.0	0.9	8.8	1.9
17 or older	0.0	0.0	0.4	3.6	0.8
N of Valid	671	616	543	445	2275
N of Miss	26	13	6	2	4

Table 71: How old were you when you first: smoked a cigarette, even just a puff?

Response	6	8	10	12	Total
Never	91.5	83.6	64.4	53.7	75.5
10 or younger	5.8	6.5	7.4	6.5	6.5
11	2.1	2.4	3.5	4.7	3.0
12	0.6	2.8	5.7	2.5	2.8
13	0.0	3.9	4.6	4.7	3.1
14	0.0	0.7	6.3	5.2	2.7
15	0.0	0.2	7.0	10.6	3.8
16	0.0	0.0	1.1	7.0	1.6
17 or older	0.0	0.0	0.0	5.0	1
N of Valid	673	615	542	443	22
N of Miss	24	14	7	4	

Table 72: How old were you when you first: had more than a sip or two of beer, wine or hard liquor (for example, vodka, whiskey, or gin)?

Response	6	8	10	12	Total	
Never	84.7	67.3	48.5	33.9	61.5	
10 or younger	10.3	9.6	8.7	6.1	8.9	
11	3.7	5.3	3.1	3.4	4.0	
12	1.0	5.0	4.8	2.9	3.4	
13	0.1	9.9	7.6	7.0	5.9	
14	0.0	2.6	11.9	7.6	5.0	
15	0.0	0.2	12.8	15.1	6.0	
16	0.0	0.2	2.6	14.6	3.5	
17 or older	0.1	0.0	0.0	9.4	1.9	
N of Valid	673	617	540	445	2275	
N of Miss	24	12	9	2	47	

Table 73: How old were you when you first: began drinking alcoholic beverages regularly, that is, at least once or twice a month?

Response	6	8	10	12	Total
Never	98.8	92.1	78.3	67.7	86.0
10 or younger	0.7	8.0	0.6	0.7	0.7
11	0.3	0.6	0.7	0.4	0.5
12	0.1	2.3	1.3	0.9	1.1
13	0.0	2.7	2.8	0.9	1.6
14	0.0	1.3	6.8	1.8	2.3
15	0.0	0.0	7.0	5.6	2.8
16	0.0	0.0	1.8	12.3	2.8
17 or older	0.0	0.2	0.7	9.6	2.1
N of Valid	672	620	543	446	2281
N of Miss	25	9	6	1	41

Table 74: How old were you when you first: used Daztrex?

Response	6	8	10	12	Total	
Never	100.0	100.0	100.0	100.0	100.0	
10 or younger	0.0	0.0	0.0	0.0	0.0	
11	0.0	0.0	0.0	0.0	0.0	
12	0.0	0.0	0.0	0.0	0.0	
13	0.0	0.0	0.0	0.0	0.0	
14	0.0	0.0	0.0	0.0	0.0	
15	0.0	0.0	0.0	0.0	0.0	
16	0.0	0.0	0.0	0.0	0.0	
17 or older	0.0	0.0	0.0	0.0	0.0	
N of Valid	652	611	543	442	2248	
N of Miss	45	18	6	5	74	

Table 75: How old were you when you first: got suspended from school?

Response	6	8	10	12	Total
Never	89.3	81.4	81.6	77.9	83.1
10 or younger	5.8	6.5	4.6	4.7	5.5
11	3.9	1.9	2.6	0.7	
12	1.0	5.7	2.6	2.0	
13	0.0	4.2	3.3	3.4	
14	0.0	0.3	2.9	4.3	
15	0.0	0.0	2.0	2.0	
16	0.0	0.0	0.2	2.5	
17 or older	0.0	0.0	0.2	2.5	
N of Valid	674	619	544	444	
N of Miss	23	10	5	3	

Table 76: How old were you when you first: got arrested?

Response	6	8	10	12	Total
Never	98.8	94.8	95.2	93.9	95.9
10 or younger	0.9	1.0	0.4	0.2	0.7
11	0.1	0.5	0.6	0.0	0.3
12	0.1	1.0	0.4	0.2	0
13	0.0	1.8	0.2	0.7	
14	0.0	0.8	1.1	0.7	
15	0.0	0.0	1.3	0.9	
16	0.0	0.0	0.7	2.2	
17 or older	0.0	0.2	0.2	1.1	
N of Valid	672	619	545	445	
N of Miss	25	10	4	2	

Table 77: How old were you when you first: carried a handgun?

Response	6	8	10	12	Total
Never	97.5	95.1	95.8	95.5	96.0
10 or younger	1.8	1.0	0.9	1.4	1.3
11	0.6	1.3	0.4	0.0	0.6
12	0.1	1.0	0.7	0.0	0.5
13	0.0	1.1	1.1	0.7	0.7
14	0.0	0.2	0.2	0.9	0.3
15	0.0	0.2	0.2	0.2	0.1
16	0.0	0.0	0.6	0.7	0.3
17 or older	0.0	0.2	0.2	0.7	0.
N of Valid	671	617	543	444	22
N of Miss	26	12	6	3	

Table 78: How old were you when you first: attacked someone with the idea of seriously hurting them?

Response 6	8	10	12	Total
Never 92.4	85.3	84.6	83.4	86.8
10 or younger 4.8	4.4	3.9	2.9	4.1
11 2.5	3.2	1.5	0.9	2.1
12 0.3	1.9	1.7	1.1	1.2
13 0.0	3.9	2.4	2.2	2.1
14 0.0	1.3	2.8	2.5	1.5
15 0.0	0.0	2.2	1.3	0.8
16 0.0	0.0	0.9	2.7	0.7
17 or older 0.0	0.0	0.2	2.9	0.6
N of Valid 672	619	544	446	2281
N of Miss 25	10	5	1	41

Table 79: How old were you when you first: belonged to a gang?

Response	6	8	10	12	Total
Never	97.3	95.8	96.9	97.5	96.8
10 or younger	1.2	0.6	0.6	0.9	8.0
11	1.0	1.0	0.6	0.4	0.8
12	0.4	0.6	0.0	0.0	0.3
13	0.0	1.1	0.6	0.7	0.
14	0.0	0.3	0.4	0.0	
15	0.0	0.3	0.9	0.2	
16	0.0	0.0	0.2	0.2	
17 or older	0.0	0.2	0.0	0.0	
N of Valid	671	620	544	446	
N of Miss	26	9	5	1	

Table 80: How wrong do you think it is for someone your age to: take a handgun to school?

Response	6	8	10	12	Total
Very wrong	92.7	87.4	87.0	90.6	89.5
Wrong	5.9	9.9	11.2	7.0	8.5
A little bit wrong	0.9	2.1	0.9	0.9	1.2
Not wrong at all	0.4	0.6	0.9	1.6	0.8
N of Valid	674	625	547	446	2292
N of Miss	23	4	2	1	30

Table 81: How wrong do you think it is for someone your age to: steal anything worth more than \$5?

Response	6	8	10	12	Total	
Very wrong	70.5	59.2	59.4	69.1	64.5	
Wrong	24.0	32.6	31.6	23.1	28.0	
A little bit wrong	4.7	7.0	7.3	7.0	6.4	
Not wrong at all	0.7	1.1	1.7	0.9	1.1	
N of Valid	674	625	545	446	2290	
N of Miss	23	4	4	1	32	

Table 82: How wrong do you think it is for someone your age to: pick a fight with someone?

Response	6	8	10	12	Total
Very wrong	59.7	39.1	35.3	41.6	44.7
Wrong	28.1	32.0	31.1	33.3	30.9
A little bit wrong	9.3	24.6	29.2	21.1	20.5
Not wrong at all	3.0	4.3	4.4	4.0	3.9
N of Valid	670	622	544	445	2281
N of Miss	27	7	5	2	41

Table 83: How wrong do you think it is for someone your age to: attack someone with the idea of seriously hurting them?

Response	6	8	10	12	Total
Very wrong	85.5	70.7	63.6	67.3	72.7
Wrong	11.2	20.2	22.9	21.3	18.4
A little bit wrong	2.8	7.2	11.2	9.5	7.3
Not wrong at all	0.4	1.9	2.4	1.8	1.6
N of Valid	670	625	546	441	2282
N of Miss	27	4	3	6	40

Table 84: How wrong do you think it is for someone your age to: stay away from school all day when their parents think they are at school?

Response	6	8	10	12	Total	
Very wrong	84.1	67.0	46.4	43.7	62.6	
Wrong	11.9	23.4	32.0	28.8	23.1	
A little bit wrong	3.4	7.2	18.6	24.1	12.1	
Not wrong at all	0.6	2.4	2.9	3.4	2.2	
N of Valid	672	624	547	444	2287	
N of Miss	25	5	2	3	35	

Table 85: How wrong do you think it is for someone your age to: drink beer, wine or hard liquor (for example, vodka, whiskey, or gin) regularly?

Response	6	8	10	12	Total
Very wrong	89.7	72.0	45.9	38.1	64.4
Wrong	7.4	13.6	24.5	24.9	16.6
A little bit wrong	2.2	10.9	18.8	24.2	12.8
Not wrong at all	0.6	3.5	10.8	12.8	6.2
N of Valid	672	624	547	446	2289
N of Miss	25	5	2	1	33

Table 86: How wrong do you think it is for someone your age to: smoke cigarettes?

Response	6	8	10	12	Total
Very wrong	89.6	77.1	56.7	49.1	70.4
Wrong	7.3	15.0	21.4	17.7	14.8
A little bit wrong	2.4	5.0	13.5	19.1	9.0
Not wrong at all	0.7	2.9	8.4	14.1	5.8
N of Valid	672	625	547	446	2290
N of Miss	25	4	2	1	32

Table 87: How wrong do you think it is for someone your age to: smoke marijuana?

Response	6	8	10	12	Total			
Very wrong	95.7	84.3	59.7	51.5	75.3			
Wrong	2.4	6.9	16.1	17.3	9.8			
A little bit wrong	1.0	5.0	11.5	15.3	7.4			
Not wrong at all	0.9	3.9	12.6	16.0	7.4			
N of Valid	668	623	546	445	2282			
N of Miss	29	6	3	2	40			

Table 88: How wrong do you think it is for someone your age to: use prescription drugs or non-prescription drugs for the purpose of getting high?

Response	6	8	10	12	Total
Very wrong	95.7	88.4	77.9	72.3	84.9
Wrong	3.1	9.0	13.9	16.7	9.9
A little bit wrong	0.7	1.8	4.9	7.9	3.4
Not wrong at all	0.4	8.0	3.3	3.2	1.8
N of Valid	669	623	547	444	2283
N of Miss	28	6	2	3	39

Table 89: How wrong do you think it is for someone your age to: use synthetic marijuana (K2, spice) or bath salts?

Response	6	8	10	12	Total
Very wrong	96.2	89.6	77.5	76.6	86.1
Wrong	2.4	7.5	13.4	13.1	8.5
A little bit wrong	0.5	1.8	6.0	6.8	3.4
Not wrong at all	0.9	1.1	3.1	3.6	2.0
N of Valid	662	624	546	444	2276
N of Miss	35	5	3	3	46

Table 90: How wrong do you think it is for someone your age to: use LSD, cocaine, amphetamines or another illegal drug?

Response	6	8	10	12	Total
Very wrong	97.2	93.6	87.5	86.3	91.8
Wrong	2.1	4.8	8.1	8.1	5.4
A little bit wrong	0.4	1.1	2.9	3.4	1.8
Not wrong at all	0.3	0.5	1.5	2.2	1.0
N of Valid	670	623	546	445	2284
N of Miss	27	6	3	2	38

Table 91: At school during the past 12 months, did you receive help from the resource teacher, speech therapist or other special education teacher?

Response	6	8	10	12	Total	
No	81.4	89.0	92.7	92.0	88.3	
Yes	18.6	11.0	7.3	8.0	11.7	
N of Valid	617	573	518	423	2131	
N of Miss	80	56	31	24	191	

Table 92: How many times in the past year (12 months) have you: been suspended from school?

Response	6	8	10	12	Total
Never	94.0	88.3	90.7	92.4	91.3
1 to 2 times	5.0	10.0	8.2	7.6	7.6
3 to 5 times	0.9	1.4	0.7	0.0	0.
6 to 9 times	0.2	0.2	0.2	0.0	0
10 to 19 times	0.0	0.2	0.2	0.0	0
20 to 29 times	0.0	0.0	0.0	0.0	(
30 to 39 times	0.0	0.0	0.0	0.0	
40+ times	0.0	0.0	0.0	0.0	
N of Valid	665	622	547	445	
N of Miss	32	7	2	2	

Table 93: How many times in the past year (12 months) have you: carried a handgun?

Response	6	8	10	12	Total
Never	97.9	94.5	96.0	96.2	96.2
1 to 2 times	1.4	2.7	1.5	1.1	1.7
3 to 5 times	0.2	1.1	0.7	1.3	0.8
6 to 9 times	0.2	0.3	0.2	0.2	0.2
10 to 19 times	0.2	0.5	0.7	0.0	0.4
20 to 29 times	0.0	0.0	0.2	0.0	0.0
30 to 39 times	0.0	0.2	0.0	0.0	0.0
40+ times	0.3	0.6	0.7	1.1	(
N of Valid	664	622	546	445	22
N of Miss	33	7	3	2	

Table 94: How many times in the past year (12 months) have you: sold illegal drugs?

Response	6	8	10	12	Total
Never	99.8	98.9	96.2	93.5	97.4
1 to 2 times	0.2	0.6	2.4	2.5	1.3
3 to 5 times	0.0	0.2	0.5	1.1	0
6 to 9 times	0.0	0.0	0.4	0.9	
10 to 19 times	0.0	0.2	0.2	0.5	
20 to 29 times	0.0	0.2	0.0	0.7	
30 to 39 times	0.0	0.0	0.0	0.0	
40+ times	0.0	0.0	0.4	0.9	
N of Valid	661	619	546	444	
N of Miss	36	10	3	3	

Table 95: How many times in the past year (12 months) have you: stolen or tried to steal a motor vehicle such as a car or motorcycle?

Response	6	8	10	12	Total
Never	99.2	98.7	98.9	98.7	98.9
1 to 2 times	0.3	1.3	0.6	0.4	0.7
3 to 5 times	0.2	0.0	0.4	0.4	0.2
6 to 9 times	0.0	0.0	0.0	0.2	0.0
10 to 19 times	0.2	0.0	0.0	0.0	0.0
20 to 29 times	0.0	0.0	0.0	0.2	0.0
30 to 39 times	0.0	0.0	0.0	0.0	0.0
40+ times	0.2	0.0	0.2	0.0	0.1
N of Valid	663	624	545	445	2277
N of Miss	34	5	4	2	45

Table 96: How many times in the past year (12 months) have you: participated in clubs, organizations or activities at school?

Response	6	8	10	12	Total	
Never	31.9	24.6	21.3	24.3	25.9	
1 to 2 times	24.7	19.0	16.7	12.4	18.8	
3 to 5 times	16.0	14.3	13.9	14.2	14.7	
6 to 9 times	7.2	8.6	8.3	7.9	8.0	
10 to 19 times	5.8	6.2	11.0	10.8	8.1	
20 to 29 times	4.3	3.7	5.5	5.0	4.6	
30 to 39 times	1.2	1.8	2.2	2.7	1.9	
40+ times	8.9	21.9	21.1	22.7	18.1	
N of Valid	655	617	545	444	2261	
N of Miss	42	12	4	3	61	

Table 97: How many times in the past year (12 months) have you: been arrested?

Response	6	8	10	12	Total	
Never	98.9	95.7	96.3	96.6	97.0	
1 to 2 times	0.8	3.2	2.6	2.7	2.2	
3 to 5 times	0.2	0.3	0.5	0.2	0.3	
6 to 9 times	0.2	0.3	0.2	0.0	0.2	
10 to 19 times	0.0	0.3	0.2	0.0	0.1	
20 to 29 times	0.0	0.2	0.0	0.4	0.1	
30 to 39 times	0.0	0.0	0.0	0.0	0.0	
40+ times	0.0	0.0	0.2	0.0	0.0	
N of Valid	664	623	546	445	2278	
N of Miss	33	6	3	2	44	

Table 98: How many times in the past year (12 months) have you: attacked someone with the idea of seriously hurting them?

Response	6	8	10	12	Total
Never	94.4	90.7	90.3	89.9	91.5
1 to 2 times	4.2	6.6	7.7	7.2	6.
3 to 5 times	0.8	1.4	0.7	1.1	
6 to 9 times	0.2	0.3	0.9	0.7	
10 to 19 times	0.3	0.3	0.4	0.2	
20 to 29 times	0.2	0.2	0.0	0.2	
30 to 39 times	0.0	0.0	0.0	0.2	
40+ times	0.0	0.5	0.0	0.5	
N of Valid	664	623	546	444	
N of Miss	33	6	3	3	

Table 99: How many times in the past year (12 months) have you: been drunk or high at school?

Response	6	8	10	12	Total	
Never	99.2	95.8	89.2	83.8	92.9	
1 to 2 times	0.5	2.7	5.3	5.4	3.2	
3 to 5 times	0.2	0.8	2.4	2.9	1.4	
6 to 9 times	0.0	0.2	0.9	1.8	0.6	
10 to 19 times	0.0	0.2	0.9	1.1	0.5	
20 to 29 times	0.0	0.2	0.5	0.7	0.3	
30 to 39 times	0.0	0.0	0.0	0.4	0.1	
40+ times	0.2	0.2	0.7	3.8	1.0	
N of Valid	662	623	546	445	2276	
N of Miss	35	6	3	2	46	

Table 100: How many times in the past year (12 months) have you: taken a handgun to school?

Response	6	8	10	12	Total
Never	99.5	99.8	99.6	98.7	99.5
1 to 2 times	0.2	0.2	0.0	0.4	0.2
3 to 5 times	0.0	0.0	0.4	0.0	0.1
6 to 9 times	0.2	0.0	0.0	0.2	0.1
10 to 19 times	0.0	0.0	0.0	0.2	0.0
20 to 29 times	0.0	0.0	0.0	0.0	0.0
30 to 39 times	0.2	0.0	0.0	0.2	0.1
40+ times	0.0	0.0	0.0	0.2	0.0
N of Valid	664	623	546	445	2278
N of Miss	33	6	3	2	44

Table 101: Are you currently on probation, or assigned a probation officer with Juvenile Court?

Response	6	8	10	12	Total	
No	99.0	97.9	97.5	98.6	98.2	
Yes	1.0	2.1	2.5	1.4	1.8	
N of Valid	579	581	519	426	2105	
N of Miss	118	48	30	21	217	

Table 102: Have you ever belonged to a gang?

Response	6	8	10	12	Total
No	95.6	93.6	94.3	95.9	94.8
No, but would like to	0.6	1.0	2.2	0.9	1.1
Yes, in the past	2.1	2.6	2.2	2.3	2.3
Yes, belong now	1.5	2.6	1.1	0.9	1.6
Yes, but would like to get out	0.2	0.3	0.2	0.0	0.2
N of Valid	663	623	546	444	2276
N of Miss	34	6	3	3	46

Table 103: If you have ever belonged to a gang, did that gang have a name?

Response	6	8	10	12	Total
No	5.5	9.6	4.1	10.3	7.2
Yes	2.4	4.7	3.3	2.7	3.3
I have never belonged to a gang	92.1	85.7	92.6	87.0	89.5
N of Valid	660	617	541	439	2257
N of Miss	37	12	8	8	65

Table 104: You are at a party at someone's house, and one of your friends offers you a drink containing alcohol. What would you say or do?

Response	6	8	10	12	Total	
Drink it	4.3	18.1	37.2	40.5	23.0	
Tell your friend, 'No thanks, I don't drink'	50.0	42.3	29.4	25.3	38.1	
and suggest that you and your friend go						
and do something else						
Just say, 'No thanks' and walk away	23.7	25.0	27.5	30.1	26.2	
Make up a good excuse, tell your friend	22.0	14.5	5.9	4.1	12.6	
you had something else to do, and leave						
N of Valid	654	619	541	442	2256	
N of Miss	43	10	8	5	66	

Table 105: How often do you attend religious services or activities?

Response	6	8	10	12	Total	
Never	13.7	8.1	8.8	17.2	11.7	
Rarely	18.9	17.9	21.3	26.6	20.7	
1-2 Times a Month	11.4	15.1	14.3	14.9	13.8	
About Once a Week or More	56.0	58.9	55.5	41.3	53.8	
N of Valid	634	616	544	443	2237	
N of Miss	63	13	5	4	85	

Table 106: I think sometimes it's okay to cheat at school.

Response	6	8	10	12	Total
NO!	72.8	38.9	21.1	18.5	40.4
no	22.6	41.3	41.0	39.0	35.4
yes	4.0	16.1	32.0	37.6	20.6
YES!	0.6	3.7	5.9	5.0	3.6
N of Valid	655	620	544	444	2263
N of Miss	42	9	5	3	59

Table 107: It is important to think before you act.

Response	6	8	10	12	Total	
NO!	1.1	1.6	1.5	1.1	1.3	
no	1.2	3.9	3.5	1.8	2.6	
yes	19.9	37.6	38.1	38.4	32.8	
YES!	77.8	56.9	57.0	58.7	63.3	
N of Valid	652	619	546	445	2262	
N of Miss	45	10	3	2	60	

Table 108: Sometimes I think that life is not worth it.

Response	6	8	10	12	Total	
NO!	61.8	52.2	42.3	46.6	51.4	
no	20.0	21.9	25.1	30.5	23.8	
yes	13.0	19.1	24.6	15.7	18.0	
YES!	5.2	6.9	7.9	7.3	6.7	
N of Valid	631	613	541	440	2225	
N of Miss	66	16	8	7	97	

Table 109: At times I think I am no good at all.

Response	6	8	10	12	Total		
NO!	39.9	34.3	27.3	30.5	33.5		
no	21.9	25.2	24.2	30.1	25.0		
yes	28.4	28.5	35.6	31.0	30.7		
YES!	9.8	12.0	12.9	8.4	10.9		
N of Valid	644	615	542	442	2243		
N of Miss	53	14	7	5	79		

Table 110: All in all, I am inclined to think that I am a failure.

Response	6	8	10	12	Total	
NO!	59.2	51.0	39.3	47.7	49.9	
no	24.9	29.7	37.6	36.7	31.6	
yes	11.3	13.0	17.5	10.9	13.2	
YES!	4.5	6.3	5.5	4.8	5.3	
N of Valid	638	616	542	442	2238	
N of Miss	59	13	7	5	84	

Table 111: In the past year, have you felt depressed or sad MOST days, even if you felt okay sometimes?

Response	6	8	10	12	Total	
NO!	37.6	39.4	27.8	36.2	35.5	
no	22.3	22.6	28.2	29.2	25.2	
yes	27.1	25.2	28.2	23.8	26.2	
YES!	13.0	12.7	15.8	10.8	13.2	
N of Valid	646	614	543	445	2248	
N of Miss	51	15	6	2	74	

Table 112: It is all right to beat up people if they start the fight.

Response	6	8	10	12	Total	
NO!	55.4	32.1	24.0	25.8	35.6	
no	20.4	23.8	21.4	21.1	21.7	
yes	13.7	24.4	29.3	30.3	23.7	
YES!	10.6	19.7	25.3	22.7	19.0	
N of Valid	643	614	542	445	2244	
N of Miss	54	15	7	2	78	

Table 113: I think it is okay to take something without asking if you can get away with it.

Response 6	8	10	12	Total
NO! 83.5	65.3	53.6	58.7	66.4
no 15.5	30.0	39.6	36.3	29.4
yes 0.8	3.7	5.0	4.5	3.3
YES! 0.2	1.0	1.8	0.5	0.8
N of Valid 644	614	545	443	2246
N of Miss 53	15	4	4	76

Table 114: Where do you get the most information about living a drug and alcohol free life? Parents/guardians

Response	6	8	10	12	Total	
All the time	48.5	42.9	37.4	34.0	41.4	
Most	26.2	28.5	27.8	25.1	27.0	
Some	18.5	18.2	23.5	24.4	20.8	
Very little	6.9	10.4	11.3	16.4	10.8	
N of Valid	623	615	540	438	2216	
N of Miss	74	14	9	9	106	

Table 115: Where do you get the most information about living a drug and alcohol free life? Friends

Response	6	8	10	12	Total	
All the time	22.6	15.7	7.9	9.4	14.5	
Most	16.5	17.9	17.4	15.4	16.9	
Some	27.8	29.3	36.0	28.9	30.4	
Very little	33.1	37.1	38.8	46.3	38.2	
N of Valid	605	604	534	436	2179	
N of Miss	92	25	15	11	143	

Table 116: Where do you get the most information about living a drug and alcohol free life? Family members

Response	6	8	10	12	Total	
All the time	42.8	33.1	25.7	22.8	31.9	
Most	25.7	27.3	26.7	26.2	26.5	
Some	19.9	24.8	26.9	27.8	24.6	
Very little	11.5	14.9	20.7	23.2	17.0	
N of Valid	607	605	536	435	2183	
N of Miss	90	24	13	12	139	

Table 117: Where do you get the most information about living a drug and alcohol free life? School

Response	6	8	10	12	Total	
All the time	62.7	51.1	35.9	28.8	46.2	
Most	24.1	27.7	33.3	32.0	28.9	
Some	7.9	13.6	20.9	24.5	16.0	
Very little	5.2	7.7	10.0	14.6	8.9	
N of Valid	617	611	541	437	2206	
N of Miss	80	18	8	10	116	

Table 118: Where do you get the most information about living a drug and alcohol free life? Internet

Response	6	8	10	12	Total
All the time	11.6	11.6	5.6	6.5	9.1
Most	9.2	11.3	8.5	8.8	9.5
Some	24.9	22.1	24.6	26.3	24.3
Very little	54.3	54.9	61.3	58.5	57.0
N of Valid	595	601	532	434	2162
N of Miss	102	28	17	13	160

Table 119: Where do you get the most information about living a drug and alcohol free life? TV

Response	6	8	10	12	Total	
All the time	17.4	15.7	6.4	7.4	12.2	
Most	11.5	13.2	9.6	10.8	11.3	
Some	29.9	29.2	32.3	32.9	30.9	
Very little	41.2	42.0	51.8	48.8	45.6	
N of Valid	602	600	533	434	2169	
N of Miss	95	29	16	13	153	

Table 120: Where do you get the most information about living a drug and alcohol free life? Social media

Response	6	8	10	12	Total	
All the time	14.3	13.1	5.1	7.4	10.3	
Most	11.7	11.6	8.1	6.9	9.8	
Some	20.9	24.5	28.3	31.2	25.8	
Very little	53.0	50.9	58.5	54.4	54.1	
N of Valid	579	597	533	432	2141	
N of Miss	118	32	16	15	181	

Table 121: How much do you think people risk harming themselves (physically or in other ways) if they: smoked one or more packs of cigarettes per day?

Response	6	8	10	12	Total
No risk	8.3	6.5	1.8	3.2	5.2
Slight risk	7.0	7.4	8.7	6.2	7.4
Moderate risk	16.1	18.6	22.2	22.7	19.6
Great risk	68.7	67.5	67.3	67.9	67.9
N of Valid	629	618	541	436	2224
N of Miss	68	11	8	11	98

Table 122: How much do you think people risk harming themselves (physically or in other ways) if they: try marijuana once or twice?

Response	6	8	10	12	Total		
No risk	9.6	15.0	27.5	38.3	21.1		
Slight risk	16.8	20.8	30.4	27.3	23.3		
Moderate risk	28.7	26.0	21.2	14.6	23.3		
Great risk	44.9	38.2	21.0	19.8	32.3		
N of Valid	624	615	539	439	2217		
N of Miss	73	14	10	8	105		

Table 123: How much do you think people risk harming themselves (physically or in other ways) if they: smoke marijuana once or twice a week?

Response	6	8	10	12	Total	
No risk	8.3	9.7	14.9	24.1	13.4	
Slight risk	6.5	13.0	21.2	19.1	14.4	
Moderate risk	19.6	20.7	25.1	22.1	21.7	
Great risk	65.6	56.6	38.8	34.7	50.5	
N of Valid	617	617	538	435	2207	
N of Miss	80	12	11	12	115	

Table 124: How much do you think people risk harming themselves (physically or in other ways) if they: take one or two drinks of an alcoholic beverage (beer, wine, liquor) nearly every day?

Response	6	8	10	12	Total		
No risk	9.6	9.7	8.5	9.5	9.4		
Slight risk	13.8	16.7	24.4	24.1	19.2		
Moderate risk	24.2	27.7	28.0	30.9	27.4		
Great risk	52.4	46.0	39.1	35.5	44.0		
N of Valid	624	618	540	440	2222		
N of Miss	73	11	9	7	100		

Table 125: How much do you think people risk harming themselves (physically or in other ways) if they: have five or more drinks of an alcoholic beverage once or twice each weekend?

Response	6	8	10	12	Total	
No risk	9.7	7.5	6.7	8.4	8.1	
Slight risk	7.4	9.6	14.4	17.3	11.7	
Moderate risk	20.8	26.4	26.4	28.6	25.3	
Great risk	62.0	56.6	52.5	45.7	54.9	
N of Valid	619	617	541	440	2217	
N of Miss	78	12	8	7	105	

Table 126: How much do you think people risk harming themselves (physically or in other ways) if they: use prescription drugs that are not prescribed to them?

Response	6	8	10	12	Total		
No risk	7.3	6.2	2.8	4.1	5.2		
Slight risk	3.9	4.4	9.5	8.5	6.3		
Moderate risk	14.7	17.0	19.3	19.2	17.4		
Great risk	74.2	72.4	68.4	68.2	71.1		
N of Valid	619	616	538	437	2210		
N of Miss	78	13	11	10	112		

Table 127: How much do you think people risk harming themselves (physically or in other ways) if they: use non-prescription drugs to get high?

Response	6	8	10	12	Total		
No risk	7.7	6.5	4.5	4.1	5.9		
Slight risk	2.1	3.8	6.3	7.3	4.6		
Moderate risk	13.7	16.3	17.8	17.8	16.2		
Great risk	76.5	73.4	71.4	70.8	73.3		
N of Valid	620	613	539	438	2210		
N of Miss	77	16	10	9	112		

Table 128: Have you ever used smokeless tobacco (chew, snuff, plug, dipping tobacco, or chewing tobacco)?

Response	6	8	10	12	Total
Never	95.2	87.6	78.7	76.0	85.3
Once or Twice	3.9	6.3	9.8	10.5	7.3
Once in a while but not regularly	0.5	2.6	3.9	5.5	2.9
Regularly in the past	0.0	1.5	2.2	2.1	1.4
Regularly now	0.5	2.1	5.4	5.9	3
N of Valid	623	619	539	438	22
N of Miss	74	10	10	9	1

Table 129: How often have you taken smokeless tobacco during the past 30 days?

Response	6	8	10	12	Total			
Not at all	98.7	95.6	87.9	88.4	93.2			
Once or twice	8.0	1.8	4.8	3.7	2.6			
Once or twice per week	0.0	0.0	0.9	1.1	0.5			
Three to five times per week	0.2	0.6	0.6	0.9	0.5			
About once a day	0.0	0.5	1.5	0.7	0.6			
More than once a day	0.3	1.5	4.3	5.3	2.6			
N of Valid	617	619	539	438	2213			
N of Miss	80	10	10	9	109			

Table 130: Have you ever smoked cigarettes?

Response	6	8	10	12	Total
Never	93.2	84.3	67.1	55.8	76.9
Once or Twice	5.8	9.4	15.7	17.2	11.5
Once in a while but not regularly	0.5	3.9	8.9	14.9	6.3
Regularly in the past	0.3	1.6	4.3	3.4	2.3
Regularly now	0.2	0.8	4.1	8.7	3.0
N of Valid	616	618	541	437	2212
N of Miss	81	11	8	10	110

Table 131: How frequently have you smoked cigarettes during the past 30 days?

Response	6	8	10	12	Total
Not at all	99.2	95.1	85.6	80.3	91.0
Less than one cigarette per day	0.5	3.2	8.9	9.4	5.1
One to five cigarettes per day	0.0	1.1	4.1	6.0	2.5
About one-half pack per day	0.0	0.3	1.1	3.0	1.0
About one pack per day	0.3	0.0	0.2	0.7	0.3
About one and one-half packs per day	0.0	0.2	0.2	0.7	0.2
Two packs or more per day	0.0	0.0	0.0	0.0	0.0
N of Valid	613	618	541	436	2208
N of Miss	84	11	8	11	114

Table 132: Which statement best describes rules about smoking inside your home?

Response	6	8	10	12	Total	
Smoking is not allowed anywhere inside	68.6	73.0	73.8	76.1	72.6	
your home						
Smoking is allowed in some places and at	7.3	5.5	4.3	5.7	5.7	
some times						
Smoking is allowed anywhere inside the	4.3	2.8	3.1	3.9	3.5	
home						
There are no rules about smoking inside	4.1	4.1	5.9	7.1	5.1	
the home						
I don't know	15.7	14.6	12.9	7.1	13.0	
N of Valid	606	615	541	435	2197	
N of Miss	91	14	8	12	125	

Table 133: Which statement best describes rules about smoking in your family cars?

Response	6	8	10	12	Total
Smoking is never allowed in any car	63.9	64.5	65.2	66.1	64.8
Smoking is allowed sometimes or in some	10.1	11.2	12.4	12.8	11.5
cars					
Smoking is allowed in any car anytime	5.3	5.0	4.1	3.9	4.6
There are no rules about smoking in the	5.6	5.8	8.0	8.5	6.8
car					
We do not have a family car	0.7	0.8	0.2	2.3	0.9
I don't know	14.5	12.6	10.2	6.4	11.3
N of Valid	606	617	540	436	2199
N of Miss	91	12	9	11	123

Table 134: During this school year, were you taught in any of your classes about the dangers of tobacco use?

Response	6	8	10	12	Total	
Strongly agree	51.1	30.2	16.3	12.0	28.9	
Agree	23.1	31.4	33.1	28.9	29.0	
Disagree	4.4	7.8	16.4	16.4	10.7	
Strongly disagree	3.1	7.0	11.0	20.4	9.6	
I don't know	18.3	23.6	23.3	22.2	21.8	
N of Valid	589	602	529	432	2152	
N of Miss	108	27	20	15	170	

Table 135: During the past 12 months, have you participated in any community activities to discourage people your age from using cigarettes, chewing tobacco, snuff, dip or cigars?

Response	6	8	10	12	Total	
Strongly agree	24.8	15.4	8.3	10.0	15.1	
Agree	17.3	17.9	12.3	13.8	15.5	
Disagree	12.9	16.7	22.6	21.9	18.2	
Strongly disagree	14.7	20.7	28.5	31.9	23.3	
I don't know	30.2	29.3	28.3	22.4	27.9	
N of Valid	572	604	527	429	2132	
N of Miss	125	25	22	18	190	

Table 136: Think back over the last two weeks. How many times have you had five or more alcoholic drinks in a row?

Response	6	8	10	12	Total
None	98.3	93.6	84.0	79.2	89.7
Once	0.5	2.6	7.1	8.1	4.2
Twice	0.7	2.1	4.1	5.8	2.9
3-5 times	0.3	0.8	2.6	3.5	1.
6-9 times	0.0	0.3	0.4	1.6	0
10 or more times	0.2	0.5	1.9	1.8	
N of Valid	594	614	537	433	
N of Miss	103	15	12	14	

Table 137: During the past 30 days, how many times did you ride in a car or other vehicle driven by someone who had been drinking alcohol or using drugs to get high?

Response	6	8	10	12	Total
0 times	92.2	91.0	85.6	81.2	88.1
1 time	4.2	4.1	5.0	8.6	5
2 or 3 times	1.3	3.1	6.3	6.0	
4 or 5 times	1.0	0.8	1.9	1.6	
6 or more times	1.2	1.0	1.1	2.6	
N of Valid	593	611	536	430	
N of Miss	104	18	13	17	

Table 138: During the past 30 days, how many times did you drive a car or other vehicle when you had been drinking alcohol or using drugs to get high?

Response	6	8	10	12	Total	
I did not drive a car in the past 30 days	54.7	56.7	35.4	16.5	42.7	
0 times	44.6	41.3	61.9	71.4	53.5	
1 time	0.4	0.5	1.3	5.6	1.7	
2 or 3 times	0.2	1.0	0.6	2.6	1.0	
4 or 5 times	0.0	0.3	0.2	1.9	0.5	
6 or more times	0.2	0.2	0.6	2.1	0.7	
N of Valid	565	591	528	430	2114	
N of Miss	132	38	21	17	208	

Table 139: If you drank alcohol (not just a sip or taste) in the past year, how did you usually get it?

Response	6	8	10	12	Total	
I did not drink alcohol in the past year	94.6	83.6	62.1	46.1	73.8	
I bought it myself with a fake ID	0.0	0.2	0.4	0.2	0.2	
I bought it myself without a fake ID	0.0	0.0	0.2	0.7	0.2	
I got it from someone I know age 21 or	0.3	2.8	11.8	24.0	8.6	
older						
I got it from someone I know under age	0.0	2.5	6.9	7.5	3.9	
21						
I got it from my brother or sister	0.5	0.5	1.5	1.2	0.9	
I got it from home with my parents' per-	1.0	2.0	4.4	6.8	3.3	
mission						
I got it from home without my parents'	0.3	3.0	4.0	2.4	2.4	
permission						
I got it from another relative	0.5	1.0	1.9	1.4	1.2	
A stranger bought it for me	0.0	0.2	1.0	0.9	0.5	
I took it from a store or shop	0.0	0.0	0.2	0.0	0.0	
Other	2.6	4.3	5.7	8.7	5.1	
N of Valid	578	602	525	425	2130	
N of Miss	119	27	24	22	192	

Table 140: If you drank alcohol (not just a sip or taste) in the past year, where did you usually drink it?

Response	6	8	10	12	Total	
I did not drink alcohol in the past year	95.5	85.3	63.5	47.4	75.1	
at my home	2.3	5.5	11.2	12.4	7.4	
at someone else's home	1.2	5.9	18.5	31.2	12.7	
at an open area like a park, beach, field,	0.5	2.0	4.8	6.0	3.1	
back road, woods, or a street corner						
at a sporting event or concert	0.0	0.5	0.6	0.2	0.3	
at a restaurant, bar, or a nightclub	0.2	0.5	0.4	0.5	0.4	
at an empty building or a construction	0.0	0.0	0.2	0.5	0.1	
site						
at a hotel/motel	0.0	0.2	0.2	0.2	0.1	
in a car	0.3	0.2	0.4	1.0	0.4	
at school	0.0	0.0	0.4	0.7	0.2	
N of Valid	573	597	520	420	2110	
N of Miss	124	32	29	27	212	

Table 141: How do you feel about someone your age having one or two drinks of an alcoholic beverage nearly every day?

Response	6	8	10	12	Total	
Neither approve nor disapprove	14.2	22.6	30.5	26.5	23.0	
Somewhat disapprove	5.2	13.2	17.4	21.1	13.6	
Strongly disapprove	65.6	53.1	42.8	44.3	52.2	
Don't know or can't say	15.0	11.1	9.3	8.2	11.1	
N of Valid	579	606	528	427	2140	
N of Miss	118	23	21	20	182	

Table 142: On how many occasions have you had alcoholic beverages (beer, wine or hard liquor) to drink in your lifetime - more than just a few sips?

Response	6	8	10	12	Total
0	92.4	76.0	52.4	38.7	67.1
01/02/13	4.9	11.7	14.2	13.2	10.8
03/05/13	1.2	3.8	7.9	10.0	5.3
06/09/13	0.3	2.9	6.0	9.0	4.2
10/19/13	0.5	2.6	8.6	8.1	4.6
20-39	0.5	1.0	5.1	9.5	3.6
40	0.2	2.0	5.8	11.4	4.3
N of Valid	576	613	534	431	2154
N of Miss	121	16	15	16	168

Table 143: On how many occasions have you drunk one of more drinks of an alcoholic beverage during the past 30 days?

Response	6	8	10	12	Total
0	98.6	91.8	77.5	67.8	85.3
01/02/13	0.7	5.3	12.4	17.2	8.2
03/05/13	0.2	1.6	5.4	7.7	3.4
06/09/13	0.2	0.3	2.1	3.3	1.3
10/19/13	0.3	0.3	1.7	3.5	1.3
20-39	0.0	0.5	0.6	0.5	0.4
40	0.0	0.2	0.4	0.0	0.1
N of Valid	576	609	534	429	214
N of Miss	121	20	15	18	17

Table 144: On how many occasions have you used marijuana (grass, pot) or hashish (hash, hash oil) in your lifetime?

Response	6	8	10	12	Total
0	99.1	92.5	78.1	65.0	85.2
01/02/13	0.7	2.4	6.6	6.5	3.8
03/05/13	0.0	0.7	2.6	4.9	1.8
06/09/13	0.0	1.0	1.7	4.2	1.5
10/19/13	0.0	0.5	3.2	2.6	1.4
20-39	0.0	1.3	2.6	2.8	1.6
40	0.2	1.6	5.2	14.0	4.6
N of Valid	573	614	534	429	2150
N of Miss	124	15	15	18	172

Table 145: On how many occasions have you used marijuana (grass, pot) or hashish (hash, hash oil) during the past 30 days?

Response	6	8	10	12	Total
0	99.7	95.8	90.3	83.8	93.0
01/02/13	0.0	2.0	3.7	4.9	2.5
03/05/13	0.0	1.0	1.5	3.0	1.3
06/09/13	0.0	0.5	1.9	2.1	1.0
10/19/13	0.0	0.3	0.9	2.6	0.8
20-39	0.0	0.3	0.6	0.7	0.4
40	0.3	0.2	1.1	3.0	1.
N of Valid	574	614	534	431	215
N of Miss	123	15	15	16	16

Table 146: On how many occasions have you used LSD or other psychedelics in your lifetime?

Response	6	8	10	12	Total	
0	99.8	99.3	97.9	93.7	98.0	
01/02/13	0.0	0.3	0.6	3.0	0.8	
03/05/13	0.0	0.3	0.7	2.1	0.7	
06/09/13	0.2	0.0	0.6	0.9	0.4	
10/19/13	0.0	0.0	0.2	0.2	0.1	
20-39	0.0	0.0	0.0	0.0	0.0	
40	0.0	0.0	0.0	0.0	0.0	
N of Valid	565	613	536	431	2145	
N of Miss	132	16	13	16	177	

Table 147: On how many occasions have you used LSD or other psychedelics during the past 30 days?

Response	6	8	10	12	Total
0	99.8	99.7	99.3	98.8	99.4
01/02/13	0.0	0.3	0.6	0.9	0.4
03/05/13	0.0	0.0	0.2	0.2	0.1
06/09/13	0.2	0.0	0.0	0.0	0.0
10/19/13	0.0	0.0	0.0	0.0	0.0
20-39	0.0	0.0	0.0	0.0	0.0
40	0.0	0.0	0.0	0.0	0.0
N of Valid	564	614	534	430	2142
N of Miss	133	15	15	17	180

Table 148: On how many occasions have you used cocaine or crack in your lifetime?

Response	6	8	10	12	Total
0	99.6	99.5	97.9	96.5	98.6
01/02/13	0.2	0.3	0.7	1.4	0.6
03/05/13	0.0	0.2	0.7	1.2	
06/09/13	0.0	0.0	0.6	0.7	
10/19/13	0.2	0.0	0.0	0.2	
20-39	0.0	0.0	0.0	0.0	
40	0.0	0.0	0.0	0.0	
N of Valid	570	613	536	431	
N of Miss	127	16	13	16	

Table 149: On how many occasions have you used cocaine or crack during the past 30 days?

Response	6	8	10	12	Total
0	99.8	100.0	99.4	99.1	99.6
01/02/13	0.2	0.0	0.6	0.5	0.3
03/05/13	0.0	0.0	0.0	0.2	0.0
06/09/13	0.0	0.0	0.0	0.2	0.0
10/19/13	0.0	0.0	0.0	0.0	0.0
20-39	0.0	0.0	0.0	0.0	0.0
40	0.0	0.0	0.0	0.0	0.0
N of Valid	567	613	536	432	2148
N of Miss	130	16	13	15	174

Table 150: On how many occasions have you sniffed glue, breathed the contents of an aerosol spray can, or inhaled other gases or sprays, in order to get high in your lifetime?

Response	6	8	10	12	Total
0	97.2	91.7	92.5	89.8	93.0
01/02/13	2.5	4.9	3.4	4.0	3.7
03/05/13	0.2	1.0	2.1	3.5	1.5
06/09/13	0.0	0.5	0.9	1.2	0.6
10/19/13	0.0	0.8	0.4	0.5	0.4
20-39	0.0	0.3	0.2	0.7	0.
40	0.2	8.0	0.6	0.5	(
N of Valid	569	614	536	430	2
N of Miss	128	15	13	17	

Table 151: On how many occasions have you sniffed glue, breathed the contents of an aerosol spray can, or inhaled other gases or sprays, in order to get high during the past 30 days?

Response 6	8	10	12	Total
0 98.8	96.6	96.8	97.4	97.4
01/02/13 1.1	1.8	1.9	1.4	1.5
03/05/13 0.0	1.0	0.7	0.2	0.5
06/09/13 0.0	0.5	0.0	0.7	0.3
10/19/13 0.0	0.0	0.6	0.2	0.2
20-39 0.0	0.2	0.0	0.0	0.0
40 0.2	0.0	0.0	0.0	0.0
N of Valid 569	614	536	431	2150
N of Miss 128	15	13	16	172

Table 152: On how many occasions have you used Daztrex in your lifetime?

Response	6	8	10	12	Total
0	100.0	100.0	100.0	100.0	100.0
01/02/13	0.0	0.0	0.0	0.0	0.0
03/05/13	0.0	0.0	0.0	0.0	0.0
06/09/13	0.0	0.0	0.0	0.0	0.0
10/19/13	0.0	0.0	0.0	0.0	0.0
20-39	0.0	0.0	0.0	0.0	0.0
40	0.0	0.0	0.0	0.0	0.0
N of Valid	556	608	536	428	2128
N of Miss	141	21	13	19	194

Table 153: On how many occasions have you used Daztrex during the past 30 days?

Response	6	8	10	12	Total
0	100.0	100.0	100.0	100.0	100.0
01/02/13	0.0	0.0	0.0	0.0	0.0
03/05/13	0.0	0.0	0.0	0.0	0.0
06/09/13	0.0	0.0	0.0	0.0	0.0
10/19/13	0.0	0.0	0.0	0.0	0.0
20-39	0.0	0.0	0.0	0.0	0.0
40	0.0	0.0	0.0	0.0	0.0
N of Valid	554	609	536	428	2127
N of Miss	143	20	13	19	195

Table 154: On how many occasions have you used synthetic marijuana in your lifetime?

Response	6	8	10	12	Total
0	99.1	97.9	89.9	80.5	92.7
01/02/13	0.4	0.5	4.5	7.0	2.8
03/05/13	0.2	0.7	2.1	4.7	1.7
06/09/13	0.0	0.2	1.7	2.3	0.9
10/19/13	0.0	0.5	0.4	1.9	0
20-39	0.0	0.2	0.7	1.2	
40	0.4	0.2	0.7	2.6	
N of Valid	560	610	536	430	
N of Miss	137	19	13	17	

Table 155: On how many occasions have you used synthetic marijuana during the past 30 days?

Response	6	8	10	12	Total
0	99.6	98.7	95.9	96.5	97.8
01/02/13	0.0	0.3	2.8	1.6	1.1
03/05/13	0.0	0.5	0.7	0.7	0.5
06/09/13	0.0	0.3	0.4	0.9	0.4
10/19/13	0.2	0.0	0.0	0.2	0.1
20-39	0.0	0.2	0.0	0.0	0.0
40	0.2	0.0	0.2	0.0	0.1
N of Valid	563	609	535	430	2137
N of Miss	134	20	14	17	185

Table 156: On how many occasions have you used methamphetamines (meth, speed, crank, crystal meth) in your lifetime?

Response	6	8	10	12	Total
0	99.6	99.7	98.5	97.7	99.0
01/02/13	0.2	0.2	0.4	1.2	0.4
03/05/13	0.0	0.2	0.2	0.5	0.2
06/09/13	0.0	0.0	0.2	0.2	0.1
10/19/13	0.0	0.0	0.6	0.2	0.2
20-39	0.0	0.0	0.0	0.0	0.0
40	0.2	0.0	0.2	0.2	0.1
N of Valid	561	609	535	429	2134
N of Miss	136	20	14	18	188

Table 157: On how many occasions have you used methamphetamines (meth, speed, crank, crystal meth) in the past 30 days?

Response	6	8	10	12	Total
0	99.6	99.7	99.4	99.3	99.5
01/02/13	0.2	0.3	0.4	0.5	0.3
03/05/13	0.0	0.0	0.0	0.0	0.0
06/09/13	0.0	0.0	0.2	0.2	0.1
10/19/13	0.0	0.0	0.0	0.0	0.0
20-39	0.2	0.0	0.0	0.0	0.0
40	0.0	0.0	0.0	0.0	0.0
N of Valid	559	610	535	431	2135
N of Miss	138	19	14	16	187

Table 158: On how many occasions have you used other chemical products (bath salts, plant food, etc.) in your lifetime?

Response	6	8	10	12	Total
0	99.1	98.7	99.6	99.3	99.2
01/02/13	0.5	0.8	0.2	0.5	0.5
03/05/13	0.2	0.2	0.2	0.2	0.2
06/09/13	0.2	0.0	0.0	0.0	0.0
10/19/13	0.0	0.2	0.0	0.0	0.0
20-39	0.0	0.0	0.0	0.0	0.0
40	0.0	0.2	0.0	0.0	0.0
N of Valid	555	611	534	430	2130
N of Miss	142	18	15	17	192

Table 159: On how many occasions have you used other chemical products (bath salts, plant food, etc.) during the past 30 days?

Response	6	8	10	12	Total
0	99.8	99.7	99.6	99.8	99.7
01/02/13	0.2	0.2	0.2	0.2	0.2
03/05/13	0.0	0.2	0.0	0.0	0.0
06/09/13	0.0	0.0	0.2	0.0	0.0
10/19/13	0.0	0.0	0.0	0.0	0.0
20-39	0.0	0.0	0.0	0.0	0.0
40	0.0	0.0	0.0	0.0	0.0
N of Valid	555	611	535	430	2131
N of Miss	142	18	14	17	191

Table 160: On how many occasions have you used heroin or other opiates in your lifetime?

Response	6	8	10	12	Total	
0	100.0	99.7	97.9	97.7	98.9	
01/02/13	0.0	0.3	0.9	0.2	0.4	
03/05/13	0.0	0.0	0.6	0.7	0.3	
06/09/13	0.0	0.0	0.2	0.0	0.0	
10/19/13	0.0	0.0	0.0	0.7	0.1	
20-39	0.0	0.0	0.2	0.2	0.1	
40	0.0	0.0	0.2	0.5	0.1	
N of Valid	558	610	535	429	2132	
N of Miss	139	19	14	18	190	

Table 161: On how many occasions have you used heroin or other opiates during the past 30 days?

Response	6	8	10	12	Total
0	100.0	100.0	99.4	98.4	99.5
01/02/13	0.0	0.0	0.0	0.9	0.2
03/05/13	0.0	0.0	0.2	0.2	0.1
06/09/13	0.0	0.0	0.0	0.5	0.1
10/19/13	0.0	0.0	0.2	0.0	0.
20-39	0.0	0.0	0.0	0.0	0
40	0.0	0.0	0.2	0.0	(
N of Valid	556	610	535	429	:
N of Miss	141	19	14	18	

Table 162: On how many occasions have you used MDMA ('X', 'E', or ecstasy) in your lifetime?

Response	6	8	10	12	Total
0	100.0	99.5	97.0	96.0	98.3
01/02/13	0.0	0.3	1.5	1.4	0.8
03/05/13	0.0	0.2	0.4	1.4	0.4
06/09/13	0.0	0.0	0.4	0.5	0.2
10/19/13	0.0	0.0	0.2	0.5	0.1
20-39	0.0	0.0	0.2	0.0	0.0
40	0.0	0.0	0.4	0.2	0.1
N of Valid	551	610	535	430	2126
N of Miss	146	19	14	17	196

Table 163: On how many occasions have you used MDMA ('X', 'E', or ecstasy) during the past 30 days?

Response	6	8	10	12	Total
0	100.0	99.8	99.3	98.6	99.5
01/02/13	0.0	0.2	0.4	0.7	0.3
03/05/13	0.0	0.0	0.4	0.2	0.1
06/09/13	0.0	0.0	0.0	0.2	0.0
10/19/13	0.0	0.0	0.0	0.0	0.0
20-39	0.0	0.0	0.0	0.0	0.0
40	0.0	0.0	0.0	0.2	0.0
N of Valid	551	609	535	429	2124
N of Miss	146	20	14	18	198

Table 164: On how many occasions have you taken prescription drugs (such as Valium, Xanax, Ritalin, Adderall, OxyContin, Darvocet, or sleeping pills) not prescribed to you in your lifetime?

Response	6	8	10	12	Total
0	98.2	95.9	90.5	82.8	92.5
01/02/13	1.3	1.8	3.4	3.7	2.4
03/05/13	0.2	1.0	1.7	4.4	1.6
06/09/13	0.0	0.7	1.9	2.8	1.2
10/19/13	0.0	0.3	0.7	0.9	0.5
20-39	0.0	0.3	0.6	2.1	0
40	0.4	0.0	1.3	3.3	
N of Valid	556	608	535	429	2
N of Miss	141	21	14	18	

Table 165: On how many occasions have you taken prescription drugs (such as Valium, Xanax, Ritalin, Adderall, OxyContin, Darvocet, or sleeping pills) not prescribed to you during the past 30 days?

Response 6	8	10	12	Total
0 98.9	97.7	95.3	91.4	96.1
01/02/13 0.7	1.1	2.4	3.7	1.9
03/05/13 0.0	0.8	1.3	2.3	1.0
06/09/13 0.0	0.3	0.2	1.2	0.4
10/19/13 0.0	0.0	0.6	0.9	0.3
20-39 0.2	0.0	0.2	0.2	0.1
40 0.2	0.0	0.0	0.2	0.1
N of Valid 556	610	535	428	2129
N of Miss 141	19	14	19	193

Table 166: On how many occasions have you taken non-prescription medicines such as diet pills (for example, Dietac, Dexatrim or Prolamine), stay-awake pills (for example No-Doz, Vivarin, or Wake), or cough or cold medicines (robos, DXM, etc.) to get high in your lifetime?

Response	6	8	10	12	Total
0	98.9	97.0	96.1	92.3	96.3
01/02/13	0.7	1.3	0.4	3.5	1.4
03/05/13	0.2	0.7	1.3	1.6	0.9
06/09/13	0.0	0.3	0.9	1.2	0.6
10/19/13	0.0	0.7	0.6	0.7	0.
20-39	0.2	0.0	0.6	0.2	0
40	0.0	0.0	0.2	0.5	(
N of Valid	557	610	533	429	2:
N of Miss	140	19	16	18	

Table 167: On how many occasions have you taken non-prescription medicines such as diet pills (for example, Dietac, Dexatrim or Prolamine), stay-awake pills (for example No-Doz, Vivarin, or Wake), or cough or cold medicines (robos, DXM, etc.) to get high during the past 30 days?

Response	6	8	10	12	Total
0	99.5	97.7	97.4	97.9	98.1
01/02/13	0.5	1.0	2.1	1.4	1.
03/05/13	0.0	1.0	0.0	0.5	(
06/09/13	0.0	0.2	0.2	0.2	
10/19/13	0.0	0.0	0.2	0.0	
20-39	0.0	0.0	0.2	0.0	
40	0.0	0.2	0.0	0.0	
N of Valid	555	607	535	426	
N of Miss	142	22	14	21	1

Table 168: On how many occasions have you been drunk or very high from drinking alcoholic beverages during the past 30 days?

Response	6	8	10	12	Total
0	99.3	95.5	85.1	81.3	91.0
01/02/13	0.2	2.3	8.3	8.7	4.5
03/05/13	0.0	8.0	4.3	5.4	2.4
06/09/13	0.4	0.3	1.1	1.6	0.8
10/19/13	0.0	0.5	0.4	2.3	0.7
20-39	0.0	0.2	0.4	0.5	0.2
40	0.2	0.3	0.4	0.2	0.3
N of Valid	557	604	529	427	2117
N of Miss	140	25	20	20	205

Table 169: On how many occasions have you drunk flavored alcoholic beverages, sometimes called 'alcopops' (like Mike's Hard Lemonade, Smirnoff Ice, Bacardi Breezers, etc.) in your lifetime?

Response	6	8	10	12	Total
0	94.8	84.0	65.2	57.4	76.7
01/02/13	3.1	7.1	11.6	9.5	7.7
03/05/13	1.3	3.8	6.9	9.8	5.1
06/09/13	0.4	1.6	5.2	7.2	3.3
10/19/13	0.0	2.0	4.1	6.3	2.9
20-39	0.2	0.7	3.0	4.7	1.9
40	0.4	8.0	3.9	5.1	2.3
N of Valid	557	607	534	430	2128
N of Miss	140	22	15	17	194

Table 170: On how many occasions have you drunk flavored alcoholic beverages, sometimes called 'alcopops' (like Mike's Hard Lemonade, Smirnoff Ice, Bacardi Breezers, etc.) during the past 30 days?

Response	6	8	10	12	Total
0	98.4	93.1	83.1	80.7	89.5
01/02/13	0.9	4.4	10.5	12.4	6.6
03/05/13	0.2	1.3	3.7	4.0	2.2
06/09/13	0.2	0.3	1.7	1.2	0.8
10/19/13	0.4	0.7	0.4	0.9	0
20-39	0.0	0.0	0.4	0.7	C
40	0.0	0.2	0.2	0.2	
N of Valid	559	608	534	429	2
N of Miss	138	21	15	18	

Table 171: If you used prescription drugs or over the counter drugs without a doctor telling you to use it or for the purpose of getting high, where did you get these drugs?

Response	6	8	10	12	Total
I did not use prescription drugs or over	99.0	97.0	92.3	86.5	94.2
the counter drugs to get high.					
I bought it or took it from a store or shop.	0.4	0.2	0.4	1.4	0.5
I got it from my parents with permission.	0.2	0.3	1.3	0.9	0.7
I got it from home without permission.	0.2	8.0	1.1	1.9	1.0
I got it from a relative with permission.	0.0	0.0	0.6	0.9	0.3
I got it from a relative without permis-	0.0	0.5	0.0	0.5	0.2
sion.					
I got it from a friends home with permis-	0.0	0.2	0.4	1.4	0.4
sion.					
I got it from a friends home without per-	0.0	0.2	0.2	0.0	0.1
mission.					
I got it from a friend while at school.	0.0	0.0	0.4	0.7	0.2
I got it from a friend while at a party.	0.2	0.2	8.0	0.0	0.3
I got it from a friend, elsewhere	0.0	0.7	2.6	5.7	2.0
N of Valid	523	595	533	422	2073
N of Miss	174	34	16	25	249

Table 172: During the last month, about how many marijuana cigarettes, or the equivalent, did you smoke a day, on the average?

Response	6	8	10	12	Total
None	99.4	95.4	88.8	85.4	92.7
Less than 1 a day	0.2	1.7	4.7	6.3	3.0
1 a day	0.2	0.7	2.1	1.2	1.0
2-3 a day	0.0	0.8	1.9	4.2	1.6
4-6 a day	0.0	8.0	1.1	1.2	0.8
7-10 a day	0.0	0.3	0.9	1.2	0.0
11 or more a day	0.2	0.3	0.6	0.5	0
N of Valid	527	603	535	426	2
N of Miss	170	26	14	21	

Table 173: How wrong do your friends feel it would be for YOU to: drink alcohol?

Response	6	8	10	12	Total		
Very wrong	80.0	66.4	42.0	39.9	58.1		
Wrong	14.3	16.3	23.3	21.8	18.7		
A little bit wrong	3.8	9.8	20.7	23.5	13.9		
Not wrong at all	1.9	7.5	14.0	14.8	9.2		
N of Valid	525	601	536	426	2088		
N of Miss	172	28	13	21	234		

Table 174: How wrong do your friends feel it would be for YOU to: smoke tobacco?

Response	6	8	10	12	Total
Very wrong	86.9	74.2	51.3	37.6	64.0
Wrong	8.2	13.0	21.5	20.0	15.4
A little bit wrong	3.2	8.2	14.7	19.0	10.8
Not wrong at all	1.7	4.7	12.5	23.5	9.8
N of Valid	527	600	536	426	2089
N of Miss	170	29	13	21	233

Table 175: How wrong do your friends feel it would be for YOU to: smoke marijuana?

Response	6	8	10	12	Total
Very wrong	92.0	77.5	52.8	44.1	68.0
Wrong	5.5	10.0	17.7	12.7	11.4
A little bit wrong	0.9	6.3	12.1	20.2	9.3
Not wrong at all	1.5	6.2	17.4	23.0	11.3
N of Valid	527	600	536	426	2089
N of Miss	170	29	13	21	233

Table 176: How wrong do your friends feel it would be for YOU to: use prescription drugs not prescribed to you

Response	6	8	10	12	Total
Very wrong	89.0	80.9	62.8	57.6	73.6
Wrong	7.8	10.6	23.0	20.0	15.0
A little bit wrong	1.9	5.5	6.5	15.1	6.8
Not wrong at all	1.3	3.0	7.7	7.3	4.6
N of Valid	526	603	535	425	2089
N of Miss	171	26	14	22	233

Table 177: How wrong would most adults (over 21) in your neighborhood think it is for kids your age: to use marijuana?

Response	6	8	10	12	Total
Very wrong	92.3	85.7	68.5	65.8	78.9
Wrong	6.0	8.3	17.8	18.6	12.3
A little bit wrong	1.4	4.5	9.0	9.9	6.0
Not wrong at all	0.4	1.5	4.7	5.7	2.9
N of Valid	518	601	534	424	2077
N of Miss	179	28	15	23	245

Table 178: How wrong would most adults (over 21) in your neighborhood think it is for kids your age: to drink alcohol?

Response	6	8	10	12	Total
Very wrong	85.7	75.2	56.6	53.6	68.6
Wrong	9.9	13.5	21.8	21.6	16.4
A little bit wrong	3.1	8.0	14.5	16.6	10.2
Not wrong at all	1.4	3.3	7.1	8.3	4.8
N of Valid	517	600	532	422	2071
N of Miss	180	29	17	25	251

Table 179: How wrong would most adults (over 21) in your neighborhood think it is for kids your age: to smoke cigarettes?

Response	6	8	10	12	Total
Very wrong	85.1	77.3	61.4	53.8	70.4
Wrong	11.6	13.3	19.5	23.8	16.6
A little bit wrong	1.5	6.7	13.1	12.9	8.3
Not wrong at all	1.7	2.7	6.0	9.5	4.7
N of Valid	517	600	533	420	2070
N of Miss	180	29	16	27	252

Table 180: How much do each of the following statements describe your neighborhood? crime and/or drug selling

Response	6	8	10	12	Total	
NO!	77.2	74.7	63.8	66.6	70.8	
no	14.7	18.3	23.9	22.3	19.7	
yes	6.0	4.2	10.2	8.5	7.1	
YES!	2.2	2.8	2.1	2.6	2.4	
N of Valid	504	597	531	422	2054	
N of Miss	193	32	18	25	268	

Table 181: How much do each of the following statements describe your neighborhood? fights

Response	6	8	10	12	Total
NO!	65.9	66.7	61.7	65.6	65.0
no	20.3	20.2	24.8	23.2	22.0
yes	9.4	8.7	11.8	8.3	9.6
YES!	4.4	4.4	1.7	2.8	3.4
N of Valid	502	595	532	422	2051
N of Miss	195	34	17	25	271

Table 182: How much do each of the following statements describe your neighborhood? lots of empty or abandoned buildings

Response	6	8	10	12	Total
NO!	72.2	71.0	68.2	69.8	70.3
no	19.3	21.4	26.0	24.5	22.7
yes	7.4	5.5	4.0	4.8	5.4
YES!	1.2	2.0	1.9	1.0	1.6
N of Valid	503	597	531	421	2052
N of Miss	194	32	18	26	270

Table 183: How much do each of the following statements describe your neighborhood? lots of graffiti

Response	6	8	10	12	Total	
NO!	84.6	78.8	73.6	75.9	78.3	
no	11.9	17.6	24.5	21.7	18.9	
yes	1.0	1.8	1.1	2.1	1.5	
YES!	2.4	1.7	8.0	0.2	1.3	
N of Valid	495	595	527	419	2036	
N of Miss	202	34	22	28	286	

Table 184: I feel safe in my neighborhood.

Response	6	8	10	12	Total
NO!	8.4	5.6	4.1	5.7	5.9
no	6.8	7.4	8.9	6.7	7.5
yes	26.6	34.5	37.1	33.5	33.0
YES!	58.2	52.5	49.9	54.1	53.5
N of Valid	500	594	531	418	2043
N of Miss	197	35	18	29	279

Table 185: If a kid smoked marijuana in your neighborhood would he or she be caught by the police?

Response	6	8	10	12	Total	
NO!	10.1	16.0	18.3	27.7	17.6	
no	16.4	32.0	46.7	46.7	35.0	
yes	31.0	26.6	20.6	16.9	24.1	
YES!	42.5	25.4	14.4	8.7	23.3	
N of Valid	494	582	529	415	2020	
N of Miss	203	47	20	32	302	

Table 186: If a kid drank some beer, wine or hard liquor (for example, vodka, whiskey, or gin) in your neighborhood would he or she be caught by the police?

Response	6	8	10	12	Total	
NO!	12.4	17.0	23.6	29.8	20.3	
no	21.9	40.6	49.3	49.3	40.1	
yes	29.0	22.5	16.6	13.5	20.7	
YES!	36.7	19.8	10.4	7.5	18.9	
N of Valid	493	581	529	416	2019	
N of Miss	204	48	20	31	303	

Table 187: If a kid carried a handgun in your neighborhood would he or she be caught by the police?

Response	6	8	10	12	Total	
NO!	9.8	14.8	16.9	22.5	15.7	
no	15.1	24.3	32.6	35.3	26.5	
yes	26.9	27.2	26.9	24.9	26.6	
YES!	48.2	33.6	23.7	17.4	31.2	
N of Valid	490	580	528	414	2012	
N of Miss	207	49	21	33	310	

Table 188: If you wanted to get some cigarettes, how easy would it be for you to get some?

Response	6	8	10	12	Total	
Very hard	72.5	56.5	32.4	11.6	44.7	
Sort of hard	10.7	12.3	13.3	8.7	11.4	
Sort of easy	7.6	17.3	21.1	20.7	16.7	
Very easy	9.2	13.9	33.2	59.0	27.2	
N of Valid	476	584	527	415	2002	
N of Miss	221	45	22	32	320	

Table 189: If you wanted to get some beer, wine or hard liquor (for example, vodka, whiskey, or gin), how easy would it be for you to get some?

Response	6	8	10	12	Total	
Very hard	73.5	49.8	29.0	13.7	42.5	
Sort of hard	10.1	14.8	13.9	10.8	12.6	
Sort of easy	8.8	17.7	21.4	29.9	19.1	
Very easy	7.6	17.7	35.7	45.5	25.8	
N of Valid	475	582	527	415	1999	
N of Miss	222	47	22	32	323	

Table 190: If you wanted to get a drug like cocaine, LSD, or amphetamines, how easy would it be for you to get some?

Response	6	8	10	12	Total
Very hard	93.2	83.5	63.9	51.4	74.0
Sort of hard	3.0	9.8	18.4	23.9	13.4
Sort of easy	1.9	3.9	10.2	13.5	7.1
Very easy	1.9	2.7	7.4	11.1	5.5
N of Valid	471	583	527	414	1995
N of Miss	226	46	22	33	327

Table 191: If you wanted to get a handgun, how easy would it be for you to get one?

Response	6	8	10	12	Total	
Very hard	74.4	61.7	50.3	44.8	58.2	
Sort of hard	11.7	14.8	17.5	21.7	16.2	
Sort of easy	7.0	10.5	12.4	14.7	11.0	
Very easy	7.0	13.0	19.8	18.8	14.6	
N of Valid	472	583	525	415	1995	
N of Miss	225	46	24	32	327	

Table 192: If you wanted to get some marijuana, how easy would it be for you to get some?

Response	6	8	10	12	Total	
Very hard	91.5	75.4	41.9	24.2	59.8	
Sort of hard	3.2	7.7	11.7	11.4	8.5	
Sort of easy	2.3	7.9	16.2	18.6	11.0	
Very easy	3.0	9.0	30.2	45.8	20.8	
N of Valid	469	581	520	413	1983	
N of Miss	228	48	29	34	339	

Table 193: If you wanted to get prescription drugs for the purpose of getting high, how easy would it be for you to get some?

Response	6	8	10	12	Total		
Very hard	79.4	65.8	44.0	30.7	55.9		
Sort of hard	7.5	12.3	16.6	17.9	13.5		
Sort of easy	4.7	10.2	18.5	21.5	13.5		
Very easy	8.4	11.7	21.0	30.0	17.2		
N of Valid	467	579	525	414	1985		
N of Miss	230	50	24	33	337		

Table 194: If you wanted to get synthetic marijuana such as K2 or chemical products such as bath salts to get high, how easy would it be for you to get some?

Response	6	8	10	12	Total
Very hard	91.4	84.3	59.2	40.8	70.3
Sort of hard	3.2	6.7	14.3	15.3	9.7
Sort of easy	2.8	4.1	10.1	18.9	8.5
Very easy	2.6	4.8	16.4	25.0	11.5
N of Valid	467	581	524	412	1984
N of Miss	230	48	25	35	338

Table 195: If you wanted to get steroids to enhance athletic performance, how easy would it be for you to get some?

Response	6	8	10	12	Total		
Very hard	87.3	82.0	59.7	45.9	69.8		
Sort of hard	7.8	8.9	19.3	17.1	13.1		
Sort of easy	2.2	6.3	10.3	18.6	9.0		
Very easy	2.8	2.7	10.7	18.4	8.1		
N of Valid	464	583	523	414	1984		
N of Miss	233	46	26	33	338		

Table 196: During the past 12 months, have you participated in any alcohol prevention programs or seen any alcohol prevention messages in your school or community? Yes, a school-based program focused on preventing underage drinking and driving.

Response	6	8	10	12	Total
No	66.6	69.0	71.9	76.7	70.5
Yes	33.4	31.0	28.1	23.3	29.5
N of Valid	697	629	549	447	2322
N of Miss	0	0	0	0	0

Table 197: During the past 12 months, have you participated in any alcohol prevention programs or seen any alcohol prevention messages in your school or community? Yes, a community-based program focused on preventing underage drinking and/or drinking and driving (for example, through your church or temple or through youth groups like Boys and Girls Club or 4-H).

Response	6	8	10	12	Total
No	87.4	90.8	92.2	94.4	90.8
Yes	12.6	9.2	7.8	5.6	9.2
N of Valid	697	629	549	447	2322
N of Miss	0	0	0	0	0

Table 198: During the past 12 months, have you participated in any alcohol prevention programs or seen any alcohol prevention messages in your school or community? Yes, a media campaign addressing underage drinking and/or drinking and driving (for example, newspaper ads, posters, pamphlets, radio, TV).

Response	6	8	10	12	Total
No	86.4	88.7	91.4	92.8	89.4
Yes	13.6	11.3	8.6	7.2	10.6
N of Valid	697	629	549	447	2322
N of Miss	0	0	0	0	0

Table 199: During the past 12 months, have you participated in any alcohol prevention programs or seen any alcohol prevention messages in your school or community? No

Response	6	8	10	12	Total	
No	72.7	48.0	39.5	37.4	51.4	
Yes	27.3	52.0	60.5	62.6	48.6	
N of Valid	697	629	549	447	2322	
N of Miss	0	0	0	0	0	

Table 200: How wrong do your parents feel it would be for YOU to: drink beer, wine or hard liquor (for example, vodka, whiskey or gin) regularly?

Response	6	8	10	12	Total
Very wrong	94.2	85.5	79.1	74.9	83.7
Wrong	4.3	9.4	12.7	15.6	10.3
A little bit wrong	1.2	4.4	5.3	6.7	4.3
Not wrong at all	0.2	0.7	2.9	2.9	1.6
N of Valid	485	595	526	418	2024
N of Miss	212	34	23	29	298

Table 201: How wrong do your parents feel it would be for YOU to: smoke tobacco?

Response	6	8	10	12	Total
Very wrong	96.1	91.1	83.0	71.9	86.2
Wrong	2.9	5.2	11.0	14.4	8.1
A little bit wrong	0.6	2.7	2.7	10.3	3.8
Not wrong at all	0.4	1.0	3.2	3.4	1.9
N of Valid	485	595	525	416	2021
N of Miss	212	34	24	31	301

Table 202: How wrong do your parents feel it would be for YOU to: smoke marijuana?

Response	6	8	10	12	Total
Very wrong	98.8	93.1	85.8	77.9	89.4
Wrong	0.8	4.1	6.5	9.6	5.1
A little bit wrong	0.2	2.0	4.0	7.7	3.3
Not wrong at all	0.2	0.8	3.6	4.8	2.2
N of Valid	483	592	521	417	2013
N of Miss	214	37	28	30	309

Table 203: How wrong do your parents feel it would be for YOU to: use prescription drugs not prescribed to you?

Response	6	8	10	12	Total
Very wrong	96.9	92.6	90.6	86.1	91.8
Wrong	1.9	5.2	5.5	7.4	5.0
A little bit wrong	0.6	1.7	1.7	4.8	2.1
Not wrong at all	0.6	0.5	2.1	1.7	1.2
N of Valid	481	592	523	418	2014
N of Miss	216	37	26	29	308

Table 204: How wrong do your parents feel it would be for YOU to: steal something worth more than \$5?

Response	6	8	10	12	Total
Very wrong	92.0	85.0	86.2	88.2	87.7
Wrong	6.2	12.5	11.3	7.5	9.6
A little bit wrong	1.4	1.5	1.7	3.1	1.9
Not wrong at all	0.4	1.0	8.0	1.2	8.0
N of Valid	486	592	523	416	2017
N of Miss	211	37	26	31	305

Table 205: How wrong do your parents feel it would be for YOU to: draw graffiti, write things, or draw pictures on buildings or other property (without the owner's permission)?

Response	6	8	10	12	Total
Very wrong	93.8	86.9	85.5	85.4	87.9
Wrong	4.7	9.4	9.5	9.8	8.4
A little bit wrong	1.2	2.0	3.2	3.3	2.4
Not wrong at all	0.2	1.7	1.7	1.4	1.3
N of Valid	486	594	525	418	2023
N of Miss	211	35	24	29	299

Table 206: How wrong do your parents feel it would be for YOU to: pick a fight with someone?

Response	6	8	10	12	Total
Very wrong	78.4	63.7	58.0	61.6	65.3
Wrong	11.6	24.0	21.4	22.1	20.0
A little bit wrong	7.9	10.3	16.2	13.7	12.0
Not wrong at all	2.1	2.0	4.4	2.6	2.8
N of Valid	482	592	524	417	2015
N of Miss	215	37	25	30	307

Table 207: During the past 12 months, have you talked with at least one of your parents about the dangers of underage drinking and/or drinking and driving? By parents, we mean either your biological parents, adoptive parents, stepparents, or adult guardians - whether or not they live with you.

Response	6	8	10	12	Total
No	45.5	55.5	53.5	55.3	52.5
Yes	54.5	44.5	46.5	44.7	47.5
N of Valid	466	568	518	409	1961
N of Miss	231	61	31	38	361

Table 208: The rules in my family are clear.

Response	6	8	10	12	Total	
NO!	2.1	1.5	2.9	3.4	2.4	
no	4.4	5.9	9.4	9.9	7.3	
yes	21.5	31.8	37.6	36.9	31.9	
YES!	72.0	60.7	50.2	49.9	58.4	
N of Valid	478	591	524	415	2008	
N of Miss	219	38	25	32	314	

Table 209: People in my family often insult or yell at each other.

Response	6	8	10	12	Total	
NO!	40.2	27.9	20.8	27.5	28.8	
no	34.7	39.2	42.7	40.0	39.2	
yes	20.0	23.1	26.5	23.4	23.3	
YES!	5.1	9.8	10.1	9.2	8.6	
N of Valid	470	592	525	415	2002	
N of Miss	227	37	24	32	320	

Table 210: When I am not at home, one of my parents knows where I am and who I am with.

Response	6	8	10	12	Total	
NO!	2.5	1.9	2.5	4.8	2.8	
no	3.4	4.1	5.9	11.1	5.9	
yes	18.4	31.4	42.1	38.6	32.6	
YES!	75.6	62.7	49.5	45.4	58.7	
N of Valid	472	590	523	414	1999	
N of Miss	225	39	26	33	323	

Table 211: We argue about the same things in my family over and over.

Response	6	8	10	12	Total	
NO!	39.9	26.8	15.3	19.8	25.3	
no	33.4	36.2	36.8	35.5	35.6	
yes	18.7	24.7	34.4	30.4	27.1	
YES!	8.0	12.3	13.5	14.3	12.0	
N of Valid	461	586	524	414	1985	
N of Miss	236	43	25	33	337	

Table 212: If you drank some beer or wine or liquor (for example, vodka, whiskey, or gin) without your parents' permission, would you be caught by your parents?

Response	6	8	10	12	Total	
NO!	8.8	9.5	12.8	15.0	11.3	
no	4.1	17.9	29.7	36.7	21.6	
yes	10.5	18.2	24.7	24.8	19.5	
YES!	76.7	54.4	32.8	23.5	47.6	
N of Valid	468	581	522	412	1983	
N of Miss	229	48	27	35	339	

Table 213: My family has clear rules about alcohol and drug use.

Response	6	8	10	12	Total	
NO!	4.5	3.1	3.4	4.8	3.9	
no	6.0	8.0	10.9	9.7	8.7	
yes	10.8	20.4	30.8	36.2	24.2	
YES!	78.7	68.5	54.8	49.3	63.3	
N of Valid	464	584	522	414	1984	
N of Miss	233	45	27	33	338	

Table 214: If you carried a handgun without your parents' permission, would you be caught by your parents?

Response	6	8	10	12	Total	
NO!	4.5	6.0	7.2	8.2	6.4	
no	2.6	7.2	11.6	17.2	9.4	
yes	10.2	18.1	25.6	29.8	20.6	
YES!	82.7	68.7	55.6	44.8	63.5	
N of Valid	462	581	516	413	1972	
N of Miss	235	48	33	34	350	

Table 215: If you skipped school would you be caught by your parents?

Response	6	8	10	12	Total		
NO!	4.3	5.2	5.8	8.7	5.9		
no	3.4	7.4	13.6	22.5	11.3		
yes	12.5	21.5	30.5	28.1	23.1		
YES!	79.7	66.0	50.0	40.7	59.8		
N of Valid	464	582	514	413	1973		
N of Miss	233	47	35	34	349		

Table 216: My parents ask if I've gotten my homework done.

Response	6	8	10	12	Total
NO!	3.2	3.9	5.6	12.6	6.0
no	4.5	11.5	14.4	17.9	12.0
yes	17.5	25.4	36.9	33.3	28.2
YES!	74.7	59.2	43.1	36.2	53.8
N of Valid	463	583	520	414	1980
N of Miss	234	46	29	33	342

Table 217: People in my family have serious arguments.

Response	6	8	10	12	Total	
NO!	46.9	35.4	24.4	25.9	33.2	
no	32.2	39.3	44.2	41.4	39.4	
yes	14.5	14.2	19.0	19.9	16.7	
YES!	6.4	11.1	12.3	12.8	10.7	
N of Valid	454	585	520	413	1972	
N of Miss	243	44	29	34	350	

Table 218: Would your parents know if you did not come home on time?

Response	6	8	10	12	Total
NO!	2.2	3.4	5.2	6.6	4.3
no	3.9	8.0	8.9	13.6	8.5
yes	17.8	28.5	36.8	34.8	29.5
YES!	76.1	60.1	49.0	45.0	57.8
N of Valid	461	586	516	411	1974
N of Miss	236	43	33	36	348

Table 219: Have any of your brothers or sisters ever: drunk beer, wine or hard liquor (for example, vodka, whiskey or gin)?

Response	6	8	10	12	Total
No	77.0	60.7	46.2	45.1	57.3
Yes	17.9	34.5	49.8	51.2	38.2
I don't have any brothers or sisters	5.1	4.8	4.0	3.7	4.4
N of Valid	448	583	520	408	1959
N of Miss	249	46	29	39	363

Table 220: Have any of your brothers or sisters ever: smoked marijuana?

Response	6	8	10	12	Total	
No	90.0	80.2	68.0	64.8	76.0	
Yes	4.7	14.6	28.2	31.8	19.5	
I don't have any brothers or sisters	5.4	5.2	3.9	3.4	4.5	
N of Valid	448	582	518	409	1957	
N of Miss	249	47	31	38	365	

Table 221: Have any of your brothers or sisters ever: smoked cigarettes?

Response	6	8	10	12	Total	
No	81.3	72.6	58.6	59.4	68.1	
Yes	13.3	22.4	37.6	36.9	27.4	
I don't have any brothers or sisters	5.3	5.0	3.9	3.7	4.5	
N of Valid	450	580	519	409	1958	
N of Miss	247	49	30	38	364	

Table 222: Have any of your brothers or sisters ever: taken a handgun to school?

Response	6	8	10	12	Total
No	94.0	94.3	93.8	94.6	94.2
Yes	0.7	0.9	2.1	1.5	1.3
I don't have any brothers or sisters	5.3	4.8	4.1	3.9	4.6
N of Valid	450	581	517	408	1956
N of Miss	247	48	32	39	366

Table 223: Have any of your brothers or sisters ever: been suspended or expelled from school?

Response	6	8	10	12	Total	
No	81.7	74.2	67.2	74.8	74.2	
Yes	12.9	21.0	29.1	21.5	21.4	
I don't have any brothers or sisters	5.3	4.8	3.7	3.7	4.4	
N of Valid	449	581	519	409	1958	
N of Miss	248	48	30	38	364	

Table 224: Have you changed homes in the past year (the last 12 months)?

Response	6	8	10	12	Total	
No	78.8	79.8	78.1	81.1	79.4	
Yes	21.2	20.2	21.9	18.9	20.6	
N of Valid	452	585	521	413	1971	
N of Miss	245	44	28	34	351	

Table 225: How many times have you changed homes since kindergarten?

Response	6	8	10	12	Total		
Never	39.2	34.9	28.7	32.0	33.6		
1 or 2 times	35.4	32.0	31.0	29.3	31.9		
3 or 4 times	13.8	16.5	18.5	21.3	17.4		
5 or 6 times	5.1	9.0	11.0	7.7	8.4		
7 or more times	6.5	7.6	11.0	9.7	8.7		
N of Valid	449	581	520	413	1963		
N of Miss	248	48	29	34	359		

Table 226: Have you changed schools (including changing from elementary to middle and middle to high school) in the past year?

Response	6	8	10	12	Total	
No	59.1	55.0	44.8	85.1	59.6	
Yes	40.9	45.0	55.2	14.9	40.4	
N of Valid	443	576	516	410	1945	
N of Miss	254	53	33	37	377	

Table 227: How many times have you changed schools since kindergarten (including changing from elementary to middle and middle to high school)?

Response	6	8	10	12	Total	
Never	28.8	24.5	22.0	23.1	24.5	
1 or 2 times	41.2	31.6	15.1	18.2	26.6	
3 or 4 times	20.3	28.3	38.8	40.4	31.8	
5 or 6 times	6.1	6.6	13.7	11.2	9.3	
7 or more times	3.6	9.0	10.4	7.1	7.7	
N of Valid	444	579	518	411	1952	
N of Miss	253	50	31	36	370	

Table 228: Has anyone in your family ever had severe alcohol or drug problems?

Response	6	8	10	12	Total	
No	78.7	72.3	55.8	49.3	64.5	
Yes	21.3	27.7	44.2	50.7	35.5	
N of Valid	436	585	520	412	1953	
N of Miss	261	44	29	35	369	

Table 229: About how many adults (over 21) have you known personally who in the past year have: used marijuana, crack, cocaine, or other drugs?

Response	5 6	10	12	Total	
0 83.0	75.4	56.2	48.3	66.3	
1 7.0	11.5	13.9	16.3	12.3	
2 6.4	5.8	10.6	11.7	8.5	
03/04/13 1.0	5 2.9	8.5	11.9	6.0	
5 1.4	4.3	10.8	11.9	7.0	
N of Valid 43	5 582	518	412	1947	
N of Miss 265	2 47	31	35	375	

Table 230: About how many adults (over 21) have you known personally who in the past year have: sold or dealt drugs?

Response	6	8	10	12	Total
0	90.1	84.9	72.3	63.7	78.2
1	6.9	7.3	10.6	14.1	9.5
2	1.8	4.0	6.6	10.0	5.
03/04/13	0.7	1.9	4.6	6.6	3
5	0.5	1.9	6.0	5.6	
N of Valid	433	578	519	410	
N of Miss	264	51	30	37	

Table 231: About how many adults (over 21) have you known personally who in the past year have: done other things that could get them in trouble with the police, like stealing, selling stolen goods, mugging or assaulting others, etc.?

Response	6	8	10	12	Total	
0	84.8	78.3	71.0	67.3	75.5	
1	9.2	9.7	11.6	14.9	11.2	
2	3.7	4.7	6.4	6.3	5.3	
03/04/13	1.4	3.4	3.9	5.4	3.5	
5	0.9	4.0	7.2	6.1	4.6	
N of Valid	435	580	517	410	1942	
N of Miss	262	49	32	37	380	

Table 232: About how many adults (over 21) have you known personally who in the past year have: gotten drunk or high?

Response	6	8	10	12	Total	
0	63.1	52.5	35.6	25.1	44.5	
1	17.6	17.8	15.5	14.4	16.4	
2	9.0	9.8	11.0	16.8	11.5	
03/04/13	3.7	6.2	11.4	14.1	8.7	
5	6.5	13.6	26.5	29.7	18.9	
N of Valid	431	579	517	411	1938	
N of Miss	266	50	32	36	384	

Table 233: Have you seen or heard information about underage drinking in the past 12 months from the following sources? Radio

Response	6	8	10	12	Total	
No	60.4	57.7	60.5	60.6	59.7	
Yes	39.6	42.3	39.5	39.4	40.3	
N of Valid	434	582	516	416	1948	
N of Miss	263	47	33	31	374	

Table 234: Have you seen or heard information about underage drinking in the past 12 months from the following sources? TV.

Response	6	8	10	12	Total	
No	34.6	28.5	32.6	30.8	31.4	
Yes	65.4	71.5	67.4	69.2	68.6	
N of Valid	436	579	519	416	1950	
N of Miss	261	50	30	31	372	

Table 235: Have you seen or heard information about underage drinking in the past 12 months from the following sources? Print. This includes information on underage drinking you may have seen in the newspaper, on a billboard, in pamphlets, on stickers, etc.

Response	6	8	10	12	Total	
No	44.1	42.5	43.8	40.7	42.8	
Yes	55.9	57.5	56.2	59.3	57.2	
N of Valid	433	577	518	415	1943	
N of Miss	264	52	31	32	379	

Table 236: Have you seen or heard information about underage drinking in the past 12 months from the following sources? Website or social media? (Facebook, Myspace, website, etc.)

Response	6	8	10	12	Total	
No	59.8	44.8	47.3	46.9	49.3	
Yes	40.2	55.2	52.7	53.1	50.7	
N of Valid	433	578	518	414	1943	
N of Miss	264	51	31	33	379	

Table 237: The next questions ask about your opinions of the information you saw or heard. If you have seen or heard more than one ad, please think about your favorite ad when answering these questions. The information about underage drinking that I saw or heard was convincing.

Response	6	8	10	12	Total	
NO!	20.3	14.6	12.1	15.3	15.3	
no	4.1	11.8	20.5	24.5	15.2	
yes	19.3	32.5	36.6	32.0	30.6	
YES!	32.4	21.1	15.7	16.9	21.2	
I have not seen or heard any ads about	23.9	20.0	15.1	11.4	17.7	
underage drinking in the past 12 months.						
N of Valid	414	569	511	413	1907	
N of Miss	283	60	38	34	415	

Table 238: The next questions ask about your opinions of the information you saw or heard. If you have seen or heard more than one ad, please think about your favorite ad when answering these questions. The information about underage drinking that I saw or heard grabbed my attention.

Response	6	8	10	12	Total	
NO!	17.8	13.1	11.0	14.8	13.9	
no	8.0	18.9	28.4	26.0	20.6	
yes	17.8	26.7	29.7	32.3	26.8	
YES!	33.0	22.0	15.7	14.8	21.2	
I have not seen or heard any ads about	23.4	19.2	15.3	12.1	17.5	
underage drinking in the past 12 months.						
N of Valid	415	572	511	412	1910	
N of Miss	282	57	38	35	412	

Table 239: The next questions ask about your opinions of the information you saw or heard. If you have seen or heard more than one ad, please think about your favorite ad when answering these questions. The information about underage drinking that I saw or heard said something important to me.

Response	6	8	10	12	Total	
NO!	16.6	13.2	12.7	15.0	14.2	
no	6.5	18.3	28.8	29.4	21.0	
yes	17.3	23.5	27.5	28.6	24.3	
YES!	36.5	24.7	15.8	15.0	22.8	
I have not seen or heard any ads about	23.1	20.3	15.2	11.9	17.7	
underage drinking in the past 12 months.						
N of Valid	416	567	513	412	1908	
N of Miss	281	62	36	35	414	

Table 240: The next questions ask about your opinions of the information you saw or heard. If you have seen or heard more than one ad, please think about your favorite ad when answering these questions. Seeing or hearing this information about underage drinking made me want to stop or decrease my drinking.

Response	6	8	10	12	Total	
NO!	17.5	15.4	14.8	19.1	16.5	
no	4.6	11.7	25.0	25.7	17.4	
yes	6.2	16.4	19.5	22.8	16.9	
YES!	31.4	25.2	21.7	17.6	23.6	
I have not seen or heard any ads about	40.3	31.3	19.1	14.7	25.6	
underage drinking in the past 12 months.						
N of Valid	325	531	508	408	1772	
N of Miss	372	98	41	39	550	

Table 241: How honest were you in filling out this survey?

Response	6	8	10	12	Total
I was very honest	89.6	80.9	80.0	80.4	82.5
I was honest pretty much of the time	9.5	16.2	16.1	13.6	14.1
I was honest some of the time	0.9	2.1	2.9	4.3	2.5
I was honest once in a while	0.0	0.9	1.0	1.7	0.9
I was not honest at all	0.0	0.0	0.0	0.0	0.0
N of Valid	441	581	515	419	1956
N of Miss	256	48	34	28	366