2016 Arkansas Prevention Needs Assessment Survey Region 2 **Frequency Distribution Tables** Counties: Izard, Newton, Searcy, Stone, Van Buren, Cleburne, Independence, Jackson, White, Woodruff, Baxter, Boone, Fulton, Marion, Sharp **Arkansas Department of Human Services Division of Behavioral Health Services Prevention Services** Conducted by International Survey Associates dba Pride Surveys

Contents

_		
1	INTRODUCTION	11
2	PERCENTAGE TABLES	16

List of Frequency Distribution Tables

1	Sex	17
2	Age	17
3	Are you Hispanic or Latino?	17
4	What is your race? Black or African American	18
5	What is your race? Asian	18
6	What is your race? American Indian	18
7	What is your race? Alaska Native	18
8	What is your race? White	19
9	What is your race? Native Hawaiian or Other Pacific Islander	
10	What is your race? Other	19
11	What is the highest level of schooling completed by your mother or	
	father?	20
12	Think of where you live most of the time. Which of the following	
	people live there with you? Mother	20
13	Think of where you live most of the time. Which of the following	
	people live there with you? Stepmother	20
14	Think of where you live most of the time. Which of the following	
	people live there with you? Foster Mother	21
15	Think of where you live most of the time. Which of the following	
	people live there with you? Grandmother	21
16	Think of where you live most of the time. Which of the following	
	people live there with you? Aunt	21
17	Think of where you live most of the time. Which of the following	
	people live there with you? Father	21
18	Think of where you live most of the time. Which of the following	
	people live there with you? Stepfather	22
19	Think of where you live most of the time. Which of the following	
	people live there with you? Foster Father	22
20	Think of where you live most of the time. Which of the following	
	people live there with you? Grandfather	22
21	Think of where you live most of the time. Which of the following	
	people live there with you? Uncle	22
22	Think of where you live most of the time. Which of the following	
	people live there with you? Other Adults	23
23	Think of where you live most of the time. Which of the following	
	people live there with you? Brother(s)	23
24	Think of where you live most of the time. Which of the following	
0.5	people live there with you? Stepbrother(s)	23
25	Think of where you live most of the time. Which of the following	00
0.0	people live there with you? Sister(s)	23
26	Think of where you live most of the time. Which of the following	0.4
	people live there with you? Stepsister(s)	24

27	Think of where you live most of the time. Which of the following		52	What are the chances you would be seen as cool if you: used e-	
	people live there with you? Other Children	24		cigarettes, e-cigars or e-hookahs?	32
28	In my school, students have lots of chances to help decide things		53	What are the chances you would be seen as cool if you: bullied	
	like class activities and rules.	24		someone or cyber bullied someone?	32
29	Teachers ask me to work on special classroom projects	24	54	Think of your four best friends (the friends you feel closest to). In	
30	My teacher(s) notices when I am doing a good job and lets me know			the past year (12 months), how many of your best friends have:	
	about it	25		participated in clubs, organizations or activities at school?	33
31	There are lots of chances for students in my school to get involved		55	Think of your four best friends (the friends you feel closest to). In	
	in sports, clubs, and other school activities outside of class	25		the past year (12 months), how many of your best friends have:	
32	There are lots of chances for students in my school to talk with a			smoked cigarettes?	33
	teacher one-on-one	25	56	Think of your four best friends (the friends you feel closest to). In	
33	I feel safe at my school	26		the past year (12 months), how many of your best friends have:	
34	The school lets my parents know when I have done something well.	26		tried beer, wine or hard liquor (for example, vodka, whiskey, or gin)	
35	My teachers praise me when I work hard in school	26		when their parents didn't know about it?	33
36	Are your school grades better than the grades of most students in		57	Think of your four best friends (the friends you feel closest to). In	
	your class?	27		the past year (12 months), how many of your best friends have:	
37	I have lots of chances to be part of class discussions or activities	27		used e-cigarettes, e-cigars, or e-hookahs?	34
38	Now thinking back over the past year in school, how often did you:		58	Think of your four best friends (the friends you feel closest to). In	
	enjoy being in school?	27		the past year (12 months), how many of your best friends have:	
39	Now thinking back over the past year in school, how often did you:				34
	hate being in school?	28	59	Think of your four best friends (the friends you feel closest to). In	
40	Now thinking back over the past year in school, how often did you:			the past year (12 months), how many of your best friends have:	
	try to do your best work in school?	28		used prescription drugs or non-prescription drugs for the purpose of	
41	How often do you feel that the school work you are assigned is			getting high?	34
	meaningful and important?	28	60	Think of your four best friends (the friends you feel closest to). In	
42	Putting them all together, what were your grades like last year?	29		the past year (12 months), how many of your best friends have:	
43	How important do you think the things you are learning in school			used synthetic marijuana (K2, spice) or bath salts?	35
	are going to be for your later life?	29	61	Think of your four best friends (the friends you feel closest to). In	
44	Do your parents care about your skipping or cutting school?	29		the past year (12 months), how many of your best friends have:	
45	During the LAST FOUR WEEKS how many whole days of school			used LSD, cocaine, amphetamines, or other illegal drugs?	35
	· · · · · · · · · · · · · · · · · · ·	30	62	Think of your four best friends (the friends you feel closest to). In	
46	What are the chances you would be seen as cool if you: smoked			the past year (12 months), how many of your best friends have:	
	8	30		been bullied?	35
47	What are the chances you would be seen as cool if you: worked hard		63	Think of your four best friends (the friends you feel closest to). In	
	at school?	30		the past year (12 months), how many of your best friends have:	
48	What are the chances you would be seen as cool if you: began			been suspended from school?	36
	drinking alcoholic beverages regularly, that is, at least once or twice			Think of your four best friends (the friends you feel closest to). In	
	a month?	31		the past year (12 months), how many of your best friends have:	
49	What are the chances you would be seen as cool if you: defended			carried a handgun?	36
	someone who was being bullied?	31	65	Think of your four best friends (the friends you feel closest to). In	
50	What are the chances you would be seen as cool if you: smoked	_ [the past year (12 months), how many of your best friends have: sold	
	marijuana?	31		illegal drugs?	36
51	What are the chances you would be seen as cool if you: carried a		66	Think of your four best friends (the friends you feel closest to). In	
	handgun?	32		the past year (12 months), how many of your best friends have:	
				regularly attended religious services?	37

67	Think of your four best friends (the friends you feel closest to). In the past year (12 months), how many of your best friends have:	
68	stolen or tried to steal a motor vehicle such as a car or motorcycle? Think of your four best friends (the friends you feel closest to). In	37
00	the past year (12 months), how many of your best friends have:	o=
69	been arrested?	37
	dropped out of school?	38
70	Think of your four best friends (the friends you feel closest to). In the past year (12 months), how many of your best friends have:	20
71	been members of a gang?	38 38
72	How old were you when you first: smoked a cigarette, even just a puff?	39
73	How old were you when you first: had more than a sip or two of beer, wine or hard liquor (for example, vodka, whiskey, or gin)?	39
74	How old were you when you first: began drinking alcoholic beverages regularly, that is, at least once or twice a month?	40
75	How old were you when you first: used Daztrex?	40
76	How old were you when you first: got suspended from school?	41
77	How old were you when you first: got arrested?	41
78	How old were you when you first: carried a handgun?	42
79	How old were you when you first: used e-cigarettes, e-cigars, or e-hookahs?	42
80	How old were you when you first: belonged to a gang?	43
81	How old were you when you first: used prescription drugs not prescribed to you?	43
82	How wrong do you think it is for someone your age to: take a handgun to school?	44
83	How wrong do you think it is for someone your age to: steal anything?	44
84	How wrong do you think it is for someone your age to: steal anything: with someone?	44
85	How wrong do you think it is for someone your age to: attack	44
	someone with the idea of seriously hurting them?	45
86	How wrong do you think it is for someone your age to: stay away from school all day when their parents think they are at school?	45
87	How wrong do you think it is for someone your age to: drink beer, wine or hard liquor (for example, vodka, whiskey, or gin) regularly? .	45
88	How wrong do you think it is for someone your age to: smoke cigarettes?	46
89	How wrong do you think it is for someone your age to: smoke marijuana?	46

90	How wrong do you think it is for someone your age to: use prescription drugs or non-prescription drugs for the purpose of getting	
	high?	46
91	How wrong do you think it is for someone your age to: use synthetic marijuana (K2, spice) or bath salts?	47
92	How wrong do you think it is for someone your age to: use LSD, cocaine, amphetamines or another illegal drug?	47
93	How wrong do you think it is for someone your age to: use ecigarettes, e-cigars or e-hookahs?	47
94	At school during the past 12 months, did you receive help from the	48
95	How many times in the past year (12 months) have you: been	
96	suspended from school?	48
97	handgun?	48
	drugs?	49
98	How many times in the past year (12 months) have you: stolen or tried to steal a motor vehicle such as a car or motorcycle?	49
99	How many times in the past year (12 months) have you: participated in clubs, organizations or activities at school?	50
100	How many times in the past year (12 months) have you: been arrested?	5(
101	How many times in the past year (12 months) have you: attacked someone with the idea of seriously hurting them?	51
102	How many times in the past year (12 months) have you: been drunk or high at school?	51
103	How many times in the past year (12 months) have you: taken a handgun to school?	52
104	Are you currently on probation, or assigned a probation officer with Juvenile Court?	52
105	Have you ever belonged to a gang?	52
106	If you have ever belonged to a gang, did that gang have a name?	53
107	You are at a party at someone's house, and one of your friends offers	
	you a drink containing alcohol. What would you say or do?	53
108	How often do you attend religious services or activities?	53
109	I think sometimes it's okay to cheat at school	54
110	It is important to think before you act	54
111	Sometimes I think that life is not worth it.	54
112	At times I think I am no good at all	55
113	All in all, I am inclined to think that I am a failure.	55
114	In the past year, have you felt depressed or sad MOST days, even	
	if you felt okay sometimes?	55
115	It is all right to beat up people if they start the fight	56
116	I think it is okay to take something without asking if you can get	_
	away with it	56

117	Where do you get the most information about living a drug and alcohol free life? Parents/guardians	56
118	Where do you get the most information about living a drug and	
110	alcohol free life? Friends	57
119	Where do you get the most information about living a drug and alcohol free life? Family members	57
120	Where do you get the most information about living a drug and alcohol free life? School	57
121	Where do you get the most information about living a drug and	31
121	alcohol free life? Internet	58
122	Where do you get the most information about living a drug and	
	alcohol free life? TV	58
123	Where do you get the most information about living a drug and	
	alcohol free life? Social media	58
124	How much do you think people risk harming themselves (physically or in other ways) if they: smoked one or more packs of cigarettes	
	per day?	59
125	How much do you think people risk harming themselves (physically	
	or in other ways) if they: try marijuana once or twice?	59
126	How much do you think people risk harming themselves (physically	
	or in other ways) if they: smoke marijuana once or twice a week? .	59
127	How much do you think people risk harming themselves (physically	
	or in other ways) if they: take one or two drinks of an alcoholic	
	beverage (beer, wine, liquor) nearly every day?	60
128	How much do you think people risk harming themselves (physically	
	or in other ways) if they: have five or more drinks of an alcoholic	
	beverage once or twice a weekend?	60
129	How much do you think people risk harming themselves (physically	
	or in other ways) if they: use prescription drugs that are not pre-	60
120	scribed to them?	60
130	How much do you think people risk harming themselves (physically	61
131	or in other ways) if they: use non-prescription drugs to get high? How much do you think people risk harming themselves (physically	01
131	or in other ways) if they: use e-cigarettes, e-cigars, or e-hookahs?	61
132	Have you ever used smokeless tobacco (chew, snuff, plug, dipping	01
152	tobacco, or chewing tobacco)?	61
133	How often have you used smokeless tobacco during the past 30 days?	62
	Have you ever smoked cigarettes?	62
135	How frequently have you smoked cigarettes during the past 30 days?	62
136	Which statement best describes rules about smoking inside your	-
	home or your family cars?	63
137	Have you ever used e-cigarettes, e-cigars, or e-hookahs?	63
138	How frequently have you used e-cigarettes, e-cigars, or e-hookahs?	64
139	During this school year, were you taught in any of your classes about	
	the dangers of tobacco use?	64

140	During the past 12 months, have you participated in any community activities to discourage people your age from using cigarettes, chew-	
141	ing tobacco, snuff, dip or cigars, e-cigarettes, e-cigars, or e-hookahs? Think back over the last two weeks. How many times have you had	64
	five or more alcoholic drinks in a row?	65
142	During the past 30 days, how many times did you ride in a car or other vehicle driven by someone who had been drinking alcohol or	6.5
143	using drugs to get high?	65
144	get high?	65 66
145	did you usually get it?	66
146	How do you feel about someone your age having one or two drinks of an alcoholic beverage nearly every day?	67
147	On how many occasions have you had alcoholic beverages (beer, wine or hard liquor) to drink in your lifetime - more than just a few	
148	on how many occasions have you drunk one of more drinks of an alcoholic beverage during the past 30 days?	67 67
149	On how many occasions have you used marijuana (grass, pot) or hashish (hash, hash oil) in your lifetime?	68
150	On how many occasions have you used marijuana (grass, pot) or hashish (hash, hash oil) during the past 30 days?	68
151	On how many occasions have you used LSD or other psychedelics in your lifetime?	68
152	On how many occasions have you used LSD or other psychedelics during the past 30 days?	69
153	On how many occasions have you used cocaine or crack in your lifetime?	69
154	On how many occasions have you used cocaine or crack during the past 30 days?	69
155	On how many occasions have you sniffed glue, breathed the contents of an aerosol spray can, or inhaled other gases or sprays, in order to get high in your lifetime?	70
156	On how many occasions have you sniffed glue, breathed the contents of an aerosol spray can, or inhaled other gases or sprays, in order to get high during the past 30 days?	70
157	On how many occasions have you used Daztrex in your lifetime?	71
158	On how many occasions have you used Daztrex during the past 30	, 1
	days?	71
159	On how many occasions have you used synthetic marijuana (K2, spice) in your lifetime?	71

160	On how many occasions have you used synthetic marijuana (K2, spice) during the past 30 days?	72	177	If you used prescription drugs or over the counter drugs without a doctor telling you to use it or for the purpose of getting high, where	
161	On how many occasions have you used methamphetamines (meth,	12		did you get these drugs? - Bought or took from store or shop	78
101	speed, crank, crystal meth) in your lifetime?	72	178	If you used prescription drugs or over the counter drugs without a	10
162	On how many occasions have you used methamphetamines (meth,	'-	170	doctor telling you to use it or for the purpose of getting high, where	
102	speed, crank, crystal meth) in the past 30 days?	72		did you get these drugs? - Got from parents with permission	79
163	On how many occasions have you used other chemical products	'-	179	If you used prescription drugs or over the counter drugs without a	
-00	(bath salts, plant food, etc.) in your lifetime?	73	2,0	doctor telling you to use it or for the purpose of getting high, where	
164	On how many occasions have you used other chemical products	, ,		did you get these drugs? - Got from home without permission	79
10.	(bath salts, plant food, etc.) during the past 30 days?	73	180	If you used prescription drugs or over the counter drugs without a	
165	On how many occasions have you used heroin or other opiates in		100	doctor telling you to use it or for the purpose of getting high, where	
-00	your lifetime?	73		did you get these drugs? - Got from relative with permission	79
166	On how many occasions have you used heroin or other opiates during		181	If you used prescription drugs or over the counter drugs without a	
100	the past 30 days?	74	101	doctor telling you to use it or for the purpose of getting high, where	
167	On how many occasions have you used MDMA ('X', 'E', or ecstasy)	٠. ا		did you get these drugs? - Got from relative without permission	79
101	in your lifetime?	74	182	If you used prescription drugs or over the counter drugs without a	
168	On how many occasions have you used MDMA ('X', 'E', or ecstasy)	· ·	102	doctor telling you to use it or for the purpose of getting high, where	
100	during the past 30 days?	74		did you get these drugs? - Got from friend's home with permission .	80
169	On how many occasions have you taken prescription drugs (such as	٠. ا	183	If you used prescription drugs or over the counter drugs without a	00
-00	Valium, Xanax, Ritalin, Adderall, OxyContin, Darvocet, or sleeping			doctor telling you to use it or for the purpose of getting high, where	
	pills) not prescribed to you in your lifetime?	75		did you get these drugs? - Got from friend's home without permission	80
170	On how many occasions have you taken prescription drugs (such as		184	If you used prescription drugs or over the counter drugs without a	
	Valium, Xanax, Ritalin, Adderall, OxyContin, Darvocet, or sleeping			doctor telling you to use it or for the purpose of getting high, where	
	pills) not prescribed to you during the past 30 days?	75		did you get these drugs? - Got from friend at school	80
171	On how many occasions have you taken non-prescription medicines		185	If you used prescription drugs or over the counter drugs without a	
	such as diet pills (for example, Dietac, Dexatrim or Prolamine),			doctor telling you to use it or for the purpose of getting high, where	
	stay-awake pills (for example No-Doz, Vivarin, or Wake), or cough				80
	or cold medicines (robos, DXM, etc.) to get high in your lifetime?	76	186	If you used prescription drugs or over the counter drugs without a	
172	On how many occasions have you taken non-prescription medicines			doctor telling you to use it or for the purpose of getting high, where	
	such as diet pills (for example, Dietac, Dexatrim or Prolamine),			did you get these drugs? - Got from friend, elsewhere	81
	stay-awake pills (for example No-Doz, Vivarin, or Wake), or cough		187	If you used prescription drugs or over the counter drugs without a	
	or cold medicines (robos, DXM, etc.) to get high during the past			doctor telling you to use it or for the purpose of getting high, where	
	30 days?	76		did you get these drugs? - Got from internet sale	81
173	On how many occasions have you been drunk or very high from		188	During the last month, about how many marijuana cigarettes, or	
	drinking alcoholic beverages during the past 30 days?	77		the equivalent, did you smoke a day, on the average?	81
174	On how many occasions have you drunk flavored alcoholic bev-		189	How wrong do your friends feel it would be for YOU to: have one	
	erages, sometimes called 'alcopops' (like Mike's Hard Lemonade,			or two drinks of an alcoholic beverage nearly every day?	82
	Smirnoff Ice, Bacardi Breezers, etc.) in your lifetime?	77	190	How wrong do your friends feel it would be for YOU to: smoke	
175	On how many occasions have you drunk flavored alcoholic bev-			tobacco?	82
	erages, sometimes called 'alcopops' (like Mike's Hard Lemonade,		191	How wrong do your friends feel it would be for YOU to: smoke	
	Smirnoff Ice, Bacardi Breezers, etc.) during the past 30 days?	78		marijuana?	82
176	If you used prescription drugs or over the counter drugs without a		192	How wrong do your friends feel it would be for YOU to: use pre-	
	doctor telling you to use it or for the purpose of getting high, where	70	100	scription drugs not prescribed to you?	83
	did you get these drugs? - Did not use	78	193	How wrong would most adults (over 21) in your neighborhood think	00
				it is for kids your age: to use marijuana?	83

194	How wrong would most adults (over 21) in your neighborhood think it is for kids your age: to drink alcohol?	83
195	How wrong would most adults (over 21) in your neighborhood think	
100	it is for kids your age: to smoke cigarettes?	84
196	How much do each of the following statements describe your neighborhood? crime and/or drug selling	84
197	How much do each of the following statements describe your neigh-	04
	borhood? fights	84
198	How much do each of the following statements describe your neigh-	
	borhood? lots of empty or abandoned buildings	85
199	How much do each of the following statements describe your neigh-	٥٦
200	borhood? lots of graffiti	85 85
201	If a kid smoked marijuana in your neighborhood would he or she be	03
	caught by the police?	86
202	If a kid drank some beer, wine or hard liquor (for example, vodka,	
	whiskey, or gin) in your neighborhood would he or she be caught by	
202	the police?	86
203	If a kid carried a handgun in your neighborhood would he or she be caught by the police?	86
204	If you wanted to get some cigarettes, how easy would it be for you	00
	to get some?	87
205	If you wanted to get some beer, wine or hard liquor (for example,	
	vodka, whiskey, or gin), how easy would it be for you to get some? .	87
206	If you wanted to get a drug like cocaine, LSD, or amphetamines,	07
207	how easy would it be for you to get some?	87
201	get one?	88
208	If you wanted to get some marijuana, how easy would it be for you	
	to get some?	88
209	If you wanted to get prescription drugs for the purpose of getting	
210	high, how easy would it be for you to get some?	88
210	If you wanted to get synthetic marijuana such as K2 or chemical products such as bath salts to get high, how easy would it be for	
	you to get some?	89
211	If you wanted to get steroids to use or to enhance athletic perfor-	
	mance, how easy would it be for you to get some?	89
212	If you wanted to get e-cigarettes, e-cigars, or e-hookahs, how easy	
212	would it be for you to get some?	89
213	During the past 12 months, have you participated in any alcohol prevention programs or seen any alcohol prevention messages in	
	your school or community? Yes, a school-based program focused	
	on preventing underage drinking and/or drinking and driving	90

214	During the past 12 months, have you participated in any alcohol prevention programs or seen any alcohol prevention messages in your school or community? Yes, a community-based program focused	
	on preventing underage drinking and/or drinking and driving (for	
	example, through your church or temple or through youth groups	90
215	like Boys and Girls Club or 4-H)	90
210	prevention programs or seen any alcohol prevention messages in your	
	school or community? Yes, a media campaign addressing underage	
	drinking and/or drinking and driving (for example, newspaper ads,	00
216	posters, pamphlets, radio, TV)	90
210	prevention programs or seen any alcohol prevention messages in	
	your school or community? No	90
217	How wrong do your parents feel it would be for YOU to: have one	
218	or two drinks of an alcoholic beverate nearly every day?	91
210	tobacco?	91
219	How wrong do your parents feel it would be for YOU to: smoke	-
	marijuana?	91
220	How wrong do your parents feel it would be for YOU to: use prescription drugs not prescribed to you?	92
221		92
	something worth more than \$5?	92
222	How wrong do your parents feel it would be for YOU to: draw	
	graffiti, write things, or draw pictures on buildings or other property (without the owner's permission)?	92
223		92
	fight with someone?	93
224	During the past 12 months, have you talked with at least one of your	
	parents about the dangers of underage drinking and/or drinking and driving? By parents, we mean either your biological parents,	
	adoptive parents, stepparents, or adult guardians - whether or not	
	they live with you	93
225	The state of the s	93
226	People in my family have serious arguments about the same things, and often insult or yell at each other	94
227	When I am not at home, one of my parents knows where I am and	94
	who I am with.	94
228	My family has clear rules about alcohol and drug use	94
229		95
230 231	My parents ask if I've gotten my homework done	95 95
232	Do you know how to properly dispose of leftover prescription drugs?	96

233	Have any of your brothers or sisters ever: drunk beer, wine or hard	
	liquor (for example, vodka, whiskey or gin)?	96
234	Have any of your brothers or sisters ever: smoked marijuana?	96
235	Have any of your brothers or sisters ever: smoked cigarettes?	96
236	Have any of your brothers or sisters ever: taken a handgun to school?	97
237	Have any of your brothers or sisters ever: been suspended or expelled	
•	from school?	97
238	Have any of your brothers or sisters ever: used e-cigarettes, e-cigars	
	or e-hookahs?	97
239	Have any of your brothers or sisters ever: used prescription drugs	
	not prescribed to him/her?	97
240	Have you changed homes in the past year (the last 12 months)?	98
241	How many times have you changed homes since kindergarten?	98
242	Have you changed schools (including changing from elementary to	
	middle and middle to high school) in the past year?	98
243	How many times have you changed schools since kindergarten (in-	
	cluding changing from elementary to middle and middle to high	
	school)?	99
244	Has anyone in your family ever had severe alcohol or drug problems?	99
245	About how many adults (over 21) have you known personally who	
	in the past year have: used marijuana, crack, cocaine, or other drugs?	99
246	About how many adults (over 21) have you known personally who	
	in the past year have: sold or dealt drugs?	100
247	About how many adults (over 21) have you known personally who	
	in the past year have: done other things that could get them in	
	trouble with the police, like stealing, selling stolen goods, mugging	
	or assaulting others, etc.?	100
248	About how many adults (over 21) have you known personally who	
	in the past year have: gotten drunk or high?	100
249	Have you seen or heard information about underage drinking in the	
	past 12 months from the following sources? Radio	101
250	Have you seen or heard information about underage drinking in the	
	past 12 months from the following sources? TV	101
251	Have you seen or heard information about underage drinking in the	
	past 12 months from the following sources? Print. This includes	
	information on underage drinking you may have seen in the news-	
	paper, on a billboard, in pamphlets, on stickers, etc	l
252	Have you seen or heard information about underage drinking in the	.01
232	past 12 months from the following sources? Website or social me-	
	dia? (Facebook, Myspace, website, etc.)	I N 1
253	The next questions ask about your opinions of the information you	LOI
در_	saw or heard. If you have seen or heard more than one ad, please	
	think about your favorite ad when answering these questions. The	
	information about underage drinking that I saw or heard was con-	
		102
	VIIICHIP	11/

254	The next questions ask about your opinions of the information you saw or heard. If you have seen or heard more than one ad, please think about your favorite ad when answering these questions. The	
	information about underage drinking that I saw or heard grabbed	100
255	my attention.	. 102
255	The next questions ask about your opinions of the information you saw or heard. If you have seen or heard more than one ad, please think about your favorite ad when answering these questions. The	
	information about underage drinking that I saw or heard said something important to me.	. 102
256	The next questions ask about your opinions of the information you saw or heard. If you have seen or heard more than one ad, please think about your favorite ad when answering these questions. Seeing or hearing this information about underage drinking made me want	
	to stop or decrease my drinking.	. 103
257		

List of Figures

1	Grade Chart														12
2	Gender Chart														13
3	Age Chart														14
4	Ethnic Origin Chart														15

1 INTRODUCTION

This report was generated from data collected on the 2016 Arkansas Prevention Needs Assessment Student Survey. This report contains basic frequency tables of all data collected and graphs on the selected demographic variables of grade, gender, age and ethnic origin. The graph on ethnic origin is represented as a bar chart rather than as a pie chart. This is because students were allowed to mark more than one response for ethnic origin as opposed to being allowed to mark only one response. The bars represent the percent of students who marked each of the ethnic categories.

Questions regarding the information found in this report can be directed to:

International Survey Associates dba Pride Surveys

Mr. Jay Gleaton 2140 Newmarket Parkway Suite 116 Marietta, GA 30067

Telephone: (800) 279-6361 Fax: (770) 726-9327

Website: http://www.pridesurveys.com

Grade Chart

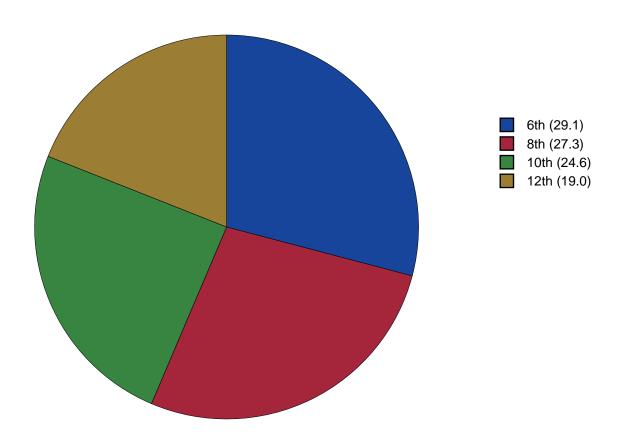


Figure 1: Grade Chart

Gender Chart

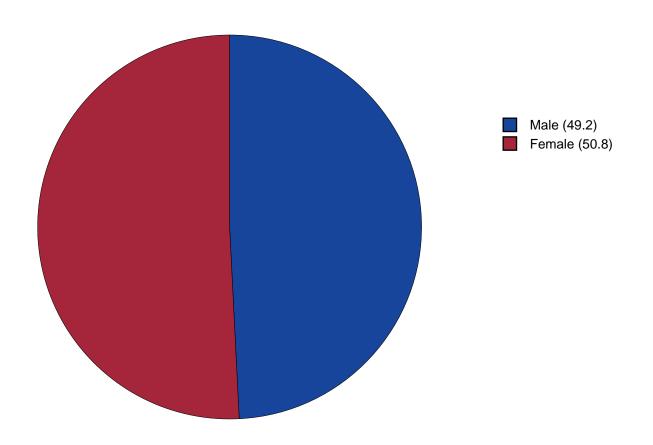


Figure 2: Gender Chart

Age Chart

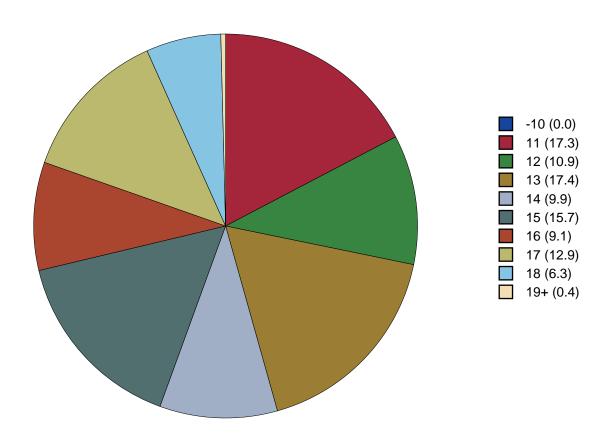


Figure 3: Age Chart

Ethnic Origin Chart

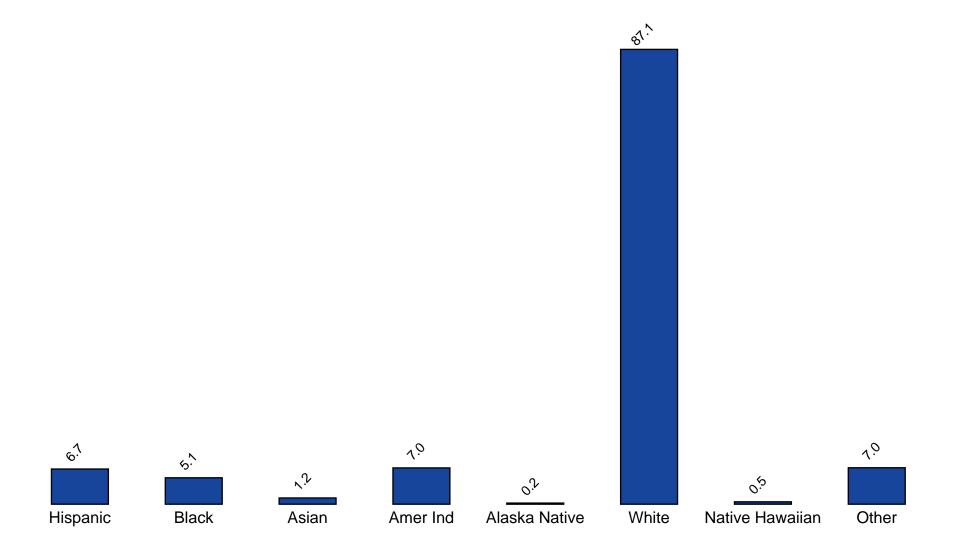


Figure 4: Ethnic Origin Chart

2 PERCENTAGE TABLES

The following tables contain frequency distribution detailing how your students responded to each question on the survey. The tables appear in the same order as the questions on the survey. The tables include breakdowns by grade level as well as overall percentages. The *N* of *Valid* row is a frequency count of the number of valid responses to each question for each grade and overall. The *N* of *Miss* row is a frequency count of the number of invalid(marked more than one response) or missing (i.e. did not respond) responses to each question for each grade and overall.

For the questions that allowed more than one response (i.e. race, live with, etc.) each response becomes a separate table. If a student did not mark the response, that was counted as a NO response, and if they did mark the response, that was counted as a YES response. Since a non response is a valid response for these questions, the *N of Miss* will always be zero for these questions.

Table 1: Sex

Response	6	8	10	12	Total	
Male	49.6	49.5	48.8	48.6	49.2	
Female	50.4	50.5	51.2	51.4	50.8	
N of Valid	3105	2892	2616	2035	10648	
N of Miss	19	33	23	6	81	

Table 2: Age

Response	6	8	10	12	Total	
10 or younger	0.1	0.0	0.0	0.0	0.0	
11	59.6	0.0	0.0	0.0	17.3	
12	37.2	0.1	0.0	0.0	10.9	
13	3.1	60.7	0.0	0.0	17.4	
14	0.1	36.0	0.3	0.0	9.9	
15	0.0	3.1	60.4	0.0	15.7	
16	0.0	0.1	36.5	0.5	9.1	
17	0.0	0.0	2.7	64.1	12.9	
18	0.0	0.0	0.1	33.0	6.3	
19 or older	0.0	0.0	0.0	2.3	0.4	
N of Valid	3109	2906	2633	2034	10682	
N of Miss	15	19	6	7	47	

Table 3: Are you Hispanic or Latino?

Response	6	8	10	12	Total
No	92.9	92.8	92.8	95.1	93.3
Yes	7.1	7.2	7.2	4.9	6.7
N of Valid	2787	2816	2578	2027	10208
N of Miss	337	109	61	14	521

Table 4: What is your race? Black or African American

Response	6	8	10	12	Total
No	94.4	95.3	94.9	95.2	94.9
Yes	5.6	4.7	5.1	4.8	5.1
N of Valid	3124	2925	2639	2041	10729
N of Miss	0	0	0	0	0

Table 5: What is your race? Asian

Response	6	8	10	12	Total	
No	98.7	99.0	98.7	98.7	98.8	
Yes	1.3	1.0	1.3	1.3	1.2	
N of Valid	3124	2925	2639	2041	10729	
N of Miss	0	0	0	0	0	

Table 6: What is your race? American Indian

Response	6	8	10	12	Total
No	89.0	93.9	94.7	96.0	93.0
Yes	11.0	6.1	5.3	4.0	7.0
N of Valid	3124	2925	2639	2041	10729
N of Miss	0	0	0	0	0

Table 7: What is your race? Alaska Native

Response	6	8	10	12	Total
No	99.8	99.8	99.7	99.8	99.8
Yes	0.2	0.2	0.3	0.2	0.2
N of Valid	3124	2925	2639	2041	10729
N of Miss	0	0	0	0	0

Table 8: What is your race? White

Response	6	8	10	12	Total	
No	18.5	12.1	11.2	7.5	12.9	
Yes	81.5	87.9	88.8	92.5	87.1	
N of Valid	3124	2925	2639	2041	10729	
N of Miss	0	0	0	0	0	

Table 9: What is your race? Native Hawaiian or Other Pacific Islander

Response	6	8	10	12	Total
No	99.5	99.6	99.5	99.6	99.5
Yes	0.5	0.4	0.5	0.4	0.5
N of Valid	3124	2925	2639	2041	10729
N of Miss	0	0	0	0	0

Table 10: What is your race? Other

Response	6	8	10	12	Total
No	89.8	92.2	94.5	97.2	93.0
Yes	10.2	7.8	5.5	2.8	7.0
N of Valid	3124	2925	2639	2041	10729
N of Miss	0	0	0	0	0

Table 11: What is the highest level of schooling completed by your mother or father?

Response	6	8	10	12	Total	
Completed grade school or less	3.1	2.4	1.2	1.1	2.1	
Some high school	4.3	5.5	8.1	11.8	7.0	
Completed high school	11.9	16.1	18.1	19.5	16.1	
Some college	10.1	13.3	18.1	19.6	14.8	
Completed college	23.2	27.7	30.8	29.2	27.5	
Graduate or professional school after col-	9.3	10.8	10.6	10.7	10.3	
lege						
Don't know	36.3	21.9	11.9	7.2	20.7	
Does not apply	1.9	2.3	1.2	1.0	1.6	
N of Valid	2971	2836	2599	2010	10416	
N of Miss	153	89	40	31	313	

Table 12: Think of where you live most of the time. Which of the following people live there with you? Mother

Response	6	8	10	12	Total	
No	16.0	18.8	18.6	21.7	18.5	
Yes	84.0	81.2	81.4	78.3	81.5	
N of Valid	3124	2925	2639	2041	10729	
N of Miss	0	0	0	0	0	

Table 13: Think of where you live most of the time. Which of the following people live there with you? Stepmother

Response	6	8	10	12	Total
No	93.9	92.2	92.4	93.1	92.9
Yes	6.1	7.8	7.6	6.9	7.1
N of Valid	3124	2925	2639	2041	10729
N of Miss	0	0	0	0	0

Table 14: Think of where you live most of the time. Which of the following people live there with you? Foster Mother

Response	6	8	10	12	Total
No	99.5	99.4	99.4	99.3	99.4
Yes	0.5	0.6	0.6	0.7	0.6
N of Valid	3124	2925	2639	2041	10729
N of Miss	0	0	0	0	0

Table 15: Think of where you live most of the time. Which of the following people live there with you? Grandmother

Response	6	8	10	12	Total	
No	86.2	87.7	89.8	90.7	88.4	
Yes	13.8	12.3	10.2	9.3	11.6	
N of Valid	3124	2925	2639	2041	10729	
N of Miss	0	0	0	0	0	

Table 16: Think of where you live most of the time. Which of the following people live there with you? Aunt

Response	6	8	10	12	Total
No	95.4	96.8	97.8	97.3	96.7
Yes	4.6	3.2	2.2	2.7	3.3
N of Valid	3124	2925	2639	2041	10729
N of Miss	0	0	0	0	0

Table 17: Think of where you live most of the time. Which of the following people live there with you? Father

Response	6	8	10	12	Total	
No	39.0	37.9	41.5	42.8	40.0	
Yes	61.0	62.1	58.5	57.2	60.0	
N of Valid	3124	2925	2639	2041	10729	
N of Miss	0	0	0	0	0	

Table 18: Think of where you live most of the time. Which of the following people live there with you? Stepfather

Response	6	8	10	12	Total	
No	83.6	83.5	83.7	84.3	83.7	
Yes	16.4	16.5	16.3	15.7	16.3	
N of Valid	3124	2925	2639	2041	10729	
N of Miss	0	0	0	0	0	

Table 19: Think of where you live most of the time. Which of the following people live there with you? Foster Father

Response	6	8	10	12	Total	
No	99.5	99.5	99.4	99.6	99.5	
Yes	0.5	0.5	0.6	0.4	0.5	
N of Valid	3124	2925	2639	2041	10729	
N of Miss	0	0	0	0	0	

Table 20: Think of where you live most of the time. Which of the following people live there with you? Grandfather

Response	6	8	10	12	Total	
No	90.6	92.7	93.6	94.3	92.6	
Yes	9.4	7.3	6.4	5.7	7.4	
N of Valid	3124	2925	2639	2041	10729	
N of Miss	0	0	0	0	0	

Table 21: Think of where you live most of the time. Which of the following people live there with you? Uncle

Response	6	8	10	12	Total	
No	95.3	96.3	97.6	97.7	96.6	
Yes	4.7	3.7	2.4	2.3	3.4	
N of Valid	3124	2925	2639	2041	10729	
N of Miss	0	0	0	0	0	

Table 22: Think of where you live most of the time. Which of the following people live there with you? Other Adults

Response	6	8	10	12	Total	
No	97.1	97.7	97.7	95.7	97.1	
Yes	2.9	2.3	2.3	4.3	2.9	
N of Valid	3124	2925	2639	2041	10729	
N of Miss	0	0	0	0	0	

Table 23: Think of where you live most of the time. Which of the following people live there with you? Brother(s)

Response	6	8	10	12	Total	
No	53.2	53.9	59.6	63.5	56.9	
Yes	46.8	46.1	40.4	36.5	43.1	
N of Valid	3124	2925	2639	2041	10729	
N of Miss	0	0	0	0	0	

Table 24: Think of where you live most of the time. Which of the following people live there with you? Stepbrother(s)

Response	6	8	10	12	Total
No	93.4	93.2	95.4	96.1	94.3
Yes	6.6	6.8	4.6	3.9	5.7
N of Valid	3124	2925	2639	2041	10729
N of Miss	0	0	0	0	0

Table 25: Think of where you live most of the time. Which of the following people live there with you? Sister(s)

Response	6	8	10	12	Total	
No	54.2	55.9	61.7	67.1	58.9	
Yes	45.8	44.1	38.3	32.9	41.1	
N of Valid	3124	2925	2639	2041	10729	
N of Miss	0	0	0	0	0	

Table 26: Think of where you live most of the time. Which of the following people live there with you? Stepsister(s)

Response	6	8	10	12	Total
No	93.8	94.2	96.5	96.6	95.1
Yes	6.2	5.8	3.5	3.4	4.9
N of Valid	3124	2925	2639	2041	10729
N of Miss	0	0	0	0	0

Table 27: Think of where you live most of the time. Which of the following people live there with you? Other Children

Response	6	8	10	12	Total	
No	96.0	96.1	95.3	94.0	95.5	
Yes	4.0	3.9	4.7	6.0	4.5	
N of Valid	3124	2925	2639	2041	10729	
N of Miss	0	0	0	0	0	

Table 28: In my school, students have lots of chances to help decide things like class activities and rules.

Response	6	8	10	12	Total
NO!	11.3	9.3	10.7	13.2	11.0
no	36.4	32.9	35.8	35.8	35.2
yes	43.5	50.1	45.2	41.7	45.4
YES!	8.8	7.7	8.3	9.3	8.5
N of Valid	3004	2872	2604	2027	10507
N of Miss	120	53	35	14	222

Table 29: Teachers ask me to work on special classroom projects.

Response	6	8	10	12	Total	
NO!	8.7	10.0	8.3	8.2	8.9	
no	32.3	39.0	41.9	41.8	38.3	
yes	44.1	42.1	43.9	42.9	43.3	
YES!	15.0	8.8	5.9	7.1	9.5	
N of Valid	3016	2859	2599	2021	10495	
N of Miss	108	66	40	20	234	

Table 30: My teacher(s) notices when I am doing a good job and lets me know about it.

Response	6	8	10	12	Total	
NO!	3.9	6.2	6.8	6.5	5.7	
no	16.5	25.4	28.7	25.7	23.7	
yes	50.2	50.8	50.9	52.6	51.0	
YES!	29.4	17.6	13.7	15.1	19.6	
N of Valid	3030	2853	2593	2023	10499	
N of Miss	94	72	46	18	230	

Table 31: There are lots of chances for students in my school to get involved in sports, clubs, and other school activities outside of class.

Response	6	8	10	12	Total
NO!	3.2	1.0	1.3	2.2	2.0
no	9.5	5.4	5.6	5.1	6.6
yes	38.4	35.0	38.0	43.0	38.2
YES!	49.0	58.6	55.1	49.7	53.2
N of Valid	3040	2875	2601	2024	10540
N of Miss	84	50	38	17	189

Table 32: There are lots of chances for students in my school to talk with a teacher one-on-one.

Response	6	8	10	12	Total		
NO!	2.5	4.0	4.7	3.7	3.7		
no	13.1	18.0	19.6	17.8	16.9		
yes	47.7	49.7	53.5	54.1	50.9		
YES!	36.7	28.3	22.2	24.4	28.4		
N of Valid	3008	2850	2597	2018	10473		
N of Miss	116	75	42	23	256		

Table 33: I feel safe at my school.

Response	6	8	10	12	Total	
NO!	3.5	5.2	5.2	4.7	4.6	
no	8.5	11.6	12.0	9.8	10.5	
yes	37.7	50.6	55.6	58.6	49.7	
YES!	50.2	32.6	27.2	26.9	35.3	
N of Valid	3030	2857	2575	2020	10482	
N of Miss	94	68	64	21	247	

Table 34: The school lets my parents know when I have done something well.

Response	6	8	10	12	Total	
NO! 9	9.9	18.3	21.1	22.2	17.3	
no 30).1	43.9	48.9	47.8	41.9	
yes 40).7 2	28.6	25.0	24.2	30.4	
YES! 19	9.2	9.1	5.0	5.8	10.4	
N of Valid 299	99 2	2852	2578	2013	10442	
N of Miss	25	73	61	28	287	

Table 35: My teachers praise me when I work hard in school.

Response	6	8	10	12	Total	
NO!	12.8	14.9	15.5	12.3	14.0	
no	30.9	41.8	43.5	40.4	38.9	
yes	41.0	35.4	35.9	39.7	37.9	
YES!	15.3	7.9	5.1	7.6	9.2	
N of Valid	2939	2830	2585	2010	10364	
N of Miss	185	95	54	31	365	

Table 36: Are your school grades better than the grades of most students in your class?

Response	6	8	10	12	Total	
NO!	8.6	7.7	8.2	5.7	7.7	
no	31.1	29.6	29.3	28.1	29.7	
yes	45.0	47.5	46.7	48.1	46.7	
YES!	15.3	15.2	15.8	18.2	15.9	
N of Valid	2949	2845	2586	2012	10392	
N of Miss	175	80	53	29	337	

Table 37: I have lots of chances to be part of class discussions or activities.

Response	6	8	10	12	Total	
NO!	3.2	2.7	2.8	2.9	2.9	
no	13.6	14.9	14.3	13.7	14.1	
yes	47.3	54.9	61.1	62.8	55.8	
YES!	35.9	27.5	21.8	20.6	27.2	
N of Valid	3023	2859	2592	2021	10495	
N of Miss	101	66	47	20	234	

Table 38: Now thinking back over the past year in school, how often did you: enjoy being in school?

Response	6	8	10	12	Total	
Never	6.2	9.9	11.3	12.2	9.6	
Seldom	11.3	14.7	18.4	19.0	15.5	
Sometimes	29.7	35.3	39.0	37.8	35.1	
Often	27.8	25.8	24.2	23.7	25.6	
Almost always	25.0	14.2	7.1	7.3	14.2	
N of Valid	3061	2894	2613	2022	10590	
N of Miss	63	31	26	19	139	

Table 39: Now thinking back over the past year in school, how often did you: hate being in school?

Response	6	8	10	12	Total	
Never	16.3	5.9	3.5	4.5	8.0	
Seldom	35.1	29.2	20.0	19.3	26.7	
Sometimes	25.7	32.5	36.1	36.5	32.2	
Often	12.8	17.5	25.2	24.8	19.5	
Almost always	10.1	14.8	15.2	14.9	13.6	
N of Valid	3026	2875	2605	2018	10524	
N of Miss	98	50	34	23	205	

Table 40: Now thinking back over the past year in school, how often did you: try to do your best work in school?

Response	6	8	10	12	Total	
Never	0.3	0.8	0.6	1.1	0.7	
Seldom	1.0	1.9	2.4	3.1	2.0	
Sometimes	3.8	8.8	15.4	17.9	10.7	
Often	17.2	30.5	36.4	37.2	29.4	
Almost always	77.8	58.0	45.3	40.7	57.2	
N of Valid	3010	2857	2592	2014	10473	
N of Miss	114	68	47	27	256	

Table 41: How often do you feel that the school work you are assigned is meaningful and important?

Response	6	8	10	12	Total	
Never	3.7	6.6	9.3	10.9	7.3	
Seldom	9.3	18.4	27.5	29.5	20.1	
Sometimes	20.8	31.7	36.1	36.2	30.5	
Often	30.5	28.1	19.7	18.1	24.8	
Almost always	35.8	15.2	7.4	5.4	17.3	
N of Valid	3037	2874	2590	2018	10519	
N of Miss	87	51	49	23	210	

Table 42: Putting them all together, what were your grades like last year?

Response	6	8	10	12	Total	
Mostly F's	1.0	1.0	0.8	0.3	0.8	
Mostly D's	2.5	2.9	3.9	1.9	2.8	
Mostly C's	10.9	15.7	19.1	17.4	15.5	
Mostly B's	38.2	37.0	38.0	41.6	38.5	
Mostly A's	47.3	43.4	38.2	38.8	42.3	
N of Valid	2855	2799	2556	2017	10227	
N of Miss	269	126	83	24	502	

Table 43: How important do you think the things you are learning in school are going to be for your later life?

Response	6	8	10	12	Total	
Very important 48	8.9	24.5	12.4	8.6	25.5	
Quite important 25	5.4	26.4	19.3	17.0	22.5	
Fairly important 1	7.3	29.4	35.6	34.0	28.3	
Slightly important	6.6	15.3	26.3	31.5	18.6	
Not at all important	1.8	4.4	6.4	8.8	5.0	
N of Valid 30)55	2884	2599	2025	10563	
N of Miss	69	41	40	16	166	

Table 44: Do your parents care about your skipping or cutting school?

Response	6	8	10	12	Total
Yes	95.3	97.0	95.9	91.9	95.2
No	4.7	3.0	4.1	8.1	4.8
N of Valid	3060	2863	2593	2022	10538
N of Miss	64	62	46	19	191

Table 45: During the LAST FOUR WEEKS how many whole days of school have you missed because you skipped or 'cut'?

Response	6	8	10	12	Total
None	69.7	76.5	74.6	64.6	71.8
1	13.2	10.3	11.5	14.1	12.2
2	6.9	5.3	5.4	8.2	6.3
3	5.2	3.5	3.9	6.4	4.7
4-5	3.6	3.4	3.0	4.5	3.6
6-10	1.0	0.9	0.9	1.4	1.0
11 or more	0.4	0.2	0.7	0.7	0.5
N of Valid	3060	2874	2597	2023	1055
N of Miss	64	51	42	18	1

Table 46: What are the chances you would be seen as cool if you: smoked cigarettes?

Response	6	8	10	12	Total
No or very little chance	89.9	73.4	62.5	56.4	72.2
Little chance	5.8	13.9	19.6	22.2	14.6
Some chance	2.2	7.4	10.5	13.6	7.9
Pretty good chance	1.2	3.6	4.9	5.1	3.5
Very good chance	1.0	1.6	2.5	2.7	1.9
N of Valid 3	3017	2864	2590	2021	10492
N of Miss	107	61	49	20	237

Table 47: What are the chances you would be seen as cool if you: worked hard at school?

Response	6	8	10	12	Total	
No or very little chance	5.4	10.4	12.5	12.7	9.9	
Little chance	7.1	13.7	18.5	20.6	14.3	
Some chance	13.4	21.8	27.3	30.3	22.4	
Pretty good chance	27.1	28.2	24.5	22.0	25.8	
Very good chance	47.0	26.0	17.2	14.5	27.7	
N of Valid	3030	2864	2586	2018	10498	
N of Miss	94	61	53	23	231	

Table 48: What are the chances you would be seen as cool if you: began drinking alcoholic beverages regularly, that is, at least once or twice a month?

Response	6	8	10	12	Total	
No or very little chance	88.0	68.9	46.4	38.7	63.1	
Little chance	6.8	15.0	18.1	17.6	13.9	
Some chance	2.4	8.4	15.2	18.9	10.4	
Pretty good chance	1.6	5.3	13.9	15.5	8.3	
Very good chance	1.2	2.4	6.3	9.3	4.3	
N of Valid	3021	2861	2584	2017	10483	
N of Miss	103	64	55	24	246	

Table 49: What are the chances you would be seen as cool if you: defended someone who was being bullied?

Response	6	8	10	12	Total	
No or very little chance	5.7	7.8	9.0	8.3	7.6	
Little chance	5.5	10.5	14.1	14.0	10.6	
Some chance	13.5	22.4	25.2	27.3	21.4	
Pretty good chance	23.1	27.9	28.6	27.4	26.6	
Very good chance	52.2	31.5	23.1	23.0	33.7	
N of Valid	3027	2871	2587	2011	10496	
N of Miss	97	54	52	30	233	

Table 50: What are the chances you would be seen as cool if you: smoked marijuana?

Response	6	8	10	12	Total	
No or very little chance	91.8	70.6	49.1	41.1	65.8	
Little chance	4.2	9.9	14.3	16.2	10.6	
Some chance	1.7	7.5	14.3	15.9	9.1	
Pretty good chance	1.0	6.0	10.9	14.6	7.4	
Very good chance	1.3	5.8	11.4	12.2	7.1	
N of Valid	3023	2862	2587	2018	10490	
N of Miss	101	63	52	23	239	

Table 51: What are the chances you would be seen as cool if you: carried a handgun?

Response	6	8	10	12	Total
No or very little chance	80.1	73.0	67.2	65.3	72.1
Little chance	9.4	11.3	14.8	15.5	12.4
Some chance	4.7	7.3	8.6	10.4	7.5
Pretty good chance	2.4	4.0	4.4	4.5	3.7
Very good chance	3.4	4.3	5.0	4.4	4.2
N of Valid	3008	2854	2586	2017	10465
N of Miss	116	71	53	24	264

Table 52: What are the chances you would be seen as cool if you: used e-cigarettes, e-cigars or e-hookahs?

Response	6	8	10	12	Total		
No or very little chance	91.1	72.8	57.9	51.9	70.3		
Little chance	4.5	11.8	15.7	17.0	11.7		
Some chance	2.2	6.8	12.0	14.6	8.3		
Pretty good chance	1.1	4.9	8.5	9.0	5.5		
Very good chance	1.2	3.8	5.9	7.5	4.3		
N of Valid	3001	2857	2591	2017	10466		
N of Miss	123	68	48	24	263		

Table 53: What are the chances you would be seen as cool if you: bullied someone or cyber bullied someone?

Response	6	8	10	12	Total			
No or very little chance	86.8	76.8	74.4	73.9	78.5			
Little chance	7.5	12.8	14.1	15.0	12.1			
Some chance	2.3	5.1	6.5	7.2	5.0			
Pretty good chance	1.6	3.2	2.9	2.3	2.5			
Very good chance	1.6	2.1	2.1	1.5	1.9			
N of Valid	3034	2860	2594	2020	10508			
N of Miss	90	65	45	21	221			

Table 54: Think of your four best friends (the friends you feel closest to). In the past year (12 months), how many of your best friends have: participated in clubs, organizations or activities at school?

Response	6	8	10	12	Total	
0	12.9	9.1	7.5	9.4	9.9	
1	12.4	9.1	10.0	9.4	10.3	
2	17.8	15.5	17.9	17.4	17.1	
3	15.6	17.7	16.1	14.9	16.2	
4	41.2	48.5	48.6	48.9	46.5	
N of Valid	2991	2831	2569	2009	10400	
N of Miss	133	94	70	32	329	

Table 55: Think of your four best friends (the friends you feel closest to). In the past year (12 months), how many of your best friends have: smoked cigarettes?

Response	6	8	10	12	Total	
0	93.6	80.6	62.8	48.3	73.7	
1	4.2	10.3	17.4	20.0	12.2	
2	1.4	4.8	9.5	14.5	6.9	
3	0.4	2.2	4.8	6.4	3.1	
4	0.5	2.1	5.5	10.9	4.2	
N of Valid	3001	2836	2571	2010	10418	
N of Miss	123	89	68	31	311	

Table 56: Think of your four best friends (the friends you feel closest to). In the past year (12 months), how many of your best friends have: tried beer, wine or hard liquor (for example, vodka, whiskey, or gin) when their parents didn't know about it?

Response	6	8	10	12	Total	
0	88.1	68.0	41.4	31.6	60.2	
1	7.2	14.2	16.6	15.3	13.0	
2	2.2	8.2	15.7	16.6	10.0	
3	1.0	3.7	10.1	11.1	5.9	
4	1.4	5.8	16.2	25.4	10.9	
N of Valid	3010	2829	2575	2011	10425	
N of Miss	114	96	64	30	304	

Table 57: Think of your four best friends (the friends you feel closest to). In the past year (12 months), how many of your best friends have: used e-cigarettes, e-cigars, or e-hookahs?

Response	6	8	10	12	Total
0	95.4	83.4	67.2	58.7	78.1
1	3.1	8.0	13.3	14.6	9.2
2	0.7	3.9	8.4	10.3	5.3
3	0.2	1.9	4.3	5.5	2.7
4	0.5	2.9	6.8	11.0	4.7
N of Valid	3008	2830	2573	2009	10420
N of Miss	116	95	66	32	309

Table 58: Think of your four best friends (the friends you feel closest to). In the past year (12 months), how many of your best friends have: used marijuana?

Response	6	8	10	12	Total
0	97.2	82.0	61.1	47.6	74.6
1	1.8	9.2	15.0	18.6	10.3
2	0.5	4.2	9.4	12.4	6.0
3	0.2	1.7	5.4	8.2	3.4
4	0.2	2.9	9.0	13.2	5.7
N of Valid	2980	2817	2559	2005	10361
N of Miss	144	108	80	36	368

Table 59: Think of your four best friends (the friends you feel closest to). In the past year (12 months), how many of your best friends have: used prescription drugs or non-prescription drugs for the purpose of getting high?

Response	6	8	10	12	Total		
0	97.1	90.8	80.9	76.8	87.5		
1	2.2	5.3	9.7	10.8	6.6		
2	0.4	1.9	4.0	6.3	2.8		
3	0.1	0.6	2.3	2.1	1.2		
4	0.2	1.4	3.0	4.1	2.0		
N of Valid	3010	2828	2575	2007	10420		
N of Miss	114	97	64	34	309		

Table 60: Think of your four best friends (the friends you feel closest to). In the past year (12 months), how many of your best friends have: used synthetic marijuana (K2, spice) or bath salts?

Response	6	8	10	12	Total
0	98.7	95.8	91.8	92.0	94.9
1	0.8	2.4	4.5	3.3	2.6
2	0.4	0.9	1.6	2.2	1.2
3	0.1	0.3	0.8	0.7	(
4	0.0	0.6	1.3	1.7	
N of Valid	2983	2827	2572	2013	
N of Miss	141	98	67	28	

Table 61: Think of your four best friends (the friends you feel closest to). In the past year (12 months), how many of your best friends have: used LSD, cocaine, amphetamines, or other illegal drugs?

Response	6	8	10	12	Total
0	98.5	94.4	90.0	85.6	92.8
1	1.1	3.7	5.6	7.8	4.2
2	0.3	0.9	2.4	3.3	1.6
3	0.1	0.6	0.6	1.2	(
4	0.1	0.5	1.4	2.1	
N of Valid	2985	2815	2573	2011	
N of Miss	139	110	66	30	

Table 62: Think of your four best friends (the friends you feel closest to). In the past year (12 months), how many of your best friends have: been bullied?

Response	6	8	10	12	Total	
0	34.3	41.2	50.9	62.8	45.8	
1	27.7	24.5	21.3	16.6	23.1	
2	15.5	15.9	13.2	11.0	14.2	
3	7.6	6.7	5.7	3.0	6.0	
4	14.9	11.8	8.9	6.7	11.0	
N of Valid	2992	2812	2564	2006	10374	
N of Miss	132	113	75	35	355	

Table 63: Think of your four best friends (the friends you feel closest to). In the past year (12 months), how many of your best friends have: been suspended from school?

Response	6	8	10	12	Total	
0	75.9	69.6	70.4	78.9	73.4	
1	14.8	16.7	15.7	12.5	15.1	
2	5.7	7.4	8.6	4.7	6.7	
3	1.8	2.4	2.6	1.6	2.1	
4	1.8	3.9	2.7	2.2	2.7	
N of Valid	3002	2826	2567	2012	10407	
N of Miss	122	99	72	29	322	

Table 64: Think of your four best friends (the friends you feel closest to). In the past year (12 months), how many of your best friends have: carried a handgun?

Response	6	8	10	12	Total
0	94.4	93.4	91.8	91.2	92.9
1	2.9	3.1	3.5	4.7	3.4
2	1.1	1.5	2.3	1.7	1.6
3	0.5	0.7	0.5	0.7	0.6
4	1.1	1.3	1.8	1.6	1.4
N of Valid	2994	2819	2570	2008	1039
N of Miss	130	106	69	33	33

Table 65: Think of your four best friends (the friends you feel closest to). In the past year (12 months), how many of your best friends have: sold illegal drugs?

Response	6	8	10	12	Total
0	98.6	94.5	87.0	82.4	91.5
1	1.0	3.5	6.9	10.0	4.9
2	0.1	1.1	3.3	4.2	2.0
3	0.1	0.4	0.9	1.2	0.6
4	0.1	0.5	1.9	2.2	1
N of Valid	2980	2797	2557	2008	1
N of Miss	144	128	82	33	

Table 66: Think of your four best friends (the friends you feel closest to). In the past year (12 months), how many of your best friends have: regularly attended religious services?

Response	6	8	10	12	Total	
0	27.7	19.2	17.7	24.1	22.2	
1	9.4	12.6	16.9	17.2	13.7	
2	11.2	16.7	21.7	21.6	17.3	
3	14.5	19.9	18.4	16.0	17.3	
4	37.2	31.6	25.3	21.1	29.6	
N of Valid	2884	2778	2557	2002	10221	
N of Miss	240	147	82	39	508	

Table 67: Think of your four best friends (the friends you feel closest to). In the past year (12 months), how many of your best friends have: stolen or tried to steal a motor vehicle such as a car or motorcycle?

Response	6	8	10	12	Total
0	97.7	95.6	95.5	96.6	96.4
1	1.7	2.7	2.9	1.9	2.3
2	0.4	1.1	0.9	1.1	C
3	0.0	0.3	0.4	0.1	
4	0.2	0.4	0.3	0.3	l
N of Valid	3001	2826	2578	2009	
N of Miss	123	99	61	32	

Table 68: Think of your four best friends (the friends you feel closest to). In the past year (12 months), how many of your best friends have: been arrested?

Response	6	8	10	12	Total
0	96.0	90.5	87.8	86.9	90.7
1	2.9	5.8	8.3	8.6	6.1
2	0.8	2.1	2.7	3.0	2.0
3	0.1	0.6	0.6	0.7	(
4	0.3	1.0	0.7	0.8	
N of Valid	2996	2814	2574	2007	
N of Miss	128	111	65	34	

Table 69: Think of your four best friends (the friends you feel closest to). In the past year (12 months), how many of your best friends have: dropped out of school?

Response	6	8	10	12	Total
0	94.7	95.6	90.2	88.7	92.7
1	3.6	2.9	7.3	7.9	5.1
2	1.1	0.9	1.9	2.0	1
3	0.2	0.3	0.3	0.6	
4	0.4	0.3	0.3	0.8	
N of Valid	2989	2823	2574	2009	I
N of Miss	135	102	65	32	

Table 70: Think of your four best friends (the friends you feel closest to). In the past year (12 months), how many of your best friends have: been members of a gang?

Response	6	8	10	12	Total
0	94.2	93.4	93.7	95.9	94.2
1	2.7	3.4	3.3	1.7	2.8
2	1.1	1.1	1.2	0.8	1.1
3	0.6	0.5	0.3	0.3	0.4
4	1.4	1.6	1.6	1.3	1.5
N of Valid	2992	2820	2574	2008	10394
N of Miss	132	105	65	33	335

Table 71: How old were you when you first: smoked marijuana?

Response	6	8	10	12	Total
Never	98.6	92.9	79.0	63.9	85.6
10 or younger	0.6	1.3	1.4	1.3	1.1
11	0.5	0.8	1.5	1.2	1.0
12	0.2	1.8	2.4	2.8	1.7
13	0.0	2.4	3.6	4.6	2.4
14	0.0	0.7	5.7	5.0	2.6
15	0.0	0.1	5.4	6.3	2.6
16	0.0	0.0	1.0	8.3	1.8
17 or older	0.1	0.0	0.1	6.3	1.3
N of Valid	3033	2830	2579	2001	10443
N of Miss	91	95	60	40	2

Table 72: How old were you when you first: smoked a cigarette, even just a puff?

Response	6	8	10	12	Total
Never	91.8	82.3	68.2	55.3	76.4
10 or younger	5.9	6.8	7.7	6.3	6.7
11	1.7	3.1	3.4	3.3	2.8
12	0.6	3.4	4.3	5.0	3.1
13	0.1	3.4	4.3	5.0	3.0
14	0.0	1.0	5.7	5.5	2.7
15	0.0	0.0	5.1	6.1	2.4
16	0.0	0.0	1.2	7.7	1.8
17 or older	0.0	0.0	0.0	5.6	1.1
N of Valid	3028	2830	2578	2003	10439
N of Miss	96	95	61	38	290

Table 73: How old were you when you first: had more than a sip or two of beer, wine or hard liquor (for example, vodka, whiskey, or gin)?

Response	6	8	10	12	Total	
Never	85.1	70.5	49.9	35.3	62.9	
10 or younger	9.8	8.9	7.1	6.8	8.3	
11	3.8	3.9	3.8	2.0	3.5	
12	1.1	6.8	5.3	4.6	4.4	
13	0.1	7.5	7.2	7.1	5.2	
14	0.0	2.3	11.8	8.8	5.2	
15	0.0	0.0	12.9	12.5	5.6	
16	0.0	0.0	1.9	13.6	3.1	
17 or older	0.0	0.1	0.1	9.4	1.8	
N of Valid	3017	2827	2573	2004	10421	
N of Miss	107	98	66	37	308	

Table 74: How old were you when you first: began drinking alcoholic beverages regularly, that is, at least once or twice a month?

Response	6	8	10	12	Total
Never	99.2	94.2	82.7	72.2	88.6
10 or younger	0.3	0.7	0.4	0.7	0.5
11	0.3	0.7	0.4	0.2	0.4
12	0.1	0.9	0.9	1.0	0.7
13	0.0	2.6	2.4	1.6	1.6
14	0.0	0.8	4.0	2.0	1.6
15	0.0	0.0	7.4	5.2	2.8
16	0.0	0.0	1.7	8.8	2.1
17 or older	0.0	0.0	0.1	8.2	1.6
N of Valid	3030	2841	2580	2006	10457
N of Miss	94	84	59	35	272

Table 75: How old were you when you first: used Daztrex?

Response	6	8	10	12	Total	
Never	100.0	100.0	100.0	100.0	100.0	
10 or younger	0.0	0.0	0.0	0.0	0.0	
11	0.0	0.0	0.0	0.0	0.0	
12	0.0	0.0	0.0	0.0	0.0	
13	0.0	0.0	0.0	0.0	0.0	
14	0.0	0.0	0.0	0.0	0.0	
15	0.0	0.0	0.0	0.0	0.0	
16	0.0	0.0	0.0	0.0	0.0	
17 or older	0.0	0.0	0.0	0.0	0.0	
N of Valid	2955	2811	2572	2006	10344	
N of Miss	169	114	67	35	385	

Table 76: How old were you when you first: got suspended from school?

Response	6	8	10	12	Total
Never	90.1	85.1	82.1	81.3	85.1
10 or younger	6.5	5.1	4.9	3.9	5.2
11	1.9	2.8	2.3	1.3	2.1
12	1.3	3.3	2.4	2.2	2.3
13	0.1	2.9	2.4	2.4	1.9
14	0.1	8.0	3.4	2.7	1.6
15	0.0	0.0	2.1	2.6	1.0
16	0.0	0.0	0.4	2.2	0.5
17 or older	0.0	0.0	0.1	1.3	0.3
N of Valid	3021	2823	2577	2004	10425
N of Miss	103	102	62	37	30

Table 77: How old were you when you first: got arrested?

Response	6	8	10	12	Total
Never	99.2	97.5	95.9	94.6	97.0
10 or younger	0.3	0.3	0.4	0.1	0.3
11	0.3	0.4	0.5	0.1	0.4
12	0.1	0.6	0.4	0.5	0.4
13	0.0	0.9	0.5	0.7	0.5
14	0.0	0.2	0.7	0.8	0.4
15	0.0	0.0	1.1	0.5	0.4
16	0.0	0.0	0.5	1.1	0.3
17 or older	0.0	0.0	0.0	1.3	0.3
N of Valid	3006	2832	2580	2006	10424
N of Miss	118	93	59	35	305

Table 78: How old were you when you first: carried a handgun?

Response	6	8	10	12	Total
Never	95.0	93.7	92.9	93.1	93.8
10 or younger	2.6	2.4	2.2	2.0	2.4
11	1.6	1.2	0.9	0.3	1.1
12	0.6	1.0	0.6	0.7	0.7
13	0.1	1.1	0.9	0.4	0.6
14	0.0	0.4	0.9	0.4	0.4
15	0.0	0.1	1.0	0.8	0.4
16	0.0	0.0	0.5	0.6	0.2
17 or older	0.1	0.0	0.1	1.5	0.4
N of Valid	2984	2812	2567	2003	10366
N of Miss	140	113	72	38	363

Table 79: How old were you when you first: used e-cigarettes, e-cigars, or e-hookahs?

Response	6	8	10	12	Total
Never	97.7	89.6	78.9	70.3	85.6
10 or younger	1.2	1.4	0.5	0.3	0.9
11	0.9	1.7	1.0	0.2	1.0
12	0.2	2.6	1.9	0.9	1.4
13	0.0	3.6	4.5	1.8	2.5
14	0.0	1.0	6.4	4.4	2.7
15	0.0	0.0	5.7	7.5	2.9
16	0.0	0.0	1.0	9.4	2.1
17 or older	0.0	0.0	0.0	5.0	1.0
N of Valid	3005	2828	2573	2002	10408
N of Miss	119	97	66	39	321

Table 80: How old were you when you first: belonged to a gang?

Response	6	8	10	12	Total
Never	97.5	97.0	97.3	98.0	97.4
10 or younger	0.8	0.6	0.6	0.3	0.6
11	1.2	0.3	0.2	0.1	0.5
12	0.3	0.9	0.3	0.3	0.5
13	0.0	1.0	0.5	0.4	0.5
14	0.0	0.2	0.5	0.3	0.2
15	0.0	0.0	0.5	0.3	0.2
16	0.0	0.0	0.2	0.1	0.1
17 or older	0.1	0.0	0.1	0.0	0.1
N of Valid	3002	2818	2574	2003	10397
N of Miss	122	107	65	38	332

Table 81: How old were you when you first: used prescription drugs not prescribed to you?

Response	6	8	10	12	Total
Never	97.8	95.7	88.8	84.6	92.5
10 or younger	1.2	1.1	1.2	0.6	1.1
11	0.7	0.5	0.7	0.3	0.6
12	0.3	1.0	0.9	0.9	0.7
13	0.1	0.9	1.7	1.2	0.9
14	0.0	0.6	2.9	2.4	1.4
15	0.0	0.1	2.9	3.9	1.5
16	0.0	0.0	0.8	3.7	0.9
17 or older	0.0	0.0	0.1	2.2	0.4
N of Valid	3013	2831	2577	2008	10429
N of Miss	111	94	62	33	300

Table 82: How wrong do you think it is for someone your age to: take a handgun to school?

Response	6	8	10	12	Total
Very wrong	90.6	84.4	84.5	86.6	86.6
Wrong	7.2	11.7	10.9	9.2	9.7
A little bit wrong	1.7	2.9	3.1	2.9	2.6
Not at all wrong	0.5	1.0	1.5	1.2	1.0
N of Valid	3056	2879	2592	2012	10539
N of Miss	68	46	47	29	190

Table 83: How wrong do you think it is for someone your age to: steal anything?

Response	6	8	10	12	Total	
Very wrong	76.3	67.9	67.2	71.6	70.9	
Wrong	20.8	25.6	26.8	23.6	24.1	
A little bit wrong	2.4	5.9	5.2	4.4	4.4	
Not at all wrong	0.4	0.7	0.7	0.3	0.6	
N of Valid	3038	2862	2586	2008	10494	
N of Miss	86	63	53	33	235	

Table 84: How wrong do you think it is for someone your age to: pick a fight with someone?

Response	6	8	10	12	Total	
Very wrong	56.6	42.6	38.4	43.6	45.8	
Wrong	29.8	35.1	35.3	33.6	33.3	
A little bit wrong	11.4	18.4	22.2	19.2	17.5	
Not at all wrong	2.1	4.0	4.1	3.5	3.4	
N of Valid	3032	2840	2572	2008	10452	
N of Miss	92	85	67	33	277	

Table 85: How wrong do you think it is for someone your age to: attack someone with the idea of seriously hurting them?

Response	6	8	10	12	Total	
Very wrong	89.1	79.6	72.8	73.8	79.6	
Wrong	7.5	14.9	19.1	19.0	14.6	
A little bit wrong	2.1	4.0	6.1	5.9	4.3	
Not at all wrong	1.2	1.5	1.9	1.3	1.5	
N of Valid	3039	2856	2578	2008	10481	
N of Miss	85	69	61	33	248	

Table 86: How wrong do you think it is for someone your age to: stay away from school all day when their parents think they are at school?

Response	6	8	10	12	Total	
Very wrong	82.4	66.6	53.1	45.0	63.7	
Wrong	13.7	24.1	31.7	32.5	24.5	
A little bit wrong	3.1	7.4	12.9	18.7	9.7	
Not at all wrong	8.0	1.9	2.4	3.8	2.1	
N of Valid	3036	2856	2581	2012	10485	
N of Miss	88	69	58	29	244	

Table 87: How wrong do you think it is for someone your age to: drink beer, wine or hard liquor (for example, vodka, whiskey, or gin) regularly?

Response	6	8	10	12	Total	
Very wrong	90.5	71.6	48.8	38.9	65.2	
Wrong	6.7	16.7	23.0	22.3	16.4	
A little bit wrong	1.9	8.5	20.3	26.3	12.9	
Not at all wrong	0.8	3.1	7.9	12.5	5.4	
N of Valid	3037	2848	2582	2008	10475	
N of Miss	87	77	57	33	254	

Table 88: How wrong do you think it is for someone your age to: smoke cigarettes?

Response	6	8	10	12	Total	
Very wrong	91.4	76.5	57.1	44.6	69.9	
Wrong	6.9	15.2	23.7	22.9	16.4	
A little bit wrong	1.2	5.6	13.4	19.3	8.9	
Not at all wrong	0.5	2.7	5.7	13.2	4.8	
N of Valid	3022	2852	2577	2012	10463	
N of Miss	102	73	62	29	266	

Table 89: How wrong do you think it is for someone your age to: smoke marijuana?

Response	6	8	10	12	Total	
Very wrong	95.3	78.7	56.7	46.5	71.9	
Wrong	3.1	9.6	17.0	17.6	11.1	
A little bit wrong	0.9	6.5	12.9	15.7	8.2	
Not at all wrong	0.7	5.2	13.3	20.1	8.8	
N of Valid	3017	2841	2580	2007	10445	
N of Miss	107	84	59	34	284	

Table 90: How wrong do you think it is for someone your age to: use prescription drugs or non-prescription drugs for the purpose of getting high?

Response	6	8	10	12	Total	
Very wrong	96.5	89.2	80.1	75.4	86.4	
Wrong	2.7	8.0	14.1	17.7	9.8	
A little bit wrong	0.5	1.8	4.1	5.0	2.6	
Not at all wrong	0.3	0.9	1.8	1.9	1.2	
N of Valid	3032	2843	2575	2009	10459	
N of Miss	92	82	64	32	270	

Table 91: How wrong do you think it is for someone your age to: use synthetic marijuana (K2, spice) or bath salts?

Response	6	8	10	12	Total
Very wrong	96.0	89.5	84.7	83.7	89.1
Wrong	3.1	7.9	11.0	12.2	8.1
A little bit wrong	0.5	1.6	2.6	2.8	1.8
Not at all wrong	0.4	1.0	1.6	1.2	1.0
N of Valid	2999	2840	2577	2010	10426
N of Miss	125	85	62	31	303

Table 92: How wrong do you think it is for someone your age to: use LSD, cocaine, amphetamines or another illegal drug?

Response	6	8	10	12	Total
Very wrong	97.8	92.3	87.3	84.9	91.2
Wrong	1.8	5.6	8.8	10.7	6.3
A little bit wrong	0.1	1.4	2.3	3.0	1.6
Not at all wrong	0.3	0.7	1.5	1.4	0.9
N of Valid	3018	2830	2577	2007	1043
N of Miss	106	95	62	34	29

Table 93: How wrong do you think it is for someone your age to: use e-cigarettes, e-cigars or e-hookahs?

Response	6	8	10	12	Total	
Very wrong	91.9	76.9	56.7	45.7	70.2	
Wrong	5.4	11.4	17.7	17.0	12.3	
A little bit wrong	1.9	7.7	15.0	17.9	9.8	
Not at all wrong	0.8	4.0	10.6	19.5	7.7	
N of Valid	3016	2826	2580	2009	10431	
N of Miss	108	99	59	32	298	

Table 94: At school during the past 12 months, did you receive help from the resource teacher, speech therapist or other special education teacher?

Response	6	8	10	12	Total	
No	76.7	85.6	89.8	91.5	85.2	
Yes	23.3	14.4	10.2	8.5	14.8	
N of Valid	2716	2516	2324	1785	9341	
N of Miss	408	409	315	256	1388	

Table 95: How many times in the past year (12 months) have you: been suspended from school?

Response	6	8	10	12	Total
Never	94.1	91.6	92.3	94.0	93.0
1 to 2 times	5.0	7.1	6.7	4.9	6.0
3 to 5 times	0.5	8.0	0.7	0.7	0.7
6 to 9 times	0.3	0.2	0.2	0.1	0.2
10 to 19 times	0.0	0.1	0.0	0.1	0.1
20 to 29 times	0.0	0.1	0.1	0.1	0.1
30 to 39 times	0.0	0.0	0.0	0.0	0.0
40+ times	0.0	0.1	0.0	0.1	0.0
N of Valid	3039	2850	2581	2000	10470
N of Miss	85	75	58	41	259

Table 96: How many times in the past year (12 months) have you: carried a handgun?

Response	6	8	10	12	Total
Never	95.1	94.0	94.1	94.3	94.4
1 to 2 times	2.6	2.6	2.2	1.8	2.4
3 to 5 times	0.7	1.2	1.0	1.0	1.0
6 to 9 times	0.5	0.7	0.5	8.0	0.6
10 to 19 times	0.3	0.5	0.7	0.5	0.5
20 to 29 times	0.1	0.1	0.2	0.2	0.2
30 to 39 times	0.0	0.0	0.2	0.2	0.1
40+ times	0.6	8.0	1.1	1.1	0.9
N of Valid	3019	2819	2577	2001	10416
N of Miss	105	106	62	40	313

Table 97: How many times in the past year (12 months) have you: sold illegal drugs?

Response	6	8	10	12	Total
Never	100.0	98.4	95.9	94.0	97.4
1 to 2 times	0.0	1.1	1.5	1.8	1.0
3 to 5 times	0.0	0.2	0.8	1.1	0.5
6 to 9 times	0.0	0.1	0.4	1.2	0.4
10 to 19 times	0.0	0.0	0.4	0.5	0.2
20 to 29 times	0.0	0.0	0.3	0.5	0.2
30 to 39 times	0.0	0.0	0.2	0.1	0.1
40+ times	0.0	0.2	0.5	1.0	0.4
N of Valid	2986	2813	2560	1990	10349
N of Miss	138	112	79	51	380

Table 98: How many times in the past year (12 months) have you: stolen or tried to steal a motor vehicle such as a car or motorcycle?

Response	6	8	10	12	Total
Never	99.4	99.1	99.0	99.1	99.1
1 to 2 times	0.6	0.7	0.5	0.7	0.6
3 to 5 times	0.0	0.0	0.2	0.0	0.0
6 to 9 times	0.0	0.1	0.2	0.0	0.1
10 to 19 times	0.0	0.0	0.0	0.0	0.0
20 to 29 times	0.0	0.0	0.0	0.1	0.0
30 to 39 times	0.0	0.0	0.0	0.0	0.0
40+ times	0.0	0.0	0.1	0.1	0.1
N of Valid	3009	2819	2569	1999	10396
N of Miss	115	106	70	42	333

Table 99: How many times in the past year (12 months) have you: participated in clubs, organizations or activities at school?

Response	6	8	10	12	Total	
Never	29.6	27.6	23.4	25.7	26.8	
1 to 2 times	26.2	18.3	13.5	10.8	18.0	
3 to 5 times	14.1	14.7	12.8	11.9	13.5	
6 to 9 times	7.7	8.3	9.1	8.3	8.3	
10 to 19 times	6.1	6.4	8.7	8.7	7.3	
20 to 29 times	3.3	5.3	6.5	6.3	5.2	
30 to 39 times	1.8	2.3	3.2	3.5	2.6	
40+ times	11.1	17.1	22.9	24.8	18.3	
N of Valid	2991	2823	2568	1991	10373	
N of Miss	133	102	71	50	356	

Table 100: How many times in the past year (12 months) have you: been arrested?

Response	6	8	10	12	Total
Never	99.3	98.0	97.1	97.0	98.0
1 to 2 times	0.6	1.6	2.1	2.6	1.6
3 to 5 times	0.0	0.2	0.3	0.3	0.2
6 to 9 times	0.0	0.1	0.2	0.1	0.1
10 to 19 times	0.0	0.0	0.0	0.1	0.0
20 to 29 times	0.0	0.0	0.1	0.0	0.0
30 to 39 times	0.0	0.0	0.0	0.0	0.0
40+ times	0.1	0.0	0.1	0.1	0.1
N of Valid	3008	2813	2571	1996	10388
N of Miss	116	112	68	45	341

Table 101: How many times in the past year (12 months) have you: attacked someone with the idea of seriously hurting them?

Response	6	8	10	12	Total
Never	93.4	92.9	91.0	93.6	92.7
1 to 2 times	4.5	5.2	6.0	5.1	5.1
3 to 5 times	1.1	1.1	1.6	0.8	1.
6 to 9 times	0.2	0.5	0.7	0.3	C
10 to 19 times	0.3	0.1	0.2	0.1	
20 to 29 times	0.0	0.0	0.1	0.1	
30 to 39 times	0.1	0.1	0.0	0.1	
40+ times	0.4	0.2	0.4	0.1	
N of Valid	3016	2820	2576	1997	
N of Miss	108	105	63	44	

Table 102: How many times in the past year (12 months) have you: been drunk or high at school?

Response	6	8	10	12	Total
Never	99.2	96.0	89.4	87.6	93.7
1 to 2 times	0.6	2.7	5.8	5.4	3.4
3 to 5 times	0.1	0.5	1.9	1.6	0.9
6 to 9 times	0.1	0.2	8.0	1.5	0.6
10 to 19 times	0.0	0.2	0.5	1.2	0.4
20 to 29 times	0.0	0.1	0.3	0.7	0.2
30 to 39 times	0.0	0.1	0.2	0.4	0.1
40+ times	0.0	0.1	1.1	1.8	0.6
N of Valid	3014	2814	2578	1998	10404
N of Miss	110	111	61	43	325

Table 103: How many times in the past year (12 months) have you: taken a handgun to school?

Response	6	8	10	12	Total
Never	99.9	99.9	99.5	99.4	99.7
1 to 2 times	0.1	0.1	0.2	0.2	0.1
3 to 5 times	0.0	0.0	0.0	0.0	0.0
6 to 9 times	0.0	0.0	0.1	0.2	0.1
10 to 19 times	0.0	0.1	0.0	0.1	0.0
20 to 29 times	0.0	0.0	0.0	0.0	0.0
30 to 39 times	0.0	0.0	0.0	0.0	0.0
40+ times	0.0	0.0	0.2	0.1	C
N of Valid	2995	2813	2576	1996	10
N of Miss	129	112	63	45	

Table 104: Are you currently on probation, or assigned a probation officer with Juvenile Court?

Response	6	8	10	12	Total	
No	98.9	98.3	97.5	97.9	98.2	
Yes	1.1	1.7	2.5	2.1	1.8	
N of Valid	2720	2595	2432	1874	9621	
N of Miss	404	330	207	167	1108	

Table 105: Have you ever belonged to a gang?

Response	6	8	10	12	Total	
No	95.3	94.2	95.7	95.6	95.2	
No, but would like to	1.3	2.0	1.0	1.5	1.4	
Yes, in the past	2.0	2.3	1.9	1.8	2.0	
Yes, belong now	1.2	1.3	1.4	1.0	1.3	
Yes, but would like to get out	0.1	0.2	0.1	0.0	0.1	
N of Valid	3053	2863	2589	2004	10509	
N of Miss	71	62	50	37	220	

Table 106: If you have ever belonged to a gang, did that gang have a name?

Response	6	8	10	12	Total
No	8.4	8.3	9.0	10.2	8.8
Yes	2.9	3.0	3.2	2.7	3.0
I have never belonged to a gang	88.7	88.7	87.9	87.0	88.2
N of Valid	3021	2831	2561	1973	10386
N of Miss	103	94	78	68	34

Table 107: You are at a party at someone's house, and one of your friends offers you a drink containing alcohol. What would you say or do?

Response	6	8	10	12	Total
Drink it	3.9	15.0	31.3	42.3	21.1
Tell your friend, 'No thanks, I don't drink'	50.1	43.7	33.1	25.5	39.5
and suggest that you and your friend go					
and do something else					
Just say, 'No thanks' and walk away	29.2	27.9	26.9	25.6	27.6
Make up a good excuse, tell your friend	16.7	13.4	8.7	6.5	11.9
you had something else to do, and leave					
N of Valid	3014	2839	2572	1993	10418
N of Miss	110	86	67	48	311

Table 108: How often do you attend religious services or activities?

Response	6	8	10	12	Total	
Never	16.2	12.5	13.5	19.1	15.1	
Rarely	17.4	17.7	21.9	25.1	20.1	
1-2 Times a Month	11.0	12.3	13.1	16.4	12.9	
About Once a Week or More	55.4	57.5	51.6	39.5	52.0	
N of Valid	2967	2843	2580	1998	10388	
N of Miss	157	82	59	43	341	

Table 109: I think sometimes it's okay to cheat at school.

Response	6	8	10	12	Total
NO!	71.6	44.0	22.6	20.8	42.3
no	23.5	40.5	40.7	37.1	35.0
yes	4.4	13.8	30.4	35.6	19.3
YES!	0.5	1.8	6.3	6.5	3.4
N of Valid	3040	2857	2582	1995	10474
N of Miss	84	68	57	46	255

Table 110: It is important to think before you act.

Response	6	8	10	12	Total	
NO!	2.0	1.9	1.5	1.8	1.8	
no	1.9	3.4	3.1	2.1	2.6	
yes	23.7	35.8	40.0	39.8	34.1	
YES!	72.4	58.9	55.3	56.3	61.4	
N of Valid	3018	2839	2580	1992	10429	
N of Miss	106	86	59	49	300	

Table 111: Sometimes I think that life is not worth it.

Response	6	8	10	12	Total	
NO!	59.0	47.7	40.8	39.5	47.7	
no	21.9	22.9	25.7	27.2	24.1	
yes	13.6	19.5	22.3	24.1	19.4	
YES!	5.6	10.0	11.2	9.2	8.8	
N of Valid	2970	2803	2567	1989	10329	
N of Miss	154	122	72	52	400	

Table 112: At times I think I am no good at all.

Response	6	8	10	12	Total
NO!	37.7	34.2	28.2	28.1	32.5
no	24.5	25.0	26.2	27.6	25.7
yes	27.9	28.1	32.0	32.2	29.8
YES!	10.0	12.7	13.5	12.1	12.0
N of Valid	2985	2816	2569	1987	10357
N of Miss	139	109	70	54	372

Table 113: All in all, I am inclined to think that I am a failure.

Response	6	8	10	12	Total	
NO!	55.0	47.6	40.5	38.7	46.2	
no	27.0	27.9	32.6	36.7	30.5	
yes	13.0	15.4	18.1	17.3	15.7	
YES!	5.0	9.2	8.9	7.2	7.6	
N of Valid	2975	2813	2565	1991	10344	
N of Miss	149	112	74	50	385	

Table 114: In the past year, have you felt depressed or sad MOST days, even if you felt okay sometimes?

Response	6	8	10	12	Total	
NO!	37.3	36.2	30.0	30.3	33.8	
no	24.3	24.1	26.3	28.6	25.5	
yes	25.3	23.4	27.0	25.7	25.3	
YES!	13.2	16.3	16.8	15.4	15.4	
N of Valid	2978	2823	2570	1993	10364	
N of Miss	146	102	69	48	365	

Table 115: It is all right to beat up people if they start the fight.

Response	6	8	10	12	Total	
NO!	51.8	33.1	24.8	24.5	34.8	
no	21.6	24.3	24.6	23.2	23.4	
yes	15.7	24.0	27.6	28.8	23.4	
YES!	10.9	18.6	23.0	23.5	18.4	
N of Valid	3003	2826	2567	1990	10386	
N of Miss	121	99	72	51	343	

Table 116: I think it is okay to take something without asking if you can get away with it.

Response	6	8	10	12	Total	
NO!	82.4	68.8	61.2	60.5	69.3	
no	15.8	27.4	34.3	34.6	27.1	
yes	1.4	3.1	3.9	4.1	3.0	
YES!	0.4	8.0	0.6	0.7	0.6	
N of Valid	3005	2833	2564	1989	10391	
N of Miss	119	92	75	52	338	

Table 117: Where do you get the most information about living a drug and alcohol free life? Parents/guardians

Response	6	8	10	12	Total	
All the time	57.9	53.0	48.0	41.2	50.9	
Most	18.1	21.3	23.0	23.8	21.3	
Some	12.2	15.2	18.2	21.4	16.3	
Very little	11.8	10.5	10.8	13.7	11.5	
N of Valid	2913	2800	2550	1973	10236	
N of Miss	211	125	89	68	493	

Table 118: Where do you get the most information about living a drug and alcohol free life? Friends

Response	6	8	10	12	Total	
All the time	21.5	16.0	11.2	12.0	15.5	
Most	15.2	15.7	15.1	14.8	15.2	
Some	22.9	28.3	31.5	28.8	27.7	
Very little	40.4	40.1	42.2	44.4	41.5	
N of Valid	2827	2751	2529	1968	10075	
N of Miss	297	174	110	73	654	

Table 119: Where do you get the most information about living a drug and alcohol free life? Family members

Response	6	8	10	12	Total	
All the time	50.8	43.4	36.2	30.2	41.1	
Most	19.3	22.4	22.0	23.0	21.6	
Some	15.3	19.5	24.0	24.1	20.3	
Very little	14.6	14.7	17.8	22.7	17.0	
N of Valid	2852	2768	2528	1972	10120	
N of Miss	272	157	111	69	609	

Table 120: Where do you get the most information about living a drug and alcohol free life? School

Response	6	8	10	12	Total	
All the time	63.8	59.1	44.3	38.8	52.8	
Most	17.1	19.4	25.3	24.7	21.2	
Some	9.0	12.5	19.4	23.3	15.3	
Very little	10.2	9.1	10.9	13.2	10.6	
N of Valid	2879	2773	2530	1970	10152	
N of Miss	245	152	109	71	577	

Table 121: Where do you get the most information about living a drug and alcohol free life? Internet

Response	6	8	10	12	Total	
All the time	18.3	14.9	11.7	12.5	14.6	
Most	12.1	12.5	12.1	12.1	12.2	
Some	19.6	26.6	29.6	29.3	26.0	
Very little	50.0	46.0	46.6	46.1	47.3	
N of Valid	2786	2738	2521	1966	10011	
N of Miss	338	187	118	75	718	

Table 122: Where do you get the most information about living a drug and alcohol free life? TV

Response	6	8	10	12	Total	
All the time	24.6	18.9	13.2	14.1	18.1	
Most	15.5	15.5	13.6	13.3	14.6	
Some	23.4	29.4	33.3	31.3	29.1	
Very little	36.5	36.2	39.8	41.4	38.2	
N of Valid	2802	2740	2525	1962	10029	
N of Miss	322	185	114	79	700	

Table 123: Where do you get the most information about living a drug and alcohol free life? Social media

Response	6	8	10	12	Total	
All the time	17.2	13.9	11.0	12.7	13.8	
Most	10.2	11.0	11.1	10.2	10.6	
Some	18.3	25.1	28.1	28.3	24.6	
Very little	54.3	50.1	49.8	48.8	50.9	
N of Valid	2738	2692	2508	1962	9900	
N of Miss	386	233	131	79	829	

Table 124: How much do you think people risk harming themselves (physically or in other ways) if they: smoked one or more packs of cigarettes per day?

Response	6	8	10	12	Total	
No risk	9.5	6.0	5.2	5.0	6.6	
Slight risk	6.3	7.2	8.3	7.9	7.3	
Moderate risk 1	17.2	20.8	21.7	21.0	20.0	
Great risk 6	57.0	66.1	64.8	66.0	66.0	
N of Valid	973	2820	2539	1976	10308	
N of Miss	151	105	100	65	421	

Table 125: How much do you think people risk harming themselves (physically or in other ways) if they: try marijuana once or twice?

Response	6	8	10	12	Total	
No risk	12.1	18.9	33.2	43.9	25.3	
Slight risk	20.7	27.0	29.2	27.0	25.7	
Moderate risk	25.5	21.9	17.4	13.7	20.2	
Great risk	41.7	32.2	20.2	15.5	28.7	
N of Valid	2924	2797	2530	1970	10221	
N of Miss	200	128	109	71	508	

Table 126: How much do you think people risk harming themselves (physically or in other ways) if they: smoke marijuana once or twice a week?

Response	6	8	10	12	Total	
No risk	10.7	14.2	22.7	31.5	18.7	
Slight risk	7.8	14.2	20.3	23.3	15.7	
Moderate risk	20.2	24.2	24.0	20.4	22.3	1
Great risk	61.3	47.4	33.0	24.8	43.4	
N of Valid	2878	2764	2515	1962	10119	
N of Miss	246	161	124	79	610	

Table 127: How much do you think people risk harming themselves (physically or in other ways) if they: take one or two drinks of an alcoholic beverage (beer, wine, liquor) nearly every day?

Response	6	8	10	12	Total	
No risk	11.9	10.8	11.0	12.8	11.5	
Slight risk	15.6	18.8	23.2	25.5	20.3	
Moderate risk	24.7	28.3	30.2	29.7	28.0	
Great risk	47.8	42.2	35.6	31.9	40.2	
N of Valid	2942	2799	2545	1972	10258	
N of Miss	182	126	94	69	471	

Table 128: How much do you think people risk harming themselves (physically or in other ways) if they: have five or more drinks of an alcoholic beverage once or twice a weekend?

Response	6	8	10	12	Total
No risk	10.8	7.9	7.1	9.4	8.8
Slight risk	9.7	11.1	15.7	19.0	13.4
Moderate risk	21.6	25.7	30.2	30.2	26.5
Great risk	57.9	55.3	47.0	41.3	51.3
N of Valid	2950	2795	2536	1974	10255
N of Miss	174	130	103	67	474

Table 129: How much do you think people risk harming themselves (physically or in other ways) if they: use prescription drugs that are not prescribed to them?

Response	6	8	10	12	Total	
No risk	9.0	5.6	4.1	4.1	5.9	
Slight risk	4.7	5.4	7.9	7.0	6.1	
Moderate risk	14.3	17.4	20.4	21.1	18.0	
Great risk	71.9	71.5	67.6	67.9	70.0	
N of Valid	2951	2794	2536	1973	10254	
N of Miss	173	131	103	68	475	

Table 130: How much do you think people risk harming themselves (physically or in other ways) if they: use non-prescription drugs to get high?

Response	6	8	10	12	Total	
No risk	9.4	5.6	4.1	4.1	6.0	
Slight risk	2.5	4.0	6.7	5.5	4.5	
Moderate risk	11.7	15.3	19.1	20.9	16.3	
Great risk	76.4	75.1	70.1	69.5	73.2	
N of Valid	2941	2787	2538	1975	10241	
N of Miss	183	138	101	66	488	

Table 131: How much do you think people risk harming themselves (physically or in other ways) if they: use e-cigarettes, e-cigars, or e-hookahs?

Response	6	8	10	12	Total	
No risk	12.0	13.3	19.5	25.8	16.9	
Slight risk	13.6	22.8	31.8	31.7	24.1	
Moderate risk	23.0	24.0	22.1	19.9	22.4	1
Great risk	51.5	39.8	26.6	22.6	36.5	
N of Valid	2919	2788	2533	1976	10216	
N of Miss	205	137	106	65	513	

Table 132: Have you ever used smokeless tobacco (chew, snuff, plug, dipping tobacco, or chewing tobacco)?

Response	6	8	10	12	Total	
Never	94.3	87.2	78.0	72.5	84.2	
Once or Twice	4.3	7.8	11.4	11.9	8.5	
Once in a while but not regularly	0.7	2.2	3.5	4.9	2.6	
Regularly in the past	0.5	1.3	2.9	3.9	2.0	
Regularly now	0.2	1.4	4.1	6.8	2.8	
N of Valid	3007	2817	2553	1978	10355	
N of Miss	117	108	86	63	374	

Table 133: How often have you used smokeless tobacco during the past 30 days?

Response	6	8	10	12	Total
Not at all	99.0	95.7	91.0	87.0	93.8
Once or twice	0.7	2.1	3.5	3.5	2.3
Once or twice per week	0.0	0.6	0.9	1.5	0.7
Three to five times per week	0.0	0.6	0.5	1.0	0.5
About once a day	0.0	0.4	0.8	1.1	0.5
More than once a day	0.2	0.5	3.3	6.0	2.1
N of Valid	3003	2809	2550	1977	10339
N of Miss	121	116	89	64	390

Table 134: Have you ever smoked cigarettes?

Response	6	8	10	12	Total
Never	92.4	83.4	69.8	57.0	77.6
Once or Twice	6.1	10.1	15.6	15.2	11.3
Once in a while but not regularly	0.6	3.0	7.4	13.0	5.3
Regularly in the past	0.7	2.2	3.3	6.2	2
Regularly now	0.1	1.3	3.9	8.6	
N of Valid	2997	2804	2554	1978	
N of Miss	127	121	85	63	

Table 135: How frequently have you smoked cigarettes during the past 30 days?

Response	6	8	10	12	Total
Not at all	99.0	95.7	89.3	79.4	92.0
Less than one cigarette per day	0.7	2.6	6.0	9.4	4.2
One to five cigarettes per day	0.2	1.2	3.0	6.5	2.4
About one-half pack per day	0.1	0.3	0.9	2.8	0.9
About one pack per day	0.0	0.0	0.3	1.1	0.3
About one and one-half packs per day	0.0	0.1	0.2	0.4	0.2
Two packs or more per day	0.0	0.0	0.2	0.4	0.1
N of Valid	2994	2812	2547	1975	10328
N of Miss	130	113	92	66	401

Table 136: Which statement best describes rules about smoking inside your home or your family cars?

Response	6	8	10	12	Total	
Smoking is not allowed anywhere inside	65.1	64.0	64.4	66.1	64.8	
your home or cars						
Smoking is allowed in some places and at	11.5	12.5	13.1	14.8	12.8	
some times or in some cars						
Smoking is allowed anywhere inside the	2.5	4.5	4.4	4.2	3.8	
home or cars						
There are no rules about smoking inside	3.7	6.2	7.0	6.9	5.8	
the home or cars						
I don't know	17.2	12.8	11.1	8.0	12.7	
N of Valid	2956	2795	2541	1970	10262	
N of Miss	168	130	98	71	467	

Table 137: Have you ever used e-cigarettes, e-cigars, or e-hookahs?

Response	6	8	10	12	Total	
Never	95.9	87.1	71.9	60.6	80.8	
Once or Twice	3.2	7.0	14.1	16.8	9.5	
Once in a while but not regularly	0.5	3.2	7.7	12.1	5.2	
Regularly in the past	0.2	1.8	4.3	6.9	2.9	
Regularly now	0.1	0.9	2.1	3.6	1.5	
N of Valid	2951	2800	2544	1972	10267	
N of Miss	173	125	95	69	462	

Table 138: How frequently have you used e-cigarettes, e-cigars, or e-hookahs?

Response	6	8	10	12	Total
Not at all	98.8	94.1	87.0	78.9	90.8
Less than 10 puffs per day	0.8	4.0	8.1	12.3	5.7
10 to 50 puffs per day	0.2	1.1	2.6	4.8	2.0
About one-half cartomiser per day	0.1	0.4	0.8	1.8	0.7
About one cartomiser per day	0.0	0.3	0.6	1.2	0.5
About one and one-half cartomisers per	0.0	0.1	0.2	0.5	0.2
day					
Two cartomisers or more per day	0.1	0.1	0.6	0.5	0.3
N of Valid	2928	2783	2522	1962	10195
N of Miss	196	142	117	79	534

Table 139: During this school year, were you taught in any of your classes about the dangers of tobacco use?

Response	6	8	10	12	Total	
Never	17.2	20.0	32.0	42.3	26.5	
Rarely	13.4	15.8	19.8	21.7	17.2	
Sometimes	22.4	24.7	26.8	21.5	23.9	
Often	26.3	22.3	14.1	10.1	19.1	
Almost always	20.7	17.2	7.3	4.5	13.3	
N of Valid	2899	2770	2503	1958	10130	
N of Miss	225	155	136	83	599	

Table 140: During the past 12 months, have you participated in any community activities to discourage people your age from using cigarettes, chewing tobacco, snuff, dip or cigars, e-cigarettes, e-cigars, or e-hookahs?

Response	6	8	10	12	Total	 		
Never	58.9	58.8	68.2	74.5	64.2			
Rarely	13.5	16.7	15.1	11.5	14.4			
Sometimes	13.1	14.1	10.1	8.7	11.8			
Often	7.9	6.0	3.7	3.4	5.5			
Almost always	6.6	4.4	2.9	2.0	4.2			
N of Valid	2840	2760	2510	1957	10067			
N of Miss	284	165	129	84	662			

Table 141: Think back over the last two weeks. How many times have you had five or more alcoholic drinks in a row?

Response	6	8	10	12	Total
None	98.4	93.9	86.4	79.6	90.6
Once	1.0	2.8	5.2	6.0	3.5
Twice	0.4	1.8	3.5	6.1	2.6
3-5 times	0.2	1.1	2.7	4.9	2.0
6-9 times	0.0	0.3	8.0	1.3	0.5
10 or more times	0.1	0.1	1.3	2.1	0.8
N of Valid	2923	2782	2519	1961	10185
N of Miss	201	143	120	80	54

Table 142: During the past 30 days, how many times did you ride in a car or other vehicle driven by someone who had been drinking alcohol or using drugs to get high?

Response	6	8	10	12	Total
0 times	92.1	90.0	85.8	83.8	88.3
1 time	4.0	4.3	6.0	5.7	4.9
2 or 3 times	1.8	2.8	4.8	5.5	3.5
4 or 5 times	0.6	0.8	1.2	1.6	1.0
6 or more times	1.5	2.1	2.3	3.4	2.2
N of Valid	2902	2768	2510	1955	10135
N of Miss	222	157	129	86	594

Table 143: During the past 30 days, how many times did you drive a car or other vehicle when you had been drinking alcohol or using drugs to get high?

Response	6	8	10	12	Total	
I did not drive a car in the past 30 days	50.2	57.1	38.1	19.6	43.0	
0 times	48.8	41.2	58.1	71.8	53.6	
1 time	0.6	0.7	1.8	3.2	1.4	
2 or 3 times	0.2	0.4	0.7	2.5	0.8	
4 or 5 times	0.1	0.3	0.4	0.9	0.4	
6 or more times	0.1	0.1	1.0	2.1	0.7	
N of Valid	2774	2674	2474	1948	9870	
N of Miss	350	251	165	93	859	

Table 144: If you drank alcohol (not just a sip or taste) in the past year, how did you usually get it?

Response	6	8	10	12	Total	
I did not drink alcohol in the past year	94.5	85.5	66.3	52.1	76.9	
I bought it myself with a fake ID	0.0	0.1	0.2	0.5	0.2	
I bought it myself without a fake ID	0.0	0.1	0.2	0.7	0.2	
I got it from someone I know age $21\ \mathrm{or}$	0.8	2.8	10.5	21.9	7.8	
older						
I got it from someone I know under age	0.2	1.3	5.0	6.4	2.9	
21						
I got it from my brother or sister	0.3	0.7	1.1	1.5	0.8	
I got it from home with my parents' per-	1.0	2.6	4.5	5.8	3.2	
mission						
I got it from home without my parents'	0.4	2.7	3.7	1.8	2.1	
permission						
I got it from another relative	0.3	8.0	1.5	1.0	0.9	
A stranger bought it for me	0.1	0.3	0.5	0.9	0.4	
I took it from a store or shop	0.0	0.0	0.0	0.1	0.0	
Other	2.3	3.2	6.5	7.4	4.6	
N of Valid	2871	2714	2468	1931	9984	
N of Miss	253	211	171	110	745	

Table 145: If you drank alcohol (not just a sip or taste) in the past year, where did you usually drink it?

Response	6	8	10	12	Total
I did not drink alcohol in the past year	96.2	86.2	66.9	52.6	77.8
At my home	1.8	6.4	11.8	13.2	7.8
At someone else's home	1.2	5.4	16.4	26.5	11.0
At an open area like a park, beach, field,	0.3	1.1	3.4	5.9	2.3
back road, woods, or a street corner					
At a sporting event or concert	0.1	0.2	0.2	0.4	0.2
At a restaurant, bar, or a nightclub	0.0	0.1	0.3	0.5	0.2
At an empty building or a construction	0.1	0.1	0.2	0.2	0.1
site					
At a hotel/motel	0.1	0.1	0.1	0.3	0.1
An a car	0.2	0.2	0.4	0.3	0.3
At school	0.0	0.2	0.2	0.2	0.2
N of Valid	2851	2699	2459	1912	9921
N of Miss	273	226	180	129	808

Table 146: How do you feel about someone your age having one or two drinks of an alcoholic beverage nearly every day?

Response	6	8	10	12	Total	
Neither approve nor disapprove	18.5	25.5	30.8	38.1	27.3	
Somewhat disapprove	6.0	12.9	22.3	22.5	15.1	
Strongly disapprove	62.7	52.3	38.6	33.3	48.1	
Don't know or can't say	12.8	9.3	8.4	6.1	9.5	
N of Valid	2833	2702	2494	1938	9967	
N of Miss	291	223	145	103	762	

Table 147: On how many occasions have you had alcoholic beverages (beer, wine or hard liquor) to drink in your lifetime - more than just a few sips?

Response 6	8	10	12	Total	
0 91.2	77.3	56.8	41.6	69.4	
1-2 5.9	11.1	13.6	12.6	10.5	
3-5 1.7	4.8	9.1	10.3	6.0	
6-9 0.6	2.3	5.1	7.2	3.4	
10-19 0.2	1.9	5.9	9.2	3.8	
20-39 0.1	1.0	4.1	6.5	2.6	
40 0.3	1.5	5.3	12.6	4.2	
N of Valid 2930	2784	2516	1949	10179	
N of Miss 194	141	123	92	550	

Table 148: On how many occasions have you drunk one of more drinks of an alcoholic beverage during the past 30 days?

Response	6	8	10	12	Total
0	98.8	93.3	81.9	72.2	88.0
1-2	1.1	4.6	9.6	13.1	6.5
3-5	0.1	0.9	4.3	5.9	2.5
6-9	0.0	0.7	2.3	4.0	1.5
10-19	0.1	0.3	0.8	2.4	0.8
20-39	0.0	0.1	0.4	8.0	0.3
40	0.0	0.1	0.6	1.6	0.5
N of Valid	2907	2777	2498	1943	10125
N of Miss	217	148	141	98	604

Table 149: On how many occasions have you used marijuana (grass, pot) or hashish (hash, hash oil) in your lifetime?

Response	6	8	10	12	Total	
0	98.7	92.1	79.7	66.0	85.9	
1-2	0.8	3.1	6.0	7.5	4.0	
3-5	0.3	1.3	2.7	5.1	2.1	
6-9	0.1	0.7	1.7	3.2	1.2	
10-19	0.1	0.6	1.9	3.7	1.4	
20-39	0.0	0.8	1.8	3.2	1.3	
40	0.1	1.4	6.3	11.3	4.1	
N of Valid	2915	2766	2490	1936	10107	
N of Miss	209	159	149	105	622	

Table 150: On how many occasions have you used marijuana (grass, pot) or hashish (hash, hash oil) during the past 30 days?

Response	6	8	10	12	Total
0	99.7	96.8	90.2	85.6	93.8
1-2	0.2	1.6	3.7	4.9	2.4
3-5	0.0	0.6	1.6	1.7	0.9
6-9	0.0	0.3	0.8	1.5	0.6
10-19	0.0	0.2	1.1	1.3	0.6
20-39	0.0	0.1	0.8	1.1	0.4
40	0.0	0.3	1.8	3.9	1.3
N of Valid	2903	2760	2500	1933	10096
N of Miss	221	165	139	108	633

Table 151: On how many occasions have you used LSD or other psychedelics in your lifetime?

Response	6	8	10	12	Total
0	99.9	99.4	98.0	95.1	98.4
1-2	0.1	0.5	1.3	3.0	1.1
3-5	0.0	0.1	0.4	1.2	0.3
6-9	0.0	0.0	0.1	0.3	0.1
10-19	0.0	0.0	0.2	0.1	0.1
20-39	0.0	0.0	0.0	0.1	0.0
40	0.0	0.0	0.0	0.2	0.0
N of Valid	2870	2764	2507	1942	10083
N of Miss	254	161	132	99	646

Table 152: On how many occasions have you used LSD or other psychedelics during the past 30 days?

Response	6	8	10	12	Total
0	99.9	99.8	99.5	98.6	99.5
1-2	0.1	0.2	0.3	1.1	0.
3-5	0.0	0.0	0.1	0.2	(
6-9	0.0	0.0	0.1	0.1	
10-19	0.0	0.0	0.0	0.0	
20-39	0.0	0.0	0.0	0.0	
40	0.0	0.0	0.0	0.0	
N of Valid	2874	2760	2498	1941	
N of Miss	250	165	141	100	

Table 153: On how many occasions have you used cocaine or crack in your lifetime?

Response	6	8	10	12	Total
0	99.8	99.2	98.9	97.6	99.0
1-2	0.2	0.4	0.8	1.4	0.6
3-5	0.0	0.3	0.2	0.4	0.2
6-9	0.0	0.0	0.0	0.2	0.0
10-19	0.0	0.1	0.0	0.2	0.1
20-39	0.0	0.0	0.0	0.1	0.0
40	0.0	0.0	0.1	0.2	0.1
N of Valid	2890	2762	2505	1943	10100
N of Miss	234	163	134	98	629

Table 154: On how many occasions have you used cocaine or crack during the past 30 days?

Response	6	8	10	12	Total	
0	99.9	99.9	99.7	99.2	99.7	
1-2	0.1	0.1	0.2	0.6	0.2	
3-5	0.0	0.0	0.0	0.1	0.0	
6-9	0.0	0.0	0.0	0.1	0.0	
10-19	0.0	0.0	0.0	0.1	0.0	
20-39	0.0	0.0	0.0	0.0	0.0	
40	0.0	0.0	0.1	0.0	0.0	
N of Valid	2883	2739	2496	1939	10057	
N of Miss	241	186	143	102	672	

Table 155: On how many occasions have you sniffed glue, breathed the contents of an aerosol spray can, or inhaled other gases or sprays, in order to get high in your lifetime?

Response	6	8	10	12	Total
0	96.0	94.1	93.8	95.1	94.8
1-2	2.8	3.2	3.9	2.1	3.0
3-5	0.4	0.9	1.0	1.4	0.
6-9	0.3	0.5	0.4	0.8	
10-19	0.3	0.4	0.4	0.2	
20-39	0.1	0.2	0.2	0.1	
40	0.2	0.6	0.3	0.4	
N of Valid	2897	2767	2507	1940	
N of Miss	227	158	132	101	

Table 156: On how many occasions have you sniffed glue, breathed the contents of an aerosol spray can, or inhaled other gases or sprays, in order to get high during the past 30 days?

Response	6	8	10	12	Total
0	98.4	97.6	98.4	99.2	98.3
1-2	1.2	1.2	1.0	0.4	1.0
3-5	0.1	0.5	0.3	0.2	0.3
6-9	0.1	0.3	0.1	0.1	0
10-19	0.1	0.2	0.0	0.1	
20-39	0.0	0.1	0.0	0.0	
40	0.1	0.0	0.1	0.1	
N of Valid	2893	2765	2500	1937	
N of Miss	231	160	139	104	

Table 157: On how many occasions have you used Daztrex in your lifetime?

Response	6	8	10	12	Total
0	100.0	100.0	100.0	100.0	100.0
1-2	0.0	0.0	0.0	0.0	0.0
3-5	0.0	0.0	0.0	0.0	0.0
6-9	0.0	0.0	0.0	0.0	0.
10-19	0.0	0.0	0.0	0.0	0
20-39	0.0	0.0	0.0	0.0	(
40	0.0	0.0	0.0	0.0	
N of Valid	2856	2758	2498	1939	
N of Miss	268	167	141	102	

Table 158: On how many occasions have you used Daztrex during the past 30 days?

Response	6	8	10	12	Total
0	100.0	100.0	100.0	100.0	100.0
1-2	0.0	0.0	0.0	0.0	0.0
3-5	0.0	0.0	0.0	0.0	0.0
6-9	0.0	0.0	0.0	0.0	0.0
10-19	0.0	0.0	0.0	0.0	0.0
20-39	0.0	0.0	0.0	0.0	0.0
40	0.0	0.0	0.0	0.0	0.0
N of Valid	2834	2747	2501	1937	10019
N of Miss	290	178	138	104	710

Table 159: On how many occasions have you used synthetic marijuana (K2, spice) in your lifetime?

Response	6	8	10	12	Total
0	99.6	98.5	97.3	95.0	97.8
1-2	0.3	0.9	1.4	2.7	1.2
3-5	0.1	0.2	0.5	1.3	0.5
6-9	0.0	0.1	0.4	0.1	0.1
10-19	0.0	0.1	0.2	0.3	0.1
20-39	0.0	0.1	0.1	0.2	0.1
40	0.0	0.1	0.2	0.4	0.1
N of Valid	2869	2746	2502	1936	10053
N of Miss	255	179	137	105	67

Table 160: On how many occasions have you used synthetic marijuana (K2, spice) during the past 30 days?

Response	6	8	10	12	Total
0	99.9	99.5	99.3	99.4	99.5
1-2	0.1	0.5	0.4	0.4	0.3
3-5	0.0	0.0	0.2	0.2	0.1
6-9	0.0	0.0	0.0	0.0	0.0
10-19	0.0	0.0	0.0	0.1	0.0
20-39	0.0	0.0	0.0	0.0	0.0
40	0.0	0.0	0.1	0.0	0.0
N of Valid	2862	2749	2493	1935	10039
N of Miss	262	176	146	106	69

Table 161: On how many occasions have you used methamphetamines (meth, speed, crank, crystal meth) in your lifetime?

Response	6	8	10	12	Total
0	99.8	99.4	99.3	98.3	99.3
1-2	0.2	0.2	0.4	0.8	0.4
3-5	0.0	0.2	0.2	0.5	0.2
6-9	0.0	0.1	0.0	0.1	0.0
10-19	0.0	0.0	0.0	0.1	0.0
20-39	0.0	0.0	0.1	0.1	0.0
40	0.0	0.1	0.0	0.2	0.1
N of Valid	2858	2752	2503	1934	10047
N of Miss	266	173	136	107	682

Table 162: On how many occasions have you used methamphetamines (meth, speed, crank, crystal meth) in the past 30 days?

Response	6	8	10	12	Total
0	99.9	99.9	100.0	99.8	99.9
1-2	0.1	0.1	0.0	0.1	0.1
3-5	0.0	0.1	0.0	0.1	0.0
6-9	0.0	0.0	0.0	0.0	0.0
10-19	0.0	0.0	0.0	0.0	0.0
20-39	0.0	0.0	0.0	0.1	0.
40	0.0	0.0	0.0	0.0	
N of Valid	2862	2754	2499	1929	1
N of Miss	262	171	140	112	

Table 163: On how many occasions have you used other chemical products (bath salts, plant food, etc.) in your lifetime?

Response	6	8	10	12	Total
0	97.5	98.4	99.1	99.4	98.5
1-2	1.5	0.8	0.6	0.2	0.8
3-5	0.4	0.2	0.1	0.2	0.2
6-9	0.2	0.1	0.1	0.1	0.1
10-19	0.1	0.2	0.0	0.1	0.1
20-39	0.1	0.1	0.0	0.0	0.1
40	0.1	0.1	0.0	0.1	0.1
N of Valid	2850	2747	2505	1933	10035
N of Miss	274	178	134	108	694

Table 164: On how many occasions have you used other chemical products (bath salts, plant food, etc.) during the past 30 days?

Response	6	8	10	12	Total
0	98.9	99.2	99.8	99.8	99.4
1-2	0.8	0.6	0.2	0.1	0.5
3-5	0.1	0.1	0.0	0.1	0.1
6-9	0.0	0.0	0.0	0.0	0.0
10-19	0.1	0.0	0.0	0.0	0.0
20-39	0.0	0.0	0.0	0.0	(
40	0.1	0.0	0.0	0.0	
N of Valid	2845	2742	2500	1931	
N of Miss	279	183	139	110	

Table 165: On how many occasions have you used heroin or other opiates in your lifetime?

Response	6	8	10	12	Total
0	99.8	99.4	99.2	98.1	99.2
1-2	0.1	0.3	0.4	0.7	0.4
3-5	0.1	0.1	0.1	0.2	0.1
6-9	0.0	0.1	0.1	0.3	0.1
10-19	0.0	0.0	0.0	0.4	0.1
20-39	0.0	0.0	0.1	0.1	0.0
40	0.0	0.1	0.0	0.2	0.1
N of Valid	2843	2753	2499	1934	1002
N of Miss	281	172	140	107	70

Table 166: On how many occasions have you used heroin or other opiates during the past 30 days?

Response	6	8	10	12	Total
0	99.9	99.8	99.9	99.4	99.8
1-2	0.1	0.1	0.1	0.3	0.1
3-5	0.0	0.0	0.0	0.2	0.0
6-9	0.0	0.0	0.0	0.1	0.0
10-19	0.0	0.0	0.0	0.1	0.0
20-39	0.0	0.0	0.0	0.0	0
40	0.0	0.0	0.0	0.1	
N of Valid	2831	2740	2497	1929	
N of Miss	293	185	142	112	

Table 167: On how many occasions have you used MDMA ('X', 'E', or ecstasy) in your lifetime?

Response	6	8	10	12	Total
0	100.0	99.4	99.3	97.3	99.1
1-2	0.0	0.6	0.5	1.9	0.6
3-5	0.0	0.0	0.1	0.5	0.1
6-9	0.0	0.0	0.0	0.2	0.0
10-19	0.0	0.0	0.0	0.1	0.0
20-39	0.0	0.0	0.0	0.1	0.0
40	0.0	0.0	0.0	0.1	0.0
N of Valid	2807	2738	2497	1930	9972
N of Miss	317	187	142	111	757

Table 168: On how many occasions have you used MDMA ('X', 'E', or ecstasy) during the past 30 days?

Response	6	8	10	12	Total
0	99.9	99.9	99.8	99.3	99.8
1-2	0.1	0.1	0.2	0.4	0.2
3-5	0.0	0.0	0.0	0.1	0.0
6-9	0.0	0.0	0.0	0.1	0.
10-19	0.0	0.0	0.0	0.1	0
20-39	0.0	0.0	0.0	0.0	
40	0.0	0.0	0.0	0.1	
N of Valid	2821	2736	2492	1930	Ī
N of Miss	303	189	147	111	

Table 169: On how many occasions have you taken prescription drugs (such as Valium, Xanax, Ritalin, Adderall, OxyContin, Darvocet, or sleeping pills) not prescribed to you in your lifetime?

Response	6	8	10	12	Total
0	97.1	95.1	90.1	85.3	92.5
1-2	1.5	1.9	3.8	4.4	2.8
3-5	0.5	1.1	2.1	3.3	1
6-9	0.4	0.5	1.2	1.8	
10-19	0.3	0.4	0.8	1.9	
20-39	0.1	0.3	0.6	1.8	
40	0.2	0.6	1.3	1.4	
N of Valid	2854	2748	2498	1931	
N of Miss	270	177	141	110	

Table 170: On how many occasions have you taken prescription drugs (such as Valium, Xanax, Ritalin, Adderall, OxyContin, Darvocet, or sleeping pills) not prescribed to you during the past 30 days?

Response	6	8	10	12	Total
0	98.7	97.4	95.8	95.0	96.9
1-2	0.8	1.7	2.0	2.9	1.7
3-5	0.1	0.4	1.2	1.2	0.7
6-9	0.0	0.1	0.4	0.6	0.3
10-19	0.2	0.1	0.3	0.2	0.2
20-39	0.1	0.1	0.2	0.1	0.1
40	0.1	0.1	0.2	0.1	0.1
N of Valid	2854	2745	2500	1928	1002
N of Miss	270	180	139	113	,

Table 171: On how many occasions have you taken non-prescription medicines such as diet pills (for example, Dietac, Dexatrim or Prolamine), stay-awake pills (for example No-Doz, Vivarin, or Wake), or cough or cold medicines (robos, DXM, etc.) to get high in your lifetime?

Response	6	8	10	12	Total
0	98.9	97.4	96.1	94.7	97.0
1-2	0.4	1.1	1.4	2.2	1.2
3-5	0.2	0.5	8.0	1.6	0.7
6-9	0.1	0.3	0.6	0.4	0.3
10-19	0.1	0.1	0.6	0.5	0.3
20-39	0.1	0.2	0.2	0.2	0.2
40	0.1	0.3	0.3	0.6	0.3
N of Valid	2857	2744	2497	1928	10026
N of Miss	267	181	142	113	703

Table 172: On how many occasions have you taken non-prescription medicines such as diet pills (for example, Dietac, Dexatrim or Prolamine), stay-awake pills (for example No-Doz, Vivarin, or Wake), or cough or cold medicines (robos, DXM, etc.) to get high during the past 30 days?

Response	6	8	10	12	Total	
0	99.5	98.5	98.2	98.3	98.7	
1-2	0.2	0.8	1.0	1.0	0.7	
3-5	0.2	0.4	0.4	0.2	0.3	
6-9	0.1	0.1	0.2	0.2	0.2	
10-19	0.0	0.1	0.0	0.2	0.1	
20-39	0.0	0.0	0.0	0.1	0.0	
40	0.0	0.0	0.0	0.0	0.0	
N of Valid	2852	2743	2491	1924	10010	
N of Miss	272	182	148	117	719	

Table 173: On how many occasions have you been drunk or very high from drinking alcoholic beverages during the past 30 days?

Response	6	8	10	12	Total
0	99.5	96.9	89.3	82.8	93.0
1-2	0.3	1.8	5.9	8.1	3.6
3-5	0.1	0.5	2.5	4.3	1.6
6-9	0.0	0.4	0.8	2.7	0.8
10-19	0.0	0.2	0.8	1.3	0.5
20-39	0.0	0.0	0.4	0.3	0.2
40	0.0	0.1	0.4	0.6	0.2
N of Valid	2859	2740	2484	1918	1000
N of Miss	265	185	155	123	7

Table 174: On how many occasions have you drunk flavored alcoholic beverages, sometimes called 'alcopops' (like Mike's Hard Lemonade, Smirnoff Ice, Bacardi Breezers, etc.) in your lifetime?

Response	6	8	10	12	Total	
0 9	6.3	88.2	71.3	60.2	81.0	
1-2	2.7	5.5	9.7	8.4	6.3	
3-5	0.4	2.7	6.1	7.6	3.8	
6-9	0.2	1.8	4.4	6.6	2.9	
10-19	0.1	0.7	4.2	7.1	2.6	
20-39	0.1	0.3	2.0	3.8	1.3	
40	0.1	0.9	2.3	6.4	2.1	
N of Valid 28	863	2753	2491	1925	10032	
N of Miss	261	172	148	116	697	

Table 175: On how many occasions have you drunk flavored alcoholic beverages, sometimes called 'alcopops' (like Mike's Hard Lemonade, Smirnoff Ice, Bacardi Breezers, etc.) during the past 30 days?

Response	6	8	10	12	Total
0	99.1	96.3	88.3	81.9	92.3
1-2	0.7	2.3	7.0	9.4	4.4
3-5	0.1	0.7	2.5	4.8	1
6-9	0.0	0.3	1.3	2.2	
10-19	0.0	0.2	0.6	0.9	
20-39	0.0	0.0	0.1	0.3	
40	0.0	0.1	0.3	0.5	
N of Valid	2850	2740	2494	1925	
N of Miss	274	185	145	116	

Table 176: If you used prescription drugs or over the counter drugs without a doctor telling you to use it or for the purpose of getting high, where did you get these drugs? - Did not use

Response	6	8	10	12	Total
No	12.2	10.6	13.7	16.6	13.0
Yes	87.8	89.4	86.3	83.4	87.0
N of Valid	3124	2925	2639	2041	10729
N of Miss	0	0	0	0	0

Table 177: If you used prescription drugs or over the counter drugs without a doctor telling you to use it or for the purpose of getting high, where did you get these drugs? - Bought or took from store or shop

Response	6	8	10	12	Total
No	99.8	99.7	99.4	98.9	99.5
Yes	0.2	0.3	0.6	1.1	0.5
N of Valid	3124	2925	2639	2041	10729
N of Miss	0	0	0	0	0

Table 178: If you used prescription drugs or over the counter drugs without a doctor telling you to use it or for the purpose of getting high, where did you get these drugs? Got from parents with permission

Response	6	8	10	12	Total
No	99.5	99.3	98.7	98.6	99.1
Yes	0.5	0.7	1.3	1.4	0.9
N of Valid	3124	2925	2639	2041	10729
N of Miss	0	0	0	0	0

Table 179: If you used prescription drugs or over the counter drugs without a doctor telling you to use it or for the purpose of getting high, where did you get these drugs? Got from home without permission

Response	6	8	10	12	Total
No	99.9	99.2	98.8	98.1	99.1
Yes	0.1	0.8	1.2	1.9	0.9
N of Valid	3124	2925	2639	2041	10729
N of Miss	0	0	0	0	0

Table 180: If you used prescription drugs or over the counter drugs without a doctor telling you to use it or for the purpose of getting high, where did you get these drugs? Got from relative with permission

Response	6	8	10	12	Total
No	99.9	99.6	99.4	99.4	99.6
Yes	0.1	0.4	0.6	0.6	0.4
N of Valid	3124	2925	2639	2041	10729
N of Miss	0	0	0	0	0

Table 181: If you used prescription drugs or over the counter drugs without a doctor telling you to use it or for the purpose of getting high, where did you get these drugs?
Got from relative without permission

Response	6	8	10	12	Total	
No	99.9	99.8	99.5	99.2	99.7	
Yes	0.1	0.2	0.5	8.0	0.3	
N of Valid	3124	2925	2639	2041	10729	
N of Miss	0	0	0	0	0	

Table 182: If you used prescription drugs or over the counter drugs without a doctor telling you to use it or for the purpose of getting high, where did you get these drugs? Got from friend's home with permission

Response	6	8	10	12	Total
No	99.9	99.4	99.1	98.4	99.3
Yes	0.1	0.6	0.9	1.6	0.7
N of Valid	3124	2925	2639	2041	10729
N of Miss	0	0	0	0	0

Table 183: If you used prescription drugs or over the counter drugs without a doctor telling you to use it or for the purpose of getting high, where did you get these drugs? Got from friend's home without permission

Response	6	8	10	12	Total
No	99.9	99.9	99.5	99.6	99.7
Yes	0.1	0.1	0.5	0.4	0.3
N of Valid	3124	2925	2639	2041	10729
N of Miss	0	0	0	0	0

Table 184: If you used prescription drugs or over the counter drugs without a doctor telling you to use it or for the purpose of getting high, where did you get these drugs? - Got from friend at school

Response	6	8	10	12	Total
No	100.0	99.7	98.5	98.0	99.2
Yes	0.0	0.3	1.5	2.0	0.8
N of Valid	3124	2925	2639	2041	10729
N of Miss	0	0	0	0	0

Table 185: If you used prescription drugs or over the counter drugs without a doctor telling you to use it or for the purpose of getting high, where did you get these drugs? Got from friend at party

Response	6	8	10	12	Total	
No	99.8	99.6	99.0	98.1	99.2	
Yes	0.2	0.4	1.0	1.9	0.8	
N of Valid	3124	2925	2639	2041	10729	
N of Miss	0	0	0	0	0	

Table 186: If you used prescription drugs or over the counter drugs without a doctor telling you to use it or for the purpose of getting high, where did you get these drugs? Got from friend, elsewhere

Response	6	8	10	12	Total
No	99.7	99.2	98.1	95.5	98.4
Yes	0.3	0.8	1.9	4.5	1.6
N of Valid	3124	2925	2639	2041	10729
N of Miss	0	0	0	0	0

Table 187: If you used prescription drugs or over the counter drugs without a doctor telling you to use it or for the purpose of getting high, where did you get these drugs? Got from internet sale

Response	6	8	10	12	Total
No	99.9	99.9	99.9	99.8	99.9
Yes	0.1	0.1	0.1	0.2	0.1
N of Valid	3124	2925	2639	2041	10729
N of Miss	0	0	0	0	0

Table 188: During the last month, about how many marijuana cigarettes, or the equivalent, did you smoke a day, on the average?

Response	6	8	10	12	Total	
None	99.2	96.5	89.8	85.9	93.5	
Less than 1 a day	0.5	1.4	4.3	5.9	2.7	
1 a day	0.1	0.6	1.4	2.2	1.0	
2-3 a day	0.2	0.7	2.1	3.0	1.3	
4-6 a day	0.0	0.4	1.3	1.2	0.7	
7-10 a day	0.1	0.1	0.4	0.7	0.3	
11 or more a day	0.0	0.3	0.7	1.1	0.5	
N of Valid	2827	2716	2467	1920	9930	
N of Miss	297	209	172	121	799	

Table 189: How wrong do your friends feel it would be for YOU to: have one or two drinks of an alcoholic beverage nearly every day?

Response	6	8	10	12	Total	
Very wrong 8	81.4	62.0	42.2	35.8	57.5	
Wrong 1	11.7	19.6	24.5	23.8	19.4	
A little bit wrong	4.6	12.1	19.1	22.0	13.6	
Not at all wrong	2.4	6.3	14.2	18.4	9.5	
N of Valid 2	2796	2719	2457	1920	9892	
N of Miss	328	206	182	121	837	

Table 190: How wrong do your friends feel it would be for YOU to: smoke tobacco?

Response	6	8	10	12	Total		
Very wrong	86.4	69.3	48.2	39.2	63.0		Ī
Wrong	8.7	16.9	23.9	20.6	17.1		
A little bit wrong	2.7	8.0	15.5	18.6	10.4		
Not at all wrong	2.2	5.8	12.4	21.7	9.5		
N of Valid	2780	2704	2455	1913	9852		
N of Miss	344	221	184	128	877		

Table 191: How wrong do your friends feel it would be for YOU to: smoke marijuana?

Response	6	8	10	12	Total	
Very wrong	90.5	71.2	48.1	39.6	64.7	
Wrong	5.2	12.4	17.1	16.5	12.3	
A little bit wrong	2.0	7.1	15.4	16.3	9.5	
Not at all wrong	2.2	9.4	19.4	27.6	13.4	
N of Valid	2773	2690	2454	1913	9830	
N of Miss	351	235	185	128	899	

Table 192: How wrong do your friends feel it would be for YOU to: use prescription drugs not prescribed to you?

Response	6	8	10	12	Total	
Very wrong	87.9	79.2	67.3	63.8	75.7	
Wrong	7.9	12.8	18.0	21.5	14.4	
A little bit wrong	2.3	4.7	8.7	8.4	5.8	
Not at all wrong	1.9	3.2	6.0	6.3	4.1	
N of Valid	2774	2701	2455	1910	9840	
N of Miss	350	224	184	131	889	

Table 193: How wrong would most adults (over 21) in your neighborhood think it is for kids your age: to use marijuana?

Response	6	8	10	12	Total
Very wrong 9	91.1	78.5	64.2	56.1	74.1
Wrong	5.3	12.7	19.9	22.2	14.3
A little bit wrong	2.0	6.0	10.1	13.9	7.4
Not at all wrong	1.6	2.8	5.8	7.8	4.2
N of Valid 2	768	2702	2451	1915	9836
N of Miss	356	223	188	126	893

Table 194: How wrong would most adults (over 21) in your neighborhood think it is for kids your age: to drink alcohol?

Response	6	8	10	12	Total	
Very wrong	85.4	71.9	56.5	46.8	67.0	
Wrong	8.4	16.0	22.6	23.6	17.0	
A little bit wrong	4.1	8.4	14.2	19.5	10.8	
Not at all wrong	2.1	3.6	6.7	10.1	5.2	
N of Valid	2762	2694	2450	1914	9820	
N of Miss	362	231	189	127	909	

Table 195: How wrong would most adults (over 21) in your neighborhood think it is for kids your age: to smoke cigarettes?

Response	6	8	10	12	Total	
Very wrong	85.8	74.4	61.8	47.3	69.1	
Wrong	7.8	14.9	20.8	22.9	15.9	
A little bit wrong	4.1	6.8	11.5	18.6	9.5	
Not at all wrong	2.3	4.0	6.0	11.2	5.4	
N of Valid	2748	2679	2445	1910	9782	
N of Miss	376	246	194	131	947	

Table 196: How much do each of the following statements describe your neighborhood? crime and/or drug selling

Response	6	8	10	12	Total
NO!	80.6	72.6	63.2	60.0	70.0
no	12.5	17.6	23.4	24.9	19.0
yes	5.3	7.5	10.6	10.7	8.3
YES!	1.6	2.3	2.9	4.3	
N of Valid	2748	2665	2437	1909	Γ
N of Miss	376	260	202	132	

Table 197: How much do each of the following statements describe your neighborhood? fights

Response	6	8	10	12	Total	
NO!	72.9	68.2	62.1	61.5	66.7	
no	17.4	21.2	27.0	27.6	22.8	
yes	7.9	8.1	9.4	9.4	8.6	
YES!	1.9	2.5	1.6	1.5	1.9	
N of Valid	2725	2667	2427	1899	9718	
N of Miss	399	258	212	142	1011	

Table 198: How much do each of the following statements describe your neighborhood? lots of empty or abandoned buildings

Response	6	8	10	12	Total	
NO! 72	2.2 6	66.8	62.2	61.4	66.1	
no 17	7.7 2	23.3	26.0	28.4	23.4	
yes 7	.8	7.2	9.3	8.1	8.1	
YES! 2	2.4	2.6	2.5	2.1	2.4	
N of Valid 27	17 20	653	2431	1901	9702	
N of Miss 4	07	272	208	140	1027	

Table 199: How much do each of the following statements describe your neighborhood? lots of graffiti

Response	6	8	10	12	Total	
NO!	83.8	78.3	73.0	70.5	77.0	
no	14.0	18.9	24.0	26.7	20.3	
yes	1.5	1.8	2.3	2.4	2.0	
YES!	8.0	1.1	0.7	0.4	0.7	
N of Valid	2662	2643	2419	1898	9622	
N of Miss	462	282	220	143	1107	

Table 200: I feel safe in my neighborhood.

Response	6	8	10	12	Total	
NO!	7.0	6.0	5.7	5.8	6.2	
no	7.2	7.9	6.4	6.6	7.1	
yes	27.5	32.0	37.5	38.2	33.4	
YES!	58.3	54.1	50.4	49.4	53.4	
N of Valid	2736	2673	2435	1901	9745	
N of Miss	388	252	204	140	984	

Table 201: If a kid smoked marijuana in your neighborhood would he or she be caught by the police?

Response	6	8	10	12	Total	
NO!	12.3	15.7	21.2	25.1	18.0	
no	20.3	35.1	47.0	49.6	36.8	
yes	29.9	27.4	20.8	17.4	24.5	
YES!	37.5	21.7	11.0	7.9	20.8	
N of Valid	2689	2623	2419	1881	9612	
N of Miss	435	302	220	160	1117	

Table 202: If a kid drank some beer, wine or hard liquor (for example, vodka, whiskey, or gin) in your neighborhood would he or she be caught by the police?

Response	6	8	10	12	Total	
NO!	13.9	19.9	26.2	30.0	21.8	
no	27.1	41.9	51.4	52.0	42.2	
yes	28.1	22.8	15.3	12.3	20.3	
YES!	30.8	15.5	7.2	5.7	15.7	
N of Valid	2668	2613	2416	1882	9579	
N of Miss	456	312	223	159	1150	

Table 203: If a kid carried a handgun in your neighborhood would he or she be caught by the police?

Response	6	8	10	12	Total	
NO!	12.5	15.8	19.9	22.1	17.2	
no	18.0	28.9	34.3	37.0	28.8	
yes	28.0	28.8	28.1	25.5	27.7	
YES!	41.5	26.5	17.8	15.5	26.3	
N of Valid	2663	2616	2410	1882	9571	
N of Miss	461	309	229	159	1158	

Table 204: If you wanted to get some cigarettes, how easy would it be for you to get some?

Response	6	8	10	12	Total		
Very hard	76.7	54.3	30.8	16.0	47.0		
Sort of hard	9.1	16.9	17.8	9.4	13.5		
Sort of easy	7.6	15.1	23.7	16.3	15.4		
Very easy	6.7	13.8	27.7	58.3	24.1		
N of Valid	2660	2591	2409	1882	9542		
N of Miss	464	334	230	159	1187		

Table 205: If you wanted to get some beer, wine or hard liquor (for example, vodka, whiskey, or gin), how easy would it be for you to get some?

Response	6	8	10	12	Total	
Very hard	76.4	51.4	27.9	18.8	45.9	
Sort of hard	12.0	16.4	16.7	14.3	14.9	
Sort of easy	6.2	15.8	24.5	27.8	17.7	
Very easy	5.4	16.4	30.9	39.1	21.5	
N of Valid	2640	2578	2403	1879	9500	
N of Miss	484	347	236	162	1229	

Table 206: If you wanted to get a drug like cocaine, LSD, or amphetamines, how easy would it be for you to get some?

Response	6	8	10	12	Total	
Very hard	94.5	86.0	69.5	56.5	78.3	
Sort of hard	3.6	8.2	16.8	22.4	11.9	
Sort of easy	0.9	3.6	7.4	11.6	5.4	
Very easy	1.0	2.3	6.2	9.5	4.4	
N of Valid	2629	2577	2406	1878	9490	
N of Miss	495	348	233	163	1239	

Table 207: If you wanted to get a handgun, how easy would it be for you to get one?

Response	6	8	10	12	Total	
Very hard	70.5	58.5	47.5	43.1	56.0	
Sort of hard	13.7	15.7	17.5	17.7	16.0	
Sort of easy	8.5	11.7	14.6	15.9	12.4	
Very easy	7.3	14.2	20.4	23.2	15.6	
N of Valid	2633	2573	2398	1877	9481	
N of Miss	491	352	241	164	1248	

Table 208: If you wanted to get some marijuana, how easy would it be for you to get some?

Response	6	8	10	12	Total	
Very hard	92.6	71.9	42.0	28.4	61.4	
Sort of hard	3.4	9.5	13.2	11.1	9.1	
Sort of easy	1.5	8.4	18.0	19.1	11.0	
Very easy	2.5	10.2	26.9	41.4	18.5	
N of Valid	2612	2565	2390	1871	9438	
N of Miss	512	360	249	170	1291	

Table 209: If you wanted to get prescription drugs for the purpose of getting high, how easy would it be for you to get some?

Response	6	8	10	12	Total
Very hard	83.9	67.5	48.8	38.0	61.4
Sort of hard	7.1	10.7	16.2	18.7	12.7
Sort of easy	4.4	9.7	16.3	17.7	11.5
Very easy	4.6	12.0	18.7	25.7	14.4
N of Valid	2616	2566	2395	1874	9451
N of Miss	508	359	244	167	1278

Table 210: If you wanted to get synthetic marijuana such as K2 or chemical products such as bath salts to get high, how easy would it be for you to get some?

Response	6	8	10	12	Total
Very hard	94.1	83.4	67.4	57.6	77.2
Sort of hard	3.0	8.0	16.0	19.9	11.0
Sort of easy	1.3	4.3	7.8	10.7	5.6
Very easy	1.6	4.3	8.7	11.8	6.2
N of Valid	2618	2580	2402	1875	947
N of Miss	506	345	237	166	125

Table 211: If you wanted to get steroids to use or to enhance athletic performance, how easy would it be for you to get some?

Response	6	8	10	12	Total
Very hard 93	1.3	83.9	67.8	56.9	76.5
Sort of hard	5.3	9.1	16.5	20.1	12.1
Sort of easy	1.8	3.9	8.1	12.2	6.0
Very easy	1.6	3.1	7.6	10.9	5.3
N of Valid 26	619	2572	2393	1875	9459
N of Miss 5	505	353	246	166	1270

Table 212: If you wanted to get e-cigarettes, e-cigars, or e-hookahs, how easy would it be for you to get some?

Response	6	8	10	12	Total	
Very hard	88.1	71.6	46.5	30.0	61.6	
Sort of hard	5.2	9.4	13.1	11.1	9.5	
Sort of easy	3.4	8.5	16.3	17.4	10.8	
Very easy	3.3	10.5	24.0	41.5	18.1	
N of Valid	2611	2563	2392	1875	9441	
N of Miss	513	362	247	166	1288	

Table 213: During the past 12 months, have you participated in any alcohol prevention programs or seen any alcohol prevention messages in your school or community? Yes, a school-based program focused on preventing underage drinking and driving.

Response	6	8	10	12	Total	
No	65.2	69.8	75.9	83.0	72.5	
Yes	34.8	30.2	24.1	17.0	27.5	
N of Valid	3124	2925	2639	2041	10729	
N of Miss	0	0	0	0	0	

Table 214: During the past 12 months, have you participated in any alcohol prevention programs or seen any alcohol prevention messages in your school or community? Yes, a community-based program focused on preventing underage drinking and/or drinking and driving (for example, through your church or temple or through youth groups like Boys and Girls Club or 4-H).

Response	6	8	10	12	Total
No	92.4	91.8	95.4	96.2	93.7
Yes	7.6	8.2	4.6	3.8	6.3
N of Valid	3124	2925	2639	2041	10729
N of Miss	0	0	0	0	0

Table 215: During the past 12 months, have you participated in any alcohol prevention programs or seen any alcohol prevention messages in your school or community? Yes, a media campaign addressing underage drinking and/or drinking and driving (for example, newspaper ads, posters, pamphlets, radio, TV).

Response	6	8	10	12	Total
No	91.7	90.6	90.6	92.2	91.2
Yes	8.3	9.4	9.4	7.8	8.8
N of Valid	3124	2925	2639	2041	10729
N of Miss	0	0	0	0	0

Table 216: During the past 12 months, have you participated in any alcohol prevention programs or seen any alcohol prevention messages in your school or community? No

Response	6	8	10	12	Total	
No	57.7	50.6	41.6	33.1	47.1	
Yes	42.3	49.4	58.4	66.9	52.9	
N of Valid	3124	2925	2639	2041	10729	
N of Miss	0	0	0	0	0	

Table 217: How wrong do your parents feel it would be for YOU to: have one or two drinks of an alcoholic beverate nearly every day?

Response	6	8	10	12	Total
Very wrong	91.7	84.6	77.6	68.7	81.8
Wrong	5.5	10.1	13.1	18.4	11.2
A little bit wrong	1.5	3.7	6.6	9.2	4.9
Not at all wrong	1.2	1.6	2.6	3.7	2.1
N of Valid	2712	2652	2434	1881	9679
N of Miss	412	273	205	160	1050

Table 218: How wrong do your parents feel it would be for YOU to: smoke tobacco?

Response	6	8	10	12	Total
Very wrong	94.6	89.8	81.9	68.2	84.9
Wrong	3.4	6.4	11.7	18.4	9.2
A little bit wrong	1.3	2.5	3.9	8.3	3.6
Not at all wrong	0.8	1.3	2.6	5.2	2.2
N of Valid	2699	2644	2425	1880	9648
N of Miss	425	281	214	161	1081

Table 219: How wrong do your parents feel it would be for YOU to: smoke marijuana?

Response	6	8	10	12	Total	
Very wrong	96.9	88.9	80.5	71.9	85.7	
Wrong	1.2	5.4	9.3	12.0	6.5	
A little bit wrong	1.0	3.2	6.0	8.9	4.4	
Not at all wrong	8.0	2.5	4.2	7.1	3.4	
N of Valid	2671	2630	2422	1878	9601	
N of Miss	453	295	217	163	1128	

Table 220: How wrong do your parents feel it would be for YOU to: use prescription drugs not prescribed to you?

Response	6	8	10	12	Total
Very wrong	95.1	92.8	90.0	85.8	91.4
Wrong	2.8	4.6	6.4	10.4	5.7
A little bit wrong	1.0	1.7	2.3	2.5	1.8
Not at all wrong	1.0	0.9	1.3	1.4	1.1
N of Valid	2678	2639	2421	1881	9619
N of Miss	446	286	218	160	1110

Table 221: How wrong do your parents feel it would be for YOU to: steal something worth more than \$5?

Response	6	8	10	12	Total
Very wrong	88.2	84.5	84.5	84.7	85.6
Wrong	8.9	11.4	12.0	12.1	11.0
A little bit wrong	2.0	3.2	2.4	2.3	2.5
Not at all wrong	0.9	0.9	1.0	0.9	0.9
N of Valid	2688	2642	2430	1879	9639
N of Miss	436	283	209	162	1090

Table 222: How wrong do your parents feel it would be for YOU to: draw graffiti, write things, or draw pictures on buildings or other property (without the owner's permission)?

Response	6	8	10	12	Total
Very wrong	91.4	85.6	83.1	81.4	85.8
Wrong	5.9	9.0	11.7	13.9	9.8
A little bit wrong	1.7	3.9	3.4	3.2	3.0
Not at all wrong	1.0	1.5	1.8	1.4	1.4
N of Valid	2678	2650	2427	1881	9636
N of Miss	446	275	212	160	1093

Table 223: How wrong do your parents feel it would be for YOU to: pick a fight with someone?

Response	6	8	10	12	Total
Very wrong	73.8	64.3	59.8	58.3	64.6
Wrong	17.5	21.3	24.6	23.8	21.6
A little bit wrong	6.3	10.8	12.6	14.4	10.7
Not at all wrong	2.5	3.6	3.0	3.5	3.1
N of Valid	2693	2641	2434	1883	9651
N of Miss	431	284	205	158	1078

Table 224: During the past 12 months, have you talked with at least one of your parents about the dangers of underage drinking and/or drinking and driving? By parents, we mean either your biological parents, adoptive parents, stepparents, or adult guardians - whether or not they live with you.

Response	6	8	10	12	Total	
No	46.0	51.7	52.6	56.2	51.2	
Yes	54.0	48.3	47.4	43.8	48.8	
N of Valid	2640	2604	2395	1868	9507	
N of Miss	484	321	244	173	1222	

Table 225: The rules in my family are clear.

Response	6	8	10	12	Total	
NO!	2.8	2.2	2.7	2.8	2.6	
no	4.1	5.3	5.5	6.9	5.3	
yes	25.2	33.5	40.2	41.9	34.5	
YES!	68.0	59.0	51.7	48.4	57.6	
N of Valid	2659	2650	2421	1877	9607	
N of Miss	465	275	218	164	1122	

Table 226: People in my family have serious arguments about the same things, and often insult or yell at each other.

Response	6	8	10	12	Total
NO!	42.9	33.2	26.3	24.4	32.4
no	32.3	37.4	43.7	43.6	38.8
yes	16.6	20.0	20.6	21.3	19.5
YES!	8.2	9.5	9.4	10.7	
N of Valid	2644	2624	2414	1871	
N of Miss	480	301	225	170	

Table 227: When I am not at home, one of my parents knows where I am and who I am with.

Response	6	8	10	12	Total					
NO!	3.6	2.8	2.8	3.2	3.1					
no 2	2.5	4.3	5.3	8.8	4.9					
yes 20	0.5	30.5	37.6	41.7	31.7					
YES! 73	3.3	62.4	54.3	46.3	60.2					
N of Valid 26	47 2	2632	2419	1873	9571					
N of Miss 4	77	293	220	168	1158					

Table 228: My family has clear rules about alcohol and drug use.

Response	6	8	10	12	Total	
NO!	3.5	2.9	2.9	3.5	3.2	
no	4.8	6.6	7.8	10.6	7.2	
yes	13.9	23.7	32.0	36.8	25.6	
YES!	77.8	66.8	57.3	49.0	64.0	
N of Valid	2641	2624	2415	1870	9550	
N of Miss	483	301	224	171	1179	

Table 229: If you skipped school would you be caught by your parents?

Response	6	8	10	12	Total	
NO!	4.0	4.4	4.9	6.5	4.8	
no	3.7	8.5	13.1	20.8	10.7	
yes 1	16.8	24.7	31.5	34.6	26.2	
YES! 7	75.6	62.4	50.4	38.2	58.3	
N of Valid 20	624	2621	2411	1865	9521	
N of Miss	500	304	228	176	1208	

Table 230: My parents ask if I've gotten my homework done.

Response	6	8	10	12	Total	
NO!	3.4	5.4	7.5	10.5	6.4	
no	4.7	11.5	17.3	26.8	14.1	
yes	20.9	29.6	35.5	33.7	29.5	
YES!	71.0	53.4	39.7	29.0	50.1	
N of Valid	2652	2624	2409	1873	9558	
N of Miss	472	301	230	168	1171	

Table 231: Would your parents know if you did not come home on time?

Response	6	8	10	12	Total	
NO!	2.8	3.2	3.7	5.8	3.7	
no	4.8	7.0	9.1	12.6	8.0	
yes	19.8	28.2	33.8	38.8	29.4	
YES!	72.7	61.6	53.3	42.9	58.9	
N of Valid	2622	2611	2405	1870	9508	
N of Miss	502	314	234	171	1221	

Table 232: Do you know how to properly dispose of leftover prescription drugs?

Response	6	8	10	12	Total	
No	69.8	65.5	58.7	51.1	62.1	
Yes	30.2	34.5	41.3	48.9	37.9	
N of Valid	2490	2547	2358	1834	9229	
N of Miss	634	378	281	207	1500	

Table 233: Have any of your brothers or sisters ever: drunk beer, wine or hard liquor (for example, vodka, whiskey or gin)?

Response	6	8	10	12	Total	
No	78.0	63.2	46.6	39.4	58.4	
Yes	18.4	32.9	48.7	55.6	37.4	
I don't have any brothers or sisters	3.7	4.0	4.7	5.0	4.3	
N of Valid	2604	2598	2400	1866	9468	
N of Miss	520	327	239	175	1261	

Table 234: Have any of your brothers or sisters ever: smoked marijuana?

Response	6	8	10	12	Total	
No	91.1	81.3	65.6	57.8	75.4	
Yes	5.2	14.8	30.0	37.4	20.5	
I don't have any brothers or sisters	3.7	3.8	4.4	4.7	4.1	
N of Valid	2583	2573	2385	1860	9401	
N of Miss	541	352	254	181	1328	

Table 235: Have any of your brothers or sisters ever: smoked cigarettes?

Response	6	8	10	12	Total	
No	81.4	71.4	59.0	52.1	67.2	
Yes	14.8	24.6	36.3	43.1	28.5	
I don't have any brothers or sisters	3.7	4.0	4.7	4.8	4.3	
N of Valid	2587	2567	2385	1857	9396	
N of Miss	537	358	254	184	1333	

Table 236: Have any of your brothers or sisters ever: taken a handgun to school?

Response	6	8	10	12	Total
No	95.5	95.0	94.1	93.8	94.7
Yes	0.9	1.2	1.5	1.6	1.2
I don't have any brothers or sisters	3.6	3.9	4.4	4.6	4.1
N of Valid	2588	2568	2384	1857	9397
N of Miss	536	357	255	184	1332

Table 237: Have any of your brothers or sisters ever: been suspended or expelled from school?

Response	6	8	10	12	Total	
No	81.3	75.6	69.9	72.2	75.0	
Yes	14.9	20.5	25.7	23.4	20.8	
I don't have any brothers or sisters	3.8	3.9	4.4	4.5	4.1	
N of Valid	2576	2574	2387	1853	9390	
N of Miss	548	351	252	188	1339	

Table 238: Have any of your brothers or sisters ever: used e-cigarettes, e-cigars or e-hookahs?

Response	6	8	10	12	Total	
No	89.1	80.1	68.8	64.5	76.6	
Yes	7.3	15.9	26.6	30.9	19.2	
I don't have any brothers or sisters	3.7	3.9	4.6	4.7	4.2	
N of Valid	2576	2566	2380	1854	9376	
N of Miss	548	359	259	187	1353	

Table 239: Have any of your brothers or sisters ever: used prescription drugs not prescribed to him/her?

Response	6	8	10	12	Total	
No	92.5	88.2	81.0	78.4	85.6	
Yes	3.9	7.7	14.4	16.9	10.2	
I don't have any brothers or sisters	3.6	4.0	4.7	4.7	4.2	
N of Valid	2580	2560	2380	1854	9374	
N of Miss	544	365	259	187	1355	

Table 240: Have you changed homes in the past year (the last 12 months)?

Response	6	8	10	12	Total
No	73.3	75.0	75.7	78.7	75.4
Yes	26.7	25.0	24.3	21.3	24.6
N of Valid	2641	2628	2412	1875	9556
N of Miss	483	297	227	166	1173

Table 241: How many times have you changed homes since kindergarten?

Response	6	8	10	12	Total	
Never	36.3	31.7	27.4	27.9	31.1	
1 or 2 times	30.7	32.1	32.8	29.9	31.4	
3 or 4 times	17.5	17.3	19.6	19.2	18.3	
5 or 6 times	7.2	8.9	9.8	11.6	9.2	
7 or more times	8.3	10.1	10.4	11.4	9.9	
N of Valid	2620	2619	2390	1872	9501	
N of Miss	504	306	249	169	1228	

Table 242: Have you changed schools (including changing from elementary to middle and middle to high school) in the past year?

Response	6	8	10	12	Total	
No	62.6	67.3	67.1	82.0	68.9	
Yes	37.4	32.7	32.9	18.0	31.1	
N of Valid	2590	2590	2375	1870	9425	
N of Miss	534	335	264	171	1304	

Table 243: How many times have you changed schools since kindergarten (including changing from elementary to middle and middle to high school)?

Response	6	8	10	12	Total	
Never	36.1	28.4	25.3	27.8	29.6	
1 or 2 times	39.4	33.0	27.1	24.3	31.5	
3 or 4 times	15.0	21.9	28.1	27.5	22.7	
5 or 6 times	6.6	8.7	11.7	11.6	9.5	
7 or more times	3.0	8.0	7.7	8.8	6.7	
N of Valid	2605	2607	2399	1872	9483	
N of Miss	519	318	240	169	1246	

Table 244: Has anyone in your family ever had severe alcohol or drug problems?

Response	6	8	10	12	Total	
No	71.7	62.1	52.2	49.9	59.8	
Yes	28.3	37.9	47.8	50.1	40.2	
N of Valid	2583	2600	2401	1867	9451	
N of Miss	541	325	238	174	1278	

Table 245: About how many adults (over 21) have you known personally who in the past year have: used marijuana, crack, cocaine, or other drugs?

Response	6	8	10	12	Total	
0	79.4	66.4	53.1	47.0	62.8	
1	11.1	14.3	16.2	14.3	13.9	
2	4.6	8.3	11.8	12.2	8.9	
3-4	2.3	4.6	8.1	11.6	6.2	
5	2.5	6.3	10.7	14.9	8.1	
N of Valid	2597	2595	2390	1857	9439	
N of Miss	527	330	249	184	1290	

Table 246: About how many adults (over 21) have you known personally who in the past year have: sold or dealt drugs?

Response	6	8	10	12	Total
0	88.7	79.0	70.1	64.2	76.5
1	6.5	9.9	12.7	12.5	10.
2	2.3	4.5	7.7	9.1	
3-4	1.3	2.8	3.8	7.1	
5	1.1	3.8	5.8	7.1	
N of Valid	2565	2575	2381	1859	
N of Miss	559	350	258	182	

Table 247: About how many adults (over 21) have you known personally who in the past year have: done other things that could get them in trouble with the police, like stealing, selling stolen goods, mugging or assaulting others, etc.?

Response	6	8	10	12	Total	
0	83.8	74.1	67.3	66.3	73.5	
1	9.7	12.8	14.3	11.4	12.1	
2	3.0	5.1	7.0	7.8	5.5	
3-4	1.7	3.1	4.4	5.8	3.6	
5	1.7	4.9	6.9	8.7	5.3	
N of Valid	2581	2584	2391	1860	9416	
N of Miss	543	341	248	181	1313	

Table 248: About how many adults (over 21) have you known personally who in the past year have: gotten drunk or high?

Response	6	8	10	12	Total	
0	65.6	48.3	34.2	30.4	46.0	
1	17.0	20.4	17.8	13.7	17.5	
2	7.1	10.4	13.3	12.0	10.5	
3-4	4.8	7.1	11.5	12.8	8.7	
5	5.5	13.9	23.2	31.1	17.3	
N of Valid	2585	2569	2378	1856	9388	
N of Miss	539	356	261	185	1341	

Table 249: Have you seen or heard information about underage drinking in the past 12 months from the following sources? Radio

Response	6	8	10	12	Total
No	62.5	59.8	60.4	58.4	60.4
Yes	37.5	40.2	39.6	41.6	39.6
N of Valid	2660	2637	2419	1872	9588
N of Miss	464	288	220	169	1141

Table 250: Have you seen or heard information about underage drinking in the past 12 months from the following sources? TV.

Response	6	8	10	12	Total
No	39.6	35.9	37.3	39.4	38.0
Yes	60.4	64.1	62.7	60.6	62.0
N of Valid	2639	2618	2410	1867	9534
N of Miss	485	307	229	174	1195

Table 251: Have you seen or heard information about underage drinking in the past 12 months from the following sources? Print. This includes information on underage drinking you may have seen in the newspaper, on a billboard, in pamphlets, on stickers, etc.

Response	6	8	10	12	Total
No	58.2	51.2	52.3	54.3	54.0
Yes	41.8	48.8	47.7	45.7	46.0
N of Valid	2641	2615	2407	1870	9533
N of Miss	483	310	232	171	1196

Table 252: Have you seen or heard information about underage drinking in the past 12 months from the following sources? Website or social media? (Facebook, Myspace, website, etc.)

Response	6	8	10	12	Total
No	55.2	44.8	41.3	44.1	46.7
Yes	44.8	55.2	58.7	55.9	53.3
N of Valid	2634	2616	2414	1867	9531
N of Miss	490	309	225	174	1198

Table 253: The next questions ask about your opinions of the information you saw or heard. If you have seen or heard more than one ad, please think about your favorite ad when answering these questions. The information about underage drinking that I saw or heard was convincing.

Response	6	8	10	12	Total	
NO!	25.8	18.2	14.1	14.7	18.6	
no	7.6	11.7	19.3	21.0	14.3	
yes	17.6	28.1	33.8	31.5	27.3	
YES!	23.1	20.2	15.4	15.0	18.8	
I have not seen or heard any ads about	25.9	21.7	17.4	17.8	21.0	
underage drinking in the past 12 months.						
N of Valid	2608	2588	2399	1863	9458	
N of Miss	516	337	240	178	1271	

Table 254: The next questions ask about your opinions of the information you saw or heard. If you have seen or heard more than one ad, please think about your favorite ad when answering these questions. The information about underage drinking that I saw or heard grabbed my attention.

Response	6	8	10	12	Total	
NO!	24.3	16.8	13.2	14.6	17.5	
no	10.8	17.5	24.0	23.9	18.6	
yes	17.9	24.5	29.9	28.8	24.9	
YES!	22.6	20.1	15.8	14.9	18.6	
I have not seen or heard any ads about	24.5	21.1	17.1	17.8	20.4	
underage drinking in the past 12 months.						
N of Valid	2597	2587	2393	1864	9441	
N of Miss	527	338	246	177	1288	

Table 255: The next questions ask about your opinions of the information you saw or heard. If you have seen or heard more than one ad, please think about your favorite ad when answering these questions. The information about underage drinking that I saw or heard said something important to me.

Response	6	8	10	12	Total	
NO!	22.9	16.7	14.2	15.0	17.4	
no	9.0	17.6	26.0	25.9	19.0	
yes	16.8	23.8	28.1	26.5	23.5	
YES!	25.9	20.2	14.4	14.7	19.2	
I have not seen or heard any ads about	25.4	21.8	17.3	17.9	20.9	
underage drinking in the past 12 months.						
N of Valid	2580	2573	2388	1864	9405	
N of Miss	544	352	251	177	1324	

Table 256: The next questions ask about your opinions of the information you saw or heard. If you have seen or heard more than one ad, please think about your favorite ad when answering these questions. Seeing or hearing this information about underage drinking made me want to stop or decrease my drinking.

Response	6	8	10	12	Total
NO!	24.3	17.6	16.9	18.5	19.3
no	4.2	10.9	20.5	24.6	14.5
yes	6.8	14.3	20.4	19.6	15.0
YES!	23.3	23.3	18.8	16.0	20.6
I have not seen or heard any ads about	41.5	33.9	23.5	21.3	30.6
underage drinking in the past 12 months.					
N of Valid	2336	2448	2327	1841	8952
N of Miss	788	477	312	200	1777

Table 257: How honest were you in filling out this survey?

Response	6	8	10	12	Total
I was very honest	88.0	83.2	81.3	80.7	83.6
I was honest pretty much of the time	10.5	13.8	15.4	14.8	13.5
I was honest some of the time	1.3	2.4	2.6	3.2	2.3
I was honest once in a while	0.3	0.6	0.7	1.3	0.7
I was not honest at all	0.0	0.0	0.0	0.0	0.0
N of Valid	2714	2638	2425	1889	9666
N of Miss	410	287	214	152	1063