Arkansas Prevention Needs Assessment Survey

Region 8 Frequency Distribution Tables

2016

Counties: Lonoke, Prairie, Pulaski, Saline

Arkansas Department of Human Services Division of Behavioral Health Services Prevention Services

Conducted by International Survey Associates dba Pride Surveys

Contents

- 1 INTRODUCTION
- 2 PERCENTAGE TABLES

11	
16	

List of Frequency Distribution Tables

1	Sex	17
2	Age	17
3	Are you Hispanic or Latino?	17
4	What is your race? Black or African American	18
5	What is your race? Asian	18
6	What is your race? American Indian	18
7	What is your race? Alaska Native	18
8	What is your race? White	19
9	What is your race? Native Hawaiian or Other Pacific Islander	
10	What is your race? Other	19
11	What is the highest level of schooling completed by your mother or	
	father?	20
12	Think of where you live most of the time. Which of the following	
	people live there with you? Mother	20
13	Think of where you live most of the time. Which of the following	
	people live there with you? Stepmother	20
14	Think of where you live most of the time. Which of the following	
	people live there with you? Foster Mother	21
15	Think of where you live most of the time. Which of the following	
	people live there with you? Grandmother	21
16	Think of where you live most of the time. Which of the following	
	people live there with you? Aunt	21
17	Think of where you live most of the time. Which of the following	
	people live there with you? Father	21
18	Think of where you live most of the time. Which of the following	
	people live there with you? Stepfather	22
19	Think of where you live most of the time. Which of the following	
	people live there with you? Foster Father	22
20	Think of where you live most of the time. Which of the following	~~
~ 1	people live there with you? Grandfather	22
21	Think of where you live most of the time. Which of the following	00
~~	people live there with you? Uncle	22
22	Think of where you live most of the time. Which of the following	00
00	people live there with you? Other Adults	23
23	Think of where you live most of the time. Which of the following	00
04	people live there with you? Brother(s)	23
24	Think of where you live most of the time. Which of the following	00
05	people live there with you? Stepbrother(s)	23
25	Think of where you live most of the time. Which of the following	00
26	people live there with you? Sister(s)	23
26	Think of where you live most of the time. Which of the following	24
	people live there with you? Stepsister(s)	24

27	Think of where you live most of the time. Which of the following people live there with you? Other Children	. 24
28	In my school, students have lots of chances to help decide things like class activities and rules.	. 24
20		
29	Teachers ask me to work on special classroom projects.	. 24
30	My teacher(s) notices when I am doing a good job and lets me know about it.	. 25
31	There are lots of chances for students in my school to get involved	0
01	in sports, clubs, and other school activities outside of class.	. 25
32	There are lots of chances for students in my school to talk with a	
	teacher one-on-one.	. 25
33	I feel safe at my school	. 26
34	The school lets my parents know when I have done something well.	26
35	My teachers praise me when I work hard in school.	. 26
36	Are your school grades better than the grades of most students in	
	your class?	. 27
37	I have lots of chances to be part of class discussions or activities.	. 27
38	Now thinking back over the past year in school, how often did you:	
	enjoy being in school?	. 27
39	Now thinking back over the past year in school, how often did you:	
	hate being in school?	. 28
40	Now thinking back over the past year in school, how often did you:	
	try to do your best work in school?	. 28
41	How often do you feel that the school work you are assigned is	
	meaningful and important?	. 28
42	Putting them all together, what were your grades like last year? .	. 29
43	How important do you think the things you are learning in school	
	are going to be for your later life?	. 29
44	Do your parents care about your skipping or cutting school?	. 29
45	During the LAST FOUR WEEKS how many whole days of school	
	have you missed because you skipped or 'cut'?	. 30
46	What are the chances you would be seen as cool if you: smoked	
	cigarettes?	. 30
47	What are the chances you would be seen as cool if you: worked hard	
	at school?	. 30
48	What are the chances you would be seen as cool if you: began	
	drinking alcoholic beverages regularly, that is, at least once or twice	
	a month?	. 31
49	What are the chances you would be seen as cool if you: defended	
	someone who was being bullied?	. 31
50	What are the chances you would be seen as cool if you: smoked	
	marijuana?	. 31
51	What are the chances you would be seen as cool if you: carried a	
	handgun?	. 32

52	What are the chances you would be seen as cool if you: used e-	
	cigarettes, e-cigars or e-hookahs?	32
53	What are the chances you would be seen as cool if you: bullied someone or cyber bullied someone?	32
54	Think of your four best friends (the friends you feel closest to). In	02
	the past year (12 months), how many of your best friends have:	22
55	participated in clubs, organizations or activities at school? Think of your four best friends (the friends you feel closest to). In	33
	the past year (12 months), how many of your best friends have:	
56	smoked cigarettes?	33
56	the past year (12 months), how many of your best friends have:	
	tried beer, wine or hard liquor (for example, vodka, whiskey, or gin)	
57	when their parents didn't know about it?	33
51	the past year (12 months), how many of your best friends have:	
	used e-cigarettes, e-cigars, or e-hookahs?	34
58	Think of your four best friends (the friends you feel closest to). In the past year (12 months), how many of your best friends have:	
	used marijuana?	34
59	Think of your four best friends (the friends you feel closest to). In	
	the past year (12 months), how many of your best friends have: used prescription drugs or non-prescription drugs for the purpose of	
	getting high?	34
60	Think of your four best friends (the friends you feel closest to). In the past year (12 months), how many of your best friends have:	
	used synthetic marijuana (K2, spice) or bath salts?	35
61	Think of your four best friends (the friends you feel closest to). In	
	the past year (12 months), how many of your best friends have: used LSD, cocaine, amphetamines, or other illegal drugs?	35
62	Think of your four best friends (the friends you feel closest to). In	55
	the past year (12 months), how many of your best friends have:	25
63	been bullied?	35
	the past year (12 months), how many of your best friends have:	
64	been suspended from school?	36
04	the past year (12 months), how many of your best friends have:	
	carried a handgun?	36
65	Think of your four best friends (the friends you feel closest to). In the past year (12 months), how many of your best friends have: sold	
	illegal drugs?	36
66	Think of your four best friends (the friends you feel closest to). In	
	the past year (12 months), how many of your best friends have: regularly attended religious services?	37

67	Think of your four best friends (the friends you feel closest to). In the past year (12 months), how many of your best friends have:	
68	stolen or tried to steal a motor vehicle such as a car or motorcycle? Think of your four best friends (the friends you feel closest to). In the past year (12 months), how many of your best friends have:	37
69	been arrested?	37
70	dropped out of school?	38
71	been members of a gang?	38 38
72	How old were you when you first: smoked a cigarette, even just a puff?	39
73	How old were you when you first: had more than a sip or two of beer, wine or hard liquor (for example, vodka, whiskey, or gin)?	39
74	How old were you when you first: began drinking alcoholic beverages regularly, that is, at least once or twice a month?	40
75	How old were you when you first: used Daztrex?	40
76	How old were you when you first: got suspended from school?	41
77	How old were you when you first: got arrested?	41
78	How old were you when you first: carried a handgun?	42
79	How old were you when you first: used e-cigarettes, e-cigars, or e-hookahs?	42
80	How old were you when you first: belonged to a gang?	43
81	How old were you when you first: used prescription drugs not pre- scribed to you?	43
82	How wrong do you think it is for someone your age to: take a handgun to school?	44
83	How wrong do you think it is for someone your age to: steal anything?	44
84	How wrong do you think it is for someone your age to: pick a fight	44
85	with someone?	44 45
86	How wrong do you think it is for someone your age to: stay away from school all day when their parents think they are at school?	45
87	How wrong do you think it is for someone your age to: drink beer, wine or hard liquor (for example, vodka, whiskey, or gin) regularly?	45
88	How wrong do you think it is for someone your age to: smoke cigarettes?	46
89	How wrong do you think it is for someone your age to: smoke marijuana?	46

00	Harry summer de la service de la la Caracteria de la service de la service de la service de la service de la se	
90	How wrong do you think it is for someone your age to: use pre- scription drugs or non-prescription drugs for the purpose of getting	
	high?	46
91	How wrong do you think it is for someone your age to: use synthetic	
	marijuana (K2, spice) or bath salts?	47
92	How wrong do you think it is for someone your age to: use LSD,	
	cocaine, amphetamines or another illegal drug?	47
93	How wrong do you think it is for someone your age to: use e-	
	cigarettes, e-cigars or e-hookahs?	47
94	At school during the past 12 months, did you receive help from the	40
95	resource teacher, speech therapist or other special education teacher? How many times in the past year (12 months) have you: been	48
95	suspended from school?	48
96	How many times in the past year (12 months) have you: carried a	40
50	handgun?	48
97	How many times in the past year (12 months) have you: sold illegal	
	drugs?	49
98	How many times in the past year (12 months) have you: stolen or	
	tried to steal a motor vehicle such as a car or motorcycle?	49
99	How many times in the past year (12 months) have you: participated	
100	in clubs, organizations or activities at school?	50
100	How many times in the past year (12 months) have you: been arrested?	50
101	How many times in the past year (12 months) have you: attacked someone with the idea of seriously hurting them?	51
102	How many times in the past year (12 months) have you: been drunk	51
102	or high at school?	51
103	How many times in the past year (12 months) have you: taken a	
	handgun to school?	52
104	Are you currently on probation, or assigned a probation officer with	
	Juvenile Court?	52
105	Have you ever belonged to a gang?	52
106	If you have ever belonged to a gang, did that gang have a name?	53
107	You are at a party at someone's house, and one of your friends offers	E 2
108	you a drink containing alcohol. What would you say or do? How often do you attend religious services or activities?	53 53
100	I think sometimes it's okay to cheat at school.	55 54
110	It is important to think before you act.	54
111	Sometimes I think that life is not worth it.	54
112	At times I think I am no good at all	55
113	All in all, I am inclined to think that I am a failure	55
114	In the past year, have you felt depressed or sad MOST days, even	
	if you felt okay sometimes?	55
115	It is all right to beat up people if they start the fight.	56
116	I think it is okay to take something without asking if you can get	56
	away with it	56

117	Where do you get the most information about living a drug and alcohol free life? Parents/guardians	56
118	Where do you get the most information about living a drug and alcohol free life? Friends	57
119	Where do you get the most information about living a drug and alcohol free life? Family members	57
120	Where do you get the most information about living a drug and alcohol free life? School	57
121	Where do you get the most information about living a drug and	
122	alcohol free life? Internet	58
123	alcohol free life? TV	58
124	alcohol free life? Social media	58
	or in other ways) if they: smoked one or more packs of cigarettes per day?	59
125	How much do you think people risk harming themselves (physically or in other ways) if they: try marijuana once or twice?	59
126	How much do you think people risk harming themselves (physically	59
127	or in other ways) if they: smoke marijuana once or twice a week? . How much do you think people risk harming themselves (physically	59
		60
128	How much do you think people risk harming themselves (physically or in other ways) if they: have five or more drinks of an alcoholic	60
129	beverage once or twice a weekend?	60
	or in other ways) if they: use prescription drugs that are not pre- scribed to them?	60
130	How much do you think people risk harming themselves (physically or in other ways) if they: use non-prescription drugs to get high?	61
131	How much do you think people risk harming themselves (physically or in other ways) if they: use e-cigarettes, e-cigars, or e-hookahs?	61
132	Have you ever used smokeless tobacco (chew, snuff, plug, dipping tobacco, or chewing tobacco)?	61
133	How often have you used smokeless tobacco during the past 30 days?	
134	Have you ever smoked cigarettes?	62
134	How frequently have you smoked cigarettes during the past 30 days?	62
135	Which statement best describes rules about smoking inside your	02
120		63
107	home or your family cars?	
137	Have you ever used e-cigarettes, e-cigars, or e-hookahs?	63
138	How frequently have you used e-cigarettes, e-cigars, or e-hookahs?	64
139	During this school year, were you taught in any of your classes about	64
	the dangers of tobacco use?	64

140	During the past 12 months, have you participated in any community	
	activities to discourage people your age from using cigarettes, chew-	
	ing tobacco, snuff, dip or cigars, e-cigarettes, e-cigars, or e-hookahs?	64
141	Think back over the last two weeks. How many times have you had	
	five or more alcoholic drinks in a row?	65
142	During the past 30 days, how many times did you ride in a car or	
	other vehicle driven by someone who had been drinking alcohol or	
	using drugs to get high?	65
143	During the past 30 days, how many times did you drive a car or	
	other vehicle when you had been drinking alcohol or using drugs to	
	get high?	65
144	If you drank alcohol (not just a sip or taste) in the past year, how	~~
145	did you usually get it?	66
145	If you drank alcohol (not just a sip or taste) in the past year, where did you usually drink it?	66
146	How do you feel about someone your age having one or two drinks	66
140	of an alcoholic beverage nearly every day?	67
147	On how many occasions have you had alcoholic beverages (beer,	07
1.11	wine or hard liquor) to drink in your lifetime - more than just a few	
	sips?	67
148	On how many occasions have you drunk one of more drinks of an	
	alcoholic beverage during the past 30 days?	67
149	On how many occasions have you used marijuana (grass, pot) or	
	hashish (hash, hash oil) in your lifetime?	68
150	On how many occasions have you used marijuana (grass, pot) or	
	hashish (hash, hash oil) during the past 30 days?	68
151	On how many occasions have you used LSD or other psychedelics	
	in your lifetime?	68
152	On how many occasions have you used LSD or other psychedelics	60
150	during the past 30 days?	69
153	On how many occasions have you used cocaine or crack in your lifetime?	69
154	On how many occasions have you used cocaine or crack during the	09
154	past 30 days?	69
155	On how many occasions have you sniffed glue, breathed the contents	09
155	of an aerosol spray can, or inhaled other gases or sprays, in order to	
	get high in your lifetime?	70
156	On how many occasions have you sniffed glue, breathed the contents	
	of an aerosol spray can, or inhaled other gases or sprays, in order to	
	get high during the past 30 days?	70
157	On how many occasions have you used Daztrex in your lifetime?	71
158	On how many occasions have you used Daztrex during the past 30	
	days?	71
159	On how many occasions have you used synthetic marijuana (K2,	_
	spice) in your lifetime?	71

160	On how many occasions have you used synthetic marijuana (K2, spice) during the past 30 days?	72
161	On how many occasions have you used methamphetamines (meth, speed, crank, crystal meth) in your lifetime?	72
162	On how many occasions have you used methamphetamines (meth, speed, crank, crystal meth) in the past 30 days?	72
163	On how many occasions have you used other chemical products (bath salts, plant food, etc.) in your lifetime?	73
164	On how many occasions have you used other chemical products (bath salts, plant food, etc.) during the past 30 days?	73
165	On how many occasions have you used heroin or other opiates in your lifetime?	73
166	On how many occasions have you used heroin or other opiates during the past 30 days?	74
167	On how many occasions have you used MDMA ('X', 'E', or ecstasy) in your lifetime?	74
168	On how many occasions have you used MDMA ('X', 'E', or ecstasy) during the past 30 days?	74
169	On how many occasions have you taken prescription drugs (such as Valium, Xanax, Ritalin, Adderall, OxyContin, Darvocet, or sleeping	
170	pills) not prescribed to you in your lifetime?	75
	Valium, Xanax, Ritalin, Adderall, OxyContin, Darvocet, or sleeping pills) not prescribed to you during the past 30 days?	75
171	On how many occasions have you taken non-prescription medicines such as diet pills (for example, Dietac, Dexatrim or Prolamine), stay-awake pills (for example No-Doz, Vivarin, or Wake), or cough	
172	or cold medicines (robos, DXM, etc.) to get high in your lifetime? . On how many occasions have you taken non-prescription medicines	76
	such as diet pills (for example, Dietac, Dexatrim or Prolamine), stay-awake pills (for example No-Doz, Vivarin, or Wake), or cough or cold medicines (robos, DXM, etc.) to get high during the past	
173	30 days?	76
173	drinking alcoholic beverages during the past 30 days?	77
1/4	On how many occasions have you drunk flavored alcoholic bev- erages, sometimes called 'alcopops' (like Mike's Hard Lemonade, Smirnoff Ice, Bacardi Breezers, etc.) in your lifetime?	77
175	On how many occasions have you drunk flavored alcoholic bev-	11
176	erages, sometimes called 'alcopops' (like Mike's Hard Lemonade, Smirnoff Ice, Bacardi Breezers, etc.) during the past 30 days? If you used prescription drugs or over the counter drugs without a	78
	doctor telling you to use it or for the purpose of getting high, where did you get these drugs? - Did not use	78

177	If you used prescription drugs or over the counter drugs without a doctor telling you to use it or for the purpose of getting high, where	
178	did you get these drugs? - Bought or took from store or shop If you used prescription drugs or over the counter drugs without a	78
	doctor telling you to use it or for the purpose of getting high, where did you get these drugs? - Got from parents with permission	79
179	If you used prescription drugs or over the counter drugs without a doctor telling you to use it or for the purpose of getting high, where	
180	did you get these drugs? - Got from home without permission If you used prescription drugs or over the counter drugs without a	79
181	doctor telling you to use it or for the purpose of getting high, where did you get these drugs? - Got from relative with permission If you used prescription drugs or over the counter drugs without a	79
101	doctor telling you to use it or for the purpose of getting high, where did you get these drugs? - Got from relative without permission	79
182	If you used prescription drugs or over the counter drugs without a doctor telling you to use it or for the purpose of getting high, where	15
183	did you get these drugs? - Got from friend's home with permission . If you used prescription drugs or over the counter drugs without a	80
184	doctor telling you to use it or for the purpose of getting high, where did you get these drugs? - Got from friend's home without permission If you used prescription drugs or over the counter drugs without a	80
	doctor telling you to use it or for the purpose of getting high, where did you get these drugs? - Got from friend at school	80
185	If you used prescription drugs or over the counter drugs without a doctor telling you to use it or for the purpose of getting high, where	
186	did you get these drugs? - Got from friend at party	80
187	doctor telling you to use it or for the purpose of getting high, where did you get these drugs? - Got from friend, elsewhere	81
100	doctor telling you to use it or for the purpose of getting high, where did you get these drugs? - Got from internet sale	81
188	During the last month, about how many marijuana cigarettes, or the equivalent, did you smoke a day, on the average?	81
189	How wrong do your friends feel it would be for YOU to: have one or two drinks of an alcoholic beverage nearly every day?	82
190	How wrong do your friends feel it would be for YOU to: smoke tobacco?	82
191	How wrong do your friends feel it would be for YOU to: smoke marijuana?	82
192	How wrong do your friends feel it would be for YOU to: use pre- scription drugs not prescribed to you?	83
193	How wrong would most adults (over 21) in your neighborhood think it is for kids your age: to use marijuana?	83

194	How wrong would most adults (over 21) in your neighborhood think it is for kids your age: to drink alcohol?	83
195	How wrong would most adults (over 21) in your neighborhood think it is for kids your age: to smoke cigarettes?	
196	How much do each of the following statements describe your neighborhood? crime and/or drug selling	84
197	How much do each of the following statements describe your neighborhood? fights	84
198	How much do each of the following statements describe your neighborhood? lots of empty or abandoned buildings	85
199	How much do each of the following statements describe your neighborhood? lots of graffiti	85
200 201	I feel safe in my neighborhood	
202	caught by the police?	86
203	the police?	
204	caught by the police?	
205	to get some?	
206	vodka, whiskey, or gin), how easy would it be for you to get some? . If you wanted to get a drug like cocaine, LSD, or amphetamines, how easy would it be for you to get some?	
207	If you wanted to get a handgun, how easy would it be for you to get one?	
208	If you wanted to get some marijuana, how easy would it be for you to get some?	
209	If you wanted to get prescription drugs for the purpose of getting high, how easy would it be for you to get some?	88
210	If you wanted to get synthetic marijuana such as K2 or chemical products such as bath salts to get high, how easy would it be for you to get some?	89
211	If you wanted to get steroids to use or to enhance athletic perfor- mance, how easy would it be for you to get some?	
212	If you wanted to get e-cigarettes, e-cigars, or e-hookahs, how easy would it be for you to get some?	
213	During the past 12 months, have you participated in any alcohol prevention programs or seen any alcohol prevention messages in your school or community? Yes, a school-based program focused	
	on preventing underage drinking and/or drinking and driving	90

214	During the past 12 months, have you participated in any alcohol prevention programs or seen any alcohol prevention messages in your school or community? Yes, a community-based program focused on preventing underage drinking and/or drinking and driving (for example, through your church or temple or through youth groups like Boys and Girls Club or 4-H).	90
215	During the past 12 months, have you participated in any alcohol prevention programs or seen any alcohol prevention messages in your school or community? Yes, a media campaign addressing underage drinking and/or drinking and driving (for example, newspaper ads, posters, pamphlets, radio, TV).	90
216	During the past 12 months, have you participated in any alcohol prevention programs or seen any alcohol prevention messages in your school or community? No	90
217	How wrong do your parents feel it would be for YOU to: have one or two drinks of an alcoholic beverate nearly every day?	91
218	How wrong do your parents feel it would be for YOU to: smoke	
219	tobacco?	91
	marijuana?	91
220	How wrong do your parents feel it would be for YOU to: use pre- scription drugs not prescribed to you?	92
221	How wrong do your parents feel it would be for YOU to: steal something worth more than \$5?	92
222	How wrong do your parents feel it would be for YOU to: draw graffiti, write things, or draw pictures on buildings or other property	52
222	(without the owner's permission)?	92
223	How wrong do your parents feel it would be for YOU to: pick a fight with someone?	93
224	During the past 12 months, have you talked with at least one of your parents about the dangers of underage drinking and/or drinking and driving? By parents, we mean either your biological parents, adoptive parents, stepparents, or adult guardians - whether or not	
	they live with you.	93
225 226	The rules in my family are clear. People in my family have serious arguments about the same things,	93
220	and often insult or yell at each other.	94
227	When I am not at home, one of my parents knows where I am and who I am with.	94
228	My family has clear rules about alcohol and drug use	94
229	If you skipped school would you be caught by your parents?	95
230	My parents ask if I've gotten my homework done	95
231 232	Would your parents know if you did not come home on time? Do you know how to properly dispose of leftover prescription drugs?	95 96

233	
004	liquor (for example, vodka, whiskey or gin)?
234	Have any of your brothers or sisters ever: smoked marijuana? 96
235	Have any of your brothers or sisters ever: smoked cigarettes? 96
236	Have any of your brothers or sisters ever: taken a handgun to school? 97
237	Have any of your brothers or sisters ever: been suspended or expelled
	from school?
238	Have any of your brothers or sisters ever: used e-cigarettes, e-cigars
	or e-hookahs?
239	Have any of your brothers or sisters ever: used prescription drugs
	not prescribed to him/her?
240	Have you changed homes in the past year (the last 12 months)? 98
241	How many times have you changed homes since kindergarten? 98
242	Have you changed schools (including changing from elementary to
	middle and middle to high school) in the past year?
243	How many times have you changed schools since kindergarten (in-
	cluding changing from elementary to middle and middle to high
	school)?
244	Has anyone in your family ever had severe alcohol or drug problems? 99
245	About how many adults (over 21) have you known personally who
	in the past year have: used marijuana, crack, cocaine, or other drugs? 99
246	About how many adults (over 21) have you known personally who
	in the past year have: sold or dealt drugs?
247	About how many adults (over 21) have you known personally who
	in the past year have: done other things that could get them in
	trouble with the police, like stealing, selling stolen goods, mugging
	or assaulting others, etc.?
248	About how many adults (over 21) have you known personally who
	in the past year have: gotten drunk or high?
249	Have you seen or heard information about underage drinking in the
	past 12 months from the following sources? Radio
250	Have you seen or heard information about underage drinking in the
	past 12 months from the following sources? TV
251	Have you seen or heard information about underage drinking in the
	past 12 months from the following sources? Print. This includes
	information on underage drinking you may have seen in the news-
	paper, on a billboard, in pamphlets, on stickers, etc
252	Have you seen or heard information about underage drinking in the
	past 12 months from the following sources? Website or social me-
	dia? (Facebook, Myspace, website, etc.)
253	The next questions ask about your opinions of the information you
	saw or heard. If you have seen or heard more than one ad, please
	think about your favorite ad when answering these questions. The
	information about underage drinking that I saw or heard was con-
	vincing

254	The next questions ask about your opinions of the information you saw or heard. If you have seen or heard more than one ad, please think about your favorite ad when answering these questions. The information about underage drinking that I saw or heard grabbed	
	my attention.	102
255	The next questions ask about your opinions of the information you saw or heard. If you have seen or heard more than one ad, please think about your favorite ad when answering these questions. The	
	information about underage drinking that I saw or heard said some-	
	thing important to me.	102
256	The next questions ask about your opinions of the information you saw or heard. If you have seen or heard more than one ad, please think about your favorite ad when answering these questions. Seeing or hearing this information about underage drinking made me want	
	to stop or decrease my drinking.	103
257	How honest were you in filling out this survey?	

List of Figures

1	Grade Chart
2	Gender Chart
3	Age Chart
4	Ethnic Origin Chart

1 INTRODUCTION

This report was generated from data collected on the 2016 Arkansas Prevention Needs Assessment Student Survey. This report contains basic frequency tables of all data collected and graphs on the selected demographic variables of grade, gender, age and ethnic origin. The graph on ethnic origin is represented as a bar chart rather than as a pie chart. This is because students were allowed to mark more than one response for ethnic origin as opposed to being allowed to mark only one response. The bars represent the percent of students who marked each of the ethnic categories.

Questions regarding the information found in this report can be directed to:

International Survey Associates dba Pride Surveys

Mr. Jay Gleaton 2140 Newmarket Parkway Suite 116 Marietta, GA 30067 Telephone: (800) 279-6361 Fax: (770) 726-9327 Website: http://www.pridesurveys.com

Grade Chart

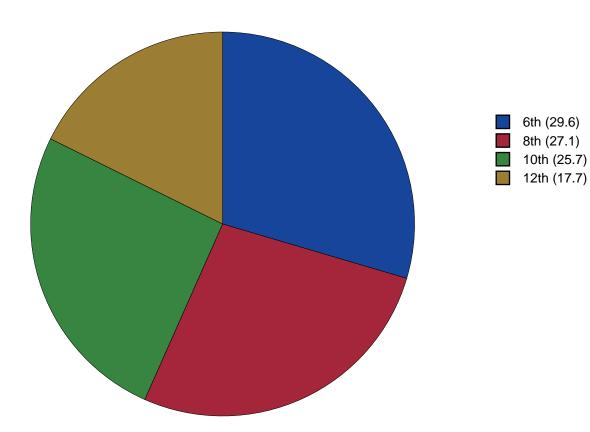


Figure 1: Grade Chart

Gender Chart

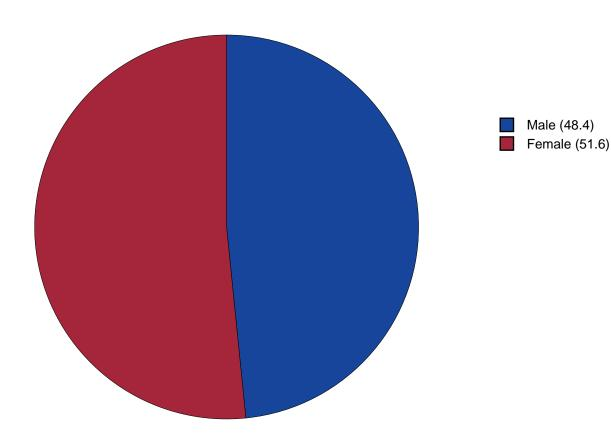


Figure 2: Gender Chart

Age Chart

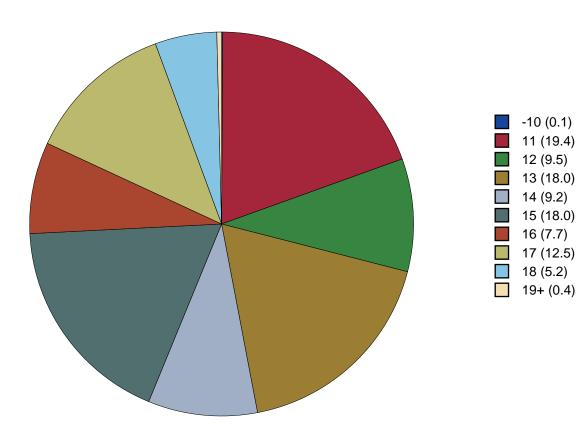


Figure 3: Age Chart

Ethnic Origin Chart

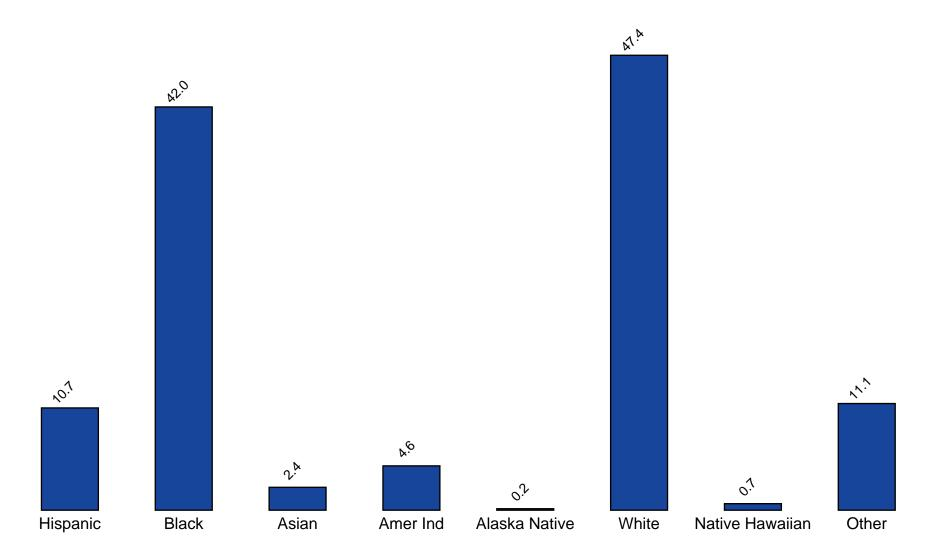


Figure 4: Ethnic Origin Chart

2 PERCENTAGE TABLES

The following tables contain frequency distribution detailing how your students responded to each question on the survey. The tables appear in the same order as the questions on the survey. The tables include breakdowns by grade level as well as overall percentages. The *N* of *Valid* row is a frequency count of the number of valid responses to each question for each grade and overall. The *N* of *Miss* row is a frequency count of the number of invalid(marked more than one response) or missing (i.e. did not respond) responses to each question for each grade and overall.

For the questions that allowed more than one response (i.e. race, live with, etc.) each response becomes a separate table. If a student did not mark the response, that was counted as a NO response, and if they did mark the response, that was counted as a YES response. Since a non response is a valid response for these questions, the N of Miss will always be zero for these questions.

Table 1: Sex

Response	6	8	10	12	Total	
Male	48.9	51.1	47.1	45.5	48.4	
Female	51.1	48.9	52.9	54.5	51.6	
N of Valid	3444	3156	3006	2073	11679	
N of Miss	38	34	21	10	103	

Table 2: Age

Response	6	8	10	12	Total	
10 or younger	0.5	0.0	0.0	0.0	0.1	
11	65.7	0.0	0.0	0.0	19.4	
12	31.9	0.3	0.0	0.0	9.5	
13	1.9	64.6	0.0	0.0	18.0	
14	0.0	33.1	0.8	0.0	9.2	
15	0.0	2.0	67.8	0.0	18.0	
16	0.0	0.1	29.3	0.6	7.7	
17	0.0	0.0	2.0	67.9	12.5	
18	0.0	0.0	0.1	29.3	5.2	
19 or older	0.0	0.0	0.0	2.2	0.4	
N of Valid	3461	3177	3017	2078	11733	
N of Miss	21	13	10	5	49	

Table 3: Are you Hispanic or Latino?

Response	6	8	10	12	Total
No	89.5	87.8	89.9	90.7	89.3
Yes	10.5	12.2	10.1	9.3	10.7
N of Valid	3242	3106	2970	2060	11378
N of Miss	240	84	57	23	404

Table 4: What is your race? Black or African American

Response	6	8	10	12	Total	
No	58.4	59.9	57.1	55.6	58.0	
Yes	41.6	40.1	42.9	44.4	42.0	
N of Valid	3482	3190	3027	2083	11782	
N of Miss	0	0	0	0	0	

Table 5: What is your race? Asian

Response	6	8	10	12	Total
No	97.8	98.1	97.0	97.5	97.6
Yes	2.2	1.9	3.0	2.5	2.4
N of Valid	3482	3190	3027	2083	11782
N of Miss	0	0	0	0	0

Table 6: What is your race? American Indian

Response	6	8	10	12	Total
No	93.9	95.0	96.2	97.4	95.4
Yes	6.1	5.0	3.8	2.6	4.6
N of Valid	3482	3190	3027	2083	11782
N of Miss	0	0	0	0	0

Table 7: What is your race? Alaska Native

Response	6	8	10	12	Total
No	99.8	99.8	99.8	100.0	99.8
Yes	0.2	0.2	0.2	0.0	0.2
N of Valid	3482	3190	3027	2083	11
N of Miss	0	0	0	0	

Table 8: What is your race? White

Response	6	8	10	12	Total	
No	54.1	51.8	52.2	52.0	52.6	
Yes	45.9	48.2	47.8	48.0	47.4	
N of Valid	3482	3190	3027	2083	11782	
N of Miss	0	0	0	0	0	

Table 9: What is your race? Native Hawaiian or Other Pacific Islander

Response	6	8	10	12	Total
No	99.3	99.3	99.4	99.2	99.3
Yes	0.7	0.7	0.6	0.8	0.7
N of Valid	3482	3190	3027	2083	11782
N of Miss	0	0	0	0	0

Table 10: What is your race? Other

Response	6	8	10	12	Total
No	87.7	86.6	90.6	91.9	88.9
Yes	12.3	13.4	9.4	8.1	11.1
N of Valid	3482	3190	3027	2083	11782
N of Miss	0	0	0	0	0

Response	6	8	10	12	Total	
Completed grade school or less	4.0	3.5	1.8	2.6	3.0	
Some high school	2.9	5.6	8.7	13.5	7.0	
Completed high school	10.3	12.5	14.5	16.3	13.1	
Some college	9.0	12.3	17.1	19.2	13.8	
Completed college	24.7	28.1	28.4	24.8	26.6	
Graduate or professional school after col-	16.4	16.4	16.4	14.4	16.0	
lege						
Don't know	31.1	19.8	11.4	7.5	18.7	
Does not apply	1.5	1.9	1.7	1.8	1.7	
N of Valid	3278	3073	2962	2048	11361	
N of Miss	204	117	65	35	421	

Table 11: What is the highest level of schooling completed by your mother or father?

Table 12: Think of where you live most of the time. Which of the following people live there with you? Mother

Response	6	8	10	12	Total	
No	11.1	13.0	14.1	16.9	13.4	
Yes	88.9	87.0	85.9	83.1	86.6	
N of Valid	3482	3190	3027	2083	11782	
N of Miss	0	0	0	0	0	

Table 13: Think of where you live most of the time. Which of the following people live there with you? Stepmother

Response	6	8	10	12	Total
No	95.3	94.5	94.7	95.0	94.9
Yes	4.7	5.5	5.3	5.0	5.1
N of Valid	3482	3190	3027	2083	11782
N of Miss	0	0	0	0	0

Table 14: Think of where you live most of the time. Which of the following people live there with you? Foster Mother

Response	6	8	10	12	Total
No	99.5	99.5	99.6	99.6	99.5
Yes	0.5	0.5	0.4	0.4	0.5
N of Valid	3482	3190	3027	2083	11782
N of Miss	0	0	0	0	0

Table 15: Think of where you live most of the time. Which of the following people live there with you? Grandmother

Response	6	8	10	12	Total
No	86.3	88.3	90.3	90.3	88.6
Yes	13.7	11.7	9.7	9.7	11.4
N of Valid	3482	3190	3027	2083	11782
N of Miss	0	0	0	0	0

Table 16: Think of where you live most of the time. Which of the following people live there with you? Aunt

Response	6	8	10	12	Total
No	94.6	95.8	96.4	96.1	95.7
Yes	5.4	4.2	3.6	3.9	4.3
N of Valid	3482	3190	3027	2083	11782
N of Miss	0	0	0	0	C

Table 17: Think of where you live most of the time. Which of the following people live there with you? Father

Response	6	8	10	12	Total
No	46.6	46.8	48.7	52.0	48.1
Yes	53.4	53.2	51.3	48.0	51.9
N of Valid	3482	3190	3027	2083	11782
N of Miss	0	0	0	0	0

Table 18: Think of where you live most of the time. Which of the following people live there with you? Stepfather

Response	6	8	10	12	Total	
No	85.3	84.8	85.3	86.7	85.4	
Yes	14.7	15.2	14.7	13.3	14.6	
N of Valid	3482	3190	3027	2083	11782	
N of Miss	0	0	0	0	0	

Table 19: Think of where you live most of the time. Which of the following people live there with you? Foster Father

Response	6	8	10	12	Total
No	99.5	99.6	99.8	99.7	99.7
Yes	0.5	0.4	0.2	0.3	0.3
N of Valid	3482	3190	3027	2083	11782
N of Miss	0	0	0	0	0

Table 20: Think of where you live most of the time. Which of the following people live there with you? Grandfather

Response	6	8	10	12	Total
No	93.0	94.1	95.5	95.4	94.4
Yes	7.0	5.9	4.5	4.6	5.6
N of Valid	3482	3190	3027	2083	11782
N of Miss	0	0	0	0	0

Table 21: Think of where you live most of the time. Which of the following people live there with you? Uncle

Response	6	8	10	12	Total
No	94.8	95.9	97.4	97.4	96.2
Yes	5.2	4.1	2.6	2.6	3.8
N of Valid	3482	3190	3027	2083	11782
N of Miss	0	0	0	0	0

6 8 10 12 Total Response 98.1 No 97.2 97.6 97.7 97.7 Yes 2.8 2.4 1.9 2.3 2.3 N of Valid 3190 3027 2083 11782 3482 N of Miss 0 0 0 0 0

Table 22: Think of where you live most of the time. Which of the following people live there with you? Other Adults

Table 23: Think of where you live most of the time. Which of the following people live there with you? Brother(s)

Response	6	8	10	12	Total	
No	52.0	53.0	57.7	61.3	55.4	
Yes	48.0	47.0	42.3	38.7	44.6	
N of Valid	3482	3190	3027	2083	11782	
N of Miss	0	0	0	0	0	

Table 24: Think of where you live most of the time. Which of the following people live there with you? Stepbrother(s)

Response	6	8	10	12	Total
No	95.6	96.0	96.6	97.8	96.3
Yes	4.4	4.0	3.4	2.2	3.7
N of Valid	3482	3190	3027	2083	11782
N of Miss	0	0	0	0	0

Table 25: Think of where you live most of the time. Which of the following people live there with you? Sister(s)

Response	6	8	10	12	Total
No	55.3	53.7	59.8	62.6	57.3
Yes	44.7	46.3	40.2	37.4	42.7
N of Valid	3482	3190	3027	2083	11782
N of Miss	0	0	0	0	0

 Table 26: Think of where you live most of the time. Which of the following people live there with you? Stepsister(s)

 Response
 6
 8
 10
 Total

Response	0	8	10	12	Total	
No	95.8	95.9	97.0	97.9	96.5	
Yes	4.2	4.1	3.0	2.1	3.5	
N of Valid	3482	3190	3027	2083	11782	
N of Miss	0	0	0	0	0	

Table 27: Think of where you live most of the time. Which of the following people live there with you? Other Children

Response	6	8	10	12	Total
No	95.3	95.2	96.1	96.3	95.7
Yes	4.7	4.8	3.9	3.7	4.3
N of Valid	3482	3190	3027	2083	11782
N of Miss	0	0	0	0	0

Table 28: In my school, students have lots of chances to help decide things like class activities and rules.

Response	6	8	10	12	Total
NO!	12.1	12.7	15.1	20.5	14.5
no	34.2	37.8	36.4	35.0	35.9
yes	44.2	42.6	41.0	36.4	41.6
YES!	9.5	6.9	7.5	8.1	8.0
N of Valid	3364	3114	2976	2047	11501
N of Miss	118	76	51	36	281

Table 29: Teachers ask me to work on special classroom projects.

Response	6	8	10	12	Total
NO!	8.6	9.3	9.9	9.0	9.2
no	33.4	37.3	42.0	40.8	38.0
yes	42.8	42.5	41.4	41.5	42.1
YES!	15.2	10.9	6.8	8.6	10.7
N of Valid	3367	3105	2977	2039	11488
N of Miss	115	85	50	44	294

Table 30: My teacher(s) notices when I am doing a good job and lets me know about it.

Response	6	8	10	12	Total	
NO!	5.9	7.6	8.3	9.6	7.6	
no	19.5	25.0	27.9	29.1	24.9	
yes	46.2	44.8	47.5	47.3	46.4	
YES!	28.4	22.5	16.3	14.0	21.1	
N of Valid	3355	3097	2955	2030	11437	
N of Miss	127	93	72	53	345	

Table 31: There are lots of chances for students in my school to get involved in sports, clubs, and other school activities outside of class.

Response	6	8	10	12	Total	
NO!	3.6	2.4	2.2	3.4	2.9	
no	10.9	7.4	5.3	8.2	8.0	
yes	39.1	39.1	35.7	43.1	38.9	
YES!	46.5	51.1	56.8	45.3	50.2	
N of Valid	3384	3113	2964	2032	11493	
N of Miss	98	77	63	51	289	

Table 32: There are lots of chances for students in my school to talk with a teacher one-on-one.

Response	6	8	10	12	Total	
NO!	4.9	5.8	5.2	6.4	5.5	
no	15.9	20.4	21.7	22.1	19.7	
yes	46.1	48.5	50.9	53.3	49.3	
YES!	33.2	25.4	22.2	18.3	25.6	
N of Valid	3346	3091	2961	2031	11429	
N of Miss	136	99	66	52	353	

Table 33: I feel safe at my school.

Response	6	8	10	12	Total	
NO!	7.3	9.4	8.4	9.2	8.5	
no	11.5	17.9	19.1	17.4	16.2	
yes	44.6	51.5	55.4	58.7	51.7	
YES!	36.6	21.2	17.1	14.7	23.5	
N of Valid	3351	3087	2951	2026	11415	
N of Miss	131	103	76	57	367	

Table 34: The school lets my parents know when I have done something well.

Response	6	8	10	12	Total	
NO!	14.2	21.8	27.1	31.6	22.7	
no	34.5	41.9	46.9	46.4	41.8	
yes	33.6	27.5	21.2	17.8	25.9	
YES!	17.7	8.8	4.8	4.2	9.5	
N of Valid	3332	3076	2944	2021	11373	
N of Miss	150	114	83	62	409	

Table 35: My teachers praise me when I work hard in school.

Response	6	8	10	12	Total	
NO!	13.4	16.9	18.7	18.5	16.6	
no	34.3	39.6	43.3	43.5	39.7	
yes	37.5	33.9	32.0	32.1	34.1	
YES!	14.8	9.6	6.1	6.0	9.6	
N of Valid	3307	3080	2953	2025	11365	
N of Miss	175	110	74	58	417	

Response	6	8	10	12	Total	
NO!	6.4	6.7	6.3	6.7	6.5	
no	25.2	27.9	29.0	25.7	27.0	
yes	49.1	48.5	49.6	50.7	49.3	
YES!	19.3	17.0	15.1	16.9	17.2	
N of Valid	3316	3062	2939	2028	11345	
N of Miss	166	128	88	55	437	

Table 36: Are your school grades better than the grades of most students in your class?

Table 37: I have lots of chances to be part of class discussions or activities.

Response	6	8	10	12	Total	
NO!	4.0	3.7	2.7	4.4	3.7	
no	12.7	14.7	13.3	15.0	13.8	
yes	47.4	55.2	61.7	61.5	55.7	
YES!	35.8	26.3	22.3	19.0	26.8	
N of Valid	3346	3096	2960	2027	11429	
N of Miss	136	94	67	56	353	

Table 38: Now thinking back over the past year in school, how often did you: enjoy being in school?

Response	6	8	10	12	Total	
Never	5.0	7.5	8.6	13.3	8.0	
Seldom	9.1	14.0	16.7	18.4	14.0	
Sometimes	33.9	41.0	42.5	42.6	39.6	
Often	27.0	26.6	23.7	19.6	24.7	
Almost always	25.0	11.0	8.5	6.2	13.6	
N of Valid	3387	3114	2961	2014	11476	
N of Miss	95	76	66	69	306	

Response	6	8	10	12	Total		
Never	18.1	7.2	4.9	5.2	9.5		
Seldom	33.0	26.3	19.6	15.6	24.7		
Sometimes	28.5	35.6	38.3	37.4	34.5		
Often	11.9	19.0	23.8	25.0	19.2		
Almost always	8.5	11.8	13.3	16.8	12.1		
N of Valid	3331	3090	2952	2008	11381		
N of Miss	151	100	75	75	401		

Table 39: Now thinking back over the past year in school, how often did you: hate being in school?

Table 40: Now thinking back over the past year in school, how often did you: try to do your best work in school?

Response	6	8	10	12	Total		
Never	0.5	0.5	0.7	1.1	0.7		
Seldom	1.0	1.2	1.9	2.9	1.6		
Sometimes	5.3	9.9	13.0	14.6	10.2		
Often	18.3	29.8	35.5	35.1	28.8		
Almost always	74.9	58.5	48.9	46.4	58.7		
N of Valid	3330	3076	2941	1999	11346		
N of Miss	152	114	86	84	436		

Table 41: How often do you feel that the school work you are assigned is meaningful and important?

Response	6	8	10	12	Total	
Never	3.8	5.2	8.0	9.5	6.3	
Seldom	8.3	17.4	24.1	28.3	18.4	
Sometimes	23.0	31.6	35.8	37.8	31.2	
Often	31.1	28.9	22.6	17.7	25.9	
Almost always	33.8	17.0	9.5	6.7	18.2	
N of Valid	3324	3087	2941	1991	11343	
N of Miss	158	103	86	92	439	

Table 42: Putting them all together, what were your grades like last year?

Response	6	8	10	12	Total	
Mostly F's	1.2	0.9	1.2	0.9	1.1	
Mostly D's	1.7	3.1	4.8	3.1	3.2	
Mostly C's	10.4	16.7	23.1	23.4	17.9	
Mostly B's	30.4	38.0	37.7	39.2	36.0	
Mostly A's	56.3	41.3	33.2	33.5	41.9	
N of Valid	3034	2921	2859	1973	10787	
N of Miss	448	269	168	110	995	

Table 43: How important do you think the things you are learning in school are going to be for your later life?

Response	6	8	10	12	Total
Very important	52.8	30.7	17.1	11.5	30.3
Quite important	23.6	24.7	19.5	16.1	21.5
Fairly important	16.3	26.5	31.8	31.4	25.7
Slightly important	5.6	14.7	24.9	32.4	17.8
Not at all important	1.7	3.4	6.6	8.6	4.7
N of Valid	3370	3099	2948	2000	11417
N of Miss	112	91	79	83	365

Table 44: Do your parents care about your skipping or cutting school?

Response	6	8	10	12	Total
Yes	95.6	96.5	96.2	91.4	95.3
No	4.4	3.5	3.8	8.6	4.7
N of Valid	3369	3094	2938	1994	11395
N of Miss	113	96	89	89	387

Response	6	8	10	12	Total
None	77.3	78.1	75.9	53.1	72.9
1	8.8	8.3	8.9	18.5	10.4
2	5.4	5.1	5.2	10.7	6.2
3	4.3	4.0	3.8	6.5	4.5
4-5	3.0	2.9	3.7	7.1	3.9
6-10	0.8	1.0	1.5	2.7	1.4
11 or more	0.5	0.7	1.0	1.4	0.8
N of Valid	3378	3108	2937	1994	11417
N of Miss	104	82	90	89	365

Table 45: During the LAST FOUR WEEKS how many whole days of school have you missed because you skipped or 'cut'?

Table 46: What are the chances you would be seen as cool if you: smoked cigarettes?

Response	6	8	10	12	Total
No or very little chance	88.1	76.9	72.6	73.3	78.4
Little chance	5.7	12.0	14.1	14.5	11.1
Some chance	3.0	7.1	8.3	7.6	6.3
Pretty good chance	1.9	2.5	3.3	2.6	2.6
Very good chance	1.3	1.4	1.7	2.1	1.6
N of Valid	3306	3071	2922	1985	11284
N of Miss	176	119	105	98	498

Table 47: What are the chances you would be seen as cool if you: worked hard at school?

Response	6	8	10	12	Total	
No or very little chance	5.3	9.5	10.1	10.8	8.6	
Little chance	6.2	13.5	13.7	13.4	11.4	
Some chance	13.9	20.8	24.9	27.1	20.9	
Pretty good chance	23.4	25.7	28.0	25.1	25.5	
Very good chance	51.3	30.4	23.4	23.6	33.5	
N of Valid	3332	3072	2923	1990	11317	
N of Miss	150	118	104	93	465	

Table 48: What are the chances you would be seen as cool if you: began drinking alcoholic beverages regularly, that is, at least once or twice a month?

Response	6	8	10	12	Total
No or very little chance	85.4	69.0	54.9	47.2	66.4
Little chance	7.6	14.5	15.9	17.0	13.2
Some chance	3.1	8.9	14.4	17.6	10.1
Pretty good chance	2.3	5.0	10.6	12.3	6.9
Very good chance	1.7	2.7	4.1	5.9	3.3
N of Valid	3311	3064	2921	1979	11275
N of Miss	171	126	106	104	507

Table 49: What are the chances you would be seen as cool if you: defended someone who was being bullied?

Response	6	8	10	12	Total	
No or very little chance	9.2	12.3	12.2	12.0	11.3	
Little chance	8.5	12.7	13.6	13.8	11.9	
Some chance	16.3	22.2	25.5	26.6	22.1	
Pretty good chance	24.7	25.2	26.3	27.6	25.7	
Very good chance	41.4	27.6	22.5	19.9	29.0	
N of Valid	3316	3057	2910	1982	11265	
N of Miss	166	133	117	101	517	

Table 50: What are the chances you would be seen as cool if you: smoked marijuana?

Response	6	8	10	12	Total	
No or very little chance	88.6	64.2	47.3	39.3	62.6	
Little chance	4.5	10.7	10.8	13.7	9.4	
Some chance	2.4	9.3	13.6	15.2	9.4	
Pretty good chance	1.7	7.7	12.8	14.4	8.4	
Very good chance	2.7	8.1	15.5	17.5	10.1	
N of Valid	3317	3054	2915	1986	11272	
N of Miss	165	136	112	97	510	

Table 51: What are the chances you would be seen as cool if you: carried a handgun?

Response	6	8	10	12	Total
No or very little chance	82.0	72.9	68.9	67.3	73.6
Little chance	8.4	11.0	12.0	13.4	10.9
Some chance	3.8	6.3	8.4	8.9	6.6
Pretty good chance	1.9	4.4	5.2	4.8	4.0
Very good chance	3.9	5.3	5.5	5.5	5.0
N of Valid	3299	3052	2905	1978	11234
N of Miss	183	138	122	105	548

Table 52: What are the chances you would be seen as cool if you: used e-cigarettes, e-cigars or e-hookahs?

Response	6	8	10	12	Total
No or very little chance	88.5	71.7	62.6	60.5	72.3
Little chance	5.4	11.0	12.3	13.3	10.1
Some chance	2.6	7.7	10.8	12.8	7.9
Pretty good chance	1.3	5.3	7.9	7.6	5.2
Very good chance	2.2	4.3	6.4	5.9	4.5
N of Valid	3292	3052	2912	1973	11229
N of Miss	190	138	115	110	553

Table 53: What are the chances you would be seen as cool if you: bullied someone or cyber bullied someone?

Response	6	8	10	12	Total
No or very little chance	81.7	72.8	75.5	75.6	76.6
Little chance	9.3	11.7	12.0	12.8	11.3
Some chance	4.0	8.0	6.7	6.5	
Pretty good chance	2.2	4.5	3.3	3.0	
Very good chance	2.8	3.1	2.5	2.1	
N of Valid	3317	3054	2915	1981	
N of Miss	165	136	112	102	

Table 54: Think of your four best friends (the friends you feel closest to). In the past year (12 months), how many of your best friends have: participated in clubs, organizations or activities at school?

Response	6	8	10	12	Total	
0 1	.6.1	10.7	13.1	15.6	13.8	
1 1	1.1	11.6	13.0	13.3	12.1	
2 1	7.5	17.1	19.2	18.7	18.1	
3 1	6.3	16.0	16.6	14.1	15.9	
4 3	38.9	44.6	38.1	38.4	40.2	
N of Valid 32	293	3021	2873	1953	11140	
N of Miss	189	169	154	130	642	

Table 55: Think of your four best friends (the friends you feel closest to). In the past year (12 months), how many of your best friends have: smoked cigarettes?

Response	6	8	10	12	Total
0	94.0	84.7	73.9	67.1	81.6
1	3.3	8.3	12.4	13.6	8.8
2	1.3	4.0	6.9	7.9	4.6
3	0.5	1.3	2.9	3.9	1.9
4	0.9	1.8	3.9	7.5	3.1
N of Valid	3293	3010	2876	1955	11134
N of Miss	189	180	151	128	648

Table 56: Think of your four best friends (the friends you feel closest to). In the past year (12 months), how many of your best friends have: tried beer, wine or hard liquor (for example, vodka, whiskey, or gin) when their parents didn't know about it?

Response	6	8	10	12	Total		
0	88.0	68.5	48.6	37.4	63.7		
1	6.6	13.9	14.9	12.4	11.7		
2	2.1	8.1	13.1	14.9	8.8		
3	1.4	3.5	7.4	11.3	5.3		
4	1.8	6.0	16.0	23.9	10.5		
N of Valid	3307	3027	2872	1948	11154		
N of Miss	175	163	155	135	628		

Table 57: Think of your four best friends (the friends you feel closest to). In the past year (12 months), how many of your best friends have: used e-cigarettes, e-cigars, or e-hookahs?

Response	6	8	10	12	Total
0	95.6	85.2	72.2	64.3	81.3
1	2.6	7.0	10.9	12.7	7.7
2	1.0	3.7	6.2	8.6	4.4
3	0.4	1.6	3.7	4.9	2.4
4	0.4	2.5	6.9	9.5	4.2
N of Valid	3296	3022	2872	1944	11134
N of Miss	186	168	155	139	648

Table 58: Think of your four best friends (the friends you feel closest to). In the past year (12 months), how many of your best friends have: used marijuana?

Response	6	8	10	12	Total
0	95.7	76.4	53.7	39.3	69.7
1	2.4	10.2	15.0	14.6	9.9
2	0.9	5.2	10.6	13.6	6.8
3	0.3	3.2	7.9	10.3	4.8
4	0.7	4.9	12.8	22.1	8.7
N of Valid	3272	3000	2864	1946	1108
N of Miss	210	190	163	137	70

Table 59: Think of your four best friends (the friends you feel closest to). In the past year (12 months), how many of your best friends have: used prescription drugs or non-prescription drugs for the purpose of getting high?

Response	6	8	10	12	Total
0	96.3	89.9	80.1	75.0	86.6
1	2.2	5.3	9.6	11.2	6.5
2	0.7	2.0	4.9	5.8	3.0
3	0.3	1.2	1.7	2.7	1.3
4	0.5	1.7	3.7	5.3	2.5
N of Valid	3290	3018	2866	1940	11114
N of Miss	192	172	161	143	668

Table 60: Think of your four best friends (the friends you feel closest to). In the past year (12 months), how many of your best friends have: used synthetic marijuana (K2, spice) or bath salts?

Response	6	8	10	12	Total
0	97.3	95.0	92.9	91.6	94.5
1	1.7	2.8	3.5	4.1	2.9
2	0.5	1.1	1.8	1.7	1.2
3	0.2	0.3	0.6	1.1	C
4	0.3	0.8	1.1	1.5	
N of Valid	3266	3012	2864	1944	
N of Miss	216	178	163	139	

Table 61: Think of your four best friends (the friends you feel closest to). In the past year (12 months), how many of your best friends have: used LSD, cocaine, amphetamines, or other illegal drugs?

Response	6	8	10	12	Total
0	97.8	94.9	90.5	85.0	92.9
1	1.3	2.9	5.4	7.1	3.
2	0.3	1.1	1.9	2.8	
3	0.1	0.5	0.9	1.7	
4	0.4	0.6	1.3	3.5	
N of Valid	3277	3004	2862	1936	
N of Miss	205	186	165	147	

Table 62: Think of your four best friends (the friends you feel closest to). In the past year (12 months), how many of your best friends have: been bullied?

Response	6	8	10	12	Total	
0	35.8	44.5	57.3	67.5	49.3	
1	27.1	23.5	19.4	14.5	21.9	
2	17.3	14.7	11.2	8.5	13.5	
3	7.6	6.6	4.7	3.7	5.9	
4	12.2	10.6	7.4	5.8	9.4	
N of Valid	3254	2989	2857	1940	11040	
N of Miss	228	201	170	143	742	

Table 63: Think of your four best friends (the friends you feel closest to). In the past year (12 months), how many of your best friends have: been suspended from school?

Response	6	8	10	12	Total		
0	59.1	51.3	58.6	64.3	57.8		
1	18.3	20.4	16.6	15.0	17.8		
2	9.8	11.3	10.7	10.0	10.4		
3	4.6	5.6	5.0	4.2	4.9		
4	8.1	11.4	9.2	6.5	9.0		
N of Valid	3280	2999	2861	1938	11078		
N of Miss	202	191	166	145	704		

Table 64: Think of your four best friends (the friends you feel closest to). In the past year (12 months), how many of your best friends have: carried a handgun?

Response	6	8	10	12	Total
0	93.8	91.2	90.3	85.8	90.8
1	3.3	4.6	4.5	6.3	4.5
2	1.6	1.8	2.2	3.0	2.0
3	0.4	0.8	1.1	2.0	1.0
4	0.9	1.6	1.9	2.9	1.7
N of Valid	3277	3007	2857	1942	11083
N of Miss	205	183	170	141	699

Table 65: Think of your four best friends (the friends you feel closest to). In the past year (12 months), how many of your best friends have: sold illegal drugs?

Response	6	8	10	12	Total
0	98.0	92.1	84.0	78.8	89.4
1	1.2	4.4	8.1	8.9	5.2
2	0.4	1.5	3.6	5.4	2.4
3	0.2	0.8	2.0	2.7	1.3
4	0.2	1.1	2.2	4.1	1
N of Valid	3239	2978	2851	1933	11
N of Miss	243	212	176	150	-

Table 66: Think of your four best friends (the friends you feel closest to). In the past year (12 months), how many of your best friends have: regularly attended religious services?

Response	6	8	10	12	Total	
0 40	0.4	27.4	25.3	28.8	30.8	
1 10	0.6	12.5	16.9	17.2	13.9	
2 10	0.3	15.6	19.9	18.9	15.8	
3 12	2.2	16.8	16.0	14.0	14.8	
4 20	6.5	27.7	21.9	21.0	24.7	
N of Valid 31	.29 2	2961	2834	1938	10862	
N of Miss 3	353	229	193	145	920	

Table 67: Think of your four best friends (the friends you feel closest to). In the past year (12 months), how many of your best friends have: stolen or tried to steal a motor vehicle such as a car or motorcycle?

Response	6	8	10	12	Total
0	97.0	94.9	94.0	93.9	95.1
1	1.6	2.5	3.3	3.0	2.5
2	0.7	1.3	1.3	1.4	1
3	0.3	0.6	0.5	0.4	
4	0.3	0.8	0.9	1.3	
N of Valid	3287	3016	2853	1939	
N of Miss	195	174	174	144	

Table 68: Think of your four best friends (the friends you feel closest to). In the past year (12 months), how many of your best friends have: been arrested?

Response	6	8	10	12	Total
0	93.9	88.1	86.7	83.0	88.5
1	3.7	7.0	7.5	9.3	6.6
2	1.4	2.8	2.9	4.1	2
3	0.4	0.9	1.3	1.5	
4	0.6	1.2	1.6	2.1	
N of Valid	3261	3003	2850	1933	
N of Miss	221	187	177	150	

Response 6 8 10 12 Total 93.5 0 94.7 96.0 87.6 93.5 1 3.3 2.4 4.2 7.7 4.1 2 0.9 1.3 2.3 1.2 0.9 3 0.3 0.2 0.5 1.0 0.5 4 0.7 0.5 0.5 1.4 0.7 N of Valid 3262 3002 2855 1938 11057 N of Miss 220 188 172 145 725

Table 69: Think of your four best friends (the friends you feel closest to). In the past year (12 months), how many of your best friends have: dropped out of school?

Table 70: Think of your four best friends (the friends you feel closest to). In the past year (12 months), how many of your best friends have: been members of a gang?

Response	6	8	10	12	Total
0	89.0	82.8	84.1	83.8	85.1
1	4.9	6.8	5.0	4.5	5.4
2	2.0	3.2	4.1	3.7	3
3	1.5	1.9	1.5	2.1	
4	2.7	5.4	5.3	5.9	
N of Valid	3266	2994	2850	1938	
N of Miss	216	196	177	145	

Response	6	8	10	12	Total
Never	98.7	88.5	73.7	55.9	82.0
10 or younger	0.6	1.6	1.2	2.4	1.3
11	0.5	1.8	1.4	1.0	1.2
12	0.2	3.2	2.7	3.4	2.2
13	0.0	4.3	4.7	4.0	3.1
14	0.0	0.6	7.5	7.6	3.4
15	0.0	0.1	7.8	8.9	3.6
16	0.0	0.0	0.9	10.5	2.1
17 or older	0.0	0.0	0.1	6.4	1.1
N of Valid	3309	3011	2867	1937	11124
N of Miss	173	179	160	146	658

Table 71: How old were you when you first: smoked marijuana?

Response	6	8	10	12	Total
Never	94.8	85.5	78.0	68.4	83.3
10 or younger	3.4	5.4	4.5	6.3	4.7
11	1.2	2.9	2.3	1.7	2.0
12	0.4	2.8	2.9	2.4	2.0
13	0.0	2.9	3.4	3.8	2.3
14	0.0	0.5	4.2	3.6	1.9
15	0.0	0.0	3.9	4.0	1.7
16	0.0	0.0	0.6	6.5	1.3
17 or older	0.2	0.0	0.1	3.5	0.7
N of Valid	3296	3009	2871	1938	11114
N of Miss	186	181	156	145	668

Table 72: How old were you when you first: smoked a cigarette, even just a puff?

Table 73: How old were you when you first: had more than a sip or two of beer, wine or hard liquor (for example, vodka, whiskey, or gin)?

Response	6	8	10	12	Total
Never	86.1	67.1	52.1	39.7	64.1
10 or younger	8.5	10.7	7.3	6.6	8.4
11	4.4	5.9	2.9	2.3	4.0
12	0.7	6.0	4.9	3.5	3.7
13	0.2	8.6	7.1	5.7	5.2
14	0.0	1.7	12.1	7.6	4.9
15	0.0	0.0	12.0	11.7	5.1
16	0.0	0.0	1.6	13.2	2.7
17 or older	0.1	0.0	0.1	9.8	1.8
N of Valid	3296	3016	2865	1945	11122
N of Miss	186	174	162	138	660

Response	6	8	10	12	Total
Never	99.0	95.2	86.7	75.0	90.6
10 or younger	0.4	0.7	0.6	0.8	0.6
11	0.2	0.9	0.3	0.4	0.5
12	0.1	1.0	0.9	0.8	0.6
13	0.0	1.8	1.3	1.4	1.1
14	0.0	0.5	3.4	2.2	1.4
15	0.0	0.0	5.7	4.6	2.3
16	0.0	0.0	1.0	8.2	1.7
17 or older	0.1	0.0	0.1	6.6	1.2
N of Valid	3303	3012	2865	1938	11118
N of Miss	179	178	162	145	664

Table 74: How old were you when you first: began drinking alcoholic beverages regularly, that is, at least once or twice a month?

Table 75: How old were you when you first: used Daztrex?

Response	6	8	10	12	Total
Never	100.0	100.0	100.0	100.0	100.0
10 or younger	0.0	0.0	0.0	0.0	0.0
11	0.0	0.0	0.0	0.0	0.0
12	0.0	0.0	0.0	0.0	0.0
13	0.0	0.0	0.0	0.0	0.0
14	0.0	0.0	0.0	0.0	0.0
15	0.0	0.0	0.0	0.0	0.0
16	0.0	0.0	0.0	0.0	0.0
17 or older	0.0	0.0	0.0	0.0	0.0
N of Valid	3219	2979	2850	1941	10989
N of Miss	263	211	177	142	793

Response	6	8	10	12	Total
Never	77.1	70.3	65.7	66.1	70.4
10 or younger	15.6	12.2	11.8	9.5	12.6
11	5.5	5.3	4.0	3.5	4.7
12	1.5	6.1	5.3	4.8	4.3
13	0.2	5.1	5.0	3.8	3.4
14	0.0	0.9	4.8	5.0	2.3
15	0.0	0.0	2.8	2.7	1.2
16	0.0	0.0	0.6	2.7	0.6
17 or older	0.1	0.1	0.0	2.0	0.4
N of Valid	3279	2983	2833	1939	11034
N of Miss	203	207	194	144	748

Table 76: How old were you when you first: got suspended from school?

Table 77: How old were you when you first: got arrested?

Response	6	8	10	12	Total
Never	98.7	96.1	94.9	92.1	95.9
10 or younger	0.5	0.6	0.6	0.8	0.6
11	0.5	0.7	0.5	0.3	0.5
12	0.1	0.8	0.7	0.9	0.6
13	0.1	1.5	0.8	0.9	0.8
14	0.0	0.4	1.2	0.9	0.6
15	0.0	0.0	1.0	1.2	0.5
16	0.0	0.0	0.3	1.7	0.4
17 or older	0.1	0.0	0.0	1.1	0.2
N of Valid	3296	2994	2864	1941	11095
N of Miss	186	196	163	142	687

Response	6	8	10	12	Total
Never	95.7	93.7	93.1	91.4	93.8
10 or younger	2.1	1.8	1.3	1.5	
11	1.4	0.9	0.7	0.7	
12	0.5	1.1	0.9	0.7	
13	0.1	1.7	1.0	0.7	
14	0.0	0.5	1.0	1.1	
15	0.0	0.1	1.5	1.0	
16	0.0	0.0	0.4	1.5	
17 or older	0.1	0.1	0.0	1.3	
N of Valid	3265	2986	2859	1937	
N of Miss	217	204	168	146	

Table 78: How old were you when you first: carried a handgun?

Table 79: How old were you when you first: used e-cigarettes, e-cigars, or e-hookahs?

Response	6	8	10	12	Total
Never	98.0	91.2	82.0	76.1	88.2
10 or younger	1.0	0.8	0.3	0.4	0.7
11	0.6	1.5	0.8	0.3	0.8
12	0.2	2.4	1.6	0.7	1.3
13	0.0	3.4	3.4	1.9	2.1
14	0.0	0.6	6.1	3.6	2.4
15	0.0	0.0	5.0	5.9	2.3
16	0.0	0.0	0.9	8.1	1.7
17 or older	0.1	0.0	0.1	3.1	0
N of Valid	3282	2999	2862	1942	11
N of Miss	200	191	165	141	

Response	6	8	10	12	Total
Never	96.8	94.7	94.4	92.4	94.8
10 or younger	1.2	1.4	1.7	2.9	1.7
11	1.5	0.7	0.5	0.8	0.9
12	0.4	1.0	0.7	0.9	0.7
13	0.0	1.4	0.7	1.0	0.7
14	0.0	0.8	0.9	0.8	0.6
15	0.0	0.0	0.8	0.6	0.3
16	0.0	0.0	0.2	0.5	0.2
17 or older	0.0	0.0	0.0	0.2	0.
N of Valid	3280	2996	2854	1939	1106
N of Miss	202	194	173	144	7

Table 80: How old were you when you first: belonged to a gang?

Table 81: How old were you when you first: used prescription drugs not prescribed to you?

Response	6	8	10	12	Total
Never	98.1	95.5	90.8	85.3	93.3
10 or younger	1.1	1.2	1.0	1.1	1.1
11	0.6	0.4	0.6	0.4	0.5
12	0.1	0.9	0.7	0.9	0.6
13	0.0	1.6	1.3	1.4	1.0
14	0.0	0.4	2.2	2.0	1.0
15	0.0	0.0	3.1	2.4	1.2
16	0.0	0.0	0.3	3.4	0.7
17 or older	0.0	0.0	0.1	2.9	0.5
N of Valid	3294	3008	2870	1943	11115
N of Miss	188	182	157	140	667

Response	6	8	10	12	Total
Very wrong	90.5	85.7	86.2	87.0	87.5
Wrong	6.9	11.1	9.5	7.9	8.9
A little bit wrong	1.9	2.3	3.1	3.5	2.6
Not at all wrong	0.7	1.0	1.2	1.5	1.1
N of Valid	3365	3040	2884	1950	11239
N of Miss	117	150	143	133	543

Table 82: How wrong do you think it is for someone your age to: take a handgun to school?

Table 83: How wrong do you think it is for someone your age to: steal anything?

Response	6	8	10	12	Total
Very wrong	69.3	59.5	57.3	66.2	63.0
Wrong	25.0	30.0	32.9	25.5	28.5
A little bit wrong	5.0	9.4	8.7	7.1	7.5
Not at all wrong	0.8	1.1	1.1	1.2	1.0
N of Valid	3331	3026	2871	1939	11167
N of Miss	151	164	156	144	615

Table 84: How wrong do you think it is for someone your age to: pick a fight with someone?

Response	6	8	10	12	Total	
Very wrong	57.1	42.3	45.4	51.6	49.1	
Wrong	28.2	33.9	33.9	30.7	31.6	
A little bit wrong	11.5	19.4	17.6	14.8	15.8	
Not at all wrong	3.2	4.4	3.1	3.0	3.5	
N of Valid	3305	2991	2850	1930	11076	
N of Miss	177	199	177	153	706	

Table 85: How wrong do you think it is for someone your age to: attack someone with the idea of seriously hurting them?

Response	6	8	10	12	Total	
Very wrong	86.3	76.7	74.3	73.6	78.4	
Wrong	9.2	15.9	17.4	17.4	14.5	
A little bit wrong	2.6	5.5	5.9	6.8	5.0	
Not at all wrong	1.9	2.0	2.3	2.2	2.1	
N of Valid	3330	3011	2857	1932	11130	
N of Miss	152	179	170	151	652	

Table 86: How wrong do you think it is for someone your age to: stay away from school all day when their parents think they are at school?

Response	6	8	10	12	Total	
Very wrong	82.4	65.8	52.4	49.2	64.4	
Wrong	13.6	23.9	32.4	27.3	23.6	
A little bit wrong	2.7	8.3	12.5	19.4	9.7	
Not at all wrong	1.3	2.0	2.8	4.1	2.3	
N of Valid	3316	3003	2868	1936	11123	
N of Miss	166	187	159	147	659	

Table 87: How wrong do you think it is for someone your age to: drink beer, wine or hard liquor (for example, vodka, whiskey, or gin) regularly?

Response	6	8	10	12	Total
Very wrong	89.3	70.8	50.8	44.7	66.6
Wrong	7.0	18.2	26.2	23.2	17.8
A little bit wrong	2.3	8.1	17.5	22.5	11.3
Not at all wrong	1.3	3.0	5.6	9.6	4.3
N of Valid	3322	2995	2864	1935	11116
N of Miss	160	195	163	148	666

Table 88: How wrong do you think it is for someone your age to: smoke cigarettes?

Response	6	8	10	12	Total	
Very wrong	91.4	78.6	65.2	60.1	75.7	
Wrong	6.0	14.8	22.4	18.7	14.8	
A little bit wrong	1.4	4.8	8.8	13.4	6.3	
Not at all wrong	1.2	1.7	3.6	7.9	3.1	
N of Valid	3297	2990	2858	1930	11075	
N of Miss	185	200	169	153	707	

Table 89: How wrong do you think it is for someone your age to: smoke marijuana?

Response	6	8	10	12	Total	
Very wrong	93.7	73.4	48.1	39.7	67.0	
Wrong	3.8	12.4	19.6	15.8	12.3	
A little bit wrong	1.1	8.4	18.3	19.8	10.8	
Not at all wrong	1.3	5.8	14.0	24.7	9.9	
N of Valid	3282	2986	2858	1930	11056	
N of Miss	200	204	169	153	726	

Table 90: How wrong do you think it is for someone your age to: use prescription drugs or non-prescription drugs for the purpose of getting high?

Response	6	8	10	12	Total
Very wrong	94.3	86.3	76.8	72.3	83.8
Wrong	4.2	10.1	16.3	17.6	11.3
A little bit wrong	0.5	2.2	4.6	7.0	3.2
Not at all wrong	1.0	1.3	2.2	3.1	1.8
N of Valid	3305	2988	2861	1931	11085
N of Miss	177	202	166	152	697

Table 91: How wrong do you think it is for someone your age to: use synthetic marijuana (K2, spice) or bath salts?

Response	6	8	10	12	Total
Very wrong	94.7	88.9	83.3	83.0	88.1
Wrong	3.6	8.5	12.0	12.4	8.6
A little bit wrong	0.7	1.5	2.6	2.9	1.8
Not at all wrong	0.9	1.1	2.1	1.7	1.4
N of Valid	3270	2970	2862	1934	11036
N of Miss	212	220	165	149	746

Table 92: How wrong do you think it is for someone your age to: use LSD, cocaine, amphetamines or another illegal drug?

Response	6	8	10	12	Total
Very wrong	96.9	91.2	86.5	84.0	90.4
Wrong	2.1	6.8	9.8	10.0	6.7
A little bit wrong	0.2	0.9	2.1	3.7	1.5
Not at all wrong	0.7	1.1	1.6	2.2	1.3
N of Valid	3278	2977	2860	1932	11047
N of Miss	204	213	167	151	735

Table 93: How wrong do you think it is for someone your age to: use e-cigarettes, e-cigars or e-hookahs?

Response	6	8	10	12	Total	
Very wrong	91.6	76.8	59.8	53.2	72.7	
Wrong	5.7	12.8	17.2	13.4	12.0	
A little bit wrong	1.3	6.3	13.7	18.0	8.8	
Not at all wrong	1.3	4.1	9.3	15.4	6.6	
N of Valid	3261	2966	2851	1933	11011	
N of Miss	221	224	176	150	771	

Table 94: At school during the past 12 months, did you receive help from the resource teacher, speech therapist or other special education teacher?

Response	6	8	10	12	Total	
No	76.1	84.3	88.8	91.9	84.4	
Yes	23.9	15.7	11.2	8.1	15.6	
N of Valid	2812	2585	2507	1651	9555	
N of Miss	670	605	520	432	2227	

Table 95: How many times in the past year (12 months) have you: been suspended from school?

Response	6	8	10	12	Total	
Never	81.6	80.3	82.6	86.6	82.4	
1 to 2 times	13.6	13.9	12.8	10.4	12.9	
3 to 5 times	2.8	3.5	2.7	1.8	2.8	
6 to 9 times	1.2	1.4	1.0	0.5	1.1	
10 to 19 times	0.5	0.5	0.5	0.3	0.4	
20 to 29 times	0.2	0.1	0.2	0.2	0.2	
30 to 39 times	0.0	0.1	0.1	0.0	0.1	
40+ times	0.2	0.3	0.1	0.3	0.2	
N of Valid	3331	3008	2850	1909	11098	
N of Miss	151	182	177	174	684	

Table 96: How many times in the past year (12 months) have you: carried a handgun?

Response	6	8	10	12	Total
Never	96.2	93.9	94.3	92.4	94.
1 to 2 times	2.3	3.2	2.9	2.9	2
3 to 5 times	0.6	1.1	0.8	1.4	
6 to 9 times	0.4	0.3	0.6	0.6	
10 to 19 times	0.1	0.5	0.5	0.5	
20 to 29 times	0.1	0.3	0.2	0.2	
30 to 39 times	0.1	0.2	0.1	0.1	
40+ times	0.2	0.6	0.6	2.0	
N of Valid	3302	2973	2841	1910	
N of Miss	180	217	186	173	

Response	6	8	10	12	Total
Never	99.7	97.8	95.5	91.6	96.7
1 to 2 times	0.2	0.9	1.9	2.8	1.3
3 to 5 times	0.1	0.3	0.9	1.2	0.5
6 to 9 times	0.1	0.2	0.3	1.2	0.4
10 to 19 times	0.0	0.1	0.2	0.6	0.2
20 to 29 times	0.0	0.1	0.1	0.3	0.1
30 to 39 times	0.0	0.1	0.1	0.3	0.1
40+ times	0.0	0.4	0.9	2.0	0.7
N of Valid	3256	2954	2833	1906	10949
N of Miss	226	236	194	177	833

Table 97: How many times in the past year (12 months) have you: sold illegal drugs?

Table 98: How many times in the past year (12 months) have you: stolen or tried to steal a motor vehicle such as a car or motorcycle?

Response	6	8	10	12	Total
Never	99.1	98.0	98.6	97.5	98.4
1 to 2 times	0.5	0.9	1.0	1.4	0.9
3 to 5 times	0.2	0.6	0.2	0.4	0.3
6 to 9 times	0.0	0.1	0.1	0.2	0.1
10 to 19 times	0.1	0.0	0.0	0.2	0.1
20 to 29 times	0.0	0.1	0.0	0.1	0.1
30 to 39 times	0.0	0.0	0.0	0.0	0.0
40+ times	0.0	0.2	0.1	0.2	0.1
N of Valid	3267	2970	2842	1906	10985
N of Miss	215	220	185	177	797

Response	6	8	10	12	Total	
Never	33.2	30.6	30.7	33.7	31.9	
1 to 2 times	26.3	20.7	17.1	15.2	20.5	
3 to 5 times	16.5	14.9	12.6	11.0	14.1	
6 to 9 times	8.0	9.0	7.6	7.1	8.0	
10 to 19 times	6.1	6.9	7.7	8.2	7.1	
20 to 29 times	2.1	3.4	4.9	4.5	3.6	
30 to 39 times	1.2	1.9	2.0	2.3	1.8	
40+ times	6.6	12.7	17.4	18.1	13.0	
N of Valid	3259	2969	2842	1904	10974	
N of Miss	223	221	185	179	808	

Table 99: How many times in the past year (12 months) have you: participated in clubs, organizations or activities at school?

Table 100: How many times in the past year (12 months) have you: been arrested?

Response	6	8	10	12	Total
Never	98.8	96.7	96.7	95.3	97.1
1 to 2 times	0.8	2.5	2.4	3.7	2.2
3 to 5 times	0.3	0.3	0.3	0.5	0.3
6 to 9 times	0.0	0.2	0.2	0.2	0.2
10 to 19 times	0.1	0.1	0.1	0.2	0
20 to 29 times	0.0	0.0	0.0	0.0	0
30 to 39 times	0.0	0.0	0.0	0.0	
40+ times	0.0	0.2	0.2	0.2	
N of Valid	3268	2955	2826	1906	
N of Miss	214	235	201	177	

Response	6	8	10	12	Total
Never	91.1	89.1	89.8	89.9	90.0
1 to 2 times	5.6	7.2	7.2	6.2	6.5
3 to 5 times	1.6	1.8	1.7	1.7	
6 to 9 times	0.8	1.0	0.7	1.2	
10 to 19 times	0.4	0.3	0.2	0.4	
20 to 29 times	0.1	0.2	0.1	0.1	
30 to 39 times	0.0	0.0	0.1	0.0	
40+ times	0.4	0.5	0.3	0.4	
N of Valid	3275	2965	2837	1900	
N of Miss	207	225	190	183	

Table 101: How many times in the past year (12 months) have you: attacked someone with the idea of seriously hurting them?

Table 102: How many times in the past year (12 months) have you: been drunk or high at school?

Response	6	8	10	12	Total
Never	99.0	93.5	89.1	81.1	91.9
1 to 2 times	0.6	3.9	5.3	6.6	3.8
3 to 5 times	0.1	1.1	2.0	3.3	1.4
6 to 9 times	0.0	0.5	1.1	2.1	0.8
10 to 19 times	0.1	0.4	0.7	1.6	0.6
20 to 29 times	0.0	0.1	0.3	1.2	0.3
30 to 39 times	0.0	0.1	0.1	0.4	0.2
40+ times	0.1	0.5	1.2	3.7	1.
N of Valid	3262	2967	2833	1897	109
N of Miss	220	223	194	186	8

Response	6	8	10	12	Total
Never	99.7	99.2	99.3	98.2	99.2
1 to 2 times	0.2	0.4	0.2	0.8	0.4
3 to 5 times	0.0	0.1	0.1	0.2	0.1
6 to 9 times	0.0	0.1	0.1	0.2	0.1
10 to 19 times	0.0	0.0	0.1	0.1	0.1
20 to 29 times	0.0	0.0	0.0	0.0	0.0
30 to 39 times	0.0	0.0	0.0	0.1	0.0
40+ times	0.0	0.2	0.2	0.5	0.2
N of Valid	3244	2954	2833	1899	10930
N of Miss	238	236	194	184	852

Table 103: How many times in the past year (12 months) have you: taken a handgun to school?

Table 104: Are you currently on probation, or assigned a probation officer with Juvenile Court?

Response	6	8	10	12	Total
No	98.8	97.4	97.7	98.4	98.1
Yes	1.2	2.6	2.3	1.6	1.9
N of Valid	2851	2655	2575	1760	9841
N of Miss	631	535	452	323	1941

Table 105: Have you ever belonged to a gang?

Response	6	8	10	12	Total
No	94.4	91.3	92.1	89.5	92.1
No, but would like to	1.1	1.6	1.4	2.1	1.5
Yes, in the past	2.4	2.9	2.4	2.0	2.5
Yes, belong now	1.6	3.7	4.0	6.1	3.5
Yes, but would like to get out	0.4	0.5	0.2	0.4	0.4
N of Valid	3335	2999	2849	1916	11099
N of Miss	147	191	178	167	683

Table 106: If you have ever belonged to a gang, did that gang have a name?

Response	6	8	10	12	Total
No	9.3	7.5	9.6	13.2	9.6
Yes	3.9	7.1	6.5	8.0	6.2
I have never belonged to a gang	86.8	85.4	83.8	78.8	84.3
N of Valid	3305	2970	2815	1881	10971
N of Miss	177	220	212	202	811

Table 107: You are at a party at someone's house, and one of your friends offers you a drink containing alcohol. What would you say or do?

Response	6	8	10	12	Total
Drink it	3.5	13.6	25.3	35.9	17.4
Tell your friend, 'No thanks, I don't drink'	48.0	42.5	33.6	26.3	39.1
and suggest that you and your friend go					
and do something else					
Just say, 'No thanks' and walk away	32.7	31.2	32.6	31.9	32.1
Make up a good excuse, tell your friend	15.9	12.6	8.5	5.8	11.4
you had something else to do, and leave					
N of Valid	3289	2967	2812	1899	10967
N of Miss	193	223	215	184	815

Table 108: How often do you attend religious services or activities?

Response	6	8	10	12	Total	
Never	23.3	15.8	14.7	18.6	18.2	
Rarely	22.3	21.0	25.2	26.2	23.4	
1-2 Times a Month	12.0	13.9	15.5	18.0	14.5	
About Once a Week or More	42.4	49.3	44.6	37.3	44.0	
N of Valid	3230	2976	2819	1897	10922	
N of Miss	252	214	208	186	860	

Table 109: I think sometimes it's okay to cheat at school.

Response	6	8	10	12	Total	
NO!	66.6	36.7	21.0	18.2	38.5	
no	25.7	41.7	40.5	34.1	35.2	
yes	6.8	19.3	32.1	38.9	22.2	
YES!	1.0	2.3	6.4	8.9	4.1	
N of Valid	3317	2972	2825	1894	11008	
N of Miss	165	218	202	189	774	

Table 110: It is important to think before you act.

Response	6	8	10	12	Total
NO!	2.6	2.2	2.1	2.7	2.4
no	2.3	3.5	2.1	1.5	2.4
yes	22.4	35.2	35.8	33.4	31.2
YES!	72.8	59.1	60.0	62.4	64.0
N of Valid	3291	2954	2828	1897	10970
N of Miss	191	236	199	186	812

Table 111: Sometimes I think that life is not worth it.

Response	6	8	10	12	Total
NO!	60.3	47.7	41.2	39.6	48.4
no	19.9	22.7	25.9	29.0	23.8
yes	13.1	19.5	22.9	22.8	19.0
YES!	6.7	10.1	10.0	8.6	8.8
N of Valid	3222	2920	2794	1883	10819
N of Miss	260	270	233	200	963

Table 112: At times I think I am no good at all.

Response	6	8	10	12	Total
NO!	39.8	35.0	30.6	29.5	34.3
no	24.2	24.5	26.7	28.1	25.6
yes	24.9	28.1	31.4	31.4	28.6
YES!	11.0	12.4	11.3	10.9	11.4
N of Valid	3235	2922	2799	1883	10839
N of Miss	247	268	228	200	943

Table 113: All in all, I am inclined to think that I am a failure.

Response	6	8	10	12	Total
NO!	60.0	49.1	44.0	42.7	49.9
no	22.9	28.8	32.9	36.5	29.5
yes	11.4	15.0	16.2	15.1	14.3
YES!	5.7	7.1	6.9	5.7	6.4
N of Valid	3197	2918	2802	1886	10803
N of Miss	285	272	225	197	979

Table 114: In the past year, have you felt depressed or sad MOST days, even if you felt okay sometimes?

Response	6	8	10	12	Total
NO!	38.1	35.4	30.8	29.2	34.0
no	20.7	22.8	23.2	25.9	22.8
yes	26.5	25.5	28.3	27.2	26.8
YES!	14.7	16.3	17.6	17.6	16.4
N of Valid	3255	2927	2814	1889	10885
N of Miss	227	263	213	194	897

Table 115: It is all right to beat up people if they start the fight.

Response	6	8	10	12	Total	
NO!	48.7	29.5	23.6	25.3	33.0	
no	18.7	20.6	20.6	21.9	20.3	
yes	17.5	25.8	27.8	26.3	23.9	
YES!	15.1	24.0	28.0	26.5	22.8	
N of Valid	3237	2920	2802	1887	10846	
N of Miss	245	270	225	196	936	

Table 116: I think it is okay to take something without asking if you can get away with it.

Response	6	8	10	12	Total
NO!	79.9	62.1	57.7	56.8	65.4
no	17.1	31.7	36.1	35.8	29.2
yes	2.1	5.0	5.1	5.7	4.3
YES!	0.9	1.2	1.0	1.6	1.2
N of Valid	3244	2920	2802	1879	10845
N of Miss	238	270	225	204	937

Table 117: Where do you get the most information about living a drug and alcohol free life? Parents/guardians

Response	6	8	10	12	Total
All the time	59.8	56.0	50.3	46.8	54.0
Most	16.2	19.6	22.1	21.1	19.5
Some	10.9	12.7	15.5	18.7	13.9
Very little	13.1	11.7	12.1	13.5	12.5
N of Valid	3156	2888	2792	1865	10701
N of Miss	326	302	235	218	1081

Response	6	8	10	12	Total
All the time	19.1	15.6	11.3	12.3	14.9
Most	15.0	16.0	15.3	14.4	15.2
Some	23.1	27.2	30.6	26.6	26.8
Very little	42.9	41.1	42.9	46.7	43.1
N of Valid	3056	2803	2761	1855	10475
N of Miss	426	387	266	228	1307

Table 118: Where do you get the most information about living a drug and alcohol free life? Friends

Table 119: Where do you get the most information about living a drug and alcohol free life? Family members

Response	6	8	10	12	Total
All the time	51.6	44.9	36.9	32.1	42.5
Most	18.3	21.0	22.0	20.5	20.4
Some	14.5	18.5	22.3	24.6	19.4
Very little	15.5	15.6	18.8	22.8	17.7
N of Valid	3082	2832	2766	1857	10537
N of Miss	400	358	261	226	1245

Table 120: Where do you get the most information about living a drug and alcohol free life? School

Response	6	8	10	12	Total	
All the time	59.4	52.7	44.0	37.8	49.8	
Most	17.2	20.5	21.7	20.6	19.9	
Some	10.1	15.5	20.6	23.9	16.7	
Very little	13.3	11.3	13.7	17.7	13.6	
N of Valid	3094	2845	2772	1855	10566	
N of Miss	388	345	255	228	1216	

6 8 10 12 Total Response 15.8 All the time 22.0 20.6 16.5 19.0 Most 14.0 14.5 12.6 11.713.3 Some 27.2 29.6 27.6 26.2 21.3 Very little 42.7 37.7 42.0 44.2 41.4 N of Valid 3039 2793 2747 1849 10428 N of Miss 443 397 280 234 1354

Table 121: Where do you get the most information about living a drug and alcohol free life? Internet

Table 122: Where do you get the most information about living a drug and alcohol free life? TV

Response	6	8	10	12	Total	
All the time 2	28.9	24.5	18.3	19.0	23.2	
Most	15.7	17.3	16.3	13.9	16.0	
Some 2	23.7	28.8	30.5	30.6	28.1	
Very little	31.6	29.5	35.0	36.5	32.8	
N of Valid 3	3058	2806	2754	1848	10466	
N of Miss	424	384	273	235	1316	

Table 123: Where do you get the most information about living a drug and alcohol free life? Social media

Response	6	8	10	12	Total		
All the time	19.7	17.8	14.0	14.2	16.7		
Most	11.4	12.7	10.1	10.4	11.2		
Some	18.0	22.9	25.6	25.4	22.7		
Very little	50.9	46.6	50.3	50.0	49.4		
N of Valid	2976	2774	2744	1850	10344		
N of Miss	506	416	283	233	1438		

Table 124: How much do you think people risk harming themselves (physically or in other ways) if they: smoked one or more packs of cigarettes per day?

Response	6	8	10	12	Total		
No risk	18.0	10.9	9.0	9.6	12.3		
Slight risk	7.2	7.6	7.7	6.6	7.3		
Moderate risk	15.4	17.8	16.4	15.7	16.4		
Great risk	59.4	63.7	66.9	68.1	64.0		
N of Valid	3167	2881	2756	1812	10616		
N of Miss	315	309	271	271	1166		

Table 125: How much do you think people risk harming themselves (physically or in other ways) if they: try marijuana once or twice?

Response	6	8	10	12	Total	
No risk	21.5	23.0	37.7	48.0	30.7	
Slight risk	19.8	29.4	32.3	28.2	27.1	
Moderate risk	24.1	20.7	15.5	11.0	18.7	
Great risk	34.5	26.9	14.6	12.9	23.6	
N of Valid	3131	2855	2731	1807	10524	
N of Miss	351	335	296	276	1258	

Table 126: How much do you think people risk harming themselves (physically or in other ways) if they: smoke marijuana once or twice a week?

Response	6	8	10	12	Total	
No risk	19.8	18.0	27.6	34.3	23.8	
Slight risk	8.4	14.7	23.5	26.6	17.2	
Moderate risk	20.5	24.9	24.1	19.9	22.5	
Great risk	51.3	42.5	24.7	19.2	36.4	
N of Valid	3092	2831	2722	1800	10445	
N of Miss	390	359	305	283	1337	

Table 127: How much do you think people risk harming themselves (physically or in other ways) if they: take one or two drinks of an alcoholic beverage (beer, wine, liquor) nearly every day?

Response	6	8	10	12	Total	
No risk	19.5	12.9	11.7	12.1	14.4	
Slight risk	14.2	17.3	18.1	19.6	17.0	
Moderate risk	21.0	27.3	29.4	28.9	26.2	
Great risk	45.4	42.6	40.8	39.3	42.4	
N of Valid	3119	2857	2732	1807	10515	
N of Miss	363	333	295	276	1267	

Table 128: How much do you think people risk harming themselves (physically or in other ways) if they: have five or more drinks of an alcoholic beverage once or twice a weekend?

Response	6	8	10	12	Total	
No risk	19.0	11.6	9.3	11.1	13.1	
Slight risk	7.7	9.9	11.2	14.2	10.3	
Moderate risk	19.1	24.3	27.1	27.7	24.1	
Great risk	54.2	54.2	52.3	47.0	52.5	
N of Valid	3123	2864	2734	1808	10529	
N of Miss	359	326	293	275	1253	

Table 129: How much do you think people risk harming themselves (physically or in other ways) if they: use prescription drugs that are not prescribed to them?

Response	6	8	10	12	Total	
No risk	18.3	10.3	8.0	8.0	11.7	
Slight risk	4.8	6.7	8.4	7.6	6.7	
Moderate risk	12.7	16.8	20.9	20.1	17.2	
Great risk	64.2	66.2	62.7	64.3	64.3	
N of Valid	3112	2846	2734	1798	10490	
N of Miss	370	344	293	285	1292	

Table 130: How much do you think people risk harming themselves (physically or in other ways) if they: use non-prescription drugs to get high?

Response	6	8	10	12	Total		
No risk	18.4	10.1	8.3	7.9	11.7		
Slight risk	3.6	6.8	7.1	6.5	5.9		
Moderate risk	11.0	15.5	20.4	19.6	16.1		
Great risk	67.0	67.6	64.2	66.0	66.3		
N of Valid	3108	2846	2730	1796	10480		
N of Miss	374	344	297	287	1302		

Table 131: How much do you think people risk harming themselves (physically or in other ways) if they: use e-cigarettes, e-cigars, or e-hookahs?

Response	6	8	10	12	Total	
No risk	20.7	19.2	22.7	27.4	22.0	
Slight risk	11.9	22.6	29.8	32.2	23.0	
Moderate risk	20.1	21.4	21.9	16.8	20.4	
Great risk	47.4	36.8	25.6	23.5	34.7	
N of Valid	3082	2842	2735	1797	10456	
N of Miss	400	348	292	286	1326	

Table 132: Have you ever used smokeless tobacco (chew, snuff, plug, dipping tobacco, or chewing tobacco)?

Response	6	8	10	12	Total
Never	97.4	93.4	89.5	87.1	92.6
Once or Twice	1.9	3.9	6.1	6.8	4.3
Once in a while but not regularly	0.3	1.6	1.8	2.5	1.4
Regularly in the past	0.3	0.7	1.2	1.5	0.9
Regularly now	0.0	0.5	1.3	2.1	0.8
N of Valid	3214	2876	2745	1804	10639
N of Miss	268	314	282	279	1143

Table 133: How often have you used smokeless tobacco during the past 30 days?

Response	6	8	10	12	Total
Not at all	99.3	97.1	96.3	95.3	97.2
Once or twice	0.5	1.9	1.7	1.8	1.4
Once or twice per week	0.1	0.4	0.4	0.4	0.3
Three to five times per week	0.0	0.3	0.4	0.4	0.3
About once a day	0.0	0.2	0.4	0.3	0.2
More than once a day	0.0	0.2	0.8	1.7	0.6
N of Valid	3177	2864	2745	1797	10583
N of Miss	305	326	282	286	1199

Table 134: Have you ever smoked cigarettes?

Response	6	8	10	12	Total
Never	95.2	86.7	80.4	70.9	84.9
Once or Twice	4.1	10.0	12.0	14.4	9.5
Once in a while but not regularly	0.4	2.0	4.6	7.4	3.1
Regularly in the past	0.3	0.9	1.8	3.1	1.3
Regularly now	0.1	0.5	1.2	4.2	1.2
N of Valid	3181	2864	2743	1801	10589
N of Miss	301	326	284	282	1193

Table 135: How frequently have you smoked cigarettes during the past 30 days?

Response	6	8	10	12	Total
Not at all	99.4	97.3	94.8	89.1	95.9
Less than one cigarette per day	0.5	2.0	3.2	5.5	2.5
One to five cigarettes per day	0.1	0.3	1.4	3.1	1.0
About one-half pack per day	0.0	0.1	0.4	1.4	0.4
About one pack per day	0.0	0.1	0.1	0.4	0.1
About one and one-half packs per day	0.0	0.0	0.1	0.2	0.0
Two packs or more per day	0.0	0.1	0.1	0.3	0.1
N of Valid	3171	2859	2746	1795	10571
N of Miss	311	331	281	288	121

Response	6	8	10	12	Total	
Smoking is not allowed anywhere inside	68.4	68.4	69.3	69.3	68.8	
your home or cars						
Smoking is allowed in some places and at	10.4	8.4	10.1	10.9	9.9	
some times or in some cars						
Smoking is allowed anywhere inside the	2.1	3.0	2.9	3.1	2.7	
home or cars						
There are no rules about smoking inside	2.6	4.1	4.8	6.8	4.3	
the home or cars						
l don't know	16.5	16.1	13.0	9.8	14.3	
N of Valid	3124	2844	2736	1790	10494	
N of Miss	358	346	291	293	1288	

Table 136: Which statement best describes rules about smoking inside your home or your family cars?

Table 137: Have you ever used e-cigarettes, e-cigars, or e-hookahs?

Response	6	8	10	12	Total
Never	96.8	87.7	77.7	68.6	84.6
Once or Twice	2.7	7.9	11.5	15.7	8.6
Once in a while but not regularly	0.3	3.0	5.7	8.9	3.
Regularly in the past	0.2	0.9	2.4	4.3	
Regularly now	0.0	0.5	2.7	2.5	
N of Valid	3144	2830	2728	1785	
N of Miss	338	360	299	298	

Table 138: How frequently have you used e-cigarettes, e-cigars, or e-hookahs?

Response	6	8	10	12	Total
Not at all	99.2	94.5	89.4	85.2	93.0
Less than 10 puffs per day	0.5	3.4	6.0	9.0	4.2
10 to 50 puffs per day	0.2	1.3	2.6	3.4	1.7
About one-half cartomiser per day	0.0	0.5	0.9	1.1	0.6
About one cartomiser per day	0.0	0.1	0.3	0.5	0.2
About one and one-half cartomisers per	0.1	0.1	0.3	0.1	0.1
day					
Two cartomisers or more per day	0.0	0.1	0.6	0.8	0.3
N of Valid	3073	2795	2704	1768	10340
N of Miss	409	395	323	315	1442

Table 139: During this school year, were you taught in any of your classes about the dangers of tobacco use?

Response	6	8	10	12	Total
Never	29.0	31.8	40.7	54.5	37.2
Rarely	16.2	18.8	19.0	19.9	18.2
Sometimes	19.0	22.0	18.4	14.5	18.9
Often	17.9	15.1	13.4	6.9	14.1
Almost always	17.9	12.3	8.5	4.2	11.6
N of Valid	3046	2772	2688	1753	10259
N of Miss	436	418	339	330	1523

Table 140: During the past 12 months, have you participated in any community activities to discourage people your age from using cigarettes, chewing tobacco, snuff, dip or cigars, e-cigarettes, e-cigars, or e-hookahs?

Response	6	8	10	12	Total	
Never	63.7	67.6	74.1	81.6	70.6	
Rarely	13.4	14.6	12.7	9.6	12.9	
Sometimes	11.4	8.9	7.1	5.4	8.6	
Often	5.8	4.5	3.7	1.9	4.2	
Almost always	5.7	4.3	2.4	1.5	3.7	
N of Valid	2998	2751	2681	1754	10184	
N of Miss	484	439	346	329	1598	

Response	6	8	10	12	Total
None	98.4	94.5	89.8	81.8	92.3
Once	1.0	2.4	4.5	6.6	3.2
Twice	0.4	1.6	2.7	4.2	2.0
3-5 times	0.1	1.1	1.7	4.9	1.6
6-9 times	0.0	0.1	0.6	0.8	0.3
10 or more times	0.1	0.4	0.7	1.6	0.6
N of Valid	3072	2771	2695	1768	10306
N of Miss	410	419	332	315	1476

Table 141: Think back over the last two weeks. How many times have you had five or more alcoholic drinks in a row?

Table 142: During the past 30 days, how many times did you ride in a car or other vehicle driven by someone who had been drinking alcohol or using drugs to get high?

Response	6	8	10	12	Total	
0 times	89.2	84.2	82.8	78.4	84.3	
1 time	5.5	6.7	6.7	6.9	6.4	
2 or 3 times	2.7	4.6	5.2	7.7	4.7	
4 or 5 times	0.6	1.2	2.2	2.5	1.5	
6 or more times	2.0	3.3	3.0	4.6	3.1	
N of Valid	3042	2747	2681	1763	10233	
N of Miss	440	443	346	320	1549	

Table 143: During the past 30 days, how many times did you drive a car or other vehicle when you had been drinking alcohol or using drugs to get high?

Response	6	8	10	12	Total	
I did not drive a car in the past 30 days	52.7	57.9	49.1	28.4	48.9	
0 times	45.6	39.8	47.3	60.0	47.0	
1 time	1.0	1.3	2.0	3.8	1.8	•
2 or 3 times	0.2	0.4	0.8	2.9	0.9	•
4 or 5 times	0.2	0.2	0.2	1.7	0.5	
6 or more times	0.3	0.4	0.5	3.2	0.9	
N of Valid	2909	2679	2643	1752	9983	
N of Miss	573	511	384	331	1799	

Response	6	8	10	12	Total	
I did not drink alcohol in the past year	94.7	84.3	69.3	55.8	78.5	
I bought it myself with a fake ID	0.2	0.1	0.3	0.8	0.3	
I bought it myself without a fake ID	0.1	0.1	0.4	1.3	0.4	
I got it from someone I know age 21 or	0.6	2.4	7.4	16.0	5.6	
older						
I got it from someone I know under age	0.3	1.3	5.8	7.4	3.2	
21						
I got it from my brother or sister	0.2	0.9	0.9	1.7	0.8	
I got it from home with my parents' per-	1.0	2.4	4.3	4.5	2.8	
mission						
I got it from home without my parents'	0.4	2.9	3.9	2.2	2.3	
permission						
I got it from another relative	0.3	1.3	2.0	2.2	1.3	
A stranger bought it for me	0.0	0.3	0.3	0.8	0.3	
I took it from a store or shop	0.0	0.1	0.0	0.0	0.0	
Other	2.3	3.8	5.2	7.3	4.3	
N of Valid	2977	2696	2636	1720	10029	
N of Miss	505	494	391	363	1753	

Table 144: If you drank alcohol (not just a sip or taste) in the past year, how did you usually get it?

Table 145: If you drank alcohol (not just a sip or taste) in the past year, where did you usually drink it?

Response	6	8	10	12	Total
I did not drink alcohol in the past year	96.0	85.1	70.6	56.7	79.7
At my home	2.1	7.1	10.9	12.1	7.5
At someone else's home	1.1	4.9	13.7	23.6	9.3
At an open area like a park, beach, field,	0.3	1.6	1.8	2.6	1.5
back road, woods, or a street corner					
At a sporting event or concert	0.1	0.3	0.5	0.6	0.4
At a restaurant, bar, or a nightclub	0.2	0.3	0.5	1.3	0.5
At an empty building or a construction	0.0	0.2	0.1	0.2	0.1
site					
At a hotel/motel	0.0	0.1	0.7	1.6	0.5
An a car	0.1	0.1	0.4	0.9	0.3
At school	0.0	0.3	0.7	0.5	0.4
N of Valid	2953	2687	2616	1712	9968
N of Miss	529	503	411	371	1814

Response	6	8	10	12	Total
Neither approve nor disapprove	22.1	27.1	31.9	36.2	28.5
Somewhat disapprove	6.1	13.2	18.9	20.4	13.9
Strongly disapprove	57.3	47.3	37.5	34.3	45.4
Don't know or can't say	14.5	12.3	11.7	9.2	12.3
N of Valid	2924	2690	2643	1747	10004
N of Miss	558	500	384	336	1778

Table 146: How do you feel about someone your age having one or two drinks of an alcoholic beverage nearly every day?

Table 147: On how many occasions have you had alcoholic beverages (beer, wine or hard liquor) to drink in your lifetime - more than just a few sips?

Response	6	8	10	12	Total
0	93.5	77.9	63.0	46.9	73.3
1-2	4.3	11.0	13.6	12.7	10.0
3-5	1.1	4.9	9.1	9.4	5.6
6-9	0.6	2.7	5.0	7.4	3.5
10-19	0.3	1.6	4.7	8.9	3.3
20-39	0.1	1.1	2.2	6.4	2.0
40	0.1	0.9	2.5	8.3	2.4
N of Valid	3044	2754	2686	1751	10235
N of Miss	438	436	341	332	1547

Table 148: On how many occasions have you drunk one of more drinks of an alcoholic beverage during the past 30 days?

Response	6	8	10	12	Total
0	98.9	93.9	85.7	72.8	89.6
1-2	0.8	4.2	9.2	13.9	6.2
3-5	0.2	1.1	2.8	7.0	2.3
6-9	0.0	0.5	1.4	3.3	1.1
10-19	0.0	0.2	0.4	1.6	0.
20-39	0.0	0.1	0.1	0.6	
40	0.0	0.0	0.3	0.9	
N of Valid	3024	2741	2672	1745	
N of Miss	458	449	355	338	

Response	6	8	10	12	Total
0	99.0	89.9	77.1	60.4	84.2
1-2	0.6	3.9	6.7	7.2	4.2
3-5	0.0	1.9	3.9	4.8	2.4
6-9	0.1	1.0	3.0	3.8	1.7
10-19	0.1	1.5	2.8	5.7	2.1
20-39	0.0	0.9	1.9	4.0	1.4
40	0.1	1.1	4.5	14.2	3.9
N of Valid	3007	2733	2671	1732	1014
N of Miss	475	457	356	351	163

Table 149: On how many occasions have you used marijuana (grass, pot) or hashish (hash, hash oil) in your lifetime?

Table 150: On how many occasions have you used marijuana (grass, pot) or hashish (hash, hash oil) during the past 30 days?

Response	6	8	10	12	Total
0	99.4	95.1	88.9	78.1	91.8
1-2	0.3	2.4	4.3	6.8	3.0
3-5	0.0	1.2	1.9	3.9	1.5
6-9	0.1	0.5	1.7	2.2	1.0
10-19	0.1	0.4	1.5	2.6	1.0
20-39	0.0	0.1	0.3	1.7	0.4
40	0.1	0.4	1.3	4.7	1.
N of Valid	3001	2735	2670	1736	101
N of Miss	481	455	357	347	1

Table 151: On how many occasions have you used LSD or other psychedelics in your lifetime?

Response	6	8	10	12	Total
0	99.8	99.4	98.8	95.4	98.7
1-2	0.1	0.3	0.6	2.1	0.6
3-5	0.1	0.1	0.2	1.4	0.3
6-9	0.0	0.1	0.1	0.3	0.1
10-19	0.0	0.0	0.1	0.4	0.1
20-39	0.0	0.0	0.0	0.3	0.0
40	0.0	0.0	0.1	0.1	0.0
N of Valid	2958	2726	2676	1730	1009
N of Miss	524	464	351	353	16

Response	6	8	10	12	Total
0	99.9	99.7	99.5	98.3	99.5
1-2	0.0	0.1	0.3	0.9	0.3
3-5	0.1	0.0	0.1	0.5	0.2
6-9	0.1	0.0	0.1	0.2	0.1
10-19	0.0	0.0	0.0	0.1	0.0
20-39	0.0	0.0	0.0	0.0	0.0
40	0.0	0.0	0.0	0.1	0.0
N of Valid	2960	2721	2671	1736	10088
N of Miss	522	469	356	347	1694

Table 152: On how many occasions have you used LSD or other psychedelics during the past 30 days?

Table 153: On how many occasions have you used cocaine or crack in your lifetime?

Response	6	8	10	12	Total
0	99.8	99.4	99.2	96.5	99.0
1-2	0.1	0.3	0.6	2.0	0.6
3-5	0.0	0.2	0.1	0.3	0.1
6-9	0.1	0.0	0.0	0.3	0.1
10-19	0.0	0.0	0.0	0.2	0.0
20-39	0.0	0.0	0.0	0.2	0
40	0.0	0.0	0.0	0.3	
N of Valid	2989	2721	2675	1732	1
N of Miss	493	469	352	351	

Table 154: On how many occasions have you used cocaine or crack during the past 30 days?

Response	6	8	10	12	Total
0	99.9	99.8	99.7	99.5	99.7
1-2	0.1	0.2	0.2	0.1	0.1
3-5	0.0	0.0	0.0	0.2	0.0
6-9	0.0	0.0	0.0	0.2	0.0
10-19	0.0	0.0	0.0	0.1	0.0
20-39	0.0	0.0	0.0	0.0	0.
40	0.0	0.0	0.0	0.1	C
N of Valid	2981	2718	2670	1726	1
N of Miss	501	472	357	357	

Table 155: On how many occasions have you sniffed glue, breathed the contents of an aerosol spray can, or inhaled other gases or sprays, in order to get high in your lifetime?

Response	6	8	10	12	Total
0	97.3	93.4	94.8	96.7	95.5
1-2	1.7	4.0	3.1	1.9	2.7
3-5	0.5	1.2	1.0	0.7	0.9
6-9	0.2	0.7	0.3	0.4	0.4
10-19	0.0	0.3	0.2	0.1	0.2
20-39	0.0	0.2	0.1	0.0	0.1
40	0.2	0.3	0.3	0.2	0.3
N of Valid	2973	2728	2675	1734	10110
N of Miss	509	462	352	349	1672

Table 156: On how many occasions have you sniffed glue, breathed the contents of an aerosol spray can, or inhaled other gases or sprays, in order to get high during the past 30 days?

Response	6	8	10	12	Total
0	98.7	97.8	98.5	99.4	98.5
1-2	0.8	1.5	0.9	0.4	1.0
3-5	0.2	0.3	0.3	0.2	0.3
6-9	0.2	0.3	0.1	0.1	0.1
10-19	0.0	0.1	0.1	0.0	0.1
20-39	0.0	0.0	0.0	0.0	0.0
40	0.0	0.1	0.0	0.0	0.0
N of Valid	2977	2718	2669	1728	10092
N of Miss	505	472	358	355	1690

Response	6	8	10	12	Total
0	100.0	100.0	100.0	100.0	100.0
1-2	0.0	0.0	0.0	0.0	0.0
3-5	0.0	0.0	0.0	0.0	0.0
6-9	0.0	0.0	0.0	0.0	0.0
10-19	0.0	0.0	0.0	0.0	0.0
20-39	0.0	0.0	0.0	0.0	0.0
40	0.0	0.0	0.0	0.0	0.0
N of Valid	2932	2706	2671	1729	10038
N of Miss	550	484	356	354	1744

Table 157: On how many occasions have you used Daztrex in your lifetime?

Table 158: On how many occasions have you used Daztrex during the past 30 days?

Response	6	8	10	12	Total
0	100.0	100.0	100.0	100.0	100.0
1-2	0.0	0.0	0.0	0.0	0
3-5	0.0	0.0	0.0	0.0	
6-9	0.0	0.0	0.0	0.0	
10-19	0.0	0.0	0.0	0.0	
20-39	0.0	0.0	0.0	0.0	
40	0.0	0.0	0.0	0.0	
N of Valid	2929	2707	2669	1730	
N of Miss	553	483	358	353	

Table 159: On how many occasions have you used synthetic marijuana (K2, spice) in your lifetime?

Response	6	8	10	12	Total
0	99.7	98.6	98.3	97.7	98.7
1-2	0.2	1.0	1.1	1.5	0.9
3-5	0.0	0.1	0.3	0.6	0.2
6-9	0.0	0.2	0.1	0.1	0.1
10-19	0.0	0.0	0.1	0.0	0.0
20-39	0.1	0.1	0.0	0.1	0.1
40	0.0	0.0	0.1	0.1	0.0
N of Valid	2943	2705	2670	1732	100
N of Miss	539	485	357	351	17

Response	6	8	10	12	Total
0	99.9	99.4	99.2	99.5	99.5
1-2	0.1	0.4	0.6	0.2	0.3
3-5	0.0	0.1	0.1	0.2	0.1
6-9	0.0	0.0	0.0	0.1	0.0
10-19	0.1	0.0	0.0	0.0	0.0
20-39	0.0	0.0	0.0	0.0	0.0
40	0.0	0.0	0.0	0.1	0.0
N of Valid	2946	2691	2667	1725	10029
N of Miss	536	499	360	358	1753

Table 160: On how many occasions have you used synthetic marijuana (K2, spice) during the past 30 days?

Table 161: On how many occasions have you used methamphetamines (meth, speed, crank, crystal meth) in your lifetime?

Response	6	8	10	12	Total
0	99.8	99.8	99.5	98.6	99.5
1-2	0.1	0.1	0.3	0.9	0.3
3-5	0.1	0.1	0.0	0.2	0.1
6-9	0.0	0.0	0.0	0.1	0.0
10-19	0.0	0.0	0.0	0.1	0.0
20-39	0.0	0.0	0.0	0.1	0.0
40	0.0	0.0	0.1	0.1	0.0
N of Valid	2932	2696	2658	1726	10012
N of Miss	550	494	369	357	1770

Table 162: On how many occasions have you used methamphetamines (meth, speed, crank, crystal meth) in the past 30 days?

Response	6	8	10	12	Total
0	99.9	99.8	99.7	99.8	99.8
1-2	0.1	0.1	0.2	0.1	0.1
3-5	0.0	0.1	0.1	0.1	0.0
6-9	0.0	0.0	0.0	0.0	0.0
10-19	0.0	0.0	0.0	0.0	0.0
20-39	0.0	0.0	0.0	0.1	0.0
40	0.0	0.0	0.0	0.0	0.0
N of Valid	2929	2697	2657	1728	10011
N of Miss	553	493	370	355	1771

Response	6	8	10	12	Total
0	96.8	98.1	99.1	99.5	98.2
1-2	1.7	0.9	0.6	0.1	0.9
3-5	0.3	0.3	0.1	0.2	0.2
6-9	0.4	0.3	0.0	0.1	0.2
10-19	0.2	0.1	0.1	0.0	0.1
20-39	0.1	0.0	0.0	0.0	0.0
40	0.4	0.2	0.1	0.1	0.2
N of Valid	2920	2691	2663	1726	10000
N of Miss	562	499	364	357	1782

Table 163: On how many occasions have you used other chemical products (bath salts, plant food, etc.) in your lifetime?

Table 164: On how many occasions have you used other chemical products (bath salts, plant food, etc.) during the past 30 days?

Response	6	8	10	12	Total
0	98.5	99.2	99.7	99.9	99.2
1-2	0.9	0.5	0.2	0.1	0.
3-5	0.2	0.2	0.1	0.0	C
6-9	0.0	0.1	0.0	0.0	
10-19	0.1	0.0	0.0	0.0	
20-39	0.0	0.0	0.0	0.1	
40	0.2	0.0	0.0	0.0	
N of Valid	2922	2689	2657	1720	
N of Miss	560	501	370	363	

Table 165: On how many occasions have you used heroin or other opiates in your lifetime?

Response	6	8	10	12	Total
0	99.9	99.7	99.3	98.2	99.4
1-2	0.0	0.0	0.3	0.8	0.:
3-5	0.0	0.0	0.2	0.4	0.
6-9	0.0	0.2	0.1	0.1	0
10-19	0.0	0.0	0.0	0.1	
20-39	0.0	0.0	0.1	0.1	
40	0.0	0.0	0.0	0.3	
N of Valid	2910	2696	2652	1723	ſ
N of Miss	572	494	375	360	

Response	6	8	10	12	Total
0	99.9	99.8	99.6	99.4	99.7
1-2	0.1	0.0	0.2	0.2	0.1
3-5	0.0	0.0	0.1	0.1	0.1
6-9	0.0	0.0	0.0	0.1	0.0
10-19	0.0	0.0	0.0	0.1	0.0
20-39	0.0	0.0	0.0	0.1	0.0
40	0.0	0.0	0.0	0.1	0.
N of Valid	2901	2689	2651	1722	996
N of Miss	581	501	376	361	18

Table 166: On how many occasions have you used heroin or other opiates during the past 30 days?

Table 167: On how many occasions have you used MDMA ('X', 'E', or ecstasy) in your lifetime?

Response	6	8	10	12	Total
0	100.0	99.6	98.8	97.8	99.2
1-2	0.0	0.2	0.9	1.2	0.5
3-5	0.0	0.1	0.3	0.2	0.2
6-9	0.0	0.0	0.0	0.3	0.
10-19	0.0	0.0	0.0	0.2	C
20-39	0.0	0.0	0.0	0.1	
40	0.0	0.0	0.0	0.2	
N of Valid	2881	2689	2652	1723	
N of Miss	601	501	375	360	

Table 168: On how many occasions have you used MDMA ('X', 'E', or ecstasy) during the past 30 days?

Response	6	8	10	12	Total
0	100.0	99.7	99.5	99.4	99.7
1-2	0.0	0.1	0.4	0.5	0.1
3-5	0.0	0.0	0.0	0.1	0.
6-9	0.0	0.0	0.0	0.0	0
10-19	0.0	0.0	0.0	0.0	
20-39	0.0	0.0	0.0	0.0	
40	0.0	0.0	0.0	0.0	
N of Valid	2885	2682	2646	1723	
N of Miss	597	508	381	360	

12 6 8 10 Total Response 0 94.6 91.3 87.3 93.5 98.0 1-2 2.4 0.9 2.2 3.4 3.8 3-5 0.3 1.4 1.9 3.3 1.5 6-9 2.4 0.2 0.4 1.5 1.0 10-19 0.9 1.3 0.1 0.6 0.6 20-39 0.1 0.3 0.3 0.5 0.3 40 0.5 1.5 0.3 0.7 0.7 N of Valid 2909 2688 2643 1723 9963 N of Miss 573 502 384 360 1819

Table 169: On how many occasions have you taken prescription drugs (such as Valium, Xanax, Ritalin, Adderall, OxyContin, Darvocet, or sleeping pills) not prescribed to you in your lifetime?

Table 170: On how many occasions have you taken prescription drugs (such as Valium, Xanax, Ritalin, Adderall, OxyContin, Darvocet, or sleeping pills) not prescribed to you during the past 30 days?

Response	6	8	10	12	Total
0	99.0	97.4	95.9	95.5	97.1
1-2	0.4	1.6	2.3	2.4	1.6
3-5	0.2	0.6	1.1	1.3	0.7
6-9	0.1	0.1	0.4	0.3	0.2
10-19	0.1	0.2	0.2	0.3	0.2
20-39	0.0	0.1	0.1	0.1	0.1
40	0.1	0.0	0.1	0.1	0.1
N of Valid	2908	2681	2647	1718	9954
N of Miss	574	509	380	365	1828

Table 171: On how many occasions have you taken non-prescription medicines such as diet pills (for example, Dietac, Dexatrim or Prolamine), stay-awake pills (for example No-Doz, Vivarin, or Wake), or cough or cold medicines (robos, DXM, etc.) to get high in your lifetime?

Response	6	8	10	12	Total
0	99.1	97.5	96.2	95.0	97.2
1-2	0.4	1.1	1.8	1.8	1.2
3-5	0.1	0.3	0.8	1.2	0.5
6-9	0.1	0.2	0.5	0.6	0.3
10-19	0.0	0.3	0.6	0.5	0.3
20-39	0.1	0.1	0.1	0.1	0.1
40	0.1	0.4	0.2	0.8	0.3
N of Valid	2908	2687	2650	1716	9961
N of Miss	574	503	377	367	1821

Table 172: On how many occasions have you taken non-prescription medicines such as diet pills (for example, Dietac, Dexatrim or Prolamine), stay-awake pills (for example No-Doz, Vivarin, or Wake), or cough or cold medicines (robos, DXM, etc.) to get high during the past 30 days?

Response	6	8	10	12	Total
0	99.7	98.5	98.3	98.7	98.8
1-2	0.1	0.7	1.1	0.8	0.6
3-5	0.1	0.4	0.5	0.2	0.3
6-9	0.0	0.1	0.0	0.1	0.1
10-19	0.0	0.0	0.0	0.2	0.1
20-39	0.1	0.1	0.0	0.0	0.1
40	0.0	0.1	0.0	0.0	0.0
N of Valid	2900	2678	2644	1717	9939
N of Miss	582	512	383	366	1843

Response	6	8	10	12	Total
0	99.7	96.3	90.9	82.6	93.5
1-2	0.2	2.3	5.6	8.0	3.6
3-5	0.0	0.7	1.6	4.9	1.5
6-9	0.1	0.4	1.2	2.2	0.8
10-19	0.0	0.2	0.5	1.3	0.4
20-39	0.0	0.0	0.2	0.3	0.1
40	0.0	0.1	0.2	0.8	0.2
N of Valid	2889	2676	2629	1715	9909
N of Miss	593	514	398	368	1873

Table 173: On how many occasions have you been drunk or very high from drinking alcoholic beverages during the past 30 days?

Table 174: On how many occasions have you drunk flavored alcoholic beverages, sometimes called 'alcopops' (like Mike's Hard Lemonade, Smirnoff Ice, Bacardi Breezers, etc.) in your lifetime?

Response	6	8	10	12	Total
0	96.6	88.2	77.5	67.0	84.2
1-2	2.4	6.2	9.6	7.2	6.2
3-5	0.4	2.6	6.0	7.6	3.7
6-9	0.3	1.6	3.1	6.3	2.5
10-19	0.0	0.6	2.0	5.5	1.7
20-39	0.1	0.4	0.9	3.1	0.9
40	0.1	0.3	0.9	3.4	0.9
N of Valid	2901	2684	2638	1719	9942
N of Miss	581	506	389	364	1840

Table 175: On how many occasions have you drunk flavored alcoholic beverages, sometimes called 'alcopops' (like Mike's Hard Lemonade, Smirnoff Ice, Bacardi Breezers, etc.) during the past 30 days?

Response	6	8	10	12	Total
0	99.2	95.3	91.7	84.1	93.5
1-2	0.5	3.1	5.0	9.1	3.9
3-5	0.1	0.6	2.0	4.3	1.5
6-9	0.1	0.4	0.8	0.9	0.5
10-19	0.0	0.3	0.2	0.8	0.3
20-39	0.0	0.1	0.2	0.2	0.1
40	0.1	0.1	0.1	0.6	0.2
N of Valid	2890	2680	2641	1720	9931
N of Miss	592	510	386	363	1851

Table 176: If you used prescription drugs or over the counter drugs without a doctor telling you to use it or for the purpose of getting high, where did you get these drugs? - Did not use

Response	6	8	10	12	Total
No	20.4	20.6	20.3	28.1	21.8
Yes	79.6	79.4	79.7	71.9	78.2
N of Valid	3482	3190	3027	2083	11782
N of Miss	0	0	0	0	0

Table 177: If you used prescription drugs or over the counter drugs without a doctor telling you to use it or for the purpose of getting high, where did you get these drugs? - Bought or took from store or shop

Response	6	8	10	12	Total
No	99.6	99.5	99.3	99.1	99
Yes	0.4	0.5	0.7	0.9	
N of Valid	3482	3190	3027	2083	
N of Miss	0	0	0	0	

Table 178: If you used prescription drugs or over the counter drugs without a doctor telling you to use it or for the purpose of getting high, where did you get these drugs? - Got from parents with permission

Response	6	8	10	12	Total
No	99.4	99.3	99.0	98.6	9
Yes	0.6	0.7	1.0	1.4	
N of Valid	3482	3190	3027	2083	
N of Miss	0	0	0	0	

Table 179: If you used prescription drugs or over the counter drugs without a doctor telling you to use it or for the purpose of getting high, where did you get these drugs? - Got from home without permission

Response	6	8	10	12	Total
No	99.9	99.6	98.4	98.4	99.2
Yes	0.1	0.4	1.6	1.6	0.8
N of Valid	3482	3190	3027	2083	11782
N of Miss	0	0	0	0	

Table 180: If you used prescription drugs or over the counter drugs without a doctor telling you to use it or for the purpose of getting high, where did you get these drugs? - Got from relative with permission

Response	6	8	10	12	Total
No	99.8	99.5	99.4	98.7	99.4
Yes	0.2	0.5	0.6	1.3	0.6
N of Valid	3482	3190	3027	2083	11782
N of Miss	0	0	0	0	0

Table 181: If you used prescription drugs or over the counter drugs without a doctor telling you to use it or for the purpose of getting high, where did you get these drugs? - Got from relative without permission

Response	6	8	10	12	Total
No	99.9	99.7	99.5	99.1	99.6
Yes	0.1	0.3	0.5	0.9	0.
N of Valid	3482	3190	3027	2083	1
N of Miss	0	0	0	0	

Table 182: If you used prescription drugs or over the counter drugs without a doctor telling you to use it or for the purpose of getting high, where did you get these drugs? - Got from friend's home with permission

Response	6	8	10	12	Total	
No	99.9	99.6	99.1	98.5	99.4	
Yes	0.1	0.4	0.9	1.5	0.6	
N of Valid	3482	3190	3027	2083	11782	
N of Miss	0	0	0	0	0	

Table 183: If you used prescription drugs or over the counter drugs without a doctor telling you to use it or for the purpose of getting high, where did you get these drugs? - Got from friend's home without permission

Response	6	8	10	12	Total
No	99.9	99.7	99.7	99.7	99.8
Yes	0.1	0.3	0.3	0.3	0.2
N of Valid	3482	3190	3027	2083	11782
N of Miss	0	0	0	0	0

Table 184: If you used prescription drugs or over the counter drugs without a doctor telling you to use it or for the purpose of getting high, where did you get these drugs? - Got from friend at school

Response	6	8	10	12	Total	
No	99.9	99.6	98.8	98.7	99.3	
Yes	0.1	0.4	1.2	1.3	0.7	
N of Valid	3482	3190	3027	2083	11782	
N of Miss	0	0	0	0	0	

Table 185: If you used prescription drugs or over the counter drugs without a doctor telling you to use it or for the purpose of getting high, where did you get these drugs? - Got from friend at party

Response	6	8	10	12	Total
No	99.9	99.5	99.1	98.4	99.3
Yes	0.1	0.5	0.9	1.6	0.7
N of Valid	3482	3190	3027	2083	1178
N of Miss	0	0	0	0	

Table 186: If you used prescription drugs or over the counter drugs without a doctor telling you to use it or for the purpose of getting high, where did you get these drugs? - Got from friend, elsewhere

Response	6	8	10	12	Total
No	99.8	99.2	98.4	96.9	98.8
Yes	0.2	0.8	1.6	3.1	
N of Valid	3482	3190	3027	2083	Γ
N of Miss	0	0	0	0	

Table 187: If you used prescription drugs or over the counter drugs without a doctor telling you to use it or for the purpose of getting high, where did you get these drugs? - Got from internet sale

Response	6	8	10	12	Total
No	99.9	99.7	99.7	99.7	99.7
Yes	0.1	0.3	0.3	0.3	0.3
N of Valid	3482	3190	3027	2083	11
N of Miss	0	0	0	0	

Table 188: During the last month, about how many marijuana cigarettes, or the equivalent, did you smoke a day, on the average?

Response	6	8	10	12	Total
None	99.0	94.5	89.4	81.2	92.2
Less than 1 a day	0.6	2.5	5.2	7.1	3.5
1 a day	0.2	1.0	0.9	2.9	1.1
2-3 a day	0.1	1.0	2.6	4.6	1.8
4-6 a day	0.1	0.5	1.0	1.9	0.7
7-10 a day	0.0	0.3	0.4	1.1	0.4
11 or more a day	0.0	0.2	0.5	1.2	0.4
N of Valid	2844	2638	2604	1665	9751
N of Miss	638	552	423	418	2031

Table 189: How wrong do your friends feel it would be for YOU to: have one or two drinks of an alcoholic beverage nearly every day?

Response	6	8	10	12	Total
Very wrong	83.2	64.5	50.2	45.7	62.9
Wrong	10.6	19.3	24.6	22.3	18.7
A little bit wrong	4.1	10.3	15.3	17.9	11.2
Not at all wrong	2.1	5.9	9.9	14.1	7.3
N of Valid	2818	2627	2597	1668	9710
N of Miss	664	563	430	415	2072

Table 190: How wrong do your friends feel it would be for YOU to: smoke tobacco?

Response	6	8	10	12	Total	 		
Very wrong	88.0	72.5	60.7	55.3	70.9			ſ
Wrong	7.4	16.0	21.2	19.4	15.5			
A little bit wrong	2.6	7.0	10.4	12.5	7.6			
Not at all wrong	1.9	4.5	7.6	12.8	6.0			
N of Valid	2794	2599	2590	1662	9645			
N of Miss	688	591	437	421	2137			

Table 191: How wrong do your friends feel it would be for YOU to: smoke marijuana?

Response	6	8	10	12	Total	
Very wrong	89.8	66.2	44.0	32.8	61.3	
Wrong	5.4	13.2	15.8	14.2	11.8	
A little bit wrong	2.3	9.8	18.5	19.5	11.6	
Not at all wrong	2.5	10.8	21.8	33.6	15.3	
N of Valid	2788	2615	2588	1659	9650	
N of Miss	694	575	439	424	2132	

Response	6	8	10	12	Total	
Very wrong	88.4	76.9	68.1	65.1	75.9	
Wrong	7.6	14.0	17.3	17.7	13.7	
A little bit wrong	1.9	4.9	8.8	10.0	6.0	
Not at all wrong	2.1	4.1	5.7	7.3	4.5	
N of Valid	2777	2607	2588	1654	9626	
N of Miss	705	583	439	429	2156	

Table 192: How wrong do your friends feel it would be for YOU to: use prescription drugs not prescribed to you?

Table 193: How wrong would most adults (over 21) in your neighborhood think it is for kids your age: to use marijuana?

Response	6	8	10	12	Total	
Very wrong	89.5	75.5	63.3	55.1	72.7	
Wrong	6.8	13.9	18.6	19.1	14.0	
A little bit wrong	2.4	7.0	10.5	14.4	7.9	
Not at all wrong	1.3	3.6	7.6	11.4	5.4	
N of Valid	2761	2604	2590	1663	9618	
N of Miss	721	586	437	420	2164	

Table 194: How wrong would most adults (over 21) in your neighborhood think it is for kids your age: to drink alcohol?

Response	6	8	10	12	Total		
Very wrong	85.6	71.7	61.6	52.3	69.6		
Wrong	8.8	16.2	21.6	24.1	16.9		
A little bit wrong	3.5	7.8	11.1	15.2	8.8		
Not at all wrong	2.1	4.3	5.7	8.4	4.8		
N of Valid	2749	2589	2588	1659	9585		
N of Miss	733	601	439	424	2197		

Table 195: How wrong would most adults (over 21) in your neighborhood think it is for kids your age: to smoke cigarettes?

Response	6	8	10	12	Total	
Very wrong 86.	5 76	1 6	68.6	59.1	74.1	
Wrong 8.	1 13	8 1	18.7	19.5	14.5	
A little bit wrong 3.	4 6	3	7.6	12.8	6.9	
Not at all wrong 1.	9 3	9	5.1	8.6	4.5	
N of Valid 272	6 257	92	2584	1657	9546	
N of Miss 75	6 61	1	443	426	2236	

Table 196: How much do each of the following statements describe your neighborhood? crime and/or drug selling

Response	6	8	10	12	Total
NO!	80.3	67.9	62.9	62.6	69.2
no	12.0	18.8	21.7	21.7	18.2
yes	5.1	9.1	11.4	11.4	9.0
YES!	2.6	4.3	4.0	4.4	3.7
N of Valid	2702	2583	2577	1653	9515
N of Miss	780	607	450	430	2267

Table 197: How much do each of the following statements describe your neighborhood? fights

Response	6	8	10	12	Total	
NO!	69.2	62.9	61.7	63.7	64.5	
no	16.4	20.2	23.9	22.5	20.5	
yes	9.9	11.6	10.6	10.0	10.6	
YES!	4.5	5.2	3.8	3.8	4.4	
N of Valid	2690	2580	2572	1648	9490	
N of Miss	792	610	455	435	2292	

Table 198: How much do each of the following statements describe your neighborhood? lots of empty or abandoned buildings

Response	6	8	10	12	Total		
NO!	77.1	68.3	66.6	66.7	70.1		
no	16.2	22.0	24.3	24.8	21.5		
yes	4.4	7.0	6.7	6.2	6.1		
YES!	2.3	2.6	2.5	2.2	2.4		
N of Valid	2683	2577	2576	1650	9486		
N of Miss	799	613	451	433	2296		

Table 199: How much do each of the following statements describe your neighborhood? lots of graffiti

Response	6	8	10	12	Total
NO!	83.7	75.5	72.3	73.3	76.5
no	12.3	19.8	23.5	23.1	19.3
yes	2.4	2.8	2.7	2.2	2.6
YES!	1.5	1.9	1.4	1.4	1.6
N of Valid	2646	2551	2563	1646	9406
N of Miss	836	639	464	437	2376

Table 200: I feel safe in my neighborhood.

Response	6	8	10	12	Total	
NO! 9	9.6	8.5	8.5	6.9	8.5	
no	6.9	9.0	8.9	8.5	8.3	
yes 20	6.5	33.8	34.7	37.3	32.6	
YES! 57	7.1	48.7	48.0	47.2	50.6	
N of Valid 26	597 Z	2576	2562	1645	9480	
N of Miss 7	785	614	465	438	2302	

Table 201: If a kid smoked marijuana in your neighborhood would he or she be caught by the police?

Response	6	8	10	12	Total	
NO!	13.4	16.2	19.0	24.1	17.6	
no	17.7	33.8	45.1	44.8	34.3	
yes	30.8	28.5	23.8	20.4	26.4	
YES!	38.1	21.5	12.1	10.6	21.7	
N of Valid	2637	2517	2534	1636	9324	
N of Miss	845	673	493	447	2458	

Table 202: If a kid drank some beer, wine or hard liquor (for example, vodka, whiskey, or gin) in your neighborhood would he or she be caught by the police?

Response	6	8	10	12	Total
NO!	14.9	18.4	22.9	27.3	20.2
no	23.6	42.2	49.2	49.0	40.1
yes	30.5	23.3	18.8	16.0	22.8
YES!	31.0	16.2	9.0	7.8	16.9
N of Valid 2	2616	2506	2530	1632	9284
N of Miss	866	684	497	451	2498

Table 203: If a kid carried a handgun in your neighborhood would he or she be caught by the police?

Response	6	8	10	12	Total	
NO!	12.8	14.7	16.9	18.9	15.5	
no	12.5	24.4	29.8	32.7	24.0	
yes	26.7	29.5	30.8	29.3	29.0	
YES!	48.0	31.4	22.4	19.2	31.5	
N of Valid	2603	2509	2523	1626	9261	
N of Miss	879	681	504	457	2521	

Table 204: If you wanted to get some cigarettes, how easy would it be for you to get some?

Response	6	8	10	12	Total	
Very hard	79.7	59.6	41.0	26.0	54.1	
Sort of hard	9.3	14.8	17.9	11.0	13.5	
Sort of easy	5.8	14.0	20.1	17.8	14.1	
Very easy	5.2	11.6	21.0	45.2	18.3	
N of Valid	2543	2489	2530	1610	9172	
N of Miss	939	701	497	473	2610	

Table 205: If you wanted to get some beer, wine or hard liquor (for example, vodka, whiskey, or gin), how easy would it be for you to get some?

Response	6	8	10	12	Total
Very hard	76.2	52.4	33.7	23.7	48.7
Sort of hard	10.7	15.1	16.5	13.9	14.1
Sort of easy	6.8	17.1	23.1	25.9	17.5
Very easy	6.3	15.4	26.8	36.6	19.8
N of Valid	2500	2473	2525	1610	9108
N of Miss	982	717	502	473	2674

Table 206: If you wanted to get a drug like cocaine, LSD, or amphetamines, how easy would it be for you to get some?

Response	6	8	10	12	Total	
Very hard 93	.3	84.7	70.7	58.9	78.6	
Sort of hard 4	.0	9.0	15.9	17.3	11.0	
Sort of easy 1	.3	2.8	7.3	11.3	5.1	
Very easy 1	4	3.4	6.1	12.5	5.2	
N of Valid 249	95 2	2463	2523	1604	9085	
N of Miss 98	87	727	504	479	2697	

Table 207: If you wanted to get a handgun, how easy would it be for you to get one?

Response	6	8	10	12	Total	
Very hard	80.6	67.4	59.0	50.7	65.7	
Sort of hard	8.8	13.7	15.3	17.4	13.4	
Sort of easy	5.9	9.4	11.4	14.0	9.8	
Very easy	4.7	9.5	14.4	17.9	11.0	
N of Valid	2494	2450	2516	1606	9066	
N of Miss	988	740	511	477	2716	

Table 208: If you wanted to get some marijuana, how easy would it be for you to get some?

Response 6	8	10	12	Total	
Very hard 91.2	68.2	39.5	26.1	59.1	
Sort of hard 3.8	9.5	11.7	8.9	8.4	
Sort of easy 2.2	8.7	16.1	15.3	10.1	
Very easy 2.9	13.5	32.7	49.8	22.3	
N of Valid 2490	2440	2502	1604	9036	
N of Miss 992	750	525	479	2746	

Table 209: If you wanted to get prescription drugs for the purpose of getting high, how easy would it be for you to get some?

Response	6	8	10	12	Total	
Very hard	85.8	66.8	49.4	40.1	62.5	
Sort of hard	5.1	11.9	17.7	17.1	12.6	
Sort of easy	4.3	9.8	14.1	17.6	10.9	
Very easy	4.7	11.5	18.8	25.1	14.0	
N of Valid	2491	2437	2508	1604	9040	
N of Miss	991	753	519	479	2742	

Table 210: If you wanted to get synthetic marijuana such as K2 or chemical products such as bath salts to get high, how easy would it be for you to get some?

Response	6	8	10	12	Total
Very hard	93.8	83.8	69.6	61.1	78.6
Sort of hard	3.0	7.9	15.2	17.1	10.2
Sort of easy	2.0	4.0	7.3	10.6	5.5
Very easy	1.2	4.3	7.8	11.1	5.6
N of Valid	2484	2447	2514	1606	9051
N of Miss	998	743	513	477	2731

Table 211: If you wanted to get steroids to use or to enhance athletic performance, how easy would it be for you to get some?

Response	6	8	10	12	Total
Very hard	91.3	83.5	73.6	64.5	79.5
Sort of hard	5.2	9.2	14.1	17.6	11.0
Sort of easy	2.3	3.8	6.7	8.5	5.0
Very easy	1.3	3.4	5.6	9.4	4.5
N of Valid	2476	2436	2511	1607	9030
N of Miss	1006	754	516	476	2752

Table 212: If you wanted to get e-cigarettes, e-cigars, or e-hookahs, how easy would it be for you to get some?

Response	6	8	10	12	Total	
Very hard 88.	2 72	.2	54.3	37.6	65.5	
Sort of hard 5.	5 10	.2	12.5	10.6	9.6	
Sort of easy 3.	1 7	.8	13.7	14.5	9.4	
Very easy 3.	29	.8	19.5	37.3	15.6	
N of Valid 248	5 242	28	2518	1604	9035	
N of Miss 99	7 76	j2	509	479	2747	

Table 213: During the past 12 months, have you participated in any alcohol prevention programs or seen any alcohol prevention messages in your school or community? Yes, a school-based program focused on preventing underage drinking and/or drinking and driving.

Response	6	8	10	12	Total
No	78.1	81.7	86.8	92.2	83.8
Yes	21.9	18.3	13.2	7.8	16.2
N of Valid	3482	3190	3027	2083	11782
N of Miss	0	0	0	0	0

Table 214: During the past 12 months, have you participated in any alcohol prevention programs or seen any alcohol prevention messages in your school or community? Yes, a community-based program focused on preventing underage drinking and/or drinking and driving (for example, through your church or temple or through youth groups like Boys and Girls Club or 4-H).

Response	6	8	10	12	Total
No	92.2	94.2	95.2	96.7	94.3
Yes	7.8	5.8	4.8	3.3	5.7
N of Valid	3482	3190	3027	2083	11782
N of Miss	0	0	0	0	0

Table 215: During the past 12 months, have you participated in any alcohol prevention programs or seen any alcohol prevention messages in your school or community? Yes, a media campaign addressing underage drinking and/or drinking and driving (for example, newspaper ads, posters, pamphlets, radio, TV).

Response	6	8	10	12	Total
No	91.6	91.9	91.3	94.1	92.1
Yes	8.4	8.1	8.7	5.9	7.9
N of Valid	3482	3190	3027	2083	11782
N of Miss	0	0	0	0	0

Table 216: During the past 12 months, have you participated in any alcohol prevention programs or seen any alcohol prevention messages in your school or community? No

Response	6	8	10	12	Total
No	56.9	49.8	39.8	37.4	47.1
Yes	43.1	50.2	60.2	62.6	52.9
N of Valid	3482	3190	3027	2083	11782
N of Miss	0	0	0	0	0

Table 217: How wrong do your parents feel it would be for YOU to: have one or two drinks of an alcoholic beverate nearly every day?

Response	6	8	10	12	Total
Very wrong	92.7	87.9	83.8	77.8	86.3
Wrong	4.5	8.7	10.2	12.2	8.6
A little bit wrong	1.9	2.1	3.7	6.6	3.3
Not at all wrong	0.8	1.3	2.3	3.4	1.8
N of Valid	2598	2470	2551	1610	9229
N of Miss	884	720	476	473	2553

Table 218: How wrong do your parents feel it would be for YOU to: smoke tobacco?

Response	6	8	10	12	Total
Very wrong	95.9	92.7	88.6	79.3	90.1
Wrong	2.8	5.2	7.8	12.6	6.5
A little bit wrong	0.6	1.3	2.1	4.7	1.9
Not at all wrong	0.7	0.8	1.5	3.4	1
N of Valid	2578	2474	2541	1607	
N of Miss	904	716	486	476	

Table 219: How wrong do your parents feel it would be for YOU to: smoke marijuana?

Response	6	8	10	12	Total
Very wrong	96.9	89.3	80.5	72.3	86.0
Wrong	1.8	5.6	9.2	12.1	6.7
A little bit wrong	0.8	2.9	6.0	8.9	4.2
Not at all wrong	0.5	2.1	4.3	6.7	3.1
N of Valid	2547	2456	2536	1598	9137
N of Miss	935	734	491	485	2645

Response 6 8 10 12 Total 91.9 Very wrong 96.4 92.3 89.9 87.1 Wrong 2.5 4.6 5.9 8.3 5.1 A little bit wrong 2.3 2.8 1.7 0.5 1.7Not at all wrong 0.5 1.4 1.9 1.8 1.3 N of Valid 2564 2439 2540 1594 9137 N of Miss 918 751 487 489 2645

Table 220: How wrong do your parents feel it would be for YOU to: use prescription drugs not prescribed to you?

Table 221: How wrong do your parents feel it would be for YOU to: steal something worth more than \$5?

Response	6	8	10	12	Total
Very wrong 8	6.7	83.9	81.0	84.3	84.0
Wrong 10	0.2	12.0	14.6	11.3	12.1
A little bit wrong	2.2	2.7	3.0	3.0	2.7
Not at all wrong	0.8	1.3	1.5	1.4	1.2
N of Valid 25	568	2458	2537	1603	9166
N of Miss 9	914	732	490	480	2616

Table 222: How wrong do your parents feel it would be for YOU to: draw graffiti, write things, or draw pictures on buildings or other property (without the owner's permission)?

Response	6	8	10	12	Total
Very wrong	91.8	85.2	83.4	81.7	86.0
Wrong	5.6	9.9	10.9	12.4	9.4
A little bit wrong	1.6	3.3	4.0	3.5	3.1
Not at all wrong	1.0	1.6	1.7	2.4	1.6
N of Valid	2569	2460	2535	1604	916
N of Miss	913	730	492	479	2614

Table 223: How wrong do your parents feel it would be for YOU to: pick a fight with someone?

Response	6	8	10	12	Total
Very wrong	76.9	65.6	65.2	68.4	69.1
Wrong	15.3	20.8	21.7	18.4	19.1
A little bit wrong	6.0	11.0	10.7	9.9	9.3
Not at all wrong	1.8	2.6	2.4	3.2	2.4
N of Valid	2550	2449	2534	1594	9127
N of Miss	932	741	493	489	2655

Table 224: During the past 12 months, have you talked with at least one of your parents about the dangers of underage drinking and/or drinking and driving? By parents, we mean either your biological parents, adoptive parents, stepparents, or adult guardians - whether or not they live with you.

Response	6	8	10	12	Total
No	45.8	49.5	52.3	53.3	50.0
Yes	54.2	50.5	47.7	46.7	50.0
N of Valid	2443	2401	2479	1575	8898
N of Miss	1039	789	548	508	2884

Table 225: The rules in my family are clear.

Response	6	8	10	12	Total	
NO!	3.9	2.8	3.5	4.6	3.6	
no	3.2	6.6	6.9	6.4	5.7	
yes	26.0	31.7	36.3	38.3	32.5	
YES!	66.9	58.9	53.4	50.7	58.1	
N of Valid	2510	2446	2521	1592	9069	
N of Miss	972	744	506	491	2713	

Response	6	8	10	12	Total	
NO!	43.9	31.9	27.1	25.3	32.7	
no	31.4	35.7	39.2	41.5	36.5	
yes	16.6	20.7	24.1	22.7	20.9	
YES!	8.1	11.7	9.6	10.5	9.9	
N of Valid	2455	2433	2517	1592	8997	
N of Miss	1027	757	510	491	2785	

Table 226: People in my family have serious arguments about the same things, and often insult or yell at each other.

Table 227: When I am not at home, one of my parents knows where I am and who I am with.

Response	6	8	10	12	Total
NO!	4.5	3.2	3.5	5.0	4.0
no	3.9	4.4	5.3	8.2	5.2
yes	21.8	30.0	35.7	39.2	31.0
YES!	69.8	62.4	55.6	47.6	59.9
N of Valid	2468	2441	2512	1594	9015
N of Miss	1014	749	515	489	2767

Table 228: My family has clear rules about alcohol and drug use.

Response	6	8	10	12	Total		
NO!	5.0	4.0	4.0	5.1	4.5		
no	3.8	7.8	10.0	11.4	8.0		
yes	14.5	22.7	29.7	33.8	24.4		
YES!	76.6	65.6	56.3	49.7	63.2		
N of Valid	2456	2440	2509	1590	8995		
N of Miss	1026	750	518	493	2787		

Table 229: If you skipped school would you be caught by your parents?

Response	6	8	10	12	Total		
NO!	5.1	5.9	6.7	10.5	6.7		
no	4.5	10.0	16.3	20.7	12.1		
yes	18.0	23.9	27.9	33.0	25.0		
YES!	72.4	60.3	49.1	35.8	56.1		
N of Valid	2450	2423	2503	1583	8959		
N of Miss	1032	767	524	500	2823		

Table 230: My parents ask if I've gotten my homework done.

Response	6	8	10	12	Total	
NO!	4.4	4.6	7.6	14.2	7.1	
no	3.5	9.8	15.6	22.7	12.0	
yes	20.1	29.3	32.5	33.4	28.4	
YES!	72.1	56.2	44.4	29.7	52.6	
N of Valid	2459	2420	2509	1590	8978	
N of Miss	1023	770	518	493	2804	

Table 231: Would your parents know if you did not come home on time?

Response	6	8	10	12	Total	
NO!	4.2	4.0	4.6	7.4	4.8	
no	5.8	9.3	10.9	12.8	9.4	
yes	20.1	27.4	31.6	36.4	28.2	
YES!	69.9	59.2	52.9	43.5	57.6	
N of Valid	2446	2414	2509	1581	8950	
N of Miss	1036	776	518	502	2832	

Table 232: Do you know how to properly dispose of leftover prescription drugs?

Response	6	8	10	12	Total	
No	74.8	72.5	66.6	60.3	69.3	
Yes	25.2	27.5	33.4	39.7	30.7	
N of Valid	2316	2328	2433	1551	8628	
N of Miss	1166	862	594	532	3154	

Table 233: Have any of your brothers or sisters ever: drunk beer, wine or hard liquor (for example, vodka, whiskey or gin)?

Response	6	8	10	12	Total	
No	81.6	63.6	51.8	43.0	61.5	
Yes	14.1	31.8	42.4	50.7	33.3	
I don't have any brothers or sisters	4.3	4.6	5.7	6.3	5.2	
N of Valid	2430	2403	2509	1583	8925	
N of Miss	1052	787	518	500	2857	

Table 234: Have any of your brothers or sisters ever: smoked marijuana?

Response	6	8	10	12	Total
No	90.8	77.4	61.9	54.4	72.5
Yes	4.9	18.0	32.3	39.6	22.3
I don't have any brothers or sisters	4.4	4.7	5.8	6.0	5.1
N of Valid	2390	2399	2505	1572	8866
N of Miss	1092	791	522	511	2916

Table 235: Have any of your brothers or sisters ever: smoked cigarettes?

Response	6	8	10	12	Total			
No	85.5	75.6	68.9	63.6	74.3			
Yes	10.1	19.6	25.1	30.1	20.4			
I don't have any brothers or sisters	4.4	4.8	6.0	6.3	5.3		_	
N of Valid	2398	2393	2495	1567	8853	 		
N of Miss	1084	797	532	516	2929			

Table 236: Have any of your brothers or sisters ever: taken a handgun to school?

Response	6	8	10	12	Total
No	95.1	93.0	91.8	91.1	92.9
Yes	0.6	2.3	2.4	2.8	1.9
I don't have any brothers or sisters	4.3	4.7	5.8	6.1	5.2
N of Valid	2387	2372	2496	1569	8824
N of Miss	1095	818	531	514	2958

Table 237: Have any of your brothers or sisters ever: been suspended or expelled from school?

Response	6	8	10	12	Total	
No	76.7	67.8	62.2	63.1	67.8	
Yes	18.8	27.3	31.9	30.7	26.9	
I don't have any brothers or sisters	4.5	4.9	5.9	6.2	5.3	
N of Valid	2390	2391	2502	1565	8848	
N of Miss	1092	799	525	518	2934	

Table 238: Have any of your brothers or sisters ever: used e-cigarettes, e-cigars or e-hookahs?

Response	6	8	10	12	Total	
No	91.5	82.4	74.9	70.9	80.7	
Yes	4.1	12.9	19.2	22.9	14.1	
I don't have any brothers or sisters	4.4	4.7	6.0	6.2	5.3	
N of Valid	2375	2375	2496	1571	8817	
N of Miss	1107	815	531	512	2965	

Table 239: Have any of your brothers or sisters ever: used prescription drugs not prescribed to him/her?

Response	6	8	10	12	Total
No	93.3	88.1	82.7	78.9	86.3
Yes	2.2	7.1	11.4	14.7	8.3
I don't have any brothers or sisters	4.5	4.9	5.9	6.4	5.3
N of Valid	2380	2371	2483	1569	8803
N of Miss	1102	819	544	514	2979

Table 240: Have you changed homes in the past year (the last 12 months)?

Response	6	8	10	12	Total
No	70.9	72.2	74.8	77.5	73.5
Yes	29.1	27.8	25.2	22.5	26.5
	2444	2422	2511	1582	8959
N of Miss	1038	768	516	501	2823

Table 241: How many times have you changed homes since kindergarten?

Response	6	8	10	12	Total	
Never	38.3	31.1	28.7	25.4	31.4	
1 or 2 times	33.6	31.3	30.9	30.8	31.7	
3 or 4 times	16.8	20.0	20.4	21.2	19.5	
5 or 6 times	6.8	9.6	11.8	12.5	10.0	
7 or more times	4.5	8.1	8.1	10.1	7.5	
N of Valid	2406	2413	2492	1582	8893	
N of Miss	1076	777	535	501	2889	

Table 242: Have you changed schools (including changing from elementary to middle and middle to high school) in the past year?

Response	6	8	10	12	Total	
No	29.5	59.1	62.3	75.0	54.9	
Yes	70.5	40.9	37.7	25.0	45.1	
N of Valid	2350	2385	2478	1577	8790	
N of Miss	1132	805	549	506	2992	

Table 243: How many times have you changed schools since kindergarten (including changing from elementary to middle and middle to high school)?

Response	6	8	10	12	Total	
Never 24.	5 16	3	18.6	17.2	19.3	
1 or 2 times 49.	3 43	8	26.9	23.3	36.8	
3 or 4 times 18.	1 24	9	34.4	34.5	27.5	
5 or 6 times 5.	58	9	12.4	14.4	10.0	
7 or more times 2.	66	1	7.8	10.7	6.5	
N of Valid 236	8 239	7	2491	1581	8837	
N of Miss 111	4 79	3	536	502	2945	

Table 244: Has anyone in your family ever had severe alcohol or drug problems?

Response	6	8	10	12	Total
No	76.5	65.9	57.0	55.1	64.3
Yes	23.5	34.1	43.0	44.9	35.7
N of Valid	2328	2373	2475	1573	8749
N of Miss	1154	817	552	510	3033

Table 245: About how many adults (over 21) have you known personally who in the past year have: used marijuana, crack, cocaine, or other drugs?

Response	6	8	10	12	Total	
0 8	82.0	66.7	52.5	44.2	62.6	
1	9.9	13.2	16.0	15.4	13.5	
2	4.0	8.6	10.5	11.8	8.5	
3-4	1.7	4.7	9.5	11.4	6.5	
5	2.3	6.8	11.5	17.2	8.8	
N of Valid 23	2301	2352	2479	1573	8705	
N of Miss 1	181	838	548	510	3077	

Response	6	8	10	12	Total
0	90.4	78.8	68.9	62.7	76.1
1	6.1	8.8	12.0	10.9	9.4
2	1.9	5.4	7.6	8.8	5
3-4	0.8	3.0	4.9	7.6	
5	0.8	4.1	6.6	10.0	
N of Valid	2284	2340	2468	1566	
N of Miss	1198	850	559	517	

Table 246: About how many adults (over 21) have you known personally who in the past year have: sold or dealt drugs?

Table 247: About how many adults (over 21) have you known personally who in the past year have: done other things that could get them in trouble with the police, like stealing, selling stolen goods, mugging or assaulting others, etc.?

Response	6	8	10	12	Total
0	85.6	74.1	67.5	65.0	73.6
1	8.6	11.7	12.2	10.6	10.8
2	2.7	5.4	7.0	7.1	í
3-4	1.3	3.5	5.4	6.1	
5	1.8	5.2	7.9	11.1	
N of Valid	2282	2346	2469	1567	
N of Miss	1200	844	558	516	

Table 248: About how many adults (over 21) have you known personally who in the past year have: gotten drunk or high?

Response	6	8	10	12	Total	
0 6	8.4	47.2	34.8	27.9	45.7	
1 1	6.4	18.8	17.6	13.3	16.8	
2	6.2	10.1	11.5	12.1	9.8	
3-4	3.8	8.2	10.8	12.9	8.6	
5	5.3	15.7	25.3	33.8	19.0	
N of Valid 22	266	2340	2462	1564	8632	
N of Miss 12	216	850	565	519	3150	

Table 249: Have you seen or heard information about underage drinking in the past 12 months from the following sources? Radio

Response	6	8	10	12	Total	
No	57.4	55.7	58.0	62.4	58.0	
Yes	42.6	44.3	42.0	37.6	42.0	
N of Valid	2280	2380	2511	1612	8783	
N of Miss	1202	810	516	471	2999	

Table 250: Have you seen or heard information about underage drinking in the past 12 months from the following sources? TV.

Response	6	8	10	12	Total	
No	35.2	31.4	34.0	39.8	34.7	
Yes	64.8	68.6	66.0	60.2	65.3	
N of Valid	2283	2381	2497	1612	8773	
N of Miss	1199	809	530	471	3009	

Table 251: Have you seen or heard information about underage drinking in the past 12 months from the following sources? Print. This includes information on underage drinking you may have seen in the newspaper, on a billboard, in pamphlets, on stickers, etc.

Response	6	8	10	12	Total	
No	59.0	52.9	53.8	59.0	55.9	
Yes	41.0	47.1	46.2	41.0	44.1	
N of Valid	2253	2368	2502	1607	8730	
N of Miss	1229	822	525	476	3052	

Table 252: Have you seen or heard information about underage drinking in the past 12 months from the following sources? Website or social media? (Facebook, Myspace, website, etc.)

Response	6	8	10	12	Total
No	52.1	43.0	40.1	43.4	44.6
Yes	47.9	57.0	59.9	56.6	55.4
N of Valid	2261	2357	2498	1611	8727
N of Miss	1221	833	529	472	3055

Table 253: The next questions ask about your opinions of the information you saw or heard. If you have seen or heard more than one ad, please think about your favorite ad when answering these questions. The information about underage drinking that I saw or heard was convincing.

Response	6	8	10	12	Total	
NO!	30.9	19.2	17.0	18.0	21.3	
no	7.7	13.9	18.8	20.3	14.9	
yes	17.4	26.5	31.6	32.0	26.7	
YES!	21.9	20.3	16.8	13.0	18.4	
I have not seen or heard any ads about	22.2	20.0	15.8	16.7	18.7	
underage drinking in the past 12 months.						
N of Valid	2181	2352	2489	1602	8624	
N of Miss	1301	838	538	481	3158	

Table 254: The next questions ask about your opinions of the information you saw or heard. If you have seen or heard more than one ad, please think about your favorite ad when answering these questions. The information about underage drinking that I saw or heard grabbed my attention.

Response	6	8	10	12	Total	
NO!	27.9	18.9	16.9	17.5	20.3	
no	11.2	20.1	21.9	23.0	18.9	
yes	16.4	23.0	27.9	28.7	23.8	
YES!	22.5	18.4	17.4	14.0	18.3	
I have not seen or heard any ads about	22.0	19.6	15.9	16.9	18.6	
underage drinking in the past 12 months.						
N of Valid	2157	2352	2483	1601	8593	
N of Miss	1325	838	544	482	3189	

Table 255: The next questions ask about your opinions of the information you saw or heard. If you have seen or heard more than one ad, please think about your favorite ad when answering these questions. The information about underage drinking that I saw or heard said something important to me.

Response	6	8	10	12	Total	
NO!	27.3	18.7	17.8	18.2	20.5	
no	9.8	18.6	24.0	24.5	19.1	
yes	15.9	22.8	25.1	26.9	22.5	
YES!	24.5	19.8	16.7	13.3	18.8	
I have not seen or heard any ads about	22.5	20.1	16.4	17.1	19.1	
underage drinking in the past 12 months.						
N of Valid	2137	2346	2479	1597	8559	
N of Miss	1345	844	548	486	3223	

Table 256: The next questions ask about your opinions of the information you saw or heard. If you have seen or heard more than one ad, please think about your favorite ad when answering these questions. Seeing or hearing this information about underage drinking made me want to stop or decrease my drinking.

Response	6	8	10	12	Total	
NO!	27.8	20.6	20.3	20.7	22.3	
no	5.5	11.6	18.4	24.5	14.6	
yes	7.2	13.7	18.5	20.2	14.8	
YES!	22.6	22.3	18.9	14.2	19.8	
I have not seen or heard any ads about	36.9	31.8	23.8	20.3	28.5	
underage drinking in the past 12 months.						
N of Valid	1990	2225	2421	1573	8209	
N of Miss	1492	965	606	510	3573	

Table 257: How honest were you in filling out this survey?

Response	6	8	10	12	Total	
I was very honest	85.0	79.2	77.6	77.9	80.0	
I was honest pretty much of the time	12.1	16.3	17.4	16.8	15.6	
I was honest some of the time	2.4	3.4	3.5	3.7	3.2	
I was honest once in a while	0.4	1.1	1.5	1.6	1.1	
I was not honest at all	0.0	0.0	0.0	0.0	0.0	
N of Valid	2273	2421	2513	1621	8828	
N of Miss	1209	769	514	462	2954	