2017 APNA ARansas Prevention Needs Assessment Survey

Saint Francis County Tables

> Arkansas Department of Human Services, Division of Aging, Adults and Behavioral Health Services And University of Arkansas at Little Rock MidSOUTH Center for Prevention and Training

Conducted by International Survey Associates dba Pride Surveys

Contents

- 1 INTRODUCTION
- 2 PERCENTAGE TABLES

1	1
1	5

List of Frequency Distribution Tables

1	Gender	16
2	Age	16
3	Are you Hispanic or Latino?	16
4	What is your race? Black or African American	17
5	What is your race? Asian	17
6	What is your race? American Indian	17
7	What is your race? Alaska Native	17
8	What is your race? White	18
9	What is your race? Native Hawaiian or Other Pacific Islander	18
10	What is your race? Other	18
11	What is the highest level of schooling completed by your mother or	
	father?	19
12	Think of where you live most of the time. Which of the following	
	people live there with you? Mother	19
13	Think of where you live most of the time. Which of the following	
	people live there with you? Stepmother	19
14	Think of where you live most of the time. Which of the following	
	people live there with you? Foster Mother	20
15	Think of where you live most of the time. Which of the following	
	people live there with you? Grandmother	20
16	Think of where you live most of the time. Which of the following	
	people live there with you? Aunt	20
17	Think of where you live most of the time. Which of the following	
	people live there with you? Father	20
18	Think of where you live most of the time. Which of the following	
	people live there with you? Stepfather	21
19	Think of where you live most of the time. Which of the following	
	people live there with you? Foster Father	21
20	Think of where you live most of the time. Which of the following	
	people live there with you? Grandfather	21
21	Think of where you live most of the time. Which of the following	
	people live there with you? Uncle	21
22	Think of where you live most of the time. Which of the following	
	people live there with you? Other Adults	22
23	Think of where you live most of the time. Which of the following	
_	people live there with you? Brother(s)	22
24	Think of where you live most of the time. Which of the following	
	people live there with you? Stepbrother(s)	22
25	Think of where you live most of the time. Which of the following	
	people live there with you? Sister(s)	22
26	Think of where you live most of the time. Which of the following	
	people live there with you? Stepsister(s)	23

27	Think of where you live most of the time. Which of the following people live there with you? Other Children	. 23
28	In my school, students have lots of chances to help decide things	
	like class activities and rules.	. 23
29	Teachers ask me to work on special classroom projects	. 23
30	My teacher(s) notices when I am doing a good job and lets me know	
	about it	. 24
31	There are lots of chances for students in my school to get involved	
	in sports, clubs, and other school activities outside of class	. 24
32	There are lots of chances for students in my school to talk with a	
	teacher one-on-one.	
33	I feel safe at my school.	. 25
34	The school lets my parents know when I have done something well.	25
35	My teachers praise me when I work hard in school.	. 25
36	Are your school grades better than the grades of most students in	00
27	your class?	. 26
37	I have lots of chances to be part of class discussions or activities.	. 26
38	Now thinking back over the past year in school, how often did you: enjoy being in school?	. 26
39	Now thinking back over the past year in school, how often did you:	0
39	hate being in school?	. 27
40	Now thinking back over the past year in school, how often did you:	~ ~1
40	try to do your best work in school?	. 27
41	How often do you feel that the school work you are assigned is	~ ~ 1
	meaningful and important?	. 27
42	Putting them all together, what were your grades like last year?	
43	How important do you think the things you are learning in school	
	are going to be for your later life?	. 28
44	During the LAST FOUR WEEKS how many whole days of school	
	have you missed because you skipped or "cut"?	. 28
45	What are the chances you would be seen as cool if you: smoked	
	cigarettes?	. 29
46	What are the chances you would be seen as cool if you: worked hard	
	at school?	. 29
47	What are the chances you would be seen as cool if you: began	
	drinking alcoholic beverages regularly, that is, at least once or twice	
	a month?	. 29
48	What are the chances you would be seen as cool if you: defended	
	someone who was being bullied?	. 30
49	What are the chances you would be seen as cool if you: smoked	20
50	marijuana?	. 30
50	What are the chances you would be seen as cool if you: carried a	20
F 1	handgun?	. 30
51	cigarettes, e-cigars or e-hookahs (vaping)?	. 31
	cigarettes, e-cigars or e-nookans (Vaping)!	

52	What are the chances you would be seen as cool if you: bullied someone or cyber bullied someone?	31
53	Think of your four best friends (the friends you feel closest to). In the past year (12 months), how many of your best friends have:	
54	participated in clubs, organizations or activities at school? Think of your four best friends (the friends you feel closest to). In	31
54	the past year (12 months), how many of your best friends have:	
55	smoked cigarettes?	32
	the past year (12 months), how many of your best friends have: tried beer, wine or hard liquor (for example, vodka, whiskey, or gin)	
56	when their parents didn't know about it?	32
50	the past year (12 months), how many of your best friends have:	
57	used e-cigarettes, e-cigars, or e-hookahs?	32
	the past year (12 months), how many of your best friends have: used marijuana?	33
58	Think of your four best friends (the friends you feel closest to). In the past year (12 months), how many of your best friends have:	
	used prescription drugs or non-prescription drugs for the purpose of	22
59	getting high?	33
	the past year (12 months), how many of your best friends have: used synthetic marijuana (K2, spice) or bath salts?	33
60	Think of your four best friends (the friends you feel closest to). In the past year (12 months), how many of your best friends have:	
61	used LSD, cocaine, amphetamines, or other illegal drugs? Think of your four best friends (the friends you feel closest to). In	34
01	the past year (12 months), how many of your best friends have:	24
62	been bullied?	34
	the past year (12 months), how many of your best friends have: been suspended from school?	34
63	Think of your four best friends (the friends you feel closest to). In the past year (12 months), how many of your best friends have:	
64	carried a handgun?	35
-	the past year (12 months), how many of your best friends have: sold illegal drugs?	35
65	Think of your four best friends (the friends you feel closest to). In	55
	the past year (12 months), how many of your best friends have: regularly attended religious services?	35

66	Think of your four best friends (the friends you feel closest to). In the past year (12 months), how many of your best friends have:	
67	stolen or tried to steal a motor vehicle such as a car or motorcycle? Think of your four best friends (the friends you feel closest to). In the past year (12 months), how many of your best friends have:	36
68	been arrested?	36
	the past year (12 months), how many of your best friends have: dropped out of school?	36
69	Think of your four best friends (the friends you feel closest to). In the past year (12 months), how many of your best friends have:	
70	been members of a gang?	37 37
70	How old were you when you first: smoked a cigarette, even just a	
72	puff?	38
12	beer, wine or hard liquor (for example, vodka, whiskey, or gin)?	38
73	How old were you when you first: began drinking alcoholic beverages regularly, that is, at least once or twice a month?	39
74	How old were you when you first: used Pegaramide (peg, Peggy)?	39
75	How old were you when you first: got suspended from school?	40
76	How old were you when you first: got suspended norm school?	40
77	How old were you when you first: carried a handgun?	41
78	How old were you when you first: used e-cigarettes, e-cigars, or	
70	e-hookahs (vaping)?	41
79	How old were you when you first: belonged to a gang?	42
80	How old were you when you first: used prescription drugs not pre- scribed to you?	42
81	How wrong do you think it is for someone your age to: take a	
	handgun to school?	43
82	How wrong do you think it is for someone your age to: steal anything?	43
83	How wrong do you think it is for someone your age to: pick a fight	
	with someone?	43
84	How wrong do you think it is for someone your age to: attack someone with the idea of seriously hurting them?	44
85	How wrong do you think it is for someone your age to: stay away	44
86	How wrong do you think it is for someone your age to: drink beer,	44
07	wine or hard liquor (for example, vodka, whiskey, or gin) regularly?	44
87	How wrong do you think it is for someone your age to: smoke cigarettes?	45
88	How wrong do you think it is for someone your age to: smoke	40
00	marijuana?	45
		.0

89	How wrong do you think it is for someone your age to: use pre-	
09	scription drugs or non-prescription drugs for the purpose of getting	
	high?	45
90	How wrong do you think it is for someone your age to: use synthetic	
	marijuana (K2, spice) or bath salts?	46
91	How wrong do you think it is for someone your age to: use LSD,	
~~	cocaine, amphetamines or another illegal drug?	46
92	How wrong do you think it is for someone your age to: use e-	40
93	cigarettes, e-cigars or e-hookahs (vaping)?	46
95	resource teacher, speech therapist or other special education teacher?	47
94	How many times in the past year (12 months) have you: been	77
51	suspended from school?	47
95	How many times in the past year (12 months) have you: carried a	
	handgun?	47
96	How many times in the past year (12 months) have you: sold illegal	
	drugs?	48
97	How many times in the past year (12 months) have you: stolen or	
	tried to steal a motor vehicle such as a car or motorcycle?	48
98	How many times in the past year (12 months) have you: participated	40
00	in clubs, organizations or activities at school?	48 40
99 100	How many times in the past year (12 months) have you: been arrested? How many times in the past year (12 months) have you: attacked	49
100	someone with the idea of seriously hurting them?	49
101	How many times in the past year (12 months) have you: been drunk	чJ
	or high at school?	49
102	How many times in the past year (12 months) have you: taken a	
	handgun to school?	50
103	How many times in the past year (12 months) have you: used e-	
	cigarettes, e-cigars, or e-hookahs (vaping)?	50
104	Are you currently on probation, or assigned a probation officer with	- 0
105	Juvenile Court?	50
105 106	Have you ever belonged to a gang?	51 51
100	You are at a party at someone's house, and one of your friends offers	51
101	you a drink containing alcohol. What would you say or do?	51
108	How often do you attend religious services or activities?	52
109	I think sometimes it's okay to cheat at school	52
110	It is important to think before you act	52
111	Sometimes I think that life is not worth it	53
112	At times I think I am no good at all	53
113	All in all, I am inclined to think that I am a failure.	53
114	In the past year, have you felt depressed or sad MOST days, even	F (
115	if you felt okay sometimes?	54 54
115	It is all right to beat up people if they start the fight.	54

116	I think it is okay to take something without asking if you can get away with it.	54
117	Where do you get the most information about living a drug and alcohol free life? Parents/guardians	55
118	Where do you get the most information about living a drug and alcohol free life? Friends	55
119	Where do you get the most information about living a drug and alcohol free life? Family members	55
120	Where do you get the most information about living a drug and alcohol free life? School	56
121	Where do you get the most information about living a drug and alcohol free life? Internet	56
122	Where do you get the most information about living a drug and alcohol free life? TV	56
123	Where do you get the most information about living a drug and alcohol free life? Social media	57
124	How much do you think people risk harming themselves (physically or in other ways) if they: smoked one or more packs of cigarettes per day?	57
125	How much do you think people risk harming themselves (physically or in other ways) if they: try marijuana once or twice?	57
126	How much do you think people risk harming themselves (physically or in other ways) if they: smoke marijuana once or twice a week?	58
127	How much do you think people risk harming themselves (physically or in other ways) if they: take one or two drinks of an alcoholic beverage (beer, wine, liquor) nearly every day?	58
128	How much do you think people risk harming themselves (physically or in other ways) if they: have five or more drinks of an alcoholic	
129	beverage once or twice a weekend?	58
130	scribed to them?	59 59
131	How much do you think people risk harming themselves (physically or in other ways) if they: use e-cigarettes, e-cigars, or e-hookahs?	59
132	Have you ever used smokeless tobacco (chew, snuff, plug, dipping tobacco, or chewing tobacco)?	60
133	How often have you used smokeless tobacco during the past 30 days?	60
134	Have you ever smoked cigarettes?	60
135 136	How frequently have you smoked cigarettes during the past 30 days? Which statement best describes rules about smoking inside your	61
137	home or your family cars?	61 61

138	How frequently have you used e-cigarettes, e-cigars, or e-hookahs	60
139	(vaping)?	62 62
140	the dangers of tobacco use?	02
141	ing tobacco, snuff, dip or cigars, e-cigarettes, e-cigars, or e-hookahs? Think back over the last two weeks. How many times have you had	62
142	five or more alcoholic drinks in a row?	63
	other vehicle driven by someone who had been drinking alcohol or using drugs to get high?	63
143	During the past 30 days, how many times did you drive a car or other vehicle when you had been drinking alcohol or using drugs to	
144	get high?	63
145	did you usually drink it?	64
146	of an alcoholic beverage nearly every day?	64
140	wine or hard liquor) to drink in your lifetime - more than just a few sips?	64
147	On how many occasions have you drunk one of more drinks of an alcoholic beverage during the past 30 days?	65
148	On how many occasions have you used marijuana (grass, pot) or hashish (hash, hash oil) in your lifetime?	65
149	On how many occasions have you used marijuana (grass, pot) or hashish (hash, hash oil) during the past 30 days?	65
150	On how many occasions have you used LSD or other psychedelics in your lifetime?	66
151	On how many occasions have you used LSD or other psychedelics	
152	during the past 30 days?	66
153	On how many occasions have you used cocaine or crack during the	66 67
154	On how many occasions have you sniffed glue, breathed the contents	07
165	of an aerosol spray can, or inhaled other gases or sprays, in order to get high in your lifetime?	67
155	On how many occasions have you sniffed glue, breathed the contents of an aerosol spray can, or inhaled other gases or sprays, in order to	67
156	get high during the past 30 days?	67
	etc.) in your lifetime?	68

157	On how many occasions have you used Pegaramide (peg, Peggy, etc.) during the past 30 days?	68
158	On how many occasions have you used synthetic marijuana (K2,	00
	spice) in your lifetime?	68
159	On how many occasions have you used synthetic marijuana (K2,	
160	spice) during the past 30 days?	69
160	On how many occasions have you used methamphetamines (meth, speed, crank, crystal meth) in your lifetime?	69
161	On how many occasions have you used methamphetamines (meth,	05
	speed, crank, crystal meth) in the past 30 days?	69
162	On how many occasions have you used other chemical products	
	(bath salts, plant food, etc.) in your lifetime?	70
163	On how many occasions have you used other chemical products	70
164	(bath salts, plant food, etc.) during the past 30 days? On how many occasions have you used heroin or other opiates in	70
104	your lifetime?	70
165	On how many occasions have you used heroin or other opiates during	10
	the past 30 days?	71
166	On how many occasions have you used MDMA ('X', 'E', or ecstasy)	
1.67	in your lifetime?	71
167	On how many occasions have you used MDMA ('X', 'E', or ecstasy)	71
168	during the past 30 days?	71
100	Valium, Xanax, Ritalin, Adderall, OxyContin, Tramadol, or sleeping	
	pills) not prescribed to you in your lifetime?	72
169	On how many occasions have you taken prescription drugs (such as	
	Valium, Xanax, Ritalin, Adderall, OxyContin, Tramadol, or sleeping	
170	pills) not prescribed to you during the past 30 days?	72
170	On how many occasions have you taken non-prescription medicines such as diet pills (for example, Dietac, Dexatrim or Prolamine),	
	stay-awake pills (for example No-Doz, Vivarin, or Wake), or cough	
	or cold medicines (robos, DXM, etc.) to get high in your lifetime?	72
171	On how many occasions have you taken non-prescription medicines	
	such as diet pills (for example, Dietac, Dexatrim or Prolamine),	
	stay-awake pills (for example No-Doz, Vivarin, or Wake), or cough	
	or cold medicines (robos, DXM, etc.) to get high during the past 30 days?	73
172	On how many occasions have you been drunk or very high from	15
	drinking alcoholic beverages during the past 30 days?	73
173	On how many occasions have you drunk flavored alcoholic bev-	
	erages, sometimes called 'alcopops' (like Mike's Hard Lemonade,	
	Smirnoff Ice, Bacardi Breezers, etc.) in your lifetime?	73
174	On how many occasions have you drunk flavored alcoholic bev- erages, sometimes called 'alcopops' (like Mike's Hard Lemonade,	
	Smirnoff Ice, Bacardi Breezers, etc.) during the past 30 days?	74
	entitien ice, Ducural Dicezers, etc.) during the past of days:	

175	If you smoked cigarettes (not just a puff or drag) in the past year, how did you usually get them?	74
176	If you used e-cigarettes, e-cigars, or e-hookahs (not just a puff or drag) in the past year, how did you usually get them? - I did not	
177	use e-cigarettes, e-cigars, or e-hookahs in the past year If you used e-cigarettes, e-cigars, or e-hookahs (not just a puff or	75
	drag) in the past year, how did you usually get them? - I bought them in a store such as a convenience store, supermarket, discount	
178	store, or gas station	75
170	drag) in the past year, how did you usually get them? - I got them on the Internet	75
179	If you used e-cigarettes, e-cigars, or e-hookahs (not just a puff or drag) in the past year, how did you usually get them? - I got them at a store that sells electronic cigarettes, such as a "vape shop"	75
180	If you used e-cigarettes, e-cigars, or e-hookahs (not just a puff or drag) in the past year, how did you usually get them? - I got them	15
181	from a family member	76
	drag) in the past year, how did you usually get them? - I got them from a friend	76
182	If you used e-cigarettes, e-cigars, or e-hookahs (not just a puff or drag) in the past year, how did you usually get them? - A stranger	
183	got them for me	76
	drag) in the past year, how did you usually get them? - I took them from a store or shop	76
184	If you used e-cigarettes, e-cigars, or e-hookahs (not just a puff or drag) in the past year, how did you usually get them? - I got them	
185	some other way	77
186	past year, how did you usually get it? - I did not use marijuana (grass, pot) in the past year	77
187	past year, how did you usually get it? - I bought it myself If you used marijuana (grass, pot) (not just a puff or drag) in the	77
	past year, how did you usually get it? - I got it from someone at school	77
188	If you used marijuana (grass, pot) (not just a puff or drag) in the past year, how did you usually get it? - I got it from someone with	
189	a medical marijuana card	78
	past year, how did you usually get it? - I got it from my brother or sister	78

190	If you used marijuana (grass, pot) (not just a puff or drag) in the past year, how did you usually get it? - I got it from another relative	78
191	If you used marijuana (grass, pot) (not just a puff or drag) in the past year, how did you usually get it? - Other	78
192	If you drank alcohol (not just a sip or taste) in the past year, how did you usually get it?	79
193	If you used prescription drugs or over the counter drugs without a doctor telling you to use it or for the purpose of getting high, where	
194	did you get these drugs? - Did not use	79
195	did you get these drugs? - Bought or took from store or shop If you used prescription drugs or over the counter drugs without a doctor telling you to use it or for the purpose of getting high, where	80
196	did you get these drugs? - Got from parents with permission If you used prescription drugs or over the counter drugs without a doctor telling you to use it or for the purpose of getting high, where	80
197	did you get these drugs? - Got from home without permission If you used prescription drugs or over the counter drugs without a	80
198	doctor telling you to use it or for the purpose of getting high, where did you get these drugs? - Got from relative with permission If you used prescription drugs or over the counter drugs without a	80
199	doctor telling you to use it or for the purpose of getting high, where did you get these drugs? - Got from relative without permission If you used prescription drugs or over the counter drugs without a	81
100	doctor telling you to use it or for the purpose of getting high, where did you get these drugs? - Got from friend's home with permission	81
200	If you used prescription drugs or over the counter drugs without a doctor telling you to use it or for the purpose of getting high, where did you get these drugs? - Got from friend's home without permission	01
201	If you used prescription drugs or over the counter drugs without a doctor telling you to use it or for the purpose of getting high, where	01
202	did you get these drugs? - Got from friend at school	81
203	did you get these drugs? - Got from friend at party	82
204	doctor telling you to use it or for the purpose of getting high, where did you get these drugs? - Got from friend, elsewhere If you used prescription drugs or over the counter drugs without a	82
205	doctor telling you to use it or for the purpose of getting high, where did you get these drugs? - Got from internet sale	82
205	During the last month, about how many marijuana cigarettes, or the equivalent, did you smoke a day, on the average?	83

206	How wrong do your friends feel it would be for YOU to: have one or two drinks of an alcoholic beverage nearly every day?	83
207	How wrong do your friends feel it would be for YOU to: smoke tobacco?	83
208	How wrong do your friends feel it would be for YOU to: smoke marijuana?	84
209	How wrong do your friends feel it would be for YOU to: use pre- scription drugs not prescribed to you?	84
210	How wrong would most adults (over 21) in your neighborhood think it is for kids your age: to use marijuana?	
211	How wrong would most adults (over 21) in your neighborhood think it is for kids your age: to drink alcohol?	
212	How wrong would most adults (over 21) in your neighborhood think it is for kids your age: to smoke cigarettes?	
213	How much do each of the following statements describe your neigh- borhood? crime and/or drug selling	
214	How much do each of the following statements describe your neigh- borhood? fights	
215	How much do each of the following statements describe your neigh- borhood? lots of empty or abandoned buildings	
216	How much do each of the following statements describe your neigh- borhood? lots of graffiti	
217	I feel safe in my neighborhood.	
218	If a kid smoked marijuana in your neighborhood would he or she be caught by the police?	
219	If a kid drank some beer, wine or hard liquor (for example, vodka, whiskey, or gin) in your neighborhood would he or she be caught by	
220	the police?	87
220	If a kid carried a handgun in your neighborhood would he or she be caught by the police?	88
221	If you wanted to get some cigarettes, how easy would it be for you to get some?	88
222	If you wanted to get some beer, wine or hard liquor (for example, vodka, whiskey, or gin), how easy would it be for you to get some? .	88
223	If you wanted to get a drug like cocaine, LSD, or amphetamines, how easy would it be for you to get some?	89
224	If you wanted to get a handgun, how easy would it be for you to get one?	89
225	If you wanted to get some marijuana, how easy would it be for you to get some?	89
226	If you wanted to get prescription drugs for the purpose of getting high, how easy would it be for you to get some?	90
227	If you wanted to get synthetic marijuana such as K2 or chemical products such as bath salts to get high, how easy would it be for	
	you to get some?	90

228	If you wanted to get steroids to use or to enhance athletic perfor- mance, how easy would it be for you to get some?	90
229	If you wanted to get e-cigarettes, e-cigars, or e-hookahs, how easy	
230	would it be for you to get some?	91
231	your school or community? Yes, a school-based program focused on preventing underage drinking and/or drinking and driving During the past 12 months, have you participated in any alcohol prevention programs or seen any alcohol prevention messages in your school or community? Yes, a community-based program focused on preventing underage drinking and/or drinking and driving (for	91
232	example, through your church or temple or through youth groups like Boys and Girls Club or 4-H)	91
233	drinking and/or drinking and driving (for example, newspaper ads, posters, pamphlets, radio, TV)	92
234	your school or community? No	92
235	or two drinks of an alcoholic beverate nearly every day? How wrong do your parents feel it would be for YOU to: smoke	92
236	tobacco?	92
237	marijuana?	93
238	scription drugs not prescribed to you?	93
239	something?	93
200	graffiti, write things, or draw pictures on buildings or other property (without the owner's permission)?	94
240	How wrong do your parents feel it would be for YOU to: pick a	-
241	fight with someone?	94
242	they live with you	94 95
243	People in my family have serious arguments about the same things, and often insult or yell at each other.	95

244	When I am not at home, one of my parents knows where I am and	05
	who I am with.	95
245	My family has clear rules about alcohol and drug use	96
246	If you skipped school would you be caught by your parents?	96
247	My parents ask if I've gotten my homework done	96
248	Would your parents know if you did not come home on time?	97
249	Do you know how to properly dispose of leftover prescription drugs?	97
250	Have any of your brothers or sisters ever: drunk beer, wine or hard	
	liquor (for example, vodka, whiskey or gin)?	97
251	Have any of your brothers or sisters ever: smoked marijuana?	97
252	Have any of your brothers or sisters ever: smoked cigarettes?	98
253	Have any of your brothers or sisters ever: taken a handgun to school?	98
254	Have any of your brothers or sisters ever: been suspended or expelled	
	from school?	98
255	Have any of your brothers or sisters ever: used e-cigarettes, e-cigars	
	or e-hookahs (vaping)?	98
256	Have any of your brothers or sisters ever: used prescription drugs	
	not prescribed to him/her?	99
257	Have you changed homes in the past year (the last 12 months)?	99
258	How many times have you changed homes since kindergarten?	99
259	Have you changed schools (including changing from elementary to	
	middle and middle to high school) in the past year?	99
260	How many times have you changed schools since kindergarten (in-	55
	cluding changing from elementary to middle and middle to high	
		L00
261	Has anyone in your family ever had severe alcohol or drug problems?	
262	About how many adults (over 21) have you known personally who	
202	in the past year have: used marijuana, crack, cocaine, or other drugs?	00
263	About how many adults (over 21) have you known personally who	
200	in the past year have: sold or dealt drugs?	01
264	About how many adults (over 21) have you known personally who	
	in the past year have: done other things that could get them in	
	trouble with the police, like stealing, selling stolen goods, mugging	
	or assaulting others, etc.?	01
265	About how many adults (over 21) have you known personally who	101
200	in the past year have: gotten drunk or high?	01
266	How honest were you in filling out this survey?	
200		102

List of Figures

1	Grade Chart	12
2	Gender Chart	13
3	Age Chart	14

1 INTRODUCTION

This report was generated from data collected on the 2017 Arkansas Prevention Needs Assessment Student Survey. This report contains basic frequency tables of all data collected and graphs on the selected demographic variables of grade, gender and age.

Questions regarding the information found in this report can be directed to:

International Survey Associates dba Pride Surveys Mr. Jay Gleaton 2140 Newmarket Parkway Suite 116 Marietta, GA 30067 Telephone: (800) 279-6361 Fax: (770) 726-9327 Website: http://www.pridesurveys.com

Grade Chart

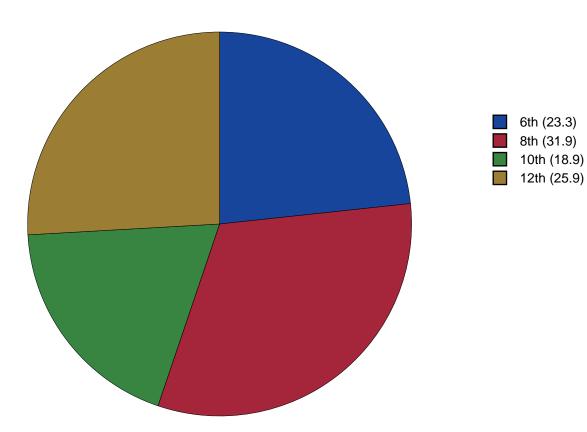
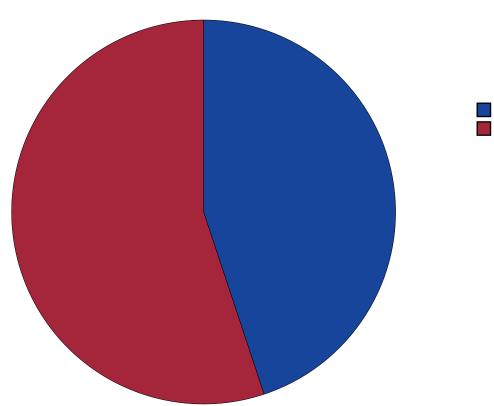


Figure 1: Grade Chart

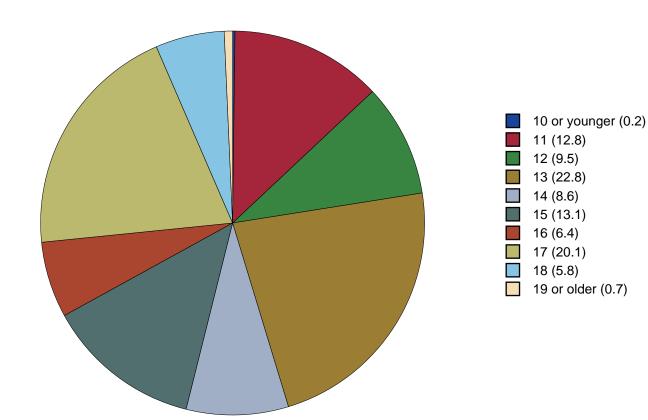
Gender Chart

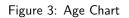


Male (44.9) Female (55.1)

Figure 2: Gender Chart

Age Chart





2 PERCENTAGE TABLES

The following tables contain frequency distribution detailing how your students responded to each question on the survey. The tables appear in the same order as the questions on the survey. The tables include breakdowns by grade level as well as overall percentages. The *N* of *Valid* row is a frequency count of the number of valid responses to each question for each grade and overall. The *N* of *Miss* row is a frequency count of the number of invalid(marked more than one response) or missing (i.e. did not respond) responses to each question for each grade and overall.

For the questions that allowed more than one response (i.e. race, live with, etc.) each response becomes a separate table. If a student did not mark the response, that was counted as a NO response, and if they did mark the response, that was counted as a YES response. Since a non response is a valid response for these questions, the *N* of *Miss* will always be zero for these questions.

Table 1: Gender

Response	6	8	10	12	Total	
Male	53.8	48.2	42.2	34.8	44.9	
Female	46.2	51.8	57.8	65.2	55.1	
N of Valid	104	139	83	115	441	
N of Miss	2	6	3	3	14	

_			~	•
	2	h	·)•	Age
	a		۷.	1150

Response	6	8	10	12	Total	
10 or younger	1.0	0.0	0.0	0.0	0.2	
11 55	5.8	0.0	0.0	0.0	12.8	
12 41	1.3	0.0	0.0	0.0	9.5	
13	1.9	69.7	0.0	0.0	22.8	
14 0	0.0	26.9	0.0	0.0	8.6	
15 0	0.0	3.4	63.5	0.0	13.1	
16 0	0.0	0.0	32.9	0.8	6.4	
17 0	0.0	0.0	3.5	74.6	20.1	
18 0	0.0	0.0	0.0	22.0	5.8	
19 or older 0	0.0	0.0	0.0	2.5	0.7	
N of Valid 1	04	145	85	118	452	
N of Miss	2	0	1	0	3	

Table 3: Are you Hispanic or Latino?

Response	6	8	10	12	Total
No	98.1	92.2	98.8	96.5	95.9
Yes	1.9	7.8	1.2	3.5	4.1
N of Valid	103	141	83	113	440
N of Miss	3	4	3	5	15

Table 4: What is your race? Black or African American

Response	6	8	10	12	Total	
No	16.0	9.2	11.9	8.5	11.2	
Yes	84.0	90.8	88.1	91.5	88.8	
N of Valid	106	141	84	117	448	
N of Miss	0	0	0	0	0	

Table 5: What is your race? Asian

Response	6	8	10	12	Total
No	98.1	100.0	100.0	99.1	99.3
Yes	1.9	0.0	0.0	0.9	0.7
N of Valid	106	141	84	117	448
N of Miss	0	0	0	0	0

Table 6: What is your race? American Indian

Response	6	8	10	12	Total	
No	97.2	94.3	97.6	98.3	96.7	
Yes	2.8	5.7	2.4	1.7	3.3	
N of Valid	106	141	84	117	448	
N of Miss	0	0	0	0	0	

Table 7: What is your race? Alaska Native

Response	6	8	10	12	Total
No	99.1	100.0	100.0	99.1	99.6
Yes	0.9	0.0	0.0	0.9	0.4
N of Valid	106	141	84	117	448
N of Miss	0	0	0	0	0

Table 8: What is your race? White

Response 6	8	10	12	Total																																																															I	1	tal	ota	ot	Τc	Т		2	12	1				
No 94.3	92.9	90.5	88.9	91.7				ſ	ſ	ľ		Ī			Ī																																																			,	7	7	7	1.	91	9	1		9	.9	8.	88	8		
Yes 5.7	7.1	9.5	11.1	8.3																																																														;	3	3	.3	8.3	8				1	.1	1.	11	1		
N of Valid 106	141	84	117	448																																																														;	3	8	48	448	44	2			7	17	11	1			
N of Miss 0	0	0	0	0))	0	0	(C	0					

Table 9: What is your race? Native Hawaiian or Other Pacific Islander

Response	6	8	10	12	Total
No	100.0	100.0	98.8	98.3	99.3
Yes	0.0	0.0	1.2	1.7	0.7
N of Valid	106	141	84	117	44
N of Miss	0	0	0	0	

Table 10: What is your race? Other

Response	6	8	10	12	Total
No	91.5	95.0	95.2	98.3	95.1
Yes	8.5	5.0	4.8	1.7	4.9
N of Valid	106	141	84	117	448
N of Miss	0	0	0	0	0

Response	6	8	10	12	Total	
Completed grade school or less	14.3	4.2	2.4	0.0	5.1	
Some high school	4.8	4.9	15.3	23.9	11.8	
Completed high school	9.5	15.5	28.2	23.9	18.7	
Some college	5.7	9.2	10.6	14.5	10.0	
Completed college	17.1	28.2	17.6	23.1	22.3	
Graduate or professional school after col-	9.5	19.0	12.9	6.0	12.2	
lege						
Don't know	36.2	16.9	11.8	8.5	18.3	
Does not apply	2.9	2.1	1.2	0.0	1.6	
N of Valid	105	142	85	117	449	
N of Miss	1	3	1	1	6	

Table 11: What is the highest level of schooling completed by your mother or father?

Table 12: Think of where you live most of the time. Which of the following people live there with you? Mother

Response	6	8	10	12	Total
No 1	L2.3	18.2	12.9	13.7	14.6
Yes 8	37.7	81.8	87.1	86.3	85.4
N of Valid 1	106	143	85	117	451
N of Miss	0	0	0	0	0

Table 13: Think of where you live most of the time. Which of the following people live there with you? Stepmother

Response	6	8	10	12	Total
No	97.2	93.0	94.1	95.7	94.9
Yes	2.8	7.0	5.9	4.3	5.1
N of Valid	106	143	85	117	451
N of Miss	0	0	0	0	0

Table 14: Think of where you live most of the time. Which of the following people live there with you? Foster Mother

Response	6	8	10	12	Total
No	99.1	98.6	98.8	100.0	99.1
Yes	0.9	1.4	1.2	0.0	0.9
N of Valid	106	143	85	117	451
N of Miss	0	0	0	0	0

Table 15: Think of where you live most of the time. Which of the following people live there with you? Grandmother

Response	6	8	10	12	Total	
No	75.5	77.6	84.7	84.6	80.3	
Yes	24.5	22.4	15.3	15.4	19.7	
N of Valid	106	143	85	117	451	
N of Miss	0	0	0	0	0	

Table 16: Think of where you live most of the time. Which of the following people live there with you? Aunt

Response	6	8	10	12	Total
No	92.5	88.1	88.2	96.6	91.4
Yes	7.5	11.9	11.8	3.4	8.6
N of Valid	106	143	85	117	451
N of Miss	0	0	0	0	0

Table 17: Think of where you live most of the time. Which of the following people live there with you? Father

Response	6	8	10	12	Total	
No	59.4	57.3	67.1	70.9	63.2	
Yes	40.6	42.7	32.9	29.1	36.8	
N of Valid	106	143	85	117	451	
N of Miss	0	0	0	0	0	

Table 18: Think of where you live most of the time. Which of the following people live there with you? Stepfather

Response	6	8	10	12	Total	
No	91.5	88.8	89.4	88.9	89.6	
Yes	8.5	11.2	10.6	11.1	10.4	
N of Valid	106	143	85	117	451	
N of Miss	0	0	0	0	0	

Table 19: Think of where you live most of the time. Which of the following people live there with you? Foster Father

Response	6	8	10	12	Total	
No	99.1	99.3	100.0	100.0	99.6	
Yes	0.9	0.7	0.0	0.0	0.4	
N of Valid	106	143	85	117	451	
N of Miss	0	0	0	0	0	

Table 20: Think of where you live most of the time. Which of the following people live there with you? Grandfather

Response 6	8	10	12	Total
No 87.7	90.2	89.4	94.0	90.5
Yes 12.3	9.8	10.6	6.0	9.5
N of Valid 106	143	85	117	451
N of Miss 0	0	0	0	0

Table 21: Think of where you live most of the time. Which of the following people live there with you? Uncle

Response	6	8	10	12	Total
No	94.3	92.3	92.9	94.9	93.6
Yes	5.7	7.7	7.1	5.1	6.4
N of Valid	106	143	85	117	451
N of Miss	0	0	0	0	0

Table 22: Think of where you live most of the time. Which of the following people live there with you? Other Adults

Response	6	8	10	12	Total	
No	97.2	96.5	98.8	99.1	97.8	
Yes	2.8	3.5	1.2	0.9	2.2	
N of Valid	106	143	85	117	451	
N of Miss	0	0	0	0	0	

Table 23: Think of where you live most of the time. Which of the following people live there with you? Brother(s)

Response	6	8	10	12	Total	
No	50.0	49.7	62.4	53.8	53.2	
Yes	50.0	50.3	37.6	46.2	46.8	
N of Valid	106	143	85	117	451	
N of Miss	0	0	0	0	0	

Table 24: Think of where you live most of the time. Which of the following people live there with you? Stepbrother(s)

Response	6	8	10	12	Total
No	97.2	97.2	98.8	98.3	97.8
Yes	2.8	2.8	1.2	1.7	2.2
N of Valid	106	143	85	117	451
N of Miss	0	0	0	0	0

Table 25: Think of where you live most of the time. Which of the following people live there with you? Sister(s)

Response	6	8	10	12	Total	
No	52.8	53.8	61.2	59.8	56.5	
Yes	47.2	46.2	38.8	40.2	43.5	
N of Valid	106	143	85	117	451	
N of Miss	0	0	0	0	0	

Table 26: Think of where you live most of the time. Which of the following people live there with you? Stepsister(s)

Response	6	8	10	12	Total
No	99.1	94.4	100.0	98.3	97.6
Yes	0.9	5.6	0.0	1.7	2.4
N of Valid	106	143	85	117	451
N of Miss	0	0	0	0	0

Table 27: Think of where you live most of the time. Which of the following people live there with you? Other Children

Response	6	8	10	12	Total
No	95.3	91.6	92.9	98.3	94.5
Yes	4.7	8.4	7.1	1.7	5.5
N of Valid	106	143	85	117	451
N of Miss	0	0	0	0	0

Table 28: In my school, students have lots of chances to help decide things like class activities and rules.

Response	6	8	10	12	Total
NO!	20.4	22.1	25.9	12.6	20.1
no	26.5	25.7	24.7	30.1	26.8
yes	40.8	41.2	35.8	49.5	42.1
YES!	12.2	11.0	13.6	7.8	11.0
N of Valid	98	136	81	103	418
N of Miss	8	9	5	15	37

Table 29: Teachers ask me to work on special classroom projects.

Response 6	8	10	12	Total
NO! 10.6	16.8	18.5	9.7	14.0
no 35.1	26.3	30.9	31.1	30.4
yes 38.3	43.8	34.6	50.5	42.4
YES! 16.0	13.1	16.0	8.7	13.3
N of Valid 94	137	81	103	415
N of Miss 12	8	5	15	40

Response	6	8	10	12	Total	
NO!	1.1	14.1	6.2	7.8	8.0	
no	9.6	11.1	22.2	25.5	16.5	
yes	47.9	40.7	43.2	47.1	44.4	
YES!	41.5	34.1	28.4	19.6	31.1	
N of Valid	94	135	81	102	412	
N of Miss	12	10	5	16	43	

Table 30: My teacher(s) notices when I am doing a good job and lets me know about it.

Table 31: There are lots of chances for students in my school to get involved in sports, clubs, and other school activities outside of class.

Response	6	8	10	12	Total	
NO!	4.1	3.6	6.2	6.8	5.0	
no	23.7	8.8	5.0	17.5	13.7	
yes	46.4	40.9	50.0	53.4	47.0	
YES!	25.8	46.7	38.8	22.3	34.3	
N of Valid	97	137	80	103	417	
N of Miss	9	8	6	15	38	

Table 32: There are lots of chances for students in my school to talk with a teacher one-on-one.

Response	6	8	10	12	Total	
NO!	13.4	8.8	10.0	8.8	10.1	
no	20.6	22.6	25.0	23.5	22.8	
yes	40.2	42.3	40.0	55.9	44.7	
YES!	25.8	26.3	25.0	11.8	22.4	
N of Valid	97	137	80	102	416	
N of Miss	9	8	6	16	39	

Table 33: I feel safe at my school.

Response	6	8	10	12	Total	
NO!	14.7	29.6	23.1	18.8	22.2	
no	22.1	21.5	19.2	24.8	22.0	
yes	36.8	36.3	48.7	52.5	42.8	
YES!	26.3	12.6	9.0	4.0	13.0	
N of Valid	95	135	78	101	409	
N of Miss	11	10	8	17	46	

Table 34: The school lets my parents know when I have done something well.

Response	6	8	10	12	Total
NO!	14.4	23.4	16.5	17.8	18.6
no	32.0	31.4	29.1	56.4	37.2
yes	32.0	29.9	39.2	22.8	30.4
YES!	21.6	15.3	15.2	3.0	13.8
N of Valid	97	137	79	101	414
N of Miss	9	8	7	17	41

Table 35: My teachers praise me when I work hard in school.

Response	6 8	10	12	Total
NO! 13.3	22.1	12.5	15.7	16.6
no 25.5	20.6	26.2	43.1	28.4
yes 41.8	36.0	47.5	34.3	39.2
YES! 19.4	21.3	13.8	6.9	15.9
N of Valid 98	136	80	102	416
N of Miss 8	з <u>с</u>	6	16	39

12 Total 6 8 Response 10 7.5 NO! 5.2 5.8 4.9 5.8 11.7 25.0 25.2 20.0 21.9 no 50.4 56.2 56.3 51.7 44.8 yes YES! 32.1 22.6 28.1 11.2 13.6 N of Valid 137 80 416

103

15

6

96

10

8

N of Miss

Table 36: Are your school grades better than the grades of most students in your class?

Table 37: I have lots of chances to be part of class discussions or activities.

39

Response	6	8	10	12	Total	
NO!	9.3	10.1	12.3	7.8	9.8	
no	21.6	18.1	14.8	16.7	17.9	
yes	33.0	45.7	51.9	61.8	47.8	
YES!	36.1	26.1	21.0	13.7	24.4	
N of Valid	97	138	81	102	418	
N of Miss	9	7	5	16	37	

Table 38: Now thinking back over the past year in school, how often did you: enjoy being in school?

Response	6	8	10	12	Total	
Never	3.1	5.1	17.9	14.4	9.4	
Seldom	9.4	10.1	9.0	15.4	11.1	
Sometimes	45.8	48.6	43.6	50.0	47.4	
Often	26.0	16.7	16.7	14.4	18.3	
Almost always	15.6	19.6	12.8	5.8	13.9	
N of Valid	96	138	78	104	416	
N of Miss	10	7	8	14	39	

Table 39: Now thinking back over the past year in school, how often did you: hate being in school?

Response	6	8	10	12	Total	
Never	15.6	14.7	10.3	9.7	12.8	
Seldom	22.9	17.6	20.5	19.4	19.9	
Sometimes	50.0	44.1	42.3	41.7	44.6	
Often	5.2	14.0	9.0	15.5	11.4	
Almost always	6.2	9.6	17.9	13.6	11.4	
N of Valid	96	136	78	103	413	
N of Miss	10	9	8	15	42	

Table 40: Now thinking back over the past year in school, how often did you: try to do your best work in school?

Response	6	8	10	12	Total	
Never	3.1	1.4	2.6	4.8	2.9	
Seldom	1.0	1.4	0.0	1.9	1.2	
Sometimes	7.2	10.8	7.8	8.7	8.9	
Often	21.6	26.6	28.6	27.9	26.1	
Almost always	67.0	59.7	61.0	56.7	60.9	
N of Valid	97	139	77	104	417	
N of Miss	9	6	9	14	38	

Table 41: How often do you feel that the school work you are assigned is meaningful and important?

Response	6	8	10	12	Total
Never	7.9	2.2	3.8	5.1	4.5
Seldom	6.9	10.9	12.5	10.1	10.0
Sometimes	41.6	29.7	31.2	43.4	36.1
Often	18.8	28.3	18.8	26.3	23.7
Almost always	24.8	29.0	33.8	15.2	25.6
N of Valid	101	138	80	99	418
N of Miss	5	7	6	19	37

Response	6	8	10	12	Total
Mostly F's	2.0	0.0	0.0	1.0	0.7
Mostly D's	4.0	0.0	8.8	2.0	3.1
Mostly C's	8.0	15.8	25.0	17.6	16.2
Mostly B's	41.0	50.4	37.5	46.1	44.7
Mostly A's	45.0	33.8	28.7	33.3	35.4
N of Valid	100	139	80	102	421
N of Miss	6	6	6	16	34

Table 42: Putting them all together, what were your grades like last year?

Table 43: How important do you think the things you are learning in school are going to be for your later life?

Response	õ	8	10	12	Total
Very important 57.	õ 46.	7 :	36.7	19.8	40.9
Quite important 25.	3 24.	8 2	25.3	17.8	23.3
Fairly important 9.	L 16.	8 2	22.8	42.6	22.4
Slightly important 2.) 10.	2	10.1	15.8	9.6
Not at all important 6.	L 1.	5	5.1	4.0	3.8
N of Valid 9	9 13	7	79	101	416
N of Miss	7	8	7	17	39

Table 44: During the LAST FOUR WEEKS how many whole days of school have you missed because you skipped or "cut"?

Response	6	8	10	12	Total
None	49.0	64.0	65.8	69.6	62.1
1	9.0	13.7	11.4	6.9	10.5
2	7.0	10.8	10.1	9.8	9.5
3	12.0	4.3	3.8	4.9	6.2
4-5	14.0	4.3	2.5	6.9	6.9
6-10	9.0	1.4	6.3	1.0	4.0
11 or more	0.0	1.4	0.0	1.0	0.7
N of Valid	100	139	79	102	420
N of Miss	6	6	7	16	35

Table 45:	What	are the	chances	vou	would	be seen	as c	cool if	you:	smoked	cigarettes?	

Response	6	8	10	12	Total
No or very little chance	88.5	85.8	87.7	86.0	86.8
Little chance	8.0	6.7	0.0	5.4	5.4
Some chance	1.1	6.0	4.1	4.3	4.1
Pretty good chance	1.1	0.0	4.1	3.2	1.8
Very good chance	1.1	1.5	4.1	1.1	1.8
N of Valid	87	134	73	93	387
N of Miss	19	11	13	25	68

Table 46: What are the chances you would be seen as cool if you: worked hard at school?

Response	6	8	10	12	Total
No or very little chance	3.4	5.3	12.3	12.9	8.0
Little chance	3.4	7.5	8.2	11.8	7.7
Some chance	10.1	12.8	16.4	11.8	12.6
Pretty good chance	16.9	33.8	30.1	25.8	27.3
Very good chance	66.3	40.6	32.9	37.6	44.3
N of Valid	89	133	73	93	388
N of Miss	17	12	13	25	67

Table 47: What are the chances you would be seen as cool if you: began drinking alcoholic beverages regularly, that is, at least once or twice a month?

Response	6	8	10	12	Total
No or very little chance	81.6	76.7	64.4	63.4	72.3
Little chance	8.0	13.5	8.2	7.5	9.8
Some chance	1.1	4.5	13.7	15.1	8.0
Pretty good chance	2.3	3.0	8.2	10.8	5.7
Very good chance	6.9	2.3	5.5	3.2	4.1
N of Valid	87	133	73	93	386
N of Miss	19	12	13	25	69

Table 48: What are the chances you would be seen as cool if you: defended someone who was being bullied?

Response	6	8	10	12	Total		
No or very little chance	17.6	24.8	18.1	18.3	20.4		
Little chance	17.6	9.0	15.3	18.3	14.4		
Some chance	25.9	18.8	27.8	29.0	24.5		
Pretty good chance	15.3	24.1	16.7	21.5	20.1		
Very good chance	23.5	23.3	22.2	12.9	20.6		
N of Valid	85	133	72	93	383		
N of Miss	21	12	14	25	72		

Table 49: What are the chances you would be seen as cool if you: smoked marijuana?

Response	6	8	10	12	Total
No or very little chance	88.2	76.5	58.9	63.0	72.5
Little chance	3.5	6.8	4.1	6.5	5.5
Some chance	2.4	4.5	11.0	9.8	6.5
Pretty good chance	0.0	5.3	12.3	9.8	6.5
Very good chance	5.9	6.8	13.7	10.9	8.9
N of Valid	85	132	73	92	382
N of Miss	21	13	13	26	73

Table 50: What are the chances you would be seen as cool if you: carried a handgun?

Response	6	8	10	12	Total
No or very little chance	81.6	81.3	71.2	79.3	79.0
Little chance	5.7	8.2	5.5	7.6	7.0
Some chance	3.4	0.7	9.6	5.4	4.1
Pretty good chance	1.1	5.2	4.1	4.3	3.9
Very good chance	8.0	4.5	9.6	3.3	6
N of Valid	87	134	73	92	3
N of Miss	19	11	13	26	

Table 51: What are the chances you would be seen as cool if you: used e-cigarettes, e-cigars or e-hookahs (vaping)?

Response	6	8	10	12	Total
No or very little chance	92.0	89.6	75.3	78.5	84.8
Little chance	1.1	1.5	8.2	7.5	4.1
Some chance	2.3	5.2	5.5	6.5	4.9
Pretty good chance	0.0	1.5	5.5	2.2	2.1
Very good chance	4.6	2.2	5.5	5.4	4.1
N of Valid	87	134	73	93	387
N of Miss	19	11	13	25	68

Table 52: What are the chances you would be seen as cool if you: bullied someone or cyber bullied someone?

Response	6	8	10	12	Total
No or very little chance	92.0	89.6	75.3	78.5	84.8
Little chance	1.1	1.5	8.2	7.5	4
Some chance	2.3	5.2	5.5	6.5	
Pretty good chance	0.0	1.5	5.5	2.2	
Very good chance	4.6	2.2	5.5	5.4	
N of Valid	87	134	73	93	
N of Miss	19	11	13	25	

Table 53: Think of your four best friends (the friends you feel closest to). In the past year (12 months), how many of your best friends have: participated in clubs, organizations or activities at school?

Response	6	8	10	12	Total	
0 28.	7	19.4	26.4	22.8	23.6	
1 12.	6	16.4	15.3	12.0	14.3	
2 20.	7	17.2	26.4	18.5	20.0	
3 12.	6	15.7	11.1	14.1	13.8	
4 25.	3	31.3	20.8	32.6	28.3	
N of Valid 8	7	134	72	92	385	
N of Miss 1	9	11	14	26	70	

Table 54: Think of your four best friends (the friends you feel closest to). In the past year (12 months), how many of your best friends have: smoked cigarettes?

Response	6	8	10	12	Total
0	92.0	94.7	90.4	86.8	91.4
1	5.7	4.5	2.7	8.8	5.5
2	1.1	0.0	5.5	2.2	1.8
3	0.0	0.0	0.0	2.2	0.5
4	1.1	0.8	1.4	0.0	0.8
N of Valid	87	133	73	91	38
N of Miss	19	12	13	27	7

Table 55: Think of your four best friends (the friends you feel closest to). In the past year (12 months), how many of your best friends have: tried beer, wine or hard liquor (for example, vodka, whiskey, or gin) when their parents didn't know about it?

Response	6	8	10	12	Total
0	82.6	76.1	75.3	54.3	72.2
1	8.1	10.4	8.2	8.7	9.1
2	5.8	6.7	6.8	14.1	8.3
3	2.3	4.5	1.4	10.9	4.
4	1.2	2.2	8.2	12.0	í
N of Valid	86	134	73	92	
N of Miss	20	11	13	26	

Table 56: Think of your four best friends (the friends you feel closest to). In the past year (12 months), how many of your best friends have: used e-cigarettes, e-cigars, or e-hookahs?

Response	6	8	10	12	Total
0	96.6	95.5	89.0	90.1	93.2
1	3.4	3.7	6.8	7.7	5.
2	0.0	0.0	2.7	0.0	
3	0.0	0.0	0.0	2.2	
4	0.0	0.7	1.4	0.0	
N of Valid	87	134	73	91	
N of Miss	19	11	13	27	

Table 57: Think of your four best friends (the friends you feel closest to). In the past year (12 months), how many of your best friends have: used marijuana?

Response	6	8	10	12	Total	
0 94	.1	88.7	74.0	59.8	80.2	
1 4	.7	3.8	12.3	10.9	7.3	
2 0	0.0	3.8	5.5	3.3	3.1	
3 1	2	0.8	2.7	10.9	3.7	
4 0	0.0	3.0	5.5	15.2	5.7	
N of Valid 8	85	133	73	92	383	
N of Miss 2	21	12	13	26	72	

Table 58: Think of your four best friends (the friends you feel closest to). In the past year (12 months), how many of your best friends have: used prescription drugs or non-prescription drugs for the purpose of getting high?

Response	6	8	10	12	Total
0	93.0	93.2	87.7	83.7	89.8
1	4.7	3.8	2.7	5.4	4.2
2	1.2	0.8	4.1	6.5	2.9
3	0.0	0.0	2.7	4.3	1.6
4	1.2	2.3	2.7	0.0	1.
N of Valid	86	133	73	92	38
N of Miss	20	12	13	26	71

Table 59: Think of your four best friends (the friends you feel closest to). In the past year (12 months), how many of your best friends have: used synthetic marijuana (K2, spice) or bath salts?

Response	6	8	10	12	Total
0	95.3	98.5	90.4	93.4	95.0
1	2.3	0.8	2.7	2.2	1.8
2	0.0	0.0	4.1	0.0	C
3	1.2	0.0	1.4	4.4	
4	1.2	0.8	1.4	0.0	
N of Valid	86	133	73	91	
N of Miss	20	12	13	27	

Table 60: Think of your four best friends (the friends you feel closest to). In the past year (12 months), how many of your best friends have: used LSD, cocaine, amphetamines, or other illegal drugs?

Response	6	8	10	12	Total
0	95.3	99.2	90.4	94.5	95.6
1	3.5	0.0	2.7	2.2	1.5
2	1.2	0.8	2.7	0.0	1
3	0.0	0.0	1.4	3.3	
4	0.0	0.0	2.7	0.0	
N of Valid	86	133	73	91	3
N of Miss	20	12	13	27	-

Table 61: Think of your four best friends (the friends you feel closest to). In the past year (12 months), how many of your best friends have: been bullied?

Response	6	8	10	12	Total
0	39.5	48.5	58.9	72.8	54.3
1	26.7	19.7	21.9	10.9	19.6
2	9.3	12.1	8.2	8.7	9.9
3	9.3	4.5	4.1	6.5	6.0
4	15.1	15.2	6.8	1.1	10.2
N of Valid	86	132	73	92	383
N of Miss	20	13	13	26	72

Table 62: Think of your four best friends (the friends you feel closest to). In the past year (12 months), how many of your best friends have: been suspended from school?

Response	6	8	10	12	Total
0	44.2	49.6	59.7	58.2	52.4
1	22.1	20.2	20.8	17.6	20.1
2	16.3	12.4	8.3	11.0	12.2
3	2.3	4.7	5.6	6.6	4.8
4	15.1	13.2	5.6	6.6	10.6
N of Valid	86	129	72	91	378
N of Miss	20	16	14	27	77

Table 63: Think of your four best friends (the friends you feel closest to). In the past year (12 months), how many of your best friends have: carried a handgun?

Response	6	8	10	12	Total
0	93.1	91.0	90.4	90.0	91.1
1	3.4	3.8	4.1	5.6	4.2
2	1.1	0.8	1.4	1.1	1.0
3	0.0	0.8	0.0	1.1	0.5
4	2.3	3.8	4.1	2.2	3.
N of Valid	87	133	73	90	38
N of Miss	19	12	13	28	72

Table 64: Think of your four best friends (the friends you feel closest to). In the past year (12 months), how many of your best friends have: sold illegal drugs?

Response	6	8	10	12	Total
0	96.5	95.4	90.3	89.0	93.2
1	3.5	3.1	4.2	3.3	3.4
2	0.0	0.8	2.8	1.1	1.1
3	0.0	0.0	0.0	3.3	0.
4	0.0	0.8	2.8	3.3	
N of Valid	86	131	72	91	
N of Miss	20	14	14	27	

Table 65: Think of your four best friends (the friends you feel closest to). In the past year (12 months), how many of your best friends have: regularly attended religious services?

Response	6	8	10	12	Total
0	66.3	59.8	60.3	47.8	58.5
1	10.8	9.1	12.3	8.9	10.1
2	2.4	10.6	11.0	15.6	10.1
3	4.8	9.1	6.8	16.7	9.5
4	15.7	11.4	9.6	11.1	11.9
N of Valid	83	132	73	90	378
N of Miss	23	13	13	28	77

Table 66: Think of your four best friends (the friends you feel closest to). In the past year (12 months), how many of your best friends have: stolen or tried to steal a motor vehicle such as a car or motorcycle?

Response	6	8	10	12	Total
0	95.3	93.9	93.2	94.5	94.2
1	1.2	3.0	1.4	1.1	1.
2	0.0	1.5	4.1	2.2	
3	1.2	0.0	0.0	2.2	
4	2.4	1.5	1.4	0.0	
N of Valid	85	132	73	91	
N of Miss	21	13	13	27	

Table 67: Think of your four best friends (the friends you feel closest to). In the past year (12 months), how many of your best friends have: been arrested?

Response	6	8	10	12	Total
0	89.4	84.2	87.5	83.5	85.8
1	7.1	7.5	5.6	13.2	8.4
2	2.4	3.8	2.8	1.1	2.
3	0.0	1.5	1.4	2.2	1
4	1.2	3.0	2.8	0.0	
N of Valid	85	133	72	91	
N of Miss	21	12	14	27	

Table 68: Think of your four best friends (the friends you feel closest to). In the past year (12 months), how many of your best friends have: dropped out of school?

Response	6	8	10	12	Total
0	97.6	94.7	95.9	91.2	94.7
1	1.2	4.6	1.4	5.5	3.
2	0.0	0.8	1.4	1.1	
3	0.0	0.0	0.0	1.1	
4	1.2	0.0	1.4	1.1	
N of Valid	85	131	73	91	
N of Miss	21	14	13	27	

Table 69: Think of your four best friends (the friends you feel closest to). In the past year (12 months), how many of your best friends have: been members of a gang?

Response	6	8	10	12	Total
0	89.3	79.7	86.3	80.2	83.2
1	3.6	12.8	5.5	11.0	8.9
2	0.0	1.5	2.7	3.3	1
3	2.4	0.0	1.4	1.1	
4	4.8	6.0	4.1	4.4	
N of Valid	84	133	73	91	
N of Miss	22	12	13	27	

Table 70: How old were you when you first: smoked marijuana?

Response	6	8	10	12	Total
Never	97.7	89.5	82.2	70.7	85.4
10 or younger	2.3	2.3	1.4	1.1	1.8
11	0.0	1.5	0.0	0.0	0.
12	0.0	3.0	5.5	3.3	2
13	0.0	3.8	0.0	1.1	1
14	0.0	0.0	4.1	5.4	
15	0.0	0.0	5.5	3.3	
16	0.0	0.0	1.4	8.7	2
17 or older	0.0	0.0	0.0	6.5	
N of Valid	86	133	73	92	
N of Miss	20	12	13	26	

Response	6	8	10	12	Total
Never	89.4	90.1	94.4	90.1	90.7
10 or younger	8.2	5.3	2.8	3.3	5.0
11	2.4	1.5	0.0	0.0	1.1
12	0.0	2.3	0.0	1.1	1.1
13	0.0	0.8	1.4	0.0	0.5
14	0.0	0.0	0.0	1.1	0.3
15	0.0	0.0	1.4	3.3	1.
16	0.0	0.0	0.0	0.0	0
17 or older	0.0	0.0	0.0	1.1	
N of Valid	85	131	71	91	
N of Miss	21	14	15	27	

Table 71: How old were you when you first: smoked a cigarette, even just a puff?

Table 72: How old were you when you first: had more than a sip or two of beer, wine or hard liquor (for example, vodka, whiskey, or gin)?

Response	6	8	10	12	Total
Never	84.7	77.3	71.2	55.4	72.5
10 or younger	10.6	3.8	12.3	7.6	7.9
11	3.5	6.1	0.0	2.2	3.4
12	1.2	4.5	4.1	0.0	2.6
13	0.0	6.8	1.4	0.0	2.6
14	0.0	1.5	6.8	3.3	2.6
15	0.0	0.0	2.7	8.7	2.6
16	0.0	0.0	1.4	9.8	2.6
17 or older	0.0	0.0	0.0	13.0	3.1
N of Valid	85	132	73	92	382
N of Miss	21	13	13	26	73

Table 73: How old were	e vou when vou first	: began drinking a	alcoholic beverages	regularly, that is, at le	east once or twice a month?

Response	6	8	10	12	Total
Never	98.8	91.7	87.7	83.5	90.6
10 or younger	0.0	0.0	5.5	0.0	1.0
11	1.2	0.0	0.0	1.1	0.5
12	0.0	2.3	1.4	0.0	1.0
13	0.0	4.5	1.4	0.0	1.8
14	0.0	1.5	1.4	0.0	0.8
15	0.0	0.0	1.4	3.3	1.0
16	0.0	0.0	1.4	5.5	1.6
17 or older	0.0	0.0	0.0	6.6	1.6
N of Valid	86	132	73	91	382
N of Miss	20	13	13	27	73

Table 74: How old were you when you first: used Pegaramide (peg, Peggy)?

Response	6	8	10	12	Total
Never	100.0	100.0	100.0	100.0	100.0
10 or younger	0.0	0.0	0.0	0.0	0.0
11	0.0	0.0	0.0	0.0	0.0
12	0.0	0.0	0.0	0.0	0.0
13	0.0	0.0	0.0	0.0	0.0
14	0.0	0.0	0.0	0.0	0.0
15	0.0	0.0	0.0	0.0	0.0
16	0.0	0.0	0.0	0.0	0.0
17 or older	0.0	0.0	0.0	0.0	0.0
N of Valid	84	133	73	92	382
N of Miss	22	12	13	26	73

Response	6	8	10	12	Total	
Never	63.5	54.5	45.2	57.6	55.5	
10 or younger	16.5	12.9	21.9	13.0	15.4	
11	12.9	11.4	15.1	3.3	10.5	
12	4.7	11.4	0.0	4.3	6.0	
13	1.2	7.6	2.7	6.5	5.0	
14	0.0	1.5	8.2	2.2	2.6	
15	0.0	0.0	5.5	10.9	3.7	
16	0.0	0.0	1.4	1.1	0.5	
17 or older	1.2	0.8	0.0	1.1	0.8	
N of Valid	85	132	73	92	382	
N of Miss	21	13	13	26	73	

Table 75: How old were you when you first: got suspended from school?

Table 76: How old were you when you first: got arrested?

Response	6	8	10	12	Total
Never	94.0	91.7	85.9	93.4	91.5
10 or younger	3.6	0.0	1.4	1.1	1.3
11	1.2	3.0	2.8	0.0	1.9
12	0.0	0.8	0.0	0.0	0.3
13	0.0	3.8	0.0	1.1	1.6
14	0.0	0.8	2.8	1.1	1.1
15	0.0	0.0	5.6	1.1	1.3
16	0.0	0.0	1.4	2.2	0.8
17 or older	1.2	0.0	0.0	0.0	0.3
N of Valid	84	132	71	91	378
N of Miss	22	13	15	27	77

Response	6	8	10	12	Total
Never	92.9	92.3	93.2	95.6	93.4
10 or younger	2.4	0.8	1.4	0.0	1.1
11	3.5	0.8	0.0	1.1	1.3
12	1.2	2.3	1.4	0.0	1.3
13	0.0	2.3	1.4	0.0	1.1
14	0.0	1.5	2.7	0.0	1.1
15	0.0	0.0	0.0	0.0	0.0
16	0.0	0.0	0.0	1.1	0.3
17 or older	0.0	0.0	0.0	2.2	0.5
N of Valid	85	130	73	91	379
N of Miss	21	15	13	27	76

Table 77: How old were you when you first: carried a handgun?

Table 78: How old were you when you first: used e-cigarettes, e-cigars, or e-hookahs (vaping)?

Response	6	8	10	12	Total
Never	100.0	97.7	97.3	96.7	97.9
10 or younger	0.0	0.8	0.0	0.0	0.3
11	0.0	0.0	0.0	0.0	0.0
12	0.0	0.8	0.0	0.0	0.3
13	0.0	0.8	0.0	0.0	0.3
14	0.0	0.0	0.0	1.1	0.
15	0.0	0.0	1.4	1.1	0
16	0.0	0.0	1.4	1.1	
17 or older	0.0	0.0	0.0	0.0	
N of Valid	85	133	73	92	
N of Miss	21	12	13	26	

Response	6	8	10	12	Total
Never	92.9	91.0	95.9	96.7	93.7
10 or younger	3.5	1.5	0.0	0.0	1.3
11	1.2	3.0	0.0	0.0	1.3
12	2.4	0.0	1.4	0.0	0.8
13	0.0	3.8	1.4	0.0	1.0
14	0.0	0.8	0.0	1.1	0.
15	0.0	0.0	1.4	1.1	0
16	0.0	0.0	0.0	1.1	0
17 or older	0.0	0.0	0.0	0.0	
N of Valid	85	133	73	92	
N of Miss	21	12	13	26	

Table 79: How old were you when you first: belonged to a gang?

Table 80: How old were you when you first: used prescription drugs not prescribed to you?

Response	6	8	10	12	Total
Never	96.5	94.7	94.5	94.6	95.0
10 or younger	1.2	2.3	0.0	3.3	1.8
11	2.4	0.8	0.0	1.1	1
12	0.0	0.8	0.0	0.0	
13	0.0	0.0	0.0	0.0	
14	0.0	1.5	0.0	0.0	
15	0.0	0.0	4.1	0.0	
16	0.0	0.0	1.4	1.1	
17 or older	0.0	0.0	0.0	0.0	
N of Valid	85	132	73	92	
N of Miss	21	13	13	26	

Table 81: How wrong do you think it is for someone your age to: take a handgun to school?

Response	6	8	10	12	Total
Very wrong	87.2	85.0	91.9	87.0	87.3
Wrong	4.7	7.5	4.1	8.7	6.5
A little bit wrong	4.7	5.3	2.7	1.1	3.6
Not at all wrong	3.5	2.3	1.4	3.3	2.6
N of Valid	86	133	74	92	38
N of Miss	20	12	12	26	70

Table 82: How wrong do you think it is for someone your age to: steal anything?

Response	6	8	10	12	Total
Very wrong 69	9.9	71.0	79.7	72.8	72.9
Wrong 21	1.7	18.3	10.8	20.7	18.2
A little bit wrong	7.2	8.4	5.4	4.3	6.6
Not at all wrong	1.2	2.3	4.1	2.2	2.4
N of Valid	83	131	74	92	380
N of Miss	23	14	12	26	75

Table 83: How wrong do you think it is for someone your age to: pick a fight with someone?

Response	6	8	10	12	Total		
Very wrong	56.0	63.9	81.1	71.4	67.3		
Wrong	19.0	17.3	10.8	24.2	18.1		
A little bit wrong	19.0	12.8	5.4	2.2	10.2		
Not at all wrong	6.0	6.0	2.7	2.2	4.5		
N of Valid	84	133	74	91	382		
N of Miss	22	12	12	27	73		

Table 84: How wrong do you think it is for someone your age to: attack someone with the idea of seriously hurting them?

Response	6	8	10	12	Total
Very wrong	77.4	77.1	85.1	73.9	78.0
Wrong	11.9	9.9	4.1	15.2	10.5
A little bit wrong	7.1	7.6	5.4	6.5	6.8
Not at all wrong	3.6	5.3	5.4	4.3	4.7
N of Valid	84	131	74	92	381
N of Miss	22	14	12	26	74

Table 85: How wrong do you think it is for someone your age to: stay away from school all day when their parents think they are at school?

Response	6	8	10	12	Total
Very wrong	78.8	74.2	83.8	73.1	76.8
Wrong	11.8	16.7	9.5	20.4	15.1
A little bit wrong	3.5	6.8	4.1	4.3	4.9
Not at all wrong	5.9	2.3	2.7	2.2	3.1
N of Valid	85	132	74	93	384
N of Miss	21	13	12	25	71

Table 86: How wrong do you think it is for someone your age to: drink beer, wine or hard liquor (for example, vodka, whiskey, or gin) regularly?

Response	6	8	10	12	Total
Very wrong	86.9	74.4	82.4	63.0	76.0
Wrong	6.0	18.0	6.8	10.9	11.5
A little bit wrong	4.8	5.3	2.7	19.6	8.1
Not at all wrong	2.4	2.3	8.1	6.5	4.4
N of Valid	84	133	74	92	383
N of Miss	22	12	12	26	72

Table 87: How wrong do you think it is for someone your age to: smoke cigarettes?

Response	6	8	10	12	Total
Very wrong	85.9	83.5	90.5	82.6	85.2
Wrong	7.1	12.8	6.8	9.8	9.6
A little bit wrong	4.7	1.5	1.4	5.4	3.1
Not at all wrong	2.4	2.3	1.4	2.2	2.1
N of Valid	85	133	74	92	384
N of Miss	21	12	12	26	71

Table 88: How wrong do you think it is for someone your age to: smoke marijuana?

Response	6	8	10	12	Total
Very wrong	88.2	80.5	79.5	63.4	77.9
Wrong	5.9	9.0	6.8	10.8	8.3
A little bit wrong	4.7	5.3	9.6	12.9	7.8
Not at all wrong	1.2	5.3	4.1	12.9	6.0
N of Valid	85	133	73	93	384
N of Miss	21	12	13	25	71

Table 89: How wrong do you think it is for someone your age to: use prescription drugs or non-prescription drugs for the purpose of getting high?

Response	6	8	10	12	Total
Very wrong	92.9	87.2	90.5	81.7	87.8
Wrong	4.7	10.5	4.1	12.9	8.6
A little bit wrong	1.2	0.8	4.1	2.2	1.8
Not at all wrong	1.2	1.5	1.4	3.2	1.8
N of Valid	85	133	74	93	385
N of Miss	21	12	12	25	70

Table 90: How wrong do you think it is for someone your age to: use synthetic marijuana (K2, spice) or bath salts?

Response	6	8	10	12	Total
Very wrong	91.7	90.2	91.9	91.4	91.1
Wrong	6.0	7.5	5.4	5.4	6.2
A little bit wrong	1.2	1.5	1.4	1.1	1.3
Not at all wrong	1.2	0.8	1.4	2.2	1.3
N of Valid	84	133	74	93	38
N of Miss	22	12	12	25	7

Table 91: How wrong do you think it is for someone your age to: use LSD, cocaine, amphetamines or another illegal drug?

Response	6	8	10	12	Total
Very wrong	92.9	91.0	97.3	91.4	92.7
Wrong	4.7	6.8	1.4	6.5	5.2
A little bit wrong	1.2	0.8	0.0	0.0	0.5
Not at all wrong	1.2	1.5	1.4	2.2	1.6
N of Valid	85	133	74	93	38
N of Miss	21	12	12	25	70

Table 92: How wrong do you think it is for someone your age to: use e-cigarettes, e-cigars or e-hookahs (vaping)?

Response	6	8	10	12	Total
Very wrong	88.9	86.4	91.8	81.7	86.8
Wrong	7.4	11.4	2.7	9.7	8.4
A little bit wrong	1.2	1.5	2.7	5.4	2.6
Not at all wrong	2.5	0.8	2.7	3.2	2.1
N of Valid	81	132	73	93	379
N of Miss	25	13	13	25	76

Table 93: At school during the past 12 months, did you receive help from the resource teacher, speech therapist or other special education teacher?

Response	6	8	10	12	Total	
No	0.0	0.0	0.0	0.0	0.0	
Yes	0.0	0.0	0.0	0.0	0.0	
N of Valid	0	0	0	0	0	
N of Miss	0	0	0	0	0	

Table 94: How many times in the past year (12 months) have you: been suspended from school?

Response	6	8	10	12	Total
Never	67.4	62.9	55.4	79.8	66.6
1 to 2 times	22.1	25.0	29.7	16.0	23.1
3 to 5 times	9.3	7.6	6.8	3.2	6.7
6 to 9 times	1.2	2.3	4.1	0.0	1.8
10+ times	0.0	2.3	4.1	1.1	1.8
N of Valid	86	132	74	94	386
N of Miss	20	13	12	24	69

Table 95: How many times in the past year (12 months) have you: carried a handgun?

Response	6	8	10	12	Total
Never	91.8	94.7	91.9	95.7	93.8
1 to 2 times	4.7	3.8	2.7	2.2	3.4
3 to 5 times	3.5	1.5	0.0	1.1	1.6
6 to 9 times	0.0	0.0	0.0	1.1	0.3
10+ times	0.0	0.0	5.4	0.0	1.
N of Valid	85	133	74	93	38
N of Miss	21	12	12	25	7

Table 96: How many times in the past year (12 months) have you: sold illegal drugs?

Response	6	8	10	12	Total
Never	98.8	99.2	98.6	93.6	97.7
1 to 2 times	0.0	0.8	1.4	2.1	1.0
3 to 5 times	1.2	0.0	0.0	1.1	0.5
6 to 9 times	0.0	0.0	0.0	1.1	0.3
10+ times	0.0	0.0	0.0	2.1	0.5
N of Valid	86	133	74	94	387
N of Miss	20	12	12	24	68

Table 97: How many times in the past year (12 months) have you: stolen or tried to steal a motor vehicle such as a car or motorcycle?

Response	6	8	10	12	Total
Never	98.8	97.7	98.6	92.5	96.9
1 to 2 times	0.0	1.5	1.4	3.2	1.0
3 to 5 times	1.2	0.8	0.0	1.1	0
6 to 9 times	0.0	0.0	0.0	2.2	
10+ times	0.0	0.0	0.0	1.1	
N of Valid	86	131	74	93	
N of Miss	20	14	12	25	

Table 98: How many times in the past year (12 months) have you: participated in clubs, organizations or activities at school?

Response	6	8	10	12	Total	
Never 4	47.7	48.9	68.5	43.0	50.9	
1 to 2 times 2	22.1	16.5	13.7	17.2	17.4	
3 to 5 times 1	14.0	18.0	6.8	15.1	14.3	
6 to 9 times	1.2	5.3	1.4	7.5	4.2	
10+ times 1	15.1	11.3	9.6	17.2	13.2	
N of Valid	86	133	73	93	385	
N of Miss	20	12	13	25	70	

Response	6	8	10	12	Total
Never	95.3	93.2	86.3	94.6	92.7
1 to 2 times	2.4	5.3	12.3	5.4	6
3 to 5 times	2.4	1.5	0.0	0.0	
6 to 9 times	0.0	0.0	0.0	0.0	
10+ times	0.0	0.0	1.4	0.0	
N of Valid	85	133	73	93	
N of Miss	21	12	13	25	

Table 99: How many times in the past year (12 months) have you: been arrested?

Table 100: How many times in the past year (12 months) have you: attacked someone with the idea of seriously hurting them?

Response	6	8	10	12	Total
Never	89.5	87.1	89.0	90.3	88.8
1 to 2 times	7.0	7.6	6.8	5.4	6.8
3 to 5 times	2.3	2.3	2.7	3.2	2.6
6 to 9 times	1.2	1.5	0.0	0.0	0.8
10+ times	0.0	1.5	1.4	1.1	1
N of Valid	86	132	73	93	3
N of Miss	20	13	13	25	7

Table 101: How many times in the past year (12 months) have you: been drunk or high at school?

Response	6	8	10	12	Total
Never	98.8	94.7	90.4	88.2	93.2
1 to 2 times	0.0	3.8	6.8	7.5	4.4
3 to 5 times	1.2	0.0	0.0	1.1	0
6 to 9 times	0.0	0.0	1.4	3.2	
10+ times	0.0	1.5	1.4	0.0	
N of Valid	86	133	73	93	
N of Miss	20	12	13	25	

Table 102: How many times in the past year (12 months) have you: taken a handgun to school?

Response	6	8	10	12	Total
Never	97.7	100.0	97.3	98.9	98.7
1 to 2 times	0.0	0.0	2.7	1.1	0.
3 to 5 times	2.3	0.0	0.0	0.0	
6 to 9 times	0.0	0.0	0.0	0.0	
10+ times	0.0	0.0	0.0	0.0	
N of Valid	86	133	73	92	
N of Miss	20	12	13	26	

Table 103: How many times in the past year (12 months) have you: used e-cigarettes, e-cigars, or e-hookahs (vaping)?

Response	6	8	10	12	Total
Never	97.7	100.0	97.3	98.9	98.
1 to 2 times	0.0	0.0	2.7	1.1	
3 to 5 times	2.3	0.0	0.0	0.0	
6 to 9 times	0.0	0.0	0.0	0.0	
10+ times	0.0	0.0	0.0	0.0	
N of Valid	86	133	73	92	
N of Miss	20	12	13	26	

Table 104: Are you currently on probation, or assigned a probation officer with Juvenile Court?

Response	6	8	10	12	Total
No	97.6	90.0	95.9	96.7	94.4
Yes	2.4	10.0	4.1	3.3	5.6
N of Valid	85	130	73	90	378
N of Miss	21	15	13	28	77

Table 105: Have you ever belonged to a gang?

Response	6	8	10	12	Total
No	88.4	83.5	92.0	94.6	88.9
No, but would like to	2.3	3.0	1.3	2.2	2.3
Yes, in the past	7.0	8.3	4.0	2.2	5.7
Yes, belong now	2.3	4.5	2.7	1.1	2.8
Yes, but would like to get out	0.0	0.8	0.0	0.0	0.3
N of Valid	86	133	75	93	387
N of Miss	20	12	11	25	68

Table 106: If you have ever belonged to a gang, did that gang have a name?

Response	6	8	10	12	Total	
No	25.3	23.3	35.6	31.5	28.1	
Yes	9.2	13.5	5.5	4.3	8.8	
I have never belonged to a gang	65.5	63.2	58.9	64.1	63.1	
N of Valid	87	133	73	92	385	
N of Miss	19	12	13	26	70	

Table 107: You are at a party at someone's house, and one of your friends offers you a drink containing alcohol. What would you say or do?

Response	6	8	10	12	Total
Drink it	9.4	13.0	9.3	17.2	12.5
Tell your friend, 'No thanks, I don't drink'	36.5	29.0	40.0	28.0	32.6
and suggest that you and your friend go					
and do something else					
Just say, 'No thanks' and walk away	35.3	38.9	37.3	46.2	39.6
Make up a good excuse, tell your friend	18.8	19.1	13.3	8.6	15.4
you had something else to do, and leave					
N of Valid	85	131	75	93	384
N of Miss	21	14	11	25	71

T I I 100	11 0	I			1	•		
I Shia THX.	HOW OF	ton do	VOU	attond	raligialic	CONVICAC	0r	$2C_{11}(1+1) \leq C_{11}(1+1) < C_{11}(1+1) <$
Table 108:	11000 01	Len uo	you	allenu	religious	301 11003	UI.	activities:

Response	6	8	10	12	Total	
Never	33.7	29.3	28.0	23.7	28.7	
Rarely	22.1	20.3	29.3	21.5	22.7	
1-2 Times a Month	9.3	15.8	9.3	14.0	12.7	
About Once a Week or More	34.9	34.6	33.3	40.9	35.9	
N of Valid	86	133	75	93	387	
N of Miss	20	12	11	25	68	

Table 109: I think sometimes it's okay to cheat at school.

Response	6	8	10	12	Total
NO!	65.1	45.5	40.0	28.1	44.8
no	20.9	28.9	27.1	28.1	26.5
yes	11.6	21.5	22.9	36.0	23.0
YES!	2.3	4.1	10.0	7.9	5.7
N of Valid	86	121	70	89	366
N of Miss	20	24	16	29	89

Table 110: It is important to think before you act.

Response	6	8	10	12	Total	
NO! 11	.8	14.0	10.3	9.1	11.6	
no 5	.9	1.7	5.9	1.1	3.3	
yes 23	.5	29.8	23.5	40.9	29.8	
YES! 58	.8	54.5	60.3	48.9	55.2	
N of Valid 8	35	121	68	88	362	
N of Miss 2	21	24	18	30	93	

Table 111: Sometimes I think that life is not worth it.

Response	6	8	10	12	Total	
NO!	60.7	50.8	47.8	40.4	50.0	
no	15.5	20.8	21.7	27.0	21.3	
yes	17.9	17.5	15.9	19.1	17.7	
YES!	6.0	10.8	14.5	13.5	11.0	
N of Valid	84	120	69	89	362	
N of Miss	22	25	17	29	93	

Table 112: At times I think I am no good at all.

Response	6	8	10	12	Total	
NO!	48.8	42.5	43.3	37.1	42.8	
no	17.9	22.5	26.9	20.2	21.7	
yes	22.6	20.0	20.9	27.0	22.5	
YES!	10.7	15.0	9.0	15.7	13.1	
N of Valid	84	120	67	89	360	
N of Miss	22	25	19	29	95	

Table 113: All in all, I am inclined to think that I am a failure.

Response 6	8	10	12	Total
NO! 74.1	54.5	45.6	49.4	56.2
no 16.5	29.8	36.8	28.1	27.5
yes 8.2	8.3	8.8	13.5	9.6
YES! 1.2	7.4	8.8	9.0	6.6
N of Valid 85	121	68	89	363
N of Miss 21	24	18	29	92

Table 114: In the past year, have you felt depressed or sad MOST days, even if you felt okay sometimes?

Response	6	8	10	12	Total	
NO!	47.1	41.7	29.0	33.7	38.6	
no	17.6	13.3	23.2	18.0	17.4	
yes	24.7	22.5	24.6	22.5	23.4	
YES!	10.6	22.5	23.2	25.8	20.7	
N of Valid	85	120	69	89	363	
N of Miss	21	25	17	29	92	

Table 115: It is all right to beat up people if they start the fight.

Response	6	8	10	12	Total	
NO!	46.5	35.5	42.0	29.2	37.8	
no	14.0	17.4	15.9	14.6	15.6	
yes	22.1	17.4	21.7	23.6	20.8	
YES!	17.4	29.8	20.3	32.6	25.8	
N of Valid	86	121	69	89	365	
N of Miss	20	24	17	29	90	

Table 116: I think it is okay to take something without asking if you can get away with it.

Response	6	8	10	12	Total	
NO!	70.2	69.4	64.7	61.8	66.9	
no	25.0	26.4	30.9	29.2	27.6	
yes	3.6	3.3	2.9	5.6	3.9	
YES!	1.2	0.8	1.5	3.4	1.7	
N of Valid	84	121	68	89	362	
N of Miss	22	24	18	29	93	

Table 117: Where do you get the most information about living a drug and alcohol free life? Parents/guardians

Response	6	8	10	12	Total		
All the time 69	.5	63.6	57.6	67.0	64.7		
Most 7	.3	13.6	16.7	10.2	11.9		
Some 6	5.1	11.0	12.1	9.1	9.6		
Very little 17	.1	11.9	13.6	13.6	13.8		
N of Valid	82	118	66	88	354		
N of Miss	24	27	20	30	101		

Table 118: Where do you get the most information about living a drug and alcohol free life? Friends

Response	6	8	10	12	Total	
All the time	37.2	27.0	28.6	27.7	29.9	
Most	17.9	19.8	14.3	19.3	18.2	
Some	12.8	19.8	14.3	27.7	19.1	
Very little	32.1	33.3	42.9	25.3	32.8	
N of Valid	78	111	63	83	335	
N of Miss	28	34	23	35	120	

Table 119: Where do you get the most information about living a drug and alcohol free life? Family members

Response	6	8	10	12	Total		
All the time	60.0	52.7	40.9	45.9	50.4		
Most	20.0	24.1	25.8	12.9	20.7		
Some	8.8	9.8	13.6	23.5	13.7		
Very little	11.2	13.4	19.7	17.6	15.2		
N of Valid	80	112	66	85	343		
N of Miss	26	33	20	33	112		

Table 120: Where do you get the most information about living a drug and alcohol free life? School

Response	6	8	10	12	Total	
All the time	61.5	57.0	43.1	50.0	53.6	
Most	17.9	16.7	24.6	18.6	19.0	
Some	7.7	10.5	10.8	11.6	10.2	
Very little	12.8	15.8	21.5	19.8	17.2	
N of Valid	78	114	65	86	343	
N of Miss	28	31	21	32	112	

Table 121: Where do you get the most information about living a drug and alcohol free life? Internet

Response	5 8	8 10	12	Total	
All the time 43.	5 37.	31.2	41.2	38.7	
Most 19.	2 16.	26.6	17.6	19.3	
Some 6.	4 21.	. 14.1	15.3	14.9	
Very little 30.	3 24.8	8 28.1	25.9	27.1	
N of Valid 7	3 10	64	85	336	
N of Miss 2	3 3	i 22	33	119	

Table 122: Where do you get the most information about living a drug and alcohol free life? TV

Response	6	8	10	12	Total	
All the time	51.9	41.4	41.5	42.4	44.1	
Most	16.5	19.8	21.5	18.8	19.1	
Some	10.1	21.6	16.9	20.0	17.6	
Very little	21.5	17.1	20.0	18.8	19.1	
N of Valid	79	111	65	85	340	
N of Miss	27	34	21	33	115	

Table 123: Where do you get the most information about living a drug and alcohol free life? Social media

Response	6	8	10	12	Total	
All the time	41.8	33.3	32.8	34.5	35.5	
Most	19.0	15.3	18.8	16.7	17.2	
Some	5.1	18.0	21.9	19.0	16.0	
Very little	34.2	33.3	26.6	29.8	31.4	
N of Valid	79	111	64	84	338	
N of Miss	27	34	22	34	117	

Table 124: How much do you think people risk harming themselves (physically or in other ways) if they: smoked one or more packs of cigarettes per day?

Response	6	8	10	12	Total	
No risk	50.0	45.8	31.9	27.0	39.6	
Slight risk	9.3	10.8	11.6	11.2	10.7	
Moderate risk	4.7	10.0	17.4	12.4	10.7	
Great risk	36.0	33.3	39.1	49.4	39.0	
N of Valid	86	120	69	89	364	
N of Miss	20	25	17	29	91	

Table 125: How much do you think people risk harming themselves (physically or in other ways) if they: try marijuana once or twice?

Response	6	8	10	12	Total	
No risk	50.6	56.8	33.8	44.8	48.1	
Slight risk	17.2	23.7	27.9	21.8	22.5	
Moderate risk	11.5	4.2	16.2	16.1	11.1	
Great risk	20.7	15.3	22.1	17.2	18.3	
N of Valid	87	118	68	87	360	
N of Miss	19	27	18	31	95	

Table 126: How much do you think people risk harming themselves (physically or in other ways) if they: smoke marijuana once or twice a week?

Response	6	8	10	12	Total	
No risk	48.8	52.9	31.4	40.2	44.8	
Slight risk	16.3	15.1	28.6	24.1	20.2	
Moderate risk	14.0	15.1	18.6	17.2	16.0	
Great risk	20.9	16.8	21.4	18.4	19.1	
N of Valid	86	119	70	87	362	
N of Miss	20	26	16	31	93	

Table 127: How much do you think people risk harming themselves (physically or in other ways) if they: take one or two drinks of an alcoholic beverage (beer, wine, liquor) nearly every day?

Response	6	8	10	12	Total
No risk	51.2	44.5	27.1	28.1	38.7
Slight risk	12.8	17.6	15.7	19.1	16.5
Moderate risk	9.3	17.6	24.3	22.5	18.1
Great risk	26.7	20.2	32.9	30.3	26.6
N of Valid	86	119	70	89	364
N of Miss	20	26	16	29	91

Table 128: How much do you think people risk harming themselves (physically or in other ways) if they: have five or more drinks of an alcoholic beverage once or twice a weekend?

Response	6	8	10	12	Total
No risk	52.3	47.1	27.1	24.7	39.0
Slight risk	12.8	12.6	17.1	15.7	14.3
Moderate risk	11.6	11.8	21.4	20.2	15.7
Great risk	23.3	28.6	34.3	39.3	31.0
N of Valid	86	119	70	89	364
N of Miss	20	26	16	29	91

Table 129: How much do you think people risk harming themselves (physically or in other ways) if they: use prescription drugs that are not prescribed to them?

Response	6	8	10	12	Total	
No risk	48.2	47.9	27.5	27.9	39.3	
Slight risk	8.2	6.7	13.0	15.1	10.3	
Moderate risk	11.8	7.6	15.9	16.3	12.3	
Great risk	31.8	37.8	43.5	40.7	38.2	
N of Valid	85	119	69	86	359	
N of Miss	21	26	17	32	96	

Table 130: How much do you think people risk harming themselves (physically or in other ways) if they: use non-prescription drugs to get high?

Response	6	8	10	12	Total	
No risk	50.0	47.9	28.6	27.3	39.7	
Slight risk	11.6	6.7	12.9	4.5	8.5	
Moderate risk	8.1	10.9	20.0	26.1	15.7	
Great risk	30.2	34.5	38.6	42.0	36.1	
N of Valid	86	119	70	88	363	
N of Miss	20	26	16	30	92	

Table 131: How much do you think people risk harming themselves (physically or in other ways) if they: use e-cigarettes, e-cigars, or e-hookahs?

Response	6	8	10	12	Total	
No risk	51.2	54.6	40.0	34.1	46.0	
Slight risk	12.8	10.1	10.0	15.9	12.1	
Moderate risk	9.3	11.8	18.6	17.0	13.8	
Great risk	26.7	23.5	31.4	33.0	28.1	
N of Valid	86	119	70	88	363	
N of Miss	20	26	16	30	92	

Table 132: Have you ever used smokeless tobacco (chew, snuff, plug, dipping tobacco, or chewing tobacco)?

Response	6	8	10	12	Total
Never	93.8	96.5	93.8	94.0	94.7
Once or Twice	3.8	3.5	6.2	3.6	4.1
Once in a while but not regularly	2.5	0.0	0.0	1.2	0.9
Regularly in the past	0.0	0.0	0.0	0.0	0.0
Regularly now	0.0	0.0	0.0	1.2	0.
N of Valid	80	113	65	84	34
N of Miss	26	32	21	34	113

Table 133: How often have you used smokeless tobacco during the past 30 days?

Response	6	8	10	12	Total
Not at all	97.6	97.4	96.9	96.5	97.1
Once or twice	1.2	0.0	3.1	0.0	0.9
Once or twice per week	0.0	0.9	0.0	3.5	1.1
Three to five times per week	0.0	1.8	0.0	0.0	0.6
About once a day	0.0	0.0	0.0	0.0	0.0
More than once a day	1.2	0.0	0.0	0.0	0.3
N of Valid	83	114	65	86	348
N of Miss	23	31	21	32	107

Table 134: Have you ever smoked cigarettes?

Response	6	8	10	12	Total
Never	92.7	87.5	96.9	93.1	91.9
Once or Twice	4.9	8.9	3.1	3.4	!
Once in a while but not regularly	1.2	2.7	0.0	2.3	
Regularly in the past	1.2	0.0	0.0	1.1	
Regularly now	0.0	0.9	0.0	0.0	
N of Valid	82	112	64	87	
N of Miss	24	33	22	31	

Response	6	8	10	12	Total
Not at all	98.8	95.5	98.4	97.6	97.4
Less than one cigarette per day	0.0	2.7	1.6	1.2	1.5
One to five cigarettes per day	0.0	0.9	0.0	1.2	0.6
About one-half pack per day	0.0	0.0	0.0	0.0	0.0
About one pack per day	0.0	0.9	0.0	0.0	0.3
About one and one-half packs per day	0.0	0.0	0.0	0.0	0.0
Two packs or more per day	1.2	0.0	0.0	0.0	0.3
N of Valid	83	112	63	85	343
N of Miss	23	33	23	33	112

Table 135: How frequently have you smoked cigarettes during the past 30 days?

Table 136: Which statement best describes rules about smoking inside your home or your family cars?

Response	6	8	10	12	Total
Smoking is not allowed anywhere inside	59.8	67.9	54.7	63.4	62.4
your home or cars					
Smoking is allowed in some places and at	2.4	3.6	6.2	4.9	4.1
some times or in some cars					
Smoking is allowed anywhere inside the	3.7	3.6	1.6	1.2	2.6
home or cars					
There are no rules about smoking inside	6.1	5.4	3.1	7.3	5.6
the home or cars					
l don't know	28.0	19.6	34.4	23.2	25.3
N of Valid	82	112	64	82	340
N of Miss	24	33	22	36	115

Table 137: Have you ever used e-cigarettes, e-cigars, or e-hookahs (vaping)?

Response	6	8	10	12	Total
Never	98.8	95.5	93.8	94.3	95.7
Once or Twice	1.2	1.8	4.7	1.1	2.0
Once in a while but not regularly	0.0	0.9	1.6	3.4	1.4
Regularly in the past	0.0	0.9	0.0	1.1	0.6
Regularly now	0.0	0.9	0.0	0.0	0.3
N of Valid	84	111	64	87	346
N of Miss	22	34	22	31	109

Table 138: How frequently have you used e-cigarettes, e-cigars, or e-hookahs (vaping)?

Response	6	8	10	12	Total
Not at all	100.0	96.3	95.3	95.4	96.8
Less than 10 puffs per day	0.0	1.9	4.7	3.4	2.3
10 to 50 puffs per day	0.0	0.9	0.0	0.0	0.3
About one-half cartomiser per day	0.0	0.0	0.0	0.0	0.0
About one cartomiser per day	0.0	0.0	0.0	0.0	0.0
About one and one-half cartomisers per	0.0	0.9	0.0	1.1	0.6
day					
Two cartomisers or more per day	0.0	0.0	0.0	0.0	0.0
N of Valid	82	108	64	87	341
N of Miss	24	37	22	31	114

Table 139: During this school year, were you taught in any of your classes about the dangers of tobacco use?

Response	6	8	10	12	Total	
Never	41.7	47.4	29.7	64.0	46.8	
Rarely	13.1	13.2	18.8	12.8	14.1	
Sometimes	22.6	14.9	25.0	16.3	19.0	
Often	9.5	12.3	12.5	4.7	9.8	
Almost always	13.1	12.3	14.1	2.3	10.3	
N of Valid	84	114	64	86	348	
N of Miss	22	31	22	32	107	

Table 140: During the past 12 months, have you participated in any community activities to discourage people your age from using cigarettes, chewing tobacco, snuff, dip or cigars, e-cigarettes, e-cigars, or e-hookahs?

Response	6	8	10	12	Total
Never	75.3	66.1	60.7	73.3	69.1
Rarely	12.3	17.0	16.4	15.1	15.3
Sometimes	8.6	9.8	13.1	9.3	10.0
Often	2.5	3.6	6.6	2.3	3.5
Almost always	1.2	3.6	3.3	0.0	2.1
N of Valid	81	112	61	86	340
N of Miss	25	33	25	32	115

Table 141: Think back over the last two weeks. How many times have you had five or more alcoholic drinks in a row?

Response	6	8	10	12	Total
None	94.9	89.9	95.0	86.4	91.2
Once	3.8	1.8	0.0	3.7	2.4
Twice	1.3	1.8	1.7	2.5	1.8
3-5 times	0.0	5.5	3.3	3.7	3.3
6-9 times	0.0	0.0	0.0	1.2	0.3
10 or more times	0.0	0.9	0.0	2.5	0.9
N of Valid	79	109	60	81	329
N of Miss	27	36	26	37	126

Table 142: During the past 30 days, how many times did you ride in a car or other vehicle driven by someone who had been drinking alcohol or using drugs to get high?

Response	6	8	10	12	Total
0 times	86.2	83.3	85.5	83.1	84.4
1 time	3.8	5.6	8.1	6.0	5
2 or 3 times	5.0	9.3	1.6	8.4	
4 or 5 times	1.2	0.9	1.6	1.2	
6 or more times	3.8	0.9	3.2	1.2	
N of Valid	80	108	62	83	
N of Miss	26	37	24	35	

Table 143: During the past 30 days, how many times did you drive a car or other vehicle when you had been drinking alcohol or using drugs to get high?

Response	6	8	10	12	Total	
I did not drive a car in the past 30 days	40.5	51.9	45.2	38.6	44.6	
0 times	55.7	43.5	51.6	57.8	51.5	
1 time	2.5	1.9	1.6	1.2	1.8	
2 or 3 times	1.3	0.9	0.0	0.0	0.6	
4 or 5 times	0.0	0.0	0.0	0.0	0.0	
6 or more times	0.0	1.9	1.6	2.4	1.5	
N of Valid	79	108	62	83	332	
N of Miss	27	37	24	35	123	

Table 144: If you drank alcohol (not just a sip or taste) in the past year, where did you usually dri	nk it?

Response	6	8	10	12	Total
I did not drink alcohol in the past year	93.8	83.3	85.2	67.5	82.2
At my home	0.0	9.3	6.6	19.3	9.0
At someone else's home	3.8	4.6	4.9	8.4	5.4
At an open area like a park, beach, field,	1.2	0.9	0.0	1.2	0.9
back road, woods, or a street corner					
At a sporting event or concert	0.0	0.0	0.0	0.0	0.0
At a restaurant, bar, or a nightclub	0.0	0.9	0.0	0.0	0.3
At an empty building or a construction	0.0	0.9	1.6	0.0	0.6
site					
At a hotel/motel	0.0	0.0	0.0	3.6	0.9
An a car	0.0	0.0	0.0	0.0	0.0
At school	1.2	0.0	1.6	0.0	0.6
N of Valid	80	108	61	83	332
N of Miss	26	37	25	35	123

Table 145: How do you feel about someone your age having one or two drinks of an alcoholic beverage nearly every day?

Response	6	8	10	12	Total
Neither approve nor disapprove	34.6	41.3	30.6	37.8	36.8
Somewhat disapprove	0.0	6.4	8.1	12.2	6.6
Strongly disapprove	28.4	24.8	37.1	30.5	29.3
Don't know or can't say	37.0	27.5	24.2	19.5	27.2
N of Valid	81	109	62	82	334
N of Miss	25	36	24	36	121

Table 146: On how many occasions have you had alcoholic beverages (beer, wine or hard liquor) to drink in your lifetime - more than just a few sips?

Response	6	8	10	12	Total
0	98.7	84.1	82.3	69.1	83.5
1-2	1.3	9.3	8.1	11.1	7.6
3-5	0.0	3.7	6.5	7.4	4.3
6-9	0.0	0.9	0.0	2.5	0.9
10+	0.0	1.9	3.2	9.9	3.
N of Valid	78	107	62	81	32
N of Miss	28	38	24	37	12

Table 147: On how many occasions have you drunk one of more drinks of an alcoholic beverage during the past 30 days?

Response	6	8	10	12	Total
0	100.0	92.5	95.2	87.7	93.6
1-2	0.0	4.7	3.2	8.6	2
3-5	0.0	2.8	1.6	2.5	
6-9	0.0	0.0	0.0	1.2	
10+	0.0	0.0	0.0	0.0	
N of Valid	77	107	62	81	1
N of Miss	29	38	24	37	

Table 148: On how many occasions have you used marijuana (grass, pot) or hashish (hash, hash oil) in your lifetime?

Response	6	8	10	12	Total
0	100.0	92.5	83.9	84.0	90.5
1-2	0.0	2.8	6.5	2.5	2.8
3-5	0.0	3.7	4.8	4.9	3
6-9	0.0	0.0	0.0	1.2	
10+	0.0	0.9	4.8	7.4	
N of Valid	77	107	62	81	
N of Miss	29	38	24	37	

Table 149: On how many occasions have you used marijuana (grass, pot) or hashish (hash, hash oil) during the past 30 days?

Response	6	8	10	12	Total
0	100.0	95.3	88.7	86.4	93.0
1-2	0.0	2.8	4.8	7.4	3.
3-5	0.0	0.9	1.6	1.2	
6-9	0.0	0.0	0.0	1.2	
10+	0.0	0.9	4.8	3.7	
N of Valid	77	107	62	81	
N of Miss	29	38	24	37	

Response	6	8	10	12	Total
0	98.7	99.1	100.0	98.8	99.1
1-2	1.3	0.9	0.0	1.2	
3-5	0.0	0.0	0.0	0.0	
6-9	0.0	0.0	0.0	0.0	
10+	0.0	0.0	0.0	0.0	
N of Valid	76	107	61	81	
N of Miss	30	38	25	37	

Table 150: On how many occasions have you used LSD or other psychedelics in your lifetime?

Table 151: On how many occasions have you used LSD or other psychedelics during the past 30 days?

Response	6	8	10	12	Total
0	98.7	100.0	100.0	98.8	99.4
1-2	1.3	0.0	0.0	0.0	0.3
3-5	0.0	0.0	0.0	1.2	0
6-9	0.0	0.0	0.0	0.0	
10+	0.0	0.0	0.0	0.0	
N of Valid	76	107	62	81	
N of Miss	30	38	24	37	

Table 152: On how many occasions have you used cocaine or crack in your lifetime?

Response	6	8	10	12	Total
0	100.0	100.0	100.0	98.8	99.7
1-2	0.0	0.0	0.0	0.0	
3-5	0.0	0.0	0.0	0.0	
6-9	0.0	0.0	0.0	0.0	
10+	0.0	0.0	0.0	1.2	
N of Valid	76	107	61	80	
N of Miss	30	38	25	38	

Response	6	8	10	12	Total
0	100.0	100.0	100.0	98.8	99.7
1-2	0.0	0.0	0.0	0.0	(
3-5	0.0	0.0	0.0	0.0	
6-9	0.0	0.0	0.0	0.0	
10+	0.0	0.0	0.0	1.2	
N of Valid	76	106	61	80	
N of Miss	30	39	25	38	

Table 153: On how many occasions have you used cocaine or crack during the past 30 days?

Table 154: On how many occasions have you sniffed glue, breathed the contents of an aerosol spray can, or inhaled other gases or sprays, in order to get high in your lifetime?

Response	6	8	10	12	Total
0	100.0	98.1	98.4	96.2	98.2
1-2	0.0	1.9	1.6	2.5	1.5
3-5	0.0	0.0	0.0	0.0	0.0
6-9	0.0	0.0	0.0	0.0	0.0
10+	0.0	0.0	0.0	1.2	0.
N of Valid	77	107	61	80	32
N of Miss	29	38	25	38	130

Table 155: On how many occasions have you sniffed glue, breathed the contents of an aerosol spray can, or inhaled other gases or sprays, in order to get high during the past 30 days?

Response	6	8	10	12	Total
0	100.0	99.1	100.0	98.8	99.4
1-2	0.0	0.9	0.0	0.0	0
3-5	0.0	0.0	0.0	0.0	
6-9	0.0	0.0	0.0	0.0	
10+	0.0	0.0	0.0	1.2	
N of Valid	77	107	61	80	
N of Miss	29	38	25	38	

Table 156:	On how many	occasions have vo	u used Pegaramide	(peg, Peggy, etc.) in your lifetime?
	• · · · • · · · · · · · · · · · · · · ·			(10,00),	, ,

Response	6	8	10	12	Total
0	100.0	100.0	100.0	100.0	10
1-2	0.0	0.0	0.0	0.0	
3-5	0.0	0.0	0.0	0.0	
6-9	0.0	0.0	0.0	0.0	
10+	0.0	0.0	0.0	0.0	
N of Valid	78	107	61	80	
N of Miss	28	38	25	38	

Table 157: On how many occasions have you used Pegaramide (peg, Peggy, etc.) during the past 30 days?

Response	6	8	10	12	Total
0	100.0	100.0	100.0	100.0	100.0
1-2	0.0	0.0	0.0	0.0	
3-5	0.0	0.0	0.0	0.0	
6-9	0.0	0.0	0.0	0.0	
10+	0.0	0.0	0.0	0.0	
N of Valid	77	107	61	80	
N of Miss	29	38	25	38	

Table 158: On how many occasions have you used synthetic marijuana (K2, spice) in your lifetime?

Response	6	8	10	12	Total
0	100.0	99.1	100.0	100.0	99.7
1-2	0.0	0.9	0.0	0.0	C
3-5	0.0	0.0	0.0	0.0	
6-9	0.0	0.0	0.0	0.0	
10+	0.0	0.0	0.0	0.0	
N of Valid	77	107	61	80	
N of Miss	29	38	25	38	

Total 6 8 10 12 Response 0 100.0 99.1 100.0 100.0 99.7 0.9 0.0 0.3 1-2 0.0 0.0 3-5 0.0 0.0 0.0 0.0 0.0 6-9 0.0 0.0 0.0 0.0 0.0 10+ 0.0 0.0 0.0 0.0 0.0 N of Valid 77 107 61 80 325 N of Miss 29 38 25 38 130

Table 159: On how many occasions have you used synthetic marijuana (K2, spice) during the past 30 days?

Table 160: On how many occasions have you used methamphetamines (meth, speed, crank, crystal meth) in your lifetime?

Response	6	8	10	12	Total
0	98.7	100.0	100.0	100.0	99.7
1-2	1.3	0.0	0.0	0.0	0.3
3-5	0.0	0.0	0.0	0.0	(
6-9	0.0	0.0	0.0	0.0	
10+	0.0	0.0	0.0	0.0	
N of Valid	77	107	60	80	ſ
N of Miss	29	38	26	38	

Table 161: On how many occasions have you used methamphetamines (meth, speed, crank, crystal meth) in the past 30 days?

Response	6	8	10	12	Total
0	100.0	100.0	100.0	100.0	100.0
1-2	0.0	0.0	0.0	0.0	0
3-5	0.0	0.0	0.0	0.0	
6-9	0.0	0.0	0.0	0.0	
10+	0.0	0.0	0.0	0.0	
N of Valid	76	107	61	80	
N of Miss	30	38	25	38	

Table 162: On how many occasions have you used other chemical products (bath salts, plant food, etc.) in your lifetime?

Response	6	8	10	12	Total
0	98.7	100.0	98.4	98.8	99.1
1-2	1.3	0.0	0.0	1.2	0.6
3-5	0.0	0.0	1.6	0.0	0.
6-9	0.0	0.0	0.0	0.0	
10+	0.0	0.0	0.0	0.0	
N of Valid	77	107	61	80	
N of Miss	29	38	25	38	

Table 163: On how many occasions have you used other chemical products (bath salts, plant food, etc.) during the past 30 days?

Response	6	8	10	12	Total
0	100.0	100.0	98.4	98.8	99.4
1-2	0.0	0.0	1.6	1.2	0
3-5	0.0	0.0	0.0	0.0	
6-9	0.0	0.0	0.0	0.0	
10+	0.0	0.0	0.0	0.0	
N of Valid	77	107	61	80	
N of Miss	29	38	25	38	

Table 164: On how many occasions have you used heroin or other opiates in your lifetime?

Response	6	8	10	12	Total
0	100.0	100.0	100.0	100.0	100.0
1-2	0.0	0.0	0.0	0.0	
3-5	0.0	0.0	0.0	0.0	
6-9	0.0	0.0	0.0	0.0	
10+	0.0	0.0	0.0	0.0	
N of Valid	77	107	61	80	
N of Miss	29	38	25	38	

Table 165: On how man	v occasions have you	used heroin or other	onistes during	the nast 30 days?
Table 103. On now man	y occasions nave you	i used heroin of other	opiates during	the past 50 days:

Response	6	8	10	12	Total
0	100.0	100.0	100.0	100.0	10
1-2	0.0	0.0	0.0	0.0	
3-5	0.0	0.0	0.0	0.0	
6-9	0.0	0.0	0.0	0.0	
10+	0.0	0.0	0.0	0.0	
N of Valid	76	105	60	80	
N of Miss	30	40	26	38	

Table 166: On how many occasions have you used MDMA ('X', 'E', or ecstasy) in your lifetime?

Response	6	8	10	12	Total
0	98.7	99.1	100.0	100.0	99.4
1-2	1.3	0.9	0.0	0.0	0
3-5	0.0	0.0	0.0	0.0	
6-9	0.0	0.0	0.0	0.0	
10+	0.0	0.0	0.0	0.0	
N of Valid	77	106	61	79	
N of Miss	29	39	25	39	

Table 167: On how many occasions have you used MDMA ('X', 'E', or ecstasy) during the past 30 days?

Response	6	8	10	12	Total
0	100.0	99.1	100.0	100.0	99.7
1-2	0.0	0.9	0.0	0.0	
3-5	0.0	0.0	0.0	0.0	
6-9	0.0	0.0	0.0	0.0	
10+	0.0	0.0	0.0	0.0	
N of Valid	75	106	61	79	
N of Miss	31	39	25	39	

Table 168: On how many occasions have you taken prescription drugs (such as Valium, Xanax, Ritalin, Adderall, OxyContin, Tramadol, or sleeping pills) not prescribed to you in your lifetime?

Response	6	8	10	12	Total
0	97.4	96.3	100.0	96.2	97.2
1-2	2.6	3.7	0.0	1.2	2.
3-5	0.0	0.0	0.0	0.0	C
6-9	0.0	0.0	0.0	0.0	
10+	0.0	0.0	0.0	2.5	
N of Valid	77	107	61	80	
N of Miss	29	38	25	38	

Table 169: On how many occasions have you taken prescription drugs (such as Valium, Xanax, Ritalin, Adderall, OxyContin, Tramadol, or sleeping pills) not prescribed to you during the past 30 days?

Response	6	8	10	12	Total
0	100.0	98.1	100.0	98.8	99.1
1-2	0.0	1.9	0.0	1.2	
3-5	0.0	0.0	0.0	0.0	
6-9	0.0	0.0	0.0	0.0	
10+	0.0	0.0	0.0	0.0	
N of Valid	77	107	60	80	
N of Miss	29	38	26	38	

Table 170: On how many occasions have you taken non-prescription medicines such as diet pills (for example, Dietac, Dexatrim or Prolamine), stay-awake pills (for example No-Doz, Vivarin, or Wake), or cough or cold medicines (robos, DXM, etc.) to get high in your lifetime?

Response	6	8	10	12	Total
0	100.0	99.1	100.0	100.0	99.7
1-2	0.0	0.9	0.0	0.0	C
3-5	0.0	0.0	0.0	0.0	
6-9	0.0	0.0	0.0	0.0	
10+	0.0	0.0	0.0	0.0	
N of Valid	77	107	60	80	
N of Miss	29	38	26	38	

Table 171: On how many occasions have you taken non-prescription medicines such as diet pills (for example, Dietac, Dexatrim or Prolamine), stay-awake pills (for example No-Doz, Vivarin, or Wake), or cough or cold medicines (robos, DXM, etc.) to get high during the past 30 days?

Response	6	8	10	12	Total
0	100.0	99.1	100.0	100.0	99.7
1-2	0.0	0.9	0.0	0.0	0
3-5	0.0	0.0	0.0	0.0	
6-9	0.0	0.0	0.0	0.0	
10+	0.0	0.0	0.0	0.0	
N of Valid	76	107	61	79	
N of Miss	30	38	25	39	

Table 172: On how many occasions have you been drunk or very high from drinking alcoholic beverages during the past 30 days?

Response	6	8	10	12	Total
0	100.0	98.1	100.0	94.9	98.1
1-2	0.0	0.9	0.0	3.8	1.2
3-5	0.0	0.9	0.0	0.0	
6-9	0.0	0.0	0.0	0.0	
10+	0.0	0.0	0.0	1.3	
N of Valid	77	107	61	79	
N of Miss	29	38	25	39	ĺ

Table 173: On how many occasions have you drunk flavored alcoholic beverages, sometimes called 'alcopops' (like Mike's Hard Lemonade, Smirnoff Ice, Bacardi Breezers, etc.) in your lifetime?

Response	6	8	10	12	Total
0	98.7	93.4	96.7	87.5	93.8
1-2	1.3	4.7	1.6	7.5	2
3-5	0.0	0.9	0.0	1.2	
6-9	0.0	0.9	0.0	0.0	
10+	0.0	0.0	1.6	3.8	
N of Valid	77	106	61	80	
N of Miss	29	39	25	38	

Table 174: On how many occasions have you drunk flavored alcoholic beverages, sometimes called 'alcopops' (like Mike's Hard Lemonade, Smirnoff Ice, Bacardi Breezers, etc.) during the past 30 days?

Response	6	8	10	12	Total
0	98.7	95.3	100.0	93.7	96.6
1-2	1.3	2.8	0.0	5.1	2.5
3-5	0.0	1.9	0.0	0.0	0.6
6-9	0.0	0.0	0.0	0.0	0.0
10+	0.0	0.0	0.0	1.3	0.
N of Valid	77	107	61	79	32
N of Miss	29	38	25	39	131

Table 175: If you smoked cigarettes (not just a puff or drag) in the past year, how did you usually get them?

Response	6	8	10	12	Total
I did not smoke cigarettes in the past year	94.6	88.1	93.2	97.3	92.9
I bought them myself with a fake ID	0.0	2.0	0.0	0.0	0.6
I bought them myself without a fake ID	0.0	0.0	0.0	0.0	0.0
I got them from someone I know age 18	0.0	1.0	0.0	0.0	0.3
or older					
I got them from someone I know under	0.0	1.0	0.0	0.0	0.3
age 18					
I got them from my brother or sister	0.0	0.0	0.0	0.0	0.0
I got them from home with my parents'	0.0	0.0	1.7	0.0	0.3
permission					
I got them from home without my par-	0.0	3.0	0.0	0.0	1.0
ents' permission					
I got them from another relative	0.0	0.0	0.0	0.0	0.0
A stranger bought them for me	0.0	1.0	0.0	0.0	0.3
I took them from a store or shop	0.0	0.0	0.0	0.0	0.0
Other	5.4	4.0	5.1	2.7	4.2
N of Valid	74	101	59	75	309
N of Miss	32	44	27	43	14

Table 176: If you used e-cigarettes, e-cigars, or e-hookahs (not just a puff or drag) in the past year, how did you usually get them? - I did not use e-cigarettes, e-cigars, or e-hookahs in the past year

Response	6	8	10	12	Total
No	4.3	6.9	5.3	6.8	6.0
Yes	95.7	93.1	94.7	93.2	94.0
N of Valid	69	101	57	74	301
N of Miss	0	0	0	0	0

Table 177: If you used e-cigarettes, e-cigars, or e-hookahs (not just a puff or drag) in the past year, how did you usually get them? - I bought them in a store such as a convenience store, supermarket, discount store, or gas station

Response	6	8	10	12	Total	
No	100.0	99.0	98.2	100.0	99.3	
Yes	0.0	1.0	1.8	0.0	0.7	
N of Valid	69	101	57	74	301	
N of Miss	0	0	0	0	0	

Table 178: If you used e-cigarettes, e-cigars, or e-hookahs (not just a puff or drag) in the past year, how did you usually get them? - I got them on the Internet

Response	6	8	10	12	Total
No	98.6	99.0	98.2	100.0	99.0
Yes	1.4	1.0	1.8	0.0	1.0
N of Valid	69	101	57	74	301
N of Miss	0	0	0	0	0

Table 179: If you used e-cigarettes, e-cigars, or e-hookahs (not just a puff or drag) in the past year, how did you usually get them? - I got them at a store that sells electronic cigarettes, such as a "vape shop"

Response	6	8	10	12	Total
No	100.0	98.0	100.0	98.6	99.0
Yes	0.0	2.0	0.0	1.4	1.0
N of Valid	69	101	57	74	301
N of Miss	0	0	0	0	0

Table 180: If you used e-cigarettes, e-cigars, or e-hookahs (not just a puff or drag) in the past year, how did you usually get them? - I got them from a family member

Response	6	8	10	12	Total
No	97.1	99.0	100.0	98.6	98.7
Yes	2.9	1.0	0.0	1.4	1.3
N of Valid	69	101	57	74	301
N of Miss	0	0	0	0	0

Table 181: If you used e-cigarettes, e-cigars, or e-hookahs (not just a puff or drag) in the past year, how did you usually get them? - I got them from a friend

Response	6	8	10	12	Total
No	97.1	99.0	100.0	98.6	98.7
Yes	2.9	1.0	0.0	1.4	1.3
N of Valid	69	101	57	74	30
N of Miss	0	0	0	0	

Table 182: If you used e-cigarettes, e-cigars, or e-hookahs (not just a puff or drag) in the past year, how did you usually get them? - A stranger got them for me

Response	6	8	10	12	Total
No	100.0	99.0	100.0	100.0	99.7
Yes	0.0	1.0	0.0	0.0	0.3
N of Valid	69	101	57	74	301
N of Miss	0	0	0	0	0

Table 183: If you used e-cigarettes, e-cigars, or e-hookahs (not just a puff or drag) in the past year, how did you usually get them? - I took them from a store or shop

Response	6	8	10	12	Total
No	100.0	100.0	100.0	98.6	99.7
Yes	0.0	0.0	0.0	1.4	0.3
N of Valid	69	101	57	74	301
N of Miss	0	0	0	0	0

Table 184: If you used e-cigarettes, e-cigars, or e-hookahs (not just a puff or drag) in the past year, how did you usually get them? - I got them some other way

Response	6	8	10	12	Total
No	98.6	97.0	98.2	98.6	98.0
Yes	1.4	3.0	1.8	1.4	2.0
N of Valid	69	101	57	74	301
N of Miss	0	0	0	0	0

Table 185: If you used marijuana (grass, pot) (not just a puff or drag) in the past year, how did you usually get it? - I did not use marijuana (grass, pot) in the past year

Response	6	8	10	12	Total
No	2.8	14.9	17.2	19.5	13.6
Yes	97.2	85.1	82.8	80.5	86.4
N of Valid	72	101	58	77	308
N of Miss	0	0	0	0	0

Table 186: If you used marijuana (grass, pot) (not just a puff or drag) in the past year, how did you usually get it? - I bought it myself

Response	6	8	10	12	Total
No	100.0	98.0	89.7	84.4	93.5
Yes	0.0	2.0	10.3	15.6	6.5
N of Valid	72	101	58	77	308
N of Miss	0	0	0	0	0

Table 187: If you used marijuana (grass, pot) (not just a puff or drag) in the past year, how did you usually get it? - I got it from someone at school

Response	6	8	10	12	Total	
No	98.6	98.0	100.0	97.4	98.4	
Yes	1.4	2.0	0.0	2.6	1.6	
N of Valid	72	101	58	77	308	
N of Miss	0	0	0	0	0	

Table 188: If you used marijuana (grass, pot) (not just a puff or drag) in the past year, how did you usually get it? - I got it from someone with a medical marijuana card

Response	6	8	10	12	Total
No	100.0	98.0	100.0	98.7	99.0
Yes	0.0	2.0	0.0	1.3	1.0
N of Valid	72	101	58	77	308
N of Miss	0	0	0	0	0

Table 189: If you used marijuana (grass, pot) (not just a puff or drag) in the past year, how did you usually get it? - I got it from my brother or sister

Response	6	8	10	12	Total	
No	100.0	95.0	100.0	100.0	98.4	
Yes	0.0	5.0	0.0	0.0	1.6	
N of Valid	72	101	58	77	308	
N of Miss	0	0	0	0	0	

Table 190: If you used marijuana (grass, pot) (not just a puff or drag) in the past year, how did you usually get it? - I got it from another relative

Response	6	8	10	12	Total				
	0.00	97.0	98.3	97.4	98.1			ļ	
Yes	0.0	3.0	1.7	2.6	1.9				
N of Valid	72	101	58	77	308				
N of Miss	0	0	0	0	0				

Table 191: If you used marijuana (grass, pot) (not just a puff or drag) in the past year, how did you usually get it? - Other

Response	6	8	10	12	Total
No	97.2	94.1	94.8	94.8	95.1
Yes	2.8	5.9	5.2	5.2	4.9
N of Valid	72	101	58	77	308
N of Miss	0	0	0	0	0

Table 192. If you draits alcohol (not just a sip of taste) in the past year, now did you usually get it:	Table 192: If you drank alcohol ((not just a sip or taste) in the past year, how d	lid you usually get it?
--	-----------------------------------	--------------------------	---------------------------	-------------------------

Response	6	8	10	12	Total
I did not drink alcohol in the past year	94.4	80.8	87.7	74.0	83.6
I bought it myself with a fake ID	0.0	0.0	0.0	0.0	0.0
I bought it myself without a fake ID	0.0	1.0	0.0	0.0	0.3
I got it from someone I know age 21 or	0.0	3.0	3.5	9.1	3.9
older					
I got it from someone I know under age	0.0	0.0	0.0	0.0	0.0
21					
I got it from my brother or sister	0.0	2.0	1.8	2.6	1.6
I got it from home with my parents' per-	1.4	3.0	0.0	6.5	3.0
mission					
I got it from home without my parents'	0.0	3.0	3.5	1.3	2.0
permission					
I got it from another relative	0.0	2.0	1.8	0.0	1.0
A stranger bought it for me	0.0	0.0	0.0	0.0	0.0
I took it from a store or shop	0.0	0.0	0.0	0.0	0.0
Other	4.2	5.1	1.8	6.5	4.6
N of Valid	72	99	57	77	305
N of Miss	34	46	29	41	150

Table 193: If you used prescription drugs or over the counter drugs without a doctor telling you to use it or for the purpose of getting high, where did you get these drugs? - Did not use

Response	6	8	10	12	Total
No	1.4	7.1	6.8	1.3	4.3
Yes	98.6	92.9	93.2	98.7	95.7
N of Valid	71	99	59	76	305
N of Miss	0	0	0	0	0

Table 194: If you used prescription drugs or over the counter drugs without a doctor telling you to use it or for the purpose of getting high, where did you get these drugs? - Bought or took from store or shop

Response	6	8	10	12	Total
No	100.0	98.0	100.0	100.0	99.3
Yes	0.0	2.0	0.0	0.0	0.7
N of Valid	71	99	59	76	305
N of Miss	0	0	0	0	0

Table 195: If you used prescription drugs or over the counter drugs without a doctor telling you to use it or for the purpose of getting high, where did you get these drugs? - Got from parents with permission

Response	6	8	10	12	Total
No	100.0	100.0	98.3	100.0	99.7
Yes	0.0	0.0	1.7	0.0	0.3
N of Valid	71	99	59	76	305
N of Miss	0	0	0	0	0

Table 196: If you used prescription drugs or over the counter drugs without a doctor telling you to use it or for the purpose of getting high, where did you get these drugs? - Got from home without permission

Response	6	8	10	12	Total
No	100.0	99.0	100.0	100.0	99.7
Yes	0.0	1.0	0.0	0.0	0.3
N of Valid	71	99	59	76	305
N of Miss	0	0	0	0	0

Table 197: If you used prescription drugs or over the counter drugs without a doctor telling you to use it or for the purpose of getting high, where did you get these drugs? - Got from relative with permission

Response	6	8	10	12	Total
No	100.0	99.0	98.3	98.7	99.0
Yes	0.0	1.0	1.7	1.3	1.0
N of Valid	71	99	59	76	305
N of Miss	0	0	0	0	0

Table 198: If you used prescription drugs or over the counter drugs without a doctor telling you to use it or for the purpose of getting high, where did you get these drugs? - Got from relative without permission

Response	6	8	10	12	Total
No	100.0	100.0	100.0	98.7	99.7
Yes	0.0	0.0	0.0	1.3	0.3
N of Valid	71	99	59	76	305
N of Miss	0	0	0	0	0

Table 199: If you used prescription drugs or over the counter drugs without a doctor telling you to use it or for the purpose of getting high, where did you get these drugs? - Got from friend's home with permission

Response	6	8	10	12	Total
No	100.0	97.0	100.0	100.0	99.0
Yes	0.0	3.0	0.0	0.0	1.0
N of Valid	71	99	59	76	305
N of Miss	0	0	0	0	0

Table 200: If you used prescription drugs or over the counter drugs without a doctor telling you to use it or for the purpose of getting high, where did you get these drugs? - Got from friend's home without permission

Response	6	8	10	12	Total
No	100.0	100.0	100.0	100.0	100.0
Yes	0.0	0.0	0.0	0.0	0.0
N of Valid	71	99	59	76	305
N of Miss	0	0	0	0	0

Table 201: If you used prescription drugs or over the counter drugs without a doctor telling you to use it or for the purpose of getting high, where did you get these drugs? - Got from friend at school

Response	6	8	10	12	Total
No	100.0	100.0	98.3	100.0	99.7
Yes	0.0	0.0	1.7	0.0	0.3
N of Valid	71	99	59	76	305
N of Miss	0	0	0	0	0

Table 202: If you used prescription drugs or over the counter drugs without a doctor telling you to use it or for the purpose of getting high, where did you get these drugs? - Got from friend at party

Response	6	8	10	12	Total	
No	100.0	100.0	100.0	100.0	100.0	
Yes	0.0	0.0	0.0	0.0	0.0	
N of Valid	71	99	59	76	305	
N of Miss	0	0	0	0	0	

Table 203: If you used prescription drugs or over the counter drugs without a doctor telling you to use it or for the purpose of getting high, where did you get these drugs? - Got from friend, elsewhere

Response	6	8	10	12	Total
No	100.0	100.0	100.0	100.0	100.0
Yes	0.0	0.0	0.0	0.0	0.0
N of Valid	71	99	59	76	305
N of Miss	0	0	0	0	0

Table 204: If you used prescription drugs or over the counter drugs without a doctor telling you to use it or for the purpose of getting high, where did you get these drugs? - Got from internet sale

Response	6	8	10	12	Total
No	98.6	98.0	98.3	98.7	98.4
Yes	1.4	2.0	1.7	1.3	1.6
N of Valid	71	99	59	76	305
N of Miss	0	0	0	0	0

Table 205: During the last month, about how many marijuana cigarettes, or the equivalent, did you smoke a day, on the average?

Response	6	8	10	12	Total
None	100.0	92.7	96.6	90.8	94.7
Less than 1 a day	0.0	3.1	0.0	1.3	1.3
1 a day	0.0	1.0	0.0	2.6	1.0
2-3 a day	0.0	1.0	1.7	1.3	1.0
4-6 a day	0.0	0.0	0.0	2.6	0.7
7-10 a day	0.0	1.0	0.0	1.3	0.7
11 or more a day	0.0	1.0	1.7	0.0	0.7
N of Valid	74	96	58	76	304
N of Miss	32	49	28	42	151

Table 206: How wrong do your friends feel it would be for YOU to: have one or two drinks of an alcoholic beverage nearly every day?

Response	6	8	10	12	Total
Very wrong	83.8	77.2	74.1	62.3	74.5
Wrong	13.5	8.9	13.8	16.9	12.9
A little bit wrong	1.4	5.9	6.9	13.0	6.8
Not at all wrong	1.4	7.9	5.2	7.8	5.8
N of Valid	74	101	58	77	310
N of Miss	32	44	28	41	145

Table 207: How wrong do your friends feel it would be for YOU to: smoke tobacco?

Response	6	8	10	12	Total
Very wrong	88.6	75.8	80.7	73.7	79.1
Wrong	8.6	14.1	8.8	17.1	12.6
A little bit wrong	1.4	5.1	3.5	3.9	3.6
Not at all wrong	1.4	5.1	7.0	5.3	4.6
N of Valid	70	99	57	76	302
N of Miss	36	46	29	42	153

Table 208: How wrong do your friends feel it would be for YOU to: smoke marijuana?

Response	6	8	10	12	Total	 		
Very wrong	88.6	74.7	63.2	59.2	71.9			
Wrong	4.3	12.1	8.8	10.5	9.3			
A little bit wrong	4.3	3.0	12.3	14.5	7.9			
Not at all wrong	2.9	10.1	15.8	15.8	10.9			
N of Valid	70	99	57	76	302	 		
N of Miss	36	46	29	42	153			

Table 209: How wrong do your friends feel it would be for YOU to: use prescription drugs not prescribed to you?

Response	6	8	10	12	Total
Very wrong	90.0	82.8	80.7	78.9	83.1
Wrong	2.9	10.1	12.3	13.2	9.6
A little bit wrong	4.3	2.0	1.8	2.6	2.6
Not at all wrong	2.9	5.1	5.3	5.3	4.6
N of Valid	70	99	57	76	302
N of Miss	36	46	29	42	153

Table 210: How wrong would most adults (over 21) in your neighborhood think it is for kids your age: to use marijuana?

Response	6	8	10	12	Total
Very wrong	85.7	70.7	63.8	60.5	70.3
Wrong	11.4	13.1	17.2	21.1	15.5
A little bit wrong	1.4	9.1	12.1	10.5	8.3
Not at all wrong	1.4	7.1	6.9	7.9	5.9
N of Valid	70	99	58	76	303
N of Miss	36	46	28	42	152

Table 211: How wrong would most adults (over 21) in your neighborhood think it is for kids your age: to drink alcohol?

Response	6	8	10	12	Total
Very wrong	83.8	72.2	63.8	59.2	69.9
Wrong	14.7	13.4	17.2	22.4	16.7
A little bit wrong	0.0	9.3	12.1	14.5	9.0
Not at all wrong	1.5	5.2	6.9	3.9	4.3
N of Valid	68	97	58	76	299
N of Miss	38	48	28	42	156

Table 212: How wrong would most adults (over 21) in your neighborhood think it is for kids your age: to smoke cigarettes?

Response	6	8	10	12	Total
Very wrong	86.8	75.3	75.9	64.0	75.2
Wrong	11.8	12.4	15.5	24.0	15.8
A little bit wrong	0.0	7.2	5.2	8.0	5.4
Not at all wrong	1.5	5.2	3.4	4.0	3.7
N of Valid	68	97	58	75	298
N of Miss	38	48	28	43	157

Table 213: How much do each of the following statements describe your neighborhood? crime and/or drug selling

Response	6	8	10	12	Total
NO!	86.8	77.0	74.1	73.7	77.8
no	11.8	7.0	13.8	15.8	11.6
yes	0.0	12.0	6.9	9.2	7.6
YES!	1.5	4.0	5.2	1.3	3.0
N of Valid	68	100	58	76	302
N of Miss	38	45	28	42	153

Table 214: How much do each of the following statements describe your neighborhood? fights

Response	6	8	10	12	Total		
NO!	66.2	63.9	67.2	65.8	65.6		
no	16.2	9.3	15.5	18.4	14.4		
yes	11.8	14.4	12.1	14.5	13.4		
YES!	5.9	12.4	5.2	1.3	6.7		
N of Valid	68	97	58	76	299		
N of Miss	38	48	28	42	156		

Table 215: How much do each of the following statements describe your neighborhood? lots of empty or abandoned buildings

Response	6	8	10	12	Total
NO!	73.1	78.1	66.7	67.1	72.0
no	16.4	9.4	22.8	23.7	17.2
yes	7.5	7.3	7.0	7.9	7.4
YES!	3.0	5.2	3.5	1.3	3.4
N of Valid	67	96	57	76	2
N of Miss	39	49	29	42	15

Table 216: How much do each of the following statements describe your neighborhood? lots of graffiti

Response	6	8	10	12	Total
NO!	80.6	83.7	72.4	71.1	77.6
no	14.9	9.2	19.0	22.4	15.7
yes	3.0	3.1	5.2	5.3	4.0
YES!	1.5	4.1	3.4	1.3	2.7
N of Valid	67	98	58	76	299
N of Miss	39	47	28	42	156

Table 217: I feel safe in my neighborhood.

Response	6	8	10	12	Total	
NO!	16.4	16.3	5.4	9.3	12.5	
no	7.5	8.2	12.5	12.0	9.8	
yes	37.3	34.7	42.9	44.0	39.2	
YES!	38.8	40.8	39.3	34.7	38.5	
N of Valid	67	98	56	75	296	
N of Miss	39	47	30	43	159	

Table 218: If a kid smoked marijuana in your neighborhood would he or she be caught by the police?

Response	6	8	10	12	Total
NO!	51.4	55.0	49.1	49.3	51.7
no	15.7	19.0	22.8	32.0	22.2
yes	15.7	14.0	15.8	9.3	13.6
YES!	17.1	12.0	12.3	9.3	12.6
N of Valid	70	100	57	75	302
N of Miss	36	45	29	43	153

Table 219: If a kid drank some beer, wine or hard liquor (for example, vodka, whiskey, or gin) in your neighborhood would he or she be caught by the police?

Response	6	8	10	12	Total
NO!	53.6	59.6	50.0	50.7	54.2
no	11.6	20.2	17.9	33.3	21.1
yes	17.4	9.1	21.4	8.0	13.0
YES!	17.4	11.1	10.7	8.0	11.7
N of Valid	69	99	56	75	299
N of Miss	37	46	30	43	156

Table 220: If a kid carried a handgun in your neighborhood would he or she be caught by the police?

Response	6	8	10	12	Total	
NO!	50.0	55.6	50.0	43.2	50.2	
no	11.8	14.1	8.9	27.0	15.8	
yes	16.2	9.1	23.2	18.9	15.8	
YES!	22.1	21.2	17.9	10.8	18.2	
N of Valid	68	99	56	74	297	
N of Miss	38	46	30	44	158	

Table 221: If you wanted to get some cigarettes, how easy would it be for you to get some?

Response	6	8	10	12	Total	
Very hard	92.9	79.0	69.0	50.7	73.3	
Sort of hard	2.9	6.0	17.2	14.7	9.6	
Sort of easy	0.0	6.0	8.6	16.0	7.6	
Very easy	4.3	9.0	5.2	18.7	9.6	
N of Valid	70	100	58	75	303	
N of Miss	36	45	28	43	152	

Table 222: If you wanted to get some beer, wine or hard liquor (for example, vodka, whiskey, or gin), how easy would it be for you to get some?

Response 6	8	10	12	Total
Very hard 89.9	76.0	70.2	48.7	71.2
Sort of hard 5.8	7.0	3.5	13.2	7.6
Sort of easy 0.0	10.0	14.0	17.1	10.3
Very easy 4.3	7.0	12.3	21.1	10.9
N of Valid 69	100	57	76	302
N of Miss 37	45	29	42	153

Table 223: If you wanted to get a drug like cocaine, LSD, or amphetamines, how easy would it be for you to get some?

Response	6	8	10	12	Total
Very hard	97.1	92.0	82.1	74.7	87.0
Sort of hard	1.4	3.0	14.3	9.3	6.3
Sort of easy	0.0	4.0	1.8	6.7	3.3
Very easy	1.4	1.0	1.8	9.3	3.3
N of Valid	69	100	56	75	300
N of Miss	37	45	30	43	155

Table 224: If you wanted to get a handgun, how easy would it be for you to get one?

Response	6	8	10	12	Total
Very hard	92.8	80.0	77.2	58.7	77.1
Sort of hard	4.3	9.0	5.3	12.0	8.0
Sort of easy	0.0	6.0	10.5	16.0	8.0
Very easy	2.9	5.0	7.0	13.3	7.0
N of Valid	69	100	57	75	301
N of Miss	37	45	29	43	154

Table 225: If you wanted to get some marijuana, how easy would it be for you to get some?

Response	6	8	10	12	Total
Very hard	91.2	84.0	82.5	52.0	77.3
Sort of hard	5.9	4.0	3.5	9.3	5.7
Sort of easy	0.0	4.0	5.3	12.0	5.3
Very easy	2.9	8.0	8.8	26.7	11.7
N of Valid	68	100	57	75	300
N of Miss	38	45	29	43	155

Table 226: If you wanted to get prescription drugs for the purpose of getting high, how easy would it be for you to get some?

Response	6	8	10	12	Total
Very hard	95.7	86.0	78.9	65.3	81.7
Sort of hard	1.4	4.0	8.8	10.7	6.0
Sort of easy	1.4	6.0	7.0	12.0	6.6
Very easy	1.4	4.0	5.3	12.0	5.6
N of Valid	69	100	57	75	301
N of Miss	37	45	29	43	154

Table 227: If you wanted to get synthetic marijuana such as K2 or chemical products such as bath salts to get high, how easy would it be for you to get some?

Response	6	8	10	12	Total
Very hard	95.7	91.0	84.2	72.0	86.0
Sort of hard	2.9	5.0	3.5	13.3	6.3
Sort of easy	0.0	2.0	8.8	5.3	3.7
Very easy	1.4	2.0	3.5	9.3	4.0
N of Valid	69	100	57	75	301
N of Miss	37	45	29	43	154

Table 228: If you wanted to get steroids to use or to enhance athletic performance, how easy would it be for you to get some?

Response	6	8	10	12	Total
Very hard	92.8	91.0	91.2	73.3	87.0
Sort of hard	5.8	4.0	3.5	12.0	6.3
Sort of easy	0.0	4.0	1.8	8.0	3.7
Very easy	1.4	1.0	3.5	6.7	3.0
N of Valid	69	100	57	75	301
N of Miss	37	45	29	43	154

Table 229: If you wanted to get e-cigarettes, e-cigars, or e-hookahs, how easy would it be for you to get some?

Response	6	8	10	12	Total
Very hard	95.6	89.0	80.7	68.0	83.7
Sort of hard	1.5	4.0	7.0	14.7	6.7
Sort of easy	0.0	4.0	12.3	5.3	5.0
Very easy	2.9	3.0	0.0	12.0	4.7
N of Valid	68	100	57	75	300
N of Miss	38	45	29	43	155

Table 230: During the past 12 months, have you participated in any alcohol prevention programs or seen any alcohol prevention messages in your school or community? Yes, a school-based program focused on preventing underage drinking and/or drinking and driving.

Response	6	8	10	12	Total
No	71.4	71.6	80.7	85.3	76.8
Yes	28.6	28.4	19.3	14.7	23.2
N of Valid	70	95	57	75	297
N of Miss	0	0	0	0	0

Table 231: During the past 12 months, have you participated in any alcohol prevention programs or seen any alcohol prevention messages in your school or community? Yes, a community-based program focused on preventing underage drinking and/or drinking and driving (for example, through your church or temple or through youth groups like Boys and Girls Club or 4-H).

Response	6	8	10	12	Total
No	85.7	90.5	91.2	92.0	89.9
Yes	14.3	9.5	8.8	8.0	10.1
N of Valid	70	95	57	75	297
N of Miss	0	0	0	0	0

Table 232: During the past 12 months, have you participated in any alcohol prevention programs or seen any alcohol prevention messages in your school or community? Yes, a media campaign addressing underage drinking and/or drinking and driving (for example, newspaper ads, posters, pamphlets, radio, TV).

Response	6	8	10	12	Total
No	95.7	90.5	93.0	93.3	92.9
Yes	4.3	9.5	7.0	6.7	7.1
N of Valid	70	95	57	75	29
N of Miss	0	0	0	0	

Table 233: During the past 12 months, have you participated in any alcohol prevention programs or seen any alcohol prevention messages in your school or community? No

Response	6	8	10	12	Total
No	37.1	35.8	22.8	21.3	30.0
Yes	62.9	64.2	77.2	78.7	70.0
N of Valid	70	95	57	75	297
N of Miss	0	0	0	0	0

Table 234: How wrong do your parents feel it would be for YOU to: have one or two drinks of an alcoholic beverate nearly every day?

Response	6	8	10	12	Total
Very wrong	93.9	88.7	87.7	82.4	88.1
Wrong	4.5	7.2	5.3	9.5	6.8
A little bit wrong	0.0	0.0	5.3	5.4	2.4
Not at all wrong	1.5	4.1	1.8	2.7	2.7
N of Valid	66	97	57	74	294
N of Miss	40	48	29	44	161

Table 235: How wrong do your parents feel it would be for YOU to: smoke tobacco?

Response	6	8	10	12	Total
Very wrong	92.3	91.8	91.2	87.7	90.8
Wrong	6.2	4.1	3.5	8.2	5.5
A little bit wrong	0.0	1.0	3.5	1.4	1.4
Not at all wrong	1.5	3.1	1.8	2.7	2.4
N of Valid	65	97	57	73	292
N of Miss	41	48	29	45	163

Table 236: How wrong do your parents feel it would be for YOU to: smoke marijuana?

Response	6	8	10	12	Total
Very wrong	90.8	88.7	87.7	80.8	87.0
Wrong	7.7	3.1	5.3	8.2	5.8
A little bit wrong	0.0	3.1	3.5	8.2	3.8
Not at all wrong	1.5	5.2	3.5	2.7	3.4
N of Valid	65	97	57	73	292
N of Miss	41	48	29	45	163

Table 237: How wrong do your parents feel it would be for YOU to: use prescription drugs not prescribed to you?

Response	6	8	10	12	Total
Very wrong	90.8	90.7	89.5	86.3	89.4
Wrong	6.2	4.1	5.3	6.8	5.5
A little bit wrong	1.5	1.0	1.8	2.7	1.7
Not at all wrong	1.5	4.1	3.5	4.1	3.4
N of Valid	65	97	57	73	292
N of Miss	41	48	29	45	163

Table 238: How wrong do your parents feel it would be for YOU to: steal something?

Response	6	8	10	12	Total
Very wrong	87.7	87.6	89.5	85.1	87.4
Wrong	7.7	6.2	8.8	8.1	7.5
A little bit wrong	3.1	2.1	0.0	5.4	2.7
Not at all wrong	1.5	4.1	1.8	1.4	2.4
N of Valid	65	97	57	74	293
N of Miss	41	48	29	44	162

Table 239: How wrong do your parents feel it would be for YOU to: draw graffiti, write things, or draw pictures on buildings or other property (without the owner's permission)?

Response	6	8	10	12	Total
Very wrong	92.3	87.6	87.7	86.3	88.4
Wrong	6.2	5.2	3.5	8.2	5.8
A little bit wrong	0.0	4.1	5.3	4.1	3.
Not at all wrong	1.5	3.1	3.5	1.4	2
N of Valid	65	97	57	73	:
N of Miss	41	48	29	45	1

Table 240: How wrong do your parents feel it would be for YOU to: pick a fight with someone?

Response	6	8	10	12	Total
Very wrong	80.0	80.4	82.5	82.4	81.2
Wrong	6.2	9.3	8.8	9.5	8.5
A little bit wrong	9.2	5.2	7.0	6.8	6.8
Not at all wrong	4.6	5.2	1.8	1.4	3.4
N of Valid	65	97	57	74	293
N of Miss	41	48	29	44	162

Table 241: During the past 12 months, have you talked with at least one of your parents about the dangers of underage drinking and/or drinking and driving? By parents, we mean either your biological parents, adoptive parents, stepparents, or adult guardians - whether or not they live with you.

Response	6	8	10	12	Total
No	60.0	69.2	72.2	63.8	66.5
Yes	40.0	30.8	27.8	36.2	33.5
N of Valid	55	91	54	69	269
N of Miss	51	54	32	49	186

Table 242: The rules in my family are clear.

Response	6	8	10	12	Total
NO!	16.9	28.1	19.3	20.5	22.0
no	3.1	5.2	5.3	8.2	5.5
yes	30.8	22.9	42.1	32.9	30.9
YES!	49.2	43.8	33.3	38.4	41.6
N of Valid	65	96	57	73	291
N of Miss	41	49	29	45	164

Table 243: People in my family have serious arguments about the same things, and often insult or yell at each other.

Response	6	8	10	12	Total	
NO!	50.8	49.0	35.1	33.8	42.8	
no	23.1	27.1	31.6	32.4	28.4	
yes	12.3	14.6	24.6	20.3	17.5	
YES!	13.8	9.4	8.8	13.5	11.3	
N of Valid	65	96	57	74	292	
N of Miss	41	49	29	44	163	

Table 244: When I am not at home, one of my parents knows where I am and who I am with.

Response	6	8	10	12	Total	
NO!	24.6	28.4	21.1	23.0	24.7	
no	3.1	3.2	5.3	8.1	4.8	
yes	29.2	22.1	36.8	32.4	29.2	
YES!	43.1	46.3	36.8	36.5	41.2	
N of Valid	65	95	57	74	291	
N of Miss	41	50	29	44	164	

Table 245: My family has clear rules about alcohol and drug use.

Response	6	8	10	12	Total	
NO!	29.7	32.3	22.8	21.6	27.1	
no	4.7	4.3	10.5	10.8	7.3	
yes	14.1	22.6	35.1	29.7	25.0	
YES!	51.6	40.9	31.6	37.8	40.6	
N of Valid	64	93	57	74	288	
N of Miss	42	52	29	44	167	

Table 246: If you skipped school would you be caught by your parents?

Response	6	8	10	12	Total	
NO!	32.8	35.5	24.6	25.7	30.2	
no	7.8	5.4	12.3	24.3	12.2	
yes	20.3	15.1	33.3	24.3	22.2	
YES!	39.1	44.1	29.8	25.7	35.4	
N of Valid	64	93	57	74	288	
N of Miss	42	52	29	44	167	

Table 247: My parents ask if I've gotten my homework done.

Response	6	8	10	12	Total	
NO! 2	24.6	31.2	21.1	27.4	26.7	
no	10.8	2.2	12.3	20.5	10.8	
yes 2	23.1	23.7	42.1	27.4	28.1	
YES!	41.5	43.0	24.6	24.7	34.4	
N of Valid	65	93	57	73	288	
N of Miss	41	52	29	45	167	

Response	6	8	10	12	Total	
NO!	23.1	29.8	22.8	25.7	25.9	
no	7.7	9.6	8.8	13.5	10.0	
yes	23.1	16.0	29.8	28.4	23.4	
YES!	46.2	44.7	38.6	32.4	40.7	
N of Valid	65	94	57	74	290	
N of Miss	41	51	29	44	165	

Table 248: Would your parents know if you did not come home on time?

Table 249: Do you know how to properly dispose of leftover prescription drugs?

Response	6	8	10	12	Total	
No	89.7	71.6	68.5	64.4	72.9	
Yes	10.3	28.4	31.5	35.6	27.1	
N of Valid	58	88	54	73	273	
N of Miss	48	57	32	45	182	

Table 250: Have any of your brothers or sisters ever: drunk beer, wine or hard liquor (for example, vodka, whiskey or gin)?

Response	6	8	10	12	Total
No	93.8	71.6	56.1	66.2	72.2
Yes	3.1	27.4	43.9	31.1	26.1
I don't have any brothers or sisters	3.1	1.1	0.0	2.7	1.7
N of Valid	65	95	57	74	291
N of Miss	41	50	29	44	164

Table 251: Have any of your brothers or sisters ever: smoked marijuana?

Response	6	8	10	12	Total	
No	93.8	83.0	71.9	71.6	80.3	
Yes	3.1	16.0	28.1	25.7	17.9	
I don't have any brothers or sisters	3.1	1.1	0.0	2.7	1.7	
N of Valid	65	94	57	74	290	
N of Miss	41	51	29	44	165	

Table 252: Have any of your brothers or sisters ever: smoked cigarettes?

Response	6	8	10	12	Total	 	
No	93.8	78.9	77.2	79.7	82.1		
Yes	3.1	17.9	22.8	16.2	15.1		
I don't have any brothers or sisters	3.1	3.2	0.0	4.1	2.7		
N of Valid	65	95	57	74	291	 	
N of Miss	41	50	29	44	164		

Table 253: Have any of your brothers or sisters ever: taken a handgun to school?

Response	6	8	10	12	Total
No	93.8	93.7	98.2	91.9	94.2
Yes	3.1	4.2	1.8	5.4	3.8
I don't have any brothers or sisters	3.1	2.1	0.0	2.7	2.1
N of Valid	65	95	57	74	291
N of Miss	41	50	29	44	164

Table 254: Have any of your brothers or sisters ever: been suspended or expelled from school?

Response	6	8	10	12	Total
No	83.1	70.2	68.4	73.0	73.4
Yes	13.8	28.7	31.6	24.3	24.8
I don't have any brothers or sisters	3.1	1.1	0.0	2.7	1.7
N of Valid	65	94	57	74	290
N of Miss	41	51	29	44	165

Table 255: Have any of your brothers or sisters ever: used e-cigarettes, e-cigars or e-hookahs (vaping)?

Response	6	8	10	12	Total
No	93.8	85.3	94.6	86.3	89.3
Yes	3.1	12.6	5.4	11.0	8.7
I don't have any brothers or sisters	3.1	2.1	0.0	2.7	2.1
N of Valid	65	95	56	73	289
N of Miss	41	50	30	45	166

Table 256: Have any of your brothers or sisters ever: used prescription drugs not prescribed to him/her?

Response	6	8	10	12	Total
No	95.4	91.6	89.5	85.1	90.4
Yes	1.5	6.3	10.5	12.2	7.6
I don't have any brothers or sisters	3.1	2.1	0.0	2.7	2.1
N of Valid	65	95	57	74	291
N of Miss	41	50	29	44	164

Table 257: Have you changed homes in the past year (the last 12 months)?

Response	6	8	10	12	Total		
No	67.7	73.4	84.9	82.2	76.6		
Yes	32.3	26.6	15.1	17.8	23.4		
N of Valid	62	94	53	73	282		
N of Miss	44	51	33	45	173		

Table 258: How many times have you changed homes since kindergarten?

Response	6	8	10	12	Total
Never	38.5	38.9	44.6	38.4	39.8
1 or 2 times	33.8	28.4	25.0	24.7	28.0
3 or 4 times	13.8	15.8	19.6	17.8	16.6
5 or 6 times	9.2	6.3	7.1	13.7	9.0
7 or more times	4.6	10.5	3.6	5.5	6.6
N of Valid	65	95	56	73	289
N of Miss	41	50	30	45	166

Table 259: Have you changed schools (including changing from elementary to middle and middle to high school) in the past year?

Response	6	8	10	12	Total
No	64.1	63.0	67.9	75.3	67.4
Yes	35.9	37.0	32.1	24.7	32.6
N of Valid	64	92	56	73	285
N of Miss	42	53	30	45	170

Table 260: How many times have you changed schools since kindergarten (including changing from elementary to middle and middle to high school)?

Response	6	8	10	12	Total
Never	47.6	41.5	44.6	43.8	44.1
1 or 2 times	14.3	13.8	23.2	12.3	15.4
3 or 4 times	27.0	25.5	21.4	34.2	27.3
5 or 6 times	6.3	8.5	10.7	4.1	7.3
7 or more times	4.8	10.6	0.0	5.5	5.9
N of Valid	63	94	56	73	286
N of Miss	43	51	30	45	169

Table 261: Has anyone in your family ever had severe alcohol or drug problems?

Response	6	8	10	12	Total
No	85.7	71.7	78.9	67.1	75.1
Yes	14.3	28.3	21.1	32.9	24.9
N of Valid	63	92	57	73	285
N of Miss	43	53	29	45	170

Table 262: About how many adults (over 21) have you known personally who in the past year have: used marijuana, crack, cocaine, or other drugs?

Response	6	8	10	12	Total
0	80.0	73.4	68.4	61.6	70.9
1	7.7	9.6	14.0	6.8	9.3
2	6.2	5.3	1.8	6.8	5.2
3-4	1.5	7.4	5.3	9.6	6.2
5	4.6	4.3	10.5	15.1	8.
N of Valid	65	94	57	73	28
N of Miss	41	51	29	45	16

Response	6	8	10	12	Total
0	89.2	78.9	76.8	67.6	77.9
1	7.7	9.5	10.7	6.8	8.0
2	1.5	3.2	5.4	8.1	4
3-4	1.5	4.2	1.8	5.4	
5	0.0	4.2	5.4	12.2	
N of Valid	65	95	56	74	
N of Miss	41	50	30	44	

Table 263: About how many adults (over 21) have you known personally who in the past year have: sold or dealt drugs?

Table 264: About how many adults (over 21) have you known personally who in the past year have: done other things that could get them in trouble with the police, like stealing, selling stolen goods, mugging or assaulting others, etc.?

Response	6	8	10	12	Total
0	87.7	80.0	82.5	70.3	79.7
1	7.7	4.2	5.3	8.1	
2	1.5	4.2	5.3	4.1	
3-4	1.5	4.2	1.8	6.8	
5	1.5	7.4	5.3	10.8	
N of Valid	65	95	57	74	
N of Miss	41	50	29	44	

Table 265: About how many adults (over 21) have you known personally who in the past year have: gotten drunk or high?

Response	6	8	10	12	Total	
0 81.	5	66.0	63.2	52.7	65.5	
1 9.	2	11.7	8.8	10.8	10.3	
2 1.	5	6.4	7.0	1.4	4.1	
3-4 1.	5	5.3	5.3	9.5	5.5	
5 6.	2	10.6	15.8	25.7	14.5	
N of Valid 6	5	94	57	74	290	
N of Miss 4	1	51	29	44	165	

Table 266: How honest were you in filling out this survey?

Response	6	8	10	12	Total
I was very honest	77.3	79.4	70.2	79.2	77.1
I was honest pretty much of the time	15.2	15.5	19.3	10.4	14.8
I was honest some of the time	6.1	4.1	7.0	6.5	5.7
I was honest once in a while	1.5	1.0	3.5	3.9	2.4
l was not honest at all	0.0	0.0	0.0	0.0	0.0
N of Valid	66	97	57	77	297
N of Miss	40	48	29	41	158