APNA APNA

Arkansas Prevention Needs Assessment Survey

Washington County Tables

Arkansas Department of Human Services, Division of Aging, Adults, and Behavioral Health Services And

University of Arkansas at Little Rock
MidSOUTH Center for Prevention and Training

Survey Conducted by International Survey Associates LLC

Contents

C	Contents			
1	INTRODUCTION	11		
2	PERCENTAGE TABLES	15		

List of Frequency Distribution Tables

2	Λ	
	Age	16
3		16
4	What is your race? Black or African American	17
5	What is your race? Asian	17
6	What is your race? American Indian	17
7	What is your race? Alaska Native	17
8	What is your race? White	18
9	What is your race? Native Hawaiian or Other Pacific Islander	18
10		18
11		
		19
12		
		19
13		_
		19
14		
		20
15		
		20
16		_0
		20
17		20
		20
18		20
10		21
10		21
19		21
20		21
20		21
21		21
21		21
22		21
22		22
72		22
23		22
24		22
24		22
25		22
25		22
26		22
∠0		വാ
	people live there with you! Stepsister(s)	23
	3 4 5 6 7 8 9	Are you Hispanic or Latino? What is your race? Asian What is your race? Asian What is your race? American Indian What is your race? American Indian What is your race? Alaska Native What is your race? White What is your race? Native Hawaiian or Other Pacific Islander What is your race? Other What is your race? Other What is your race? Other What is the highest level of schooling completed by your mother or father? Think of where you live most of the time. Which of the following people live there with you? Mother Think of where you live most of the time. Which of the following people live there with you? Stepmother Think of where you live most of the time. Which of the following people live there with you? Foster Mother Think of where you live most of the time. Which of the following people live there with you? Grandmother Think of where you live most of the time. Which of the following people live there with you? Aunt Think of where you live most of the time. Which of the following people live there with you? Father Think of where you live most of the time. Which of the following people live there with you? Stepfather Think of where you live most of the time. Which of the following people live there with you? Stepfather Think of where you live most of the time. Which of the following people live there with you? Foster Father Think of where you live most of the time. Which of the following people live there with you? Grandfather Think of where you live most of the time. Which of the following people live there with you? Grandfather Think of where you live most of the time. Which of the following people live there with you? Other Adults Think of where you live most of the time. Which of the following people live there with you? Stepbrother(s) Think of where you live most of the time. Which of the following people live there with you? Stepbrother(s) Think of where you live most of the time. Which of the following people live there with you? Stepbrother(s) Think of where you live most of the time. Which of the follo

27	Think of where you live most of the time. Which of the following people live there with you? Other Children	23
28	In my school, students have lots of chances to help decide things like class activities and rules.	23
29	Teachers ask me to work on special classroom projects	23
30	My teacher(s) notices when I am doing a good job and lets me know	
	about it.	24
31	There are lots of chances for students in my school to get involved	
	in sports, clubs, and other school activities outside of class	24
32	There are lots of chances for students in my school to talk with a	
	teacher one-on-one.	24
33	I feel safe at my school	25
34	The school lets my parents know when I have done something well.	25
35	My teachers praise me when I work hard in school	25
36	Are your school grades better than the grades of most students in	
	your class?	26
37	I have lots of chances to be part of class discussions or activities	26
38	Now thinking back over the past year in school, how often did you:	
	enjoy being in school?	26
39	Now thinking back over the past year in school, how often did you:	
	hate being in school?	27
40	Now thinking back over the past year in school, how often did you:	
	try to do your best work in school?	27
41	How often do you feel that the school work you are assigned is	
	meaningful and important?	27
42	Putting them all together, what were your grades like last year?	28
43	How important do you think the things you are learning in school	20
4.4	are going to be for your later life?	28
44	During the LAST FOUR WEEKS how many whole days of school	20
4.5	have you missed because you skipped or "cut"?	28
45	What are the chances you would be seen as cool if you: smoked	20
46	cigarettes?	29
40	at school?	29
47	What are the chances you would be seen as cool if you: began	29
41	drinking alcoholic beverages regularly, that is, at least once or twice	
	a month?	29
48	What are the chances you would be seen as cool if you: defended	23
40	someone who was being bullied?	30
49	What are the chances you would be seen as cool if you: smoked	50
	marijuana?	30
50	What are the chances you would be seen as cool if you: carried a	
	handgun?	30
51	What are the chances you would be seen as cool if you: used e-	
	cigarettes, e-cigars or e-hookahs (vaping)?	31

52	What are the chances you would be seen as cool if you: bullied someone or cyber bullied someone?	31
53	Think of your four best friends (the friends you feel closest to). In the past year (12 months), how many of your best friends have:	0.1
54	participated in clubs, organizations or activities at school? Think of your four best friends (the friends you feel closest to). In the past year (12 months), how many of your best friends have: smoked cigarettes?	31
55	Think of your four best friends (the friends you feel closest to). In the past year (12 months), how many of your best friends have: tried beer, wine or hard liquor (for example, vodka, whiskey, or gin)	
56	when their parents didn't know about it?	32
57	used e-cigarettes, e-cigars, or e-hookahs?	32
58	used marijuana?	33
59	getting high?	33
60	used synthetic marijuana (K2, spice) or bath salts?	33
61	used LSD, cocaine, amphetamines, or other illegal drugs? Think of your four best friends (the friends you feel closest to). In the past year (12 months), how many of your best friends have:	34
62	been bullied?	34
63	been suspended from school?	34
64	carried a handgun?	35
65	illegal drugs?	35
	regularly attended religious services?	35

66	Think of your four best friends (the friends you feel closest to). In the past year (12 months), how many of your best friends have:	
	stolen or tried to steal a motor vehicle such as a car or motorcycle?	36
67	Think of your four best friends (the friends you feel closest to). In	
	the past year (12 months), how many of your best friends have:	
	been arrested?	36
68	Think of your four best friends (the friends you feel closest to). In	
	the past year (12 months), how many of your best friends have:	26
60	dropped out of school?	36
69	the past year (12 months), how many of your best friends have:	
	been members of a gang?	37
70	How old were you when you first: smoked marijuana?	37
70 71	How old were you when you first: smoked a cigarette, even just a	31
11	puff?	38
72	How old were you when you first: had more than a sip or two of	
	beer, wine or hard liquor (for example, vodka, whiskey, or gin)?	38
73	How old were you when you first: began drinking alcoholic beverages	
	regularly, that is, at least once or twice a month?	39
74	How old were you when you first: used Pegaramide (peg, Peggy)? .	39
75	How old were you when you first: got suspended from school?	40
76	How old were you when you first: got arrested?	40
77	How old were you when you first: carried a handgun?	41
78	How old were you when you first: used e-cigarettes, e-cigars, or	41
70	e-hookahs (vaping)?	41 42
79 80	How old were you when you first: belonged to a gang? How old were you when you first: used prescription drugs not pre-	42
00	scribed to you?	42
81	How wrong do you think it is for someone your age to: take a	42
01	handgun to school?	43
82	How wrong do you think it is for someone your age to: steal anything?	43
83	How wrong do you think it is for someone your age to: pick a fight	
	with someone?	43
84	How wrong do you think it is for someone your age to: attack	
	someone with the idea of seriously hurting them?	44
85	How wrong do you think it is for someone your age to: stay away	
	from school all day when their parents think they are at school?	44
86	How wrong do you think it is for someone your age to: drink beer,	
	wine or hard liquor (for example, vodka, whiskey, or gin) regularly? .	44
87	How wrong do you think it is for someone your age to: smoke	
	cigarettes?	45
88	How wrong do you think it is for someone your age to: smoke	
	marijuana?	45

89	How wrong do you think it is for someone your age to: use prescription drugs or non-prescription drugs for the purpose of getting	
	high?	45
90	How wrong do you think it is for someone your age to: use synthetic marijuana (K2, spice) or bath salts?	46
91	How wrong do you think it is for someone your age to: use LSD,	
_	cocaine, amphetamines or another illegal drug?	46
92	How wrong do you think it is for someone your age to: use e-	
32	cigarettes, e-cigars or e-hookahs (vaping)?	46
93	At school during the past 12 months, did you receive help from the	70
33	resource teacher, speech therapist or other special education teacher?	47
94	How many times in the past year (12 months) have you: been	71
J 4	suspended from school?	47
95	How many times in the past year (12 months) have you: carried a	71
33	handgun?	47
96	How many times in the past year (12 months) have you: sold illegal	71
90	drugs?	48
97	How many times in the past year (12 months) have you: stolen or	70
31	tried to steal a motor vehicle such as a car or motorcycle?	48
98	How many times in the past year (12 months) have you: participated	10
50	in clubs, organizations or activities at school?	48
99	How many times in the past year (12 months) have you: been arrested?	49
100	How many times in the past year (12 months) have you: attacked	
	someone with the idea of seriously hurting them?	49
101	How many times in the past year (12 months) have you: been drunk	
	or high at school?	49
102	How many times in the past year (12 months) have you: taken a	
	handgun to school?	50
103	How many times in the past year (12 months) have you: used e-	
	cigarettes, e-cigars, or e-hookahs (vaping)?	50
104	Are you currently on probation, or assigned a probation officer with	
	Juvenile Court?	50
105	Have you ever belonged to a gang?	51
106	If you have ever belonged to a gang, did that gang have a name?	51
107	You are at a party at someone's house, and one of your friends offers	
	you a drink containing alcohol. What would you say or do?	51
108	How often do you attend religious services or activities?	52
109	· · · · · · · · · · · · · · · · · · ·	52
110	It is important to think before you act	52
111	Sometimes I think that life is not worth it	53
112	At times I think I am no good at all	53
113	All in all, I am inclined to think that I am a failure	53
114	In the past year, have you felt depressed or sad MOST days, even	
	if you felt okay sometimes?	54
115	It is all right to beat up people if they start the fight	54

116	I think it is okay to take something without asking if you can get away with it.	54
117	Where do you get the most information about living a drug and alcohol free life? Parents/guardians	55
118	Where do you get the most information about living a drug and alcohol free life? Friends	55
119	Where do you get the most information about living a drug and alcohol free life? Family members	55
120	Where do you get the most information about living a drug and alcohol free life? School	56
121	Where do you get the most information about living a drug and alcohol free life? Internet	56
122	Where do you get the most information about living a drug and alcohol free life? TV	56
123	Where do you get the most information about living a drug and alcohol free life? Social media	57
124	How much do you think people risk harming themselves (physically or in other ways) if they: smoked one or more packs of cigarettes	51
125	per day?	57
126	or in other ways) if they: try marijuana once or twice? How much do you think people risk harming themselves (physically	57
	or in other ways) if they: smoke marijuana once or twice a week?	58
127	How much do you think people risk harming themselves (physically or in other ways) if they: take one or two drinks of an alcoholic beverage (beer, wine, liquor) nearly every day?	58
128	How much do you think people risk harming themselves (physically or in other ways) if they: have five or more drinks of an alcoholic	
129	beverage once or twice a weekend?	58
	or in other ways) if they: use prescription drugs that are not prescribed to them?	59
130	How much do you think people risk harming themselves (physically or in other ways) if they: use non-prescription drugs to get high?	59
131	How much do you think people risk harming themselves (physically or in other ways) if they: use e-cigarettes, e-cigars, or e-hookahs? .	59
132	Have you ever used smokeless tobacco (chew, snuff, plug, dipping tobacco, or chewing tobacco)?	60
133	How often have you used smokeless tobacco during the past 30 days?	60
134	Have you ever smoked cigarettes?	60
135	How frequently have you smoked cigarettes during the past 30 days?	61
136	Which statement best describes rules about smoking inside your home or your family cars?	61
137	Have you ever used e-cigarettes, e-cigars, or e-hookahs (vaping)?	61

138	How frequently have you used e-cigarettes, e-cigars, or e-hookahs (vaping)?	62
139	During this school year, were you taught in any of your classes about	02
	the dangers of tobacco use?	62
140	During the past 12 months, have you participated in any community activities to discourage people your age from using cigarettes, chew-	
	ing tobacco, snuff, dip or cigars, e-cigarettes, e-cigars, or e-hookahs?	62
141	Think back over the last two weeks. How many times have you had five or more alcoholic drinks in a row?	63
142	During the past 30 days, how many times did you ride in a car or other vehicle driven by someone who had been drinking alcohol or using drugs to get high?	63
143	During the past 30 days, how many times did you drive a car or other vehicle when you had been drinking alcohol or using drugs to	
	get high?	63
144	If you drank alcohol (not just a sip or taste) in the past year, where did you usually drink it?	64
145	How do you feel about someone your age having one or two drinks of an alcoholic beverage nearly every day?	64
146	On how many occasions have you had alcoholic beverages (beer, wine or hard liquor) to drink in your lifetime - more than just a few	01
	sips?	64
147	On how many occasions have you drunk one of more drinks of an alcoholic beverage during the past 30 days?	65
148	On how many occasions have you used marijuana (grass, pot) or hashish (hash, hash oil) in your lifetime?	65
149	On how many occasions have you used marijuana (grass, pot) or hashish (hash, hash oil) during the past 30 days?	65
150	On how many occasions have you used LSD or other psychedelics in your lifetime?	66
151	On how many occasions have you used LSD or other psychedelics	
152	during the past 30 days?	66
153	On how many occasions have you used cocaine or crack during the past 30 days?	67
154	On how many occasions have you sniffed glue, breathed the contents of an aerosol spray can, or inhaled other gases or sprays, in order to	01
155	get high in your lifetime?	67
155	On how many occasions have you sniffed glue, breathed the contents of an aerosol spray can, or inhaled other gases or sprays, in order to	-
156	get high during the past 30 days?	67
156	On how many occasions have you used Pegaramide (peg, Peggy, etc.) in your lifetime?	68

157	On how many occasions have you used Pegaramide (peg, Peggy, etc.) during the past 30 days?	68
158	On how many occasions have you used synthetic marijuana (K2,	00
	spice) in your lifetime?	68
159	On how many occasions have you used synthetic marijuana (K2, spice) during the past 30 days?	69
160	On how many occasions have you used methamphetamines (meth, speed, crank, crystal meth) in your lifetime?	69
161	On how many occasions have you used methamphetamines (meth, speed, crank, crystal meth) in the past 30 days?	69
162	On how many occasions have you used other chemical products (bath salts, plant food, etc.) in your lifetime?	70
163	On how many occasions have you used other chemical products (bath salts, plant food, etc.) during the past 30 days?	70
164	On how many occasions have you used heroin or other opiates in	
165	your lifetime?	70
166	the past 30 days?	71
167	in your lifetime? On how many occasions have you used MDMA ('X', 'E', or ecstasy)	71
168	during the past 30 days? On how many occasions have you taken prescription drugs (such as	71
169	Valium, Xanax, Ritalin, Adderall, OxyContin, Tramadol, or sleeping pills) not prescribed to you in your lifetime?	72
	Valium, Xanax, Ritalin, Adderall, OxyContin, Tramadol, or sleeping pills) not prescribed to you during the past 30 days?	72
170	On how many occasions have you taken non-prescription medicines such as diet pills (for example, Dietac, Dexatrim or Prolamine), stay-awake pills (for example No-Doz, Vivarin, or Wake), or cough	
171	or cold medicines (robos, DXM, etc.) to get high in your lifetime? . On how many occasions have you taken non-prescription medicines	72
	such as diet pills (for example, Dietac, Dexatrim or Prolamine), stay-awake pills (for example No-Doz, Vivarin, or Wake), or cough or cold medicines (robos, DXM, etc.) to get high during the past	
172	30 days?	73
173	drinking alcoholic beverages during the past 30 days? On how many occasions have you drunk flavored alcoholic bev-	73
	erages, sometimes called 'alcopops' (like Mike's Hard Lemonade, Smirnoff Ice, Bacardi Breezers, etc.) in your lifetime?	73
174	On how many occasions have you drunk flavored alcoholic beverages, sometimes called 'alcopops' (like Mike's Hard Lemonade,	
	Smirnoff Ice, Bacardi Breezers, etc.) during the past 30 days?	74

175	If you smoked cigarettes (not just a puff or drag) in the past year, how did you usually get them?	. 74
176	If you used e-cigarettes, e-cigars, or e-hookahs (not just a puff or drag) in the past year, how did you usually get them? - I did not	
177	use e-cigarettes, e-cigars, or e-hookahs in the past year	. 75
	them in a store such as a convenience store, supermarket, discount store, or gas station	. 75
178	If you used e-cigarettes, e-cigars, or e-hookahs (not just a puff or drag) in the past year, how did you usually get them? - I got them on the Internet	. 75
179	If you used e-cigarettes, e-cigars, or e-hookahs (not just a puff or drag) in the past year, how did you usually get them? - I got them	75
180	at a store that sells electronic cigarettes, such as a "vape shop" If you used e-cigarettes, e-cigars, or e-hookahs (not just a puff or drag) in the past year, how did you usually get them? - I got them	. 75
181	from a family member	. 76
182	from a friend	. 76
183	got them for me	. 76
184	drag) in the past year, how did you usually get them? - I took them from a store or shop	. 76
185	drag) in the past year, how did you usually get them? - I got them some other way	. 77
	past year, how did you usually get it? - I did not use marijuana (grass, pot) in the past year	. 77
186	If you used marijuana (grass, pot) (not just a puff or drag) in the past year, how did you usually get it? - I bought it myself	. 77
187	If you used marijuana (grass, pot) (not just a puff or drag) in the past year, how did you usually get it? - I got it from someone at school	. 77
188	If you used marijuana (grass, pot) (not just a puff or drag) in the past year, how did you usually get it? - I got it from someone with	
189	a medical marijuana card	. 78
	sister	. 78

190	If you used marijuana (grass, pot) (not just a puff or drag) in the	
	past year, how did you usually get it? - I got it from another relative	78
191	If you used marijuana (grass, pot) (not just a puff or drag) in the	
	past year, how did you usually get it? - Other	78
192	If you drank alcohol (not just a sip or taste) in the past year, how	
	did you usually get it?	79
193	If you used prescription drugs or over the counter drugs without a	
	doctor telling you to use it or for the purpose of getting high, where	
	did you get these drugs? - Did not use	79
194	If you used prescription drugs or over the counter drugs without a	
	doctor telling you to use it or for the purpose of getting high, where	
	did you get these drugs? - Bought or took from store or shop	80
195	If you used prescription drugs or over the counter drugs without a	
	doctor telling you to use it or for the purpose of getting high, where	
	did you get these drugs? - Got from parents with permission	80
196	If you used prescription drugs or over the counter drugs without a	
	doctor telling you to use it or for the purpose of getting high, where	
107	did you get these drugs? - Got from home without permission	80
197	If you used prescription drugs or over the counter drugs without a	
	doctor telling you to use it or for the purpose of getting high, where	00
100	did you get these drugs? - Got from relative with permission	80
198	If you used prescription drugs or over the counter drugs without a	
	doctor telling you to use it or for the purpose of getting high, where	01
100	did you get these drugs? - Got from relative without permission	81
199	If you used prescription drugs or over the counter drugs without a	
	doctor telling you to use it or for the purpose of getting high, where	01
200	did you get these drugs? - Got from friend's home with permission . If you used prescription drugs or over the counter drugs without a	81
200	doctor telling you to use it or for the purpose of getting high, where	
	did you get these drugs? - Got from friend's home without permission	Ω1
201	If you used prescription drugs or over the counter drugs without a	01
201	doctor telling you to use it or for the purpose of getting high, where	
	did you get these drugs? - Got from friend at school	81
202	If you used prescription drugs or over the counter drugs without a	01
202	doctor telling you to use it or for the purpose of getting high, where	
	did you get these drugs? - Got from friend at party	82
203	If you used prescription drugs or over the counter drugs without a	-
	doctor telling you to use it or for the purpose of getting high, where	
	did you get these drugs? - Got from friend, elsewhere	82
204	If you used prescription drugs or over the counter drugs without a	
	doctor telling you to use it or for the purpose of getting high, where	
	did you get these drugs? - Got from internet sale	82
205	During the last month, about how many marijuana cigarettes, or	
	the equivalent, did you smoke a day, on the average?	83
	-	

206	How wrong do your friends feel it would be for YOU to: have one or two drinks of an alcoholic beverage nearly every day?	. 83
207	How wrong do your friends feel it would be for YOU to: smoke	. 03
	tobacco?	. 83
208	How wrong do your friends feel it would be for YOU to: smoke	
200	marijuana?	. 84
209	How wrong do your friends feel it would be for YOU to: use prescription drugs not prescribed to you?	. 84
210	How wrong would most adults (over 21) in your neighborhood think	. 04
	it is for kids your age: to use marijuana?	. 84
211	How wrong would most adults (over 21) in your neighborhood think	
	it is for kids your age: to drink alcohol?	. 85
212	How wrong would most adults (over 21) in your neighborhood think	
212	it is for kids your age: to smoke cigarettes?	. 85
213	How much do each of the following statements describe your neighborhood? crime and/or drug selling	. 85
214	How much do each of the following statements describe your neigh-	. 03
	borhood? fights	. 86
215	How much do each of the following statements describe your neigh-	
	borhood? lots of empty or abandoned buildings	. 86
216	How much do each of the following statements describe your neigh-	
017	borhood? lots of graffiti	
217	I feel safe in my neighborhood	. 87
218	caught by the police?	. 87
219	If a kid drank some beer, wine or hard liquor (for example, vodka,	. 01
	whiskey, or gin) in your neighborhood would he or she be caught by	
	the police?	. 87
220	If a kid carried a handgun in your neighborhood would he or she be	
001	caught by the police?	. 88
221	If you wanted to get some cigarettes, how easy would it be for you to get some?	. 88
222	If you wanted to get some beer, wine or hard liquor (for example,	. 00
	vodka, whiskey, or gin), how easy would it be for you to get some?	. 88
223	If you wanted to get a drug like cocaine, LSD, or amphetamines,	
	how easy would it be for you to get some?	. 89
224	If you wanted to get a handgun, how easy would it be for you to	
225	get one?	. 89
225	If you wanted to get some marijuana, how easy would it be for you to get some?	. 89
226	If you wanted to get prescription drugs for the purpose of getting	. 09
220	high, how easy would it be for you to get some?	. 90
227	If you wanted to get synthetic marijuana such as K2 or chemical	
	products such as bath salts to get high, how easy would it be for	
	you to get some?	. 90

228	If you wanted to get steroids to use or to enhance athletic performance, how easy would it be for you to get some?	90
229	If you wanted to get e-cigarettes, e-cigars, or e-hookahs, how easy	
230	would it be for you to get some?	91
231	prevention programs or seen any alcohol prevention messages in your school or community? Yes, a school-based program focused on preventing underage drinking and/or drinking and driving During the past 12 months, have you participated in any alcohol prevention programs or seen any alcohol prevention messages in your school or community? Yes, a community-based program focused	91
232	on preventing underage drinking and/or drinking and driving (for example, through your church or temple or through youth groups like Boys and Girls Club or 4-H). During the past 12 months, have you participated in any alcohol prevention programs or seen any alcohol prevention messages in your school or community? Yes, a media campaign addressing underage	91
233	drinking and/or drinking and driving (for example, newspaper ads, posters, pamphlets, radio, TV)	92
	prevention programs or seen any alcohol prevention messages in your school or community? No	92
234	or two drinks of an alcoholic beverate nearly every day?	92
235	How wrong do your parents feel it would be for YOU to: smoke tobacco?	92
236	How wrong do your parents feel it would be for YOU to: smoke marijuana?	93
237	How wrong do your parents feel it would be for YOU to: use prescription drugs not prescribed to you?	93
238	How wrong do your parents feel it would be for YOU to: steal something?	93
239	How wrong do your parents feel it would be for YOU to: draw graffiti, write things, or draw pictures on buildings or other property (without the owner's permission)?	
240	How wrong do your parents feel it would be for YOU to: pick a	
241	fight with someone?	94
242	they live with you	94
242243	The rules in my family are clear. People in my family have serious arguments about the same things,	95
	and often insult or yell at each other	95

244	When I am not at home, one of my parents knows where I am and	
	who I am with.	95
245	My family has clear rules about alcohol and drug use	96
246	If you skipped school would you be caught by your parents?	96
247	My parents ask if I've gotten my homework done	96
248	Would your parents know if you did not come home on time?	97
249	Do you know how to properly dispose of leftover prescription drugs?	97
250	Have any of your brothers or sisters ever: drunk beer, wine or hard	
	liquor (for example, vodka, whiskey or gin)?	97
251	Have any of your brothers or sisters ever: smoked marijuana?	97
252	Have any of your brothers or sisters ever: smoked cigarettes?	98
253	Have any of your brothers or sisters ever: taken a handgun to school?	98
254	Have any of your brothers or sisters ever: been suspended or expelled	
	from school?	98
255	Have any of your brothers or sisters ever: used e-cigarettes, e-cigars	
	or e-hookahs (vaping)?	98
256	Have any of your brothers or sisters ever: used prescription drugs	
	not prescribed to him/her?	99
257	Have you changed homes in the past year (the last 12 months)?	99
258	How many times have you changed homes since kindergarten?	99
259	Have you changed schools (including changing from elementary to	
	middle and middle to high school) in the past year?	99
260	How many times have you changed schools since kindergarten (in-	
	cluding changing from elementary to middle and middle to high	
	school)?	.00
261	Has anyone in your family ever had severe alcohol or drug problems? 1	.00
262	About how many adults (over 21) have you known personally who	
	in the past year have: used marijuana, crack, cocaine, or other drugs?1	.00
263	About how many adults (over 21) have you known personally who	
	in the past year have: sold or dealt drugs?	.01
264	About how many adults (over 21) have you known personally who	
	in the past year have: done other things that could get them in	
	trouble with the police, like stealing, selling stolen goods, mugging	
		01
265	About how many adults (over 21) have you known personally who	
	in the past year have: gotten drunk or high?	01
266	How honest were you in filling out this survey?	.02

List of Figures

1	Grade Chart .															12
2	Gender Chart															13
3	Age Chart															14

1 INTRODUCTION

This report was generated from data collected on the 2019 Arkansas Prevention Needs Assessment Student Survey. This report contains basic frequency tables of all data collected and graphs on the selected demographic variables of grade, gender and age.

Questions regarding the information found in this report can be directed to:

International Survey Associates dba Pride Surveys

Mr. Jay Gleaton 2140 Newmarket Parkway Suite 116 Marietta, GA 30067

Telephone: (800) 279-6361 Fax: (770) 726-9327

Website: http://www.pridesurveys.com

Grade Chart

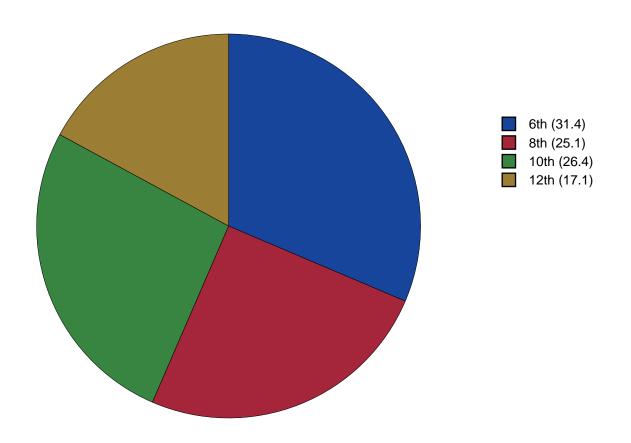


Figure 1: Grade Chart

Gender Chart

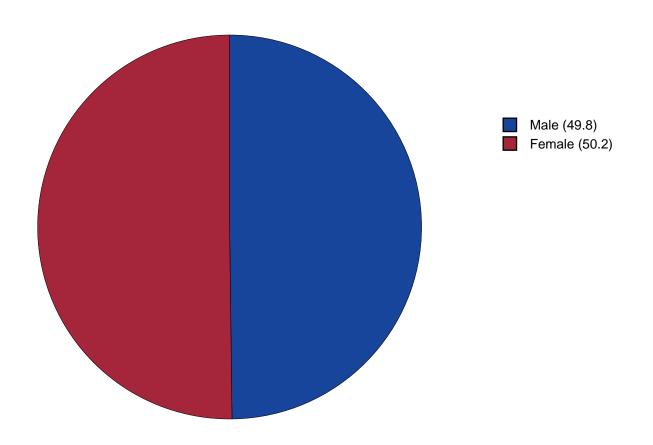


Figure 2: Gender Chart

Age Chart

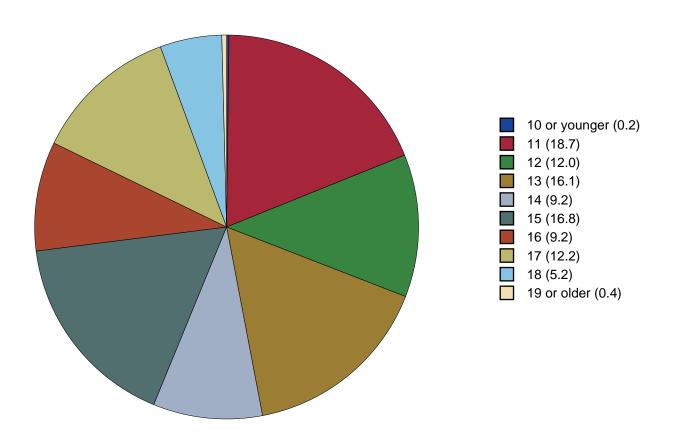


Figure 3: Age Chart

2 PERCENTAGE TABLES

The following tables contain frequency distribution detailing how your students responded to each question on the survey. The tables appear in the same order as the questions on the survey. The tables include breakdowns by grade level as well as overall percentages. The *N* of *Valid* row is a frequency count of the number of valid responses to each question for each grade and overall. The *N* of *Miss* row is a frequency count of the number of invalid(marked more than one response) or missing (i.e. did not respond) responses to each question for each grade and overall.

For the questions that allowed more than one response (i.e. race, live with, etc.) each response becomes a separate table. If a student did not mark the response, that was counted as a NO response, and if they did mark the response, that was counted as a YES response. Since a non response is a valid response for these questions, the *N of Miss* will always be zero for these questions.

Table 1: Gender

Response	6	8	10	12	Total	
Male	50.6	51.1	48.7	47.9	49.8	
Female	49.4	48.9	51.3	52.1	50.2	
N of Valid	2470	1926	1986	1269	7651	
N of Miss	63	101	147	112	423	

Table 2: Age

Response	6	8	10	12	Total	
10 or younger	0.5	0.0	0.0	0.0	0.2	
11 59	9.8	0.0	0.0	0.0	18.7	
12 38	8.0	0.5	0.0	0.0	12.0	
13	1.7	61.8	0.0	0.0	16.1	
14	0.0	36.3	0.4	0.0	9.2	
15	0.0	1.3	62.3	0.1	16.8	
16	0.0	0.0	34.5	0.6	9.2	
17	0.0	0.0	2.5	67.2	12.2	
18	0.0	0.0	0.2	30.0	5.2	
19 or older	0.0	0.0	0.0	2.1	0.4	
N of Valid 25	515	2021	2122	1375	8033	
N of Miss	18	6	11	6	41	

Table 3: Are you Hispanic or Latino?

Response	6	8	10	12	Total	
No	68.9	62.7	64.7	62.7	65.1	
Yes	31.1	37.3	35.3	37.3	34.9	
N of Valid	2437	1990	2105	1356	7888	
N of Miss	96	37	28	25	186	

Table 4: What is your race? Black or African American

Response	6	8	10	12	Total	
No	92.7	94.6	94.0	94.8	93.9	
Yes	7.3	5.4	6.0	5.2	6.1	
N of Valid	2453	1935	2051	1308	7747	
N of Miss	0	0	0	0	0	

Table 5: What is your race? Asian

Response	6	8	10	12	Total	
No 96.	.7	96.7	96.6	95.5	96.5	
Yes 3.	.3	3.3	3.4	4.5	3.5	
N of Valid 245	53 1	1935	2051	1308	7747	
N of Miss	0	0	0	0	0	

Table 6: What is your race? American Indian

Response	6	8	10	12	Total	
No	93.2	94.8	95.6	95.9	94.7	
Yes	6.8	5.2	4.4	4.1	5.3	
N of Valid	2453	1935	2051	1308	7747	
N of Miss	0	0	0	0	0	

Table 7: What is your race? Alaska Native

Response	6	8	10	12	Total	
No	99.6	99.7	99.8	99.6	99.7	
Yes	0.4	0.3	0.2	0.4	0.3	
N of Valid	2453	1935	2051	1308	7747	
N of Miss	0	0	0	0	0	

Table 8: What is your race? White

Response	6	8	10	12	Total	
No	41.2	46.7	37.8	35.0	40.6	
Yes	58.8	53.3	62.2	65.0	59.4	
N of Valid	2453	1935	2051	1308	7747	
N of Miss	0	0	0	0	0	

Table 9: What is your race? Native Hawaiian or Other Pacific Islander

Response	6	8	10	12	Total	
No	95.5	90.7	93.1	90.9	92.9	
Yes	4.5	9.3	6.9	9.1	7.1	
N of Valid	2453	1935	2051	1308	7747	
N of Miss	0	0	0	0	0	

Table 10: What is your race? Other

Response	6	8	10	12	Total	
No	66.9	63.6	73.0	78.4	69.6	
Yes	33.1	36.4	27.0	21.6	30.4	
N of Valid	2453	1935	2051	1308	7747	
N of Miss	0	0	0	0	0	

Table 11: What is the highest level of schooling completed by your mother or father?

Response	6	8	10	12	Total
Completed grade school or less	3.5	4.3	5.3	8.6	5.1
Some high school	4.2	7.3	13.1	19.0	9.9
Completed high school	8.7	15.1	17.8	18.5	14.4
Some college	6.8	9.4	10.7	11.0	9.2
Completed college	18.8	19.0	22.9	19.7	20.1
Graduate or professional school after col-	14.3	11.0	11.7	10.1	12.1
lege					
Don't know	41.6	31.1	16.1	10.2	26.8
Does not apply	1.9	2.7	2.3	2.8	2.4
N of Valid	2473	1997	2113	1371	7954
N of Miss	60	30	20	10	120

Table 12: Think of where you live most of the time. Which of the following people live there with you? Mother

Response	6	8	10	12	Total	
No	9.4	11.6	12.3	13.6	11.5	
Yes	90.6	88.4	87.7	86.4	88.5	
N of Valid	2519	2020	2130	1374	8043	
N of Miss	0	0	0	0	0	

Table 13: Think of where you live most of the time. Which of the following people live there with you? Stepmother

Response	6	8	10	12	Total	
No	94.8	94.9	93.9	96.3	94.9	
Yes	5.2	5.1	6.1	3.7	5.1	
N of Valid	2519	2020	2130	1374	8043	
N of Miss	0	0	0	0	0	

Table 14: Think of where you live most of the time. Which of the following people live there with you? Foster Mother

Response	6	8	10	12	Total	
No	99.4	99.7	99.8	99.8	99.6	
Yes	0.6	0.3	0.2	0.2	0.4	
N of Valid	2519	2020	2130	1374	8043	
N of Miss	0	0	0	0	0	

Table 15: Think of where you live most of the time. Which of the following people live there with you? Grandmother

Response	6	8	10	12	Total	
No	87.6	88.4	89.8	92.1	89.2	
Yes	12.4	11.6	10.2	7.9	10.8	
N of Valid	2519	2020	2130	1374	8043	
N of Miss	0	0	0	0	0	

Table 16: Think of where you live most of the time. Which of the following people live there with you? Aunt

Response	6	8	10	12	Total	
No	93.4	93.0	95.3	95.1	94.1	
Yes	6.6	7.0	4.7	4.9	5.9	
N of Valid	2519	2020	2130	1374	8043	
N of Miss	0	0	0	0	0	

Table 17: Think of where you live most of the time. Which of the following people live there with you? Father

Response	6	8	10	12	Total	
No	29.7	33.8	35.1	37.3	33.4	
Yes	70.3	66.2	64.9	62.7	66.6	
N of Valid	2519	2020	2130	1374	8043	
N of Miss	0	0	0	0	0	

Table 18: Think of where you live most of the time. Which of the following people live there with you? Stepfather

Response	6	8	10	12	Total	
No	88.4	86.5	87.5	86.2	87.3	
Yes	11.6	13.5	12.5	13.8	12.7	
N of Valid	2519	2020	2130	1374	8043	
N of Miss	0	0	0	0	0	

Table 19: Think of where you live most of the time. Which of the following people live there with you? Foster Father

Response	6	8	10	12	Total	
No	99.5	99.7	99.8	99.9	99.7	
Yes	0.5	0.3	0.2	0.1	0.3	
N of Valid	2519	2020	2130	1374	8043	
N of Miss	0	0	0	0	0	

Table 20: Think of where you live most of the time. Which of the following people live there with you? Grandfather

Response	6	8	10	12	Total	
No	93.2	93.2	94.3	96.3	94.0	
Yes	6.8	6.8	5.7	3.7	6.0	
N of Valid	2519	2020	2130	1374	8043	
N of Miss	0	0	0	0	0	

Table 21: Think of where you live most of the time. Which of the following people live there with you? Uncle

Response	6	8	10	12	Total	
No	93.3	93.2	94.7	96.0	94.1	
Yes	6.7	6.8	5.3	4.0	5.9	
N of Valid	2519	2020	2130	1374	8043	
N of Miss	0	0	0	0	0	

Table 22: Think of where you live most of the time. Which of the following people live there with you? Other Adults

Response	6	8	10	12	Total
No	96.6	96.4	97.7	97.2	97.0
Yes	3.4	3.6	2.3	2.8	3.0
N of Valid	2519	2020	2130	1374	8043
N of Miss	0	0	0	0	0

Table 23: Think of where you live most of the time. Which of the following people live there with you? Brother(s)

Response	6	8	10	12	Total	
No	46.3	46.2	48.8	49.3	47.4	
Yes	53.7	53.8	51.2	50.7	52.6	
N of Valid	2519	2020	2130	1374	8043	
N of Miss	0	0	0	0	0	

Table 24: Think of where you live most of the time. Which of the following people live there with you? Stepbrother(s)

Response	6	8	10	12	Total	
No	95.0	95.1	95.0	96.0	95.2	
Yes	5.0	4.9	5.0	4.0	4.8	
N of Valid	2519	2020	2130	1374	8043	
N of Miss	0	0	0	0	0	

Table 25: Think of where you live most of the time. Which of the following people live there with you? Sister(s)

Response	6	8	10	12	Total	
No	47.9	48.6	49.9	53.6	49.6	
Yes	52.1	51.4	50.1	46.4	50.4	
N of Valid	2519	2020	2130	1374	8043	
N of Miss	0	0	0	0	0	

Table 26: Think of where you live most of the time. Which of the following people live there with you? Stepsister(s)

Response	6	8	10	12	Total
No	95.2	95.0	95.6	97.3	95.6
Yes	4.8	5.0	4.4	2.7	4.4
N of Valid	2519	2020	2130	1374	8043
N of Miss	0	0	0	0	0

Table 27: Think of where you live most of the time. Which of the following people live there with you? Other Children

Response	6	8	10	12	Total	
No 94	4.8	94.3	94.6	94.8	94.6	
Yes	5.2	5.7	5.4	5.2	5.4	
N of Valid 25	519	2020	2130	1374	8043	
N of Miss	0	0	0	0	0	

Table 28: In my school, students have lots of chances to help decide things like class activities and rules.

Response	6	8	10	12	Total
NO!	7.4	6.3	6.8	10.9	7.6
no	32.6	31.5	29.6	28.8	30.9
yes	51.7	53.9	50.8	46.8	51.2
YES!	8.3	8.3	12.7	13.4	10.4
N of Valid	2457	1990	2088	1352	7887
N of Miss	76	37	45	29	187

Table 29: Teachers ask me to work on special classroom projects.

Response	6	8	10	12	Total	
NO!	7.3	8.2	8.5	8.5	8.1	
no	44.6	44.7	42.1	37.4	42.7	
yes	39.8	40.7	41.3	44.9	41.3	
YES!	8.4	6.3	8.1	9.2	7.9	
N of Valid	2410	1953	2048	1330	7741	
N of Miss	123	74	85	51	333	

Table 30: My teacher(s) notices when I am doing a good job and lets me know about it.

Response	6	8	10	12	Total	
NO!	3.3	4.8	7.7	8.8	5.8	
no	16.5	26.1	28.8	26.8	24.0	
yes	56.1	52.3	50.4	49.9	52.6	
YES!	24.1	16.8	13.1	14.5	17.7	
N of Valid	2373	1953	2049	1328	7703	
N of Miss	160	74	84	53	371	

Table 31: There are lots of chances for students in my school to get involved in sports, clubs, and other school activities outside of class.

Response	6	8	10	12	Total	
NO!	1.4	1.4	1.8	2.6	1.7	
no	8.1	6.4	6.0	8.0	7.1	
yes	42.1	46.1	41.0	47.3	43.7	
YES!	48.5	46.1	51.2	42.1	47.5	
N of Valid	2445	1991	2074	1336	7846	
N of Miss	88	36	59	45	228	

Table 32: There are lots of chances for students in my school to talk with a teacher one-on-one.

Response	6	8	10	12	Total	
NO!	2.3	2.6	3.4	4.8	3.1	
no	13.9	16.6	17.7	17.9	16.3	
yes	49.7	55.0	55.3	54.8	53.4	
YES!	34.2	25.8	23.6	22.5	27.2	
N of Valid	2441	1988	2079	1344	7852	
N of Miss	92	39	54	37	222	

Table 33: I feel safe at my school.

Response	6	8	10	12	Total	
NO!	3.2	3.4	5.5	6.5	4.4	
no	8.0	13.1	14.1	14.1	12.0	
yes	43.4	58.0	59.8	59.8	54.2	
YES!	45.4	25.5	20.5	19.7	29.4	
N of Valid	2432	1976	2071	1333	7812	
N of Miss	101	51	62	48	262	

Table 34: The school lets my parents know when I have done something well.

Response	6	8	10	12	Total	
NO!	7.7	15.3	21.7	27.1	16.7	
no	36.5	46.2	44.7	42.7	42.2	
yes	41.4	30.3	26.7	25.3	31.9	
YES!	14.3	8.2	6.9	5.0	9.2	
N of Valid	2419	1976	2063	1341	7799	
N of Miss	114	51	70	40	275	

Table 35: My teachers praise me when I work hard in school.

Response	6	8	10	12	Total	
NO!	7.7	11.0	13.0	14.9	11.2	
no	31.4	42.2	43.4	41.0	39.0	
yes	47.8	37.7	36.0	37.1	40.2	
YES!	13.2	9.1	7.7	7.1	9.6	
N of Valid	2393	1956	2061	1333	7743	
N of Miss	140	71	72	48	331	

Table 36: Are your school grades better than the grades of most students in your class?

Response	6	8	10	12	Total	
NO!	6.7	6.8	10.1	6.0	7.5	
no	33.0	34.3	34.1	31.3	33.3	
yes	45.9	47.3	43.6	47.9	46.0	
YES!	14.3	11.6	12.2	14.8	13.2	
N of Valid	2394	1969	2069	1339	7771	
N of Miss	139	58	64	42	303	

Table 37: I have lots of chances to be part of class discussions or activities.

Response	6	8	10	12	Total	
NO!	2.5	2.1	2.6	3.1	2.5	
no	11.5	14.4	13.0	15.8	13.4	
yes	51.5	61.8	65.3	65.2	60.1	
YES!	34.5	21.7	19.1	15.9	24.0	
N of Valid	2429	1968	2065	1340	7802	
N of Miss	104	59	68	41	272	

Table 38: Now thinking back over the past year in school, how often did you: enjoy being in school?

Response	6	8	10	12	Total	
Never	5.9	7.4	9.7	8.8	7.8	
Seldom	11.5	16.0	17.3	18.4	15.3	
Sometimes	33.0	37.3	38.8	40.7	37.0	
Often	27.5	27.1	24.8	24.7	26.2	
Almost always	22.1	12.2	9.4	7.4	13.7	
N of Valid	2460	1987	2071	1347	7865	
N of Miss	73	40	62	34	209	

Table 39: Now thinking back over the past year in school, how often did you: hate being in school?

Response	6	8	10	12	Total	
Never	12.2	7.1	4.6	3.4	7.4	
Seldom	31.9	21.5	17.9	19.1	23.4	
Sometimes	31.2	37.6	39.9	41.3	36.8	
Often	14.4	20.6	23.8	23.0	19.9	
Almost always	10.4	13.1	13.9	13.4	12.5	
N of Valid	2444	1964	2058	1333	7799	
N of Miss	89	63	75	48	275	

Table 40: Now thinking back over the past year in school, how often did you: try to do your best work in school?

Response	6	8	10	12	Total		
Never	0.7	0.6	1.1	0.8	0.8		
Seldom	1.5	3.1	3.3	3.5	2.7		
Sometimes	8.5	15.7	18.7	22.7	15.4		
Often	23.4	35.0	38.1	38.6	32.8		
Almost always	65.9	45.7	38.8	34.4	48.3		
N of Valid	2454	1984	2071	1344	7853		
N of Miss	79	43	62	37	221		

Table 41: How often do you feel that the school work you are assigned is meaningful and important?

Response	6	8	10	12	Total	
Never	3.5	5.2	7.3	7.5	5.6	
Seldom	9.1	19.0	25.0	26.8	18.8	
Sometimes	28.6	38.0	41.4	41.7	36.6	
Often	34.0	27.3	19.5	19.1	25.9	
Almost always	24.8	10.5	6.9	4.8	13.1	
N of Valid	2459	1985	2079	1345	7868	
N of Miss	74	42	54	36	206	

Table 42: Putting them all together, what were your grades like last year?

Response	6	8	10	12	Total	
Mostly F's	1.5	0.9	1.6	0.7	1.2	
Mostly D's	2.3	3.1	4.0	3.6	3.2	
Mostly C's	10.1	13.9	18.3	20.2	15.0	
Mostly B's	36.7	40.7	36.7	39.8	38.3	
Mostly A's	49.4	41.5	39.3	35.7	42.4	
N of Valid	2441	1995	2082	1345	7863	
N of Miss	92	32	51	36	211	

Table 43: How important do you think the things you are learning in school are going to be for your later life?

Response	6	8	10	12	Total	
Very important	36.8	19.2	11.4	9.9	21.0	
Quite important	32.0	26.8	18.6	18.1	24.8	
Fairly important	21.0	31.7	34.9	35.1	29.8	
Slightly important	8.3	18.5	28.1	29.3	19.7	
Not at all important	2.0	3.7	7.0	7.5	4.7	
N of Valid	2456	1986	2080	1341	7863	
N of Miss	77	41	53	40	211	

Table 44: During the LAST FOUR WEEKS how many whole days of school have you missed because you skipped or "cut"?

Response	6	8	10	12	Total	
None	61.0	61.8	61.0	48.6	59.1	
1	14.0	13.3	12.7	13.0	13.3	
2	9.2	8.2	8.6	11.4	9.2	
3	6.5	7.0	6.9	10.1	7.4	
4-5	6.6	6.9	5.9	8.7	6.8	
6-10	1.7	1.8	3.4	5.4	2.8	
11 or more	1.1	0.9	1.6	2.7	1.4	
N of Valid	2466	1994	2084	1349	7893	
N of Miss	67	33	49	32	181	

Table 45: What are the chances you would be seen as cool if you: smoked cigarettes?

Response	6	8	10	12	Total
No or very little chance	89.2	75.8	80.1	75.4	81.0
Little chance	6.0	11.8	11.5	13.6	10.2
Some chance	2.8	7.3	4.8	6.4	5.
Pretty good chance	1.3	4.0	2.3	2.9	2
Very good chance	0.7	1.1	1.4	1.7	
N of Valid	2399	1944	2062	1326	
N of Miss	134	83	71	55	

Table 46: What are the chances you would be seen as cool if you: worked hard at school?

Response	6	8	10	12	Total
No or very little chance	6.3	11.8	10.7	9.8	9.4
Little chance	9.7	15.4	14.8	14.8	13.3
Some chance	19.4	25.6	28.4	28.9	25.0
Pretty good chance	33.3	28.9	29.2	30.1	30.6
Very good chance	31.3	18.4	17.0	16.3	21.7
N of Valid	2379	1905	2026	1292	7602
N of Miss	154	122	107	89	472

Table 47: What are the chances you would be seen as cool if you: began drinking alcoholic beverages regularly, that is, at least once or twice a month?

Response	6	8	10	12	Total	
No or very little chance	85.5	67.7	60.4	51.7	68.5	
Little chance	7.8	12.5	14.0	14.8	11.8	
Some chance	3.7	10.9	13.9	15.4	10.2	
Pretty good chance	1.8	6.3	8.5	12.6	6.6	
Very good chance	1.1	2.6	3.3	5.5	2.8	
N of Valid	2380	1925	2050	1320	7675	
N of Miss	153	102	83	61	399	

Table 48: What are the chances you would be seen as cool if you: defended someone who was being bullied?

Response	6	8	10	12	Total	
No or very little chance	9.5	14.3	13.0	14.4	12.4	
Little chance	10.9	16.0	14.2	13.5	13.5	
Some chance	20.9	26.1	25.6	29.3	24.9	
Pretty good chance	27.9	25.5	27.6	26.8	27.0	
Very good chance	30.7	18.1	19.6	16.0	22.1	
N of Valid	2387	1926	2051	1316	7680	
N of Miss	146	101	82	65	394	

Table 49: What are the chances you would be seen as cool if you: smoked marijuana?

Response	6	8	10	12	Total
No or very little chance	87.8	64.8	57.8	49.1	67.4
Little chance	5.8	9.8	10.6	11.5	9.1
Some chance	3.3	9.3	12.6	15.5	9.4
Pretty good chance	2.0	9.6	10.4	12.1	7.9
Very good chance	1.1	6.5	8.6	11.8	6
N of Valid	2389	1935	2047	1326	-
N of Miss	144	92	86	55	

Table 50: What are the chances you would be seen as cool if you: carried a handgun?

Response	6	8	10	12	Total	
No or very little chance	86.3	75.7	79.5	78.2	80.4	
Little chance	6.8	11.0	9.7	10.8	9.3	
Some chance	3.4	7.0	5.7	5.5	5.3	
Pretty good chance	1.8	3.2	2.7	2.9	2.6	
Very good chance	1.8	3.1	2.4	2.6	2.4	
N of Valid	2375	1933	2047	1319	7674	
N of Miss	158	94	86	62	400	

Table 51: What are the chances you would be seen as cool if you: used e-cigarettes, e-cigars or e-hookahs (vaping)?

Response	6	8	10	12	Total
No or very little chance	85.1	62.5	57.1	53.2	66.5
Little chance	7.1	10.8	11.6	10.5	9.8
Some chance	3.7	9.8	11.0	12.8	8.7
Pretty good chance	2.4	8.7	11.4	13.3	8.2
Very good chance	1.8	8.3	8.9	10.3	6.8
N of Valid	2382	1917	2047	1317	7663
N of Miss	151	110	86	64	411

Table 52: What are the chances you would be seen as cool if you: bullied someone or cyber bullied someone?

Response	6	8	10	12	Total
No or very little chance	85.1	62.5	57.1	53.2	66.5
Little chance	7.1	10.8	11.6	10.5	9.8
Some chance	3.7	9.8	11.0	12.8	8.7
Pretty good chance	2.4	8.7	11.4	13.3	8.2
Very good chance	1.8	8.3	8.9	10.3	6.8
N of Valid	2382	1917	2047	1317	7663
N of Miss	151	110	86	64	411

Table 53: Think of your four best friends (the friends you feel closest to). In the past year (12 months), how many of your best friends have: participated in clubs, organizations or activities at school?

Response	6	8	10	12	Total	
0	12.9	13.6	14.4	16.4	14.1	
1	11.6	10.7	10.8	11.7	11.2	
2	18.8	20.2	18.5	17.6	18.9	
3	18.6	19.0	16.9	16.0	17.8	
4	38.1	36.5	39.4	38.2	38.1	
N of Valid	2380	1939	2054	1326	7699	
N of Miss	153	88	79	55	375	

Table 54: Think of your four best friends (the friends you feel closest to). In the past year (12 months), how many of your best friends have: smoked cigarettes?

Response	6	8	10	12	Total
0	95.8	85.5	83.6	74.8	86.4
1	2.5	7.8	9.4	12.5	7.4
2	0.9	3.7	3.2	5.3	3.
3	0.4	1.3	1.8	3.7] 1
4	0.3	1.8	1.9	3.6	
N of Valid	2348	1880	2017	1310	
N of Miss	185	147	116	71	

Table 55: Think of your four best friends (the friends you feel closest to). In the past year (12 months), how many of your best friends have: tried beer, wine or hard liquor (for example, vodka, whiskey, or gin) when their parents didn't know about it?

Response	6	8	10	12	Total		
0	88.7	69.4	56.9	46.6	68.1		
1	6.4	13.4	15.4	14.1	11.9		
2	2.6	6.9	10.3	13.2	7.6		
3	1.2	4.9	6.6	8.5	4.8		
4	1.1	5.4	10.8	17.6	7.6		
N of Valid	2385	1940	2048	1322	7695		
N of Miss	148	87	85	59	379		

Table 56: Think of your four best friends (the friends you feel closest to). In the past year (12 months), how many of your best friends have: used e-cigarettes, e-cigars, or e-hookahs?

Response	6	8	10	12	Total
0	93.9	73.2	62.0	51.8	73.0
1	3.4	10.7	12.4	14.8	9.6
2	1.3	6.7	9.2	10.5	6
3	0.7	4.1	6.0	7.3	
4	0.7	5.3	10.3	15.6	
N of Valid	2387	1936	2052	1322	
N of Miss	146	91	81	59	

Table 57: Think of your four best friends (the friends you feel closest to). In the past year (12 months), how many of your best friends have: used marijuana?

Response	6	8	10	12	Total
0	96.3	77.8	65.0	50.0	75.4
1	2.4	9.1	13.6	16.5	9.5
2	0.7	4.4	7.2	10.5	5.0
3	0.2	3.8	5.1	7.1	
4	0.4	4.9	9.1	15.9	
N of Valid	2382	1935	2045	1319	
N of Miss	151	92	88	62	

Table 58: Think of your four best friends (the friends you feel closest to). In the past year (12 months), how many of your best friends have: used prescription drugs or non-prescription drugs for the purpose of getting high?

Response	6	8	10	12	Total
0	96.6	86.2	83.7	83.7	88.3
1	2.1	7.4	8.4	7.7	6.1
2	0.6	3.3	3.1	3.2	2.4
3	0.5	1.3	1.7	1.4	1.3
4	0.3	1.8	3.1	4.0	
N of Valid	2384	1926	2048	1318	7
N of Miss	149	101	85	63	3

Table 59: Think of your four best friends (the friends you feel closest to). In the past year (12 months), how many of your best friends have: used synthetic marijuana (K2, spice) or bath salts?

Response	6	8	10	12	Total
0	98.0	94.7	93.4	92.9	95.1
1	0.9	2.6	3.7	3.7	2
2	0.6	1.5	1.2	1.0	
3	0.3	0.6	0.7	0.6	
4	0.2	0.6	1.0	1.8	
N of Valid	2378	1930	2050	1319	
N of Miss	155	97	83	62	

Table 60: Think of your four best friends (the friends you feel closest to). In the past year (12 months), how many of your best friends have: used LSD, cocaine, amphetamines, or other illegal drugs?

Response	6	8	10	12	Total
0	98.6	93.6	90.6	85.5	93.0
1	0.7	3.8	5.2	7.8	3.9
2	0.4	1.2	1.8	3.4	1
3	0.2	0.6	0.7	1.0	
4	0.1	0.8	1.7	2.3	
N of Valid	2381	1932	2047	1323	
N of Miss	152	95	86	58	

Table 61: Think of your four best friends (the friends you feel closest to). In the past year (12 months), how many of your best friends have: been bullied?

Response	6	8	10	12	Total	
0	45.3	55.5	60.5	69.1	56.0	
1	26.3	21.3	18.6	14.8	21.0	
2	13.9	12.2	10.1	9.4	11.7	
3	6.3	5.1	4.1	3.0	4.8	
4	8.2	5.8	6.7	3.7	6.4	
N of Valid	2378	1930	2054	1322	7684	
N of Miss	155	97	79	59	390	

Table 62: Think of your four best friends (the friends you feel closest to). In the past year (12 months), how many of your best friends have: been suspended from school?

Response	6	8	10	12	Total	
0	75.5	63.0	73.7	81.0	72.8	
1	14.7	18.9	13.5	10.3	14.7	
2	5.3	9.4	6.0	4.2	6.3	
3	2.1	3.7	3.1	1.7	2.7	
4	2.4	4.9	3.7	2.9	3.4	
N of Valid	2376	1924	2050	1323	7673	
N of Miss	157	103	83	58	401	

Table 63: Think of your four best friends (the friends you feel closest to). In the past year (12 months), how many of your best friends have: carried a handgun?

Response	6	8	10	12	Total
0	95.2	93.3	93.8	93.0	94.0
1	2.6	4.1	3.3	3.6	3.3
2	1.1	1.6	1.3	1.1	1.3
3	0.5	0.6	0.6	0.9	0.6
4	0.6	0.5	1.0	1.4	0.8
N of Valid	2383	1935	2049	1319	76
N of Miss	150	92	84	62	38

Table 64: Think of your four best friends (the friends you feel closest to). In the past year (12 months), how many of your best friends have: sold illegal drugs?

Response	6	8	10	12	Total
0	98.7	92.8	89.9	87.9	93.0
1	0.8	4.5	5.1	6.4	3.8
2	0.3	1.2	2.5	2.8	1.5
3	0.0	0.6	1.0	1.4	0.7
4	0.2	0.8	1.6	1.5	0.9
N of Valid	2379	1930	2051	1322	7682
N of Miss	154	97	82	59	392

Table 65: Think of your four best friends (the friends you feel closest to). In the past year (12 months), how many of your best friends have: regularly attended religious services?

Response	6	8	10	12	Total	
0	43.8	36.9	32.1	36.7	37.7	
1	12.1	16.1	17.5	18.4	15.6	
2	14.1	16.0	19.0	20.0	16.9	
3	12.6	14.3	12.8	12.7	13.1	
4	17.4	16.7	18.7	12.1	16.7	
N of Valid	2314	1915	2040	1320	7589	
N of Miss	219	112	93	61	485	

Table 66: Think of your four best friends (the friends you feel closest to). In the past year (12 months), how many of your best friends have: stolen or tried to steal a motor vehicle such as a car or motorcycle?

Response	6	8	10	12	Total
0	97.6	94.4	94.3	95.0	95.5
1	1.5	3.9	3.4	2.9	2
2	0.4	1.0	1.1	0.9	
3	0.1	0.1	0.5	0.4	
4	0.3	0.6	0.7	0.8	
N of Valid	2383	1919	2039	1313	
N of Miss	150	108	94	68	

Table 67: Think of your four best friends (the friends you feel closest to). In the past year (12 months), how many of your best friends have: been arrested?

Response	6	8	10	12	Total
0	97.1	89.9	90.2	90.8	92.4
1	2.0	6.6	5.6	5.7	4.8
2	0.4	2.3	1.9	1.6	1.5
3	0.3	0.7	0.7	0.7	0.6
4	0.2	0.5	1.6	1.2	0.8
N of Valid	2384	1933	2045	1322	768
N of Miss	149	94	88	59	390

Table 68: Think of your four best friends (the friends you feel closest to). In the past year (12 months), how many of your best friends have: dropped out of school?

Response	6	8	10	12	Total	
0	96.4	96.3	94.8	91.1	95.0	
1	2.2	2.3	3.3	5.6	3.1	
2	0.7	0.6	1.0	1.5	0.9	
3	0.3	0.4	0.2	0.8	0.4	
4	0.4	0.4	0.6	0.9	0.5	
N of Valid	2384	1932	2047	1317	7680	
N of Miss	149	95	86	64	394	

Table 69: Think of your four best friends (the friends you feel closest to). In the past year (12 months), how many of your best friends have: been members of a gang?

Response	6	8	10	12	Total
0	94.4	90.3	91.6	94.2	92.6
1	2.7	5.5	4.5	3.3	4.0
2	1.2	1.8	1.6	1.1	1.
3	0.5	0.7	0.9	0.2	
4	1.3	1.7	1.5	1.2	
N of Valid	2383	1934	2048	1320	Γ
N of Miss	150	93	85	61	

Table 70: How old were you when you first: smoked marijuana?

Response	6	8	10	12	Total
Never	98.4	89.2	82.0	68.3	86.6
10 or younger	0.8	1.1	1.1	1.1	1.0
11	0.6	1.1	0.6	0.8	0.8
12	0.1	2.9	1.5	1.9	1.5
13	0.0	4.6	3.6	3.6	2
14	0.0	1.0	5.0	4.5	2
15	0.0	0.0	5.1	6.5	
16	0.0	0.1	1.0	7.8	
17 or older	0.1	0.1	0.1	5.6	
N of Valid	2385	1924	2044	1320	
N of Miss	148	103	89	61	

Table 71: How old were you when you first: smoked a cigarette, even just a puff?

Response	6	8	10	12	Total
Never	96.0	89.5	87.0	79.6	89.
10 or younger	2.8	3.0	2.6	3.3	2
11	0.9	1.8	1.3	1.3	
12	0.3	2.4	0.9	1.1	
13	0.0	2.8	1.8	1.6	
14	0.0	0.5	3.3	2.0	
15	0.0	0.1	2.3	3.9	
16	0.0	0.0	0.7	4.1	
17 or older	0.0	0.0	0.0	3.2	
N of Valid	2354	1890	2009	1288	
N of Miss	179	137	124	93	

Table 72: How old were you when you first: had more than a sip or two of beer, wine or hard liquor (for example, vodka, whiskey, or gin)?

Response	6	8	10	12	Total	
Never	87.1	72.8	64.0	55.4	71.9	
10 or younger	8.6	8.0	6.3	5.3	7.3	
11	3.7	4.0	2.2	1.8	3.0	
12	0.6	6.5	2.9	2.0	2.9	
13	0.0	7.3	4.8	3.0	3.6	
14	0.0	1.5	8.6	5.9	3.7	
15	0.0	0.0	8.9	8.5	3.8	
16	0.0	0.0	2.1	10.0	2.3	
17 or older	0.0	0.1	0.1	8.2	1.5	
N of Valid	2384	1922	2042	1312	7660	
N of Miss	149	105	91	69	414	

Table 73: How old were you when you first: began drinking alcoholic beverages regularly, that is, at least once or twice a month?

Response	6	8	10	12	Total
Never	98.7	94.9	89.8	80.4	92
10 or younger	0.5	0.3	0.6	0.8	
11	0.5	0.7	0.3	0.1	
12	0.2	1.4	0.4	0.5	
13	0.0	2.2	0.9	0.7	
14	0.0	0.5	2.5	1.4	
15	0.0	0.0	4.0	2.5	
16	0.0	0.0	1.3	6.5	
17 or older	0.1	0.1	0.2	7.0	
N of Valid	2388	1924	2046	1314	
N of Miss	145	103	87	67	

Table 74: How old were you when you first: used Pegaramide (peg, Peggy)?

Response	6	8	10	12	Total
Never	100.0	100.0	100.0	100.0	100.0
10 or younger	0.0	0.0	0.0	0.0	0.0
11	0.0	0.0	0.0	0.0	0.0
12	0.0	0.0	0.0	0.0	0.0
13	0.0	0.0	0.0	0.0	0.0
14	0.0	0.0	0.0	0.0	0.0
15	0.0	0.0	0.0	0.0	0.0
16	0.0	0.0	0.0	0.0	0.0
17 or older	0.0	0.0	0.0	0.0	0.0
N of Valid	2349	1919	2042	1319	7629
N of Miss	184	108	91	62	445

Table 75: How old were you when you first: got suspended from school?

Response	6	8	10	12	Total
Never	89.7	81.5	82.4	83.0	84.
10 or younger	6.6	4.7	5.0	4.6	5
11	2.8	3.5	1.7	1.3	
12	0.8	4.5	2.1	1.3	
13	0.0	4.8	3.0	1.8	
14	0.0	0.9	3.1	2.3	
15	0.0	0.0	2.2	2.1	
16	0.0	0.0	0.5	2.1	
17 or older	0.1	0.2	0.0	1.4	
N of Valid	2385	1930	2044	1320	
N of Miss	148	97	89	61	

Table 76: How old were you when you first: got arrested?

Response	6	8	10	12	Total	
Never	99.0	97.4	96.5	97.1	97.6	
10 or younger	0.5	0.5	0.3	0.3	0.4	
11	0.3	0.2	0.1	0.2	0.2	
12	0.2	0.9	0.5	0.2	0.4	
13	0.0	0.9	0.6	0.5	0.5	
14	0.0	0.2	1.4	0.2	0.5	
15	0.0	0.0	0.2	0.3	0.1	
16	0.0	0.0	0.2	0.6	0.2	
17 or older	0.1	0.0	0.0	0.7	0.1	
N of Valid	2389	1926	2044	1321	7680	
N of Miss	144	101	89	60	394	

Table 77: How old were you when you first: carried a handgun?

Response	6	8	10	12	Total
Never	95.5	95.1	94.6	96.0	95.3
10 or younger	2.7	1.9	1.7	1.4	2
11	1.4	0.7	0.3	0.5	
12	0.3	1.0	0.4	0.2	
13	0.0	1.1	0.7	0.3	
14	0.0	0.2	0.9	0.2	
15	0.0	0.0	1.1	0.3	
16	0.0	0.0	0.1	0.5	
17 or older	0.1	0.0	0.0	0.8	
N of Valid	2381	1925	2042	1320	
N of Miss	152	102	91	61	

Table 78: How old were you when you first: used e-cigarettes, e-cigars, or e-hookahs (vaping)?

Response	6	8	10	12	Total	
Never	96.4	83.9	76.6	70.1	83.5	
10 or younger	0.9	1.1	0.4	0.5	0.8	
11	2.0	1.7	0.4	0.4	1.2	
12	0.6	4.7	1.0	1.1	1.8	
13	0.0	7.5	3.0	1.4	2.9	
14	0.0	0.9	9.4	3.3	3.3	
15	0.0	0.1	7.5	6.4	3.1	
16	0.0	0.0	1.6	10.5	2.2	
17 or older	0.1	0.0	0.1	6.2	1.1	
N of Valid	2387	1919	2041	1318	7665	
N of Miss	146	108	92	63	409	

Table 79: How old were you when you first: belonged to a gang?

Response	6	8	10	12	Total
Never	97.7	98.1	98.2	98.6	98.1
10 or younger	1.1	0.4	0.4	0.2	0.6
11	0.8	0.2	0.0	0.1	0.3
12	0.4	0.4	0.0	0.1	0.2
13	0.0	0.7	0.2	0.2	0.3
14	0.0	0.2	0.3	0.2	0.2
15	0.0	0.0	0.6	0.2	0.2
16	0.0	0.0	0.1	0.3	0.1
17 or older	0.0	0.1	0.0	0.2	0.1
N of Valid	2380	1916	2043	1318	7657
N of Miss	153	111	90	63	41

Table 80: How old were you when you first: used prescription drugs not prescribed to you?

Response 6	8	10	12	Total
Never 98.4	96.2	94.6	92.6	95.8
10 or younger 1.0	0.8	0.6	0.8	0.8
11 0.5	0.4	0.2	0.2	0.4
12 0.0	0.7	0.6	0.3	0.4
13 0.1	1.3	0.8	0.8	0.7
14 0.0	0.6	1.6	1.1	0.7
15 0.0	0.0	1.2	1.6	0.6
16 0.0	0.0	0.2	1.6	0.3
17 or older 0.0	0.0	0.0	1.0	0.2
N of Valid 2385	1925	2045	1321	7676
N of Miss 148	102	88	60	398

Table 81: How wrong do you think it is for someone your age to: take a handgun to school?

Response	6	8	10	12	Total
Very wrong	92.5	88.4	90.9	92.5	91.0
Wrong	5.8	9.1	6.7	5.9	6.9
A little bit wrong	1.2	1.8	1.8	1.1	1
Not at all wrong	0.5	0.8	0.7	0.5	
N of Valid	2407	1944	2048	1322	
N of Miss	126	83	85	59	

Table 82: How wrong do you think it is for someone your age to: steal anything?

Response	6	8	10	12	Total
Very wrong	65.6	53.4	57.2	64.3	60.1
Wrong	28.6	35.8	34.3	27.3	31.7
A little bit wrong	4.7	9.6	7.8	7.5	7.2
Not at all wrong	1.0	1.2	0.7	0.8	1.0
N of Valid	2384	1910	2035	1314	7643
N of Miss	149	117	98	67	431

Table 83: How wrong do you think it is for someone your age to: pick a fight with someone?

Response	6	8	10	12	Total	
Very wrong	49.8	35.9	39.8	47.7	43.3	
Wrong	34.8	38.1	34.8	32.6	35.3	
A little bit wrong	13.0	21.9	21.6	16.9	18.2	
Not at all wrong	2.3	4.2	3.8	2.8	3.3	
N of Valid	2396	1926	2038	1313	7673	
N of Miss	137	101	95	68	401	

Table 84: How wrong do you think it is for someone your age to: attack someone with the idea of seriously hurting them?

Response	6	8	10	12	Total	
Very wrong 8	37.6	76.8	76.6	79.2	80.5	
Wrong	9.1	17.4	17.9	15.5	14.6	
A little bit wrong	2.4	4.6	4.4	4.1	3.8	
Not at all wrong	0.9	1.2	1.1	1.1	1.1	
N of Valid 23	394	1929	2039	1314	7676	
N of Miss	139	98	94	67	398	

Table 85: How wrong do you think it is for someone your age to: stay away from school all day when their parents think they are at school?

Response	6	8	10	12	Total	
Very wrong	76.8	54.3	49.2	46.4	58.6	
Wrong	18.1	32.9	33.8	29.9	28.0	
A little bit wrong	4.0	10.8	14.7	20.0	11.3	
Not at all wrong	1.1	2.0	2.4	3.7	2.1	
N of Valid	2394	1940	2044	1313	7691	
N of Miss	139	87	89	68	383	

Table 86: How wrong do you think it is for someone your age to: drink beer, wine or hard liquor (for example, vodka, whiskey, or gin) regularly?

Response	6	8	10	12	Total	
Very wrong	89.8	69.3	57.6	49.6	69.2	
Wrong	7.5	20.9	24.9	22.1	18.0	
A little bit wrong	1.8	7.6	13.6	20.9	9.7	
Not at all wrong	0.9	2.2	3.9	7.5	3.1	
N of Valid	2393	1936	2042	1315	7686	
N of Miss	140	91	91	66	388	

Table 87: How wrong do you think it is for someone your age to: smoke cigarettes?

Response	6	8	10	12	Total	
Very wrong	92.7	77.7	74.5	67.9	79.9	
Wrong	5.8	17.0	19.1	19.7	14.5	
A little bit wrong	1.0	4.2	4.5	8.0	3.9	
Not at all wrong	0.5	1.0	1.9	4.4	1.7	
N of Valid	2395	1940	2043	1317	7695	
N of Miss	138	87	90	64	379	

Table 88: How wrong do you think it is for someone your age to: smoke marijuana?

Response	5	8	10	12	Total
Very wrong 93.	7 7	70.9	59.4	49.2	71.2
Wrong 4.:	2 1	16.1	18.2	16.2	13.0
A little bit wrong 1.	5	8.0	12.9	18.8	9.1
Not at all wrong 0.	6	5.1	9.5	15.9	6.7
N of Valid 239	4 19	934	2045	1317	7690
N of Miss	9	93	88	64	384

Table 89: How wrong do you think it is for someone your age to: use prescription drugs or non-prescription drugs for the purpose of getting high?

Response	6	8	10	12	Total	
Very wrong	94.4	81.4	80.0	79.7	84.8	
Wrong	4.6	13.8	15.1	14.9	11.5	
A little bit wrong	0.5	3.7	3.3	3.9	2.6	
Not at all wrong	0.6	1.0	1.5	1.4	1.1	
N of Valid	2392	1934	2040	1318	7684	
N of Miss	141	93	93	63	390	

Table 90: How wrong do you think it is for someone your age to: use synthetic marijuana (K2, spice) or bath salts?

Response	6	8	10	12	Total
Very wrong	94.3	84.3	83.3	84.4	87.1
Wrong	4.6	12.0	13.4	11.5	10.0
A little bit wrong	0.5	2.9	2.0	2.2	1.8
Not at all wrong	0.7	0.8	1.3	1.9	1.1
N of Valid	2384	1930	2042	1319	7675
N of Miss	149	97	91	62	399

Table 91: How wrong do you think it is for someone your age to: use LSD, cocaine, amphetamines or another illegal drug?

Response	6	8	10	12	Total
Very wrong	96.6	87.4	85.4	84.0	89.2
Wrong	2.8	10.1	11.4	10.4	8.2
A little bit wrong	0.2	2.0	2.0	3.4	1.7
Not at all wrong	0.4	0.5	1.2	2.2	0.9
N of Valid	2391	1933	2041	1315	7680
N of Miss	142	94	92	66	394

Table 92: How wrong do you think it is for someone your age to: use e-cigarettes, e-cigars or e-hookahs (vaping)?

Response	6	8	10	12	Total	
Very wrong	90.9	69.4	63.6	55.8	72.2	
Wrong	6.5	18.1	19.5	20.8	15.3	
A little bit wrong	1.9	9.1	12.9	14.9	8.9	
Not at all wrong	0.8	3.3	4.0	8.5	3.6	
N of Valid	2356	1914	2020	1291	7581	
N of Miss	177	113	113	90	493	

Table 93: At school during the past 12 months, did you receive help from the resource teacher, speech therapist or other special education teacher?

Response	6	8	10	12	Total	
No	0.0	0.0	0.0	0.0	0.0	
Yes	0.0	0.0	0.0	0.0	0.0	
N of Valid	0	0	0	0	0	
N of Miss	0	0	0	0	0	

Table 94: How many times in the past year (12 months) have you: been suspended from school?

Response	6	8	10	12	Total
Never	92.6	87.7	90.3	93.9	91.0
1 to 2 times	6.2	9.3	7.6	5.3	7.2
3 to 5 times	0.8	2.2	1.6	0.5	1.3
6 to 9 times	0.3	0.5	0.2	0.2	0.3
10+ times	0.2	0.4	0.3	0.1	0.2
N of Valid	2396	1943	2046	1317	7702
N of Miss	137	84	87	64	372

Table 95: How many times in the past year (12 months) have you: carried a handgun?

Response	6	8	10	12	Total	
Never	96.9	95.7	96.0	96.6	96.3	
1 to 2 times	1.8	2.7	2.2	1.7	2.1	
3 to 5 times	0.7	0.5	0.9	0.5	0.7	
6 to 9 times	0.2	0.3	0.1	0.5	0.2	
10+ times	0.5	0.8	0.7	8.0	0.7	
N of Valid	2383	1929	2037	1315	7664	
N of Miss	150	98	96	66	410	

Table 96: How many times in the past year (12 months) have you: sold illegal drugs?

Response	6	8	10	12	Total
Never	99.5	98.6	97.7	97.0	98.4
1 to 2 times	0.4	0.7	1.0	1.6	0.
3 to 5 times	0.0	0.2	0.4	0.4	
6 to 9 times	0.0	0.3	0.3	0.2	
10+ times	0.0	0.2	0.5	0.8	
N of Valid	2388	1931	2038	1313	
N of Miss	145	96	95	68	

Table 97: How many times in the past year (12 months) have you: stolen or tried to steal a motor vehicle such as a car or motorcycle?

Response	6	8	10	12	Total
Never	99.0	98.8	99.0	98.8	98.9
1 to 2 times	0.7	1.0	0.6	8.0	0.8
3 to 5 times	0.2	0.2	0.1	0.2	0.2
6 to 9 times	0.0	0.1	0.0	0.0	0.0
10+ times	0.1	0.0	0.2	0.2	0.1
N of Valid	2387	1935	2039	1308	7669
N of Miss	146	92	94	73	405

Table 98: How many times in the past year (12 months) have you: participated in clubs, organizations or activities at school?

Response	6	8	10	12	Total	
Never	37.2	39.5	40.7	44.3	39.9	
1 to 2 times	24.6	22.9	17.3	13.5	20.3	
3 to 5 times	17.1	14.9	12.4	11.6	14.4	
6 to 9 times	6.0	5.4	6.9	6.4	6.1	
10+ times	15.1	17.3	22.7	24.2	19.2	
N of Valid	2384	1940	2043	1314	7681	
N of Miss	149	87	90	67	393	

Table 99: How many times in the past year (12 months) have you: been arrested?

Response	6	8	10	12	Total
Never	99.1	98.0	98.0	97.8	98.3
1 to 2 times	0.6	1.7	1.6	1.5	:
3 to 5 times	0.3	0.2	0.3	0.5	
6 to 9 times	0.0	0.0	0.0	0.0	
10+ times	0.0	0.1	0.0	0.2	
N of Valid	2383	1929	2034	1312	
N of Miss	150	98	99	69	

Table 100: How many times in the past year (12 months) have you: attacked someone with the idea of seriously hurting them?

Response	6	8	10	12	Total
Never	95.3	93.8	96.2	97.2	95.5
1 to 2 times	3.7	4.9	3.0	2.1	3.6
3 to 5 times	0.6	1.0	0.5	0.5	
6 to 9 times	0.2	0.2	0.0	0.1	
10+ times	0.2	0.2	0.2	0.2	
N of Valid	2388	1933	2043	1314	
N of Miss	145	94	90	67	

Table 101: How many times in the past year (12 months) have you: been drunk or high at school?

Response	6	8	10	12	Total		
Never	99.2	94.3	91.0	87.6	93.8		
1 to 2 times	0.6	3.3	4.1	5.0	3.0		
3 to 5 times	0.2	1.2	1.9	2.4	1.3		
6 to 9 times	0.0	0.3	1.0	1.0	0.5		
10+ times	0.0	1.0	2.0	3.9	1.4		
N of Valid	2390	1930	2043	1311	7674		
N of Miss	143	97	90	70	400		

Table 102: How many times in the past year (12 months) have you: taken a handgun to school?

Response	6	8	10	12	Total
Never	99.8	99.7	99.9	99.7	99.8
1 to 2 times	0.1	0.2	0.1	0.0	0.1
3 to 5 times	0.0	0.0	0.0	0.2	0.0
6 to 9 times	0.0	0.0	0.0	0.0	0
10+ times	0.0	0.1	0.0	0.2	
N of Valid	2386	1930	2042	1313	
N of Miss	147	97	91	68	

Table 103: How many times in the past year (12 months) have you: used e-cigarettes, e-cigars, or e-hookahs (vaping)?

Response	6	8	10	12	Total
Never	99.8	99.7	99.9	99.7	99.8
1 to 2 times	0.1	0.2	0.1	0.0	0.1
3 to 5 times	0.0	0.0	0.0	0.2	0.0
6 to 9 times	0.0	0.0	0.0	0.0	0.0
10+ times	0.0	0.1	0.0	0.2	0.
N of Valid	2386	1930	2042	1313	76
N of Miss	147	97	91	68	40

Table 104: Are you currently on probation, or assigned a probation officer with Juvenile Court?

Response	6	8	10	12	Total	
No	98.8	97.1	97.0	97.8	97.7	
Yes	1.2	2.9	3.0	2.2	2.3	
N of Valid	2289	1856	2007	1285	7437	
N of Miss	244	171	126	96	637	

Table 105: Have you ever belonged to a gang?

Response	6	8	10	12	Total
No	95.3	96.0	95.9	97.2	96.0
No, but would like to	1.4	1.6	1.7	0.8	1.4
Yes, in the past	1.8	1.5	1.7	1.4	1.6
Yes, belong now	1.2	0.7	0.7	0.5	0.8
Yes, but would like to get out	0.3	0.2	0.1	0.0	(
N of Valid	2373	1924	2025	1305	7
N of Miss	160	103	108	76	

Table 106: If you have ever belonged to a gang, did that gang have a name?

Response	6	8	10	12	Total	
No	16.8	15.9	19.8	26.1	19.0	
Yes	2.9	2.4	2.6	1.7	2.5	
I have never belonged to a gang	80.3	81.7	77.7	72.2	78.5	
N of Valid	2381	1930	2033	1315	7659	
N of Miss	152	97	100	66	415	

Table 107: You are at a party at someone's house, and one of your friends offers you a drink containing alcohol. What would you say or do?

Response	6	8	10	12	Total	
Drink it	4.1	16.5	21.3	30.1	16.2	
Tell your friend, 'No thanks, I don't drink'	47.6	42.0	38.6	30.4	40.9	
and suggest that you and your friend go						
and do something else						
Just say, 'No thanks' and walk away	31.3	28.5	29.9	32.3	30.4	
Make up a good excuse, tell your friend	16.9	13.0	10.1	7.3	12.5	
you had something else to do, and leave						
N of Valid	2382	1939	2031	1311	7663	
N of Miss	151	88	102	70	411	

Table 108: How often do you attend religious services or activities?

Response	6	8	10	12	Total		
Never	26.0	21.7	20.8	26.4	23.6		
Rarely	24.3	27.6	25.4	28.1	26.1		
1-2 Times a Month	12.4	13.7	13.4	13.6	13.2		
About Once a Week or More	37.3	37.0	40.4	32.0	37.2		
N of Valid	2356	1930	2048	1313	7647		
N of Miss	177	97	85	68	427		

Table 109: I think sometimes it's okay to cheat at school.

Response	6	8	10	12	Total	
NO!	60.0	32.0	23.3	23.4	36.9	
no	32.9	44.3	39.1	37.9	38.3	
yes	6.3	21.2	30.8	31.2	20.9	
YES!	0.8	2.6	6.8	7.5	4.0	
N of Valid	2357	1920	2030	1304	7611	
N of Miss	176	107	103	77	463	

Table 110: It is important to think before you act.

Response	6	8	10	12	Total	
NO!	2.9	2.8	2.8	4.1	3.1	
no	2.5	3.5	2.6	2.7	2.8	
yes	32.8	45.1	39.9	37.6	38.6	
YES!	61.7	48.6	54.7	55.5	55.5	
N of Valid	2339	1910	2022	1291	7562	
N of Miss	194	117	111	90	512	

Table 111: Sometimes I think that life is not worth it.

Response	6	8	10	12	Total
NO!	51.5	39.9	37.0	36.1	42.1
no	24.0	27.9	27.1	27.6	26.4
yes	18.1	23.1	25.4	25.5	22.6
YES!	6.4	9.0	10.5	10.9	8.9
N of Valid	2327	1908	2019	1295	7549
N of Miss	206	119	114	86	525

Table 112: At times I think I am no good at all.

Response	6	8	10	12	Total	
NO!	31.2	25.3	24.2	24.7	26.7	
no	25.4	25.6	25.6	25.6	25.5	
yes	32.5	35.7	34.6	36.5	34.5	
YES!	10.9	13.5	15.6	13.1	13.2	
N of Valid	2340	1903	2017	1297	7557	
N of Miss	193	124	116	84	517	

Table 113: All in all, I am inclined to think that I am a failure.

Response	6	8	10	12	Total	
NO!	49.6	36.1	33.8	35.0	39.5	
no	28.6	34.3	33.7	33.4	32.2	
yes	15.7	20.9	22.2	21.7	19.8	
YES!	6.1	8.7	10.2	9.9	8.5	
N of Valid	2315	1904	2015	1293	7527	
N of Miss	218	123	118	88	547	

Table 114: In the past year, have you felt depressed or sad MOST days, even if you felt okay sometimes?

Response	6	8	10	12	Total	
NO!	37.6	31.3	27.4	25.7	31.2	
no	24.0	25.6	23.8	26.0	24.7	
yes	25.9	26.1	28.9	29.4	27.4	
YES!	12.5	17.0	19.9	18.8	16.7	
N of Valid	2342	1907	2015	1298	7562	
N of Miss	191	120	118	83	512	

Table 115: It is all right to beat up people if they start the fight.

Response	6	8	10	12	Total	
NO!	51.4	28.8	25.5	29.8	35.1	
no	24.4	27.1	26.5	25.0	25.8	
yes	16.1	25.9	28.2	26.9	23.7	
YES!	8.1	18.1	19.8	18.4	15.5	
N of Valid	2346	1912	2020	1294	7572	
N of Miss	187	115	113	87	502	

Table 116: I think it is okay to take something without asking if you can get away with it.

Response	6	8	10	12	Total	
NO!	77.8	55.8	56.5	58.0	63.2	
no	19.2	36.9	37.0	35.8	31.3	
yes	2.3	5.7	5.3	4.8	4.4	
YES!	0.7	1.6	1.3	1.4	1.2	
N of Valid	2341	1909	2017	1296	7563	
N of Miss	192	118	116	85	511	

Table 117: Where do you get the most information about living a drug and alcohol free life? Parents/guardians

Response	6	8	10	12	Total
All the time	48.9	48.6	49.0	45.4	48.3
Most	20.0	21.9	22.5	24.3	21.9
Some	13.2	14.2	15.1	15.9	14.4
Very little	18.0	15.3	13.3	14.3	15.4
N of Valid	2263	1876	1997	1294	7430
N of Miss	270	151	136	87	644

Table 118: Where do you get the most information about living a drug and alcohol free life? Friends

Response	6	8	10	12	Total		
All the time	19.3	15.0	15.2	15.1	16.3		
Most	15.7	19.4	17.1	15.5	17.0		
Some	22.8	26.3	30.5	29.7	27.0		
Very little	42.2	39.4	37.2	39.7	39.7		
N of Valid	2189	1832	1982	1284	7287		
N of Miss	344	195	151	97	787		

Table 119: Where do you get the most information about living a drug and alcohol free life? Family members

Response	6	8	10	12	Total	
All the time	41.7	39.7	37.0	34.0	38.6	
Most	21.4	23.1	23.4	23.7	22.8	
Some	16.6	18.7	21.2	21.3	19.2	
Very little	20.4	18.5	18.3	21.0	19.5	
N of Valid	2221	1851	1973	1289	7334	
N of Miss	312	176	160	92	740	

Table 120: Where do you get the most information about living a drug and alcohol free life? School

Response	6	8	10	12	Total
All the time	52.0	48.1	43.5	36.9	46.1
Most	20.0	25.7	23.4	23.7	23.0
Some	12.5	15.1	19.5	22.2	16.7
Very little	15.5	11.2	13.6	17.1	14.2
N of Valid	2239	1873	1986	1289	7387
N of Miss	294	154	147	92	687

Table 121: Where do you get the most information about living a drug and alcohol free life? Internet

Response	6	8	10	12	Total	
All the time	17.4	19.3	19.4	19.1	18.7	
Most	18.8	19.2	19.0	17.5	18.7	
Some	24.6	29.1	31.3	28.5	28.3	
Very little	39.2	32.4	30.2	34.9	34.3	
N of Valid	2192	1842	1981	1290	7305	
N of Miss	341	185	152	91	769	

Table 122: Where do you get the most information about living a drug and alcohol free life? TV

Response	6	8	10	12	Total	
All the time	18.9	18.8	17.6	17.0	18.2	
Most	18.3	17.3	16.6	15.3	17.0	
Some	26.4	29.7	31.4	31.0	29.4	
Very little	36.3	34.2	34.4	36.7	35.3	
N of Valid	2197	1849	1982	1287	7315	
N of Miss	336	178	151	94	759	

Table 123: Where do you get the most information about living a drug and alcohol free life? Social media

Response	6	8	10	12	Total		
All the time	15.6	17.1	17.5	18.1	16.9		
Most	14.6	16.0	17.1	14.5	15.6		
Some	23.0	27.0	28.1	27.6	26.2		
Very little	46.8	40.0	37.2	39.7	41.2		
N of Valid	2170	1849	1985	1295	7299		
N of Miss	363	178	148	86	775		

Table 124: How much do you think people risk harming themselves (physically or in other ways) if they: smoked one or more packs of cigarettes per day?

Response	6	8	10	12	Total	
No risk	12.7	10.7	9.0	10.0	10.7	
Slight risk	7.6	9.0	7.9	8.6	8.2	
Moderate risk	18.3	19.3	18.9	18.2	18.7	
Great risk	61.3	61.0	64.2	63.2	62.3	
N of Valid	2327	1914	2017	1300	7558	
N of Miss	206	113	116	81	516	

Table 125: How much do you think people risk harming themselves (physically or in other ways) if they: try marijuana once or twice?

Response	6	8	10	12	Total	
No risk	16.3	24.9	37.4	48.6	29.7	
Slight risk	22.3	30.2	29.3	25.4	26.7	
Moderate risk	28.2	21.6	14.9	12.2	20.2	
Great risk	33.2	23.3	18.3	13.8	23.4	
N of Valid	2307	1894	2006	1288	7495	
N of Miss	226	133	127	93	579	

Table 126: How much do you think people risk harming themselves (physically or in other ways) if they: smoke marijuana once or twice a week?

Response	6	8	10	12	Total	
No risk	14.3	18.0	23.5	34.4	21.2	
Slight risk	9.2	16.8	24.4	26.6	18.2	
Moderate risk	25.3	27.0	24.4	19.6	24.5	
Great risk	51.3	38.3	27.7	19.4	36.2	
N of Valid	2298	1892	2003	1293	7486	
N of Miss	235	135	130	88	588	

Table 127: How much do you think people risk harming themselves (physically or in other ways) if they: take one or two drinks of an alcoholic beverage (beer, wine, liquor) nearly every day?

Response	6	8	10	12	Total		
No risk	14.3	13.3	12.7	12.7	13.4		
Slight risk	14.4	17.6	19.6	19.7	17.5		
Moderate risk	26.5	29.2	30.2	32.6	29.2		
Great risk	44.8	39.9	37.5	35.0	39.9		
N of Valid	2317	1904	2010	1296	7527		
N of Miss	216	123	123	85	547		

Table 128: How much do you think people risk harming themselves (physically or in other ways) if they: have five or more drinks of an alcoholic beverage once or twice a weekend?

Response	6	8	10	12	Total	
No risk	13.2	11.8	10.8	11.1	11.8	
Slight risk	7.7	11.6	12.7	15.7	11.4	
Moderate risk	23.2	27.9	29.5	31.7	27.5	
Great risk	55.8	48.6	47.1	41.5	49.2	
N of Valid	2314	1907	2014	1294	7529	
N of Miss	219	120	119	87	545	

Table 129: How much do you think people risk harming themselves (physically or in other ways) if they: use prescription drugs that are not prescribed to them?

Response	6	8	10	12	Total	
No risk	12.8	10.5	8.8	8.6	10.4	
Slight risk	5.0	7.0	7.4	7.5	6.6	
Moderate risk	16.6	21.2	20.4	21.6	19.6	
Great risk	65.7	61.2	63.4	62.3	63.4	
N of Valid	2319	1904	2010	1296	7529	
N of Miss	214	123	123	85	545	

Table 130: How much do you think people risk harming themselves (physically or in other ways) if they: use non-prescription drugs to get high?

Response	6	8	10	12	Total	
No risk	12.6	10.4	9.1	8.5	10.4	
Slight risk	5.0	8.0	7.0	7.2	6.7	
Moderate risk	14.4	19.8	20.6	21.3	18.6	
Great risk	67.9	61.8	63.3	62.9	64.3	
N of Valid	2317	1901	2009	1298	7525	
N of Miss	216	126	124	83	549	

Table 131: How much do you think people risk harming themselves (physically or in other ways) if they: use e-cigarettes, e-cigars, or e-hookahs?

Response	6	8	10	12	Total	
No risk	13.2	12.4	11.5	13.8	12.6	
Slight risk	7.7	15.9	22.7	22.8	16.3	
Moderate risk	20.2	27.1	27.9	30.4	25.8	
Great risk	58.9	44.6	37.8	33.0	45.2	
N of Valid	2294	1891	1993	1278	7456	
N of Miss	239	136	140	103	618	

Table 132: Have you ever used smokeless tobacco (chew, snuff, plug, dipping tobacco, or chewing tobacco)?

Response	6	8	10	12	Total
Never	97.1	95.1	93.3	91.7	94.7
Once or Twice	2.4	3.3	4.6	4.8	3.6
Once in a while but not regularly	0.2	0.7	1.1	1.1	0.7
Regularly in the past	0.2	0.5	0.7	1.6	0.6
Regularly now	0.0	0.3	0.4	0.9	0
N of Valid	2293	1882	1976	1276	7
N of Miss	240	145	157	105	

Table 133: How often have you used smokeless tobacco during the past 30 days?

Response	6	8	10	12	Total
Not at all	99.2	98.6	97.6	96.5	98.1
Once or twice	0.7	0.9	1.3	1.3	1.0
Once or twice per week	0.0	0.2	0.5	0.3	0.2
Three to five times per week	0.1	0.1	0.3	0.6	0.2
About once a day	0.0	0.0	0.3	0.3	0.1
More than once a day	0.0	0.2	0.2	0.9	0.3
N of Valid	2297	1880	1963	1269	7409
N of Miss	236	147	170	112	665

Table 134: Have you ever smoked cigarettes?

Response	6	8	10	12	Total	
Never	96.2	91.0	88.8	82.0	90.4	
Once or Twice	3.1	6.1	7.5	10.7	6.4	
Once in a while but not regularly	0.3	1.8	1.6	3.5	1.6	
Regularly in the past	0.3	0.8	1.7	2.9	1.3	
Regularly now	0.0	0.3	0.4	0.9	0.3	
N of Valid	2289	1871	1958	1271	7389	
N of Miss	244	156	175	110	685	

Table 135: How frequently have you smoked cigarettes during the past 30 days?

Response	6	8	10	12	Total
Not at all	99.4	98.1	97.6	95.4	97.9
Less than one cigarette per day	0.4	1.4	1.5	3.0	1.4
One to five cigarettes per day	0.0	0.4	0.4	1.0	0.4
About one-half pack per day	0.0	0.0	0.0	0.2	0.0
About one pack per day	0.0	0.1	0.2	0.2	0.1
About one and one-half packs per day	0.0	0.0	0.2	0.0	0.1
Two packs or more per day	0.0	0.1	0.1	0.2	0.1
N of Valid	2285	1871	1967	1276	7399
N of Miss	248	156	166	105	675

Table 136: Which statement best describes rules about smoking inside your home or your family cars?

Response	6	8	10	12	Total	
Smoking is not allowed anywhere inside	69.2	68.2	73.0	74.2	70.8	
your home or cars						
Smoking is allowed in some places and at	6.5	6.5	5.5	7.0	6.3	
some times or in some cars						
Smoking is allowed anywhere inside the	2.7	1.9	1.5	2.3	2.1	
home or cars						
There are no rules about smoking inside	2.1	3.0	3.1	3.1	2.8	
the home or cars						
I don't know	19.5	20.4	16.9	13.4	18.0	
N of Valid	2291	1888	1979	1279	7437	
N of Miss	242	139	154	102	637	

Table 137: Have you ever used e-cigarettes, e-cigars, or e-hookahs (vaping)?

Response	6	8	10	12	Total	
Never	94.6	80.3	72.2	65.5	80.0	
Once or Twice	3.9	10.4	12.0	11.4	9.0	
Once in a while but not regularly	0.8	5.0	7.9	10.4	5.4	
Regularly in the past	0.6	2.7	5.2	6.1	3.3	
Regularly now	0.1	1.6	2.7	6.6	2.3	
N of Valid	2281	1870	1967	1265	7383	
N of Miss	252	157	166	116	691	

Table 138: How frequently have you used e-cigarettes, e-cigars, or e-hookahs (vaping)?

Response	6	8	10	12	Total
Not at all	97.9	90.9	84.8	78.0	89.2
Less than 10 puffs per day	1.7	6.0	9.8	11.5	6.6
10 to 50 puffs per day	0.2	1.9	3.0	5.9	2.4
About one-half cartomiser per day	0.0	0.6	1.0	2.7	0
About one cartomiser per day	0.1	0.4	0.4	1.2	(
About one and one-half cartomisers per	0.0	0.1	0.6	0.3	
day					
Two cartomisers or more per day	0.0	0.2	0.4	0.4	
N of Valid	2264	1872	1971	1280	
N of Miss	269	155	162	101	

Table 139: During this school year, were you taught in any of your classes about the dangers of tobacco use?

Response	6	8	10	12	Total	
Never	25.6	23.1	34.5	39.2	29.7	
Rarely	17.3	19.2	22.0	22.4	19.9	
Sometimes	24.1	24.4	21.6	22.5	23.2	
Often	19.6	21.5	14.6	10.7	17.2	
Almost always	13.3	11.8	7.4	5.2	10.0	
N of Valid	2305	1895	1993	1279	7472	
N of Miss	228	132	140	102	602	

Table 140: During the past 12 months, have you participated in any community activities to discourage people your age from using cigarettes, chewing tobacco, snuff, dip or cigars, e-cigarettes, e-cigars, or e-hookahs?

Response	6	8	10	12	Total	
Never	67.0	69.2	73.2	76.2	70.8	
Rarely	13.8	15.5	12.9	10.6	13.4	
Sometimes	10.0	8.0	8.2	9.3	8.9	
Often	5.6	5.0	3.5	2.7	4.4	
Almost always	3.7	2.3	2.1	1.3	2.5	
N of Valid	2269	1877	1977	1277	7400	
N of Miss	264	150	156	104	674	

Table 141: Think back over the last two weeks. How many times have you had five or more alcoholic drinks in a row?

Response	6	8	10	12	Total
None	98.7	94.9	91.2	85.6	93.5
Once	0.6	2.8	4.0	7.4	3.2
Twice	0.5	1.0	2.1	3.2	1.5
3-5 times	0.2	0.9	1.6	2.1	1.1
6-9 times	0.0	0.2	0.5	0.6	0.3
10 or more times	0.0	0.2	0.5	1.1	0.4
N of Valid	2253	1856	1951	1265	7325
N of Miss	280	171	182	116	749

Table 142: During the past 30 days, how many times did you ride in a car or other vehicle driven by someone who had been drinking alcohol or using drugs to get high?

Response	6	8	10	12	Total
0 times	92.0	89.0	89.1	86.0	89.4
1 time	4.4	5.9	5.0	5.9	5.2
2 or 3 times	1.9	3.5	3.5	4.5	3.2
4 or 5 times	0.6	0.7	1.1	0.9	0.
6 or more times	1.1	0.9	1.2	2.8	
N of Valid	2259	1874	1959	1272	
N of Miss	274	153	174	109	

Table 143: During the past 30 days, how many times did you drive a car or other vehicle when you had been drinking alcohol or using drugs to get high?

Response	6	8	10	12	Total	
I did not drive a car in the past 30 days	54.7	60.4	50.9	35.5	51.8	
0 times	44.5	38.0	46.7	58.5	45.9	
1 time	0.4	0.6	0.9	1.8	0.8	
2 or 3 times	0.3	0.3	0.9	2.0	0.8	
4 or 5 times	0.1	0.4	0.3	0.8	0.4	
6 or more times	0.0	0.2	0.3	1.4	0.4	
N of Valid	2229	1874	1964	1276	7343	
N of Miss	304	153	169	105	731	

Table 144: If you drank alcohol (not just a sip or taste) in the past year, where did you usually drink it?

Response	6	8	10	12	Total
I did not drink alcohol in the past year	94.6	85.1	74.8	64.1	81.6
At my home	3.0	6.5	11.8	14.3	8.2
At someone else's home	1.4	6.4	10.9	17.8	8.1
At an open area like a park, beach, field,	0.4	0.6	1.3	0.8	0.
back road, woods, or a street corner					
At a sporting event or concert	0.0	0.2	0.3	0.6	(
At a restaurant, bar, or a nightclub	0.3	0.2	0.1	0.9	
At an empty building or a construction	0.1	0.2	0.1	0.2	
site					
At a hotel/motel	0.0	0.1	0.1	0.9	'
An a car	0.1	0.3	0.2	0.2	
At school	0.0	0.3	0.4	0.3	
N of Valid	2228	1858	1956	1275	
N of Miss	305	169	177	106	

Table 145: How do you feel about someone your age having one or two drinks of an alcoholic beverage nearly every day?

Response	6	8	10	12	Total	
Neither approve nor disapprove	18.5	23.9	28.9	33.8	25.3	
Somewhat disapprove	7.0	14.4	19.8	20.4	14.6	
Strongly disapprove	60.8	47.0	37.3	34.2	46.4	
Don't know or can't say	13.7	14.7	14.0	11.6	13.7	
N of Valid	2241	1882	1969	1280	7372	
N of Miss	292	145	164	101	702	

Table 146: On how many occasions have you had alcoholic beverages (beer, wine or hard liquor) to drink in your lifetime - more than just a few sips?

Response	6	8	10	12	Total	
0	92.2	80.9	71.0	60.9	78.2	
1-2	5.6	10.5	12.8	12.4	9.9	
3-5	1.0	4.2	6.9	9.1	4.8	
6-9	0.4	1.8	3.3	4.5	2.2	
10+	0.7	2.7	6.0	13.1	4.8	
N of Valid	2240	1873	1959	1274	7346	
N of Miss	293	154	174	107	728	

Table 147: On how many occasions have you drunk one of more drinks of an alcoholic beverage during the past 30 days?

Response	6	8	10	12	Total
0	98.9	93.9	89.5	80.8	92.0
1-2	0.9	4.8	6.8	11.8	5.3
3-5	0.1	1.0	2.4	3.9	1
6-9	0.0	0.1	0.7	1.4	
10+	0.0	0.2	8.0	2.1	
N of Valid	2233	1865	1953	1270	
N of Miss	300	162	180	111	

Table 148: On how many occasions have you used marijuana (grass, pot) or hashish (hash, hash oil) in your lifetime?

Response	6	8	10	12	Total
0	98.5	89.9	84.1	71.2	87.7
1-2	0.9	4.0	5.3	8.0	4.1
3-5	0.2	1.6	2.6	5.0	2.
6-9	0.1	0.9	1.7	2.4	
10+	0.3	3.6	6.3	13.3	
N of Valid	2234	1870	1953	1270	
N of Miss	299	157	180	111	

Table 149: On how many occasions have you used marijuana (grass, pot) or hashish (hash, hash oil) during the past 30 days?

Response	6	8	10	12	Total	
0	99.6	94.4	92.1	84.9	93.7	
1-2	0.2	2.6	3.4	5.9	2.7	
3-5	0.0	1.4	1.2	2.0	1.0	
6-9	0.0	0.4	8.0	1.3	0.5	
10+	0.1	1.2	2.5	5.9	2.1	
N of Valid	2230	1866	1953	1268	7317	
N of Miss	303	161	180	113	757	

Table 150: On how many occasions have you used LSD or other psychedelics in your lifetime?

Response	6	8	10	12	Total
0	99.8	98.9	97.8	96.0	98.4
1-2	0.1	0.7	1.2	2.6	1.0
3-5	0.0	0.3	0.6	0.8	
6-9	0.0	0.0	0.2	0.3	
10+	0.0	0.1	0.3	0.3	
N of Valid	2226	1867	1953	1275	
N of Miss	307	160	180	106	

Table 151: On how many occasions have you used LSD or other psychedelics during the past 30 days?

Response	6	8	10	12	Total
0	100.0	99.4	99.3	99.1	99.5
1-2	0.0	0.3	0.5	0.5	0.:
3-5	0.0	0.2	0.1	0.2	
6-9	0.0	0.1	0.1	0.0	
10+	0.0	0.1	0.0	0.2	
N of Valid	2223	1871	1951	1273	
N of Miss	310	156	182	108	

Table 152: On how many occasions have you used cocaine or crack in your lifetime?

Response	6	8	10	12	Total
0	99.7	99.1	99.1	97.9	99.1
1-2	0.2	0.6	0.7	1.6	0.7
3-5	0.0	0.2	0.1	0.3	0.1
6-9	0.0	0.0	0.0	0.0	0.0
10+	0.0	0.0	0.1	0.2	0.1
N of Valid	2233	1873	1957	1273	7336
N of Miss	300	154	176	108	738

Table 153: On how many occasions have you used cocaine or crack during the past 30 days?

Response	6	8	10	12	Total
0	100.0	99.7	99.7	99.1	99.7
1-2	0.0	0.2	0.2	0.6	(
3-5	0.0	0.1	0.1	0.1	
6-9	0.0	0.0	0.0	0.0	
10+	0.0	0.0	0.0	0.2	
N of Valid	2228	1866	1952	1272	
N of Miss	305	161	181	109	

Table 154: On how many occasions have you sniffed glue, breathed the contents of an aerosol spray can, or inhaled other gases or sprays, in order to get high in your lifetime?

Response	6	8	10	12	Total		
0	96.4	94.8	97.1	98.2	96.5		
1-2	2.6	3.3	2.3	1.2	2.4		
3-5	0.5	0.7	0.4	0.2	0.5		
6-9	0.2	0.4	0.1	0.2	0.2		
10+	0.4	8.0	0.2	0.3	0.4		
N of Valid	2234	1870	1957	1273	7334		
N of Miss	299	157	176	108	740		

Table 155: On how many occasions have you sniffed glue, breathed the contents of an aerosol spray can, or inhaled other gases or sprays, in order to get high during the past 30 days?

Response	6	8	10	12	Total
0	98.4	97.6	99.4	99.7	98.7
1-2	1.2	1.6	0.4	0.2	
3-5	0.1	0.6	0.1	0.0	
6-9	0.1	0.1	0.1	0.0	
10+	0.1	0.1	0.1	0.1	
N of Valid	2221	1864	1938	1266	
N of Miss	312	163	195	115	l

Table 156: On how many occasions have you used Pegaramide (peg, Peggy, etc.) in your lifetime?

Response	6	8	10	12	Total
0	100.0	100.0	100.0	100.0	100.0
1-2	0.0	0.0	0.0	0.0	0.0
3-5	0.0	0.0	0.0	0.0	
6-9	0.0	0.0	0.0	0.0	
10+	0.0	0.0	0.0	0.0	
N of Valid	2222	1867	1956	1272	
N of Miss	311	160	177	109	İ

Table 157: On how many occasions have you used Pegaramide (peg, Peggy, etc.) during the past 30 days?

Response	6	8	10	12	Total
0	100.0	100.0	100.0	100.0	100.0
1-2	0.0	0.0	0.0	0.0	
3-5	0.0	0.0	0.0	0.0	
6-9	0.0	0.0	0.0	0.0	
10+	0.0	0.0	0.0	0.0	
N of Valid	2219	1862	1955	1271	
N of Miss	314	165	178	110	

Table 158: On how many occasions have you used synthetic marijuana (K2, spice) in your lifetime?

Response	6	8	10	12	Total
0	99.6	97.8	98.2	97.8	98.4
1-2	0.3	1.3	1.0	1.2	0.9
3-5	0.0	0.3	0.2	0.4	0.2
6-9	0.1	0.3	0.0	0.2	0.1
10+	0.0	0.3	0.7	0.5	0.3
N of Valid	2231	1864	1947	1272	7314
N of Miss	302	163	186	109	760

Table 159: On how many occasions have you used synthetic marijuana (K2, spice) during the past 30 days?

Response	6	8	10	12	Total
0	99.8	98.8	99.2	99.0	99.3
1-2	0.1	0.6	0.4	0.6	0.4
3-5	0.0	0.2	0.0	0.2	0
6-9	0.0	0.1	0.2	0.0	
10+	0.0	0.3	0.3	0.3	
N of Valid	2224	1861	1948	1272	
N of Miss	309	166	185	109	

Table 160: On how many occasions have you used methamphetamines (meth, speed, crank, crystal meth) in your lifetime?

Response	6	8	10	12	Total
0	99.7	99.4	99.5	99.1	99.5
1-2	0.2	0.3	0.3	0.7	0.
3-5	0.1	0.2	0.1	0.1	
6-9	0.0	0.0	0.1	0.0	
10+	0.0	0.2	0.1	0.2	
N of Valid	2224	1862	1950	1274	
N of Miss	309	165	183	107	

Table 161: On how many occasions have you used methamphetamines (meth, speed, crank, crystal meth) in the past 30 days?

Response	6	8	10	12	Total
0	99.8	99.6	99.9	99.6	99.7
1-2	0.2	0.1	0.1	0.2	0.1
3-5	0.0	0.1	0.1	0.1	0.1
6-9	0.0	0.0	0.0	0.0	0.0
10+	0.0	0.2	0.0	0.1	0.1
N of Valid	2221	1861	1947	1274	7303
N of Miss	312	166	186	107	771

Table 162: On how many occasions have you used other chemical products (bath salts, plant food, etc.) in your lifetime?

Response	6	8	10	12	Total
0	96.8	97.6	98.9	99.5	98.0
1-2	1.8	1.1	0.5	0.2	1.0
3-5	0.6	0.5	0.3	0.1	0.4
6-9	0.2	0.1	0.1	0.0	(
10+	0.6	0.6	0.3	0.2	
N of Valid	2224	1861	1950	1273	
N of Miss	309	166	183	108	

Table 163: On how many occasions have you used other chemical products (bath salts, plant food, etc.) during the past 30 days?

Response	6	8	10	12	Total
0	98.6	98.6	99.7	99.8	99.1
1-2	0.9	0.9	0.3	0.2	0.6
3-5	0.2	0.2	0.0	0.0	0.
6-9	0.1	0.0	0.0	0.0	C
10+	0.2	0.4	0.0	0.0	
N of Valid	2218	1859	1946	1270	
N of Miss	315	168	187	111	

Table 164: On how many occasions have you used heroin or other opiates in your lifetime?

Response	6	8	10	12	Total
0	99.7	99.7	99.6	99.3	99.6
1-2	0.2	0.2	0.3	0.6	0.3
3-5	0.0	0.1	0.0	0.1	0.0
6-9	0.0	0.0	0.0	0.1	0.0
10+	0.0	0.1	0.1	0.0	0
N of Valid	2219	1863	1948	1270	73
N of Miss	314	164	185	111	

Table 165: On how many occasions have you used heroin or other opiates during the past 30 days?

Response	6	8	10	12	Total
0	99.9	99.8	99.7	99.9	99.8
1-2	0.1	0.1	0.2	0.1	0.3
3-5	0.0	0.1	0.0	0.0	0
6-9	0.0	0.0	0.0	0.0	
10+	0.0	0.1	0.1	0.0	
N of Valid	2173	1804	1902	1242	
N of Miss	360	223	231	139	

Table 166: On how many occasions have you used MDMA ('X', 'E', or ecstasy) in your lifetime?

Response	6	8	10	12	Total
0	99.8	99.6	98.9	98.4	99.3
1-2	0.2	0.3	8.0	1.3	
3-5	0.0	0.0	0.3	0.2	
6-9	0.0	0.0	0.0	0.0	
10+	0.0	0.1	0.0	0.1	
N of Valid	2198	1851	1945	1272	
N of Miss	335	176	188	109	l

Table 167: On how many occasions have you used MDMA ('X', 'E', or ecstasy) during the past 30 days?

Response	6	8	10	12	Total
0	100.0	99.8	99.9	99.5	99.8
1-2	0.0	0.1	0.1	0.4	0.1
3-5	0.0	0.0	0.0	0.0	0.0
6-9	0.0	0.0	0.0	0.0	0.0
10+	0.0	0.1	0.0	0.1	0.0
N of Valid	2195	1838	1943	1270	7246
N of Miss	338	189	190	111	828

Table 168: On how many occasions have you taken prescription drugs (such as Valium, Xanax, Ritalin, Adderall, OxyContin, Tramadol, or sleeping pills) not prescribed to you in your lifetime?

Response	6	8	10	12	Total
0	97.5	96.0	94.7	93.9	95.7
1-2	1.1	2.5	2.7	2.6	2.1
3-5	0.6	0.8	1.0	1.7	(
6-9	0.1	0.3	8.0	0.7	
10+	0.7	0.5	0.9	1.2	
N of Valid	2212	1858	1952	1271	
N of Miss	321	169	181	110	

Table 169: On how many occasions have you taken prescription drugs (such as Valium, Xanax, Ritalin, Adderall, OxyContin, Tramadol, or sleeping pills) not prescribed to you during the past 30 days?

Response	6	8	10	12	Total
0	98.8	98.1	98.2	97.7	98.3
1-2	0.6	1.5	1.3	1.3	1.3
3-5	0.1	0.3	0.2	0.3	
6-9	0.0	0.0	0.0	0.2	
10+	0.4	0.1	0.3	0.5	
N of Valid	2212	1855	1944	1271	l
N of Miss	321	172	189	110	

Table 170: On how many occasions have you taken non-prescription medicines such as diet pills (for example, Dietac, Dexatrim or Prolamine), stay-awake pills (for example No-Doz, Vivarin, or Wake), or cough or cold medicines (robos, DXM, etc.) to get high in your lifetime?

Response	6	8	10	12	Total
0	99.0	98.3	98.5	97.4	98.4
1-2	0.5	0.9	0.8	1.4	0.
3-5	0.0	0.4	0.2	0.5	
6-9	0.2	0.1	0.4	0.2	
10+	0.2	0.4	0.2	0.5	
N of Valid	2214	1857	1950	1273	
N of Miss	319	170	183	108	

Table 171: On how many occasions have you taken non-prescription medicines such as diet pills (for example, Dietac, Dexatrim or Prolamine), stay-awake pills (for example No-Doz, Vivarin, or Wake), or cough or cold medicines (robos, DXM, etc.) to get high during the past 30 days?

Response	6	8	10	12	Total
0	99.3	99.1	99.1	99.1	99.1
1-2	0.5	0.5	0.7	0.6	0.6
3-5	0.0	0.2	0.1	0.1	0.1
6-9	0.1	0.2	0.2	0.1	0.
10+	0.0	0.1	0.0	0.2	C
N of Valid	2212	1851	1946	1269	72
N of Miss	321	176	187	112	7

Table 172: On how many occasions have you been drunk or very high from drinking alcoholic beverages during the past 30 days?

Response	6	8	10	12	Total
0	99.4	96.5	94.4	88.2	95.4
1-2	0.5	2.3	3.2	6.8	2
3-5	0.0	8.0	1.2	2.5	
6-9	0.1	0.2	0.4	0.8	
10+	0.0	0.2	8.0	1.7	
N of Valid	2209	1848	1938	1268	
N of Miss	324	179	195	113	

Table 173: On how many occasions have you drunk flavored alcoholic beverages, sometimes called 'alcopops' (like Mike's Hard Lemonade, Smirnoff Ice, Bacardi Breezers, etc.) in your lifetime?

Response	6	8	10	12	Total
0	97.4	91.6	85.7	78.6	89.5
1-2	1.9	5.0	6.6	5.9	4.6
3-5	0.6	1.7	3.5	5.0	2
6-9	0.0	0.6	1.8	2.4	
10+	0.0	1.0	2.4	8.0	
N of Valid	2213	1853	1948	1273	
N of Miss	320	174	185	108	

Table 174: On how many occasions have you drunk flavored alcoholic beverages, sometimes called 'alcopops' (like Mike's Hard Lemonade, Smirnoff Ice, Bacardi Breezers, etc.) during the past 30 days?

Response	6	8	10	12	Total
0	99.0	97.2	94.7	88.8	95.6
1-2	0.8	2.2	3.1	6.6	2.8
3-5	0.1	0.3	1.2	2.1	0
6-9	0.0	0.1	0.6	0.9	
10+	0.0	0.2	0.4	1.5	
N of Valid	2210	1855	1950	1273	
N of Miss	323	172	183	108	

Table 175: If you smoked cigarettes (not just a puff or drag) in the past year, how did you usually get them?

Response	6	8	10	12	Total
I did not smoke cigarettes in the past year	97.6	94.0	92.8	89.4	94.0
I bought them myself with a fake ID	0.2	0.0	0.1	0.2	0.1
I bought them myself without a fake ID	0.0	0.1	0.1	0.6	0.2
I got them from someone I know age 18	0.4	0.8	1.8	4.4	1.6
or older					
I got them from someone I know under	0.1	1.3	0.9	1.1	0.8
age 18					
I got them from my brother or sister	0.1	0.3	0.2	0.3	0.2
I got them from home with my parents' $% \left(1\right) =\left(1\right) \left(1\right) \left$	0.1	0.0	0.3	0.2	0.1
permission					
I got them from home without my par-	0.3	0.8	0.9	0.9	0.7
ents' permission					
I got them from another relative	0.0	0.2	0.3	0.3	0.2
A stranger bought them for me	0.0	0.2	0.1	0.5	0.2
I took them from a store or shop	0.0	0.0	0.2	0.0	0.1
Other	1.1	2.4	2.5	2.1	2.0
N of Valid	2154	1815	1918	1245	7132
N of Miss	379	212	215	136	942

Table 176: If you used e-cigarettes, e-cigars, or e-hookahs (not just a puff or drag) in the past year, how did you usually get them? - I did not use e-cigarettes, e-cigars, or e-hookahs in the past year

Response	6	8	10	12	Total
No	2.7	12.2	16.5	23.3	12.5
Yes	97.3	87.8	83.5	76.7	87.5
N of Valid	2111	1788	1904	1241	7044
N of Miss	0	0	0	0	0

Table 177: If you used e-cigarettes, e-cigars, or e-hookahs (not just a puff or drag) in the past year, how did you usually get them? - I bought them in a store such as a convenience store, supermarket, discount store, or gas station

Response	6	8	10	12	Total
No	99.8	99.8	99.5	96.1	99.1
Yes	0.2	0.2	0.5	3.9	0.9
N of Valid	2111	1788	1904	1241	7044
N of Miss	0	0	0	0	0

Table 178: If you used e-cigarettes, e-cigars, or e-hookahs (not just a puff or drag) in the past year, how did you usually get them? - I got them on the Internet

Response	6	8	10	12	Total
No	99.8	99.1	99.1	98.5	99.2
Yes	0.2	0.9	0.9	1.5	0.8
N of Valid	2111	1788	1904	1241	7044
N of Miss	0	0	0	0	0

Table 179: If you used e-cigarettes, e-cigars, or e-hookahs (not just a puff or drag) in the past year, how did you usually get them? - I got them at a store that sells electronic cigarettes, such as a "vape shop"

Response	6	8	10	12	Total	
No	100.0	99.8	99.4	97.8	99.4	
Yes	0.0	0.2	0.6	2.2	0.6	
N of Valid	2111	1788	1904	1241	7044	
N of Miss	0	0	0	0	0	

Table 180: If you used e-cigarettes, e-cigars, or e-hookahs (not just a puff or drag) in the past year, how did you usually get them? - I got them from a family member

Response	6	8	10	12	Total	
No	98.9	96.5	97.0	97.0	97.5	
Yes	1.1	3.5	3.0	3.0	2.5	
N of Valid	2111	1788	1904	1241	7044	
N of Miss	0	0	0	0	0	

Table 181: If you used e-cigarettes, e-cigars, or e-hookahs (not just a puff or drag) in the past year, how did you usually get them? - I got them from a friend

Response	6	8	10	12	Total
No	98.9	91.0	87.7	83.2	91.1
Yes	1.1	9.0	12.3	16.8	8.9
N of Valid	2111	1788	1904	1241	7044
N of Miss	0	0	0	0	0

Table 182: If you used e-cigarettes, e-cigars, or e-hookahs (not just a puff or drag) in the past year, how did you usually get them? - A stranger got them for me

Response	6	8	10	12	Total	
No	99.9	99.3	99.2	98.6	99.3	
Yes	0.1	0.7	0.8	1.4	0.7	
N of Valid	2111	1788	1904	1241	7044	
N of Miss	0	0	0	0	0	

Table 183: If you used e-cigarettes, e-cigars, or e-hookahs (not just a puff or drag) in the past year, how did you usually get them? - I took them from a store or shop

Response	6	8	10	12	Total	
No	100.0	99.8	99.7	99.8	99.8	
Yes	0.0	0.2	0.3	0.2	0.2	
N of Valid	2111	1788	1904	1241	7044	
N of Miss	0	0	0	0	0	

Table 184: If you used e-cigarettes, e-cigars, or e-hookahs (not just a puff or drag) in the past year, how did you usually get them? - I got them some other way

Response	6	8	10	12	Total	
No	98.9	97.5	97.1	96.9	97.7	
Yes	1.1	2.5	2.9	3.1	2.3	
N of Valid	2111	1788	1904	1241	7044	
N of Miss	0	0	0	0	0	

Table 185: If you used marijuana (grass, pot) (not just a puff or drag) in the past year, how did you usually get it? - I did not use marijuana (grass, pot) in the past year

Response	6	8	10	12	Total	
No	2.0	9.9	15.3	24.8	11.6	
Yes	98.0	90.1	84.7	75.2	88.4	
N of Valid	2107	1782	1901	1236	7026	
N of Miss	0	0	0	0	0	

Table 186: If you used marijuana (grass, pot) (not just a puff or drag) in the past year, how did you usually get it? - I bought it myself

Response	6	8	10	12	Total
No	99.6	97.5	94.2	89.7	95.9
Yes	0.4	2.5	5.8	10.3	4.1
N of Valid	2107	1782	1901	1236	7026
N of Miss	0	0	0	0	0

Table 187: If you used marijuana (grass, pot) (not just a puff or drag) in the past year, how did you usually get it? - I got it from someone at school

Response	6	8	10	12	Total	
No	99.7	97.3	95.1	94.0	96.8	
Yes	0.3	2.7	4.9	6.0	3.2	
N of Valid	2107	1782	1901	1236	7026	
N of Miss	0	0	0	0	0	

Table 188: If you used marijuana (grass, pot) (not just a puff or drag) in the past year, how did you usually get it? - I got it from someone with a medical marijuana card

Response	6	8	10	12	Total
No	100.0	99.2	98.6	99.1	99.3
Yes	0.0	0.8	1.4	0.9	0.7
N of Valid	2107	1782	1901	1236	7026
N of Miss	0	0	0	0	0

Table 189: If you used marijuana (grass, pot) (not just a puff or drag) in the past year, how did you usually get it? - I got it from my brother or sister

Response	6	8	10	12	Total	
No	99.6	98.5	98.1	98.5	98.7	
Yes	0.4	1.5	1.9	1.5	1.3	
N of Valid	2107	1782	1901	1236	7026	
N of Miss	0	0	0	0	0	

Table 190: If you used marijuana (grass, pot) (not just a puff or drag) in the past year, how did you usually get it? - I got it from another relative

Response	6	8	10	12	Total	
No	99.9	98.1	97.2	97.3	98.2	
Yes	0.1	1.9	2.8	2.7	1.8	
N of Valid	2107	1782	1901	1236	7026	
N of Miss	0	0	0	0	0	

Table 191: If you used marijuana (grass, pot) (not just a puff or drag) in the past year, how did you usually get it? - Other

Response	6	8	10	12	Total	
No	98.5	94.7	94.0	90.4	94.9	
Yes	1.5	5.3	6.0	9.6	5.1	
N of Valid	2107	1782	1901	1236	7026	
N of Miss	0	0	0	0	0	

Table 192: If you drank alcohol (not just a sip or taste) in the past year, how did you usually get it?

Response	6	8	10	12	Total
I did not drink alcohol in the past year	95.2	86.4	78.0	68.2	83.6
I bought it myself with a fake ID	0.0	0.0	0.4	0.3	0.2
I bought it myself without a fake ID	0.0	0.0	0.3	0.2	0.1
I got it from someone I know age 21 or	0.4	1.9	4.2	10.2	3.5
older					
I got it from someone I know under age	0.2	0.9	3.0	3.8	1.8
21					
I got it from my brother or sister	0.1	8.0	0.7	1.2	0.7
I got it from home with my parents' per-	1.6	2.1	4.6	6.4	3.4
mission					
I got it from home without my parents'	8.0	2.8	3.2	1.5	2.1
permission					
I got it from another relative	0.3	1.0	2.3	1.1	1.2
A stranger bought it for me	0.0	0.1	0.1	0.9	0.2
I took it from a store or shop	0.0	0.1	0.1	0.2	0.1
Other	1.3	3.9	3.2	6.0	3.3
N of Valid	2124	1799	1911	1239	7073
N of Miss	409	228	222	142	1001

Table 193: If you used prescription drugs or over the counter drugs without a doctor telling you to use it or for the purpose of getting high, where did you get these drugs? - Did not use

Response	6	8	10	12	Total	
No	1.0	2.6	4.0	4.4	2.8	
Yes	99.0	97.4	96.0	95.6	97.2	
N of Valid	2125	1795	1903	1237	7060	
N of Miss	0	0	0	0	0	

Table 194: If you used prescription drugs or over the counter drugs without a doctor telling you to use it or for the purpose of getting high, where did you get these drugs? - Bought or took from store or shop

Response	6	8	10	12	Total	
No	99.5	99.6	99.7	99.1	99.5	
Yes	0.5	0.4	0.3	0.9	0.5	
N of Valid	2125	1795	1903	1237	7060	
N of Miss	0	0	0	0	0	

Table 195: If you used prescription drugs or over the counter drugs without a doctor telling you to use it or for the purpose of getting high, where did you get these drugs? Got from parents with permission

Response	6	8	10	12	Total	
No	99.4	99.7	99.5	99.5	99.5	
Yes	0.6	0.3	0.5	0.5	0.5	
N of Valid	2125	1795	1903	1237	7060	
N of Miss	0	0	0	0	0	

Table 196: If you used prescription drugs or over the counter drugs without a doctor telling you to use it or for the purpose of getting high, where did you get these drugs? Got from home without permission

Response	6	8	10	12	Total
No	99.8	99.4	98.9	99.3	99.4
Yes	0.2	0.6	1.1	0.7	0.6
N of Valid	2125	1795	1903	1237	7060
N of Miss	0	0	0	0	0

Table 197: If you used prescription drugs or over the counter drugs without a doctor telling you to use it or for the purpose of getting high, where did you get these drugs? Got from relative with permission

Response	6	8	10	12	Total	
No	99.8	99.8	99.5	99.4	99.6	
Yes	0.2	0.2	0.5	0.6	0.4	
N of Valid	2125	1795	1903	1237	7060	
N of Miss	0	0	0	0	0	

Table 198: If you used prescription drugs or over the counter drugs without a doctor telling you to use it or for the purpose of getting high, where did you get these drugs?
Got from relative without permission

Response	6	8	10	12	Total
No	100.0	99.8	99.4	99.6	99.7
Yes	0.0	0.2	0.6	0.4	0.3
N of Valid	2125	1795	1903	1237	7060
N of Miss	0	0	0	0	0

Table 199: If you used prescription drugs or over the counter drugs without a doctor telling you to use it or for the purpose of getting high, where did you get these drugs? Got from friend's home with permission

Response	6	8	10	12	Total	
No	99.9	99.9	99.2	99.5	99.6	
Yes	0.1	0.1	0.8	0.5	0.4	
N of Valid	2125	1795	1903	1237	7060	
N of Miss	0	0	0	0	0	

Table 200: If you used prescription drugs or over the counter drugs without a doctor telling you to use it or for the purpose of getting high, where did you get these drugs? Got from friend's home without permission

Response	6	8	10	12	Total	
No	100.0	99.8	99.5	99.7	99.8	
Yes	0.0	0.2	0.5	0.3	0.2	
N of Valid	2125	1795	1903	1237	7060	
N of Miss	0	0	0	0	0	

Table 201: If you used prescription drugs or over the counter drugs without a doctor telling you to use it or for the purpose of getting high, where did you get these drugs?
Got from friend at school

Response	6	8	10	12	Total	
No	99.9	99.6	98.9	98.9	99.4	
Yes	0.1	0.4	1.1	1.1	0.6	
N of Valid	2125	1795	1903	1237	7060	
N of Miss	0	0	0	0	0	

Table 202: If you used prescription drugs or over the counter drugs without a doctor telling you to use it or for the purpose of getting high, where did you get these drugs? Got from friend at party

Response	6	8	10	12	Total
No	99.7	99.4	99.4	99.5	99.5
Yes	0.3	0.6	0.6	0.5	0.5
N of Valid	2125	1795	1903	1237	7060
N of Miss	0	0	0	0	0

Table 203: If you used prescription drugs or over the counter drugs without a doctor telling you to use it or for the purpose of getting high, where did you get these drugs? Got from friend, elsewhere

Response	6	8	10	12	Total	
No	99.8	99.3	98.8	98.5	99.2	
Yes	0.2	0.7	1.2	1.5	0.8	
N of Valid	2125	1795	1903	1237	7060	
N of Miss	0	0	0	0	0	

Table 204: If you used prescription drugs or over the counter drugs without a doctor telling you to use it or for the purpose of getting high, where did you get these drugs? - Got from internet sale

Response	6	8	10	12	Total	
No	99.9	99.7	99.6	99.7	99.7	
Yes	0.1	0.3	0.4	0.3	0.3	
N of Valid	2125	1795	1903	1237	7060	
N of Miss	0	0	0	0	0	

Table 205: During the last month, about how many marijuana cigarettes, or the equivalent, did you smoke a day, on the average?

Response	6	8	10	12	Total
None	99.2	94.5	92.4	87.5	94.1
Less than 1 a day	0.5	3.2	3.2	5.5	2.8
1 a day	0.0	1.0	1.1	2.6	1.0
2-3 a day	0.2	0.7	1.5	2.3	1.0
4-6 a day	0.0	0.2	0.9	8.0	0.5
7-10 a day	0.0	0.1	0.4	0.2	0.
11 or more a day	0.0	0.3	0.5	1.1	
N of Valid	2138	1807	1887	1236	
N of Miss	395	220	246	145	

Table 206: How wrong do your friends feel it would be for YOU to: have one or two drinks of an alcoholic beverage nearly every day?

Response	6	8	10	12	Total	
Very wrong	82.5	61.2	55.9	49.4	64.2	
Wrong	12.7	22.8	23.8	25.4	20.5	
A little bit wrong	3.7	10.9	12.6	15.6	10.0	
Not at all wrong	1.1	5.1	7.6	9.5	5.3	
N of Valid	2194	1836	1925	1254	7209	
N of Miss	339	191	208	127	865	

Table 207: How wrong do your friends feel it would be for YOU to: smoke tobacco?

Response	6	8	10	12	Total	
Very wrong	88.0	69.5	67.4	60.0	72.9	
Wrong	9.2	19.5	20.7	22.6	17.2	
A little bit wrong	2.2	7.3	7.4	9.5	6.1	
Not at all wrong	0.6	3.8	4.5	8.0	3.7	
N of Valid	2181	1834	1923	1254	7192	
N of Miss	352	193	210	127	882	

Table 208: How wrong do your friends feel it would be for YOU to: smoke marijuana?

Response	6	8	10	12	Total		
Very wrong	88.7	63.2	52.5	41.3	64.2		
Wrong	7.8	16.2	17.0	17.4	14.1		
A little bit wrong	2.5	11.3	14.8	18.5	10.8		
Not at all wrong	1.1	9.3	15.7	22.7	10.9		
N of Valid	2178	1830	1921	1253	7182		
N of Miss	355	197	212	128	892		

Table 209: How wrong do your friends feel it would be for YOU to: use prescription drugs not prescribed to you?

Response	6	8	10	12	Total	
Very wrong	88.7	73.0	72.6	70.2	77.2	
Wrong	8.6	17.4	17.7	19.3	15.1	
A little bit wrong	1.7	6.6	6.3	7.1	5.1	
Not at all wrong	1.0	3.0	3.5	3.4	2.6	
N of Valid	2175	1828	1919	1246	7168	
N of Miss	358	199	214	135	906	

Table 210: How wrong would most adults (over 21) in your neighborhood think it is for kids your age: to use marijuana?

Response	6	8	10	12	Total	
Very wrong	90.7	76.3	69.3	61.1	76.1	
Wrong	7.1	15.0	18.7	21.3	14.7	
A little bit wrong	1.2	6.6	7.1	10.2	5.7	
Not at all wrong	1.1	2.1	4.8	7.4	3.4	
N of Valid	2160	1821	1915	1246	7142	
N of Miss	373	206	218	135	932	

Table 211: How wrong would most adults (over 21) in your neighborhood think it is for kids your age: to drink alcohol?

Response	6	8	10	12	Total
Very wrong	85.4	72.5	65.1	57.2	71.8
Wrong	10.1	18.3	20.9	24.2	17.6
A little bit wrong	3.0	7.2	9.6	12.9	7.6
Not at all wrong	1.4	2.0	4.3	5.8	3.1
N of Valid	2148	1813	1908	1245	7114
N of Miss	385	214	225	136	960

Table 212: How wrong would most adults (over 21) in your neighborhood think it is for kids your age: to smoke cigarettes?

Response	6	8	10	12	Total	
Very wrong	88.4	77.6	75.4	67.3	78.5	
Wrong	8.6	15.8	16.8	21.6	14.9	
A little bit wrong	2.0	5.1	5.0	7.2	4.5	
Not at all wrong	1.0	1.5	2.8	3.9	2.1	
N of Valid	2146	1809	1910	1243	7108	
N of Miss	387	218	223	138	966	

Table 213: How much do each of the following statements describe your neighborhood? crime and/or drug selling

Response	6	8	10	12	Total	
NO!	86.1	75.1	75.4	74.6	78.4	
no	9.8	18.2	16.4	17.2	15.0	
yes	3.2	5.1	6.3	6.8	5.1	
YES!	1.0	1.5	2.0	1.5	1.5	
N of Valid	2131	1811	1911	1239	7092	
N of Miss	402	216	222	142	982	

Table 214: How much do each of the following statements describe your neighborhood? fights

Response	6	8	10	12	Total
NO!	77.9	72.1	73.6	75.3	74.8
no	13.2	18.0	18.8	18.7	16.9
yes	6.5	7.5	5.9	5.2	6.4
YES!	2.3	2.4	1.7	0.9	1.9
N of Valid	2126	1805	1908	1241	7080
N of Miss	407	222	225	140	99

Table 215: How much do each of the following statements describe your neighborhood? lots of empty or abandoned buildings

Response	6	8	10	12	Total	
NO!	83.5	76.1	78.7	77.9	79.3	
no	12.2	18.9	16.8	17.6	16.1	
yes	3.4	3.8	3.5	3.5	3.5	
YES!	1.0	1.2	1.0	1.0	1.0	
N of Valid	2127	1811	1908	1241	7087	
N of Miss	406	216	225	140	987	

Table 216: How much do each of the following statements describe your neighborhood? lots of graffiti

Response	6	8	10	12	Total	
NO!	86.0	78.7	79.4	79.7	81.3	
no	11.0	16.7	16.1	16.8	14.9	
yes	2.1	3.2	3.1	2.8	2.7	
YES!	0.9	1.4	1.4	0.7	1.2	
N of Valid	2115	1798	1894	1228	7035	
N of Miss	418	229	239	153	1039	

Table 217: I feel safe in my neighborhood.

Response	6	8	10	12	Total		
NO!	2.5	1.8	2.9	3.8	2.7		
no	6.8	7.5	5.8	5.3	6.5		
yes	37.5	41.4	43.3	43.6	41.1		
YES!	53.2	49.2	47.9	47.3	49.7		
N of Valid	2142	1804	1898	1236	7080		
N of Miss	391	223	235	145	994		

Table 218: If a kid smoked marijuana in your neighborhood would he or she be caught by the police?

Response	6	8	10	12	Total	
NO!	12.4	19.3	22.9	28.9	19.9	
no	18.5	34.0	39.2	38.4	31.5	
yes	35.4	28.3	25.6	23.2	28.9	
YES!	33.7	18.4	12.2	9.5	19.8	
N of Valid	2139	1806	1903	1238	7086	
N of Miss	394	221	230	143	988	

Table 219: If a kid drank some beer, wine or hard liquor (for example, vodka, whiskey, or gin) in your neighborhood would he or she be caught by the police?

Response	6	8	10	12	Total	
NO!	13.8	20.9	26.7	33.2	22.5	
no	23.6	39.2	40.9	39.7	35.1	
yes	34.7	25.4	22.0	19.5	26.3	
YES!	27.9	14.4	10.4	7.6	16.2	
N of Valid	2131	1800	1899	1236	7066	
N of Miss	402	227	234	145	1008	

Table 220: If a kid carried a handgun in your neighborhood would he or she be caught by the police?

Response	6	8	10	12	Total	
NO!	12.6	16.7	20.5	23.8	17.7	
no	12.6	22.4	24.5	26.3	20.7	
yes	30.7	29.1	30.8	30.3	30.3	
YES!	44.0	31.9	24.2	19.6	31.3	
N of Valid	2127	1800	1897	1236	7060	
N of Miss	406	227	236	145	1014	

Table 221: If you wanted to get some cigarettes, how easy would it be for you to get some?

Response	6	8	10	12	Total	
Very hard	82.0	62.1	52.4	42.0	61.8	
Sort of hard	9.4	16.8	19.1	18.7	15.6	
Sort of easy	5.7	13.6	16.3	19.1	13.0	
Very easy	3.0	7.5	12.2	20.2	9.7	
N of Valid	2080	1795	1901	1235	7011	
N of Miss	453	232	232	146	1063	

Table 222: If you wanted to get some beer, wine or hard liquor (for example, vodka, whiskey, or gin), how easy would it be for you to get some?

Response	6	8	10	12	Total	
Very hard	73.4	52.7	42.8	35.3	53.1	
Sort of hard	12.4	17.1	14.6	15.6	14.8	
Sort of easy	8.3	16.3	21.4	22.4	16.4	
Very easy	5.8	13.8	21.3	26.7	15.7	
N of Valid	2074	1786	1896	1232	6988	
N of Miss	459	241	237	149	1086	

Table 223: If you wanted to get a drug like cocaine, LSD, or amphetamines, how easy would it be for you to get some?

Response	6	8	10	12	Total
Very hard	93.3	82.4	73.4	66.2	80.3
Sort of hard	3.8	10.6	14.1	18.0	10.8
Sort of easy	2.1	4.5	7.4	8.4	5.3
Very easy	0.8	2.5	5.1	7.4	3.5
N of Valid	2070	1783	1898	1238	6989
N of Miss	463	244	235	143	1085

Table 224: If you wanted to get a handgun, how easy would it be for you to get one?

Response	6	8	10	12	Total	
Very hard	82.7	73.3	68.0	64.3	73.1	
Sort of hard	8.9	14.1	13.2	16.4	12.7	
Sort of easy	4.9	7.0	10.1	9.8	7.7	
Very easy	3.5	5.6	8.7	9.5	6.5	
N of Valid	2067	1784	1895	1230	6976	
N of Miss	466	243	238	151	1098	

Table 225: If you wanted to get some marijuana, how easy would it be for you to get some?

Response	6	8	10	12	Total		
Very hard	91.0	68.4	52.5	39.9	65.7		
Sort of hard	4.8	11.2	12.8	13.0	10.1		
Sort of easy	2.3	9.7	14.7	16.8	10.1		
Very easy	1.8	10.7	20.0	30.2	14.1		
N of Valid	2064	1779	1893	1235	6971		
N of Miss	469	248	240	146	1103		

Table 226: If you wanted to get prescription drugs for the purpose of getting high, how easy would it be for you to get some?

Response	6	8	10	12	Total
Very hard	85.3	67.7	62.6	58.0	69.8
Sort of hard	7.6	13.1	14.5	17.2	12.6
Sort of easy	4.2	11.2	11.4	12.7	9.5
Very easy	2.8	7.9	11.4	12.0	8.1
N of Valid	2068	1781	1896	1229	6974
N of Miss	465	246	237	152	1100

Table 227: If you wanted to get synthetic marijuana such as K2 or chemical products such as bath salts to get high, how easy would it be for you to get some?

Response	6	8	10	12	Total	
Very hard	92.2	81.2	73.7	69.7	80.4	
Sort of hard	4.6	10.1	12.9	15.6	10.2	
Sort of easy	2.0	5.8	7.4	7.1	5.3	
Very easy	1.2	2.9	6.0	7.6	4.1	
N of Valid	2067	1781	1894	1232	6974	
N of Miss	466	246	239	149	1100	

Table 228: If you wanted to get steroids to use or to enhance athletic performance, how easy would it be for you to get some?

Response	6	8	10	12	Total	
Very hard	92.4	82.9	78.6	73.2	82.8	
Sort of hard	4.8	11.1	11.9	15.5	10.2	
Sort of easy	1.9	4.1	5.1	5.6	4.0	
Very easy	1.0	2.0	4.4	5.7	3.0	
N of Valid	2060	1782	1894	1235	6971	
N of Miss	473	245	239	146	1103	

Table 229: If you wanted to get e-cigarettes, e-cigars, or e-hookahs, how easy would it be for you to get some?

Response	6	8	10	12	Total	
Very hard	86.1	63.1	51.8	42.7	63.2	
Sort of hard	7.1	12.3	9.8	11.1	9.9	
Sort of easy	3.7	11.1	15.2	14.2	10.6	
Very easy	3.1	13.5	23.2	32.0	16.4	
N of Valid	2056	1782	1897	1233	6968	
N of Miss	477	245	236	148	1106	

Table 230: During the past 12 months, have you participated in any alcohol prevention programs or seen any alcohol prevention messages in your school or community? Yes, a school-based program focused on preventing underage drinking and/or drinking and driving.

Response	6	8	10	12	Total	
No	74.6	81.5	86.9	89.1	82.3	
Yes	25.4	18.5	13.1	10.9	17.7	
N of Valid	2055	1771	1877	1224	6927	
N of Miss	0	0	0	0	0	

Table 231: During the past 12 months, have you participated in any alcohol prevention programs or seen any alcohol prevention messages in your school or community? Yes, a community-based program focused on preventing underage drinking and/or drinking and driving (for example, through your church or temple or through youth groups like Boys and Girls Club or 4-H).

Response	6	8	10	12	Total	
No	90.7	92.6	94.3	97.0	93.3	
Yes	9.3	7.4	5.7	3.0	6.7	
N of Valid	2055	1771	1877	1224	6927	
N of Miss	0	0	0	0	0	

Table 232: During the past 12 months, have you participated in any alcohol prevention programs or seen any alcohol prevention messages in your school or community? Yes, a media campaign addressing underage drinking and/or drinking and driving (for example, newspaper ads, posters, pamphlets, radio, TV).

Response	6	8	10	12	Total
No	89.1	88.7	89.9	92.2	89.8
Yes	10.9	11.3	10.1	7.8	10.2
N of Valid	2055	1771	1877	1224	6927
N of Miss	0	0	0	0	0

Table 233: During the past 12 months, have you participated in any alcohol prevention programs or seen any alcohol prevention messages in your school or community? No

Response	6	8	10	12	Total	
No	30.4	25.5	19.9	15.9	23.7	
Yes	69.6	74.5	80.1	84.1	76.3	
N of Valid	2055	1771	1877	1224	6927	
N of Miss	0	0	0	0	0	

Table 234: How wrong do your parents feel it would be for YOU to: have one or two drinks of an alcoholic beverate nearly every day?

Response	6	8	10	12	Total
Very wrong	92.3	87.7	84.6	80.4	86.9
Wrong	5.9	8.8	10.0	12.9	9.0
A little bit wrong	1.4	2.6	4.0	4.4	3.0
Not at all wrong	0.4	0.8	1.4	2.4	1.1
N of Valid	2107	1787	1888	1228	7010
N of Miss	426	240	245	153	1064

Table 235: How wrong do your parents feel it would be for YOU to: smoke tobacco?

Response	6	8	10	12	Total
Very wrong	95.9	92.2	91.1	85.6	91.9
Wrong	3.1	5.4	6.3	9.8	5.7
A little bit wrong	0.8	1.7	1.9	2.9	1.7
Not at all wrong	0.2	0.6	0.7	1.7	0.7
N of Valid	2100	1785	1887	1226	6998
N of Miss	433	242	246	155	1076

Table 236: How wrong do your parents feel it would be for YOU to: smoke marijuana?

Response	6	8	10	12	Total
Very wrong	96.5	88.0	83.6	76.4	87.3
Wrong	2.5	6.6	8.8	11.3	6.8
A little bit wrong	0.6	3.6	4.7	6.2	3.
Not at all wrong	0.4	1.8	3.0	6.1	
N of Valid	2099	1779	1884	1222	Ī
N of Miss	434	248	249	159	

Table 237: How wrong do your parents feel it would be for YOU to: use prescription drugs not prescribed to you?

Response	6	8	10	12	Total
Very wrong	96.1	91.6	91.1	89.7	92.5
Wrong	3.1	6.3	6.6	7.4	5.6
A little bit wrong	0.6	1.6	1.6	1.7	1.3
Not at all wrong	0.2	0.5	0.7	1.1	0.6
N of Valid	2096	1780	1883	1225	6984
N of Miss	437	247	250	156	1090

Table 238: How wrong do your parents feel it would be for YOU to: steal something?

Response	6	8	10	12	Total	
Very wrong	89.1	83.6	84.8	86.7	86.1	
Wrong	9.4	12.6	12.1	11.2	11.3	
A little bit wrong	1.1	3.3	2.6	1.2	2.1	
Not at all wrong	0.4	0.6	0.5	0.9	0.5	
N of Valid	2101	1779	1886	1223	6989	
N of Miss	432	248	247	158	1085	

Table 239: How wrong do your parents feel it would be for YOU to: draw graffiti, write things, or draw pictures on buildings or other property (without the owner's permission)?

Response	6	8	10	12	Total
Very wrong	91.8	86.4	87.1	85.9	88.1
Wrong	6.6	9.9	9.2	10.0	8.8
A little bit wrong	1.2	3.1	2.9	2.5	2.
Not at all wrong	0.4	0.6	0.8	1.5	
N of Valid	2099	1784	1885	1226	I
N of Miss	434	243	248	155	

Table 240: How wrong do your parents feel it would be for YOU to: pick a fight with someone?

Response	6	8	10	12	Total
Very wrong	74.1	61.7	67.7	69.4	68.4
Wrong	18.4	24.2	19.2	20.2	20.4
A little bit wrong	6.4	11.9	11.1	8.0	9.4
Not at all wrong	1.0	2.2	2.0	2.4	1.8
N of Valid	2098	1779	1885	1227	6989
N of Miss	435	248	248	154	1085

Table 241: During the past 12 months, have you talked with at least one of your parents about the dangers of underage drinking and/or drinking and driving? By parents, we mean either your biological parents, adoptive parents, or adult guardians - whether or not they live with you.

Response	6	8	10	12	Total	
No	46.9	49.9	46.6	51.4	48.3	
Yes	53.1	50.1	53.4	48.6	51.7	
N of Valid	1993	1691	1799	1167	6650	
N of Miss	540	336	334	214	1424	

Table 242: The rules in my family are clear.

Response	6	8	10	12	Total		
NO!	4.0	5.2	5.9	7.8	5.5		
no	4.8	6.8	5.6	4.5	5.5		
yes	29.4	33.7	34.3	33.2	32.5		
YES!	61.8	54.3	54.2	54.5	56.5		
N of Valid	2059	1769	1870	1219	6917		
N of Miss	474	258	263	162	1157		

Table 243: People in my family have serious arguments about the same things, and often insult or yell at each other.

Response	6	8	10	12	Total	
NO!	44.1	36.6	32.7	37.0	37.9	
no	33.9	36.5	37.4	35.0	35.7	
yes	15.7	18.6	19.0	18.2	17.8	
YES!	6.3	8.4	10.9	9.7	8.7	
N of Valid	2057	1766	1877	1224	6924	
N of Miss	476	261	256	157	1150	

Table 244: When I am not at home, one of my parents knows where I am and who I am with.

Response	6	8	10	12	Total	
NO!	5.7	6.4	6.4	8.8	6.6	
no	4.4	4.6	6.6	6.4	5.4	
yes	25.7	34.3	35.1	35.4	32.1	
YES!	64.2	54.8	51.9	49.4	55.8	
N of Valid	2060	1769	1874	1221	6924	
N of Miss	473	258	259	160	1150	

Table 245: My family has clear rules about alcohol and drug use.

Response	6	8	10	12	Total		
NO!	5.8	7.3	6.8	8.4	6.9		
no	4.2	7.0	7.9	7.9	6.6		
yes	19.2	25.2	27.7	32.1	25.3		
YES!	70.8	60.5	57.6	51.5	61.2		
N of Valid	2048	1764	1868	1221	6901		
N of Miss	485	263	265	160	1173		

Table 246: If you skipped school would you be caught by your parents?

Response	6	8	10	12	Total	
NO!	6.0	7.1	8.7	13.1	8.3	
no	4.4	9.6	14.1	15.8	10.4	
yes	19.7	27.0	29.3	32.4	26.4	
YES!	69.9	56.4	47.9	38.7	55.0	
N of Valid	2051	1766	1876	1224	6917	
N of Miss	482	261	257	157	1157	

Table 247: My parents ask if I've gotten my homework done.

Response	6	8	10	12	Total	
NO!	5.7	9.7	10.9	16.3	10.0	
no	8.6	13.3	15.9	21.0	14.0	
yes	28.6	32.2	33.7	31.5	31.4	
YES!	57.1	44.8	39.5	31.3	44.6	
N of Valid	2056	1771	1874	1224	6925	
N of Miss	477	256	259	157	1149	

Table 248: Would your parents know if you did not come home on time?

Response	6	8	10	12	Total	
NO!	4.5	6.7	6.4	11.1	6.7	
no	6.1	8.7	8.4	9.2	8.0	
yes	25.7	30.2	31.8	34.4	30.1	
YES!	63.7	54.3	53.3	45.3	55.3	
N of Valid	2061	1772	1875	1225	6933	
N of Miss	472	255	258	156	1141	

Table 249: Do you know how to properly dispose of leftover prescription drugs?

Response	6	8	10	12	Total	
No	78.7	74.2	65.0	62.9	71.0	
Yes	21.3	25.8	35.0	37.1	29.0	
N of Valid	1976	1708	1815	1198	6697	
N of Miss	557	319	318	183	1377	

Table 250: Have any of your brothers or sisters ever: drunk beer, wine or hard liquor (for example, vodka, whiskey or gin)?

Response	6	8	10	12	Total	
No	77.7	65.9	58.9	53.5	65.3	
Yes	17.3	29.3	36.4	42.0	29.9	
I don't have any brothers or sisters	5.0	4.8	4.8	4.5	4.8	
N of Valid	2074	1772	1873	1225	6944	
N of Miss	459	255	260	156	1130	

Table 251: Have any of your brothers or sisters ever: smoked marijuana?

Response	6	8	10	12	Total		
No	90.3	79.7	72.6	65.2	78.4		
Yes	4.7	15.5	22.6	30.3	16.8		
I don't have any brothers or sisters	5.0	4.7	4.8	4.5	4.8		
N of Valid	2070	1771	1868	1221	6930		
N of Miss	463	256	265	160	1144		

Table 252: Have any of your brothers or sisters ever: smoked cigarettes?

Response	6	8	10	12	Total
No	87.6	82.3	77.9	75.0	81.4
Yes	7.4	13.0	17.3	20.6	13.8
I don't have any brothers or sisters	5.0	4.7	4.9	4.4	4.8
N of Valid	2070	1766	1872	1219	6927
N of Miss	463	261	261	162	1147

Table 253: Have any of your brothers or sisters ever: taken a handgun to school?

Response	6	8	10	12	Total	
No	94.6	93.9	93.9	94.2	94.2	
Yes	0.4	1.4	1.1	1.4	1.0	
I don't have any brothers or sisters	4.9	4.7	5.0	4.4	4.8	
N of Valid	2065	1767	1869	1221	6922	
N of Miss	468	260	264	160	1152	

Table 254: Have any of your brothers or sisters ever: been suspended or expelled from school?

Response	6	8	10	12	Total	
No	83.7	78.3	77.6	78.0	79.7	
Yes	11.4	16.9	17.6	17.5	15.6	
I don't have any brothers or sisters	4.9	4.8	4.8	4.5	4.8	
N of Valid	2066	1768	1869	1220	6923	
N of Miss	467	259	264	161	1151	

Table 255: Have any of your brothers or sisters ever: used e-cigarettes, e-cigars or e-hookahs (vaping)?

Response	6	8	10	12	Total	
No	84.8	74.4	71.1	69.3	75.7	
Yes	10.3	20.8	24.2	26.4	19.5	
I don't have any brothers or sisters	5.0	4.8	4.7	4.3	4.8	
N of Valid	2066	1769	1867	1222	6924	
N of Miss	467	258	266	159	1150	

Table 256: Have any of your brothers or sisters ever: used prescription drugs not prescribed to him/her?

Response	6	8	10	12	Total
No	92.6	90.3	89.2	87.7	90.2
Yes	2.4	4.9	6.0	7.9	5.0
I don't have any brothers or sisters	5.0	4.8	4.8	4.4	4.8
N of Valid	2069	1771	1868	1222	6930
N of Miss	464	256	265	159	1144

Table 257: Have you changed homes in the past year (the last 12 months)?

Response	6	8	10	12	Total		
No	74.7	73.6	76.4	77.8	75.4		
Yes	25.3	26.4	23.6	22.2	24.6		
N of Valid	2026	1742	1833	1194	6795		
N of Miss	507	285	300	187	1279		

Table 258: How many times have you changed homes since kindergarten?

Response	6	8	10	12	Total	
Never	34.7	27.9	28.9	28.6	30.3	
1 or 2 times	37.0	34.5	33.4	30.8	34.3	
3 or 4 times	18.1	23.1	20.3	21.5	20.6	
5 or 6 times	5.6	7.7	9.2	10.5	8.0	
7 or more times	4.7	6.9	8.1	8.6	6.9	
N of Valid	2059	1764	1866	1218	6907	
N of Miss	474	263	267	163	1167	

Table 259: Have you changed schools (including changing from elementary to middle and middle to high school) in the past year?

Response	6	8	10	12	Total	
No	41.6	45.8	46.8	76.9	50.3	
Yes	58.4	54.2	53.2	23.1	49.7	
N of Valid	2039	1736	1839	1203	6817	
N of Miss	494	291	294	178	1257	

Table 260: How many times have you changed schools since kindergarten (including changing from elementary to middle and middle to high school)?

Response	6	8	10	12	Total	
Never	19.8	18.8	20.3	24.5	20.5	
1 or 2 times	51.1	33.0	21.9	19.0	32.9	
3 or 4 times	20.1	33.1	38.3	35.4	31.0	
5 or 6 times	6.0	9.3	12.6	14.4	10.1	
7 or more times	3.0	5.8	7.0	6.7	5.4	
N of Valid	2045	1753	1856	1211	6865	
N of Miss	488	274	277	170	1209	

Table 261: Has anyone in your family ever had severe alcohol or drug problems?

Response	6	8	10	12	Total	
No	77.1	69.9	65.2	63.9	69.7	
Yes	22.9	30.1	34.8	36.1	30.3	
N of Valid	2029	1741	1855	1209	6834	
N of Miss	504	286	278	172	1240	

Table 262: About how many adults (over 21) have you known personally who in the past year have: used marijuana, crack, cocaine, or other drugs?

Response	6	8	10	12	Total	
0	84.6	74.8	67.6	61.8	73.5	
1	8.7	11.3	13.5	13.0	11.4	
2	3.5	6.0	7.9	9.8	6.5	
3-4	1.7	4.2	5.7	6.9	4.3	
5	1.5	3.6	5.2	8.6	4.3	
N of Valid	2061	1769	1875	1227	6932	
N of Miss	472	258	258	154	1142	

Table 263: About how many adults (over 21) have you known personally who in the past year have: sold or dealt drugs?

Response	6	8	10	12	Total
0	93.9	86.9	83.2	78.9	86.6
1	3.9	5.8	8.1	9.2	6.5
2	1.2	3.0	4.5	6.2	3
3-4	0.4	2.2	2.2	2.6	
5	0.5	2.0	2.0	3.0	
N of Valid	2055	1762	1871	1223	
N of Miss	478	265	262	158	

Table 264: About how many adults (over 21) have you known personally who in the past year have: done other things that could get them in trouble with the police, like stealing, selling stolen goods, mugging or assaulting others, etc.?

Response	6	8	10	12	Total		
0	90.4	83.7	81.4	80.7	84.5		
1	5.8	7.8	9.3	8.2	7.7		
2	1.6	3.6	3.8	5.3	3.4		
3-4	1.2	2.0	3.0	2.7	2.2		
5	1.0	2.9	2.5	3.1	2.3		
N of Valid	2057	1765	1874	1222	6918		
N of Miss	476	262	259	159	1156		

Table 265: About how many adults (over 21) have you known personally who in the past year have: gotten drunk or high?

Response	6	8	10	12	Total	
0	69.0	54.0	46.9	46.1	55.2	
1	16.1	17.4	18.0	13.2	16.4	
2	5.9	10.4	10.2	12.0	9.3	
3-4	4.4	7.2	9.6	8.4	7.2	
5	4.6	11.0	15.2	20.3	11.9	
N of Valid	2042	1757	1858	1208	6865	
N of Miss	491	270	275	173	1209	

Table 266: How honest were you in filling out this survey?

Response	6	8	10	12	Total	
I was very honest	79.6	72.0	71.3	69.9	73.7	
I was honest pretty much of the time	18.1	21.2	21.3	21.7	20.4	
I was honest some of the time	1.8	5.1	5.2	5.7	4.2	
I was honest once in a while	0.5	1.7	2.2	2.7	1.7	
I was not honest at all	0.0	0.0	0.0	0.0	0.0	
N of Valid	2122	1796	1915	1245	7078	
N of Miss	411	231	218	136	996	