2012 APNA



Arkansas Prevention Needs Assessment Student Survey

White County Tables

Arkansas Department of Human Services

Division of Behavioral Health Services

Prevention Services

Contents

INTRODUCTION	10
PERCENTAGE TABLES	15

List of Tables

1	Sex	16
2	Age	
3	Are you Hispanic or Latino?	16
4	What is your race? Black or African American	
5	What is your race? Asian	
6	What is your race? American Indian	
7	What is your race? Alaska Native	17
8	What is your race? White	
9	What is your race? Native Hawaiian or Other Pacific Islander	
10	What is your race? Other	18
11	What is the highest level of schooling completed by your mother or	
	father?	19
12	Think of where you live most of the time. Which of the following	
	people live there with you? Mother	19
13	Think of where you live most of the time. Which of the following	
	people live there with you? Stepmother	19
14	Think of where you live most of the time. Which of the following	
	people live there with you? Foster Mother	20
15	Think of where you live most of the time. Which of the following	
	people live there with you? Grandmother	20
16	Think of where you live most of the time. Which of the following	
	people live there with you? Aunt	20
17	Think of where you live most of the time. Which of the following	
	people live there with you? Father	20
18	Think of where you live most of the time. Which of the following	
	people live there with you? Stepfather	21
19	Think of where you live most of the time. Which of the following	
	people live there with you? Foster Father	21
20	Think of where you live most of the time. Which of the following	-
0.1	people live there with you? Grandfather	21
21	Think of where you live most of the time. Which of the following	01
00	people live there with you? Uncle	21
22	Think of where you live most of the time. Which of the following	00
00	people live there with you? Other Adults	22
23	Think of where you live most of the time. Which of the following	22
24	people live there with you? Brother(s)	22
24	Think of where you live most of the time. Which of the following	22
25	people live there with you? Stepbrother(s)	22
25	Think of where you live most of the time. Which of the following people live there with you? Sister(s)	22
26	Think of where you live most of the time. Which of the following	22
20	people live there with you? Stepsister(s)	23
	people live there with your Stepsister(s)	23

27	Think of where you live most of the time. Which of the following		52	Think of your four best friends (the friends you feel closest to). In	
	people live there with you? Other Children	23		the past year (12 months), how many of your best friends have:	
28	In my school, students have lots of chances to help decide things			participated in clubs, organizations or activities at school?	31
	like class activities and rules	23	53	Think of your four best friends (the friends you feel closest to). In	
29	Teachers ask me to work on special classroom projects	23		the past year (12 months), how many of your best friends have:	
30	My teacher(s) notices when I am doing a good job and lets me know			smoked cigarettes?	31
	about it	24	54	Think of your four best friends (the friends you feel closest to). In	
31	There are lots of chances for students in my school to get involved			the past year (12 months), how many of your best friends have:	
	in sports, clubs, and other school activities outside of class	24		tried beer, wine or hard liquor (for example, vodka, whiskey, or gin)	
32	There are lots of chances for students in my school to talk with a			when their parents didn't know about it?	32
	teacher one-on-one	24	55	Think of your four best friends (the friends you feel closest to). In	
33	I feel safe at my school	25		the past year (12 months), how many of your best friends have:	
34	The school lets my parents know when I have done something well.	25		made a commitment to stay drug-free?	32
35	My teachers praise me when I work hard in school	25	56	Think of your four best friends (the friends you feel closest to). In	
36	Are your school grades better than the grades of most students in			the past year (12 months), how many of your best friends have:	
	your class?	26		used marijuana?	32
37	I have lots of chances to be part of class discussions or activities	26	57	Think of your four best friends (the friends you feel closest to). In	
38	Now thinking back over the past year in school, how often did you:			the past year (12 months), how many of your best friends have:	
	enjoy being in school?	26		used prescription drugs or non-prescription drugs for the purposes	
39	Now thinking back over the past year in school, how often did you:			of getting high?	33
	hate being in school?	27	58	Think of your four best friends (the friends you feel closest to). In	
40	Now thinking back over the past year in school, how often did you:			the past year (12 months), how many of your best friends have:	
	try to do your best work in school?	27		used synthetic marijuana (K2, spice) or bath salts?	33
41	How often do you feel that the school work you are assigned is		59	Think of your four best friends (the friends you feel closest to). In	
	meaningful and important?	27		the past year (12 months), how many of your best friends have:	
42	Putting them all together, what were your grades like last year?	28		used LSD, cocaine, amphetamines, or other illegal drugs?	33
43	How important do you think the things you are learning in school		60	Think of your four best friends (the friends you feel closest to). In	
	are going to be for your later life?	28		the past year (12 months), how many of your best friends have:	
44	How interesting are most of your courses to you?	28		tried to do well in school?	34
45	During the LAST FOUR WEEKS how many whole days of school		61	Think of your four best friends (the friends you feel closest to). In	
	have you missed because you skipped or 'cut'?	29		the past year (12 months), how many of your best friends have:	
46	What are the chances you would be seen as cool if you: smoked			been suspended from school?	34
	cigarettes?	29	62	Think of your four best friends (the friends you feel closest to). In	
47	What are the chances you would be seen as cool if you: worked hard			the past year (12 months), how many of your best friends have:	
	at school?	29		liked school?	34
48	What are the chances you would be seen as cool if you: began		63	Think of your four best friends (the friends you feel closest to). In	
	drinking alcoholic beverages regularly, that is, at least once or twice			the past year (12 months), how many of your best friends have:	
	a month?	30		carried a handgun?	35
49	What are the chances you would be seen as cool if you: defended		64	Think of your four best friends (the friends you feel closest to). In	
	someone who was being verbally abused at school?	30		the past year (12 months), how many of your best friends have: sold	
50	What are the chances you would be seen as cool if you: smoked				35
	marijuana?	30	65	Think of your four best friends (the friends you feel closest to). In	
51	What are the chances you would be seen as cool if you: carried a			the past year (12 months), how many of your best friends have:	
	handgun?	31		regularly attended religious services?	35

66	Think of your four best friends (the friends you feel closest to). In the past year (12 months), how many of your best friends have:	
67	stolen or tried to steal a motor vehicle such as a car or motorcycle? Think of your four best friends (the friends you feel closest to). In	36
	the past year (12 months), how many of your best friends have: been arrested?	36
68	Think of your four best friends (the friends you feel closest to). In the past year (12 months), how many of your best friends have:	
69	dropped out of school?	36
	been members of a gang?	37
70	How old were you when you first: smoked marijuana?	37
71	How old were you when you first: smoked a cigarette, even just a puff?	38
72	How old were you when you first: had more than a sip or two of	
73	beer, wine or hard liquor (for example, vodka, whiskey, or gin)? How old were you when you first: began drinking alcoholic beverages	38
	regularly, that is, at least once or twice a month?	39
74	How old were you when you first: used Daztrex?	39
75	How old were you when you first: got suspended from school?	40
76	How old were you when you first: got arrested?	40
77	How old were you when you first: carried a handgun?	41
78	How old were you when you first: attacked someone with the idea of seriously hurting them?	41
79 80	How old were you when you first: belonged to a gang? How wrong do you think it is for someone your age to: take a	42
	handgun to school?	42
81	How wrong do you think it is for someone your age to: steal anything worth more than \$5?	42
82	How wrong do you think it is for someone your age to: pick a fight with someone?	43
83	How wrong do you think it is for someone your age to: attack someone with the idea of seriously hurting them?	43
84	How wrong do you think it is for someone your age to: stay away from school all day when their parents think they are at school?	43
85	How wrong do you think it is for someone your age to: drink beer, wine or hard liquor (for example, vodka, whiskey, or gin) regularly? .	44
86	How wrong do you think it is for someone your age to: smoke cigarettes?	44
87	How wrong do you think it is for someone your age to: smoke marijuana?	44
88	How wrong do you think it is for someone your age to: use pre- scription drugs or non-prescription drugs for the purpose of getting	
	high?	45

89	How wrong do you think it is for someone your age to: use synthetic marijuana (K2, spice) or bath salts?	45
90	How wrong do you think it is for someone your age to: use LSD,	43
	cocaine, amphetamines or another illegal drug?	45
91	At school during the past 12 months, did you receive help from the	
	resource teacher, speech therapist or other special education teacher?	46
92	How many times in the past year (12 months) have you: been	
	suspended from school?	46
93	How many times in the past year (12 months) have you: carried a	
	handgun?	46
94	How many times in the past year (12 months) have you: sold illegal	
	drugs?	47
95	How many times in the past year (12 months) have you: stolen or	
	tried to steal a motor vehicle such as a car or motorcycle?	47
96	How many times in the past year (12 months) have you: participated	
	in clubs, organizations or activities at school?	48
97	How many times in the past year (12 months) have you: been arrested?	48
98	How many times in the past year (12 months) have you: attacked	
	someone with the idea of seriously hurting them?	49
99	How many times in the past year (12 months) have you: been drunk	
	or high at school?	49
100	How many times in the past year (12 months) have you: taken a	
100	handgun to school?	50
101	Are you currently on probation, or assigned a probation officer with	00
-01	Juvenile Court?	50
102	Have you ever belonged to a gang?	50
103	If you have ever belonged to a gang, did that gang have a name?	51
104	You are at a party at someone's house, and one of your friends offers	01
10.	you a drink containing alcohol. What would you say or do?	51
105	How often do you attend religious services or activities?	51
106	I think sometimes it's okay to cheat at school	52
107	It is important to think before you act	52
108	Sometimes I think that life is not worth it.	52
109	At times I think I am no good at all	53
110	All in all, I am inclined to think that I am a failure.	53
111	In the past year, have you felt depressed or sad MOST days, even	00
	if you felt okay sometimes?	53
112	It is all right to beat up people if they start the fight	54
	I think it is okay to take something without asking if you can get	٠.
110	away with it.	54
114	Where do you get the most information about living a drug and	J 1
117	alcohol free life? Parents/guardians	54
115	Where do you get the most information about living a drug and	J-7
113	alcohol free life? Friends	55
	disense nee met i nends	55

116	Where do you get the most information about living a drug and alcohol free life? Family members	55
117	Where do you get the most information about living a drug and	
110	alcohol free life? School	55
118	alcohol free life? Internet	56
119	Where do you get the most information about living a drug and alcohol free life? TV	56
120	Where do you get the most information about living a drug and alcohol free life? Social media	56
121	How much do you think people risk harming themselves (physically or in other ways) if they: smoked one or more packs of cigarettes per day?	57
122	How much do you think people risk harming themselves (physically	
123	or in other ways) if they: try marijuana once or twice?	57
125	or in other ways) if they: smoke marijuana once or twice a week?	57
124	How much do you think people risk harming themselves (physically or in other ways) if they: take one or two drinks of an alcoholic	
125	beverage (beer, wine, liquor) nearly every day?	58
120	or in other ways) if they: have five or more drinks of an alcoholic	
	beverage once or twice each weekend?	58
126	How much do you think people risk harming themselves (physically or in other ways) if they: use prescription drugs that are not pre-	
127	scribed to them?	58
121	or in other ways) if they: use non-prescription drugs to get high?	59
128	Have you ever used smokeless tobacco (chew, snuff, plug, dipping	
100	tobacco, or chewing tobacco)?	59
129 130	How often have you taken smokeless tobacco during the past 30 days? Have you ever smoked cigarettes?	59 60
131	How frequently have you smoked cigarettes during the past 30 days?	60
132	Which statement best describes rules about smoking inside your	00
	home?	60
133	Which statement best describes rules about smoking in your family	
	cars?	61
134	During this school year, were you taught in any of your classes about the dangers of tobacco use?	61
135	During the past 12 months, have you participated in any commu-	01
	nity activities to discourage people your age from using cigarettes, chewing tobacco, snuff, dip or cigars?	61
136	Think back over the last two weeks. How many times have you had	60
	five or more alcoholic drinks in a row?	62

137	During the past 30 days, how many times did you ride in a car or other vehicle driven by someone who had been drinking alcohol or using drugs to get high?	62
138	During the past 30 days, how many times did you drive a car or other vehicle when you had been drinking alcohol or using drugs to	02
139	get high?	
	did you usually get it?	63
140	If you drank alcohol (not just a sip or taste) in the past year, where did you usually drink it?	63
141	How do you feel about someone your age having one or two drinks of an alcoholic beverage nearly every day?	64
142	On how many occasions have you had alcoholic beverages (beer, wine or hard liquor) to drink in your lifetime - more than just a few	<i>C</i> 4
143	sips?	64
	alcoholic beverage during the past 30 days?	64
144	hashish (hash, hash oil) in your lifetime?	65
145	On how many occasions have you used marijuana (grass, pot) or hashish (hash, hash oil) during the past 30 days?	65
146	On how many occasions have you used LSD or other psychedelics in your lifetime?	65
147	On how many occasions have you used LSD or other psychedelics during the past 30 days?	
148	On how many occasions have you used cocaine or crack in your lifetime?	
149	On how many occasions have you used cocaine or crack during the	
150	on how many occasions have you sniffed glue, breathed the contents of an aerosol spray can, or inhaled other gases or sprays, in order to	
151	get high in your lifetime?	67
	get high during the past 30 days?	
152		68
153	On how many occasions have you used Daztrex during the past 30	60
154	days?	68
	lifetime?	68
155	On how many occasions have you used synthetic marijuana during the past 30 days?	69
156	On how many occasions have you used methamphetamines (meth, speed, crank, crystal meth) in your lifetime?	69

157	On how many occasions have you used methamphetamines (meth, speed, crank, crystal meth) in the past 30 days?	69
158	On how many occasions have you used other chemical products (bath salts, plant food, etc.) in your lifetime?	70
159	On how many occasions have you used other chemical products (bath salts, plant food, etc.) during the past 30 days?	70
160	On how many occasions have you used heroin or other opiates in	
161	your lifetime?	70
	the past 30 days?	71
162	On how many occasions have you used MDMA ('X', 'E', or ecstasy) in your lifetime?	71
163	On how many occasions have you used MDMA ('X', 'E', or ecstasy)	71
164	during the past 30 days? On how many occasions have you taken prescription drugs (such as Valium, Xanax, Ritalin, Adderall, OxyContin, Darvocet, or sleeping	71
165	pills) not prescribed to you in your lifetime? On how many occasions have you taken prescription drugs (such as Valium, Xanax, Ritalin, Adderall, OxyContin, Darvocet, or sleeping	72
166	pills) not prescribed to you during the past 30 days?	72
	such as diet pills (for example, Dietac, Dexatrim or Prolamine), stay-awake pills (for example No-Doz, Vivarin, or Wake), or cough	
167	or cold medicines (robos, DXM, etc.) to get high in your lifetime? . On how many occasions have you taken non-prescription medicines such as diet pills (for example, Dietac, Dexatrim or Prolamine), stay-awake pills (for example No-Doz, Vivarin, or Wake), or cough or cold medicines (robos, DXM, etc.) to get high during the past	73
168	30 days?	73 74
169	On how many occasions have you drunk flavored alcoholic beverages, sometimes called 'alcopops' (like Mike's Hard Lemonade,	74
170	Smirnoff Ice, Bacardi Breezers, etc.) in your lifetime? On how many occasions have you drunk flavored alcoholic bev-	74
	erages, sometimes called 'alcopops' (like Mike's Hard Lemonade, Smirnoff Ice, Bacardi Breezers, etc.) during the past 30 days?	75
171	If you used prescription drugs or over the counter drugs without a doctor telling you to use it or for the purpose of getting high, where	
172	did you get these drugs? During the last month, about how many marijuana cigarettes, or	75 7 5
173	the equivalent, did you smoke a day, on the average? How wrong do your friends feel it would be for YOU to: drink alcohol?	76 76
174	How wrong do your friends feel it would be for YOU to: smoke	
	tobacco?	76

175	How wrong do your friends feel it would be for YOU to: smoke marijuana?		77
176	How wrong do your friends feel it would be for YOU to: use prescription drugs not prescribed to you		77
177	How wrong would most adults (over 21) in your neighborhood think it is for kids your age: to use marijuana?		77
178	How wrong would most adults (over 21) in your neighborhood think it is for kids your age: to drink alcohol?		78
179	How wrong would most adults (over 21) in your neighborhood think it is for kids your age: to smoke cigarettes?	•	78
180	How much do each of the following statements describe your neighborhood? crime and/or drug selling	•	78
181	How much do each of the following statements describe your neighborhood? fights	•	79
182	How much do each of the following statements describe your neighborhood? lots of empty or abandoned buildings	•	79
183	How much do each of the following statements describe your neigh-	•	79
184	borhood? lots of graffiti		80
185	If a kid smoked marijuana in your neighborhood would he or she be		00
186	caught by the police?	•	80
	whiskey, or gin) in your neighborhood would he or she be caught by the police?		80
187	If a kid carried a handgun in your neighborhood would he or she be caught by the police?		81
188	If you wanted to get some cigarettes, how easy would it be for you to get some?		81
189	If you wanted to get some beer, wine or hard liquor (for example, vodka, whiskey, or gin), how easy would it be for you to get some?		81
190	If you wanted to get a drug like cocaine, LSD, or amphetamines,		00
191	how easy would it be for you to get some?	•	82
192	get one?		82
192	to get some?		82
193	If you wanted to get prescription drugs for the purpose of getting high, how easy would it be for you to get some?		83
194	If you wanted to get synthetic marijuana such as K2 or chemical products such as bath salts to get high, how easy would it be for	•	03
105	you to get some?		83
195	If you wanted to get steroids to enhance athletic performance, how easy would it be for you to get some?		83

196	During the past 12 months, have you participated in any alcohol prevention programs or seen any alcohol prevention messages in your school or community? Yes, a school-based program focused	0.4
197	on preventing underage drinking and/or drinking and driving During the past 12 months, have you participated in any alcohol prevention programs or seen any alcohol prevention messages in your school or community? Yes, a community-based program focused on preventing underage drinking and/or drinking and driving (for	84
198	example, through your church or temple or through youth groups like Boys and Girls Club or 4-H)	84
	drinking and/or drinking and driving (for example, newspaper ads, posters, pamphlets, radio, TV)	84
199	During the past 12 months, have you participated in any alcohol prevention programs or seen any alcohol prevention messages in	
200	your school or community? No	84
200	wine or hard liquor (for example, vodka, whiskey or gin) regularly?	85
201	How wrong do your parents feel it would be for YOU to: smoke	
202	tobacco?	85
202	marijuana?	85
203	How wrong do your parents feel it would be for YOU to: use prescription drugs not prescribed to you?	
204	How wrong do your parents feel it would be for YOU to: steal something worth more than \$5?	
205	How wrong do your parents feel it would be for YOU to: draw graffiti, write things, or draw pictures on buildings or other property	
206	(without the owner's permission)? How wrong do your parents feel it would be for YOU to: pick a fight with someone?	
207	During the past 12 months, have you talked with at least one of your parents about the dangers of underage drinking and/or drinking and driving? By parents, we mean either your biological parents, adoptive parents, stepparents, or adult guardians - whether or not	01
	they live with you	
208	The rules in my family are clear	
209210	People in my family often insult or yell at each other	88
	who I am with.	
211	We argue about the same things in my family over and over	88

212	If you drank some beer or wine or liquor (for example, vodka, whiskey, or gin) without your parents' permission, would you be	
	caught by your parents?	89
213	My family has clear rules about alcohol and drug use	89
214	If you carried a handgun without your parents' permission, would	
	you be caught by your parents?	89
215	If you skipped school would you be caught by your parents?	90
216	My parents ask if I've gotten my homework done	90
217	People in my family have serious arguments	90
218	Would your parents know if you did not come home on time?	91
219	Have any of your brothers or sisters ever: drunk beer, wine or hard	
	liquor (for example, vodka, whiskey or gin)?	91
220	Have any of your brothers or sisters ever: smoked marijuana?	91
221	Have any of your brothers or sisters ever: smoked cigarettes?	91
222	Have any of your brothers or sisters ever: taken a handgun to school?	92
223	Have any of your brothers or sisters ever: been suspended or expelled	-
	from school?	92
224	Have you changed homes in the past year (the last 12 months)?	92
225	How many times have you changed homes since kindergarten?	92
226	Have you changed schools (including changing from elementary to	-
	middle and middle to high school) in the past year?	93
227	How many times have you changed schools since kindergarten (in-	
	cluding changing from elementary to middle and middle to high	
	school)?	93
228	Has anyone in your family ever had severe alcohol or drug problems?	93
229	About how many adults (over 21) have you known personally who	
	in the past year have: used marijuana, crack, cocaine, or other drugs?	94
230	About how many adults (over 21) have you known personally who	•
	in the past year have: sold or dealt drugs?	94
231	About how many adults (over 21) have you known personally who	•
	in the past year have: done other things that could get them in	
	trouble with the police, like stealing, selling stolen goods, mugging	
	or assaulting others, etc.?	94
232	About how many adults (over 21) have you known personally who	•
	in the past year have: gotten drunk or high?	95
233	Have you seen or heard information about underage drinking in the	
	past 12 months from the following sources? Radio	95
234	Have you seen or heard information about underage drinking in the	
	past 12 months from the following sources? TV	95
235	Have you seen or heard information about underage drinking in the	
	past 12 months from the following sources? Print. This includes	
	information on underage drinking you may have seen in the news-	
	paper, on a billboard, in pamphlets, on stickers, etc	95

236	Have you seen or heard information about underage drinking in the past 12 months from the following sources? Website or social media? (Facebook, Myspace, website, etc.)	96
237		
	vincing	96
238	The next questions ask about your opinions of the information you saw or heard. If you have seen or heard more than one ad, please think about your favorite ad when answering these questions. The	
	information about underage drinking that I saw or heard grabbed	0.0
239	my attention	96
239	saw or heard. If you have seen or heard more than one ad, please think about your favorite ad when answering these questions. The information about underage drinking that I saw or heard said some-	
	thing important to me.	97
240	The next questions ask about your opinions of the information you saw or heard. If you have seen or heard more than one ad, please think about your favorite ad when answering these questions. Seeing	
	or hearing this information about underage drinking made me want to stop or decrease my drinking.	97
241	How honest were you in filling out this survey?	97

List of Figures

1	Grade Chart														11
2	Gender Chart .														12
3	Age Chart														13
4	Ethnic Origin Ch	art													14

1 INTRODUCTION

This report was generated from data collected on the 2012 Arkansas Prevention Needs Assessment Student Survey. This report contains basic frequency tables of all data collected and graphs on the selected demographic variables of grade, gender, age and ethnic origin. The graph on ethnic origin is represented as a bar chart rather than as a pie chart. This is because students were allowed to mark more than one response for ethnic origin as opposed to being allowed to mark only one response. The bars represent the percent of students who marked each of the ethnic categories.

Questions regarding the information found in this report can be directed to:

Pride Surveys 160 Vanderbilt Court Bowling Green, KY 42103 1-800-279-6361 www.pridesurveys.com

Grade Chart

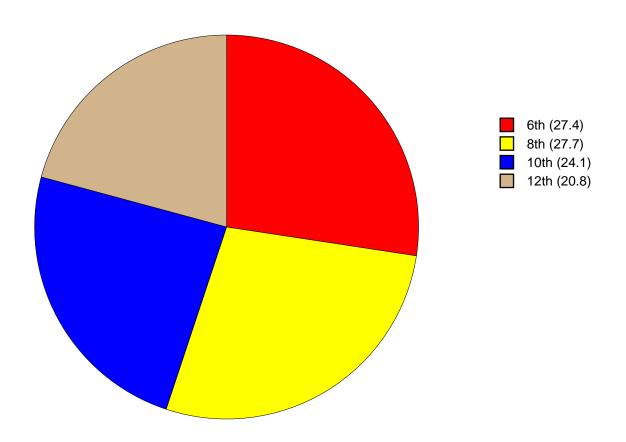


Figure 1: Grade Chart

Gender Chart



Figure 2: Gender Chart

Age Chart

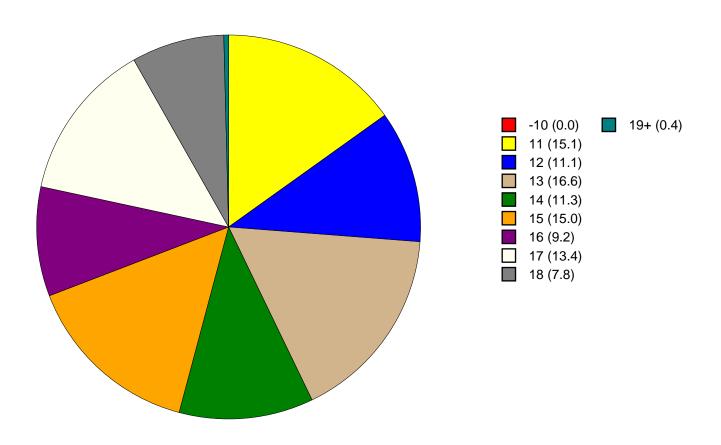


Figure 3: Age Chart

Ethnic Origin Chart

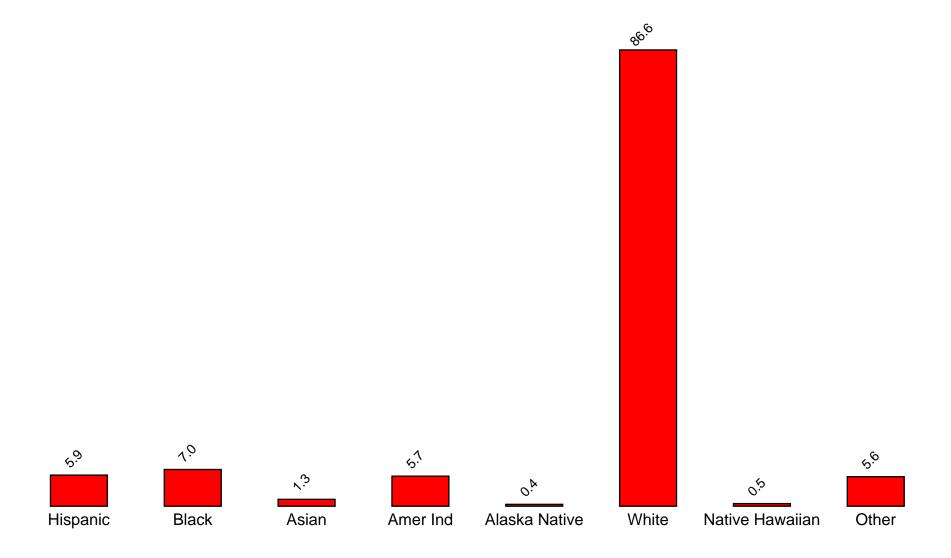


Figure 4: Ethnic Origin Chart

2 PERCENTAGE TABLES

The following tables contain frequency distribution detailing how your students responded to each question on the survey. The tables appear in the same order as the questions on the survey. The tables include breakdowns by grade level as well as overall percentages. The *N* of *Valid* row is a frequency count of the number of valid responses to each question for each grade and overall. The *N* of *Miss* row is a frequency count of the number of invalid(marked more than one response) or missing (i.e. did not respond) responses to each question for each grade and overall.

For the questions that allowed more than one response (i.e. race, live with, etc.) each response becomes a separate table. If a student did not mark the response, that was counted as a NO response, and if they did mark the response, that was counted as a YES response. Since a non response is a valid response for these questions, the *N of Miss* will always be zero for these questions.

Table 1: Sex

Response	6	8	10	12	Total	
Male	50.8	48.3	51.0	48.9	49.8	
Female	49.2	51.7	49.0	51.1	50.2	
N of Valid	778	784	684	587	2833	
N of Miss	1	3	2	4	10	

Table 2: Age

Response	6	8	10	12	Total	
10 or younger	0.1	0.0	0.0	0.0	0.0	
11	55.2	0.0	0.0	0.0	15.1	
12	40.5	0.0	0.0	0.0	11.1	
13	4.1	56.1	0.0	0.0	16.6	
14	0.0	39.8	1.3	0.0	11.3	
15	0.0	4.0	57.7	0.0	15.0	
16	0.0	0.1	36.6	1.4	9.2	
17	0.0	0.0	4.1	59.9	13.4	
18	0.0	0.0	0.3	37.1	7.8	
19 or older	0.0	0.0	0.0	1.7	0.4	
N of Valid	777	783	685	588	2833	
N of Miss	2	4	1	3	10	

Table 3: Are you Hispanic or Latino?

Response	6	8	10	12	Total	
No	94.4	94.8	93.2	93.8	94.1	
Yes	5.6	5.2	6.8	6.2	5.9	
N of Valid	719	767	677	584	2747	
N of Miss	60	20	9	7	96	

Table 4: What is your race? Black or African American

Response	6	8	10	12	Total		
No	91.9	92.8	93.6	94.2	93.0		
Yes	8.1	7.2	6.4	5.8	7.0		
N of Valid	779	787	686	591	2843		
N of Miss	0	0	0	0	0		

Table 5: What is your race? Asian

Response	6	8	10	12	Total	
No	99.0	99.0	98.7	98.0	98.7	
Yes	1.0	1.0	1.3	2.0	1.3	
N of Valid	779	787	686	591	2843	
N of Miss	0	0	0	0	0	

Table 6: What is your race? American Indian

Response	6	8	10	12	Total
No	91.5	95.2	95.2	95.8	94.3
Yes	8.5	4.8	4.8	4.2	5.7
N of Valid	779	787	686	591	2843
N of Miss	0	0	0	0	0

Table 7: What is your race? Alaska Native

Response	6	8	10	12	Total
No	99.5	99.7	99.9	99.5	99.6
Yes	0.5	0.3	0.1	0.5	0.4
N of Valid	779	787	686	591	2843
N of Miss	0	0	0	0	0

Table 8: What is your race? White

Response	6	8	10	12	Total	
No	17.5	12.3	12.2	11.0	13.4	
Yes	82.5	87.7	87.8	89.0	86.6	
N of Valid	779	787	686	591	2843	
N of Miss	0	0	0	0	0	

Table 9: What is your race? Native Hawaiian or Other Pacific Islander

Response	6	8	10	12	Total	
No	99.6	99.6	99.6	99.2	99.5	
Yes	0.4	0.4	0.4	8.0	0.5	
N of Valid	779	787	686	591	2843	
N of Miss	0	0	0	0	0	

Table 10: What is your race? Other

Response	6	8	10	12	Total	
No	93.3	94.2	95.0	95.4	94.4	
Yes	6.7	5.8	5.0	4.6	5.6	
N of Valid	779	787	686	591	2843	
N of Miss	0	0	0	0	0	

Table 11: What is the highest level of schooling completed by your mother or father?

Response	6	8	10	12	Total
Completed grade school or less	4.1	1.6	1.6	1.0	2.1
Some high school	4.6	6.0	9.1	13.0	7.9
Completed high school	13.1	16.4	20.2	19.5	17.1
Some college	10.7	16.7	19.3	21.3	16.7
Completed college	23.6	23.7	27.4	25.3	24.9
Graduate or professional school after col-	8.6	10.1	10.8	12.5	10.4
lege					
Don't know	34.5	24.8	9.7	6.3	19.8
Does not apply	8.0	8.0	1.8	1.2	1.1
N of Valid	740	773	678	586	2777
N of Miss	39	14	8	5	66

Table 12: Think of where you live most of the time. Which of the following people live there with you? Mother

Response	6	8	10	12	Total	
No	17.3	19.3	17.6	18.1	18.1	
Yes	82.7	80.7	82.4	81.9	81.9	
N of Valid	779	787	686	591	2843	
N of Miss	0	0	0	0	0	

Table 13: Think of where you live most of the time. Which of the following people live there with you? Stepmother

Response	6	8	10	12	Total	
No	94.4	90.6	92.4	93.1	92.6	
Yes	5.6	9.4	7.6	6.9	7.4	
N of Valid	779	787	686	591	2843	
N of Miss	0	0	0	0	0	

Table 14: Think of where you live most of the time. Which of the following people live there with you? Foster Mother

Response	6	8	10	12	Total
No	99.9	99.2	99.9	99.8	99.7
Yes	0.1	8.0	0.1	0.2	0.3
N of Valid	779	787	686	591	2843
N of Miss	0	0	0	0	0

Table 15: Think of where you live most of the time. Which of the following people live there with you? Grandmother

Response	8	3 :	10	12	Total
No 85.6	90.9	89	9.2	92.2	89.3
Yes 14.4	9.3	. 10	8.0	7.8	10.7
N of Valid 779	787	7 6	86	591	2843
N of Miss	()	0	0	0

Table 16: Think of where you live most of the time. Which of the following people live there with you? Aunt

Response	6	8	10	12	Total
No	96.3	97.7	96.5	95.6	96.6
Yes	3.7	2.3	3.5	4.4	3.4
N of Valid	779	787	686	591	2843
N of Miss	0	0	0	0	C

Table 17: Think of where you live most of the time. Which of the following people live there with you? Father

Response	6	8	10	12	Total	
No	43.3	37.9	42.9	44.8	42.0	
Yes	56.7	62.1	57.1	55.2	58.0	
N of Valid	779	787	686	591	2843	
N of Miss	0	0	0	0	0	

Table 18: Think of where you live most of the time. Which of the following people live there with you? Stepfather

Response	6	8	10	12	Total	
No	84.2	84.9	83.2	82.6	83.8	
Yes	15.8	15.1	16.8	17.4	16.2	
N of Valid	779	787	686	591	2843	
N of Miss	0	0	0	0	0	

Table 19: Think of where you live most of the time. Which of the following people live there with you? Foster Father

Response	6	8	10	12	Total	
No	100.0	99.4	99.9	100.0	99.8	
Yes	0.0	0.6	0.1	0.0	0.2	
N of Valid	779	787	686	591	2843	
N of Miss	0	0	0	0	0	

Table 20: Think of where you live most of the time. Which of the following people live there with you? Grandfather

Response	6	8	10	12	Total
No	90.0	94.4	93.6	95.1	93.1
Yes	10.0	5.6	6.4	4.9	6.9
N of Valid	779	787	686	591	2843
N of Miss	0	0	0	0	0

Table 21: Think of where you live most of the time. Which of the following people live there with you? Uncle

Response	6	8	10	12	Total	
No	95.3	96.8	97.5	96.6	96.5	
Yes	4.7	3.2	2.5	3.4	3.5	
N of Valid	779	787	686	591	2843	
N of Miss	0	0	0	0	0	

Table 22: Think of where you live most of the time. Which of the following people live there with you? Other Adults

Response	6	8	10	12	Total
No	97.4	98.1	96.8	95.4	97.0
Yes	2.6	1.9	3.2	4.6	3.0
N of Valid	779	787	686	591	2843
N of Miss	0	0	0	0	0

Table 23: Think of where you live most of the time. Which of the following people live there with you? Brother(s)

Response	6	8	10	12	Total	
No	54.0	52.9	59.5	65.7	57.4	
Yes	46.0	47.1	40.5	34.3	42.6	
N of Valid	779	787	686	591	2843	
N of Miss	0	0	0	0	0	

Table 24: Think of where you live most of the time. Which of the following people live there with you? Stepbrother(s)

Response	6	8	10	12	Total
No	94.6	94.4	96.9	95.3	95.3
Yes	5.4	5.6	3.1	4.7	4.7
N of Valid	779	787	686	591	2843
N of Miss	0	0	0	0	0

Table 25: Think of where you live most of the time. Which of the following people live there with you? Sister(s)

Response	6	8	10	12	Total	
No	56.7	58.7	60.5	62.3	59.3	
Yes	43.3	41.3	39.5	37.7	40.7	
N of Valid	779	787	686	591	2843	
N of Miss	0	0	0	0	0	

Table 26: Think of where you live most of the time. Which of the following people live there with you? Stepsister(s)

Response	6	8	10	12	Total	
No	94.7	95.0	96.9	95.9	95.6	
Yes	5.3	5.0	3.1	4.1	4.4	
N of Valid	779	787	686	591	2843	
N of Miss	0	0	0	0	0	

Table 27: Think of where you live most of the time. Which of the following people live there with you? Other Children

Response	6	8	10	12	Total	
No	96.3	96.1	94.6	94.4	95.4	
Yes	3.7	3.9	5.4	5.6	4.6	
N of Valid	779	787	686	591	2843	
N of Miss	0	0	0	0	0	

Table 28: In my school, students have lots of chances to help decide things like class activities and rules.

Response	6	8	10	12	Total
NO!	13.7	15.1	11.7	13.4	13.6
no	41.3	39.9	42.4	35.0	39.9
yes	39.1	39.9	38.7	38.7	39.2
YES!	5.8	5.0	7.2	12.9	7.4
N of Valid	757	779	684	589	2809
N of Miss	22	8	2	2	34

Table 29: Teachers ask me to work on special classroom projects.

Response	6	8	10	12	Total			
NO!	9.5	9.6	9.6	8.1	9.3			
no	34.4	41.7	45.8	45.2	41.4			
yes	43.9	41.7	39.5	39.4	41.3			
YES!	12.3	7.1	5.1	7.3	8.0			
N of Valid	759	780	684	589	2812			
N of Miss	20	7	2	2	31			

Table 30: My teacher(s) notices when I am doing a good job and lets me know about it.

Response	6	8	10	12	Total	
NO!	5.5	7.2	6.3	3.8	5.8	
no	15.8	21.4	27.4	23.2	21.7	
yes	47.2	51.5	52.1	56.8	51.6	
YES!	31.4	19.9	14.2	16.2	20.8	
N of Valid	758	780	682	586	2806	
N of Miss	21	7	4	5	37	

Table 31: There are lots of chances for students in my school to get involved in sports, clubs, and other school activities outside of class.

Response	6	8	10	12	Total
NO!	4.3	2.6	1.5	1.2	2.5
no	12.1	5.6	2.5	3.7	6.2
yes	38.6	38.4	36.0	33.4	36.9
YES!	44.9	53.4	60.0	61.6	54.4
N of Valid	759	783	683	589	2814
N of Miss	20	4	3	2	29

Table 32: There are lots of chances for students in my school to talk with a teacher one-on-one.

Response	6	8	10	12	Total	
NO!	4.7	4.2	2.3	2.4	3.5	
no	20.1	17.8	23.3	13.8	18.9	
yes	45.3	51.4	53.0	55.6	51.0	
YES!	29.9	26.6	21.4	28.2	26.6	
N of Valid	763	782	683	588	2816	
N of Miss	16	5	3	3	27	

Table 33: I feel safe at my school.

Response	6	8	10	12	Total
NO!	5.0	6.5	3.4	1.9	4.4
no	8.6	11.5	10.3	7.7	9.6
yes	42.4	52.7	60.7	55.1	52.4
YES!	44.1	29.3	25.6	35.3	33.7
N of Valid	760	782	680	586	2808
N of Miss	19	5	6	5	35

Table 34: The school lets my parents know when I have done something well.

Response	6	8	10	12	Total		
NO!	12.2	16.8	19.4	22.3	17.3		
no	31.5	42.4	50.4	47.8	42.5		
yes	33.9	33.1	25.3	24.3	29.6		
YES!	22.5	7.7	4.9	5.6	10.6		
N of Valid	756	776	679	588	2799		
N of Miss	23	11	7	3	44		

Table 35: My teachers praise me when I work hard in school.

Response	6	8	10	12	Total	
NO!	13.7	13.3	14.4	9.7	12.9	
no	31.7	41.9	43.0	34.9	38.0	
yes	35.5	37.3	37.6	48.2	39.2	
YES!	19.1	7.5	5.0	7.2	9.9	
N of Valid	738	774	681	587	2780	
N of Miss	41	13	5	4	63	

Table 36: Are your school grades better than the grades of most students in your class?

Response	6	8	10	12	Total
NO!	8.8	6.5	7.5	2.9	6.6
no	31.5	30.4	30.8	23.0	29.3
yes	39.5	48.0	48.0	54.7	47.1
YES!	20.2	15.0	13.7	19.4	17.0
N of Valid	749	779	681	587	2796
N of Miss	30	8	5	4	47

Table 37: I have lots of chances to be part of class discussions or activities.

Response	6	8	10	12	Total	
NO!	5.4	3.0	1.8	1.2	3.0	
no	13.9	18.9	12.7	9.4	14.0	
yes	49.9	54.2	64.6	63.7	57.5	
YES!	30.9	24.0	20.9	25.7	25.5	
N of Valid	764	779	683	587	2813	
N of Miss	15	8	3	4	30	

Table 38: Now thinking back over the past year in school, how often did you: enjoy being in school?

Response	6	8	10	12	Total	
Never	8.4	8.6	9.8	8.0	8.7	
Seldom	7.3	9.5	12.0	14.6	10.6	
Sometimes	34.9	39.0	37.0	40.0	37.6	
Often	26.8	27.7	29.3	28.2	28.0	
Almost always	22.6	15.3	11.9	9.2	15.2	
N of Valid	765	780	682	588	2815	
N of Miss	14	7	4	3	28	

Table 39: Now thinking back over the past year in school, how often did you: hate being in school?

Response	6	8	10	12	Total
Never	19.8	7.6	5.7	3.7	9.6
Seldom	24.5	27.6	26.8	26.9	26.4
Sometimes	33.1	36.5	34.8	37.9	35.4
Often	12.9	17.0	20.5	20.7	17.5
Almost always	9.7	11.3	12.2	10.7	11.0
N of Valid	762	778	682	588	2810
N of Miss	17	9	4	3	33

Table 40: Now thinking back over the past year in school, how often did you: try to do your best work in school?

Response	6	8	10	12	Total
Never	0.3	0.4	0.4	0.2	0.3
Seldom	1.2	1.6	2.5	2.2	1.8
Sometimes	5.4	10.6	15.5	14.2	11.1
Often	18.3	33.0	33.8	36.9	30.0
Almost always	74.9	54.4	47.7	46.6	56.7
N of Valid	760	772	677	586	2795
N of Miss	19	15	9	5	48

Table 41: How often do you feel that the school work you are assigned is meaningful and important?

Response	6	8	10	12	Total	
Never	4.7	6.3	7.9	5.8	6.2	
Seldom	9.0	15.8	21.5	21.1	16.4	
Sometimes	20.6	34.4	37.1	40.9	32.7	
Often	31.8	26.5	25.1	24.8	27.3	
Almost always	33.9	17.0	8.4	7.4	17.5	
N of Valid	758	778	680	584	2800	
N of Miss	21	9	6	7	43	

Table 42: Putting them all together, what were your grades like last year?

Response	6	8	10	12	Total
Mostly F's	1.3	0.4	1.3	0.0	0.8
Mostly D's	3.9	3.4	4.7	1.7	3.5
Mostly C's	12.5	16.4	23.6	16.6	17.2
Mostly B's	35.3	41.4	37.7	41.1	38.8
Mostly A's	46.9	38.4	32.7	40.6	39.7
N of Valid	742	758	679	584	2763
N of Miss	37	29	7	7	80

Table 43: How important do you think the things you are learning in school are going to be for your later life?

Response	6	8	10	12	Total	
Very important	54.6	29.4	16.8	15.3	30.3	
Quite important	22.5	27.3	25.6	29.5	26.0	
Fairly important	15.1	27.5	34.1	32.1	26.7	
Slightly important	6.8	12.0	19.8	19.2	13.9	
Not at all important	1.0	3.8	3.7	3.9	3.0	
N of Valid	769	785	683	589	2826	
N of Miss	10	2	3	2	17	

Table 44: How interesting are most of your courses to you?

Response	6	8	10	12	Total	
Very interesting and stimulating	17.8	6.8	6.0	6.6	9.5	
Quite interesting	35.0	24.8	25.0	26.5	27.9	
Fairly interesting	32.6	45.1	42.5	44.3	41.0	
Slightly dull	8.3	15.7	18.3	17.8	14.8	
Very dull	6.4	7.5	8.2	4.8	6.8	
N of Valid	749	782	683	589	2803	
N of Miss	30	5	3	2	40	

Table 45: During the LAST FOUR WEEKS how many whole days of school have you missed because you skipped or 'cut'?

Response	6	8	10	12	Total
None	69.0	77.5	75.7	63.2	71.8
1	14.9	10.2	11.4	18.3	13.5
2	5.7	5.4	5.9	6.8	5.9
3	4.9	2.9	3.8	5.9	4.3
04/05/13	3.5	2.9	2.1	3.9	3.1
06/10/13	1.4	8.0	0.7	1.5	1.1
11 or more	0.5	0.3	0.4	0.3	0.4
N of Valid	771	783	682	589	282
N of Miss	8	4	4	2	1

Table 46: What are the chances you would be seen as cool if you: smoked cigarettes?

Response	6	8	10	12	Total
No or very little chance	91.5	71.8	57.1	47.5	68.4
Little chance	4.4	14.4	17.8	26.6	15.1
Some chance	2.5	7.9	13.9	15.3	9.5
Pretty good chance	0.7	3.0	8.1	6.8	4.4
Very good chance	0.9	2.9	3.1	3.7	2.6
N of Valid	752	770	678	587	2787
N of Miss	27	17	8	4	56

Table 47: What are the chances you would be seen as cool if you: worked hard at school?

Response	6	8	10	12	Total	
No or very little chance	6.0	12.3	14.3	10.9	10.8	
Little chance	8.4	15.2	22.3	21.3	16.3	
Some chance	15.3	24.4	25.4	30.3	23.4	
Pretty good chance	26.4	28.0	25.7	26.0	26.6	
Very good chance	44.0	20.2	12.4	11.6	22.9	
N of Valid	754	772	678	588	2792	
N of Miss	25	15	8	3	51	

Table 48: What are the chances you would be seen as cool if you: began drinking alcoholic beverages regularly, that is, at least once or twice a month?

Response	6	8	10	12	Total		
No or very little chance	88.1	66.0	43.6	33.4	59.6		
Little chance	6.8	13.9	16.7	17.1	13.4		
Some chance	2.9	11.3	16.0	22.2	12.5		
Pretty good chance	0.9	5.2	16.1	18.0	9.4		
Very good chance	1.2	3.6	7.5	9.2	5.1		
N of Valid	750	770	676	589	2785		
N of Miss	29	17	10	2	58		

Table 49: What are the chances you would be seen as cool if you: defended someone who was being verbally abused at school?

Response	6	8	10	12	Total	
No or very little chance	15.0	10.2	10.8	8.7	11.3	
Little chance	8.5	11.5	15.8	14.6	12.4	
Some chance	14.4	24.5	26.7	29.4	23.3	
Pretty good chance	21.4	27.8	29.7	29.4	26.9	
Very good chance	40.7	25.9	17.1	18.0	26.1	
N of Valid	749	772	679	589	2789	
N of Miss	30	15	7	2	54	

Table 50: What are the chances you would be seen as cool if you: smoked marijuana?

Response	6	8	10	12	Total	
No or very little chance	92.5	69.9	48.1	40.1	64.4	
Little chance	3.3	10.6	13.1	17.6	10.7	
Some chance	2.1	8.6	13.5	16.7	9.7	
Pretty good chance	8.0	4.8	14.0	12.3	7.5	
Very good chance	1.3	6.1	11.3	13.3	7.6	
N of Valid	755	771	680	586	2792	
N of Miss	24	16	6	5	51	

Table 51: What are the chances you would be seen as cool if you: carried a handgun?

Response	6	8	10	12	Total
No or very little chance	84.8	77.1	71.4	72.8	76.9
Little chance	6.8	10.1	11.9	13.2	10
Some chance	3.3	5.3	8.8	7.5	
Pretty good chance	1.6	3.5	3.8	4.4	
Very good chance	3.5	3.9	4.0	2.0	
N of Valid	751	769	679	589	
N of Miss	28	18	7	2	

Table 52: Think of your four best friends (the friends you feel closest to). In the past year (12 months), how many of your best friends have: participated in clubs, organizations or activities at school?

Response	6	8	10	12	Total
0	12.8	7.5	5.6	11.4	9.3
1	15.0	9.1	9.7	7.5	10.5
2	15.0	17.5	18.0	15.8	16.6
3	14.7	18.0	18.2	14.7	16.5
4	42.5	48.0	48.5	50.6	47.2
N of Valid	748	773	682	587	2790
N of Miss	31	14	4	4	53

Table 53: Think of your four best friends (the friends you feel closest to). In the past year (12 months), how many of your best friends have: smoked cigarettes?

Response	6	8	10	12	Total		
0	91.6	74.9	52.1	47.4	68.1		
1	5.2	15.0	20.3	19.5	14.6		
2	1.9	4.7	11.3	14.8	7.7		
3	0.0	2.2	7.7	6.3	3.8		
4	1.3	3.2	8.5	11.9	5.8		
N of Valid	754	774	679	586	2793		
N of Miss	25	13	7	5	50		

Table 54: Think of your four best friends (the friends you feel closest to). In the past year (12 months), how many of your best friends have: tried beer, wine or hard liquor (for example, vodka, whiskey, or gin) when their parents didn't know about it?

Response	6	8	10	12	Total	
0	85.3	64.0	35.8	28.8	55.6	
1	7.9	14.6	17.3	18.1	14.2	
2	3.7	7.1	15.3	14.3	9.7	
3	1.1	5.8	11.1	10.9	6.9	
4	2.0	8.4	20.5	27.9	13.7	
N of Valid	757	773	678	587	2795	
N of Miss	22	14	8	4	48	

Table 55: Think of your four best friends (the friends you feel closest to). In the past year (12 months), how many of your best friends have: made a commitment to stay drug-free?

Response 6	8	10	12	Total	
0 10.5	16.7	28.3	30.1	20.7	
1 4.6	8.8	15.2	17.8	11.1	
2 6.0	11.0	12.4	13.5	10.5	
3 8.9	12.4	12.1	10.3	10.9	
4 70.1	51.0	32.1	28.3	46.7	
N of Valid 745	772	679	584	2780	
N of Miss 34	15	7	7	63	

Table 56: Think of your four best friends (the friends you feel closest to). In the past year (12 months), how many of your best friends have: used marijuana?

Response	6	8	10	12	Total		
0	95.9	79.0	53.1	52.8	71.7		
1	1.7	8.8	19.2	15.2	10.8		
2	0.9	5.2	9.9	11.1	6.4		
3	0.5	2.2	6.6	6.5	3.7		
4	0.9	4.8	11.2	14.5	7.4		
N of Valid	752	771	678	587	2788		
N of Miss	27	16	8	4	55		

Table 57: Think of your four best friends (the friends you feel closest to). In the past year (12 months), how many of your best friends have: used prescription drugs or non-prescription drugs for the purposes of getting high?

Response	6	8	10	12	Total
0	96.0	86.3	73.5	72.6	82.9
1	2.5	7.6	11.0	11.2	7.8
2	0.5	2.6	7.1	8.0	4.
3	0.3	1.8	3.7	2.4	
4	0.7	1.7	4.7	5.8	
N of Valid	752	774	679	587	
N of Miss	27	13	7	4	

Table 58: Think of your four best friends (the friends you feel closest to). In the past year (12 months), how many of your best friends have: used synthetic marijuana (K2, spice) or bath salts?

Response	6	8	10	12	Total
0	97.9	93.0	84.7	80.7	89.7
1	1.5	3.5	6.9	7.2	4.6
2	0.3	1.7	3.5	4.9	2.
3	0.1	1.4	1.3	3.1	
4	0.3	0.4	3.5	4.1	
N of Valid	748	773	681	587	
N of Miss	31	14	5	4	

Table 59: Think of your four best friends (the friends you feel closest to). In the past year (12 months), how many of your best friends have: used LSD, cocaine, amphetamines, or other illegal drugs?

Response	6	8	10	12	Total
0	97.9	94.2	87.5	89.0	92.5
1	1.2	3.0	8.1	6.0	4.4
2	0.5	1.7	2.4	2.2	1
3	0.1	0.4	0.4	1.4	
4	0.3	8.0	1.6	1.4	
N of Valid	751	770	680	584	
N of Miss	28	17	6	7	

Table 60: Think of your four best friends (the friends you feel closest to). In the past year (12 months), how many of your best friends have: tried to do well in school?

Response	6	8	10	12	Total		
0	3.2	1.5	2.2	4.3	2.7		
1	2.7	4.0	6.5	4.4	4.3		
2	7.2	9.8	13.2	14.0	10.8		
3	14.6	20.1	22.1	21.6	19.4		
4	72.4	64.5	56.0	55.7	62.7		
N of Valid	749	775	680	587	2791		
N of Miss	30	12	6	4	52		

Table 61: Think of your four best friends (the friends you feel closest to). In the past year (12 months), how many of your best friends have: been suspended from school?

Response	6	8	10	12	Total
0	69.3	59.9	66.1	77.3	67.6
1	18.6	21.1	17.8	12.5	17.8
2	6.1	9.7	8.1	5.5	7.5
3	2.5	3.5	3.8	1.4	2.
4	3.5	5.8	4.1	3.4	
N of Valid	749	774	678	586	
N of Miss	30	13	8	5	

Table 62: Think of your four best friends (the friends you feel closest to). In the past year (12 months), how many of your best friends have: liked school?

Response	6	8	10	12	Total	
0	16.8	22.4	26.2	29.5	23.3	
1	11.5	13.7	15.5	11.4	13.1	
2	18.4	22.3	23.7	24.9	22.1	
3	21.7	20.1	17.8	16.7	19.3	
4	31.6	21.4	16.8	17.5	22.2	
N of Valid	750	771	679	587	2787	
N of Miss	29	16	7	4	56	

Table 63: Think of your four best friends (the friends you feel closest to). In the past year (12 months), how many of your best friends have: carried a handgun?

Response	6	8	10	12	Total
0	91.9	92.8	94.1	94.9	93.3
1	3.7	3.3	3.1	3.1	3.3
2	2.0	8.0	1.3	0.9	1.
3	1.3	1.3	0.3	0.5	
4	1.1	1.8	1.2	0.7	
N of Valid	750	777	680	586	
N of Miss	29	10	6	5	

Table 64: Think of your four best friends (the friends you feel closest to). In the past year (12 months), how many of your best friends have: sold illegal drugs?

Response	6	8	10	12	Total
0	98.5	90.3	81.8	84.5	89.2
1	0.7	5.0	10.3	8.4	5.8
2	0.3	2.6	4.0	4.4	2
3	0.1	0.6	1.3	1.2	
4	0.4	1.4	2.6	1.5	
N of Valid	747	773	681	586	
N of Miss	32	14	5	5	

Table 65: Think of your four best friends (the friends you feel closest to). In the past year (12 months), how many of your best friends have: regularly attended religious services?

Response	6	8	10	12	Total	
0	27.2	10.4	12.9	19.5	17.3	
1	7.8	10.0	14.7	15.4	11.7	
2	11.7	18.7	19.4	21.9	17.7	
3	17.5	20.2	21.5	19.5	19.7	
4	35.8	40.8	31.5	23.8	33.6	
N of Valid	718	772	680	585	2755	
N of Miss	61	15	6	6	88	

Table 66: Think of your four best friends (the friends you feel closest to). In the past year (12 months), how many of your best friends have: stolen or tried to steal a motor vehicle such as a car or motorcycle?

Response	6	8	10	12	Total
0	97.2	95.0	94.3	97.3	95.9
1	1.9	3.0	3.8	1.2	
2	0.3	1.4	1.0	0.5	
3	0.3	0.0	0.1	0.5	
4	0.4	0.6	0.7	0.5	
N of Valid	753	778	680	587	
N of Miss	26	9	6	4	

Table 67: Think of your four best friends (the friends you feel closest to). In the past year (12 months), how many of your best friends have: been arrested?

Response	6	8	10	12	Total
0	94.7	87.7	81.2	84.0	87.2
1	3.9	7.1	10.1	10.1	7.6
2	0.7	2.3	5.4	3.4	2.
3	0.0	1.7	0.6	0.9	
4	0.8	1.3	2.6	1.7	
N of Valid	751	778	680	586	
N of Miss	28	9	6	5	

Table 68: Think of your four best friends (the friends you feel closest to). In the past year (12 months), how many of your best friends have: dropped out of school?

Response	6	8	10	12	Total
0	95.6	93.1	87.8	87.6	91.3
1	2.9	5.0	8.4	8.5	6.0
2	0.9	1.2	2.4	2.6	1.7
3	0.3	0.3	0.6	0.3	0.4
4	0.3	0.5	0.9	1.0	0.6
N of Valid	750	779	680	587	2796
N of Miss	29	8	6	4	47

Table 69: Think of your four best friends (the friends you feel closest to). In the past year (12 months), how many of your best friends have: been members of a gang?

Response	6	8	10	12	Total
0	91.3	87.3	87.8	93.2	89.7
1	4.9	5.9	5.7	2.9	į
2	1.2	2.4	2.2	1.9	
3	0.5	1.8	1.3	0.3	
4	2.0	2.6	2.9	1.7	
N of Valid	750	780	680	586	I
N of Miss	29	7	6	5	

Table 70: How old were you when you first: smoked marijuana?

Response	6	8	10	12	Total
Never	99.1	90.9	73.6	65.1	83.5
10 or younger	0.4	0.8	1.6	1.2	1.0
11	0.3	1.7	1.3	1.7	1.2
12	0.3	1.9	2.2	1.9	1.
13	0.0	3.1	4.2	3.3	2
14	0.0	1.6	8.5	6.3	
15	0.0	0.0	7.2	5.5	
16	0.0	0.0	1.2	9.4	
17 or older	0.0	0.0	0.1	5.7	
N of Valid	750	771	671	584	ľ
N of Miss	29	16	15	7	

Table 71: How old were you when you first: smoked a cigarette, even just a puff?

Response	6	8	10	12	Total
Never	93.1	76.4	60.1	53.6	72.2
10 or younger	5.2	10.3	11.9	6.5	8.5
11	1.2	4.5	4.3	3.6	3.
12	0.5	4.0	4.9	4.8	3
13	0.0	3.7	4.9	4.3	
14	0.0	1.2	7.1	4.9	
15	0.0	0.0	5.6	6.0	
16	0.0	0.0	1.2	8.8	l
17 or older	0.0	0.0	0.1	7.7	
N of Valid	756	779	680	588	
N of Miss	23	8	6	3	

Table 72: How old were you when you first: had more than a sip or two of beer, wine or hard liquor (for example, vodka, whiskey, or gin)?

Response	6	8	10	12	Total						
Never 81	L. 6	63.0	41.9	33.7	56.7						
10 or younger 11	5	11.7	10.7	7.0	10.4						
11 4	l.1	6.3	4.3	2.2	4.4						
12 2	2.5	6.8	4.6	4.8	4.7						
13 0	0.3	9.4	8.4	6.5	6.1						
14 0	0.0	2.6	14.6	8.2	6.0						
15 0	0.0	0.1	12.6	12.3	5.7						
16 0	0.0	0.0	3.0	14.3	3.7						
17 or older 0	0.0	0.0	0.0	11.1	2.3						
N of Valid 75	50	776	676	587	2789						
N of Miss	29	11	10	4	54						

Table 73: How old were you when you first: began drinking alcoholic beverages regularly, that is, at least once or twice a month?

Response	6	8	10	12	Total
Never	99.2	92.7	77.8	68.5	85.7
10 or younger	0.4	1.0	1.5	0.7	0.9
11	0.3	1.7	1.0	0.7	0.9
12	0.1	1.5	1.6	0.5	1.
13	0.0	2.6	2.2	2.6	1
14	0.0	0.5	5.6	2.7	
15	0.0	0.0	7.1	5.6	
16	0.0	0.0	3.1	10.0	
17 or older	0.0	0.0	0.1	8.7	
N of Valid	754	777	679	588	
N of Miss	25	10	7	3	

Table 74: How old were you when you first: used Daztrex?

Response	6	8	10	12	Total	
Never	100.0	100.0	100.0	100.0	100.0	
10 or younger	0.0	0.0	0.0	0.0	0.0	
11	0.0	0.0	0.0	0.0	0.0	
12	0.0	0.0	0.0	0.0	0.0	
13	0.0	0.0	0.0	0.0	0.0	
14	0.0	0.0	0.0	0.0	0.0	
15	0.0	0.0	0.0	0.0	0.0	
16	0.0	0.0	0.0	0.0	0.0	
17 or older	0.0	0.0	0.0	0.0	0.0	
N of Valid	733	775	680	586	2774	
N of Miss	46	12	6	5	69	

Table 75: How old were you when you first: got suspended from school?

Response	6	8	10	12	Total
Never	90.2	80.5	77.3	78.9	82.0
10 or younger	5.8	6.2	5.8	4.9	5.
11	2.6	3.6	2.2	0.9	
12	1.2	4.1	2.8	2.0	
13	0.0	4.0	3.7	2.6	
14	0.0	1.4	4.9	3.1	
15	0.0	0.0	3.1	2.9	
16	0.0	0.1	0.1	3.2	
17 or older	0.1	0.0	0.0	1.5	
N of Valid	756	774	675	588	
N of Miss	23	13	11	3	

Table 76: How old were you when you first: got arrested?

Response	6	8	10	12	Total
Never	98.7	96.5	92.6	93.4	95.5
10 or younger	0.3	1.0	0.3	0.2	0.5
11	0.9	0.6	0.4	0.2	0.6
12	0.1	0.5	0.9	0.3	0.5
13	0.0	1.2	1.5	0.7	0.8
14	0.0	0.1	1.3	0.7	0.5
15	0.0	0.0	2.1	0.5	0.6
16	0.0	0.0	0.7	2.2	0.6
17 or older	0.0	0.0	0.1	1.9	0.4
N of Valid	754	779	676	588	2797
N of Miss	25	8	10	3	46

Table 77: How old were you when you first: carried a handgun?

Response	6	8	10	12	Total
Never	93.1	95.2	94.8	97.1	95.0
10 or younger	2.8	1.3	1.0	0.3	1.4
11	3.2	0.9	0.7	0.3	1
12	0.7	0.9	0.6	0.2	
13	0.3	0.8	0.6	0.2	
14	0.0	0.5	0.6	0.3	
15	0.0	0.3	1.0	0.7	
16	0.0	0.0	0.3	0.5	
17 or older	0.0	0.1	0.3	0.3	
N of Valid	757	776	678	588	
N of Miss	22	11	8	3	

Table 78: How old were you when you first: attacked someone with the idea of seriously hurting them?

Response	6	8	10	12	Total	
Never	91.3	85.7	83.2	85.4	86.5	
10 or younger	4.1	4.1	3.7	2.0	3.6	
11	3.7	2.3	0.6	0.7	1.9	
12	0.5	2.4	2.2	1.0	1.6	
13	0.3	3.7	2.8	1.4	2.1	
14	0.0	1.2	3.0	2.4	1.5	
15	0.0	0.4	3.4	2.7	1.5	
16	0.0	0.0	1.0	2.9	0.9	
17 or older	0.0	0.1	0.1	1.5	0.4	
N of Valid	751	777	677	588	2793	
N of Miss	28	10	9	3	50	

Table 79: How old were you when you first: belonged to a gang?

Response	6	8	10	12	Total
Never	97.8	95.5	95.4	98.0	96.6
10 or younger	1.5	1.2	0.9	0.5	1.0
11	0.8	0.6	0.4	0.3	0.6
12	0.0	0.9	0.1	0.0	0.3
13	0.0	0.6	0.1	0.2	0.:
14	0.0	8.0	0.4	0.5	
15	0.0	0.4	2.1	0.3	
16	0.0	0.0	0.3	0.2	
17 or older	0.0	0.0	0.1	0.0	
N of Valid	757	779	680	588	
N of Miss	22	8	6	3	

Table 80: How wrong do you think it is for someone your age to: take a handgun to school?

Response	6	8	10	12	Total
Very wrong	90.9	87.1	86.6	88.88	88.4
Wrong	6.8	9.6	9.3	7.5	8.3
A little bit wrong	1.8	2.3	2.9	3.2	2.5
Not wrong at all	0.5	1.0	1.2	0.5	0.8
N of Valid	766	783	681	588	2818
N of Miss	13	4	5	3	25

Table 81: How wrong do you think it is for someone your age to: steal anything worth more than \$5?

Response	6	8	10	12	Total	
Very wrong	69.0	59.6	57.3	64.8	62.7	
Wrong	25.0	29.2	32.1	26.8	28.3	
A little bit wrong	4.7	10.4	8.4	7.3	7.7	
Not wrong at all	1.3	8.0	2.2	1.0	1.3	
N of Valid	761	780	679	586	2806	
N of Miss	18	7	7	5	37	

Table 82: How wrong do you think it is for someone your age to: pick a fight with someone?

Response	6	8	10	12	Total
Very wrong	58.1	37.5	34.4	35.6	41.9
Wrong	27.0	31.8	32.4	35.1	31.4
A little bit wrong	12.8	23.6	24.5	24.0	21.0
Not wrong at all	2.0	7.1	8.7	5.3	5.7
N of Valid	755	779	678	587	2799
N of Miss	24	8	8	4	44

Table 83: How wrong do you think it is for someone your age to: attack someone with the idea of seriously hurting them?

Response	6	8	10	12	Total
Very wrong	85.2	70.9	60.9	64.4	71.0
Wrong	10.7	19.9	24.2	22.7	19.0
A little bit wrong	3.1	6.7	9.8	10.1	7.2
Not wrong at all	0.9	2.6	5.1	2.9	2.8
N of Valid	763	780	682	587	2812
N of Miss	16	7	4	4	31

Table 84: How wrong do you think it is for someone your age to: stay away from school all day when their parents think they are at school?

Response	6	8	10	12	Total	
Very wrong	85.0	67.0	48.7	38.4	61.4	
Wrong	10.5	23.0	28.6	33.0	23.1	
A little bit wrong	3.2	8.2	17.6	23.6	12.4	
Not wrong at all	1.3	1.8	5.1	4.9	3.1	
N of Valid	761	778	682	588	2809	
N of Miss	18	9	4	3	34	

Table 85: How wrong do you think it is for someone your age to: drink beer, wine or hard liquor (for example, vodka, whiskey, or gin) regularly?

Response	6	8	10	12	Total		
Very wrong	89.5	71.4	44.9	36.9	62.6		
Wrong	7.8	15.2	20.4	25.3	16.6		
A little bit wrong	1.4	10.6	22.4	22.6	13.5		
Not wrong at all	1.3	2.8	12.4	15.1	7.3		
N of Valid	760	782	680	588	2810		
N of Miss	19	5	6	3	33		

Table 86: How wrong do you think it is for someone your age to: smoke cigarettes?

Response	6	8	10	12	Total			
Very wrong	91.0	73.2	51.7	43.7	66.6			
Wrong	6.5	18.5	20.1	21.4	16.2			
A little bit wrong	1.7	6.2	15.6	18.2	9.8			
Not wrong at all	8.0	2.2	12.6	16.7	7.4			
N of Valid	759	779	681	588	2807			
N of Miss	20	8	5	3	36			

Table 87: How wrong do you think it is for someone your age to: smoke marijuana?

Response	6	8	10	12	Total	
Very wrong	95.0	82.3	59.9	52.6	74.1	
Wrong	2.9	9.7	16.2	18.3	11.2	
A little bit wrong	0.9	5.5	10.4	13.0	7.0	
Not wrong at all	1.2	2.4	13.5	16.2	7.7	
N of Valid	757	781	680	586	2804	
N of Miss	22	6	6	5	39	

Table 88: How wrong do you think it is for someone your age to: use prescription drugs or non-prescription drugs for the purpose of getting high?

Response	6	8	10	12	Total
Very wrong	95.2	87.3	74.4	71.0	82.9
Wrong	3.4	9.0	15.1	18.8	11.0
A little bit wrong	0.8	2.9	6.3	7.8	4.2
Not wrong at all	0.5	0.8	4.1	2.4	1.9
N of Valid	756	782	681	589	2808
N of Miss	23	5	5	2	35

Table 89: How wrong do you think it is for someone your age to: use synthetic marijuana (K2, spice) or bath salts?

Response	6	8	10	12	Total
Very wrong	95.5	90.9	78.6	75.3	85.9
Wrong	3.5	6.5	12.0	14.6	8.8
A little bit wrong	0.4	1.9	6.0	7.7	3.7
Not wrong at all	0.7	0.6	3.4	2.4	1.7
N of Valid	750	780	682	588	2800
N of Miss	29	7	4	3	43

Table 90: How wrong do you think it is for someone your age to: use LSD, cocaine, amphetamines or another illegal drug?

Response	6	8	10	12	Total
Very wrong	97.6	93.2	88.7	90.1	92.7
Wrong	1.6	5.5	7.3	6.5	5.1
A little bit wrong	0.4	0.9	2.8	1.7	1.4
Not wrong at all	0.4	0.4	1.2	1.7	0.9
N of Valid	757	780	682	587	280
N of Miss	22	7	4	4	37

Table 91: At school during the past 12 months, did you receive help from the resource teacher, speech therapist or other special education teacher?

Response	6	8	10	12	Total
No 80	0.7	88.6	90.7	94.1	88.2
Yes 19	9.3	11.4	9.3	5.9	11.8
N of Valid 6	690	726	643	555	2614
N of Miss	89	61	43	36	229

Table 92: How many times in the past year (12 months) have you: been suspended from school?

Response	6	8	10	12	Total
Never	94.0	87.9	89.9	92.3	91.0
1 to 2 times	5.2	10.3	7.9	6.3	7.5
3 to 5 times	0.5	1.3	1.2	0.7	0
6 to 9 times	0.0	0.3	0.6	0.2	
10 to 19 times	0.1	0.1	0.0	0.2	
20 to 29 times	0.1	0.0	0.1	0.0	
30 to 39 times	0.0	0.0	0.1	0.2	
40+ times	0.0	0.1	0.1	0.2	
N of Valid	756	780	680	587	
N of Miss	23	7	6	4	

Table 93: How many times in the past year (12 months) have you: carried a handgun?

Response	6	8	10	12	Total
Never	93.8	94.5	95.0	97.4	95.0
1 to 2 times	3.3	2.3	1.6	0.7	2.1
3 to 5 times	0.4	0.5	1.0	0.2	0.5
6 to 9 times	0.8	0.3	0.4	0.2	0.4
10 to 19 times	0.4	0.5	0.4	0.2	0.4
20 to 29 times	0.4	0.8	0.4	0.3	0.5
30 to 39 times	0.3	0.1	0.0	0.2	0.1
40+ times	0.7	1.0	1.0	0.9	0.9
N of Valid	756	782	681	587	2806
N of Miss	23	5	5	4	37

Table 94: How many times in the past year (12 months) have you: sold illegal drugs?

Response	6	8	10	12	Total
Never	99.6	98.3	93.5	93.4	96.5
1 to 2 times	0.4	0.8	3.0	2.4	1.5
3 to 5 times	0.0	0.1	0.6	0.9	0.
6 to 9 times	0.0	0.1	0.7	0.7	0
10 to 19 times	0.0	0.0	0.4	0.3	(
20 to 29 times	0.0	0.0	0.3	0.5	
30 to 39 times	0.0	0.1	0.4	0.2	
40+ times	0.0	0.5	1.0	1.7	
N of Valid	751	779	673	587	
N of Miss	28	8	13	4	

Table 95: How many times in the past year (12 months) have you: stolen or tried to steal a motor vehicle such as a car or motorcycle?

Response	6	8	10	12	Total	
Never	99.5	98.8	98.2	99.0	98.9	
1 to 2 times	0.4	8.0	0.7	0.3	0.6	
3 to 5 times	0.0	0.0	0.4	0.2	0.1	
6 to 9 times	0.0	0.0	0.1	0.0	0.0	
10 to 19 times	0.1	0.1	0.1	0.2	0.1	
20 to 29 times	0.0	0.0	0.1	0.0	0.0	
30 to 39 times	0.0	0.0	0.0	0.0	0.0	
40+ times	0.0	0.3	0.1	0.3	0.2	
N of Valid	754	780	680	587	2801	
N of Miss	25	7	6	4	42	

Table 96: How many times in the past year (12 months) have you: participated in clubs, organizations or activities at school?

Response	6	8	10	12	Total	
Never 2	25.6	20.6	20.6	21.5	22.1	
1 to 2 times	26.8	22.1	15.8	9.9	19.3	
3 to 5 times	16.5	13.3	14.3	9.4	13.6	
6 to 9 times	10.7	10.9	11.1	13.2	11.4	
10 to 19 times	4.8	8.0	7.4	11.3	7.7	
20 to 29 times	2.8	4.1	4.4	9.1	4.9	
30 to 39 times	2.3	3.5	2.8	4.1	3.1	
40+ times 1	10.5	17.5	23.5	21.5	17.9	
N of Valid	746	777	676	585	2784	
N of Miss	33	10	10	6	59	

Table 97: How many times in the past year (12 months) have you: been arrested?

Response	6	8	10	12	Total
Never	99.2	97.0	95.0	94.9	96
1 to 2 times	0.3	1.9	3.3	4.1	
3 to 5 times	0.5	0.5	1.0	0.2	
6 to 9 times	0.0	0.1	0.0	0.2	
10 to 19 times	0.0	0.1	0.1	0.0	
20 to 29 times	0.0	0.0	0.3	0.0	
30 to 39 times	0.0	0.0	0.0	0.2	
40+ times	0.0	0.3	0.3	0.5	
N of Valid	752	777	676	584	
N of Miss	27	10	10	7	

Table 98: How many times in the past year (12 months) have you: attacked someone with the idea of seriously hurting them?

Response	6	8	10	12	Total
Never	91.6	87.6	88.8	91.2	89.7
1 to 2 times	5.4	8.4	7.2	5.8	6
3 to 5 times	1.2	1.5	1.8	1.2	
6 to 9 times	0.8	1.0	1.0	0.9	
10 to 19 times	0.3	0.1	0.4	0.5	
20 to 29 times	0.3	0.6	0.4	0.0	
30 to 39 times	0.0	0.1	0.0	0.0	
40+ times	0.4	0.5	0.3	0.5	
N of Valid	753	775	680	588	
N of Miss	26	12	6	3	

Table 99: How many times in the past year (12 months) have you: been drunk or high at school?

Response	6	8	10	12	Total	
Never	99.1	95.4	85.0	85.0	91.7	
1 to 2 times	0.8	2.9	6.3	5.6	3.8	
3 to 5 times	0.1	0.5	2.7	3.8	1.6	
6 to 9 times	0.0	0.3	2.2	1.0	0.8	
10 to 19 times	0.0	0.1	1.8	1.0	0.7	
20 to 29 times	0.0	0.1	0.4	0.7	0.3	
30 to 39 times	0.0	0.0	0.1	0.2	0.1	
40+ times	0.0	0.6	1.5	2.7	1.1	
N of Valid	750	781	679	586	2796	
N of Miss	29	6	7	5	47	

Table 100: How many times in the past year (12 months) have you: taken a handgun to school?

Response	6	8	10	12	Total
Never	100.0	99.6	99.3	99.1	99.5
1 to 2 times	0.0	0.1	0.1	0.2	0.1
3 to 5 times	0.0	0.0	0.1	0.2	0.1
6 to 9 times	0.0	0.0	0.0	0.0	0.0
10 to 19 times	0.0	0.0	0.1	0.2	0.1
20 to 29 times	0.0	0.0	0.1	0.0	0.0
30 to 39 times	0.0	0.0	0.0	0.0	0.0
40+ times	0.0	0.3	0.1	0.3	0.2
N of Valid	754	781	678	587	2800
N of Miss	25	6	8	4	43

Table 101: Are you currently on probation, or assigned a probation officer with Juvenile Court?

Response	6	8	10	12	Total	
No	99.0	97.9	97.6	97.9	98.1	
Yes	1.0	2.1	2.4	2.1	1.9	
N of Valid	678	725	636	570	2609	
N of Miss	101	62	50	21	234	

Table 102: Have you ever belonged to a gang?

Response	6	8	10	12	Total
No	95.4	93.4	93.8	95.1	94.4
No, but would like to	0.9	1.0	0.7	1.5	1.0
Yes, in the past	2.8	3.3	2.5	1.5	2.6
Yes, belong now	0.7	1.8	2.6	1.9	1.7
Yes, but would like to get out	0.3	0.5	0.3	0.0	0.3
N of Valid	759	782	682	589	2812
N of Miss	20	5	4	2	31

Table 103: If you have ever belonged to a gang, did that gang have a name?

Response	6	8	10	12	Total
No	6.5	5.6	5.5	8.6	6.4
Yes	2.7	5.2	5.6	2.9	4.1
I have never belonged to a gang	90.8	89.3	88.9	88.5	89.4
N of Valid	751	774	678	583	2786
N of Miss	28	13	8	8	57

Table 104: You are at a party at someone's house, and one of your friends offers you a drink containing alcohol. What would you say or do?

Response	6	8	10	12	Total	
Drink it	3.1	19.7	34.5	41.8	23.5	
Tell your friend, 'No thanks, I don't drink'	53.8	46.6	33.2	26.2	41.0	
and suggest that you and your friend go						
and do something else						
Just say, 'No thanks' and walk away	27.8	22.9	24.6	25.2	25.1	
Make up a good excuse, tell your friend	15.3	10.8	7.7	6.8	10.4	
you had something else to do, and leave						
N of Valid	751	777	678	588	2794	
N of Miss	28	10	8	3	49	

Table 105: How often do you attend religious services or activities?

Response	6	8	10	12	Total	
Never	17.2	6.6	11.2	14.8	12.3	
Rarely	18.4	17.4	21.5	23.6	20.0	
1-2 Times a Month	8.9	12.8	12.5	15.0	12.1	
About Once a Week or More	55.5	63.2	54.9	46.6	55.6	
N of Valid	740	775	680	588	2783	
N of Miss	39	12	6	3	60	

Table 106: I think sometimes it's okay to cheat at school.

Response	6	8	10	12	Total
NO!	69.7	37.5	20.9	17.6	38.0
no	24.1	41.3	44.5	39.8	37.1
yes	5.4	18.4	30.0	36.0	21.4
YES!	8.0	2.8	4.5	6.7	3.5
N of Valid	756	782	683	586	2807
N of Miss	23	5	3	5	36

Table 107: It is important to think before you act.

Response	6	8	10	12	Total	
NO!	1.7	1.8	0.9	0.9	1.4	
no	2.3	4.0	2.7	1.5	2.7	
yes	22.2	36.6	41.3	37.0	34.0	
YES!	73.8	57.5	55.2	60.6	62.0	
N of Valid	752	775	678	587	2792	
N of Miss	27	12	8	4	51	

Table 108: Sometimes I think that life is not worth it.

Response	6	8	10	12	Total	
NO!	64.2	45.9	44.1	49.1	51.0	
no	16.8	22.3	24.2	28.5	22.6	
yes	13.1	20.5	23.0	17.2	18.4	
YES!	6.0	11.4	8.8	5.1	8.0	
N of Valid	734	772	674	586	2766	
N of Miss	45	15	12	5	77	

Table 109: At times I think I am no good at all.

Response	6	8	10	12	Total	
NO!	42.3	30.8	28.0	33.7	33.8	
no	19.9	23.7	28.3	28.1	24.7	
yes	26.9	28.3	32.3	31.2	29.5	
YES!	10.9	17.2	11.4	7.0	12.0	
N of Valid	740	773	678	587	2778	
N of Miss	39	14	8	4	65	

Table 110: All in all, I am inclined to think that I am a failure.

Response	6	8	10	12	Total	
NO!	59.0	43.9	43.2	49.3	48.9	
no	24.0	30.2	34.8	37.0	31.1	
yes	11.8	15.5	15.0	10.4	13.3	
YES!	5.3	10.3	6.9	3.2	6.7	
N of Valid	739	774	678	586	2777	
N of Miss	40	13	8	5	66	

Table 111: In the past year, have you felt depressed or sad MOST days, even if you felt okay sometimes?

Response	6	8	10	12	Total	
NO!	33.2	32.5	30.0	35.2	32.6	
no	21.8	22.1	26.4	27.4	24.2	
yes	28.0	25.7	25.8	25.5	26.3	
YES!	17.1	19.7	17.8	12.0	16.9	
N of Valid	744	778	681	585	2788	
N of Miss	35	9	5	6	55	

Table 112: It is all right to beat up people if they start the fight.

Response	6	8	10	12	Total	
NO!	55.2	28.9	23.4	25.0	33.8	
no	18.4	23.5	21.2	21.3	21.1	
yes	15.2	22.5	31.8	30.0	24.3	
YES!	11.3	25.1	23.7	23.7	20.7	
N of Valid	752	774	680	587	2793	
N of Miss	27	13	6	4	50	

Table 113: I think it is okay to take something without asking if you can get away with it.

Response	6	8	10	12	Total	
NO!	83.1	64.9	56.2	63.2	67.3	
no	16.1	29.9	37.7	32.5	28.7	
yes	0.5	3.6	4.8	3.2	3.0	
YES!	0.3	1.5	1.3	1.0	1.0	
N of Valid	752	778	682	587	2799	
N of Miss	27	9	4	4	44	

Table 114: Where do you get the most information about living a drug and alcohol free life? Parents/guardians

Response	6	8	10	12	Total	
All the time	52.2	43.2	35.9	36.9	42.5	
Most	25.1	28.3	28.9	30.3	28.0	
Some	12.8	18.0	22.4	21.2	18.4	
Very little	9.9	10.5	12.8	11.6	11.1	
N of Valid	726	771	674	585	2756	
N of Miss	53	16	12	6	87	

Table 115: Where do you get the most information about living a drug and alcohol free life? Friends

Response	6	8	10	12	Total	
All the time	20.8	15.1	11.3	7.4	14.0	
Most	15.7	20.7	19.3	19.2	18.7	
Some	27.9	29.0	31.9	34.3	30.6	
Very little	35.6	35.2	37.5	39.1	36.7	
N of Valid	713	762	674	583	2732	
N of Miss	66	25	12	8	111	

Table 116: Where do you get the most information about living a drug and alcohol free life? Family members

Response	6	8	10	12	Total	
All the time	44.8	33.5	26.1	21.5	32.1	
Most	24.8	26.6	27.9	30.6	27.3	
Some	19.3	25.1	27.7	28.7	25.0	
Very little	11.2	14.8	18.4	19.1	15.7	
N of Valid	715	764	675	585	2739	
N of Miss	64	23	11	6	104	

Table 117: Where do you get the most information about living a drug and alcohol free life? School

Response	6	8	10	12	Total	
All the time	57.4	46.9	30.3	24.4	40.9	
Most	24.2	28.2	31.2	29.8	28.2	
Some	10.8	15.4	25.3	29.6	19.6	
Very little	7.6	9.4	13.2	16.2	11.3	
N of Valid	723	765	667	581	2736	
N of Miss	56	22	19	10	107	

Table 118: Where do you get the most information about living a drug and alcohol free life? Internet

Response	6	8	10	12	Total
All the time	11.2	7.5	6.7	5.2	7.8
Most	9.1	10.6	10.3	8.3	9.6
Some	18.3	26.2	26.9	26.7	24.4
Very little	61.5	55.6	56.1	59.8	58.2
N of Valid	706	755	670	580	2711
N of Miss	73	32	16	11	132

Table 119: Where do you get the most information about living a drug and alcohol free life? TV

Response	6	8	10	12	Total	
All the time	15.9	9.0	8.7	7.3	10.3	
Most	13.4	15.0	12.6	10.0	12.9	
Some	27.4	30.2	31.7	33.9	30.6	
Very little	43.3	45.8	47.1	48.8	46.1	
N of Valid	704	755	669	578	2706	
N of Miss	75	32	17	13	137	

Table 120: Where do you get the most information about living a drug and alcohol free life? Social media

Response	6	8	10	12	Total	
All the time	13.2	8.4	8.9	6.1	9.3	
Most	10.3	12.3	10.4	10.3	10.9	
Some	19.2	28.3	25.3	28.2	25.2	
Very little	57.3	50.9	55.4	55.3	54.6	
N of Valid	689	746	661	571	2667	
N of Miss	90	41	25	20	176	

Table 121: How much do you think people risk harming themselves (physically or in other ways) if they: smoked one or more packs of cigarettes per day?

Response	6	8	10	12	Total
No risk	10.8	3.8	2.6	2.7	5.1
Slight risk	6.3	6.5	9.2	6.7	7.1
Moderate risk	15.5	20.6	20.3	21.8	19.4
Great risk	67.4	69.2	67.8	68.8	68.3
N of Valid	729	773	684	586	2772
N of Miss	50	14	2	5	71

Table 122: How much do you think people risk harming themselves (physically or in other ways) if they: try marijuana once or twice?

Response	6	8	10	12	Total		
No risk	13.2	11.9	26.7	33.6	20.5		
Slight risk	17.1	23.0	31.8	30.7	25.2		
Moderate risk	24.8	25.6	16.9	16.8	21.4		
Great risk	45.0	39.5	24.6	18.9	32.9		
N of Valid	727	774	682	583	2766		
N of Miss	52	13	4	8	77		

Table 123: How much do you think people risk harming themselves (physically or in other ways) if they: smoke marijuana once or twice a week?

Response	6	8	10	12	Total	
No risk	12.8	8.6	17.1	21.1	14.5	5
Slight risk	6.3	10.2	21.1	19.3	13.8	3
Moderate risk	18.5	20.9	22.1	24.3	21.3	3
Great risk	62.4	60.3	39.7	35.3	50.5	5
N of Valid	719	766	678	584	2747	7
N of Miss	60	21	8	7	96	j

Table 124: How much do you think people risk harming themselves (physically or in other ways) if they: take one or two drinks of an alcoholic beverage (beer, wine, liquor) nearly every day?

Response	6	8	10	12	Total
No risk	13.6	7.1	10.1	10.2	10.2
Slight risk	14.0	18.7	22.3	23.9	19.4
Moderate risk	22.9	26.6	30.6	30.4	27.4
Great risk	49.6	47.7	37.0	35.5	43.0
N of Valid	722	772	683	586	2763
N of Miss	57	15	3	5	80

Table 125: How much do you think people risk harming themselves (physically or in other ways) if they: have five or more drinks of an alcoholic beverage once or twice each weekend?

Response	6	8	10	12	Total
No risk	12.4	5.8	6.7	7.8	8.2
Slight risk	8.8	10.7	13.2	16.0	12.0
Moderate risk	19.6	22.0	29.7	28.5	24.7
Great risk	59.1	61.4	50.4	47.6	55.2
N of Valid	724	773	683	586	2766
N of Miss	55	14	3	5	77

Table 126: How much do you think people risk harming themselves (physically or in other ways) if they: use prescription drugs that are not prescribed to them?

Response	6	8	10	12	Total	
No risk	11.9	3.9	2.9	2.7	5.5	
Slight risk	2.8	5.6	9.2	9.4	6.5	
Moderate risk	12.9	18.0	18.5	18.1	16.8	
Great risk	72.5	72.6	69.4	69.8	71.2	
N of Valid	723	774	682	586	2765	
N of Miss	56	13	4	5	78	

Table 127: How much do you think people risk harming themselves (physically or in other ways) if they: use non-prescription drugs to get high?

Response	6	8	10	12	Total			
No risk	11.4	4.0	3.7	2.7	5.6			
Slight risk	2.5	4.8	7.2	7.0	5.3			
Moderate risk	9.0	12.7	15.2	19.0	13.7			
Great risk	77.1	78.6	73.9	71.3	75.5			
N of Valid	719	774	682	585	2760			
N of Miss	60	13	4	6	83			

Table 128: Have you ever used smokeless tobacco (chew, snuff, plug, dipping tobacco, or chewing tobacco)?

Response	6	8	10	12	Total
Never	92.8	85.8	74.1	72.4	82.0
Once or Twice	4.6	8.1	11.3	11.1	8.6
Once in a while but not regularly	1.4	1.9	6.3	5.7	3.0
Regularly in the past	0.7	2.3	2.2	3.8	2
Regularly now	0.5	1.8	6.1	7.0	
N of Valid	734	777	684	583	
N of Miss	45	10	2	8	

Table 129: How often have you taken smokeless tobacco during the past 30 days?

Response	6	8	10	12	Total	
Not at all	98.4	95.1	87.0	85.3	91.9	
Once or twice	1.0	2.1	4.7	5.7	3.2	
Once or twice per week	0.1	0.6	1.8	2.2	1.1	
Three to five times per week	0.0	0.4	1.2	0.3	0.5	
About once a day	0.1	0.5	1.2	0.9	0.6	
More than once a day	0.4	1.3	4.2	5.7	2.7	
N of Valid	735	778	685	584	2782	
N of Miss	44	9	1	7	61	

Table 130: Have you ever smoked cigarettes?

Response	6	8	10	12	Total
Never	93.2	76.6	60.0	54.9	72.3
Once or Twice	5.3	15.2	18.3	16.1	13.5
Once in a while but not regularly	0.4	4.1	8.9	11.8	5.9
Regularly in the past	0.7	2.3	5.3	6.3	3.5
Regularly now	0.4	1.8	7.5	10.9	4.7
N of Valid	735	778	683	585	2781
N of Miss	44	9	3	6	62

Table 131: How frequently have you smoked cigarettes during the past 30 days?

Response	6	8	10	12	Total
Not at all	99.0	94.3	83.6	76.3	89.2
Less than one cigarette per day	0.4	3.6	7.2	10.0	5.0
One to five cigarettes per day	0.4	1.4	6.0	7.2	3.5
About one-half pack per day	0.1	0.4	1.8	4.3	1.5
About one pack per day	0.0	0.1	0.0	1.7	0.4
About one and one-half packs per day	0.0	0.0	0.9	0.3	0.3
Two packs or more per day	0.0	0.1	0.6	0.2	0.2
N of Valid	736	778	684	582	2780
N of Miss	43	9	2	9	63

Table 132: Which statement best describes rules about smoking inside your home?

Response	6	8	10	12	Total	
Smoking is not allowed anywhere inside	68.4	70.5	75.8	72.6	71.7	
your home						
Smoking is allowed in some places and at	6.7	5.0	5.4	8.5	6.3	
some times						
Smoking is allowed anywhere inside the	2.6	4.0	4.0	3.1	3.4	
home						
There are no rules about smoking inside	6.0	7.6	7.2	9.6	7.5	
the home						
I don't know	16.2	12.8	7.6	6.2	11.0	
N of Valid	729	773	682	585	2769	
N of Miss	50	14	4	6	74	

Table 133: Which statement best describes rules about smoking in your family cars?

Response	6	8	10	12	Total
Smoking is never allowed in any car	65.0	61.4	62.4	59.8	62.3
Smoking is allowed sometimes or in some	12.0	11.9	13.1	16.1	13.1
cars					
Smoking is allowed in any car anytime	3.2	5.4	6.2	7.0	5.3
There are no rules about smoking in the	6.5	8.9	10.1	10.4	8.9
car					
We do not have a family car	1.1	1.2	0.9	1.4	1.1
I don't know	12.4	11.1	7.3	5.3	9.3
N of Valid	728	773	681	585	2767
N of Miss	51	14	5	6	76

Table 134: During this school year, were you taught in any of your classes about the dangers of tobacco use?

Response	6	8	10	12	Total	
Strongly agree	45.5	36.8	17.4	10.1	28.6	
Agree	24.2	32.0	31.7	27.5	28.9	
Disagree	4.6	7.7	15.8	16.8	10.9	
Strongly disagree	3.9	5.2	13.1	27.0	11.5	
I don't know	21.7	18.2	22.1	18.6	20.2	
N of Valid	710	763	679	582	2734	
N of Miss	69	24	7	9	109	

Table 135: During the past 12 months, have you participated in any community activities to discourage people your age from using cigarettes, chewing tobacco, snuff, dip or cigars?

Response	6	8	10	12	Total	
Strongly agree	23.0	10.0	7.5	6.2	11.9	
Agree	18.0	20.7	17.2	11.9	17.2	
Disagree	9.4	19.4	21.6	22.2	18.0	
Strongly disagree	14.1	20.3	29.0	37.6	24.6	
I don't know	35.5	29.6	24.7	22.2	28.3	
N of Valid	690	758	676	582	2706	
N of Miss	89	29	10	9	137	

Table 136: Think back over the last two weeks. How many times have you had five or more alcoholic drinks in a row?

Response	6	8	10	12	Total
None	98.3	92.9	85.0	78.0	89.2
Once	0.8	2.6	5.4	6.9	3.7
Twice	0.3	2.2	3.8	6.5	3.0
3-5 times	0.1	1.4	2.2	3.8	1.8
6-9 times	0.0	0.5	1.3	1.5	0
10 or more times	0.4	0.4	2.2	3.3	
N of Valid	722	770	679	583	
N of Miss	57	17	7	8	

Table 137: During the past 30 days, how many times did you ride in a car or other vehicle driven by someone who had been drinking alcohol or using drugs to get high?

Response	6	8	10	12	Total
0 times	91.4	88.3	83.4	84.3	87.0
1 time	4.2	5.2	7.1	6.0	5.
2 or 3 times	2.5	4.0	5.9	5.0	4
4 or 5 times	0.1	0.4	1.2	2.1	
6 or more times	1.8	2.1	2.5	2.7	
N of Valid	721	769	679	585	
N of Miss	58	18	7	6	

Table 138: During the past 30 days, how many times did you drive a car or other vehicle when you had been drinking alcohol or using drugs to get high?

Response	6	8	10	12	Total	
I did not drive a car in the past 30 days	48.8	51.3	34.1	13.7	38.2	
0 times	49.8	47.2	61.7	73.8	57.3	
1 time	0.4	0.7	1.6	5.5	1.9	
2 or 3 times	0.3	0.3	1.3	3.3	1.2	
4 or 5 times	0.0	0.4	0.6	1.4	0.6	
6 or more times	0.7	0.1	0.6	2.4	0.9	
N of Valid	685	739	671	583	2678	
N of Miss	94	48	15	8	165	

Table 139: If you drank alcohol (not just a sip or taste) in the past year, how did you usually get it?

Response	6	8	10	12	Total	
I did not drink alcohol in the past year	94.3	81.6	60.2	47.5	72.4	
I bought it myself with a fake ID	0.1	0.0	0.0	0.5	0.1	
I bought it myself without a fake ID	0.1	0.3	0.6	0.2	0.3	
I got it from someone I know age $21\ \mathrm{or}$	8.0	4.2	13.9	28.2	10.8	
older						
I got it from someone I know under age	0.3	2.5	5.6	9.0	4.1	
21						
I got it from my brother or sister	0.3	0.4	1.2	1.0	0.7	
I got it from home with my parents' per-	1.3	2.9	3.6	3.8	2.8	
mission						
I got it from home without my parents'	0.4	2.5	4.8	0.7	2.1	
permission						
I got it from another relative	0.3	1.2	2.4	1.5	1.3	
A stranger bought it for me	0.0	0.1	0.6	0.7	0.3	
I took it from a store or shop	0.1	0.0	0.0	0.0	0.0	
Other	1.8	4.3	7.1	6.9	4.9	
N of Valid	707	761	664	581	2713	
N of Miss	72	26	22	10	130	

Table 140: If you drank alcohol (not just a sip or taste) in the past year, where did you usually drink it?

Response	6	8	10	12	Total
I did not drink alcohol in the past year	95.5	82.6	61.3	48.3	73.4
at my home	2.7	7.0	10.9	9.7	7.4
at someone else's home	1.3	7.5	21.3	33.2	14.7
at an open area like a park, beach, field,	0.1	1.8	4.8	5.7	3.0
back road, woods, or a street corner					
at a sporting event or concert	0.0	0.1	0.2	0.7	0.2
at a restaurant, bar, or a nightclub	0.1	0.4	0.2	0.7	0.3
at an empty building or a construction	0.0	0.0	0.3	0.2	0.1
site					
at a hotel/motel	0.1	0.1	0.3	0.5	0.3
in a car	0.1	0.1	0.6	0.3	0.3
at school	0.0	0.3	0.2	0.5	0.2
N of Valid	704	759	661	575	2699
N of Miss	75	28	25	16	14

Table 141: How do you feel about someone your age having one or two drinks of an alcoholic beverage nearly every day?

Response	6	8	10	12	Total	
Neither approve nor disapprove	16.2	20.2	30.6	28.5	23.5	
Somewhat disapprove	4.8	11.0	19.6	22.6	14.0	
Strongly disapprove	65.6	58.1	41.5	42.4	52.6	
Don't know or can't say	13.4	10.6	8.3	6.5	9.9	
N of Valid	709	762	673	585	2729	
N of Miss	70	25	13	6	114	

Table 142: On how many occasions have you had alcoholic beverages (beer, wine or hard liquor) to drink in your lifetime - more than just a few sips?

Response	6	8	10	12	Total
0	90.4	73.9	47.6	38.6	64.2
01/02/13	5.8	10.8	16.2	14.4	11.6
03/05/13	1.5	6.7	9.7	9.6	6.7
06/09/13	0.7	2.1	6.5	6.7	3.8
10/19/13	0.8	2.5	7.5	8.6	4.6
20-39	0.3	1.8	4.7	7.2	3.
40	0.4	2.2	7.7	14.9	5
N of Valid	712	775	678	583	274
N of Miss	67	12	8	8	9

Table 143: On how many occasions have you drunk one of more drinks of an alcoholic beverage during the past 30 days?

Response	6	8	10	12	Total
0	98.5	91.7	78.4	69.6	85.5
01/02/13	0.8	5.7	11.2	13.6	7.5
03/05/13	0.3	0.9	4.6	6.7	2.9
06/09/13	0.0	0.4	2.4	5.5	1.9
10/19/13	0.4	8.0	2.5	3.1	1.6
20-39	0.0	0.1	0.4	0.7	0.3
40	0.0	0.4	0.4	0.9	0.
N of Valid	714	773	677	583	27
N of Miss	65	14	9	8	

Table 144: On how many occasions have you used marijuana (grass, pot) or hashish (hash, hash oil) in your lifetime?

Response	6	8	10	12	Total
0	98.7	90.4	74.7	66.0	83.5
01/02/13	0.7	4.4	7.2	7.5	4.8
03/05/13	0.0	1.8	4.1	5.1	2.6
06/09/13	0.6	0.8	2.4	2.7	1.5
10/19/13	0.0	0.6	3.3	4.1	1.9
20-39	0.0	0.5	1.9	2.4	1
40	0.0	1.4	6.4	12.0	
N of Valid	707	773	676	583	2
N of Miss	72	14	10	8	1

Table 145: On how many occasions have you used marijuana (grass, pot) or hashish (hash, hash oil) during the past 30 days?

Response	6	8	10	12	Total
0	99.7	97.2	89.5	86.1	93.6
01/02/13	0.1	1.8	3.2	3.6	2.1
03/05/13	0.0	0.3	2.4	1.9	1.1
06/09/13	0.0	0.4	1.0	1.9	0.8
10/19/13	0.1	0.1	1.3	1.7	0.
20-39	0.0	0.1	0.7	1.4	(
40	0.0	0.1	1.8	3.4	
N of Valid	710	772	678	584	
N of Miss	69	15	8	7	

Table 146: On how many occasions have you used LSD or other psychedelics in your lifetime?

Response	6	8	10	12	Total	
0	99.7	99.0	97.6	97.3	98.5	
01/02/13	0.1	0.6	1.5	1.4	0.9	
03/05/13	0.0	0.3	0.3	0.7	0.3	
06/09/13	0.0	0.0	0.1	0.3	0.1	
10/19/13	0.0	0.0	0.1	0.3	0.1	
20-39	0.0	0.1	0.1	0.0	0.1	
40	0.1	0.0	0.1	0.0	0.1	
N of Valid	703	773	678	585	2739	
N of Miss	76	14	8	6	104	

Table 147: On how many occasions have you used LSD or other psychedelics during the past 30 days?

Response	6	8	10	12	Total
0	100.0	99.5	99.6	99.7	99.7
01/02/13	0.0	0.5	0.0	0.2	0.2
03/05/13	0.0	0.0	0.3	0.2	0.1
06/09/13	0.0	0.0	0.1	0.0	0.0
10/19/13	0.0	0.0	0.0	0.0	0.0
20-39	0.0	0.0	0.0	0.0	0.0
40	0.0	0.0	0.0	0.0	0.
N of Valid	704	774	680	586	274
N of Miss	75	13	6	5	

Table 148: On how many occasions have you used cocaine or crack in your lifetime?

Response	6	8	10	12	Total
0	99.7	99.4	98.1	96.8	98.6
01/02/13	0.1	0.3	1.0	2.6	0.9
03/05/13	0.0	0.1	0.0	0.2	0.1
06/09/13	0.1	0.0	0.1	0.3	0.:
10/19/13	0.0	0.1	0.3	0.0	
20-39	0.0	0.1	0.1	0.0	
40	0.0	0.0	0.3	0.2	
N of Valid	708	776	679	586	Ì
N of Miss	71	11	7	5	

Table 149: On how many occasions have you used cocaine or crack during the past 30 days?

Response	6	8	10	12	Total	
0	99.9	99.9	99.7	99.3	99.7	
01/02/13	0.1	0.0	0.1	0.5	0.2	
03/05/13	0.0	0.0	0.1	0.2	0.1	
06/09/13	0.0	0.0	0.0	0.0	0.0	_
10/19/13	0.0	0.1	0.0	0.0	0.0	
20-39	0.0	0.0	0.0	0.0	0.0	
40	0.0	0.0	0.0	0.0	0.0	
N of Valid	706	771	679	586	2742	
N of Miss	73	16	7	5	101	

Table 150: On how many occasions have you sniffed glue, breathed the contents of an aerosol spray can, or inhaled other gases or sprays, in order to get high in your lifetime?

Response	6	8	10	12	Total
0	95.9	91.9	90.9	94.7	93.3
01/02/13	3.5	3.5	4.9	2.0	3.5
03/05/13	0.1	2.5	2.1	1.5	1.6
06/09/13	0.4	1.2	0.6	0.9	0.8
10/19/13	0.0	0.6	0.4	0.7	0.
20-39	0.0	0.1	0.4	0.2	(
40	0.0	0.3	0.7	0.0	
N of Valid	708	775	680	586	2
N of Miss	71	12	6	5	

Table 151: On how many occasions have you sniffed glue, breathed the contents of an aerosol spray can, or inhaled other gases or sprays, in order to get high during the past 30 days?

Response 6	8	10	12	Total
0 99.2	97.2	97.8	98.6	98.1
01/02/13 0.8	2.3	1.3	1.2	1.5
03/05/13 0.0	0.3	0.3	0.0	0.1
06/09/13 0.0	0.1	0.3	0.0	0.1
10/19/13 0.0	0.0	0.3	0.2	0.1
20-39 0.0	0.0	0.0	0.0	0.0
40 0.0	0.1	0.0	0.0	0.0
N of Valid 707	772	680	585	2744
N of Miss 72	15	6	6	99

Table 152: On how many occasions have you used Daztrex in your lifetime?

Response	6	8	10	12	Total
0	100.0	100.0	100.0	100.0	100.0
01/02/13	0.0	0.0	0.0	0.0	0.0
03/05/13	0.0	0.0	0.0	0.0	0.0
06/09/13	0.0	0.0	0.0	0.0	0.0
10/19/13	0.0	0.0	0.0	0.0	0.0
20-39	0.0	0.0	0.0	0.0	0.0
40	0.0	0.0	0.0	0.0	0.0
N of Valid	702	772	679	585	2738
N of Miss	77	15	7	6	105

Table 153: On how many occasions have you used Daztrex during the past 30 days?

Response	6	8	10	12	Total
0	100.0	100.0	100.0	100.0	100.0
01/02/13	0.0	0.0	0.0	0.0	0.0
03/05/13	0.0	0.0	0.0	0.0	0.0
06/09/13	0.0	0.0	0.0	0.0	0.0
10/19/13	0.0	0.0	0.0	0.0	0.0
20-39	0.0	0.0	0.0	0.0	0.0
40	0.0	0.0	0.0	0.0	0.0
N of Valid	701	773	679	586	2739
N of Miss	78	14	7	5	104

Table 154: On how many occasions have you used synthetic marijuana in your lifetime?

Response	6	8	10	12	Total	
0 99	9.6	97.4	91.8	89.1	94.8	
01/02/13	0.1	1.3	4.0	4.8	2.4	
03/05/13	0.1	0.5	1.2	2.1	0.9	
06/09/13	0.1	0.4	1.0	1.0	0.6	
10/19/13	0.0	0.3	0.6	0.9	0.4	
20-39	0.0	0.0	0.0	0.9	0.2	
40	0.0	0.1	1.5	1.4	0.7	
N of Valid 7	708	774	679	585	2746	
N of Miss	71	13	7	6	97	

Table 155: On how many occasions have you used synthetic marijuana during the past 30 days?

Response	6	8	10	12	Total
0	99.7	99.5	98.5	98.3	99.1
01/02/13	0.1	0.4	0.9	0.7	0.5
03/05/13	0.1	0.0	0.3	0.5	0.2
06/09/13	0.0	0.1	0.3	0.2	0.1
10/19/13	0.0	0.0	0.0	0.3	0.1
20-39	0.0	0.0	0.0	0.0	0.0
40	0.0	0.0	0.0	0.0	0.0
N of Valid	705	772	678	583	2738
N of Miss	74	15	8	8	105

Table 156: On how many occasions have you used methamphetamines (meth, speed, crank, crystal meth) in your lifetime?

Response	6	8	10	12	Total
0	99.9	99.6	98.2	97.6	98.9
01/02/13	0.0	0.3	1.2	1.0	0.6
03/05/13	0.0	0.0	0.0	0.2	0.0
06/09/13	0.1	0.0	0.1	0.3	0.1
10/19/13	0.0	0.1	0.0	0.7	0.2
20-39	0.0	0.0	0.3	0.0	0.1
40	0.0	0.0	0.1	0.2	0.1
N of Valid	703	773	678	583	2737
N of Miss	76	14	8	8	106

Table 157: On how many occasions have you used methamphetamines (meth, speed, crank, crystal meth) in the past 30 days?

Response	6	8	10	12	Total	
0	99.9	99.7	99.6	99.0	99.6	
01/02/13	0.1	0.1	0.4	0.7	0.3	
03/05/13	0.0	0.0	0.0	0.2	0.0	
06/09/13	0.0	0.1	0.0	0.2	0.1	
10/19/13	0.0	0.0	0.0	0.0	0.0	
20-39	0.0	0.0	0.0	0.0	0.0	
40	0.0	0.0	0.0	0.0	0.0	
N of Valid	703	772	680	586	2741	
N of Miss	76	15	6	5	102	

Table 158: On how many occasions have you used other chemical products (bath salts, plant food, etc.) in your lifetime?

Response	6	8	10	12	Total
0	99.0	99.5	99.7	99.5	99.4
01/02/13	0.6	0.4	0.0	0.2	0.3
03/05/13	0.0	0.1	0.0	0.0	0.0
06/09/13	0.1	0.0	0.1	0.0	0.1
10/19/13	0.0	0.0	0.0	0.0	0.0
20-39	0.0	0.0	0.0	0.0	0.0
40	0.3	0.0	0.1	0.3	0.2
N of Valid	705	773	680	584	2742
N of Miss	74	14	6	7	101

Table 159: On how many occasions have you used other chemical products (bath salts, plant food, etc.) during the past 30 days?

Response	6	8	10	12	Total
0	99.7	99.7	99.7	100.0	99.8
01/02/13	0.0	0.3	0.1	0.0	0.:
03/05/13	0.0	0.0	0.1	0.0	0
06/09/13	0.0	0.0	0.0	0.0	
10/19/13	0.0	0.0	0.0	0.0	
20-39	0.0	0.0	0.0	0.0	
40	0.3	0.0	0.0	0.0	
N of Valid	705	772	678	586	Ì
N of Miss	74	15	8	5	

Table 160: On how many occasions have you used heroin or other opiates in your lifetime?

Response	6	8	10	12	Total	
0	99.9	99.2	98.8	98.1	99.1	
01/02/13	0.0	0.6	1.0	0.5	0.5	
03/05/13	0.1	0.0	0.0	0.2	0.1	
06/09/13	0.0	0.0	0.0	0.0	0.0	
10/19/13	0.0	0.0	0.1	0.0	0.0	
20-39	0.0	0.0	0.0	0.3	0.1	
40	0.0	0.1	0.0	0.9	0.2	
N of Valid	700	773	679	586	2738	
N of Miss	79	14	7	5	105	

Table 161: On how many occasions have you used heroin or other opiates during the past 30 days?

Response	6	8	10	12	Total
0	100.0	99.6	99.9	99.3	99.7
01/02/13	0.0	0.4	0.1	0.2	0.2
03/05/13	0.0	0.0	0.0	0.2	0.0
06/09/13	0.0	0.0	0.0	0.0	0.0
10/19/13	0.0	0.0	0.0	0.2	0.0
20-39	0.0	0.0	0.0	0.0	0.0
40	0.0	0.0	0.0	0.2	0.
N of Valid	698	771	679	585	273
N of Miss	81	16	7	6	11

Table 162: On how many occasions have you used MDMA ('X', 'E', or ecstasy) in your lifetime?

Response	6	8	10	12	Total
0	99.9	98.4	97.2	96.2	98.0
01/02/13	0.1	0.9	1.9	2.1	1.2
03/05/13	0.0	0.5	0.3	0.5	0.3
06/09/13	0.0	0.1	0.3	0.2	0.1
10/19/13	0.0	0.0	0.0	0.5	0.
20-39	0.0	0.0	0.1	0.2	(
40	0.0	0.0	0.1	0.3	
N of Valid	694	773	678	585	2
N of Miss	85	14	8	6	1

Table 163: On how many occasions have you used MDMA ('X', 'E', or ecstasy) during the past 30 days?

Response	6	8	10	12	Total
0	100.0	99.5	99.1	99.1	99.4
01/02/13	0.0	0.5	0.7	0.2	0.4
03/05/13	0.0	0.0	0.0	0.2	0.0
06/09/13	0.0	0.0	0.1	0.3	0.1
10/19/13	0.0	0.0	0.0	0.0	0.0
20-39	0.0	0.0	0.0	0.0	0.0
40	0.0	0.0	0.0	0.2	0.0
N of Valid	693	769	677	585	2724
N of Miss	86	18	9	6	119

Table 164: On how many occasions have you taken prescription drugs (such as Valium, Xanax, Ritalin, Adderall, OxyContin, Darvocet, or sleeping pills) not prescribed to you in your lifetime?

Response	6	8	10	12	Total
0	97.6	93.5	84.7	84.5	90.4
01/02/13	1.3	3.1	4.7	2.9	3.0
03/05/13	0.1	1.4	3.4	3.6	2.0
06/09/13	0.1	0.3	1.9	3.1	1.2
10/19/13	0.0	0.5	1.5	2.2	1.0
20-39	0.3	0.5	1.8	0.9	0.
40	0.6	0.6	2.1	2.9	1
N of Valid	703	771	679	586	2
N of Miss	76	16	7	5	

Table 165: On how many occasions have you taken prescription drugs (such as Valium, Xanax, Ritalin, Adderall, OxyContin, Darvocet, or sleeping pills) not prescribed to you during the past 30 days?

Response	6	8	10	12	Total	
0	98.9	97.3	93.2	92.7	95.7	
01/02/13	0.7	1.0	2.7	3.2	1.8	
03/05/13	0.0	0.9	1.9	1.5	1.1	
06/09/13	0.1	0.3	0.7	1.7	0.7	
10/19/13	0.0	0.3	0.4	0.7	0.3	
20-39	0.3	0.1	0.6	0.0	0.3	
40	0.0	0.1	0.4	0.2	0.2	
N of Valid	704	772	678	586	2740	
N of Miss	75	15	8	5	103	

Table 166: On how many occasions have you taken non-prescription medicines such as diet pills (for example, Dietac, Dexatrim or Prolamine), stay-awake pills (for example No-Doz, Vivarin, or Wake), or cough or cold medicines (robos, DXM, etc.) to get high in your lifetime?

Response	6	8	10	12	Total
0	99.3	96.3	92.5	92.3	95.3
01/02/13	0.3	1.8	2.2	1.9	1.5
03/05/13	0.3	0.6	0.9	1.7	0.8
06/09/13	0.0	0.3	1.3	1.9	0.8
10/19/13	0.0	0.6	1.5	1.2	C
20-39	0.1	0.3	0.7	0.3	
40	0.0	0.1	0.9	0.7	
N of Valid	705	774	677	585	
N of Miss	74	13	9	6	

Table 167: On how many occasions have you taken non-prescription medicines such as diet pills (for example, Dietac, Dexatrim or Prolamine), stay-awake pills (for example No-Doz, Vivarin, or Wake), or cough or cold medicines (robos, DXM, etc.) to get high during the past 30 days?

Response	6	8	10	12	Total	
0	99.7	98.4	96.3	96.7	97.9	
01/02/13	0.3	8.0	2.4	1.7	1.2	
03/05/13	0.0	0.6	0.4	1.0	0.5	
06/09/13	0.0	0.1	0.3	0.0	0.1	
10/19/13	0.0	0.0	0.3	0.2	0.1	
20-39	0.0	0.0	0.3	0.0	0.1	
40	0.0	0.0	0.0	0.3	0.1	
N of Valid	703	772	675	584	2734	
N of Miss	76	15	11	7	109	

Table 168: On how many occasions have you been drunk or very high from drinking alcoholic beverages during the past 30 days?

Response	6	8	10	12	Total
0	99.3	95.3	86.1	79.0	90.6
01/02/13	0.6	3.1	6.8	9.8	4.8
03/05/13	0.0	0.9	3.6	5.9	2.4
06/09/13	0.1	0.3	1.2	2.8	1.0
10/19/13	0.0	0.1	1.6	1.5	0.
20-39	0.0	0.1	0.0	0.2	
40	0.0	0.1	0.7	0.9	
N of Valid	702	769	676	581	2
N of Miss	77	18	10	10	:

Table 169: On how many occasions have you drunk flavored alcoholic beverages, sometimes called 'alcopops' (like Mike's Hard Lemonade, Smirnoff Ice, Bacardi Breezers, etc.) in your lifetime?

Response 6	8	10	12	Total
0 93.7	84.5	63.9	55.2	75.5
01/02/13 5.1	6.1	12.5	9.6	8.2
03/05/13 0.7	4.5	7.3	9.6	5.3
06/09/13 0.1	1.8	4.2	6.5	3.0
10/19/13 0.1	1.6	5.3	7.5	3.4
20-39 0.0	0.6	2.1	4.6	1.7
40 0.1	0.9	4.8	7.0	3.0
N of Valid 702	772	673	585	2732
N of Miss 77	15	13	6	111

Table 170: On how many occasions have you drunk flavored alcoholic beverages, sometimes called 'alcopops' (like Mike's Hard Lemonade, Smirnoff Ice, Bacardi Breezers, etc.) during the past 30 days?

Response	6	8	10	12	Total
0	98.6	94.3	84.7	81.0	90.2
01/02/13	1.1	3.8	8.0	10.1	5.5
03/05/13	0.1	1.2	4.0	4.6	2
06/09/13	0.1	0.1	1.5	2.2	
10/19/13	0.0	0.4	0.6	1.4	
20-39	0.0	0.1	0.7	0.3	
40	0.0	0.1	0.6	0.3	
N of Valid	701	772	678	584	
N of Miss	78	15	8	7	

Table 171: If you used prescription drugs or over the counter drugs without a doctor telling you to use it or for the purpose of getting high, where did you get these drugs?

Response	6	8	10	12	Total
I did not use prescription drugs or over	99.1	95.9	88.8	86.3	92.9
the counter drugs to get high.					
I bought it or took it from a store or shop.	0.1	0.3	1.0	1.4	0.7
I got it from my parents with permission.	0.4	0.3	1.0	0.5	0.6
I got it from home without permission.	0.0	8.0	2.1	2.6	1.3
I got it from a relative with permission.	0.0	8.0	0.4	1.0	0.6
I got it from a relative without permis-	0.1	0.1	0.4	0.3	0.3
sion.					
I got it from a friends home with permis-	0.0	0.3	0.7	1.0	0.5
sion.					
I got it from a friends home without per-	0.0	0.4	0.1	0.0	0.1
mission.					
I got it from a friend while at school.	0.0	0.3	2.2	1.2	0.9
I got it from a friend while at a party.	0.0	0.0	0.4	0.5	0.2
I got it from a friend, elsewhere	0.1	0.9	2.5	5.0	2.0
N of Valid	694	754	670	575	2693
N of Miss	85	33	16	16	150

Table 172: During the last month, about how many marijuana cigarettes, or the equivalent, did you smoke a day, on the average?

Response	6	8	10	12	Total
None	99.3	95.0	88.9	85.3	92.5
Less than 1 a day	0.1	2.4	4.3	3.6	2.5
1 a day	0.3	0.7	1.3	3.3	1.3
2-3 a day	0.1	1.2	1.9	2.9	1.5
4-6 a day	0.1	0.3	1.6	2.9	1.1
7-10 a day	0.0	0.1	0.7	0.9	0.4
11 or more a day	0.0	0.4	1.2	1.0	0.6
N of Valid	700	760	674	579	2713
N of Miss	79	27	12	12	130

Table 173: How wrong do your friends feel it would be for YOU to: drink alcohol?

Response	6	8	10	12	Total	
Very wrong	81.5	62.7	40.7	32.2	55.5	
Wrong	11.8	17.3	21.4	27.0	19.0	
A little bit wrong	4.5	12.0	19.7	23.2	14.4	
Not wrong at all	2.2	8.0	18.2	17.6	11.1	
N of Valid	692	761	669	581	2703	
N of Miss	87	26	17	10	140	

Table 174: How wrong do your friends feel it would be for YOU to: smoke tobacco?

Response	6	8	10	12	Total	
Very wrong	86.2	68.8	47.4	39.6	61.7	
Wrong	9.9	15.5	19.4	21.9	16.4	
A little bit wrong	2.2	8.7	13.4	15.2	9.6	
Not wrong at all	1.7	7.0	19.8	23.3	12.3	
N of Valid	694	759	671	579	2703	
N of Miss	85	28	15	12	140	

Table 175: How wrong do your friends feel it would be for YOU to: smoke marijuana?

Response	6	8	10	12	Total
Very wrong	92.6	76.6	51.0	44.4	67.4
Wrong	3.8	8.6	16.6	20.0	11.8
A little bit wrong	2.3	7.8	14.2	15.3	9.6
Not wrong at all	1.3	7.1	18.2	20.3	11.2
N of Valid	689	760	670	581	2700
N of Miss	90	27	16	10	143

Table 176: How wrong do your friends feel it would be for YOU to: use prescription drugs not prescribed to you

Response	6	8	10	12	Total	
Very wrong 90.	.6	75.8	62.4	63.8	73.7	
Wrong 5.	.9	13.7	20.3	18.8	14.4	
A little bit wrong 1.	.7	5.3	8.8	9.8	6.2	
Not wrong at all 1.	.7	5.3	8.5	7.6	5.7	
N of Valid 69	92	760	671	580	2703	
N of Miss	37	27	15	11	140	

Table 177: How wrong would most adults (over 21) in your neighborhood think it is for kids your age: to use marijuana?

Response	6	8	10	12	Total			
Very wrong	92.0	82.2	67.6	62.7	76.9			
Wrong	5.6	9.8	17.8	20.0	12.9	Ī		
A little bit wrong	1.1	5.4	9.4	10.7	6.4			
Not wrong at all	1.3	2.6	5.2	6.6	3.8			
N of Valid	696	758	670	579	2703			
N of Miss	83	29	16	12	140			

Table 178: How wrong would most adults (over 21) in your neighborhood think it is for kids your age: to drink alcohol?

Response	6	8	10	12	Total		
Very wrong	84.5	72.8	59.1	46.6	66.8		
Wrong	8.6	13.2	18.8	22.6	15.4		
A little bit wrong	4.5	8.3	14.9	20.2	11.5		
Not wrong at all	2.4	5.7	7.2	10.5	6.3		
N of Valid	695	757	670	579	2701		
N of Miss	84	30	16	12	142		

Table 179: How wrong would most adults (over 21) in your neighborhood think it is for kids your age: to smoke cigarettes?

Response	6	8	10	12	Total
Very wrong 85.	.2	75.0	59.6	47.2	67.8
Wrong 9.	.6	11.2	17.8	20.9	14.5
A little bit wrong 3.	.5	7.8	11.8	16.9	9.6
Not wrong at all 1.	.7	5.9	10.9	15.0	8.0
N of Valid 69	95	757	670	579	2701
N of Miss	34	30	16	12	142

Table 180: How much do each of the following statements describe your neighborhood? crime and/or drug selling

Response	6	8	10	12	Total	
NO!	82.1	68.9	59.5	59.2	67.9	
no	11.4	19.9	22.5	22.9	19.0	
yes	4.1	7.1	14.2	14.1	9.6	
YES!	2.5	4.1	3.7	3.8	3.5	
N of Valid	687	758	667	576	2688	
N of Miss	92	29	19	15	155	

Table 181: How much do each of the following statements describe your neighborhood? fights

Response	6	8	10	12	Total	
NO!	68.0	60.4	58.6	58.2	61.4	
no	17.0	22.4	26.5	26.3	22.9	
yes	11.2	12.1	12.1	11.4	11.8	
YES!	3.8	5.0	2.7	4.0	3.9	
N of Valid	687	758	667	577	2689	
N of Miss	92	29	19	14	154	

Table 182: How much do each of the following statements describe your neighborhood? lots of empty or abandoned buildings

Response	6	8	10	12	Total
NO!	71.6	66.8	61.1	64.5	66.1
no	20.4	23.7	28.8	27.7	25.0
yes	5.6	7.1	7.2	5.4	6.4
YES!	2.5	2.4	2.9	2.4	2.5
N of Valid	683	759	666	577	2685
N of Miss	96	28	20	14	158

Table 183: How much do each of the following statements describe your neighborhood? lots of graffiti

Response	6	8	10	12	Total	
NO!	83.5	75.8	70.4	71.9	75.6	
no	12.2	18.5	25.3	24.3	19.9	
yes	2.7	3.5	2.7	2.3	2.8	
YES!	1.6	2.3	1.5	1.6	1.8	
N of Valid	671	752	663	577	2663	
N of Miss	108	35	23	14	180	

Table 184: I feel safe in my neighborhood.

Response	6	8	10	12	Total
NO!	8.5	8.2	3.7	6.2	6.8
no	5.8	7.3	6.3	6.9	6.6
yes	24.2	34.7	41.3	35.0	33.7
YES!	61.5	49.9	48.7	51.8	53.0
N of Valid	693	758	668	577	2696
N of Miss	86	29	18	14	147

Table 185: If a kid smoked marijuana in your neighborhood would he or she be caught by the police?

Response	6	8	10	12	Total	
NO!	14.0	18.4	18.9	26.0	19.0	
no	15.7	33.0	49.9	48.3	36.1	
yes	27.6	27.3	19.5	19.5	23.8	
YES!	42.7	21.3	11.7	6.1	21.1	
N of Valid	686	751	667	573	2677	
N of Miss	93	36	19	18	166	

Table 186: If a kid drank some beer, wine or hard liquor (for example, vodka, whiskey, or gin) in your neighborhood would he or she be caught by the police?

Response	6	8	10	12	Total	
NO!	14.6	22.1	24.2	31.9	22.8	
no	21.2	41.6	55.6	52.3	42.2	
yes	29.4	21.0	12.3	12.7	19.2	
YES!	34.7	15.4	8.0	3.1	15.8	
N of Valid	683	748	666	574	2671	
N of Miss	96	39	20	17	172	

Table 187: If a kid carried a handgun in your neighborhood would he or she be caught by the police?

Response	6	8	10	12	Total	
NO!	13.5	17.9	19.5	20.4	17.7	
no	16.5	28.9	38.1	37.3	29.9	
yes	24.6	27.0	25.7	26.3	25.9	
YES!	45.4	26.1	16.7	16.0	26.5	
N of Valid	679	747	666	574	2666	
N of Miss	100	40	20	17	177	

Table 188: If you wanted to get some cigarettes, how easy would it be for you to get some?

Response	6	8	10	12	Total	
Very hard	75.8	49.1	23.3	11.2	41.3	
Sort of hard	8.0	16.9	15.3	9.1	12.6	
Sort of easy	6.4	15.6	22.0	18.0	15.4	
Very easy	9.8	18.4	39.4	61.6	30.8	
N of Valid	674	745	665	571	2655	
N of Miss	105	42	21	20	188	

Table 189: If you wanted to get some beer, wine or hard liquor (for example, vodka, whiskey, or gin), how easy would it be for you to get some?

Response	6	8	10	12	Total	
Very hard	75.8	48.3	21.8	12.8	41.0	
Sort of hard	10.4	16.8	17.2	13.0	14.4	
Sort of easy	6.2	16.1	24.5	29.2	18.5	
Very easy	7.6	18.8	36.4	45.0	26.0	
N of Valid	674	744	664	571	2653	
N of Miss	105	43	22	20	190	

Table 190: If you wanted to get a drug like cocaine, LSD, or amphetamines, how easy would it be for you to get some?

Response	6	8	10	12	Total
Very hard	94.8	82.3	62.3	52.1	73.9
Sort of hard	2.4	8.9	19.4	26.0	13.6
Sort of easy	1.0	4.8	9.3	10.7	6.3
Very easy	1.8	4.0	9.0	11.2	6.3
N of Valid	672	745	665	572	2654
N of Miss	107	42	21	19	189

Table 191: If you wanted to get a handgun, how easy would it be for you to get one?

Response	6	8	10	12	Total	
Very hard	71.9	60.6	42.5	39.1	54.3	
Sort of hard	11.5	13.4	19.0	21.1	16.0	
Sort of easy	8.5	11.9	16.1	15.4	12.9	
Very easy	8.2	14.1	22.3	24.4	16.9	
N of Valid	672	746	663	570	2651	
N of Miss	107	41	23	21	192	

Table 192: If you wanted to get some marijuana, how easy would it be for you to get some?

Response	6	8	10	12	Total	
Very hard	92.0	68.5	35.4	24.6	56.8	
Sort of hard	3.1	8.5	11.6	9.4	8.1	
Sort of easy	1.8	10.5	17.3	20.0	12.0	
Very easy	3.1	12.5	35.6	45.9	23.1	
N of Valid	672	743	663	564	2642	
N of Miss	107	44	23	27	201	

Table 193: If you wanted to get prescription drugs for the purpose of getting high, how easy would it be for you to get some?

Response	6	8	10	12	Total
Very hard 8	3.8	61.9	35.6	29.8	54.0
Sort of hard	6.1	10.9	16.3	19.4	12.9
Sort of easy	3.9	9.8	16.6	20.1	12.2
Very easy	6.3	17.4	31.5	30.8	21.0
N of Valid	671	743	661	568	2643
N of Miss	108	44	25	23	200

Table 194: If you wanted to get synthetic marijuana such as K2 or chemical products such as bath salts to get high, how easy would it be for you to get some?

Response	6	8	10	12	Total
Very hard	93.0	80.3	55.2	45.2	69.7
Sort of hard	2.7	7.8	16.2	21.1	11.4
Sort of easy	2.1	5.2	12.6	14.4	8.2
Very easy	2.2	6.7	16.0	19.3	10.6
N of Valid	673	745	661	569	2648
N of Miss	106	42	25	22	195

Table 195: If you wanted to get steroids to enhance athletic performance, how easy would it be for you to get some?

Response	6	8	10	12	Total		
Very hard	89.8	77.8	61.1	51.7	71.1		
Sort of hard	4.0	10.2	18.5	22.4	13.4		
Sort of easy	2.5	5.4	10.7	13.2	7.7		
Very easy	3.6	6.6	9.6	12.7	7.9		
N of Valid	668	744	664	567	2643		
N of Miss	111	43	22	24	200		

Table 196: During the past 12 months, have you participated in any alcohol prevention programs or seen any alcohol prevention messages in your school or community? Yes, a school-based program focused on preventing underage drinking and driving.

Response	6	8	10	12	Total
No	60.5	69.4	82.1	84.6	73.2
Yes	39.5	30.6	17.9	15.4	26.8
N of Valid	779	787	686	591	2843
N of Miss	0	0	0	0	0

Table 197: During the past 12 months, have you participated in any alcohol prevention programs or seen any alcohol prevention messages in your school or community? Yes, a community-based program focused on preventing underage drinking and/or drinking and driving (for example, through your church or temple or through youth groups like Boys and Girls Club or 4-H).

Response	6	8	10	12	Total
No	88.7	91.5	94.2	94.8	92.1
Yes	11.3	8.5	5.8	5.2	7.9
N of Valid	779	787	686	591	2843
N of Miss	0	0	0	0	0

Table 198: During the past 12 months, have you participated in any alcohol prevention programs or seen any alcohol prevention messages in your school or community? Yes, a media campaign addressing underage drinking and/or drinking and driving (for example, newspaper ads, posters, pamphlets, radio, TV).

Response	6	8	10	12	Total
No	88.7	86.9	89.2	91.7	89.0
Yes	11.3	13.1	10.8	8.3	11.0
N of Valid	779	787	686	591	2843
N of Miss	0	0	0	0	0

Table 199: During the past 12 months, have you participated in any alcohol prevention programs or seen any alcohol prevention messages in your school or community? No

Response	6	8	10	12	Total	
No	60.7	44.2	30.8	27.1	41.9	
Yes	39.3	55.8	69.2	72.9	58.1	
N of Valid	779	787	686	591	2843	
N of Miss	0	0	0	0	0	

Table 200: How wrong do your parents feel it would be for YOU to: drink beer, wine or hard liquor (for example, vodka, whiskey or gin) regularly?

Response	6	8	10	12	Total
Very wrong	91.8	85.9	75.8	71.3	81.7
Wrong	5.9	8.4	13.8	16.7	10.9
A little bit wrong	1.5	4.2	8.0	8.4	5.4
Not wrong at all	0.9	1.5	2.4	3.7	2.0
N of Valid	679	754	665	574	2672
N of Miss	100	33	21	17	171

Table 201: How wrong do your parents feel it would be for YOU to: smoke tobacco?

Response	6	8	10	12	Total
Very wrong	94.1	89.9	79.5	69.8	84.1
Wrong	3.5	5.8	12.3	15.0	8.8
A little bit wrong	1.6	3.4	4.8	8.7	4.5
Not wrong at all	0.7	0.8	3.3	6.5	2.6
N of Valid	678	754	664	573	2669
N of Miss	101	33	22	18	174

Table 202: How wrong do your parents feel it would be for YOU to: smoke marijuana?

Response	6	8	10	12	Total	
Very wrong	97.0	92.6	84.2	80.7	89.1	
Wrong	1.9	3.6	9.3	9.7	5.9	
A little bit wrong	0.3	2.5	4.1	5.6	3.0	
Not wrong at all	0.7	1.2	2.4	4.0	2.0	
N of Valid	675	747	666	569	2657	
N of Miss	104	40	20	22	186	

Table 203: How wrong do your parents feel it would be for YOU to: use prescription drugs not prescribed to you?

Response	6	8	10	12	Total
Very wrong	96.6	92.8	89.4	87.6	91.8
Wrong	1.8	3.6	7.7	7.7	5.0
A little bit wrong	0.9	2.4	2.0	3.7	2.2
Not wrong at all	0.7	1.2	0.9	1.0	1.0
N of Valid	676	753	661	572	2662
N of Miss	103	34	25	19	181

Table 204: How wrong do your parents feel it would be for YOU to: steal something worth more than \$5?

Response	6	8	10	12	Total
Very wrong	88.9	87.9	84.9	87.3	87.3
Wrong	9.1	7.9	12.2	10.1	9.7
A little bit wrong	1.2	3.2	2.1	2.3	2.2
Not wrong at all	0.9	1.1	0.8	0.3	0.8
N of Valid	673	751	663	573	2660
N of Miss	106	36	23	18	183

Table 205: How wrong do your parents feel it would be for YOU to: draw graffiti, write things, or draw pictures on buildings or other property (without the owner's permission)?

Response	6	8	10	12	Total
Very wrong	91.7	88.1	82.1	84.1	86.7
Wrong	5.6	7.2	12.6	10.1	8.8
A little bit wrong	1.5	3.2	3.3	4.0	3.0
Not wrong at all	1.2	1.5	2.0	1.7	1.6
N of Valid	678	750	665	573	2666
N of Miss	101	37	21	18	177

Table 206: How wrong do your parents feel it would be for YOU to: pick a fight with someone?

Response	6	8	10	12	Total
Very wrong	76.2	63.6	54.8	58.5	63.5
Wrong	15.1	20.3	25.3	22.8	20.8
A little bit wrong	6.2	12.2	15.4	15.1	12.1
Not wrong at all	2.5	3.9	4.5	3.5	3.6
N of Valid	680	753	664	569	2666
N of Miss	99	34	22	22	177

Table 207: During the past 12 months, have you talked with at least one of your parents about the dangers of underage drinking and/or drinking and driving? By parents, we mean either your biological parents, adoptive parents, stepparents, or adult guardians - whether or not they live with you.

Response	6	8	10	12	Total
No	48.1	56.1	55.4	54.8	53.6
Yes	51.9	43.9	44.6	45.2	46.4
N of Valid	657	729	655	560	2601
N of Miss	122	58	31	31	242

Table 208: The rules in my family are clear.

Response	6	8	10	12	Total		
NO!	1.9	3.9	1.8	3.7	2.8		
no	4.6	8.2	7.4	6.6	6.8		
yes	21.5	32.0	40.9	40.0	33.3		
YES!	71.9	55.9	49.9	49.7	57.1		
N of Valid	673	752	663	572	2660		
N of Miss	106	35	23	19	183		

Table 209: People in my family often insult or yell at each other.

Response	6	8	10	12	Total
NO!	41.9	23.2	20.9	24.5	27.6
no	35.7	42.0	39.6	45.8	40.6
yes	15.8	23.6	28.3	21.1	22.3
YES!	6.6	11.2	11.1	8.6	9.5
N of Valid	669	750	664	568	2651
N of Miss	110	37	22	23	192

Table 210: When I am not at home, one of my parents knows where I am and who I am with.

Response	6	8	10	12	Total
NO!	3.3	3.5	1.5	4.2	3.1
no	3.0	5.6	7.9	8.8	6.2
yes	18.2	31.9	39.6	45.8	33.3
YES!	75.6	59.0	51.1	41.2	57.4
N of Valid	671	747	662	568	2648
N of Miss	108	40	24	23	195

Table 211: We argue about the same things in my family over and over.

Response	6	8	10	12	Total	
NO!	41.8	21.9	15.6	16.5	24.2	
no	31.3	35.7	36.2	36.4	34.9	
yes	16.6	27.8	34.6	31.6	27.5	
YES!	10.3	14.6	13.6	15.5	13.4	
N of Valid	670	748	661	569	2648	
N of Miss	109	39	25	22	195	

Table 212: If you drank some beer or wine or liquor (for example, vodka, whiskey, or gin) without your parents' permission, would you be caught by your parents?

Response	6	8	10	12	Total	
NO!	8.4	10.5	10.7	14.4	10.9	
no	3.3	17.5	35.0	38.5	22.8	
yes	12.0	20.6	22.4	27.2	20.3	
YES!	76.3	51.5	31.9	19.9	46.0	
N of Valid	666	744	662	569	2641	
N of Miss	113	43	24	22	202	

Table 213: My family has clear rules about alcohol and drug use.

Response	6	8	10	12	Total	
NO!	4.8	5.2	2.6	3.7	4.1	
no	3.9	8.1	12.4	10.7	8.7	
yes	11.9	22.8	29.5	36.6	24.7	
YES!	79.4	63.8	55.5	49.0	62.5	
N of Valid	670	744	660	569	2643	
N of Miss	109	43	26	22	200	

Table 214: If you carried a handgun without your parents' permission, would you be caught by your parents?

Response	6	8	10	12	Total	
NO!	7.6	5.8	5.8	6.7	6.4	
no	3.6	8.1	13.7	17.2	10.3	
yes	12.3	21.1	31.1	31.9	23.7	
YES!	76.5	65.1	49.5	44.2	59.6	
N of Valid	668	745	659	565	2637	
N of Miss	111	42	27	26	206	

Table 215: If you skipped school would you be caught by your parents?

Response	6	8	10	12	Total	
NO!	5.7	5.8	5.2	9.5	6.4	
no	4.9	9.6	17.3	23.2	13.3	
yes	15.6	21.8	29.1	30.8	24.0	
YES!	73.8	62.8	48.5	36.4	56.3	
N of Valid	668	742	660	568	2638	
N of Miss	111	45	26	23	205	

Table 216: My parents ask if I've gotten my homework done.

Response	6	8	10	12	Total	
NO!	4.0	5.1	6.8	13.2	7.0	
no	4.6	10.7	14.5	23.3	12.8	
yes	19.7	29.0	38.6	34.6	30.2	
YES!	71.6	55.2	40.1	28.9	49.9	
N of Valid	669	746	661	567	2643	
N of Miss	110	41	25	24	200	

Table 217: People in my family have serious arguments.

Response	6	8	10	12	Total	
NO!	45.0	28.3	25.1	27.9	31.6	
no	32.0	41.0	41.6	42.0	39.1	
yes	13.1	18.9	20.7	18.9	17.9	
YES!	9.8	11.8	12.6	11.3	11.4	
N of Valid	662	739	661	567	2629	
N of Miss	117	48	25	24	214	

Table 218: Would your parents know if you did not come home on time?

Response	6	8	10	12	Total
NO!	2.8	4.4	4.5	8.3	4.9
no	3.1	10.4	11.7	13.7	9.6
yes	20.1	29.7	37.6	39.8	31.4
YES!	73.9	55.5	46.2	38.2	54.1
N of Valid	667	743	660	568	2638
N of Miss	112	44	26	23	205

Table 219: Have any of your brothers or sisters ever: drunk beer, wine or hard liquor (for example, vodka, whiskey or gin)?

Response	6	8	10	12	Total	
No	79.1	60.9	46.2	39.2	57.1	
Yes	16.9	35.2	48.0	57.1	38.5	
I don't have any brothers or sisters	3.9	3.9	5.9	3.7	4.4	
N of Valid	661	741	665	566	2633	
N of Miss	118	46	21	25	210	

Table 220: Have any of your brothers or sisters ever: smoked marijuana?

Response	6	8	10	12	Total		
No	90.9	80.2	66.2	60.2	75.0		
Yes	5.2	15.9	27.9	36.1	20.6		
I don't have any brothers or sisters	4.0	3.9	5.9	3.7	4.4		
N of Valid	656	742	660	565	2623		
N of Miss	123	45	26	26	220		

Table 221: Have any of your brothers or sisters ever: smoked cigarettes?

Response	6	8	10	12	Total
No	80.3	67.7	55.8	54.1	64.9
Yes	15.5	28.2	38.3	41.9	30.5
I don't have any brothers or sisters	4.1	4.0	5.9	4.1	4.5
N of Valid	656	741	660	566	2623
N of Miss	123	46	26	25	220

Table 222: Have any of your brothers or sisters ever: taken a handgun to school?

Response	6	8	10	12	Total
No	95.1	94.3	93.0	94.5	94.2
Yes	8.0	1.9	1.2	1.8	1.4
I don't have any brothers or sisters	4.1	3.8	5.8	3.7	4.4
N of Valid	658	738	659	565	2620
N of Miss	121	49	27	26	223

Table 223: Have any of your brothers or sisters ever: been suspended or expelled from school?

Response	6	8	10	12	Total		
No	78.1	70.3	64.8	68.3	70.4		
Yes	17.8	25.7	29.3	27.8	25.1		
I don't have any brothers or sisters	4.1	4.1	5.9	3.9	4.5		
N of Valid	659	740	661	564	2624		
N of Miss	120	47	25	27	219		

Table 224: Have you changed homes in the past year (the last 12 months)?

Response	6	8	10	12	Total	
No	74.7	71.7	74.8	79.4	74.9	
Yes	25.3	28.3	25.2	20.6	25.1	
N of Valid	669	743	664	568	2644	
N of Miss	110	44	22	23	199	

Table 225: How many times have you changed homes since kindergarten?

Response	6	8	10	12	Total
Never	35.3	26.9	23.6	24.1	27.6
1 or 2 times	31.0	32.3	30.9	33.5	31.9
3 or 4 times	19.0	18.1	21.0	21.3	19.8
5 or 6 times	7.6	13.0	11.8	9.7	10.6
7 or more times	7.1	9.7	12.7	11.4	10.2
N of Valid	658	733	661	568	2620
N of Miss	121	54	25	23	223

Table 226: Have you changed schools (including changing from elementary to middle and middle to high school) in the past year?

Response	6	8	10	12	Total	
No	68.1	69.8	79.0	85.5	75.1	
Yes	31.9	30.2	21.0	14.5	24.9	
N of Valid	649	733	658	567	2607	
N of Miss	130	54	28	24	236	

Table 227: How many times have you changed schools since kindergarten (including changing from elementary to middle and middle to high school)?

Response	6	8	10	12	Total	
Never	34.1	24.7	23.7	25.7	27.0	
1 or 2 times	39.6	31.5	18.5	22.1	28.2	
3 or 4 times	14.6	26.9	34.4	29.9	26.4	
5 or 6 times	6.9	8.8	11.8	14.3	10.3	
7 or more times	4.8	8.0	11.5	8.0	8.1	
N of Valid	649	736	659	565	2609	
N of Miss	130	51	27	26	234	

Table 228: Has anyone in your family ever had severe alcohol or drug problems?

Response	6	8	10	12	Total	
No	76.9	61.9	52.6	54.3	61.6	
Yes	23.1	38.1	47.4	45.7	38.4	
N of Valid	650	737	660	565	2612	
N of Miss	129	50	26	26	231	

Table 229: About how many adults (over 21) have you known personally who in the past year have: used marijuana, crack, cocaine, or other drugs?

Response	6	8	10	12	Total		
0	77.5	66.7	55.3	46.5	62.2		
1	12.6	14.3	16.0	16.5	14.8		
2	4.6	9.2	9.1	13.8	9.0		
03/04/13	2.7	4.3	10.0	9.7	6.5		
5	2.6	5.4	9.6	13.5	7.5		
N of Valid	657	736	658	565	2616		
N of Miss	122	51	28	26	227		

Table 230: About how many adults (over 21) have you known personally who in the past year have: sold or dealt drugs?

Response	6	8	10	12	Total
0	88.2	78.9	68.6	62.8	75.2
1	7.6	9.0	13.1	11.2	10.1
2	1.8	5.3	6.7	8.7	5.
03/04/13	1.1	3.6	5.8	8.1	4
5	1.4	3.1	5.9	9.2	
N of Valid	659	731	659	565	
N of Miss	120	56	27	26	

Table 231: About how many adults (over 21) have you known personally who in the past year have: done other things that could get them in trouble with the police, like stealing, selling stolen goods, mugging or assaulting others, etc.?

Response	6	8	10	12	Total		
0	85.7	73.0	65.8	63.0	72.2		
1	9.9	11.7	14.1	12.6	12.1		
2	2.4	7.2	6.7	6.4	5.7		
03/04/13	0.8	3.3	6.1	7.1	4.2		
5	1.2	4.8	7.3	11.0	5.9		
N of Valid	656	733	658	565	2612		
N of Miss	123	54	28	26	231		

Table 232: About how many adults (over 21) have you known personally who in the past year have: gotten drunk or high?

Response	6	8	10	12	Total	
0	63.3	46.8	31.9	27.6	43.1	
1	20.6	19.7	18.8	15.6	18.8	
2	7.7	12.9	11.7	13.3	11.4	
03/04/13	2.7	8.5	13.0	12.4	9.0	
5	5.6	12.1	24.7	31.2	17.7	
N of Valid	660	730	656	565	2611	
N of Miss	119	57	30	26	232	

Table 233: Have you seen or heard information about underage drinking in the past 12 months from the following sources? Radio

Response	6	8	10	12	Total	
No	63.5	53.8	58.0	55.6	57.6	
Yes	36.5	46.2	42.0	44.4	42.4	
N of Valid	665	746	659	567	2637	
N of Miss	114	41	27	24	206	

Table 234: Have you seen or heard information about underage drinking in the past 12 months from the following sources? TV.

Response	6	8	10	12	Total	
No	38.5	33.1	30.8	31.3	33.5	
Yes	61.5	66.9	69.2	68.7	66.5	
N of Valid	663	744	660	566	2633	
N of Miss	116	43	26	25	210	

Table 235: Have you seen or heard information about underage drinking in the past 12 months from the following sources? Print. This includes information on underage drinking you may have seen in the newspaper, on a billboard, in pamphlets, on stickers, etc.

Response	6	8	10	12	Total	
No	53.6	47.0	46.5	46.2	48.4	
Yes	46.4	53.0	53.5	53.8	51.6	
N of Valid	659	740	662	567	2628	
N of Miss	120	47	24	24	215	

Table 236: Have you seen or heard information about underage drinking in the past 12 months from the following sources? Website or social media? (Facebook, Myspace, website, etc.)

Response	6	8	10	12	Total
No	58.4	46.6	42.1	46.2	48.3
Yes	41.6	53.4	57.9	53.8	51.7
N of Valid	659	741	661	567	2628
N of Miss	120	46	25	24	215

Table 237: The next questions ask about your opinions of the information you saw or heard. If you have seen or heard more than one ad, please think about your favorite ad when answering these questions. The information about underage drinking that I saw or heard was convincing.

Response	6	8	10	12	Total		
NO!	25.6	18.7	11.4	12.5	17.2		
no	8.3	13.1	21.7	23.3	16.3		
yes	15.6	27.0	32.1	36.9	27.6		
YES!	25.0	19.4	17.0	13.4	18.9		
I have not seen or heard any ads about	25.6	21.7	17.9	13.9	20.0		
underage drinking in the past 12 months.							
N of Valid	649	732	660	567	2608		
N of Miss	130	55	26	24	235		

Table 238: The next questions ask about your opinions of the information you saw or heard. If you have seen or heard more than one ad, please think about your favorite ad when answering these questions. The information about underage drinking that I saw or heard grabbed my attention.

Response	6	8	10	12	Total	
NO!	21.1	16.3	11.4	13.1	15.5	
no	9.0	17.6	23.5	26.6	18.9	
yes	16.9	26.6	30.5	30.9	26.1	
YES!	25.7	18.1	16.5	15.5	19.0	
I have not seen or heard any ads about	27.4	21.4	18.1	13.9	20.4	
underage drinking in the past 12 months.						
N of Valid	646	734	659	567	2606	
N of Miss	133	53	27	24	237	

Table 239: The next questions ask about your opinions of the information you saw or heard. If you have seen or heard more than one ad, please think about your favorite ad when answering these questions. The information about underage drinking that I saw or heard said something important to me.

Response	6	8	10	12	Total	
NO!	20.3	16.0	11.5	13.3	15.3	
no	8.9	17.5	27.9	28.8	20.5	
yes	15.0	24.1	24.1	30.4	23.2	
YES!	27.8	21.0	17.5	13.6	20.2	
I have not seen or heard any ads about	28.1	21.4	19.0	13.8	20.8	
underage drinking in the past 12 months.						
N of Valid	641	733	659	565	2598	
N of Miss	138	54	27	26	245	

Table 240: The next questions ask about your opinions of the information you saw or heard. If you have seen or heard more than one ad, please think about your favorite ad when answering these questions. Seeing or hearing this information about underage drinking made me want to stop or decrease my drinking.

Response	6	8	10	12	Total	
NO!	20.0	18.7	16.3	16.4	17.8	
no	4.2	13.0	21.0	26.9	16.2	
yes	6.5	12.4	17.4	25.4	15.3	
YES!	25.4	22.0	20.3	13.3	20.4	
I have not seen or heard any ads about	43.9	34.0	25.0	18.0	30.3	
underage drinking in the past 12 months.						
N of Valid	570	701	644	562	2477	
N of Miss	209	86	42	29	366	

Table 241: How honest were you in filling out this survey?

Response	6	8	10	12	Total
I was very honest	87.9	82.4	82.7	85.1	84.4
I was honest pretty much of the time	10.6	13.8	14.1	11.5	12.6
I was honest some of the time	0.9	2.5	2.7	2.1	2.1
I was honest once in a while	0.6	1.3	0.5	1.2	0.9
I was not honest at all	0.0	0.0	0.0	0.0	0.
N of Valid	671	748	658	565	264
N of Miss	108	39	28	26	2