APNA APNA

Arkansas Prevention Needs Assessment Survey

White County Tables

Arkansas Department of Human Services, Division of Aging, Adults, and Behavioral Health Services

And

University of Arkansas at Little Rock
MidSOUTH Center for Prevention and Training

Survey Conducted by International Survey Associates LLC

Contents

C	Contents			
1	INTRODUCTION	11		
2	PERCENTAGE TABLES	15		

List of Frequency Distribution Tables

2	Λ	
	Age	16
3		16
4	What is your race? Black or African American	17
5	What is your race? Asian	17
6	What is your race? American Indian	17
7	What is your race? Alaska Native	17
8	What is your race? White	18
9	What is your race? Native Hawaiian or Other Pacific Islander	18
10		18
11		
		19
12		
		19
13		_
		19
14		
		20
15		
		20
16		_0
		20
17		20
		20
18		20
10		21
10		21
19		21
20		21
20		21
21		21
21		21
22		21
22		22
72		22
23		22
24		22
24		22
25		22
25		22
26		22
∠0		വാ
	people live there with you! Stepsister(s)	23
	3 4 5 6 7 8 9	Are you Hispanic or Latino? What is your race? Asian What is your race? Asian What is your race? American Indian What is your race? American Indian What is your race? Alaska Native What is your race? White What is your race? Native Hawaiian or Other Pacific Islander What is your race? Other What is your race? Other What is your race? Other What is the highest level of schooling completed by your mother or father? Think of where you live most of the time. Which of the following people live there with you? Mother Think of where you live most of the time. Which of the following people live there with you? Stepmother Think of where you live most of the time. Which of the following people live there with you? Foster Mother Think of where you live most of the time. Which of the following people live there with you? Grandmother Think of where you live most of the time. Which of the following people live there with you? Aunt Think of where you live most of the time. Which of the following people live there with you? Father Think of where you live most of the time. Which of the following people live there with you? Stepfather Think of where you live most of the time. Which of the following people live there with you? Stepfather Think of where you live most of the time. Which of the following people live there with you? Foster Father Think of where you live most of the time. Which of the following people live there with you? Grandfather Think of where you live most of the time. Which of the following people live there with you? Grandfather Think of where you live most of the time. Which of the following people live there with you? Other Adults Think of where you live most of the time. Which of the following people live there with you? Stepbrother(s) Think of where you live most of the time. Which of the following people live there with you? Stepbrother(s) Think of where you live most of the time. Which of the following people live there with you? Stepbrother(s) Think of where you live most of the time. Which of the follo

27	Think of where you live most of the time. Which of the following people live there with you? Other Children	23
28	In my school, students have lots of chances to help decide things like class activities and rules.	23
29	Teachers ask me to work on special classroom projects	23
30	My teacher(s) notices when I am doing a good job and lets me know	
	about it.	24
31	There are lots of chances for students in my school to get involved	
	in sports, clubs, and other school activities outside of class	24
32	There are lots of chances for students in my school to talk with a	
	teacher one-on-one.	24
33	I feel safe at my school	25
34	The school lets my parents know when I have done something well.	25
35	My teachers praise me when I work hard in school	25
36	Are your school grades better than the grades of most students in	
	your class?	26
37	I have lots of chances to be part of class discussions or activities	26
38	Now thinking back over the past year in school, how often did you:	
	enjoy being in school?	26
39	Now thinking back over the past year in school, how often did you:	
	hate being in school?	27
40	Now thinking back over the past year in school, how often did you:	
	try to do your best work in school?	27
41	How often do you feel that the school work you are assigned is	
	meaningful and important?	27
42	Putting them all together, what were your grades like last year?	28
43	How important do you think the things you are learning in school	20
4.4	are going to be for your later life?	28
44	During the LAST FOUR WEEKS how many whole days of school	20
4.5	have you missed because you skipped or "cut"?	28
45	What are the chances you would be seen as cool if you: smoked	20
46	cigarettes?	29
40	at school?	29
47	What are the chances you would be seen as cool if you: began	29
41	drinking alcoholic beverages regularly, that is, at least once or twice	
	a month?	29
48	What are the chances you would be seen as cool if you: defended	23
40	someone who was being bullied?	30
49	What are the chances you would be seen as cool if you: smoked	50
	marijuana?	30
50	What are the chances you would be seen as cool if you: carried a	
	handgun?	30
51	What are the chances you would be seen as cool if you: used e-	
	cigarettes, e-cigars or e-hookahs (vaping)?	31

52	What are the chances you would be seen as cool if you: bullied someone or cyber bullied someone?	31
53	Think of your four best friends (the friends you feel closest to). In the past year (12 months), how many of your best friends have:	0.1
54	participated in clubs, organizations or activities at school? Think of your four best friends (the friends you feel closest to). In the past year (12 months), how many of your best friends have: smoked cigarettes?	31
55	Think of your four best friends (the friends you feel closest to). In the past year (12 months), how many of your best friends have: tried beer, wine or hard liquor (for example, vodka, whiskey, or gin)	
56	when their parents didn't know about it?	32
57	used e-cigarettes, e-cigars, or e-hookahs?	32
58	used marijuana?	33
59	getting high?	33
60	used synthetic marijuana (K2, spice) or bath salts?	33
61	used LSD, cocaine, amphetamines, or other illegal drugs? Think of your four best friends (the friends you feel closest to). In the past year (12 months), how many of your best friends have:	34
62	been bullied?	34
63	been suspended from school?	34
64	carried a handgun?	35
65	illegal drugs?	35
	regularly attended religious services?	35

66	Think of your four best friends (the friends you feel closest to). In the past year (12 months), how many of your best friends have:	
	stolen or tried to steal a motor vehicle such as a car or motorcycle?	36
67	Think of your four best friends (the friends you feel closest to). In	
	the past year (12 months), how many of your best friends have:	
	been arrested?	36
68	Think of your four best friends (the friends you feel closest to). In	
	the past year (12 months), how many of your best friends have:	26
60	dropped out of school?	36
69	the past year (12 months), how many of your best friends have:	
	been members of a gang?	37
70	How old were you when you first: smoked marijuana?	37
70 71	How old were you when you first: smoked a cigarette, even just a	31
11	puff?	38
72	How old were you when you first: had more than a sip or two of	
	beer, wine or hard liquor (for example, vodka, whiskey, or gin)?	38
73	How old were you when you first: began drinking alcoholic beverages	
	regularly, that is, at least once or twice a month?	39
74	How old were you when you first: used Pegaramide (peg, Peggy)? .	39
75	How old were you when you first: got suspended from school?	40
76	How old were you when you first: got arrested?	40
77	How old were you when you first: carried a handgun?	41
78	How old were you when you first: used e-cigarettes, e-cigars, or	41
70	e-hookahs (vaping)?	41 42
79 80	How old were you when you first: belonged to a gang? How old were you when you first: used prescription drugs not pre-	42
00	scribed to you?	42
81	How wrong do you think it is for someone your age to: take a	42
01	handgun to school?	43
82	How wrong do you think it is for someone your age to: steal anything?	43
83	How wrong do you think it is for someone your age to: pick a fight	
	with someone?	43
84	How wrong do you think it is for someone your age to: attack	
	someone with the idea of seriously hurting them?	44
85	How wrong do you think it is for someone your age to: stay away	
	from school all day when their parents think they are at school?	44
86	How wrong do you think it is for someone your age to: drink beer,	
	wine or hard liquor (for example, vodka, whiskey, or gin) regularly? .	44
87	How wrong do you think it is for someone your age to: smoke	
	cigarettes?	45
88	How wrong do you think it is for someone your age to: smoke	
	marijuana?	45

89	How wrong do you think it is for someone your age to: use prescription drugs or non-prescription drugs for the purpose of getting	
	high?	45
90	How wrong do you think it is for someone your age to: use synthetic marijuana (K2, spice) or bath salts?	46
91	How wrong do you think it is for someone your age to: use LSD,	
_	cocaine, amphetamines or another illegal drug?	46
92	How wrong do you think it is for someone your age to: use e-	
32	cigarettes, e-cigars or e-hookahs (vaping)?	46
93	At school during the past 12 months, did you receive help from the	70
33	resource teacher, speech therapist or other special education teacher?	47
94	How many times in the past year (12 months) have you: been	71
J 4	suspended from school?	47
95	How many times in the past year (12 months) have you: carried a	71
33	handgun?	47
96	How many times in the past year (12 months) have you: sold illegal	71
90	drugs?	48
97	How many times in the past year (12 months) have you: stolen or	70
31	tried to steal a motor vehicle such as a car or motorcycle?	48
98	How many times in the past year (12 months) have you: participated	10
50	in clubs, organizations or activities at school?	48
99	How many times in the past year (12 months) have you: been arrested?	49
100	How many times in the past year (12 months) have you: attacked	
	someone with the idea of seriously hurting them?	49
101	How many times in the past year (12 months) have you: been drunk	
	or high at school?	49
102	How many times in the past year (12 months) have you: taken a	
	handgun to school?	50
103	How many times in the past year (12 months) have you: used e-	
	cigarettes, e-cigars, or e-hookahs (vaping)?	50
104	Are you currently on probation, or assigned a probation officer with	
	Juvenile Court?	50
105	Have you ever belonged to a gang?	51
106	If you have ever belonged to a gang, did that gang have a name?	51
107	You are at a party at someone's house, and one of your friends offers	
	you a drink containing alcohol. What would you say or do?	51
108	How often do you attend religious services or activities?	52
109	· · · · · · · · · · · · · · · · · · ·	52
110	It is important to think before you act	52
111	Sometimes I think that life is not worth it	53
112	At times I think I am no good at all	53
113	All in all, I am inclined to think that I am a failure	53
114	In the past year, have you felt depressed or sad MOST days, even	
	if you felt okay sometimes?	54
115	It is all right to beat up people if they start the fight	54

116	I think it is okay to take something without asking if you can get away with it.	54
117	Where do you get the most information about living a drug and alcohol free life? Parents/guardians	55
118	Where do you get the most information about living a drug and alcohol free life? Friends	55
119	Where do you get the most information about living a drug and alcohol free life? Family members	55
120	Where do you get the most information about living a drug and alcohol free life? School	56
121	Where do you get the most information about living a drug and alcohol free life? Internet	56
122	Where do you get the most information about living a drug and alcohol free life? TV	56
123	Where do you get the most information about living a drug and alcohol free life? Social media	57
124	How much do you think people risk harming themselves (physically or in other ways) if they: smoked one or more packs of cigarettes	51
125	per day?	57
126	or in other ways) if they: try marijuana once or twice? How much do you think people risk harming themselves (physically	57
	or in other ways) if they: smoke marijuana once or twice a week?	58
127	How much do you think people risk harming themselves (physically or in other ways) if they: take one or two drinks of an alcoholic beverage (beer, wine, liquor) nearly every day?	58
128	How much do you think people risk harming themselves (physically or in other ways) if they: have five or more drinks of an alcoholic	
129	beverage once or twice a weekend?	58
	or in other ways) if they: use prescription drugs that are not prescribed to them?	59
130	How much do you think people risk harming themselves (physically or in other ways) if they: use non-prescription drugs to get high?	59
131	How much do you think people risk harming themselves (physically or in other ways) if they: use e-cigarettes, e-cigars, or e-hookahs? .	59
132	Have you ever used smokeless tobacco (chew, snuff, plug, dipping tobacco, or chewing tobacco)?	60
133	How often have you used smokeless tobacco during the past 30 days?	60
134	Have you ever smoked cigarettes?	60
135	How frequently have you smoked cigarettes during the past 30 days?	61
136	Which statement best describes rules about smoking inside your home or your family cars?	61
137	Have you ever used e-cigarettes, e-cigars, or e-hookahs (vaping)?	61

138	How frequently have you used e-cigarettes, e-cigars, or e-hookahs (vaping)?	62
139	During this school year, were you taught in any of your classes about	02
	the dangers of tobacco use?	62
140	During the past 12 months, have you participated in any community activities to discourage people your age from using cigarettes, chew-	
	ing tobacco, snuff, dip or cigars, e-cigarettes, e-cigars, or e-hookahs?	62
141	Think back over the last two weeks. How many times have you had five or more alcoholic drinks in a row?	63
142	During the past 30 days, how many times did you ride in a car or other vehicle driven by someone who had been drinking alcohol or using drugs to get high?	63
143	During the past 30 days, how many times did you drive a car or other vehicle when you had been drinking alcohol or using drugs to	
	get high?	63
144	If you drank alcohol (not just a sip or taste) in the past year, where did you usually drink it?	64
145	How do you feel about someone your age having one or two drinks of an alcoholic beverage nearly every day?	64
146	On how many occasions have you had alcoholic beverages (beer, wine or hard liquor) to drink in your lifetime - more than just a few	01
	sips?	64
147	On how many occasions have you drunk one of more drinks of an alcoholic beverage during the past 30 days?	65
148	On how many occasions have you used marijuana (grass, pot) or hashish (hash, hash oil) in your lifetime?	65
149	On how many occasions have you used marijuana (grass, pot) or hashish (hash, hash oil) during the past 30 days?	65
150	On how many occasions have you used LSD or other psychedelics in your lifetime?	66
151	On how many occasions have you used LSD or other psychedelics	
152	during the past 30 days?	66
153	On how many occasions have you used cocaine or crack during the past 30 days?	67
154	On how many occasions have you sniffed glue, breathed the contents of an aerosol spray can, or inhaled other gases or sprays, in order to	01
155	get high in your lifetime?	67
155	On how many occasions have you sniffed glue, breathed the contents of an aerosol spray can, or inhaled other gases or sprays, in order to	-
156	get high during the past 30 days?	67
156	On how many occasions have you used Pegaramide (peg, Peggy, etc.) in your lifetime?	68

157	On how many occasions have you used Pegaramide (peg, Peggy, etc.) during the past 30 days?	68
158	On how many occasions have you used synthetic marijuana (K2,	00
	spice) in your lifetime?	68
159	On how many occasions have you used synthetic marijuana (K2, spice) during the past 30 days?	69
160	On how many occasions have you used methamphetamines (meth, speed, crank, crystal meth) in your lifetime?	69
161	On how many occasions have you used methamphetamines (meth, speed, crank, crystal meth) in the past 30 days?	69
162	On how many occasions have you used other chemical products (bath salts, plant food, etc.) in your lifetime?	70
163	On how many occasions have you used other chemical products (bath salts, plant food, etc.) during the past 30 days?	70
164	On how many occasions have you used heroin or other opiates in	
165	your lifetime?	70
166	the past 30 days?	71
167	in your lifetime? On how many occasions have you used MDMA ('X', 'E', or ecstasy)	71
168	during the past 30 days? On how many occasions have you taken prescription drugs (such as	71
169	Valium, Xanax, Ritalin, Adderall, OxyContin, Tramadol, or sleeping pills) not prescribed to you in your lifetime?	72
	Valium, Xanax, Ritalin, Adderall, OxyContin, Tramadol, or sleeping pills) not prescribed to you during the past 30 days?	72
170	On how many occasions have you taken non-prescription medicines such as diet pills (for example, Dietac, Dexatrim or Prolamine), stay-awake pills (for example No-Doz, Vivarin, or Wake), or cough	
171	or cold medicines (robos, DXM, etc.) to get high in your lifetime? . On how many occasions have you taken non-prescription medicines	72
	such as diet pills (for example, Dietac, Dexatrim or Prolamine), stay-awake pills (for example No-Doz, Vivarin, or Wake), or cough or cold medicines (robos, DXM, etc.) to get high during the past	
172	30 days?	73
173	drinking alcoholic beverages during the past 30 days? On how many occasions have you drunk flavored alcoholic bev-	73
	erages, sometimes called 'alcopops' (like Mike's Hard Lemonade, Smirnoff Ice, Bacardi Breezers, etc.) in your lifetime?	73
174	On how many occasions have you drunk flavored alcoholic beverages, sometimes called 'alcopops' (like Mike's Hard Lemonade,	
	Smirnoff Ice, Bacardi Breezers, etc.) during the past 30 days?	74

175	If you smoked cigarettes (not just a puff or drag) in the past year, how did you usually get them?	. 74
176	If you used e-cigarettes, e-cigars, or e-hookahs (not just a puff or drag) in the past year, how did you usually get them? - I did not	
177	use e-cigarettes, e-cigars, or e-hookahs in the past year	. 75
	them in a store such as a convenience store, supermarket, discount store, or gas station	. 75
178	If you used e-cigarettes, e-cigars, or e-hookahs (not just a puff or drag) in the past year, how did you usually get them? - I got them on the Internet	. 75
179	If you used e-cigarettes, e-cigars, or e-hookahs (not just a puff or drag) in the past year, how did you usually get them? - I got them	75
180	at a store that sells electronic cigarettes, such as a "vape shop" If you used e-cigarettes, e-cigars, or e-hookahs (not just a puff or drag) in the past year, how did you usually get them? - I got them	. 75
181	from a family member	. 76
182	from a friend	. 76
183	got them for me	. 76
184	drag) in the past year, how did you usually get them? - I took them from a store or shop	. 76
185	drag) in the past year, how did you usually get them? - I got them some other way	. 77
	past year, how did you usually get it? - I did not use marijuana (grass, pot) in the past year	. 77
186	If you used marijuana (grass, pot) (not just a puff or drag) in the past year, how did you usually get it? - I bought it myself	. 77
187	If you used marijuana (grass, pot) (not just a puff or drag) in the past year, how did you usually get it? - I got it from someone at school	. 77
188	If you used marijuana (grass, pot) (not just a puff or drag) in the past year, how did you usually get it? - I got it from someone with	
189	a medical marijuana card	. 78
	sister	. 78

190	If you used marijuana (grass, pot) (not just a puff or drag) in the	
	past year, how did you usually get it? - I got it from another relative	78
191	If you used marijuana (grass, pot) (not just a puff or drag) in the	
	past year, how did you usually get it? - Other	78
192	If you drank alcohol (not just a sip or taste) in the past year, how	
	did you usually get it?	79
193	If you used prescription drugs or over the counter drugs without a	
	doctor telling you to use it or for the purpose of getting high, where	
	did you get these drugs? - Did not use	79
194	If you used prescription drugs or over the counter drugs without a	
	doctor telling you to use it or for the purpose of getting high, where	
	did you get these drugs? - Bought or took from store or shop	80
195	If you used prescription drugs or over the counter drugs without a	
	doctor telling you to use it or for the purpose of getting high, where	
	did you get these drugs? - Got from parents with permission	80
196	If you used prescription drugs or over the counter drugs without a	
	doctor telling you to use it or for the purpose of getting high, where	
107	did you get these drugs? - Got from home without permission	80
197	If you used prescription drugs or over the counter drugs without a	
	doctor telling you to use it or for the purpose of getting high, where	00
100	did you get these drugs? - Got from relative with permission	80
198	If you used prescription drugs or over the counter drugs without a	
	doctor telling you to use it or for the purpose of getting high, where	01
100	did you get these drugs? - Got from relative without permission	81
199	If you used prescription drugs or over the counter drugs without a	
	doctor telling you to use it or for the purpose of getting high, where	01
200	did you get these drugs? - Got from friend's home with permission . If you used prescription drugs or over the counter drugs without a	81
200	doctor telling you to use it or for the purpose of getting high, where	
	did you get these drugs? - Got from friend's home without permission	Ω1
201	If you used prescription drugs or over the counter drugs without a	01
201	doctor telling you to use it or for the purpose of getting high, where	
	did you get these drugs? - Got from friend at school	81
202	If you used prescription drugs or over the counter drugs without a	01
202	doctor telling you to use it or for the purpose of getting high, where	
	did you get these drugs? - Got from friend at party	82
203	If you used prescription drugs or over the counter drugs without a	-
	doctor telling you to use it or for the purpose of getting high, where	
	did you get these drugs? - Got from friend, elsewhere	82
204	If you used prescription drugs or over the counter drugs without a	
	doctor telling you to use it or for the purpose of getting high, where	
	did you get these drugs? - Got from internet sale	82
205	During the last month, about how many marijuana cigarettes, or	
	the equivalent, did you smoke a day, on the average?	83
	-	

206	How wrong do your friends feel it would be for YOU to: have one or two drinks of an alcoholic beverage nearly every day?	. 83
207	How wrong do your friends feel it would be for YOU to: smoke	. 03
	tobacco?	. 83
208	How wrong do your friends feel it would be for YOU to: smoke	
200	marijuana?	. 84
209	How wrong do your friends feel it would be for YOU to: use prescription drugs not prescribed to you?	. 84
210	How wrong would most adults (over 21) in your neighborhood think	. 04
	it is for kids your age: to use marijuana?	. 84
211	How wrong would most adults (over 21) in your neighborhood think	
	it is for kids your age: to drink alcohol?	. 85
212	How wrong would most adults (over 21) in your neighborhood think	
212	it is for kids your age: to smoke cigarettes?	. 85
213	How much do each of the following statements describe your neighborhood? crime and/or drug selling	. 85
214	How much do each of the following statements describe your neigh-	. 03
	borhood? fights	. 86
215	How much do each of the following statements describe your neigh-	
	borhood? lots of empty or abandoned buildings	. 86
216	How much do each of the following statements describe your neigh-	
017	borhood? lots of graffiti	
217	I feel safe in my neighborhood	. 87
218	caught by the police?	. 87
219	If a kid drank some beer, wine or hard liquor (for example, vodka,	. 01
	whiskey, or gin) in your neighborhood would he or she be caught by	
	the police?	. 87
220	If a kid carried a handgun in your neighborhood would he or she be	
001	caught by the police?	. 88
221	If you wanted to get some cigarettes, how easy would it be for you to get some?	. 88
222	If you wanted to get some beer, wine or hard liquor (for example,	. 00
	vodka, whiskey, or gin), how easy would it be for you to get some?	. 88
223	If you wanted to get a drug like cocaine, LSD, or amphetamines,	
	how easy would it be for you to get some?	. 89
224	If you wanted to get a handgun, how easy would it be for you to	
225	get one?	. 89
225	If you wanted to get some marijuana, how easy would it be for you to get some?	. 89
226	If you wanted to get prescription drugs for the purpose of getting	. 09
220	high, how easy would it be for you to get some?	. 90
227	If you wanted to get synthetic marijuana such as K2 or chemical	
	products such as bath salts to get high, how easy would it be for	
	you to get some?	. 90

228	If you wanted to get steroids to use or to enhance athletic performance, how easy would it be for you to get some?	90
229	If you wanted to get e-cigarettes, e-cigars, or e-hookahs, how easy	
230	would it be for you to get some?	91
231	prevention programs or seen any alcohol prevention messages in your school or community? Yes, a school-based program focused on preventing underage drinking and/or drinking and driving During the past 12 months, have you participated in any alcohol prevention programs or seen any alcohol prevention messages in your school or community? Yes, a community-based program focused	91
232	on preventing underage drinking and/or drinking and driving (for example, through your church or temple or through youth groups like Boys and Girls Club or 4-H). During the past 12 months, have you participated in any alcohol prevention programs or seen any alcohol prevention messages in your school or community? Yes, a media campaign addressing underage	91
233	drinking and/or drinking and driving (for example, newspaper ads, posters, pamphlets, radio, TV)	92
	prevention programs or seen any alcohol prevention messages in your school or community? No	92
234	or two drinks of an alcoholic beverate nearly every day?	92
235	How wrong do your parents feel it would be for YOU to: smoke tobacco?	92
236	How wrong do your parents feel it would be for YOU to: smoke marijuana?	93
237	How wrong do your parents feel it would be for YOU to: use prescription drugs not prescribed to you?	93
238	How wrong do your parents feel it would be for YOU to: steal something?	93
239	How wrong do your parents feel it would be for YOU to: draw graffiti, write things, or draw pictures on buildings or other property (without the owner's permission)?	
240	How wrong do your parents feel it would be for YOU to: pick a	
241	fight with someone?	94
242	they live with you	94
242243	The rules in my family are clear. People in my family have serious arguments about the same things,	95
	and often insult or yell at each other	95

244	When I am not at home, one of my parents knows where I am and	
	who I am with.	95
245	My family has clear rules about alcohol and drug use	96
246	If you skipped school would you be caught by your parents?	96
247	My parents ask if I've gotten my homework done	96
248	Would your parents know if you did not come home on time?	97
249	Do you know how to properly dispose of leftover prescription drugs?	97
250	Have any of your brothers or sisters ever: drunk beer, wine or hard	
	liquor (for example, vodka, whiskey or gin)?	97
251	Have any of your brothers or sisters ever: smoked marijuana?	97
252	Have any of your brothers or sisters ever: smoked cigarettes?	98
253	Have any of your brothers or sisters ever: taken a handgun to school?	98
254	Have any of your brothers or sisters ever: been suspended or expelled	
	from school?	98
255	Have any of your brothers or sisters ever: used e-cigarettes, e-cigars	
	or e-hookahs (vaping)?	98
256	Have any of your brothers or sisters ever: used prescription drugs	
	not prescribed to him/her?	99
257	Have you changed homes in the past year (the last 12 months)?	99
258	How many times have you changed homes since kindergarten?	99
259	Have you changed schools (including changing from elementary to	
	middle and middle to high school) in the past year?	99
260	How many times have you changed schools since kindergarten (in-	
	cluding changing from elementary to middle and middle to high	
	school)?	.00
261	Has anyone in your family ever had severe alcohol or drug problems? 1	.00
262	About how many adults (over 21) have you known personally who	
	in the past year have: used marijuana, crack, cocaine, or other drugs?1	.00
263	About how many adults (over 21) have you known personally who	
	in the past year have: sold or dealt drugs?	.01
264	About how many adults (over 21) have you known personally who	
	in the past year have: done other things that could get them in	
	trouble with the police, like stealing, selling stolen goods, mugging	
		01
265	About how many adults (over 21) have you known personally who	
	in the past year have: gotten drunk or high?	01
266	How honest were you in filling out this survey?	.02

List of Figures

1	Grade Chart .															12
2	Gender Chart															13
3	Age Chart															14

1 INTRODUCTION

This report was generated from data collected on the 2019 Arkansas Prevention Needs Assessment Student Survey. This report contains basic frequency tables of all data collected and graphs on the selected demographic variables of grade, gender and age.

Questions regarding the information found in this report can be directed to:

International Survey Associates dba Pride Surveys

Mr. Jay Gleaton 2140 Newmarket Parkway Suite 116 Marietta, GA 30067

Telephone: (800) 279-6361 Fax: (770) 726-9327

Website: http://www.pridesurveys.com

Grade Chart

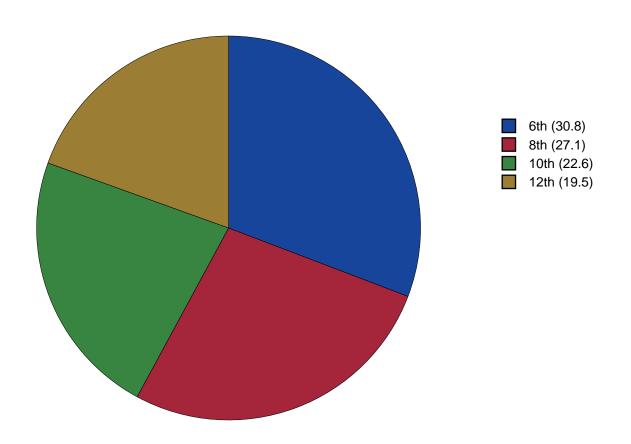


Figure 1: Grade Chart

Gender Chart

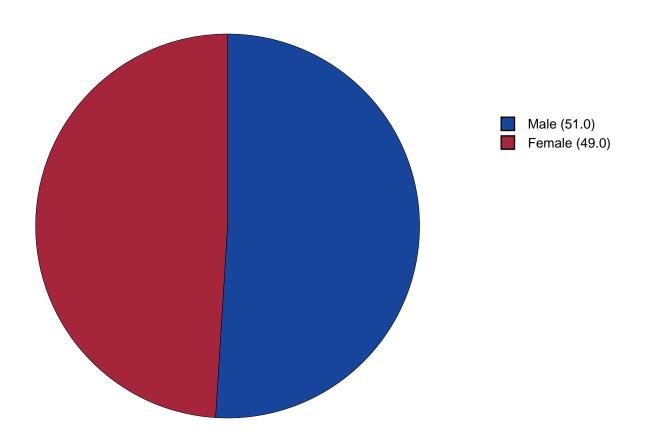


Figure 2: Gender Chart

Age Chart

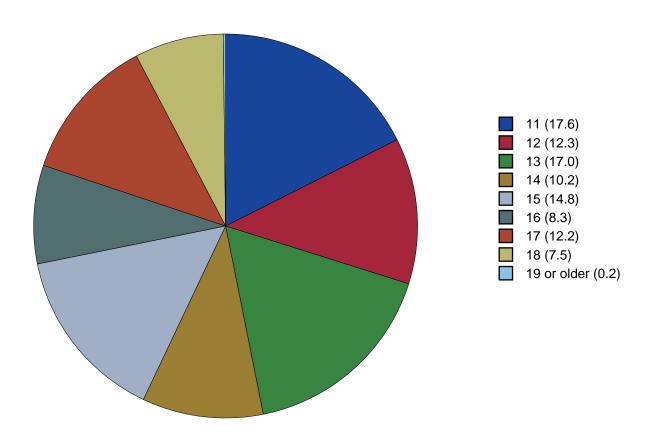


Figure 3: Age Chart

2 PERCENTAGE TABLES

The following tables contain frequency distribution detailing how your students responded to each question on the survey. The tables appear in the same order as the questions on the survey. The tables include breakdowns by grade level as well as overall percentages. The *N* of *Valid* row is a frequency count of the number of valid responses to each question for each grade and overall. The *N* of *Miss* row is a frequency count of the number of invalid(marked more than one response) or missing (i.e. did not respond) responses to each question for each grade and overall.

For the questions that allowed more than one response (i.e. race, live with, etc.) each response becomes a separate table. If a student did not mark the response, that was counted as a NO response, and if they did mark the response, that was counted as a YES response. Since a non response is a valid response for these questions, the *N of Miss* will always be zero for these questions.

Table 1: Gender

Response	6	8	10	12	Total	
Male	51.4	46.8	55.8	50.5	51.0	
Female	48.6	53.2	44.2	49.5	49.0	
N of Valid	829	716	593	499	2637	
N of Miss	11	24	25	32	92	

Table 2: Age

Response	6	8	10	12	Total	
10 or younger	0.0	0.0	0.0	0.0	0.0	
11	57.2	0.0	0.0	0.0	17.6	
12	39.8	0.1	0.0	0.0	12.3	
13	2.9	59.3	0.0	0.0	17.0	
14	0.1	37.2	0.2	0.0	10.2	
15	0.0	3.4	60.9	0.2	14.8	
16	0.0	0.0	36.5	0.2	8.3	
17	0.0	0.0	2.4	59.9	12.2	
18	0.0	0.0	0.0	38.8	7.5	
19 or older	0.0	0.0	0.0	0.9	0.2	
N of Valid	835	737	617	529	2718	
N of Miss	5	3	1	2	11	

Table 3: Are you Hispanic or Latino?

Response	6	8	10	12	Total	
No	91.4	90.5	88.7	88.2	89.9	
Yes	8.6	9.5	11.3	11.8	10.1	
N of Valid	790	717	604	527	2638	
N of Miss	50	23	14	4	91	

Table 4: What is your race? Black or African American

Response	6	8	10	12	Total
No	90.7	93.2	91.5	89.7	91.4
Yes	9.3	6.8	8.5	10.3	8.6
N of Valid	820	735	612	524	2691
N of Miss	0	0	0	0	0

Table 5: What is your race? Asian

Response	6	8	10	12	Total	
No	99.0	98.4	98.4	97.7	98.4	
Yes	1.0	1.6	1.6	2.3	1.6	
N of Valid	820	735	612	524	2691	
N of Miss	0	0	0	0	0	

Table 6: What is your race? American Indian

Response	6	8	10	12	Total
No 91.	8 !	92.9	95.4	96.8	93.9
Yes 8.	2	7.1	4.6	3.2	6.1
N of Valid 82	0	735	612	524	2691
N of Miss	0	0	0	0	0

Table 7: What is your race? Alaska Native

Response	6	8	10	12	Total	
No	99.9	99.9	99.7	99.8	99.8	
Yes	0.1	0.1	0.3	0.2	0.2	
N of Valid	820	735	612	524	2691	
N of Miss	0	0	0	0	0	

Table 8: What is your race? White

Response	6	8	10	12	Total	
No	17.4	13.7	11.3	14.5	14.5	
Yes	82.6	86.3	88.7	85.5	85.5	
N of Valid	820	735	612	524	2691	
N of Miss	0	0	0	0	0	

Table 9: What is your race? Native Hawaiian or Other Pacific Islander

Response	6	8	10	12	Total	
No	99.1	99.6	99.5	99.6	99.4	
Yes	0.9	0.4	0.5	0.4	0.6	
N of Valid	820	735	612	524	2691	
N of Miss	0	0	0	0	0	

Table 10: What is your race? Other

Response	6	8	10	12	Total	
No	87.7	89.0	92.5	94.8	90.5	
Yes	12.3	11.0	7.5	5.2	9.5	
N of Valid	820	735	612	524	2691	
N of Miss	0	0	0	0	0	

Table 11: What is the highest level of schooling completed by your mother or father?

Response	6	8	10	12	Total
Completed grade school or less	2.3	1.6	2.0	1.1	1.8
Some high school	3.1	6.7	14.0	18.5	9.6
Completed high school	11.2	14.2	18.3	18.3	15.0
Some college	8.4	14.5	17.0	18.1	13.9
Completed college	20.1	24.6	26.3	25.5	23.8
Graduate or professional school after col-	8.3	12.0	11.4	11.2	10.6
lege					
Don't know	45.7	24.7	10.1	5.3	23.9
Does not apply	1.0	1.6	1.0	1.9	1.3
N of Valid	812	732	613	529	2686
N of Miss	28	8	5	2	43

Table 12: Think of where you live most of the time. Which of the following people live there with you? Mother

Response	6	8	10	12	Total	
No	13.7	17.9	16.2	20.5	16.7	
Yes	86.3	82.1	83.8	79.5	83.3	
N of Valid	837	737	616	528	2718	
N of Miss	0	0	0	0	0	

Table 13: Think of where you live most of the time. Which of the following people live there with you? Stepmother

Response	6	8	10	12	Total	
No	93.4	92.8	92.0	95.1	93.3	
Yes	6.6	7.2	8.0	4.9	6.7	
N of Valid	837	737	616	528	2718	
N of Miss	0	0	0	0	0	

Table 14: Think of where you live most of the time. Which of the following people live there with you? Foster Mother

Response	6	8	10	12	Total
No	98.9	99.5	99.4	98.9	99.2
Yes	1.1	0.5	0.6	1.1	0.8
N of Valid	837	737	616	528	2718
N of Miss	0	0	0	0	0

Table 15: Think of where you live most of the time. Which of the following people live there with you? Grandmother

Response	6	8	10	12	Total	
No	84.5	85.3	89.6	89.4	86.8	
Yes	15.5	14.7	10.4	10.6	13.2	
N of Valid	837	737	616	528	2718	
N of Miss	0	0	0	0	0	

Table 16: Think of where you live most of the time. Which of the following people live there with you? Aunt

Response	6	8	10	12	Total	
No	96.4	96.6	97.4	97.3	96.9	
Yes	3.6	3.4	2.6	2.7	3.1	
N of Valid	837	737	616	528	2718	
N of Miss	0	0	0	0	0	

Table 17: Think of where you live most of the time. Which of the following people live there with you? Father

Response	6	8	10	12	Total	
No	39.3	36.9	40.3	44.7	39.9	
Yes	60.7	63.1	59.7	55.3	60.1	
N of Valid	837	737	616	528	2718	
N of Miss	0	0	0	0	0	

Table 18: Think of where you live most of the time. Which of the following people live there with you? Stepfather

Response	6	8	10	12	Total		
No 82.	.0	85.3	82.8	87.1	84.1		
Yes 18.	.0	14.7	17.2	12.9	15.9		
N of Valid 83	7	737	616	528	2718		
N of Miss	0	0	0	0	0		

Table 19: Think of where you live most of the time. Which of the following people live there with you? Foster Father

Response	6	8	10	12	Total	
No	99.0	99.6	99.5	99.4	99.4	
Yes	1.0	0.4	0.5	0.6	0.6	
N of Valid	837	737	616	528	2718	
N of Miss	0	0	0	0	0	

Table 20: Think of where you live most of the time. Which of the following people live there with you? Grandfather

Response 6	8	10	12	Total	
No 90.2	89.8	92.9	93.2	91.3	
Yes 9.8	10.2	7.1	6.8	8.7	
N of Valid 837	737	616	528	2718	
N of Miss 0	0	0	0	0	

Table 21: Think of where you live most of the time. Which of the following people live there with you? Uncle

Response	6	8	10	12	Total
No	95.8	96.3	97.1	97.3	96.5
Yes	4.2	3.7	2.9	2.7	3.5
N of Valid	837	737	616	528	2718
N of Miss	0	0	0	0	0

Table 22: Think of where you live most of the time. Which of the following people live there with you? Other Adults

Response	6	8	10	12	Total
No	95.2	98.1	97.7	96.4	96.8
Yes	4.8	1.9	2.3	3.6	3.2
N of Valid	837	737	616	528	2718
N of Miss	0	0	0	0	0

Table 23: Think of where you live most of the time. Which of the following people live there with you? Brother(s)

Response	6	8	10	12	Total	
No	51.7	51.0	57.5	61.6	54.7	
Yes	48.3	49.0	42.5	38.4	45.3	
N of Valid	837	737	616	528	2718	
N of Miss	0	0	0	0	0	

Table 24: Think of where you live most of the time. Which of the following people live there with you? Stepbrother(s)

Response	6	8	10	12	Total
No	91.9	94.0	94.3	97.5	94.1
Yes	8.1	6.0	5.7	2.5	5.9
N of Valid	837	737	616	528	2718
N of Miss	0	0	0	0	0

Table 25: Think of where you live most of the time. Which of the following people live there with you? Sister(s)

Response	6	8	10	12	Total	
No	53.6	56.0	58.9	62.3	57.2	
Yes	46.4	44.0	41.1	37.7	42.8	
N of Valid	837	737	616	528	2718	
N of Miss	0	0	0	0	0	

Table 26: Think of where you live most of the time. Which of the following people live there with you? Stepsister(s)

Response	6	8	10	12	Total
No	93.7	94.6	95.0	96.0	94.7
Yes	6.3	5.4	5.0	4.0	5.3
N of Valid	837	737	616	528	2718
N of Miss	0	0	0	0	0

Table 27: Think of where you live most of the time. Which of the following people live there with you? Other Children

Response	6	8	10	12	Total
No	96.1	94.8	95.8	94.5	95.4
Yes	3.9	5.2	4.2	5.5	4.6
N of Valid	837	737	616	528	2718
N of Miss	0	0	0	0	0

Table 28: In my school, students have lots of chances to help decide things like class activities and rules.

Response	6	8	10	12	Total
NO!	7.0	7.5	12.3	15.6	10.0
no	37.5	33.0	36.2	35.2	35.5
yes	48.4	51.4	46.0	41.2	47.2
YES!	7.1	8.1	5.6	7.9	7.2
N of Valid	816	724	611	531	2682
N of Miss	24	16	7	0	47

Table 29: Teachers ask me to work on special classroom projects.

Response	6	8	10	12	Total	
NO!	7.4	8.5	8.7	12.7	9.1	
no	36.9	45.2	49.9	39.2	42.6	
yes	43.1	39.2	37.2	44.1	40.9	
YES!	12.6	7.0	4.1	4.0	7.4	
N of Valid	799	714	607	526	2646	
N of Miss	41	26	11	5	83	

Table 30: My teacher(s) notices when I am doing a good job and lets me know about it.

Response	6	8	10	12	Total	
NO!	3.0	4.8	8.5	9.8	6.1	
no	16.2	24.8	32.0	29.7	24.8	
yes	54.2	55.3	51.3	49.0	52.8	
YES!	26.6	15.1	8.2	11.4	16.3	
N of Valid	794	709	597	518	2618	
N of Miss	46	31	21	13	111	

Table 31: There are lots of chances for students in my school to get involved in sports, clubs, and other school activities outside of class.

Response	6	8	10	12	Total
NO!	2.7	1.5	2.0	3.8	2.4
no	13.9	5.3	5.6	7.0	8.3
yes	43.0	41.6	49.4	46.1	44.7
YES!	40.4	51.6	43.0	43.1	44.5
N of Valid	821	721	605	527	26
N of Miss	19	19	13	4	

Table 32: There are lots of chances for students in my school to talk with a teacher one-on-one.

Response	6	8	10	12	Total	
NO!	3.1	3.2	5.1	6.5	4.2	
no 1	5.1	15.7	22.3	23.3	18.5	
yes 4	17.8	54.7	53.9	48.6	51.2	
YES! 3	34.0	26.4	18.7	21.6	26.0	
N of Valid	809	719	610	527	2665	
N of Miss	31	21	8	4	64	

Table 33: I feel safe at my school.

Response	6	8	10	12	Total	
NO!	3.8	5.2	6.9	8.7	5.8	
no	11.1	12.7	18.2	11.2	13.1	
yes	44.5	57.7	57.9	60.6	54.3	
YES!	40.6	24.4	17.0	19.6	26.7	
N of Valid	811	717	606	520	2654	
N of Miss	29	23	12	11	75	

Table 34: The school lets my parents know when I have done something well.

Response	6	8	10	12	Total	
NO!	7.6	15.0	23.3	29.7	17.5	
no	31.2	44.2	47.5	44.7	41.1	
yes	41.9	32.9	25.4	21.3	31.6	
YES!	19.3	8.0	3.8	4.4	9.8	
N of Valid	812	715	606	526	2659	
N of Miss	28	25	12	5	70	

Table 35: My teachers praise me when I work hard in school.

Response	6	8	10	12	Total	
NO!	9.9	10.7	17.2	17.8	13.3	
no	35.2	40.2	44.8	39.8	39.6	
yes	42.1	40.3	34.4	35.9	38.6	
YES!	12.8	8.8	3.6	6.5	8.4	
N of Valid	807	712	605	523	2647	
N of Miss	33	28	13	8	82	

Table 36: Are your school grades better than the grades of most students in your class?

Response	6	8	10	12	Total
NO!	8.1	7.4	7.1	6.1	7.3
no	35.4	30.8	30.0	26.9	31.2
yes	43.5	46.8	46.7	49.9	46.4
YES!	13.0	15.0	16.2	17.1	15.1
N of Valid	779	720	604	521	2624
N of Miss	61	20	14	10	105

Table 37: I have lots of chances to be part of class discussions or activities.

Response	6	8	10	12	Total	
NO!	3.6	2.9	3.5	4.4	3.5	
no	15.6	13.1	13.6	17.5	14.8	
yes	51.5	59.1	66.9	60.5	58.8	
YES!	29.3	24.9	16.1	17.7	22.8	
N of Valid	808	723	604	526	2661	
N of Miss	32	17	14	5	68	

Table 38: Now thinking back over the past year in school, how often did you: enjoy being in school?

Response	6	8	10	12	Total	
Never	7.6	11.1	9.8	14.6	10.4	
Seldom	15.6	16.0	20.8	21.3	18.0	
Sometimes	33.2	33.6	37.2	35.1	34.6	
Often	25.0	26.7	22.8	21.6	24.3	
Almost always	18.6	12.6	9.4	7.4	12.7	
N of Valid	816	723	605	527	2671	
N of Miss	24	17	13	4	58	

Table 39: Now thinking back over the past year in school, how often did you: hate being in school?

Response	6	8	10	12	Total
Never	11.4	6.6	4.1	4.6	7.1
Seldom	29.8	25.7	22.4	17.7	24.6
Sometimes	30.8	32.9	36.1	36.5	33.7
Often	14.7	18.5	21.7	24.1	19.2
Almost always	13.3	16.2	15.7	17.1	15.4
N of Valid	809	723	604	526	2662
N of Miss	31	17	14	5	67

Table 40: Now thinking back over the past year in school, how often did you: try to do your best work in school?

Response	6	8	10	12	Total
Never	0.4	0.7	1.0	1.1	0.8
Seldom	1.6	1.1	2.6	2.7	1.9
Sometimes	6.0	12.1	16.4	17.8	12.4
Often	19.8	34.0	36.3	35.9	30.5
Almost always	72.2	52.1	43.7	42.5	54.4
N of Valid	810	721	604	527	2662
N of Miss	30	19	14	4	67

Table 41: How often do you feel that the school work you are assigned is meaningful and important?

Response	6	8	10	12	Total	
Never	5.4	6.1	8.9	11.1	7.5	
Seldom	9.3	18.9	27.7	30.0	20.1	
Sometimes	28.0	36.7	37.5	38.9	34.6	
Often	28.6	26.6	21.3	15.1	23.8	
Almost always	28.7	11.7	4.6	5.0	14.0	
N of Valid	818	725	606	524	2673	
N of Miss	22	15	12	7	56	

Table 42: Putting them all together, what were your grades like last year?

Response	6	8	10	12	Total
Mostly F's	1.1	0.8	1.2	0.2	0.9
Mostly D's	3.1	1.8	2.5	1.3	2.3
Mostly C's	15.1	13.0	15.2	11.0	13.8
Mostly B's	35.3	37.2	37.4	37.3	36.7
Mostly A's	45.3	47.1	43.8	50.2	46.4
N of Valid	799	713	607	526	2645
N of Miss	41	27	11	5	84

Table 43: How important do you think the things you are learning in school are going to be for your later life?

Response	6	8	10	12	Total		
Very important	38.7	17.1	9.2	6.5	19.8		
Quite important	27.5	27.7	15.5	15.2	22.4		
Fairly important	20.1	31.8	33.4	31.3	28.5		
Slightly important	10.8	18.9	33.8	36.8	23.3		
Not at all important	2.9	4.4	8.1	10.2	5.9		
N of Valid	816	729	607	527	2679		
N of Miss	24	11	11	4	50		

Table 44: During the LAST FOUR WEEKS how many whole days of school have you missed because you skipped or "cut"?

Response 6	8	10	12	Total
None 52.5	61.2	63.8	58.7	58.7
1 17.9	15.0	15.6	16.1	16.2
2 10.4	9.6	9.5	10.4	10.0
3 8.2	7.1	4.8	6.6	6.8
4-5 8.0	5.3	4.6	4.7	5.9
6-10 2.4	1.5	1.5	1.9	1.9
11 or more 0.6	0.3	0.2	1.5	0.6
N of Valid 817	729	608	528	2682
N of Miss 23	11	10	3	47

Table 45: What are the chances you would be seen as cool if you: smoked cigarettes?

Response	6	8	10	12	Total
No or very little chance	87.7	72.0	65.5	66.0	74.1
Little chance	6.4	13.7	18.0	14.6	12.7
Some chance	3.6	8.3	9.7	11.0	7.7
Pretty good chance	1.2	4.4	4.8	5.3	3.7
Very good chance	1.0	1.5	2.0	3.0	1.8
N of Valid	807	722	606	526	2661
N of Miss	33	18	12	5	68

Table 46: What are the chances you would be seen as cool if you: worked hard at school?

Response	6	8	10	12	Total	
No or very little chance	6.1	10.2	12.5	13.4	10.1	
Little chance	8.4	13.0	21.6	16.1	14.2	
Some chance	16.4	25.1	26.6	29.5	23.6	
Pretty good chance	29.2	27.4	27.6	24.7	27.5	
Very good chance	39.9	24.4	11.6	16.3	24.6	
N of Valid	805	718	601	515	2639	
N of Miss	35	22	17	16	90	

Table 47: What are the chances you would be seen as cool if you: began drinking alcoholic beverages regularly, that is, at least once or twice a month?

Response	6	8	10	12	Total	
No or very little chance	84.7	66.8	49.4	42.9	63.5	
Little chance	8.0	14.6	15.7	15.4	13.0	
Some chance	3.2	9.0	16.9	17.3	10.7	
Pretty good chance	2.7	7.0	13.7	17.0	9.2	
Very good chance	1.4	2.7	4.3	7.4	3.6	
N of Valid	802	714	605	525	2646	
N of Miss	38	26	13	6	83	

Table 48: What are the chances you would be seen as cool if you: defended someone who was being bullied?

Response	6	8	10	12	Total	
No or very little chance	7.7	9.2	10.6	12.6	9.8	
Little chance	9.1	11.9	13.5	10.9	11.2	
Some chance	15.8	21.4	29.1	28.5	22.9	
Pretty good chance	26.0	30.3	28.0	27.2	27.8	
Very good chance	41.5	27.1	18.8	20.7	28.3	
N of Valid	805	715	601	522	2643	
N of Miss	35	25	17	9	86	

Table 49: What are the chances you would be seen as cool if you: smoked marijuana?

Response	6	8	10	12	Total	
No or very little chance 8	37.6	69.2	50.4	45.1	65.7	
Little chance	5.7	12.1	13.7	12.5	10.6	
Some chance	2.7	6.8	10.9	16.5	8.4	
Pretty good chance	2.4	5.4	12.1	15.0	7.9	
Very good chance	1.5	6.5	12.9	10.8	7.3	
N of Valid	801	721	605	526	2653	
N of Miss	39	19	13	5	76	

Table 50: What are the chances you would be seen as cool if you: carried a handgun?

Response	6	8	10	12	Total
No or very little chance	79.5	77.2	66.7	68.9	73.8
Little chance	10.1	8.8	13.5	15.4	11.6
Some chance	4.9	7.1	10.6	7.1	7.2
Pretty good chance	3.4	3.8	4.5	5.0	4.0
Very good chance	2.2	3.2	4.8	3.6	3.4
N of Valid	804	718	606	521	2649
N of Miss	36	22	12	10	80

Table 51: What are the chances you would be seen as cool if you: used e-cigarettes, e-cigars or e-hookahs (vaping)?

Response	6	8	10	12	Total
No or very little chance	84.4	59.8	43.2	41.0	59.8
Little chance	6.7	13.2	12.9	10.2	10.6
Some chance	4.2	10.7	12.4	15.1	10.0
Pretty good chance	1.7	7.2	11.6	15.1	8.1
Very good chance	2.9	9.2	19.9	18.6	11.5
N of Valid	803	721	604	522	2650
N of Miss	37	19	14	9	79

Table 52: What are the chances you would be seen as cool if you: bullied someone or cyber bullied someone?

Response	6	8	10	12	Total
No or very little chance	84.4	59.8	43.2	41.0	59.8
Little chance	6.7	13.2	12.9	10.2	10.6
Some chance	4.2	10.7	12.4	15.1	10.0
Pretty good chance	1.7	7.2	11.6	15.1	8.1
Very good chance	2.9	9.2	19.9	18.6	11.5
N of Valid	803	721	604	522	2650
N of Miss	37	19	14	9	79

Table 53: Think of your four best friends (the friends you feel closest to). In the past year (12 months), how many of your best friends have: participated in clubs, organizations or activities at school?

Response	6	8	10	12	Total	
0	18.4	10.9	9.0	9.2	12.4	
1	12.6	9.6	9.1	11.7	10.8	
2	16.3	19.9	19.9	15.8	18.0	
3	15.0	17.3	15.3	15.0	15.7	
4	37.7	42.3	46.7	48.3	43.1	
N of Valid	799	717	602	520	2638	
N of Miss	41	23	16	11	91	

Table 54: Think of your four best friends (the friends you feel closest to). In the past year (12 months), how many of your best friends have: smoked cigarettes?

Response	6	8	10	12	Total	
0 9	94.2	79.4	72.0	65.3	79.4	
1	3.5	10.4	12.9	14.5	9.7	
2	1.3	4.9	7.0	10.7	5.4	
3	0.6	1.9	4.4	3.7	2.4	
4	0.4	3.4	3.7	5.8	3.0	
N of Valid	789	700	596	516	2601	
N of Miss	51	40	22	15	128	

Table 55: Think of your four best friends (the friends you feel closest to). In the past year (12 months), how many of your best friends have: tried beer, wine or hard liquor (for example, vodka, whiskey, or gin) when their parents didn't know about it?

Response	6	8	10	12	Total
0	87.9	66.5	48.9	41.2	64.0
1	7.2	12.4	14.4	13.8	11.6
2	2.6	8.2	16.1	17.5	10.1
3	1.1	5.4	9.0	8.7	5.6
4	1.2	7.4	11.6	18.8	8.7
N of Valid	807	716	603	520	2646
N of Miss	33	24	15	11	83

Table 56: Think of your four best friends (the friends you feel closest to). In the past year (12 months), how many of your best friends have: used e-cigarettes, e-cigars, or e-hookahs?

Response	6	8	10	12	Total
0	92.3	68.2	47.5	43.2	65.9
1	5.0	11.3	16.6	15.1	11.3
2	1.4	6.8	12.0	16.1	8.2
3	0.7	5.4	10.0	7.5	Ē
4	0.6	8.2	14.0	18.2	
N of Valid	802	718	602	523	
N of Miss	38	22	16	8	

Table 57: Think of your four best friends (the friends you feel closest to). In the past year (12 months), how many of your best friends have: used marijuana?

Response	6	8	10	12	Total
0	97.3	82.1	62.2	54.1	76.7
1	1.7	7.3	12.8	16.7	8.7
2	0.6	4.4	11.5	11.7	6.3
3	0.2	2.5	5.7	6.5	3.
4	0.1	3.7	7.8	10.9	
N of Valid	803	711	601	521	
N of Miss	37	29	17	10	

Table 58: Think of your four best friends (the friends you feel closest to). In the past year (12 months), how many of your best friends have: used prescription drugs or non-prescription drugs for the purpose of getting high?

Response	6	8	10	12	Total
0	97.3	92.2	84.5	81.7	89.9
1	2.1	3.6	8.0	9.6	5.3
2	0.5	1.4	4.2	4.0	2
3	0.0	1.3	8.0	1.7	
4	0.1	1.5	2.5	2.9	
N of Valid	807	718	601	519	
N of Miss	33	22	17	12	

Table 59: Think of your four best friends (the friends you feel closest to). In the past year (12 months), how many of your best friends have: used synthetic marijuana (K2, spice) or bath salts?

Response	6	8	10	12	Total
0	98.6	95.8	92.7	91.4	95.1
1	0.9	2.1	3.8	4.8	2
2	0.4	0.7	1.3	1.7	
3	0.0	0.4	0.7	0.4	
4	0.1	1.0	1.5	1.7	
N of Valid	798	717	602	522	
N of Miss	42	23	16	9	

Table 60: Think of your four best friends (the friends you feel closest to). In the past year (12 months), how many of your best friends have: used LSD, cocaine, amphetamines, or other illegal drugs?

Response	6	8	10	12	Total
0	98.6	96.2	90.7	89.3	94.3
1	0.9	2.4	6.3	5.6	3
2	0.4	0.3	1.3	3.1	
3	0.1	0.4	0.5	0.6	
4	0.0	0.7	1.2	1.5	
N of Valid	802	715	602	521	1
N of Miss	38	25	16	10	

Table 61: Think of your four best friends (the friends you feel closest to). In the past year (12 months), how many of your best friends have: been bullied?

Response 6	8	10	12	Total
0 35.6	49.6	58.5	60.5	49.5
1 28.9	21.8	20.3	17.3	22.7
2 15.8	14.3	10.8	10.4	13.2
3 8.7	5.5	4.7	4.2	6.0
4 11.1	8.8	5.8	7.7	8.6
N of Valid 793	714	602	521	2630
N of Miss 47	26	16	10	99

Table 62: Think of your four best friends (the friends you feel closest to). In the past year (12 months), how many of your best friends have: been suspended from school?

Response	6	8	10	12	Total		
0	72.0	64.6	68.5	78.1	70.4		
1	17.2	17.1	19.2	14.0	17.0		
2	6.1	9.5	6.2	4.8	6.8		
3	2.2	4.1	2.8	1.3	2.7		
4	2.4	4.8	3.3	1.7	3.1		
N of Valid	801	714	600	520	2635		
N of Miss	39	26	18	11	94		

Table 63: Think of your four best friends (the friends you feel closest to). In the past year (12 months), how many of your best friends have: carried a handgun?

Response	6	8	10	12	Total
0	94.0	90.5	89.2	91.5	91.5
1	3.2	4.2	6.5	4.0	4.4
2	0.7	2.2	1.7	2.1	1.6
3	0.7	8.0	0.3	0.4	0.6
4	1.2	2.2	2.3	1.9	1.
N of Valid	801	715	600	520	263
N of Miss	39	25	18	11	ç

Table 64: Think of your four best friends (the friends you feel closest to). In the past year (12 months), how many of your best friends have: sold illegal drugs?

Response	6	8	10	12	Total	
0	99.5	94.7	90.1	89.2	94.0	
1	0.2	2.8	6.0	5.6	3.3	
2	0.0	1.4	2.2	2.1	1.3	1
3	0.1	0.4	0.5	1.5	0.6	
4	0.1	0.7	1.2	1.5	0.8	
N of Valid	802	716	596	520	2634	
N of Miss	38	24	22	11	95	

Table 65: Think of your four best friends (the friends you feel closest to). In the past year (12 months), how many of your best friends have: regularly attended religious services?

Response	6	8	10	12	Total	
0	33.8	26.7	20.9	27.2	27.6	
1	12.1	14.6	17.6	15.4	14.7	
2	11.1	16.9	21.8	20.2	16.9	
3	15.2	16.3	17.4	16.2	16.2	
4	27.7	25.5	22.3	21.0	24.5	
N of Valid	782	711	592	519	2604	
N of Miss	58	29	26	12	125	

Table 66: Think of your four best friends (the friends you feel closest to). In the past year (12 months), how many of your best friends have: stolen or tried to steal a motor vehicle such as a car or motorcycle?

Response	6	8	10	12	Total
0	98.4	95.9	95.3	97.1	96.8
1	0.9	2.1	2.5	1.3	1
2	0.5	1.0	1.3	8.0	
3	0.1	0.3	0.5	0.2	
4	0.1	0.7	0.3	0.6	
N of Valid	802	716	596	519	
N of Miss	38	24	22	12	

Table 67: Think of your four best friends (the friends you feel closest to). In the past year (12 months), how many of your best friends have: been arrested?

Response	6	8	10	12	Total
0	97.5	90.2	90.2	91.4	92.6
1	1.7	6.3	6.5	5.7	4.9
2	0.2	1.8	2.3	1.9	1.5
3	0.2	8.0	0.5	0.2	0.
4	0.2	8.0	0.5	8.0	(
N of Valid	802	714	600	523	2
N of Miss	38	26	18	8	

Table 68: Think of your four best friends (the friends you feel closest to). In the past year (12 months), how many of your best friends have: dropped out of school?

Response	6	8	10	12	Total
0	95.6	95.7	93.0	88.9	93.7
1	2.7	2.7	5.7	7.9	
2	1.0	0.6	8.0	2.1	
3	0.4	0.6	0.2	0.4	
4	0.2	0.6	0.3	8.0	ı
N of Valid	804	713	600	522	
N of Miss	36	27	18	9	

Table 69: Think of your four best friends (the friends you feel closest to). In the past year (12 months), how many of your best friends have: been members of a gang?

Response	6	8	10	12	Total
0	93.6	92.2	92.3	94.8	93.2
1	3.1	4.3	4.3	1.9	3.5
2	1.6	1.8	1.7	1.5	1.
3	0.2	1.0	0.7	0.6	0
4	1.4	0.7	1.0	1.2	
N of Valid	801	717	600	521	2
N of Miss	39	23	18	10	

Table 70: How old were you when you first: smoked marijuana?

Response	6	8	10	12	Total
Never	99.8	91.6	82.4	69.6	87.6
10 or younger	0.0	0.8	0.5	1.3	0.6
11	0.1	1.4	1.5	8.0	0
12	0.1	2.2	0.7	1.9	
13	0.0	2.7	2.7	3.7	
14	0.0	1.3	5.6	3.5	
15	0.0	0.0	5.6	6.0	
16	0.0	0.0	8.0	8.5	
17 or older	0.0	0.0	0.2	4.8	
N of Valid	803	713	603	520	
N of Miss	37	27	15	11	

Table 71: How old were you when you first: smoked a cigarette, even just a puff?

Response	6	8	10	12	Total
Never	94.6	83.9	76.8	70.2	82.8
10 or younger	3.4	6.5	3.5	4.7	4.5
11	1.9	2.4	2.8	2.1	2.3
12	0.1	2.8	2.7	3.7	2.1
13	0.0	3.8	3.8	4.8	2.9
14	0.0	0.6	4.8	3.1	1.9
15	0.0	0.0	4.7	4.5	1.9
16	0.0	0.0	8.0	3.7	0.9
17 or older	0.0	0.0	0.0	3.3	0.6
N of Valid	793	710	599	516	2618
N of Miss	47	30	19	15	111

Table 72: How old were you when you first: had more than a sip or two of beer, wine or hard liquor (for example, vodka, whiskey, or gin)?

Response	6	8	10	12	Total	
Never	83.1	69.0	58.1	49.2	66.9	
10 or younger	11.1	9.5	6.5	6.0	8.6	
11	4.9	4.9	2.7	1.0	3.6	
12	0.7	6.4	5.0	4.2	3.9	
13	0.1	8.1	7.0	4.1	4.6	
14	0.0	2.1	9.2	6.9	4.0	
15	0.0	0.0	10.0	10.2	4.3	
16	0.1	0.0	1.5	8.7	2.1	
17 or older	0.0	0.0	0.2	9.7	1.9	
N of Valid	803	715	601	518	2637	
N of Miss	37	25	17	13	92	

Table 73: How old were you when you first: began drinking alcoholic beverages regularly, that is, at least once or twice a month?

Response	6	8	10	12	Total
Never	98.3	94.0	88.1	80.2	91.2
10 or younger	1.1	0.8	0.5	8.0	0.8
11	0.5	0.4	0.3	0.2	0.4
12	0.0	8.0	8.0	1.3	0.7
13	0.1	3.1	2.0	1.5	1.6
14	0.0	8.0	3.2	3.5	1.6
15	0.0	0.0	4.0	2.7	1.4
16	0.0	0.0	1.2	6.2	1.5
17 or older	0.0	0.0	0.0	3.7	0.7
N of Valid	801	719	603	519	2642
N of Miss	39	21	15	12	87

Table 74: How old were you when you first: used Pegaramide (peg, Peggy)?

Response	6	8	10	12	Total	
Never	100.0	100.0	100.0	100.0	100.0	
10 or younger	0.0	0.0	0.0	0.0	0.0	
11	0.0	0.0	0.0	0.0	0.0	
12	0.0	0.0	0.0	0.0	0.0	
13	0.0	0.0	0.0	0.0	0.0	
14	0.0	0.0	0.0	0.0	0.0	
15	0.0	0.0	0.0	0.0	0.0	
16	0.0	0.0	0.0	0.0	0.0	
17 or older	0.0	0.0	0.0	0.0	0.0	
N of Valid	791	716	597	519	2623	
N of Miss	49	24	21	12	106	

Table 75: How old were you when you first: got suspended from school?

Response	6	8	10	12	Total
Never	88.8	82.5	81.0	85.4	84.7
10 or younger	7.0	4.9	5.2	3.6	5.3
11	3.6	2.9	2.0	1.3	2
12	0.5	2.9	3.7	1.3	
13	0.0	4.9	3.0	1.9	
14	0.0	1.5	2.3	2.1	
15	0.0	0.0	2.5	1.7	
16	0.0	0.0	0.3	1.3	
17 or older	0.1	0.3	0.0	1.1	
N of Valid	802	715	601	522	
N of Miss	38	25	17	9	

Table 76: How old were you when you first: got arrested?

Response	6	8	10	12	Total
Never 99.	8 97	.3	97.8	96.9	98.1
10 or younger 0.	1 0	.3	0.2	0.2	0.2
11 0.	0 0	.3	0.2	0.0	0.1
12 0.	0 0	.7	0.2	0.2	0.3
13 0.	1 0	.8	0.7	0.8	0.6
14 0.	0 0	.4	8.0	0.4	0.4
15 0.	0 0	.1	0.0	0.6	0.2
16 0.	0 0	.0	0.2	0.0	0.0
17 or older 0.	0 0	.0	0.0	1.0	0.2
N of Valid 80	2 71	11	602	521	2636
N of Miss 3	8 2	29	16	10	93

Table 77: How old were you when you first: carried a handgun?

Response	6	8	10	12	Total
Never	94.4	91.9	91.7	92.9	92.8
10 or younger	2.1	2.4	2.2	2.5	2.3
11	2.5	2.0	1.3	0.0	1.6
12	0.6	1.3	0.5	8.0	0.8
13	0.2	1.3	1.3	0.2	0.8
14	0.0	8.0	1.0	0.2	0.5
15	0.0	0.1	1.5	8.0	0.5
16	0.0	0.0	0.5	1.2	0.3
17 or older	0.1	0.1	0.0	1.5	0.4
N of Valid	802	708	601	519	2630
N of Miss	38	32	17	12	99

Table 78: How old were you when you first: used e-cigarettes, e-cigars, or e-hookahs (vaping)?

Response	6	8	10	12	Total			
Never	94.8	77.4	66.2	61.9	77.1			
10 or younger	1.5	1.8	0.0	0.2	1.0			
11	2.7	2.5	8.0	1.2	1.9			
12	0.9	5.1	1.3	0.6	2.1			
13	0.1	11.0	7.2	2.1	5.1			
14	0.0	2.1	10.4	5.2	3.9			
15	0.0	0.0	12.7	7.3	4.3			
16	0.0	0.0	1.3	11.7	2.6			
17 or older	0.0	0.1	0.0	9.8	2.0			
N of Valid	804	711	598	520	2633			
N of Miss	36	29	20	11	96			

Table 79: How old were you when you first: belonged to a gang?

Response	6	8	10	12	Total
Never	97.0	97.5	98.8	97.9	97.7
10 or younger	1.5	0.4	0.3	0.2	0.7
11	1.1	0.4	0.2	0.2	0.5
12	0.4	0.1	0.0	0.0	0.2
13	0.0	1.3	0.0	0.2	0.4
14	0.0	0.3	0.2	0.2	0.2
15	0.0	0.0	0.5	0.0	0.1
16	0.0	0.0	0.0	1.0	0.2
17 or older	0.0	0.0	0.0	0.4	0.1
N of Valid	802	715	601	521	2639
N of Miss	38	25	17	10	90

Table 80: How old were you when you first: used prescription drugs not prescribed to you?

Response	6	8	10	12	Total
Never	98.0	94.4	92.7	90.6	94.4
10 or younger	1.6	1.8	2.2	1.2	1.7
11	0.4	1.3	0.5	0.4	0.6
12	0.0	8.0	8.0	0.0	0.4
13	0.0	1.3	1.3	1.0	0.
14	0.0	0.3	0.8	2.7	(
15	0.0	0.0	1.3	8.0	
16	0.0	0.0	0.3	1.9	
17 or older	0.0	0.1	0.0	1.5	
N of Valid	804	714	602	521	
N of Miss	36	26	16	10	

Table 81: How wrong do you think it is for someone your age to: take a handgun to school?

Response	6	8	10	12	Total
Very wrong	90.7	87.4	89.9	88.9	89.3
Wrong	6.7	9.2	7.0	6.7	7.4
A little bit wrong	1.8	2.6	2.0	4.0	2.5
Not at all wrong	0.7	0.8	1.2	0.4	0.8
N of Valid	817	721	602	523	266
N of Miss	23	19	16	8	(

Table 82: How wrong do you think it is for someone your age to: steal anything?

Response	6	8	10	12	Total
Very wrong	72.9	63.4	65.2	71.9	68.4
Wrong	23.5	28.8	27.8	25.0	26.2
A little bit wrong	2.8	7.3	6.5	2.7	4.8
Not at all wrong	0.9	0.6	0.5	0.4	0.6
N of Valid	814	713	597	519	2643
N of Miss	26	27	21	12	86

Table 83: How wrong do you think it is for someone your age to: pick a fight with someone?

Response	6	8	10	12	Total		
Very wrong	49.9	36.7	42.0	49.3	44.4		
Wrong	33.0	36.9	34.8	29.0	33.6		
A little bit wrong	14.3	20.9	19.6	18.8	18.2		
Not at all wrong	2.8	5.5	3.7	2.9	3.7		
N of Valid	810	713	598	521	2642		
N of Miss	30	27	20	10	87		

Table 84: How wrong do you think it is for someone your age to: attack someone with the idea of seriously hurting them?

Response	6	8	10	12	Total
Very wrong 86	6.4	76.7	74.2	75.0	78.8
Wrong 10	0.4	16.2	18.7	18.5	15.4
A little bit wrong	2.3	5.9	6.0	5.0	4.6
Not at all wrong	0.9	1.3	1.2	1.5	1.2
N of Valid 8	311	717	600	519	2647
N of Miss	29	23	18	12	82

Table 85: How wrong do you think it is for someone your age to: stay away from school all day when their parents think they are at school?

Response	6	8	10	12	Total	
Very wrong	74.1	60.6	55.0	51.7	61.7	
Wrong	19.9	28.1	32.2	31.2	27.1	
A little bit wrong	4.7	9.1	10.7	14.2	9.1	
Not at all wrong	1.4	2.2	2.2	2.9	2.1	
N of Valid	811	716	600	522	2649	
N of Miss	29	24	18	9	80	

Table 86: How wrong do you think it is for someone your age to: drink beer, wine or hard liquor (for example, vodka, whiskey, or gin) regularly?

Response	6	8	10	12	Total	
Very wrong	87.9	70.8	56.7	46.7	68.1	
Wrong	8.0	16.9	23.7	23.7	17.0	
A little bit wrong	3.2	9.6	15.3	19.9	11.0	
Not at all wrong	0.9	2.8	4.3	9.8	3.9	
N of Valid	813	718	600	523	2654	
N of Miss	27	22	18	8	75	

Table 87: How wrong do you think it is for someone your age to: smoke cigarettes?

Response	6	8	10	12	Total
Very wrong	90.9	77.5	65.0	60.2	75.3
Wrong	6.9	14.0	23.8	21.8	15.6
A little bit wrong	1.2	7.0	7.6	11.3	6.2
Not at all wrong	1.0	1.5	3.7	6.7	2.9
N of Valid	811	716	602	522	2651
N of Miss	29	24	16	9	78

Table 88: How wrong do you think it is for someone your age to: smoke marijuana?

Response	6	8	10	12	Total
Very wrong	93.6	78.6	60.0	52.0	73.8
Wrong	3.8	9.9	19.5	18.6	11.9
A little bit wrong	1.6	8.5	11.2	17.7	8.8
Not at all wrong	1.0	3.1	9.3	11.7	5.6
N of Valid	813	710	600	521	2644
N of Miss	27	30	18	10	85

Table 89: How wrong do you think it is for someone your age to: use prescription drugs or non-prescription drugs for the purpose of getting high?

Response	6	8	10	12	Total	
Very wrong	94.3	87.7	83.1	82.0	87.6	
Wrong	4.2	8.8	13.0	13.0	9.2	
A little bit wrong	0.7	2.7	2.7	4.0	2.3	
Not at all wrong	0.7	0.8	1.3	1.0	0.9	
N of Valid	813	716	602	522	2653	
N of Miss	27	24	16	9	76	

Table 90: How wrong do you think it is for someone your age to: use synthetic marijuana (K2, spice) or bath salts?

Response	6	8	10	12	Total
Very wrong	94.2	90.4	84.3	87.8	89.7
Wrong	3.8	6.8	13.0	9.9	7.9
A little bit wrong	1.0	1.5	1.5	1.5	1.
Not at all wrong	1.0	1.3	1.2	8.0	:
N of Valid	812	717	599	523	
N of Miss	28	23	19	8	

Table 91: How wrong do you think it is for someone your age to: use LSD, cocaine, amphetamines or another illegal drug?

Response	6	8	10	12	Total
Very wrong	95.6	92.2	88.2	87.9	91.5
Wrong	3.2	5.3	9.2	9.6	6.4
A little bit wrong	0.6	1.5	1.3	1.7	1.2
Not at all wrong	0.6	1.0	1.3	8.0	0.9
N of Valid	814	715	600	522	2651
N of Miss	26	25	18	9	78

Table 92: How wrong do you think it is for someone your age to: use e-cigarettes, e-cigars or e-hookahs (vaping)?

Response	6	8	10	12	Total	
Very wrong	88.4	70.8	53.8	52.6	68.7	
Wrong	8.4	13.7	22.4	18.2	14.9	
A little bit wrong	2.0	10.8	15.5	18.6	10.7	
Not at all wrong	1.2	4.6	8.3	10.6	5.6	
N of Valid	807	710	599	521	2637	
N of Miss	33	30	19	10	92	

Table 93: At school during the past 12 months, did you receive help from the resource teacher, speech therapist or other special education teacher?

Response	6	8	10	12	Total	
No	0.0	0.0	0.0	0.0	0.0	
Yes	0.0	0.0	0.0	0.0	0.0	
N of Valid	0	0	0	0	0	
N of Miss	0	0	0	0	0	

Table 94: How many times in the past year (12 months) have you: been suspended from school?

Response	6	8	10	12	Total
Never	92.4	88.6	92.0	95.0	91.8
1 to 2 times	6.2	9.7	7.0	3.8	6.9
3 to 5 times	0.9	1.2	8.0	1.2	1
6 to 9 times	0.1	0.3	0.2	0.0	
10+ times	0.4	0.1	0.0	0.0	
N of Valid	816	720	601	520	
N of Miss	24	20	17	11	

Table 95: How many times in the past year (12 months) have you: carried a handgun?

Response	6	8	10	12	Total
Never	95.1	93.7	95.7	94.6	94.8
1 to 2 times	2.6	2.7	1.8	2.3	2.4
3 to 5 times	1.6	8.0	0.5	8.0	1.0
6 to 9 times	0.1	1.1	0.3	0.2	0.5
10+ times	0.6	1.7	1.7	2.1	1.4
N of Valid	815	716	598	520	2649
N of Miss	25	24	20	11	80

Table 96: How many times in the past year (12 months) have you: sold illegal drugs?

Response	6	8	10	12	Total
Never	99.8	98.7	97.8	96.9	98.5
1 to 2 times	0.0	0.8	1.2	1.5	0.8
3 to 5 times	0.1	0.3	0.2	1.0	0
6 to 9 times	0.0	0.0	0.5	0.2	
10+ times	0.1	0.1	0.3	0.4	
N of Valid	812	717	602	518	
N of Miss	28	23	16	13	

Table 97: How many times in the past year (12 months) have you: stolen or tried to steal a motor vehicle such as a car or motorcycle?

Response	6	8	10	12	Total
Never	98.9	98.7	99.3	99.6	99.1
1 to 2 times	0.6	1.3	0.5	0.4	0.7
3 to 5 times	0.1	0.0	0.0	0.0	0.0
6 to 9 times	0.1	0.0	0.2	0.0	0.1
10+ times	0.2	0.0	0.0	0.0	0.1
N of Valid	811	715	600	516	2642
N of Miss	29	25	18	15	87

Table 98: How many times in the past year (12 months) have you: participated in clubs, organizations or activities at school?

Response	6	8	10	12	Total	
Never	38.2	34.4	29.7	33.5	34.3	
1 to 2 times	24.2	20.9	13.6	9.4	18.0	
3 to 5 times	14.3	15.0	14.1	10.8	13.7	
6 to 9 times	6.4	6.3	9.1	8.1	7.3	
10+ times	17.0	23.4	33.4	38.3	26.6	
N of Valid	814	713	602	520	2649	
N of Miss	26	27	16	11	80	

Table 99: How many times in the past year (12 months) have you: been arrested?

Response	6	8	10	12	Total
Never	99.4	98.2	98.7	98.5	98.7
1 to 2 times	0.4	1.7	8.0	1.4	1.0
3 to 5 times	0.1	0.0	0.3	0.2	0.2
6 to 9 times	0.0	0.1	0.2	0.0	0.1
10+ times	0.1	0.0	0.0	0.0	0.0
N of Valid	808	712	600	517	2637
N of Miss	32	28	18	14	92

Table 100: How many times in the past year (12 months) have you: attacked someone with the idea of seriously hurting them?

Response	6	8	10	12	Total
Never	93.3	91.6	93.5	95.4	93.3
1 to 2 times	6.2	6.4	4.5	2.7	5
3 to 5 times	0.1	1.1	1.3	0.4	
6 to 9 times	0.1	0.3	0.2	1.2	
10+ times	0.2	0.6	0.5	0.4	
N of Valid	812	715	601	520	
N of Miss	28	25	17	11	

Table 101: How many times in the past year (12 months) have you: been drunk or high at school?

Response	6	8	10	12	Total
Never	99.4	94.7	91.0	91.2	94.6
1 to 2 times	0.5	3.6	4.2	3.1	2.7
3 to 5 times	0.0	1.4	1.5	2.5	1.2
6 to 9 times	0.0	0.0	1.7	1.0	0.6
10+ times	0.1	0.3	1.7	2.3	0.9
N of Valid	813	718	601	520	2652
N of Miss	27	22	17	11	77

Table 102: How many times in the past year (12 months) have you: taken a handgun to school?

Response	6	8	10	12	Total
Never	99.9	99.2	100.0	99.2	99.6
1 to 2 times	0.0	0.6	0.0	0.4	0.2
3 to 5 times	0.0	0.1	0.0	0.0	0.0
6 to 9 times	0.1	0.0	0.0	0.0	0.0
10+ times	0.0	0.1	0.0	0.4	0.1
N of Valid	815	714	600	520	264
N of Miss	25	26	18	11	80

Table 103: How many times in the past year (12 months) have you: used e-cigarettes, e-cigars, or e-hookahs (vaping)?

Response	6	8	10	12	Total
Never	99.9	99.2	100.0	99.2	99.6
1 to 2 times	0.0	0.6	0.0	0.4	0.2
3 to 5 times	0.0	0.1	0.0	0.0	0.0
6 to 9 times	0.1	0.0	0.0	0.0	0.
10+ times	0.0	0.1	0.0	0.4	0
N of Valid	815	714	600	520	2
N of Miss	25	26	18	11	

Table 104: Are you currently on probation, or assigned a probation officer with Juvenile Court?

Response	6	8	10	12	Total	
No	99.1	97.5	96.3	97.7	97.7	
Yes	0.9	2.5	3.7	2.3	2.3	
N of Valid	745	667	535	487	2434	
N of Miss	95	73	83	44	295	

Table 105: Have you ever belonged to a gang?

Response	6	8	10	12	Total
No	95.3	95.2	95.3	95.1	95.3
No, but would like to	1.5	2.4	2.0	2.1	2.0
Yes, in the past	1.5	1.0	1.3	1.2	1.3
Yes, belong now	1.7	1.3	1.3	1.6	1.!
Yes, but would like to get out	0.0	0.1	0.0	0.0	0
N of Valid	817	711	594	515	26
N of Miss	23	29	24	16	

Table 106: If you have ever belonged to a gang, did that gang have a name?

Response	6	8	10	12	Total	
No	16.7	15.4	15.0	17.6	16.2	
Yes	3.1	2.7	2.2	2.7	2.7	
I have never belonged to a gang	80.2	81.9	82.8	79.7	81.2	
N of Valid	814	713	599	516	2642	
N of Miss	26	27	19	15	87	

Table 107: You are at a party at someone's house, and one of your friends offers you a drink containing alcohol. What would you say or do?

Response	6	8	10	12	Total	
Drink it	4.0	16.0	26.4	30.2	17.4	
Tell your friend, 'No thanks, I don't drink'	49.3	43.4	38.5	30.2	41.5	
and suggest that you and your friend go						
and do something else						
Just say, 'No thanks' and walk away	30.4	27.4	26.5	31.1	28.8	
Make up a good excuse, tell your friend	16.3	13.2	8.6	8.5	12.2	
you had something else to do, and leave						
N of Valid	817	712	603	517	2649	
N of Miss	23	28	15	14	80	

Table 108: How often do you attend religious services or activities?

Response	6	8	10	12	Total		
Never	18.7	15.8	12.9	16.9	16.2		
Rarely	21.3	18.9	19.9	23.7	20.8		
1-2 Times a Month	11.0	11.0	14.5	10.8	11.8		
About Once a Week or More	49.0	54.3	52.8	48.7	51.2		
N of Valid	802	715	599	520	2636		
N of Miss	38	25	19	11	93		

Table 109: I think sometimes it's okay to cheat at school.

Response	6	8	10	12	Total	
NO!	59.9	41.3	23.8	23.2	39.6	
no	34.4	39.9	41.7	39.1	38.5	
yes	5.1	15.4	30.0	30.9	18.6	
YES!	0.5	3.4	4.5	6.8	3.4	
N of Valid	816	714	600	514	2644	
N of Miss	24	26	18	17	85	

Table 110: It is important to think before you act.

Response	6	8	10	12	Total	
NO!	1.9	2.5	2.7	3.5	2.6	
no	2.7	4.2	3.0	2.3	3.1	
yes	28.4	40.7	45.5	41.4	38.1	
YES!	67.0	52.5	48.8	52.7	56.2	
N of Valid	807	706	598	512	2623	
N of Miss	33	34	20	19	106	

Table 111: Sometimes I think that life is not worth it.

Response	6	8	10	12	Total
NO!	53.7	43.1	38.9	38.5	44.5
no	22.7	24.0	26.3	29.1	25.1
yes	16.5	21.8	22.4	22.0	20.4
YES!	7.1	11.1	12.5	10.4	10.0
N of Valid	805	705	594	509	2613
N of Miss	35	35	24	22	116

Table 112: At times I think I am no good at all.

Response	6	8	10	12	Total	
NO!	31.7	28.0	27.3	25.0	28.4	
no	23.3	23.6	24.5	25.2	24.0	
yes	31.8	33.8	31.5	32.9	32.5	
YES!	13.2	14.6	16.8	16.9	15.1	
N of Valid	802	707	597	508	2614	
N of Miss	38	33	21	23	115	

Table 113: All in all, I am inclined to think that I am a failure.

Response	6	8	10	12	Total	
NO!	49.4	42.0	35.6	35.8	41.6	
no	27.7	28.5	31.4	33.2	29.8	
yes	16.3	19.0	22.5	20.4	19.3	
YES!	6.6	10.4	10.6	10.6	9.3	
N of Valid	804	709	596	509	2618	
N of Miss	36	31	22	22	111	

Table 114: In the past year, have you felt depressed or sad MOST days, even if you felt okay sometimes?

Response	6	8	10	12	Total	
NO!	34.5	33.2	28.9	26.8	31.4	
no	21.6	22.8	22.9	24.5	22.8	
yes	28.5	24.8	27.7	30.5	27.7	
YES!	15.4	19.2	20.5	18.2	18.2	
N of Valid	804	707	595	511	2617	
N of Miss	36	33	23	20	112	

Table 115: It is all right to beat up people if they start the fight.

Response	6	8	10	12	Total	
NO!	44.5	33.5	23.1	24.6	32.8	
no	26.0	21.6	24.4	23.4	24.0	
yes	17.9	26.4	28.3	29.3	24.8	
YES!	11.6	18.4	24.2	22.8	18.5	
N of Valid	803	707	594	509	2613	
N of Miss	37	33	24	22	116	

Table 116: I think it is okay to take something without asking if you can get away with it.

Response	6	8	10	12	Total	
NO!	77.5	64.9	59.5	65.4	67.7	
no	21.0	31.2	35.1	30.5	28.8	
yes	1.4	2.5	4.0	2.4	2.5	
YES!	0.1	1.4	1.3	1.8	1.1	
N of Valid	809	706	595	509	2619	
N of Miss	31	34	23	22	110	

Table 117: Where do you get the most information about living a drug and alcohol free life? Parents/guardians

Response	6	8	10	12	Total	
All the time	59.7	55.5	52.7	46.5	54.4	
Most	17.5	21.6	22.0	22.7	20.6	
Some	10.3	12.6	15.9	17.3	13.6	
Very little	12.6	10.2	9.5	13.5	11.4	
N of Valid	796	704	592	510	2602	
N of Miss	44	36	26	21	127	

Table 118: Where do you get the most information about living a drug and alcohol free life? Friends

Response	6	8	10	12	Total	
All the time	25.3	20.1	15.0	16.0	19.7	
Most	15.5	16.8	14.3	15.6	15.6	
Some	23.8	25.8	30.8	28.4	26.8	
Very little	35.5	37.3	39.9	40.0	37.9	
N of Valid	770	695	587	507	2559	
N of Miss	70	45	31	24	170	

Table 119: Where do you get the most information about living a drug and alcohol free life? Family members

Response	6	8	10	12	Total	
All the time	52.1	44.6	38.3	34.2	43.4	
Most	17.5	24.4	26.2	22.0	22.3	
Some	14.6	17.5	20.3	23.2	18.4	
Very little	15.7	13.6	15.2	20.6	16.0	
N of Valid	781	693	592	509	2575	
N of Miss	59	47	26	22	154	

Table 120: Where do you get the most information about living a drug and alcohol free life? School

Response	6	8	10	12	Total
All the time	60.4	60.7	46.0	47.6	54.7
Most	18.3	21.1	25.7	23.4	21.8
Some	11.1	11.0	17.6	19.3	14.1
Very little	10.3	7.3	10.7	9.6	9.4
N of Valid	787	702	591	508	2588
N of Miss	53	38	27	23	141

Table 121: Where do you get the most information about living a drug and alcohol free life? Internet

Response	6	8	10	12	Total	
All the time	17.7	21.4	16.2	19.9	18.8	
Most	14.9	15.9	16.9	15.2	15.7	
Some	25.7	27.1	31.8	28.8	28.1	
Very little	41.7	35.5	35.0	36.1	37.4	
N of Valid	770	690	585	507	2552	
N of Miss	70	50	33	24	177	

Table 122: Where do you get the most information about living a drug and alcohol free life? TV

Response	6	8	10	12	Total	
All the time	20.9	21.8	15.6	19.3	19.6	
Most	16.1	14.8	16.1	14.4	15.4	
Some	26.6	29.9	32.9	28.3	29.3	
Very little	36.4	33.4	35.3	38.0	35.7	
N of Valid	766	688	589	508	2551	
N of Miss	74	52	29	23	178	

Table 123: Where do you get the most information about living a drug and alcohol free life? Social media

Response	6	8	10	12	Total
All the time	14.6	17.4	12.8	18.1	15.7
Most	12.6	12.4	14.5	12.8	13.0
Some	23.0	23.7	34.0	25.6	26.3
Very little	49.7	46.5	38.8	43.4	45.0
N of Valid	752	688	588	507	2535
N of Miss	88	52	30	24	194

Table 124: How much do you think people risk harming themselves (physically or in other ways) if they: smoked one or more packs of cigarettes per day?

Response	6	8	10	12	Total	
No risk	9.4	6.0	6.1	7.4	7.3	
Slight risk	9.4	6.5	8.6	9.0	8.3	
Moderate risk	17.8	20.2	19.2	18.0	18.8	
Great risk	63.4	67.3	66.1	65.6	65.5	
N of Valid	809	712	593	512	2626	
N of Miss	31	28	25	19	103	

Table 125: How much do you think people risk harming themselves (physically or in other ways) if they: try marijuana once or twice?

Response	6	8	10	12	Total	
No risk	12.2	16.6	31.9	41.8	23.7	
Slight risk	22.8	26.6	29.6	28.9	26.5	
Moderate risk	26.2	24.7	17.7	12.1	21.1	
Great risk	38.9	32.1	20.8	17.2	28.7	
N of Valid	795	704	592	512	2603	
N of Miss	45	36	26	19	126	

Table 126: How much do you think people risk harming themselves (physically or in other ways) if they: smoke marijuana once or twice a week?

Response	6	8	10	12	Total
No risk	10.6	11.5	20.8	26.9	16.4
Slight risk	9.3	11.9	21.0	25.1	15.8
Moderate risk	21.5	27.3	26.7	23.5	24.6
Great risk	58.6	49.3	31.5	24.5	43.2
N of Valid	792	704	591	510	2597
N of Miss	48	36	27	21	132

Table 127: How much do you think people risk harming themselves (physically or in other ways) if they: take one or two drinks of an alcoholic beverage (beer, wine, liquor) nearly every day?

Response	6	8	10	12	Total	
No risk	12.2	9.9	10.7	14.5	11.7	
Slight risk	16.2	16.1	21.5	25.2	19.1	
Moderate risk	24.6	27.5	31.5	26.8	27.4	
Great risk	47.0	46.5	36.4	33.6	41.8	
N of Valid	796	709	591	512	2608	
N of Miss	44	31	27	19	121	

Table 128: How much do you think people risk harming themselves (physically or in other ways) if they: have five or more drinks of an alcoholic beverage once or twice a weekend?

Response	6	8	10	12	Total	
No risk	10.0	8.3	7.6	11.3	9.3	
Slight risk	8.9	9.7	14.3	18.4	12.2	
Moderate risk	24.6	26.6	31.1	27.7	27.2	
Great risk	56.5	55.4	47.0	42.6	51.3	
N of Valid	800	708	594	512	2614	
N of Miss	40	32	24	19	115	

Table 129: How much do you think people risk harming themselves (physically or in other ways) if they: use prescription drugs that are not prescribed to them?

Response	6	8	10	12	Total	
No risk	9.1	7.0	5.1	6.0	7.0	
8	6.2	6.5	7.4	9.2	7.2	
Moderate risk 1	14.7	15.2	18.4	18.7	16.5	
Great risk 7	70.0	71.3	69.1	66.1	69.3	
N of Valid	802	703	592	513	2610	
N of Miss	38	37	26	18	119	

Table 130: How much do you think people risk harming themselves (physically or in other ways) if they: use non-prescription drugs to get high?

Response	6	8	10	12	Total			
No risk	8.5	6.3	4.6	5.5	6.4			
Slight risk	3.9	3.8	5.4	5.7	4.6			
Moderate risk	13.5	16.2	19.2	17.1	16.3			
Great risk	74.1	73.6	70.8	71.7	72.8			
N of Valid	799	702	593	509	2603			
N of Miss	41	38	25	22	126			

Table 131: How much do you think people risk harming themselves (physically or in other ways) if they: use e-cigarettes, e-cigars, or e-hookahs?

Response	6	8	10	12	Total	
No risk	10.2	9.3	11.2	13.0	10.7	
Slight risk	11.1	16.0	25.2	29.1	19.1	
Moderate risk	22.2	27.6	31.8	27.7	26.9	
Great risk	56.4	47.2	31.8	30.2	43.2	
N of Valid	800	702	591	506	2599	
N of Miss	40	38	27	25	130	

Table 132: Have you ever used smokeless tobacco (chew, snuff, plug, dipping tobacco, or chewing tobacco)?

Response	6	8	10	12	Total
Never	94.0	89.3	84.7	81.3	88.2
Once or Twice	4.1	6.0	9.5	10.9	7.2
Once in a while but not regularly	0.9	2.4	3.6	2.6	2.2
Regularly in the past	0.6	1.4	1.0	3.0	1.4
Regularly now	0.4	0.9	1.2	2.2	1.
N of Valid	803	698	588	504	259
N of Miss	37	42	30	27	13

Table 133: How often have you used smokeless tobacco during the past 30 days?

Response	6	8	10	12	Total
Not at all	99.1	95.7	93.6	94.4	96.0
Once or twice	0.7	2.3	3.7	2.4	2.2
Once or twice per week	0.0	0.6	1.0	8.0	0.5
Three to five times per week	0.0	0.4	0.3	0.4	0.3
About once a day	0.0	0.1	0.3	0.2	0.2
More than once a day	0.1	0.9	1.0	1.8	0.
N of Valid	801	702	590	502	25
N of Miss	39	38	28	29	1

Table 134: Have you ever smoked cigarettes?

Response	6	8	10	12	Total
Never	95.0	84.6	77.7	71.5	83.7
Once or Twice	3.9	10.0	13.7	14.3	9.8
Once in a while but not regularly	0.4	2.4	4.9	5.6	3.0
Regularly in the past	0.5	1.7	2.2	6.0	2.3
Regularly now	0.3	1.1	1.5	2.6	1.2
N of Valid	797	697	592	502	2588
N of Miss	43	43	26	29	141

Table 135: How frequently have you smoked cigarettes during the past 30 days?

Response	6	8	10	12	Total
Not at all	99.5	96.2	94.2	92.0	96.0
Less than one cigarette per day	0.5	2.5	3.2	4.2	2.4
One to five cigarettes per day	0.0	1.1	2.0	2.6	1.3
About one-half pack per day	0.0	0.1	0.2	0.8	0.2
About one pack per day	0.0	0.0	0.2	0.4	0.1
About one and one-half packs per day	0.0	0.0	0.0	0.0	0.0
Two packs or more per day	0.0	0.0	0.2	0.0	0.0
N of Valid	807	709	586	501	2603
N of Miss	33	31	32	30	126

Table 136: Which statement best describes rules about smoking inside your home or your family cars?

Response	6	8	10	12	Total	
Smoking is not allowed anywhere inside	63.5	63.3	71.3	68.6	66.2	
your home or cars						
Smoking is allowed in some places and at	11.2	12.6	9.5	8.9	10.7	
some times or in some cars						
Smoking is allowed anywhere inside the	2.1	4.5	4.3	5.5	3.9	
home or cars						
There are no rules about smoking inside	3.1	4.7	3.7	3.8	3.8	
the home or cars						
I don't know	20.1	14.9	11.2	13.2	15.3	
N of Valid	798	706	588	506	2598	
N of Miss	42	34	30	25	131	

Table 137: Have you ever used e-cigarettes, e-cigars, or e-hookahs (vaping)?

Response	6	8	10	12	Total
Never	92.2	72.6	60.9	55.8	72.7
Once or Twice	5.9	13.9	14.5	15.4	11.9
Once in a while but not regularly	0.4	6.3	9.4	9.8	5.9
Regularly in the past	1.3	4.2	5.8	9.0	4.6
Regularly now	0.3	3.0	9.4	10.0	5.0
N of Valid	797	696	585	500	2578
N of Miss	43	44	33	31	151

Table 138: How frequently have you used e-cigarettes, e-cigars, or e-hookahs (vaping)?

Response	6	8	10	12	Total
Not at all	98.2	86.3	75.4	73.1	84.9
Less than 10 puffs per day	1.4	7.7	11.4	10.3	7.1
10 to 50 puffs per day	0.1	2.6	8.0	10.1	4.5
About one-half cartomiser per day	0.1	1.0	2.2	3.0	1.4
About one cartomiser per day	0.0	1.0	1.4	2.4	1.0
About one and one-half cartomisers per	0.1	0.3	0.3	8.0	0.3
day					
Two cartomisers or more per day	0.0	1.1	1.2	0.4	0.7
N of Valid	796	701	586	505	2588
N of Miss	44	39	32	26	141

Table 139: During this school year, were you taught in any of your classes about the dangers of tobacco use?

Response	6	8	10	12	Total	
Never 23.	4 1	3.2	21.1	29.0	21.2	
Rarely 13.	9 1	2.4	18.3	20.3	15.7	
Sometimes 23.	3 2	1.8	29.4	26.8	24.9	
Often 22.	6 2	7.6	20.9	14.1	21.9	
Almost always 16.	9 2	5.0	10.4	9.7	16.2	
N of Valid 80	7 7	703	589	503	2602	
N of Miss 3	3	37	29	28	127	

Table 140: During the past 12 months, have you participated in any community activities to discourage people your age from using cigarettes, chewing tobacco, snuff, dip or cigars, e-cigarettes, e-cigars, or e-hookahs?

Response	6	8	10	12	Total	
Never	59.2	58.7	64.4	70.0	62.3	
Rarely	14.4	16.7	15.4	14.3	15.2	
Sometimes	14.0	13.7	13.0	8.3	12.6	
Often	6.6	6.9	5.5	4.4	6.0	
Almost always	5.8	4.0	1.7	3.0	3.8	
N of Valid	800	700	584	496	2580	
N of Miss	40	40	34	35	149	

Table 141: Think back over the last two weeks. How many times have you had five or more alcoholic drinks in a row?

Response	6	8	10	12	Total
None	97.7	93.2	89.9	85.4	92.3
Once	1.5	3.6	3.8	5.0	3.3
Twice	0.5	1.0	3.6	4.4	2.1
3-5 times	0.1	1.6	2.1	2.8	1.5
6-9 times	0.1	0.4	0.0	0.6	0.3
10 or more times	0.0	0.1	0.7	1.8	0.5
N of Valid	798	692	583	501	257
N of Miss	42	48	35	30	155

Table 142: During the past 30 days, how many times did you ride in a car or other vehicle driven by someone who had been drinking alcohol or using drugs to get high?

Response	6	8	10	12	Total
0 times	91.6	89.0	89.2	88.3	89.7
1 time	4.4	5.5	4.1	5.6	4.8
2 or 3 times	1.4	2.7	4.1	4.8	3.0
4 or 5 times	1.0	1.0	1.0	8.0	1.0
6 or more times	1.6	1.7	1.5	0.6	1
N of Valid	797	694	586	504	2
N of Miss	43	46	32	27	1

Table 143: During the past 30 days, how many times did you drive a car or other vehicle when you had been drinking alcohol or using drugs to get high?

Response	6	8	10	12	Total	
I did not drive a car in the past 30 days	51.3	58.9	41.9	20.9	45.3	
0 times	48.0	39.2	55.2	73.4	52.2	
1 time	0.3	0.7	0.9	3.0	1.1	
2 or 3 times	0.3	0.6	0.9	2.0	0.8	
4 or 5 times	0.1	0.3	0.7	0.2	0.3	
6 or more times	0.0	0.3	0.5	0.6	0.3	
N of Valid	785	696	583	503	2567	
N of Miss	55	44	35	28	162	

Table 144: If you drank alcohol (not just a sip or taste) in the past year, where did you usually drink it?

Response	6	8	10	12	Total
I did not drink alcohol in the past year	93.0	82.2	71.0	61.6	78.9
At my home	4.0	8.5	12.8	13.6	9.1
At someone else's home	2.0	6.6	13.6	21.2	9.7
At an open area like a park, beach, field,	0.1	1.2	1.7	2.2	1.
back road, woods, or a street corner					
At a sporting event or concert	0.1	0.3	0.2	0.0	0
At a restaurant, bar, or a nightclub	0.1	0.4	0.3	0.0	(
At an empty building or a construction	0.0	0.0	0.2	0.2	
site					
At a hotel/motel	0.4	0.1	0.2	0.6	(
An a car	0.1	0.4	0.0	0.2	
At school	0.1	0.1	0.0	0.4	
N of Valid	782	692	580	500	
N of Miss	58	48	38	31	

Table 145: How do you feel about someone your age having one or two drinks of an alcoholic beverage nearly every day?

Response	6	8	10	12	Total	
Neither approve nor disapprove	18.4	24.8	31.2	36.1	26.5	
Somewhat disapprove	6.5	12.9	19.0	23.4	14.4	
Strongly disapprove	61.5	50.6	40.9	31.5	48.0	
Don't know or can't say	13.6	11.7	8.9	8.9	11.1	
N of Valid	794	703	584	504	2585	
N of Miss	46	37	34	27	144	

Table 146: On how many occasions have you had alcoholic beverages (beer, wine or hard liquor) to drink in your lifetime - more than just a few sips?

Response	6	8	10	12	Total
0	86.6	77.2	65.3	52.9	72.7
1-2	8.9	11.4	13.6	16.5	12.1
3-5	3.0	5.8	8.1	8.7	6.0
6-9	0.7	1.7	3.8	4.6	2.4
10+	0.7	3.8	9.3	17.3	6.7
N of Valid	801	702	582	503	2588
N of Miss	39	38	36	28	141

Table 147: On how many occasions have you drunk one of more drinks of an alcoholic beverage during the past 30 days?

Response	6	8	10	12	Total
0	97.8	93.6	88.6	78.6	90.9
1-2	1.7	4.3	6.4	13.2	5.7
3-5	0.4	1.0	2.6	4.2	1.8
6-9	0.1	0.7	1.4	2.0	0.9
10+	0.0	0.4	1.0	2.0	0.
N of Valid	802	700	579	501	258
N of Miss	38	40	39	30	14

Table 148: On how many occasions have you used marijuana (grass, pot) or hashish (hash, hash oil) in your lifetime?

Response	6	8	10	12	Total
0	98.6	92.1	82.0	71.9	87.9
1-2	0.7	3.6	6.8	7.0	4.1
3-5	0.2	1.6	2.9	5.4	2.2
6-9	0.4	0.9	0.7	2.2	0.9
10+	0.0	1.9	7.6	13.5	4
N of Valid	804	697	577	502	2
N of Miss	36	43	41	29	

Table 149: On how many occasions have you used marijuana (grass, pot) or hashish (hash, hash oil) during the past 30 days?

Response	6	8	10	12	Total	
0	99.5	96.7	92.6	88.2	95.0	
1-2	0.4	1.7	2.8	3.8	1.9	
3-5	0.1	0.6	0.9	2.4	0.9	
6-9	0.0	0.3	0.9	1.2	0.5	
10+	0.0	0.7	2.9	4.4	1.7	
N of Valid	800	691	580	501	2572	
N of Miss	40	49	38	30	157	

Table 150: On how many occasions have you used LSD or other psychedelics in your lifetime?

Response	6	8	10	12	Total
0	99.6	99.3	97.9	96.0	98.4
1-2	0.3	0.3	1.0	2.4	(
3-5	0.0	0.1	0.2	1.2	
6-9	0.0	0.0	0.0	0.2	
10+	0.1	0.3	0.9	0.2	
N of Valid	797	696	582	504	
N of Miss	43	44	36	27	

Table 151: On how many occasions have you used LSD or other psychedelics during the past 30 days?

Response	6	8	10	12	Total
0	99.7	99.7	98.8	100.0	99.6
1-2	0.1	0.1	0.7	0.0	0.2
3-5	0.0	0.1	0.0	0.0	0.0
6-9	0.0	0.0	0.0	0.0	0
10+	0.1	0.0	0.5	0.0	
N of Valid	797	693	579	502	2
N of Miss	43	47	39	29	

Table 152: On how many occasions have you used cocaine or crack in your lifetime?

Response	6	8	10	12	Total	
0	99.8	99.3	99.0	97.8	99.1	
1-2	0.2	0.6	0.5	8.0	0.5	
3-5	0.0	0.1	0.0	8.0	0.2	
6-9	0.0	0.0	0.2	0.4	0.1	
10+	0.0	0.0	0.3	0.2	0.1	
N of Valid	802	694	581	504	2581	
N of Miss	38	46	37	27	148	

Table 153: On how many occasions have you used cocaine or crack during the past 30 days?

Response	6	8	10	12	Total
0	100.0	100.0	99.5	100.0	99.9
1-2	0.0	0.0	0.0	0.0	(
3-5	0.0	0.0	0.2	0.0	
6-9	0.0	0.0	0.0	0.0	
10+	0.0	0.0	0.3	0.0	
N of Valid	798	690	580	502	
N of Miss	42	50	38	29	

Table 154: On how many occasions have you sniffed glue, breathed the contents of an aerosol spray can, or inhaled other gases or sprays, in order to get high in your lifetime?

Response	6	8	10	12	Total
0	96.3	91.8	94.9	96.0	94.7
1-2	2.7	5.0	3.3	2.2	3.4
3-5	0.1	1.3	1.0	0.2	0.7
6-9	0.1	0.4	0.2	1.0	0.4
10+	0.7	1.4	0.7	0.6	0.9
N of Valid	803	699	583	502	2587
N of Miss	37	41	35	29	142

Table 155: On how many occasions have you sniffed glue, breathed the contents of an aerosol spray can, or inhaled other gases or sprays, in order to get high during the past 30 days?

Response	6	8	10	12	Total
0	98.5	96.7	97.9	99.6	98.1
1-2	0.9	2.2	1.6	0.2	1.2
3-5	0.1	0.7	0.5	0.0	(
6-9	0.1	0.1	0.0	0.0	
10+	0.4	0.3	0.0	0.2	
N of Valid	799	689	577	498	
N of Miss	41	51	41	33	

Table 156: On how many occasions have you used Pegaramide (peg, Peggy, etc.) in your lifetime?

Response	6	8	10	12	Total
0	100.0	100.0	100.0	100.0	100.0
1-2	0.0	0.0	0.0	0.0	0.0
3-5	0.0	0.0	0.0	0.0	(
6-9	0.0	0.0	0.0	0.0	
10+	0.0	0.0	0.0	0.0	
N of Valid	799	688	579	501	
N of Miss	41	52	39	30	l

Table 157: On how many occasions have you used Pegaramide (peg, Peggy, etc.) during the past 30 days?

Response	6	8	10	12	Total
0	100.0	100.0	100.0	100.0	100.0
1-2	0.0	0.0	0.0	0.0	
3-5	0.0	0.0	0.0	0.0	
6-9	0.0	0.0	0.0	0.0	
10+	0.0	0.0	0.0	0.0	
N of Valid	798	691	580	501	
N of Miss	42	49	38	30	

Table 158: On how many occasions have you used synthetic marijuana (K2, spice) in your lifetime?

Response	6	8	10	12	Total
0	99.5	97.7	98.3	98.8	98.6
1-2	0.5	1.0	0.9	0.8	0.8
3-5	0.0	0.4	0.2	0.2	0.2
6-9	0.0	0.3	0.2	0.0	0.1
10+	0.0	0.6	0.5	0.2	0.3
N of Valid	799	686	580	502	2567
N of Miss	41	54	38	29	162

Table 159: On how many occasions have you used synthetic marijuana (K2, spice) during the past 30 days?

Response	6	8	10	12	Total
0	100.0	98.6	99.1	99.8	99.4
1-2	0.0	0.9	0.3	0.2	0.4
3-5	0.0	0.1	0.2	0.0	0.1
6-9	0.0	0.0	0.2	0.0	0.0
10+	0.0	0.4	0.2	0.0	0.2
N of Valid	801	690	578	502	2571
N of Miss	39	50	40	29	158

Table 160: On how many occasions have you used methamphetamines (meth, speed, crank, crystal meth) in your lifetime?

Response	6	8	10	12	Total
0	99.7	99.7	99.3	100.0	99.7
1-2	0.3	0.1	0.3	0.0	0.2
3-5	0.0	0.1	0.2	0.0	0.1
6-9	0.0	0.0	0.0	0.0	0.0
10+	0.0	0.0	0.2	0.0	0.
N of Valid	798	693	578	503	25
N of Miss	42	47	40	28	15

Table 161: On how many occasions have you used methamphetamines (meth, speed, crank, crystal meth) in the past 30 days?

Response	6	8	10	12	Total		
0	99.9	99.9	99.8	100.0	99.9		
1-2	0.1	0.0	0.0	0.0	0.0		
3-5	0.0	0.1	0.0	0.0	0.0		
6-9	0.0	0.0	0.0	0.0	0.0	_	
10+	0.0	0.0	0.2	0.0	0.0		
N of Valid	792	681	579	502	2554		
N of Miss	48	59	39	29	175		

Table 162: On how many occasions have you used other chemical products (bath salts, plant food, etc.) in your lifetime?

Response	6	8	10	12	Total
0	96.7	98.5	99.3	100.0	98.4
1-2	1.6	0.7	0.5	0.0	0.8
3-5	0.8	0.4	0.2	0.0	C
6-9	0.1	0.1	0.0	0.0	
10+	0.8	0.1	0.0	0.0	
N of Valid	793	687	576	501	
N of Miss	47	53	42	30	

Table 163: On how many occasions have you used other chemical products (bath salts, plant food, etc.) during the past 30 days?

Response	6	8	10	12	Total
0	98.9	99.3	99.5	99.6	99.3
1-2	0.8	0.4	0.5	0.4	(
3-5	0.1	0.3	0.0	0.0	
6-9	0.0	0.0	0.0	0.0	
10+	0.3	0.0	0.0	0.0	
N of Valid	790	685	575	502	
N of Miss	50	55	43	29	

Table 164: On how many occasions have you used heroin or other opiates in your lifetime?

Response	6	8	10	12	Total
0	99.7	99.9	99.1	99.0	99.5
1-2	0.3	0.1	0.0	0.6	0.2
3-5	0.0	0.0	0.3	0.2	0.1
6-9	0.0	0.0	0.2	0.0	0.0
10+	0.0	0.0	0.3	0.2	0.1
N of Valid	794	689	578	501	2562
N of Miss	46	51	40	30	167

Table 165: On how many occasions have you used heroin or other opiates during the past 30 days?

Response	6	8	10	12	Total
0	100.0	100.0	99.5	99.6	99.8
1-2	0.0	0.0	0.2	0.2	0
3-5	0.0	0.0	0.2	0.0	
6-9	0.0	0.0	0.0	0.0	
10+	0.0	0.0	0.2	0.2	
N of Valid	786	672	570	493	
N of Miss	54	68	48	38	

Table 166: On how many occasions have you used MDMA ('X', 'E', or ecstasy) in your lifetime?

Response	6	8	10	12	Total
0	100.0	99.4	98.4	97.0	98.9
1-2	0.0	0.3	0.5	2.0	0.6
3-5	0.0	0.1	0.2	0.4	0.2
6-9	0.0	0.0	0.3	0.2	0.
10+	0.0	0.1	0.5	0.4	0
N of Valid	790	694	572	499	25
N of Miss	50	46	46	32	1

Table 167: On how many occasions have you used MDMA ('X', 'E', or ecstasy) during the past 30 days?

Response	6	8	10	12	Total	
0	100.0	99.7	99.1	99.2	99.6	
1-2	0.0	0.1	0.2	8.0	0.2	
3-5	0.0	0.0	0.4	0.0	0.1	
6-9	0.0	0.0	0.0	0.0	0.0	
10+	0.0	0.1	0.4	0.0	0.1	
N of Valid	781	688	570	499	2538	
N of Miss	59	52	48	32	191	

Table 168: On how many occasions have you taken prescription drugs (such as Valium, Xanax, Ritalin, Adderall, OxyContin, Tramadol, or sleeping pills) not prescribed to you in your lifetime?

Response	6	8	10	12	Total
0	96.2	94.0	91.7	90.0	93.4
1-2	2.1	3.2	3.3	3.4	2
3-5	1.3	1.5	1.9	2.0	
6-9	0.0	0.7	1.0	1.4	
10+	0.4	0.6	2.1	3.2	
N of Valid	798	689	577	501	
N of Miss	42	51	41	30	

Table 169: On how many occasions have you taken prescription drugs (such as Valium, Xanax, Ritalin, Adderall, OxyContin, Tramadol, or sleeping pills) not prescribed to you during the past 30 days?

Response	6	8	10	12	Total
0	98.7	97.8	96.4	96.2	97.5
1-2	0.5	0.9	2.1	2.8	1.4
3-5	0.3	1.0	1.0	0.2	0.
6-9	0.0	0.0	0.3	0.0	
10+	0.5	0.3	0.2	8.0	
N of Valid	795	690	576	500	ľ
N of Miss	45	50	42	31	

Table 170: On how many occasions have you taken non-prescription medicines such as diet pills (for example, Dietac, Dexatrim or Prolamine), stay-awake pills (for example No-Doz, Vivarin, or Wake), or cough or cold medicines (robos, DXM, etc.) to get high in your lifetime?

Response	6	8	10	12	Total
0	98.5	97.3	97.4	95.4	97.3
1-2	0.9	1.3	1.0	8.0	1.0
3-5	0.5	0.4	0.2	1.4	0.6
6-9	0.0	0.4	0.2	8.0	0.3
10+	0.1	0.6	1.2	1.6	0.8
N of Valid	800	693	574	500	2567
N of Miss	40	47	44	31	162

Table 171: On how many occasions have you taken non-prescription medicines such as diet pills (for example, Dietac, Dexatrim or Prolamine), stay-awake pills (for example No-Doz, Vivarin, or Wake), or cough or cold medicines (robos, DXM, etc.) to get high during the past 30 days?

Response	6	8	10	12	Total
0	99.1	99.1	98.6	99.2	99.0
1-2	0.8	0.1	0.7	0.2	0.5
3-5	0.0	0.3	0.3	0.4	0.2
6-9	0.0	0.3	0.2	0.2	0.2
10+	0.1	0.1	0.2	0.0	0.1
N of Valid	796	687	574	497	255
N of Miss	44	53	44	34	17

Table 172: On how many occasions have you been drunk or very high from drinking alcoholic beverages during the past 30 days?

Response	6	8	10	12	Total
0	98.9	96.1	91.6	86.4	94.0
1-2	1.0	2.2	4.7	9.0	:
3-5	0.1	0.7	1.9	2.6	
6-9	0.0	0.3	0.3	0.4	
10+	0.0	0.7	1.4	1.6	
N of Valid	793	690	572	499	
N of Miss	47	50	46	32	

Table 173: On how many occasions have you drunk flavored alcoholic beverages, sometimes called 'alcopops' (like Mike's Hard Lemonade, Smirnoff Ice, Bacardi Breezers, etc.) in your lifetime?

Response	6	8	10	12	Total
0	95.5	89.5	79.9	69.9	85.4
1-2	3.1	6.2	7.5	8.0	!
3-5	1.0	1.7	4.3	6.2	
6-9	0.3	0.7	2.9	2.4	
10+	0.1	1.9	5.4	13.4	
N of Valid	795	695	577	499	
N of Miss	45	45	41	32	

Table 174: On how many occasions have you drunk flavored alcoholic beverages, sometimes called 'alcopops' (like Mike's Hard Lemonade, Smirnoff Ice, Bacardi Breezers, etc.) during the past 30 days?

Response	6	8	10	12	Total
0	99.2	95.8	91.3	87.4	94.2
1-2	0.3	2.6	5.4	7.0	3.4
3-5	0.4	0.7	1.7	2.2	
6-9	0.0	0.3	0.7	1.4	
10+	0.1	0.6	0.9	2.0	
N of Valid	798	690	576	501	
N of Miss	42	50	42	30	

Table 175: If you smoked cigarettes (not just a puff or drag) in the past year, how did you usually get them?

Response	6	8	10	12	Total
I did not smoke cigarettes in the past year	97.5	90.6	87.3	81.4	90.2
I bought them myself with a fake ID	0.0	0.1	0.0	0.0	0.0
I bought them myself without a fake ID	0.0	0.0	0.4	3.2	0.7
I got them from someone I know age 18	0.4	1.2	4.2	5.8	2.5
or older					
I got them from someone I know under	0.3	1.6	1.2	1.0	1.0
age 18					
I got them from my brother or sister	0.1	0.6	0.2	0.4	0.3
I got them from home with my parents' $% \left(1\right) =\left(1\right) \left(1\right) \left$	0.1	0.3	0.0	0.6	0.2
permission					
I got them from home without my par-	0.0	1.9	1.8	1.6	1.2
ents' permission					
I got them from another relative	0.1	0.6	0.5	8.0	0.5
A stranger bought them for me	0.1	0.0	0.5	0.0	0.2
I took them from a store or shop	0.0	0.1	0.0	0.2	0.1
Other	1.3	2.9	3.9	5.0	3.0
N of Valid	773	683	568	501	2525
N of Miss	67	57	50	30	204

Table 176: If you used e-cigarettes, e-cigars, or e-hookahs (not just a puff or drag) in the past year, how did you usually get them? - I did not use e-cigarettes, e-cigars, or e-hookahs in the past year

Response	6	8	10	12	Total	
No	2.2	14.6	27.4	31.6	17.0	
Yes	97.8	85.4	72.6	68.4	83.0	
N of Valid	770	686	563	500	2519	
N of Miss	0	0	0	0	0	

Table 177: If you used e-cigarettes, e-cigars, or e-hookahs (not just a puff or drag) in the past year, how did you usually get them? - I bought them in a store such as a convenience store, supermarket, discount store, or gas station

Response	6	8	10	12	Total	
No	99.7	99.6	98.2	93.2	98.1	
Yes	0.3	0.4	1.8	6.8	1.9	
N of Valid	770	686	563	500	2519	
N of Miss	0	0	0	0	0	

Table 178: If you used e-cigarettes, e-cigars, or e-hookahs (not just a puff or drag) in the past year, how did you usually get them? - I got them on the Internet

Response	6	8	10	12	Total
No	99.9	99.3	99.1	99.4	99.4
Yes	0.1	0.7	0.9	0.6	0.6
N of Valid	770	686	563	500	2519
N of Miss	0	0	0	0	0

Table 179: If you used e-cigarettes, e-cigars, or e-hookahs (not just a puff or drag) in the past year, how did you usually get them? - I got them at a store that sells electronic cigarettes, such as a "vape shop"

Response	6	8	10	12	Total
No	99.9	99.7	99.3	95.8	98.9
Yes	0.1	0.3	0.7	4.2	1.1
N of Valid	770	686	563	500	2519
N of Miss	0	0	0	0	0

Table 180: If you used e-cigarettes, e-cigars, or e-hookahs (not just a puff or drag) in the past year, how did you usually get them? - I got them from a family member

Response	6	8	10	12	Total
No	99.1	97.8	95.6	95.2	97.2
Yes	0.9	2.2	4.4	4.8	2.8
N of Valid	770	686	563	500	2519
N of Miss	0	0	0	0	0

Table 181: If you used e-cigarettes, e-cigars, or e-hookahs (not just a puff or drag) in the past year, how did you usually get them? - I got them from a friend

Response	6	8	10	12	Total
No	98.7	88.2	78.2	80.8	87.7
Yes	1.3	11.8	21.8	19.2	12.3
N of Valid	770	686	563	500	2519
N of Miss	0	0	0	0	0

Table 182: If you used e-cigarettes, e-cigars, or e-hookahs (not just a puff or drag) in the past year, how did you usually get them? - A stranger got them for me

Response	6	8	10	12	Total	
No	99.9	99.3	98.0	98.6	99.0	
Yes	0.1	0.7	2.0	1.4	1.0	
N of Valid	770	686	563	500	2519	
N of Miss	0	0	0	0	0	

Table 183: If you used e-cigarettes, e-cigars, or e-hookahs (not just a puff or drag) in the past year, how did you usually get them? - I took them from a store or shop

Response	6	8	10	12	Total	
No	100.0	99.6	99.6	99.8	99.8	
Yes	0.0	0.4	0.4	0.2	0.2	
N of Valid	770	686	563	500	2519	
N of Miss	0	0	0	0	0	

Table 184: If you used e-cigarettes, e-cigars, or e-hookahs (not just a puff or drag) in the past year, how did you usually get them? - I got them some other way

Response	6	8	10	12	Total
No	99.7	96.6	96.8	96.0	97.5
Yes	0.3	3.4	3.2	4.0	2.5
N of Valid	770	686	563	500	2519
N of Miss	0	0	0	0	0

Table 185: If you used marijuana (grass, pot) (not just a puff or drag) in the past year, how did you usually get it? - I did not use marijuana (grass, pot) in the past year

Response	6	8	10	12	Total	
No	1.7	8.2	16.5	23.0	11.0	
Yes	98.3	91.8	83.5	77.0	89.0	
N of Valid	770	680	564	491	2505	
N of Miss	0	0	0	0	0	

Table 186: If you used marijuana (grass, pot) (not just a puff or drag) in the past year, how did you usually get it? - I bought it myself

Response	6	8	10	12	Total
No	100.0	98.7	93.8	89.4	96.2
Yes	0.0	1.3	6.2	10.6	3.8
N of Valid	770	680	564	491	2505
N of Miss	0	0	0	0	0

Table 187: If you used marijuana (grass, pot) (not just a puff or drag) in the past year, how did you usually get it? - I got it from someone at school

Response	6	8	10	12	Total	
No	99.9	98.7	96.6	95.9	98.0	
Yes	0.1	1.3	3.4	4.1	2.0	
N of Valid	770	680	564	491	2505	
N of Miss	0	0	0	0	0	

Table 188: If you used marijuana (grass, pot) (not just a puff or drag) in the past year, how did you usually get it? - I got it from someone with a medical marijuana card

Response	6	8	10	12	Total
No	100.0	99.3	99.5	98.6	99.4
Yes	0.0	0.7	0.5	1.4	0.6
N of Valid	770	680	564	491	2505
N of Miss	0	0	0	0	0

Table 189: If you used marijuana (grass, pot) (not just a puff or drag) in the past year, how did you usually get it? - I got it from my brother or sister

Response	6	8	10	12	Total
No	100.0	99.4	98.6	99.0	99.3
Yes	0.0	0.6	1.4	1.0	0.7
N of Valid	770	680	564	491	2505
N of Miss	0	0	0	0	0

Table 190: If you used marijuana (grass, pot) (not just a puff or drag) in the past year, how did you usually get it? - I got it from another relative

Response	6	8	10	12	Total	
No	99.5	98.7	97.5	98.0	98.5	
Yes	0.5	1.3	2.5	2.0	1.5	
N of Valid	770	680	564	491	2505	
N of Miss	0	0	0	0	0	

Table 191: If you used marijuana (grass, pot) (not just a puff or drag) in the past year, how did you usually get it? - Other

Response	6	8	10	12	Total	
No	98.7	95.0	92.6	90.4	94.7	
Yes	1.3	5.0	7.4	9.6	5.3	
N of Valid	770	680	564	491	2505	
N of Miss	0	0	0	0	0	

Table 192: If you drank alcohol (not just a sip or taste) in the past year, how did you usually get it?

Response	6	8	10	12	Total
<u> </u>					
I did not drink alcohol in the past year	95.2	83.8	72.0	63.9	80.7
I bought it myself with a fake ID	0.0	0.0	0.0	0.2	0.0
I bought it myself without a fake ID	0.0	0.0	0.7	0.6	0.3
I got it from someone I know age 21 or	0.5	3.2	6.2	16.0	5.6
older					
I got it from someone I know under age	0.1	1.2	3.4	4.1	1.9
21					
I got it from my brother or sister	0.0	0.9	2.1	0.8	0.9
I got it from home with my parents' per-	1.6	3.5	4.2	4.9	3.4
mission					• • •
I got it from home without my parents'	0.4	3.4	2.1	2.2	2.0
permission	0.1	5.1	2.1	2.2	2.0
I got it from another relative	0.8	0.6	3.0	2.0	1.5
A stranger bought it for me	0.0	0.0	0.4	0.4	0.2
I took it from a store or shop	0.0	0.1	0.2	0.2	0.1
Other	1.4	3.2	5.7	4.7	3.5
N of Valid	770	678	565	493	2506
N of Miss	70	62	53	38	223

Table 193: If you used prescription drugs or over the counter drugs without a doctor telling you to use it or for the purpose of getting high, where did you get these drugs? - Did not use

Response	6	8	10	12	Total
No	1.0	2.2	4.4	7.4	3.4
Yes	99.0	97.8	95.6	92.6	96.6
N of Valid	775	679	566	498	2518
N of Miss	0	0	0	0	0

Table 194: If you used prescription drugs or over the counter drugs without a doctor telling you to use it or for the purpose of getting high, where did you get these drugs? Bought or took from store or shop

Response	6	8	10	12	Total	
No	100.0	99.6	99.8	99.6	99.8	
Yes	0.0	0.4	0.2	0.4	0.2	
N of Valid	775	679	566	498	2518	
N of Miss	0	0	0	0	0	

Table 195: If you used prescription drugs or over the counter drugs without a doctor telling you to use it or for the purpose of getting high, where did you get these drugs? Got from parents with permission

Response	6	8	10	12	Total
No	99.7	99.6	99.6	99.2	99.6
Yes	0.3	0.4	0.4	8.0	0.4
N of Valid	775	679	566	498	2518
N of Miss	0	0	0	0	0

Table 196: If you used prescription drugs or over the counter drugs without a doctor telling you to use it or for the purpose of getting high, where did you get these drugs? Got from home without permission

Response	6	8	10	12	Total
No	99.4	99.3	98.4	98.2	98.9
Yes	0.6	0.7	1.6	1.8	1.1
N of Valid	775	679	566	498	2518
N of Miss	0	0	0	0	0

Table 197: If you used prescription drugs or over the counter drugs without a doctor telling you to use it or for the purpose of getting high, where did you get these drugs? Got from relative with permission

Response	6	8	10	12	Total	
No	100.0	99.6	99.8	100.0	99.8	
Yes	0.0	0.4	0.2	0.0	0.2	
N of Valid	775	679	566	498	2518	
N of Miss	0	0	0	0	0	

Table 198: If you used prescription drugs or over the counter drugs without a doctor telling you to use it or for the purpose of getting high, where did you get these drugs?
Got from relative without permission

Response	6	8	10	12	Total
No 1	.00.0	99.6	99.3	99.4	99.6
Yes	0.0	0.4	0.7	0.6	0.4
N of Valid	775	679	566	498	2518
N of Miss	0	0	0	0	0

Table 199: If you used prescription drugs or over the counter drugs without a doctor telling you to use it or for the purpose of getting high, where did you get these drugs? Got from friend's home with permission

Response	6	8	10	12	Total
No	100.0	99.9	99.5	98.6	99.6
Yes	0.0	0.1	0.5	1.4	0.4
N of Valid	775	679	566	498	2518
N of Miss	0	0	0	0	0

Table 200: If you used prescription drugs or over the counter drugs without a doctor telling you to use it or for the purpose of getting high, where did you get these drugs? Got from friend's home without permission

Response	6	8	10	12	Total	
No	100.0	100.0	99.6	100.0	99.9	
Yes	0.0	0.0	0.4	0.0	0.1	
N of Valid	775	679	566	498	2518	
N of Miss	0	0	0	0	0	

Table 201: If you used prescription drugs or over the counter drugs without a doctor telling you to use it or for the purpose of getting high, where did you get these drugs?
Got from friend at school

Response	6	8	10	12	Total
No	100.0	99.6	98.6	98.8	99.3
Yes	0.0	0.4	1.4	1.2	0.7
N of Valid	775	679	566	498	2518
N of Miss	0	0	0	0	0

Table 202: If you used prescription drugs or over the counter drugs without a doctor telling you to use it or for the purpose of getting high, where did you get these drugs? Got from friend at party

Response	6	8	10	12	Total
No	99.9	99.9	99.1	98.6	99.4
Yes	0.1	0.1	0.9	1.4	0.6
N of Valid	775	679	566	498	2518
N of Miss	0	0	0	0	0

Table 203: If you used prescription drugs or over the counter drugs without a doctor telling you to use it or for the purpose of getting high, where did you get these drugs? Got from friend, elsewhere

Response	6	8	10	12	Total
No	99.7	99.6	98.8	97.8	99.1
Yes	0.3	0.4	1.2	2.2	0.9
N of Valid	775	679	566	498	2518
N of Miss	0	0	0	0	0

Table 204: If you used prescription drugs or over the counter drugs without a doctor telling you to use it or for the purpose of getting high, where did you get these drugs? - Got from internet sale

Response	6	8	10	12	Total
No	100.0	99.9	99.8	99.2	99.8
Yes	0.0	0.1	0.2	8.0	0.2
N of Valid	775	679	566	498	2518
N of Miss	0	0	0	0	0

Table 205: During the last month, about how many marijuana cigarettes, or the equivalent, did you smoke a day, on the average?

Response	6	8	10	12	Total
None	99.1	95.9	92.7	88.7	94.8
Less than 1 a day	0.4	1.0	3.0	4.0	1.9
1 a day	0.3	1.0	0.9	1.6	0.9
2-3 a day	0.0	1.0	0.4	3.0	1.0
4-6 a day	0.0	0.6	1.8	0.6	0.7
7-10 a day	0.0	0.0	0.4	8.0	0.2
11 or more a day	0.3	0.4	0.9	1.2	0.6
N of Valid	788	676	558	495	2517
N of Miss	52	64	60	36	212

Table 206: How wrong do your friends feel it would be for YOU to: have one or two drinks of an alcoholic beverage nearly every day?

Response	5 6	3 10	12	Total
Very wrong 78.7	61.	46.7	42.4	59.9
Wrong 14.4	19.	24.2	26.4	20.3
A little bit wrong 4.6	13.0	19.8	17.6	12.8
Not at all wrong 2.3	5.8	9.3	13.6	7.0
N of Valid 79	⁷ 68	7 570	500	2554
N of Miss 43	5	3 48	31	175

Table 207: How wrong do your friends feel it would be for YOU to: smoke tobacco?

Response	i	8	10	12	Total
Very wrong 83.4	70.	5 5	53.3	49.2	66.5
Wrong 12.0	16.	3 2	24.6	22.7	18.1
A little bit wrong 3.0	8.	4 1	13.9	15.3	9.3
Not at all wrong 1.6	4.	7	8.1	12.7	6.1
N of Valid 793	68) !	568	502	2543
N of Miss 47	6	0	50	29	186

Table 208: How wrong do your friends feel it would be for YOU to: smoke marijuana?

Response	6	8	10	12	Total	
Very wrong	89.1	71.4	49.6	45.9	67.0	
Wrong	6.3	12.2	17.8	18.5	12.9	
A little bit wrong	2.4	8.5	15.0	14.9	9.3	
Not at all wrong	2.2	8.0	17.6	20.7	10.9	
N of Valid	790	674	567	503	2534	
N of Miss	50	66	51	28	195	

Table 209: How wrong do your friends feel it would be for YOU to: use prescription drugs not prescribed to you?

Response	6	8	10	12	Total	
Very wrong	87.8	78.4	69.0	69.5	77.5	
Wrong	8.1	13.1	19.0	18.2	13.9	
A little bit wrong	2.9	4.7	8.2	7.2	5.4	
Not at all wrong	1.1	3.7	3.9	5.2	3.2	
N of Valid	787	677	564	501	2529	
N of Miss	53	63	54	30	200	

Table 210: How wrong would most adults (over 21) in your neighborhood think it is for kids your age: to use marijuana?

Response	6	8	10	12	Total
Very wrong	92.0	78.1	65.6	59.6	76.0
Wrong	4.8	12.8	18.4	22.9	13.6
A little bit wrong	2.2	5.4	9.8	9.0	6.1
Not at all wrong	1.0	3.6	6.2	8.4	4.3
N of Valid	785	685	561	498	2529
N of Miss	55	55	57	33	200

Table 211: How wrong would most adults (over 21) in your neighborhood think it is for kids your age: to drink alcohol?

Response	6	8	10	12	Total	
Very wrong	83.4	70.7	61.5	53.3	69.2	
Wrong	10.7	15.7	20.8	23.5	16.8	
A little bit wrong	3.9	9.5	11.8	14.4	9.2	
Not at all wrong	1.9	4.1	5.9	8.7	4.7	
N of Valid	785	675	559	493	2512	
N of Miss	55	65	59	38	217	

Table 212: How wrong would most adults (over 21) in your neighborhood think it is for kids your age: to smoke cigarettes?

Response	6	8	10	12	Total		
Very wrong	86.0	74.9	67.1	59.0	73.4		
Wrong	8.6	14.1	19.7	23.7	15.5		
A little bit wrong	4.0	7.5	8.4	9.5	7.0		
Not at all wrong	1.5	3.6	4.8	7.8	4.1		
N of Valid	783	676	559	497	2515		
N of Miss	57	64	59	34	214		

Table 213: How much do each of the following statements describe your neighborhood? crime and/or drug selling

Response	6	8	10	12	Total	
NO!	81.1	71.4	64.0	64.8	71.5	
no	12.1	17.1	19.4	20.0	16.6	
yes	5.0	7.7	12.2	11.3	8.6	
YES!	1.8	3.8	4.5	3.8	3.3	
N of Valid	778	678	558	494	2508	
N of Miss	62	62	60	37	221	

Table 214: How much do each of the following statements describe your neighborhood? fights

Response	6	8	10	12	Total
NO!	71.1	67.5	64.1	70.2	68.4
no	17.3	22.0	23.5	21.9	20.9
yes	8.9	8.0	9.7	6.5	8.4
YES!	2.7	2.5	2.7	1.4	2.4
N of Valid	775	677	557	493	2502
N of Miss	65	63	61	38	227

Table 215: How much do each of the following statements describe your neighborhood? lots of empty or abandoned buildings

Response	6	8	10	12	Total	
NO!	74.8	68.4	63.2	69.4	69.4	
no	17.2	20.8	26.4	21.7	21.1	
yes	6.2	8.6	8.6	6.9	7.5	
YES!	1.8	2.2	1.8	2.0	2.0	
N of Valid	769	674	557	494	2494	
N of Miss	71	66	61	37	235	

Table 216: How much do each of the following statements describe your neighborhood? lots of graffiti

Response	6	8	10	12	Total	
NO!	82.3	78.3	73.5	77.9	78.4	
no	13.9	18.3	24.2	19.4	18.5	
yes	2.5	2.2	1.8	1.8	2.1	
YES!	1.3	1.2	0.5	8.0	1.0	
N of Valid	768	673	554	489	2484	
N of Miss	72	67	64	42	245	

Table 217: I feel safe in my neighborhood.

Response	6	8	10	12	Total
NO!	5.4	4.0	3.2	2.7	4.0
no	9.1	5.8	8.8	6.5	7.6
yes	35.3	39.4	41.6	43.9	39.5
YES!	50.2	50.8	46.4	46.9	48.9
N of Valid	781	677	558	490	2506
N of Miss	59	63	60	41	223

Table 218: If a kid smoked marijuana in your neighborhood would he or she be caught by the police?

Response	6	8	10	12	Total	
NO!	10.9	21.3	26.2	30.5	21.0	
no	18.7	33.9	43.4	43.4	33.2	
yes	32.3	27.0	19.4	17.0	25.0	
YES!	38.1	17.8	11.0	9.2	20.8	
N of Valid	770	685	562	489	2506	
N of Miss	70	55	56	42	223	

Table 219: If a kid drank some beer, wine or hard liquor (for example, vodka, whiskey, or gin) in your neighborhood would he or she be caught by the police?

Response	6	8	10	12	Total	
NO!	12.5	24.4	29.7	33.4	23.7	
no	26.1	39.4	45.6	48.3	38.5	
yes	29.8	23.1	16.9	11.0	21.4	
YES!	31.6	13.1	7.8	7.3	16.4	
N of Valid	766	680	563	491	2500	
N of Miss	74	60	55	40	229	

Table 220: If a kid carried a handgun in your neighborhood would he or she be caught by the police?

Response	6	8	10	12	Total	
NO!	11.4	20.9	23.8	25.0	19.5	
no	16.5	26.7	33.1	30.7	25.8	
yes	29.7	27.5	26.2	27.5	27.8	
YES!	42.4	25.0	16.9	16.8	26.9	
N of Valid	762	681	562	488	2493	
N of Miss	78	59	56	43	236	

Table 221: If you wanted to get some cigarettes, how easy would it be for you to get some?

Response	6	8	10	12	Total	
Very hard	81.1	59.0	36.4	31.2	55.2	
Sort of hard	7.8	16.0	18.7	14.1	13.7	
Sort of easy	6.9	14.2	24.2	25.1	16.4	
Very easy	4.2	10.7	20.7	29.6	14.7	
N of Valid	757	681	561	490	2489	
N of Miss	83	59	57	41	240	

Table 222: If you wanted to get some beer, wine or hard liquor (for example, vodka, whiskey, or gin), how easy would it be for you to get some?

Response	6	8	10	12	Total	
Very hard	75.9	54.2	33.6	30.2	51.4	
Sort of hard	12.3	17.2	14.3	13.1	14.2	
Sort of easy	6.7	15.4	27.2	23.4	17.0	
Very easy	5.2	13.2	24.9	33.3	17.4	
N of Valid	751	681	559	487	2478	
N of Miss	89	59	59	44	251	

Table 223: If you wanted to get a drug like cocaine, LSD, or amphetamines, how easy would it be for you to get some?

Response	6	8	10	12	Total
Very hard	93.1	84.0	65.5	63.5	78.5
Sort of hard	4.1	8.9	20.2	20.0	12.2
Sort of easy	1.9	4.7	8.8	8.4	5.5
Very easy	0.9	2.4	5.5	8.2	3.8
N of Valid	750	676	559	490	247
N of Miss	90	64	59	41	25

Table 224: If you wanted to get a handgun, how easy would it be for you to get one?

Response	6	8	10	12	Total	
Very hard	74.2	64.0	50.4	49.6	61.1	
Sort of hard	14.4	14.6	17.0	18.9	15.9	
Sort of easy	5.6	12.0	16.5	12.5	11.2	
Very easy	5.8	9.5	16.1	19.1	11.8	
N of Valid	745	677	558	488	2468	
N of Miss	95	63	60	43	261	

Table 225: If you wanted to get some marijuana, how easy would it be for you to get some?

Response	6	8	10	12	Total	
Very hard	90.8	74.4	44.6	36.4	65.2	
Sort of hard	3.7	9.7	13.2	13.5	9.4	
Sort of easy	3.1	7.7	16.4	18.2	10.3	
Very easy	2.4	8.1	25.8	31.9	15.1	
N of Valid	748	677	554	489	2468	
N of Miss	92	63	64	42	261	

Table 226: If you wanted to get prescription drugs for the purpose of getting high, how easy would it be for you to get some?

Response	6	8	10	12	Total
Very hard	85.6	68.8	50.9	48.7	65.8
Sort of hard	4.9	12.4	17.2	18.2	12.4
Sort of easy	5.0	10.0	15.1	13.5	10.3
Very easy	4.6	8.8	16.8	19.6	11.5
N of Valid	742	680	558	489	2469
N of Miss	98	60	60	42	260

Table 227: If you wanted to get synthetic marijuana such as K2 or chemical products such as bath salts to get high, how easy would it be for you to get some?

Response	6	8	10	12	Total
Very hard	91.4	83.1	65.6	64.0	77.8
Sort of hard	4.1	8.8	17.0	17.3	10.9
Sort of easy	2.3	4.0	9.9	8.6	5.7
Very easy	2.3	4.2	7.5	10.1	5.5
N of Valid	740	673	558	486	2457
N of Miss	100	67	60	45	272

Table 228: If you wanted to get steroids to use or to enhance athletic performance, how easy would it be for you to get some?

Response	6	8	10	12	Total
Very hard	90.3	82.3	67.6	63.8	77.7
Sort of hard	6.1	9.4	17.1	18.4	11.9
Sort of easy	2.6	5.2	9.0	8.6	5.9
Very easy	1.1	3.1	6.3	9.2	4.4
N of Valid	743	678	556	489	2466
N of Miss	97	62	62	42	263

Table 229: If you wanted to get e-cigarettes, e-cigars, or e-hookahs, how easy would it be for you to get some?

Response	6	8	10	12	Total
Very hard	84.7	63.3	37.2	34.6	58.1
Sort of hard	5.9	10.6	9.9	8.0	8.5
Sort of easy	5.0	10.8	16.2	17.2	11.5
Very easy	4.4	15.3	36.8	40.3	21.8
N of Valid	744	678	557	489	2468
N of Miss	96	62	61	42	261

Table 230: During the past 12 months, have you participated in any alcohol prevention programs or seen any alcohol prevention messages in your school or community? Yes, a school-based program focused on preventing underage drinking and/or drinking and driving.

Response	6	8	10	12	Total	
No	64.8	71.6	76.5	77.8	71.9	
Yes	35.2	28.4	23.5	22.2	28.1	
N of Valid	742	675	558	487	2462	
N of Miss	0	0	0	0	0	

Table 231: During the past 12 months, have you participated in any alcohol prevention programs or seen any alcohol prevention messages in your school or community? Yes, a community-based program focused on preventing underage drinking and/or drinking and driving (for example, through your church or temple or through youth groups like Boys and Girls Club or 4-H).

Response	6	8	10	12	Total			
No	91.4	92.0	94.1	95.1	92.9			
Yes	8.6	8.0	5.9	4.9	7.1			
N of Valid	742	675	558	487	2462			
N of Miss	0	0	0	0	0			

Table 232: During the past 12 months, have you participated in any alcohol prevention programs or seen any alcohol prevention messages in your school or community? Yes, a media campaign addressing underage drinking and/or drinking and driving (for example, newspaper ads, posters, pamphlets, radio, TV).

Response	6	8	10	12	Total
No	90.6	90.1	89.6	90.8	90.3
Yes	9.4	9.9	10.4	9.2	9.7
N of Valid	742	675	558	487	2462
N of Miss	0	0	0	0	0

Table 233: During the past 12 months, have you participated in any alcohol prevention programs or seen any alcohol prevention messages in your school or community? No

Response	6	8	10	12	Total
No	40.0	36.4	31.0	30.6	35.1
Yes	60.0	63.6	69.0	69.4	64.9
N of Valid	742	675	558	487	2462
N of Miss	0	0	0	0	0

Table 234: How wrong do your parents feel it would be for YOU to: have one or two drinks of an alcoholic beverate nearly every day?

Response	6	8	10	12	Total
Very wrong	89.4	85.9	81.8	71.8	83.3
Wrong	6.6	8.4	12.6	17.6	10.6
A little bit wrong	3.1	4.3	3.4	7.3	4.3
Not at all wrong	0.9	1.3	2.2	3.3	1.8
N of Valid	774	667	555	490	2486
N of Miss	66	73	63	41	243

Table 235: How wrong do your parents feel it would be for YOU to: smoke tobacco?

Response	6	8	10	12	Total
Very wrong	94.7	90.9	86.0	76.0	88.0
Wrong	4.2	6.1	10.8	15.0	8.3
A little bit wrong	0.7	2.1	2.2	6.4	2.5
Not at all wrong	0.5	0.9	1.1	2.7	1.2
N of Valid	768	667	557	488	2480
N of Miss	72	73	61	43	249

Table 236: How wrong do your parents feel it would be for YOU to: smoke marijuana?

Response	6	8	10	12	Total
Very wrong	96.9	89.6	83.6	73.5	87.3
Wrong	1.7	5.6	9.2	13.3	6.7
A little bit wrong	8.0	3.2	4.3	8.0	3.6
Not at all wrong	0.7	1.7	2.9	5.1	2.3
N of Valid	763	664	556	487	247
N of Miss	77	76	62	44	25

Table 237: How wrong do your parents feel it would be for YOU to: use prescription drugs not prescribed to you?

Response	6	8	10	12	Total
Very wrong	96.0	90.8	89.7	86.0	91.2
Wrong	2.5	5.6	7.8	10.7	6
A little bit wrong	1.2	1.8	1.3	1.6	
Not at all wrong	0.4	1.8	1.3	1.6	
N of Valid	770	665	554	487	
N of Miss	70	75	64	44	

Table 238: How wrong do your parents feel it would be for YOU to: steal something?

Response	6	8	10	12	Total
Very wrong	90.2	85.9	86.8	86.9	87.6
Wrong	8.4	9.8	11.2	9.8	9.7
A little bit wrong	0.9	3.6	1.4	2.5	2.1
Not at all wrong	0.5	0.8	0.5	8.0	0.6
N of Valid	766	666	555	489	2476
N of Miss	74	74	63	42	253

Table 239: How wrong do your parents feel it would be for YOU to: draw graffiti, write things, or draw pictures on buildings or other property (without the owner's permission)?

Response	6	8	10	12	Total
Very wrong	90.6	85.8	83.4	82.6	86.1
Wrong	5.9	8.5	9.9	12.1	8.7
A little bit wrong	2.9	3.6	5.4	3.9	3.8
Not at all wrong	0.7	2.1	1.3	1.4	1.3
N of Valid	767	668	554	488	2477
N of Miss	73	72	64	43	252

Table 240: How wrong do your parents feel it would be for YOU to: pick a fight with someone?

Response	6	8	10	12	Total
Very wrong	69.3	64.7	60.0	67.8	65.7
Wrong	20.1	19.4	24.1	18.4	20.5
A little bit wrong	7.4	12.8	12.4	10.9	10.7
Not at all wrong	3.1	3.2	3.6	2.9	3.2
N of Valid	766	665	557	488	2476
N of Miss	74	75	61	43	253

Table 241: During the past 12 months, have you talked with at least one of your parents about the dangers of underage drinking and/or drinking and driving? By parents, we mean either your biological parents, adoptive parents, or adult guardians - whether or not they live with you.

Response	6	8	10	12	Total	
No	49.5	51.1	52.1	58.1	52.2	
Yes	50.5	48.9	47.9	41.9	47.8	
N of Valid	744	642	537	475	2398	
N of Miss	96	98	81	56	331	

Table 242: The rules in my family are clear.

Response	6	8	10	12	Total		
NO!	3.9	5.5	5.5	5.5	5.0		
no	5.1	5.9	4.7	6.0	5.4		
yes	28.6	33.3	36.1	36.6	33.1		
YES!	62.4	55.3	53.7	52.0	56.5		
N of Valid	760	673	549	487	2469		
N of Miss	80	67	69	44	260		

Table 243: People in my family have serious arguments about the same things, and often insult or yell at each other.

Response	6	8	10	12	Total
NO!	42.6	29.7	33.2	30.5	34.6
no	35.3	38.8	36.5	38.7	37.2
yes	14.3	19.9	19.8	20.1	18.2
YES!	7.8	11.5	10.5	10.7	10.0
N of Valid	747	667	551	488	2453
N of Miss	93	73	67	43	276

Table 244: When I am not at home, one of my parents knows where I am and who I am with.

Response	6	8	10	12	Total
NO!	4.0	6.0	5.4	6.1	5.3
no	3.9	3.8	5.6	7.0	4.8
yes	24.4	31.6	35.3	37.3	31.4
YES!	67.7	58.6	53.7	49.6	58.5
N of Valid	753	664	553	488	2458
N of Miss	87	76	65	43	271

Table 245: My family has clear rules about alcohol and drug use.

Response	6	8	10	12	Total	
NO! 5	5.1	6.2	6.9	5.5	5.9	
no 4	4.7	6.0	5.6	9.7	6.2	
yes 18	8.1	26.9	29.5	33.5	26.1	
YES! 72	2.2	61.0	58.0	51.3	61.8	
N of Valid 7	'51	666	550	487	2454	
N of Miss	89	74	68	44	275	

Table 246: If you skipped school would you be caught by your parents?

Response	6	8	10	12	Total	
NO!	3.5	7.5	7.8	9.7	6.8	
no	3.9	6.3	10.1	18.0	8.7	
yes	19.9	24.8	29.3	31.2	25.6	
YES!	72.8	61.3	52.7	41.1	58.9	
N of Valid	753	664	552	484	2453	
N of Miss	87	76	66	47	276	

Table 247: My parents ask if I've gotten my homework done.

Response	6	8	10	12	Total	
NO!	2.9	9.8	11.5	15.4	9.2	
no	6.5	13.0	16.0	21.8	13.4	
yes	26.3	29.5	34.6	34.4	30.6	
YES!	64.3	47.7	37.9	28.4	46.8	
N of Valid	753	664	549	486	2452	
N of Miss	87	76	69	45	277	

Table 248: Would your parents know if you did not come home on time?

Response	6	8	10	12	Total	
NO!	3.6	6.9	6.6	9.2	6.3	
no	4.7	6.8	6.7	9.4	6.7	
yes	20.3	26.5	35.3	31.6	27.6	
YES!	71.4	59.8	51.4	49.7	59.4	
N of Valid	747	665	549	487	2448	
N of Miss	93	75	69	44	281	

Table 249: Do you know how to properly dispose of leftover prescription drugs?

Response	6	8	10	12	Total	
No	71.3	66.1	56.1	52.6	62.7	
Yes	28.7	33.9	43.9	47.4	37.3	
N of Valid	727	657	540	481	2405	
N of Miss	113	83	78	50	324	

Table 250: Have any of your brothers or sisters ever: drunk beer, wine or hard liquor (for example, vodka, whiskey or gin)?

Response	6	8	10	12	Total	
No	73.5	63.4	52.9	47.5	61.0	
Yes	20.9	31.6	42.6	47.5	33.9	
I don't have any brothers or sisters	5.5	4.9	4.5	5.1	5.1	
N of Valid	759	670	552	491	2472	
N of Miss	81	70	66	40	257	

Table 251: Have any of your brothers or sisters ever: smoked marijuana?

Response	6	8	10	12	Total	
No	90.9	79.0	69.2	62.9	77.2	
Yes	3.6	15.9	26.3	32.0	17.7	
I don't have any brothers or sisters	5.5	5.1	4.5	5.1	5.1	
N of Valid	749	666	552	491	2458	
N of Miss	91	74	66	40	271	

Table 252: Have any of your brothers or sisters ever: smoked cigarettes?

Response	6	8	10	12	Total	
No	82.9	74.2	65.5	61.6	72.4	
Yes	11.6	20.9	29.9	33.3	22.6	
I don't have any brothers or sisters	5.5	5.0	4.5	5.1	5.0	
N of Valid	747	666	551	492	2456	
N of Miss	93	74	67	39	273	

Table 253: Have any of your brothers or sisters ever: taken a handgun to school?

Response	6	8	10	12	Total	
No	93.7	94.3	93.1	94.0	93.8	
Yes	0.9	8.0	2.4	8.0	1.2	
I don't have any brothers or sisters	5.4	5.0	4.6	5.1	5.0	
N of Valid	745	665	549	487	2446	
N of Miss	95	75	69	44	283	

Table 254: Have any of your brothers or sisters ever: been suspended or expelled from school?

Response	6	8	10	12	Total	
No	78.0	76.0	71.1	74.6	75.3	
Yes	16.6	18.9	24.3	20.2	19.7	
I don't have any brothers or sisters	5.4	5.1	4.6	5.1	5.1	
N of Valid	745	668	547	489	2449	
N of Miss	95	72	71	42	280	

Table 255: Have any of your brothers or sisters ever: used e-cigarettes, e-cigars or e-hookahs (vaping)?

Response	6	8	10	12	Total	
No	80.9	70.3	59.6	61.8	69.4	
Yes	13.6	24.7	35.9	32.9	25.5	
I don't have any brothers or sisters	5.5	5.1	4.6	5.3	5.1	
N of Valid	744	669	549	492	2454	
N of Miss	96	71	69	39	275	

Table 256: Have any of your brothers or sisters ever: used prescription drugs not prescribed to him/her?

Response	6	8	10	12	Total
No	92.3	88.8	83.6	83.1	87.6
Yes	2.1	6.1	11.5	11.8	7.3
I don't have any brothers or sisters	5.5	5.1	4.9	5.1	5.2
N of Valid	745	667	550	490	2452
N of Miss	95	73	68	41	277

Table 257: Have you changed homes in the past year (the last 12 months)?

Response	6	8	10	12	Total	
No	71.8	74.9	76.1	80.3	75.3	
Yes	28.2	25.1	23.9	19.7	24.7	
N of Valid	742	653	547	482	2424	
N of Miss	98	87	71	49	305	

Table 258: How many times have you changed homes since kindergarten?

Response	6	8	10	12	Total	
Never	36.7	31.9	31.1	32.2	33.3	
1 or 2 times	30.3	33.2	31.1	28.8	31.0	
3 or 4 times	18.5	17.8	18.6	16.7	18.0	
5 or 6 times	7.9	10.0	11.5	10.6	9.8	
7 or more times	6.7	7.0	7.7	11.6	8.0	
N of Valid	747	668	549	490	2454	
N of Miss	93	72	69	41	275	

Table 259: Have you changed schools (including changing from elementary to middle and middle to high school) in the past year?

Response	6	8	10	12	Total	
No	63.6	69.8	74.5	80.1	71.0	
Yes	36.4	30.2	25.5	19.9	29.0	
N of Valid	740	666	545	482	2433	
N of Miss	100	74	73	49	296	

Table 260: How many times have you changed schools since kindergarten (including changing from elementary to middle and middle to high school)?

Response	6	8	10	12	Total	
Never	33.2	30.8	31.2	32.6	32.0	
1 or 2 times	41.4	35.1	21.9	21.7	31.4	
3 or 4 times	15.5	18.9	28.3	28.7	21.9	
5 or 6 times	6.3	8.7	12.8	10.1	9.2	
7 or more times	3.5	6.5	5.8	6.8	5.5	
N of Valid	746	666	548	484	2444	
N of Miss	94	74	70	47	285	

Table 261: Has anyone in your family ever had severe alcohol or drug problems?

Response	6	8	10	12	Total	
No	66.8	60.9	51.6	50.7	58.6	
Yes	33.2	39.1	48.4	49.3	41.4	
N of Valid	738	658	546	487	2429	
N of Miss	102	82	72	44	300	

Table 262: About how many adults (over 21) have you known personally who in the past year have: used marijuana, crack, cocaine, or other drugs?

Response	6	8	10	12	Total	
0	79.2	71.8	55.7	54.1	66.9	
1	12.0	11.7	17.3	14.9	13.7	
2	3.6	7.5	11.7	11.8	8.1	
3-4	3.6	3.4	5.7	7.8	4.8	
5	1.6	5.5	9.7	11.4	6.4	
N of Valid	749	667	548	490	2454	
N of Miss	91	73	70	41	275	

Table 263: About how many adults (over 21) have you known personally who in the past year have: sold or dealt drugs?

Response	6	8	10	12	Total
0	88.9	82.6	70.9	71.8	79.7
1	7.3	8.6	12.5	10.6	9.5
2	1.8	4.5	7.3	5.9	4
3-4	1.5	1.5	4.4	4.7	
5	0.5	2.7	4.9	6.9	
N of Valid	742	662	550	490	
N of Miss	98	78	68	41	

Table 264: About how many adults (over 21) have you known personally who in the past year have: done other things that could get them in trouble with the police, like stealing, selling stolen goods, mugging or assaulting others, etc.?

Response	6	8	10	12	Total
0	85.2	77.2	68.3	72.4	76.7
1	8.9	11.1	14.6	12.9	11.5
2	2.0	4.9	7.3	3.1	4.2
3-4	2.3	3.0	3.1	3.9	3
5	1.6	3.7	6.7	7.8	
N of Valid	745	667	549	490	
N of Miss	95	73	69	41	

Table 265: About how many adults (over 21) have you known personally who in the past year have: gotten drunk or high?

Response	6	8	10	12	Total	
0	64.1	52.0	38.6	35.9	49.5	
1	17.7	16.0	18.6	15.7	17.1	
2	7.1	10.0	13.7	13.0	10.5	
3-4	5.1	10.3	9.5	12.0	8.9	
5	5.9	11.6	19.6	23.5	14.0	
N of Valid	744	661	547	485	2437	
N of Miss	96	79	71	46	292	

Table 266: How honest were you in filling out this survey?

Response	6	8	10	12	Total	
I was very honest	84.0	79.2	75.5	76.9	79.4	
I was honest pretty much of the time	13.4	17.6	20.7	17.5	17.0	
I was honest some of the time	2.4	2.5	2.7	3.8	2.8	
I was honest once in a while	0.3	0.7	1.1	1.8	0.9	
I was not honest at all	0.0	0.0	0.0	0.0	0.0	
N of Valid	762	672	560	497	2491	
N of Miss	78	68	58	34	238	