2008 APNA



Arkansas Prevention Needs Assessment Student Survey

Drew County Frequency Distribution Report

Office of Alcohol and Drug Abuse Prevention Division of Behavioral Health Services Arkansas Department of Human Services March 2009

Contents

1 INTRODUCTION

2 PERCENTAGE TABLES

17

12

List of Tables

1	Sex	18
2	Age	18
3	Are you Hispanic or Latino?	18
4	What is your race? Black or African American	19
5	What is your race? Asian	19
6	What is your race? American Indian	19
7	What is your race? Alaska Native	19
8	What is your race? White	20
9	What is your race? Native Hawaiian or Other Pacific Islander	20
10	What is your race? Other	20
11	What is the highest level of schooling completed by your mother or father?	21
12	Think of where you live most of the time. Which of the following people live there with you? Mother	21
13	Think of where you live most of the time. Which of the following people live there with you? Stepmother	21
14	Think of where you live most of the time. Which of the following people live there with you? Foster Mother	22
15	Think of where you live most of the time. Which of the following people live there with you? Grandmother	22
16	Think of where you live most of the time. Which of the following people live there with you? Aunt	22
17	Think of where you live most of the time. Which of the following people live there with you? Father	22

18	Think of where you live most of the time. Which of the following people live there with you? Stepfather	23
19	Think of where you live most of the time. Which of the following people live there with you? Foster Father	23
20	Think of where you live most of the time. Which of the following people live there with you? Grandfather	23
21	Think of where you live most of the time. Which of the following people live there with you? Uncle	23
22	Think of where you live most of the time. Which of the following people live there with you? Other Adults	24
23	Think of where you live most of the time. Which of the following people live there with you? Brother(s)	24
24	Think of where you live most of the time. Which of the following people live there with you? Stepbrother(s)	24
25	Think of where you live most of the time. Which of the following people live there with you? Sister(s)	24
26	Think of where you live most of the time. Which of the following people live there with you? Stepsister(s)	25
27	Think of where you live most of the time. Which of the following people live there with you? Other Children	25
28	In my school, students have lots of chances to help decide things like class activities and rules.	25
29	Teachers ask me to work on special classroom projects	26
30	My teacher(s) notices when I am doing a good job and lets me know about it.	26
31	There are lots of chances for students in my school to get involved in sports, clubs, and other school activities outside of class	26
32	There are lots of chances for students in my school to talk with a teacher one-on-one.	27

33	I feel safe at my school	27
34	The school lets my parents know when I have done something well.	27
35	My teachers praise me when I work hard in school	28
36	Are your school grades better than the grades of most students in your class?	28
37	I have lots of chances to be part of class discussions or activities.	28
38	Now thinking back over the past year in school, how often did you: enjoy being in school?	29
39	Now thinking back over the past year in school, how often did you: hate being in school?	29
40	Now thinking back over the past year in school, how often did you: try to do your best work in school?	29
41	How often do you feel that the school work you are assigned is meaningful and important?	30
42	Putting them all together, what were your grades like last year?	30
43	How important do you think the things you are learning in school are going to be for your later life?	30
44	How interesting are most of your courses to you?	31
45	During the LAST FOUR WEEKS how many whole days of school have you missed because you skipped or 'cut'?	31
46	Think of your four best friends (the friends you feel closest to). In the past year (12 months), how many of your best friends have: participated in clubs, organizations or activities at school?	31
47	Think of your four best friends (the friends you feel closest to). In the past year (12 months), how many of your best friends have: smoked cigarettes?	32

48	Think of your four best friends (the friends you feel closest to). In the past year (12 months), how many of your best friends have: tried beer, wine or hard liquor (for example, vodka, whiskey, or gin) when their parents didn't know about it?	32	58	Think of your four best friends (the friends you feel closest to). In the past year (12 months), how many of your best friends have: stolen or tried to steal a motor vehicle such as a car or motorcycle?	35
49	Think of your four best friends (the friends you feel closest to). In the past year (12 months), how many of your best friends have: made a commitment to stay drug-free?	32	59	Think of your four best friends (the friends you feel closest to). In the past year (12 months), how many of your best friends have: been arrested?	36
50	Think of your four best friends (the friends you feel closest to). In the past year (12 months), how many of your best friends have:	52	60	Think of your four best friends (the friends you feel closest to). In the past year (12 months), how many of your best friends have: dropped out of school?	36
51	used marijuana?	33	61	Think of your four best friends (the friends you feel closest to). In the past year (12 months), how many of your best friends have: been members of a gang?	36
	tried to do well in school?	33	62	What are the chances you would be seen as cool if you: smoked cigarettes?	37
52	Think of your four best friends (the friends you feel closest to). In the past year (12 months), how many of your best friends have: used LSD, cocaine, amphetamines, or other illegal drugs?	33	63	What are the chances you would be seen as cool if you: worked hard at school?	37
53	Think of your four best friends (the friends you feel closest to). In the past year (12 months), how many of your best friends have: been suspended from school?	34	64	What are the chances you would be seen as cool if you: began drinking alcoholic beverages regularly, that is, at least once or twice a month?	37
54	Think of your four best friends (the friends you feel closest to). In the past year (12 months), how many of your best friends have:		65	What are the chances you would be seen as cool if you: defended someone who was being verbally abused at school?	38
55	liked school?	34	66	What are the chances you would be seen as cool if you: smoked marijuana?	38
55	the past year (12 months), how many of your best friends have: carried a handgun?	34	67	What are the chances you would be seen as cool if you: carried a handgun?	38
56	Think of your four best friends (the friends you feel closest to). In the past year (12 months), how many of your best friends have: sold illegal drugs?	35	68	What are the chances you would be seen as cool if you: regularly volunteered to do community service?	39
			69	How old were you when you first: smoked marijuana?	39
57	Think of your four best friends (the friends you feel closest to). In the past year (12 months), how many of your best friends have: regularly attended religious services?	35	70	How old were you when you first: smoked a cigarette, even just a puff?	40

71	How old were you when you first: had more than a sip or two of beer, wine or hard liquor (for example, vodka, whiskey, or gin)? .	40
72	How old were you when you first: began drinking alcoholic beverages regularly, that is, at least once or twice a month?	41
73	How old were you when you first: used phenoxydine (pox, px, breeze)?	41
74	How old were you when you first: got suspended from school? $% \left({{{\left[{{{\left[{{{\left[{{{\left[{{{\left[{{{c}}} \right]}}} \right]_{i}}} \right]_{i}}} \right]_{i}}} \right]_{i}}} \right)} \right)$	42
75	How old were you when you first: got arrested?	42
76	How old were you when you first: carried a handgun?	43
77	How old were you when you first: attacked someone with the idea of seriously hurting them?	43
78	How old were you when you first: belonged to a gang?	44
79	How wrong do you think it is for someone your age to: take a handgun to school?	44
80	How wrong do you think it is for someone your age to: steal anything worth more than \$5?	44
81	How wrong do you think it is for someone your age to: pick a fight with someone?	45
82	How wrong do you think it is for someone your age to: attack someone with the idea of seriously hurting them?	45
83	How wrong do you think it is for someone your age to: stay away from school all day when their parents think they are at school?	45
84	How wrong do you think it is for someone your age to: drink beer, wine or hard liquor (for example, vodka, whiskey, or gin) regularly?	46
85	How wrong do you think it is for someone your age to: smoke cigarettes?	46

86	How wrong do you think it is for someone your age to: smoke marijuana?	46
87	How wrong do you think it is for someone your age to: use LSD, cocaine, amphetamines or another illegal drug?	47
88	At school during the past 12 months, did you receive help from the resource teacher, speech therapist or other special education teacher?	47
89	How many times have you done the following things? done what feels good no matter what.	47
90	How many times have you done the following things? done some- thing dangerous because someone dared you to do it	48
91	How many times have you done the following things? done crazy things even if they are a little dangerous.	48
92	How many times in the past year (12 months) have you: been suspended from school?	49
93	How many times in the past year (12 months) have you: carried a handgun?	49
94	How many times in the past year (12 months) have you: sold illegal drugs?	50
95	How many times in the past year (12 months) have you: stolen or tried to steal a motor vehicle such as a car or motorcycle?	50
96	How many times in the past year (12 months) have you: partic- ipated in clubs, organizations or activities at school?	51
97	How many times in the past year (12 months) have you: been arrested?	51
98	How many times in the past year (12 months) have you: done extra work on your own for school?	52
99	How many times in the past year (12 months) have you: attacked someone with the idea of seriously hurting them?	52

100	How many times in the past year (12 months) have you: been drunk or high at school?	53
101	How many times in the past year (12 months) have you: volun- teered to do community service?	53
102	How many times in the past year (12 months) have you: taken a handgun to school?	54
103	Are you currently on probation, or assigned a probation officer with Juvenile Court?	54
104	Have you ever belonged to a gang?	54
105	If you have ever belonged to a gang, did that gang have a name?	55
106	You're looking at CD's in a music store with a friend. You look up and see her slip a CD under her coat. She smiles and says 'Which one do you want? Go ahead, take it while nobody's around.' There is nobody in sight, no employees and no other customers. What would you do now?	55
107	You are visiting another part of town, and you don't know any of the people your age there. You are walking down the street, and some teenager you don't know is walking toward you. He is about your size, and as he is about to pass you, he deliberately bumps into you and you almost lose your balance. What would you say or do?	55
108	You are at a party at someone's house, and one of your friends offers you a drink containing alcohol. What would you say or do?	56
109	It's 8:00 on a weeknight and you are about to go over to a friend's home when your mother asks you where you are going. You say 'Oh, just going to go hang out with some friends.' She says, 'No, you'll just get into trouble if you go out. Stay home tonight.' What would you do now?	56
110	How often do you attend religious services or activities?	56
111	I do the opposite of what people tell me, just to get them mad.	57
112	I like to see how much I can get away with	57

113	I ignore rules that get in my way	57
114	I think sometimes it's okay to cheat at school	58
115	It is important to think before you act	58
116	Sometimes I think that life is not worth it	58
117	At times I think I am no good at all	59
118	All in all, I am inclined to think that I am a failure. \ldots .	59
119	In the past year, have you felt depressed or sad MOST days, even if you felt okay sometimes?	59
120	It is all right to beat up people if they start the fight	60
121	I think it is okay to take something without asking if you can get away with it	60
122	Sometimes we don't know what we will do as adults, but we may have an idea. Please answer how true these statements may be for you. WHEN I AM AN ADULT I WILL: smoke cigarettes	60
123	Sometimes we don't know what we will do as adults, but we may have an idea. Please answer how true these statements may be for you. WHEN I AM AN ADULT I WILL: drink beer, wine, or liquor.	61
124	Sometimes we don't know what we will do as adults, but we may have an idea. Please answer how true these statements may be for you. WHEN I AM AN ADULT I WILL: smoke marijuana	61
125	Sometimes we don't know what we will do as adults, but we may have an idea. Please answer how true these statements may be for you. WHEN I AM AN ADULT I WILL: use LSD, cocaine, amphetamines or another illegal drug.	61
126	How much do you think people risk harming themselves (phys- ically or in other ways) if they: smoked one or more packs of cigarettes per day?	62

127	How much do you think people risk harming themselves (physically or in other ways) if they: try marijuana once or twice?	62
128	How much do you think people risk harming themselves (physically or in other ways) if they: smoke marijuana regularly?	62
129	How much do you think people risk harming themselves (physically or in other ways) if they: take one or two drinks of an alcoholic beverage (beer, wine, liquor) nearly every day?	63
130	How much do you think people risk harming themselves (physi- cally or in other ways) if they: have five or more drinks once or twice each weekend?	63
131	On how many occasions have you had alcoholic beverages (beer, wine or hard liquor) to drink in your lifetime - more than just a few sips?	63
132	On how many occasions have you had beer, wine or hard liquor to drink during the past 30 days?	64
133	On how many occasions have you used marijuana (grass, pot) or hashish (hash, hash oil) in your lifetime?	64
134	On how many occasions have you used marijuana (grass, pot) or hashish (hash, hash oil) during the past 30 days?	65
135	On how many occasions have you used LSD or other psychedelics in your lifetime?	65
136	On how many occasions have you used LSD or other psychedelics during the past 30 days?	66
137	On how many occasions have you used cocaine or crack in your lifetime?	66
138	On how many occasions have you used cocaine or crack during the past 30 days?	67
139	On how many occasions have you sniffed glue, breathed the con- tents of an aerosol spray can, or inhaled other gases or sprays, in order to get high in your lifetime?	67

140	On how many occasions have you sniffed glue, breathed the con- tents of an aerosol spray can, or inhaled other gases or sprays, in order to get high during the past 30 days?	68
141	On how many occasions have you used phenoxydine (pox, px, breeze) in your lifetime?	68
142	On how many occasions have you used phenoxydine (pox, px, breeze) during the past 30 days?	69
143	On how many occasions have you used sedatives (tranquilizers, such as Valium or Xanax, barbiturates, or sleeping pills) without a doctor telling you to take them, in your lifetime?	69
144	On how many occasions have you used sedatives (tranquilizers, such as Valium or Xanax, barbiturates, or sleeping pills) without a doctor telling you to take them, during the past 30 days?	70
145	On how many occasions have you used Methamphetamines (meth, speed, crank, crystal meth) in your lifetime?	70
146	On how many occasions have you used Methamphetamines (meth, speed, crank, crystal meth) in the past 30 days?	71
147	On how many occasions have you used stimulants, other than Methamphetamines (such as amphetamines, Ritalin or Dexedrine) without a doctor telling you to take them, in your lifetime?	71
148	On how many occasions have you used stimulants, other than Methamphetamines (such as amphetamines, Ritalin or Dexedrine) without a doctor telling you to take them, during the past 30 days?	72
149	On how many occasions have you used heroin or other opiates in your lifetime?	72
150	On how many occasions have you used heroin or other opiates during the past 30 days?	73
151	On how many occasions have you used MDMA ('X', 'E', or ec- stasy) in your lifetime?	73

152	On how many occasions have you used MDMA ('X', 'E', or ec- stasy) during the past 30 days?	74
153	On how many occasions have you taken prescription drugs (such as Valium, Xanax, Ritalin, Adderall, OxyContin, Darvocet, or sleeping pills) on your own-that is, without a doctor telling you to take them in your lifetime?	74
154	On how many occasions have you taken prescription drugs (such as Valium, Xanax, Ritalin, Adderall, OxyContin, Darvocet, or sleeping pills) on your own-that is, without a doctor telling you to take them during the past 30 days?	75
155	On how many occasions have you taken non-prescription medicines such as diet pills (for example, Dietac, Dexatrim or Prolamine), stay-awake pills (for example No-Doz, Vivarin, or Wake), or cough or cold medicines (robos, DXM, etc.) to get high in your lifetime?	75
156	On how many occasions have you taken non-prescription medicines such as diet pills (for example, Dietac, Dexatrim or Prolamine), stay-awake pills (for example No-Doz, Vivarin, or Wake), or cough or cold medicines (robos, DXM, etc.) to get high during the past 30 days?	76
157	On how many occasions have you been drunk or very high from drinking alcoholic beverages during the past 30 days?	76
158	Think back over the last two weeks. How many times have you had five or more alcoholic drinks in a row?	77
159	Have you ever used smokeless tobacco (chew, snuff, plug, dipping tobacco, or chewing tobacco)?	77
160	How often have you taken smokeless tobacco during the past 30 days?	77
161	Have you ever smoked cigarettes?	78
162	How frequently have you smoked cigarettes during the past 30 days?	78

163	During the last month, about how many marijuana cigarettes, or the equivalent, did you smoke a day, on the average?	79
164	If you drank alcohol (not just a sip or taste) in the past year, how did you usually get it?	79
165	If you drank alcohol (not just a sip or taste) in the past year, where did you usually drink it?	80
166	If you smoked cigarettes (not just a puff or drag) in the past year, how did you usually get them?	81
167	If you smoked cigarettes (not just a puff or drag) in the past year, where did you usually smoke them?	82
168	During the past 30 days, how many times did you ride in a car or other vehicle driven by someone who had been drinking alcohol?	82
169	During the past 30 days, how many times did you drive a car or other vehicle when you had been drinking alcohol?	83
170	How wrong would most adults (over 21) in your neighborhood think it is for kids your age: to use marijuana?	83
171	How wrong would most adults (over 21) in your neighborhood think it is for kids your age: to drink alcohol?	83
172	How wrong would most adults (over 21) in your neighborhood think it is for kids your age: to smoke cigarettes?	84
173	How much do each of the following statements describe your neighborhood? crime and/or drug selling	84
174	How much do each of the following statements describe your neighborhood? fights	84
175	How much do each of the following statements describe your neighborhood? lots of empty or abandoned buildings	85
176	How much do each of the following statements describe your neighborhood? lots of graffiti	85
177	If I had to move, I would miss the neighborhood I now live in.	85

178	My neighbors notice when I am doing a good job and let me know about it	86
179	I like my neighborhood.	86
180	There are lots of adults in my neighborhood I could talk to about something important.	86
181	I'd like to get out of my neighborhood	87
182	There are people in my neighborhood who are proud of me when I do something well	87
183	There are people in my neighborhood who encourage me to do my best.	87
184	I feel safe in my neighborhood.	88
185	Which of the following activities for people your age are available in your community? sports teams?	88
186	Which of the following activities for people your age are available in your community? scouting?	88
187	Which of the following activities for people your age are available in your community? boys and girls clubs?	89
188	Which of the following activities for people your age are available in your community? 4-H clubs?	89
189	Which of the following activities for people your age are available in your community? service clubs?	89
190	If a kid smoked marijuana in your neighborhood would he or she be caught by the police?	90
191	If a kid drank some beer, wine or hard liquor (for example, vodka, whiskey, or gin) in your neighborhood would he or she be caught by the police?	90
192	If a kid carried a handgun in your neighborhood would he or she be caught by the police?	90

193	If you wanted to get some cigarettes, how easy would it be for you to get some?	91
194	If you wanted to get some beer, wine or hard liquor (for example, vodka, whiskey, or gin), how easy would it be for you to get some?	91
195	If you wanted to get a drug like cocaine, LSD, or amphetamines, how easy would it be for you to get some?	91
196	If you wanted to get a handgun, how easy would it be for you to get one?	92
197	If you wanted to get some marijuana, how easy would it be for you to get some?	92
198	During the past 12 months, have you participated in any alcohol prevention programs or seen any alcohol prevention messages in your school or community? Yes, a school-based program focused on preventing underage drinking and/or drinking and driving.	92
199	During the past 12 months, have you participated in any alcohol prevention programs or seen any alcohol prevention messages in your school or community? Yes, a community-based program focused on preventing underage drinking and/or drinking and driving (for example, through your church or temple or through youth groups like Boys and Girls Club or 4-H).	93
200	During the past 12 months, have you participated in any alco- hol prevention programs or seen any alcohol prevention messages in your school or community? Yes, a media campaign address- ing underage drinking and/or drinking and driving (for example, newspaper ads, posters, pamphlets, radio, TV).	93
201	During the past 12 months, have you participated in any alcohol prevention programs or seen any alcohol prevention messages in your school or community? No	93
202	How wrong do your parents feel it would be for YOU to: drink beer, wine or hard liquor (for example, vodka, whiskey or gin) regularly?	94
203	How wrong do your parents feel it would be for YOU to: smoke cigarettes?	94

204	How wrong do your parents feel it would be for YOU to: smoke marijuana?	94
205	How wrong do your parents feel it would be for YOU to: steal something worth more than \$5?	95
206	How wrong do your parents feel it would be for YOU to: draw graffiti, write things, or draw pictures on buildings or other property (without the owner's permission)?	95
207	How wrong do your parents feel it would be for YOU to: pick a fight with someone?	95
208	During the past 12 months, have you talked with at least one of your parents about the dangers of underage drinking and/or drinking and driving? By parents, we mean either your biolog- ical parents, adoptive parents, stepparents, or adult guardians - whether or not they live with you.	96
209	Have any of your brothers or sisters ever: drunk beer, wine or hard liquor (for example, vodka, whiskey or gin)?	96
210	Have any of your brothers or sisters ever: smoked marijuana?	96
211	Have any of your brothers or sisters ever: smoked cigarettes?	97
212	Have any of your brothers or sisters ever: taken a handgun to school?	97
213	Have any of your brothers or sisters ever: been suspended or expelled from school?	97
214	The rules in my family are clear.	98
215	People in my family often insult or yell at each other	98
216	When I am not at home, one of my parents knows where I am and who I am with.	98
217	We argue about the same things in my family over and over	99

218	If you drank some beer or wine or liquor (for example, vodka, whiskey, or gin) without your parents' permission, would you be caught by your parents?	99
219	My family has clear rules about alcohol and drug use	99
220	If you carried a handgun without your parents' permission, would you be caught by your parents?	100
221	If you skipped school would you be caught by your parents?	100
222	Do you feel very close to your mother?	100
223	Do you share your thoughts and feelings with your mother?	101
224	My parents ask me what I think before most family decisions affecting me are made.	101
225	Do you share your thoughts and feelings with your father?	101
226	Do you enjoy spending time with your mother?	102
227	Do you enjoy spending time with your father?	102
228	If I had a personal problem, I could ask my mom or dad for help.	102
229	Do you feel very close to your father?	103
230	My parents give me lots of chances to do fun things with them.	103
231	My parents ask if I've gotten my homework done	103
232	People in my family have serious arguments	104
233	Would your parents know if you did not come home on time?	104
234	It is important to be honest with your parents, even if they be- come upset or you get punished.	104
235	My parents notice when I am doing a good job and let me know about it.	105

236	How often do your parents tell you they're proud of you for some- thing you've done?	105
237	How many brothers and sisters, including stepbrothers and step- sisters, do you have that are younger than you?	105
238	How many brothers and sisters, including stepbrothers and step- sisters, do you have that are older than you?	106
239	Have you changed homes in the past year (the last 12 months)?	106
240	How many times have you changed homes since kindergarten? $% \left({{{\left({{{\left({{{\left({{{\left({{{c}}} \right)}} \right)}_{i}}} \right)}_{i}}}} \right)} \right)$	106
241	Have you changed schools (including changing from elementary to middle and middle to high school) in the past year?	107
242	How many times have you changed schools since kindergarten (including changing from elementary to middle and middle to high school)?	107
243	Has anyone in your family ever had severe alcohol or drug problems	2107
243 244	Has anyone in your family ever had severe alcohol or drug problems. About how many adults (over 21) have you known personally who in the past year have: used marijuana, crack, cocaine, or other drugs?	?107 108
	About how many adults (over 21) have you known personally who in the past year have: used marijuana, crack, cocaine, or	
244	About how many adults (over 21) have you known personally who in the past year have: used marijuana, crack, cocaine, or other drugs?	108
244 245 246	About how many adults (over 21) have you known personally who in the past year have: used marijuana, crack, cocaine, or other drugs?	108 108

List of Figures

1	Grade Chart	13
2	Gender Chart	14
3	Age Chart	15
4	Ethnic Origin Chart	16

1 INTRODUCTION

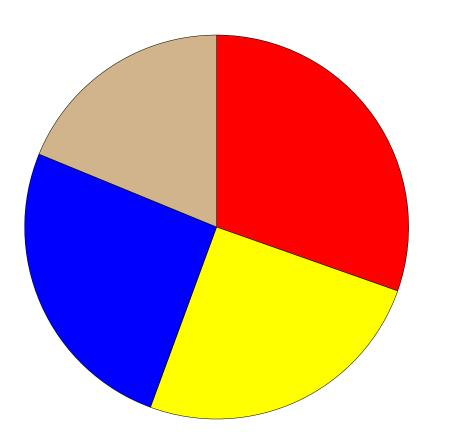
This report was generated from data collected on the 2008 Arkansas Prevention Needs Assessment Student Survey. This report contains basic frequency tables of all data collected and graphs on the selected demographic variables of grade, gender, age and ethnic origin. The graph on ethnic origin is represented as a bar chart rather than as a pie chart. This is because students were allowed to mark more than one response for ethnic origin as opposed to being allowed to mark only one response. The bars represent the percent of students who marked each of the ethnic categories.

Questions regarding the information found in this report can be directed to:

Pride Surveys

160 Vanderbilt Court Bowling Green, KY 42103 1-800-279-6361 www.pridesurveys.com

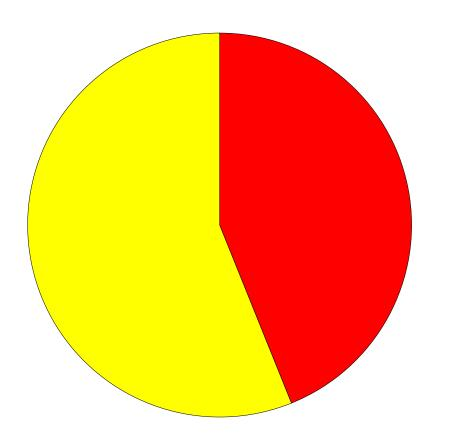
Grade Chart



6th (30.4)
8th (25.2)
10th (25.6)
12th (18.8)

Figure 1: Grade Chart

Gender Chart



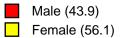


Figure 2: Gender Chart

Age Chart

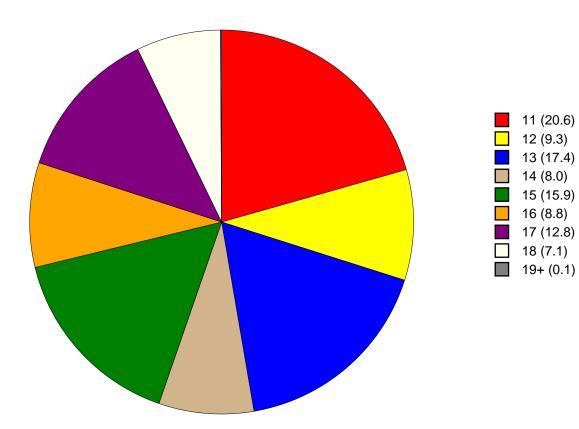
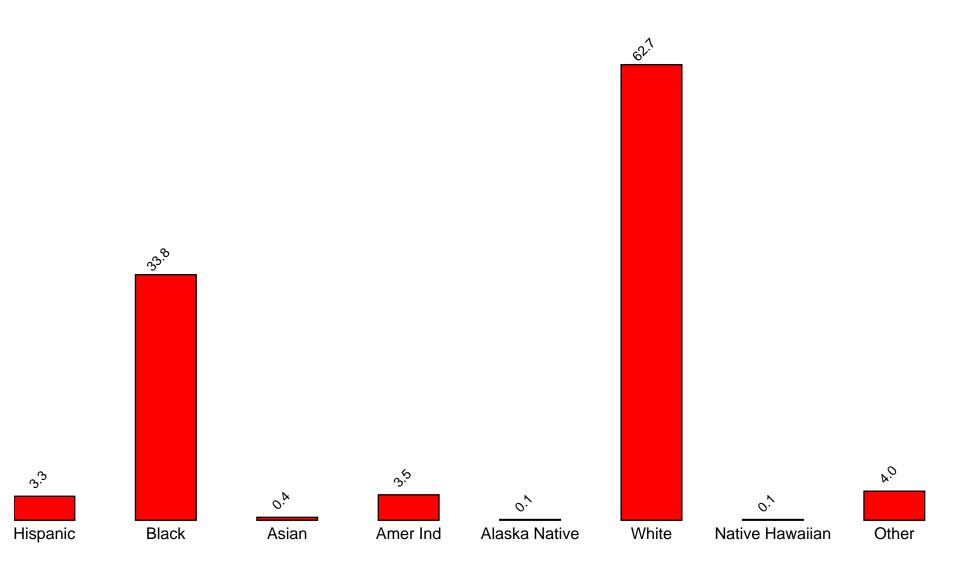


Figure 3: Age Chart

Ethnic Origin Chart



2 PERCENTAGE TABLES

The following tables contain frequency distribution detailing how your students responded to each question on the survey. The tables appear in the same order as the questions on the survey. The tables include breakdowns by grade level as well as overall percentages. The *N* of *Valid* row is a frequency count of the number of valid responses to each question for each grade and overall. The *N* of *Miss* row is a frequency count of the number of invalid(marked more than one response) or missing (i.e. did not respond) responses to each question for each grade and overall.

For the questions that allowed more than one response (i.e. race, live with, etc.) each response becomes a separate table. If a student did not mark the response, that was counted as a NO response, and if they did mark the response, that was counted as a YES response. Since a non response is a valid response for these questions, the *N* of *Miss* will always be zero for these questions.

— –		-	<u>_</u>
Inh			S 0.V
Lan	ie.		Sex

Response	6	8	10	12	Total	
Male	42.0	43.5	48.0	41.7	43.9	
Female	58.0	56.5	52.0	58.3	56.1	
N of Valid	205	170	177	127	679	
N of Miss	6	5	1	4	16	

Table 2: Age

Response	6	8	10	12	Total	
10 or younger	0.0	0.0	0.0	0.0	0.0	
11	67.3	0.0	0.0	0.0	20.6	
12	30.3	0.0	0.0	0.0	9.3	
13	2.4	66.1	0.0	0.0	17.4	
14	0.0	31.6	0.0	0.0	8.0	
15	0.0	2.3	60.2	0.0	15.9	
16	0.0	0.0	34.7	0.0	8.8	
17	0.0	0.0	5.1	61.2	12.8	
18	0.0	0.0	0.0	38.0	7.1	
19 or older	0.0	0.0	0.0	0.8	0.1	
N of Valid	211	174	176	129	690	
N of Miss	0	1	2	2	5	

Table 3: Are you Hispanic or Latino?

Response	6	8	10	12	Total
No	97.4	97.7	95.9	95.3	96.7
Yes	2.6	2.3	4.1	4.7	3.3
N of Valid	196	171	171	127	66
N of Miss	15	4	7	4	

Table 4: What is your race? Black or African American

Response	6	8	10	12	Total	
No	68.2	68.6	65.2	61.1	66.2	
Yes	31.8	31.4	34.8	38.9	33.8	
N of Valid	211	175	178	131	695	
N of Miss	0	0	0	0	0	

Table 5: What is your race? Asian

Response	6	8	10	12	Total
No	100.0	100.0	98.9	99.2	99.6
Yes	0.0	0.0	1.1	0.8	0.4
N of Valid	211	175	178	131	695
N of Miss	0	0	0	0	0

Table 6: What is your race? American Indian

Response	6	8	10	12	Total
No	95.3	95.4	96.6	100.0	96.5
Yes	4.7	4.6	3.4	0.0	3.5
N of Valid	211	175	178	131	6
N of Miss	0	0	0	0	

Table 7: What is your race? Alaska Native

Response	6	8	10	12	Total
No	99.5	100.0	100.0	100.0	99.9
Yes	0.5	0.0	0.0	0.0	
N of Valid	211	175	178	131	
N of Miss	0	0	0	0	

Table 8: What is your race? White

Response	6	8	10	12	Total
No	35.1	32.6	39.3	44.3	37.3
Yes	64.9	67.4	60.7	55.7	62.7
N of Valid	211	175	178	131	695
N of Miss	0	0	0	0	0

Table 9: What is your race? Native Hawaiian or Other Pacific Islander

Response	6	8	10	12	Total
No	100.0	100.0	100.0	99.2	99.9
Yes	0.0	0.0	0.0	0.8	0
N of Valid	211	175	178	131	
N of Miss	0	0	0	0	

Table 10: What is your race? Other

Response	6	8	10	12	Total
No	94.8	98.9	94.9	95.4	96.0
Yes	5.2	1.1	5.1	4.6	4
N of Valid	211	175	178	131	
N of Miss	0	0	0	0	

Response	6	8	10	12	Total
Completed grade school or less	1.0	0.6	0.6	2.3	1.0
Some high school	2.4	4.7	10.8	9.2	6.4
Completed high school	13.0	24.0	22.2	36.2	22.5
Some college	9.7	15.8	19.3	8.5	13.5
Completed college	31.9	28.1	23.3	25.4	27.5
Graduate or professional school after col-	13.0	12.3	9.7	10.8	11.5
lege					
Don't know	28.0	14.6	11.9	7.7	16.7
Does not apply	1.0	0.0	2.3	0.0	0.9
N of Valid	207	171	176	130	684
N of Miss	4	4	2	1	11

Table 11: What is the highest level of schooling completed by your mother or father?

Table 12: Think of where you live most of the time. Which of the following people live there with you? Mother

Response 6	8	10	12	Total
No 11.4	11.4	15.7	20.6	14.2
Yes 88.6	88.6	84.3	79.4	85.8
N of Valid 211	175	178	131	695
N of Miss 0	0	0	0	0

Table 13: Think of where you live most of the time. Which of the following people live there with you? Stepmother

Response	6	8	10	12	Total
No	96.7	93.1	94.4	98.5	95.5
Yes	3.3	6.9	5.6	1.5	4.5
N of Valid	211	175	178	131	695
N of Miss	0	0	0	0	

Table 14: Think of where you live most of the time. Which of the following people live there with you? Foster Mother

Response	6	8	10	12	Total	
No	98.6	97.7	98.9	96.9	98.1	
Yes	1.4	2.3	1.1	3.1	1.9	
N of Valid	211	175	178	131	695	
N of Miss	0	0	0	0	0	

Table 15: Think of where you live most of the time. Which of the following people live there with you? Grandmother

Response	6	8	10	12	Total
No	92.4	91.4	92.7	92.4	92.2
Yes	7.6	8.6	7.3	7.6	7.8
N of Valid	211	175	178	131	69
N of Miss	0	0	0	0	

Table 16: Think of where you live most of the time. Which of the following people live there with you? Aunt

Response	6	8	10	12	Total
No	95.7	97.1	98.9	94.7	96.7
Yes	4.3	2.9	1.1	5.3	
N of Valid	211	175	178	131	
N of Miss	0	0	0	0	

Table 17: Think of where you live most of the time. Which of the following people live there with you? Father

Response	6	8	10	12	Total
No	42.2	39.4	50.0	56.5	46.2
Yes	57.8	60.6	50.0	43.5	53.8
N of Valid	211	175	178	131	695
N of Miss	0	0	0	0	0

Table 18: Think of where you live most of the time. Which of the following people live there with you? Stepfather

Response	6	8	10	12	Total	
No	83.4	88.6	84.3	89.3	86.0	
Yes	16.6	11.4	15.7	10.7	14.0	
N of Valid	211	175	178	131	695	
N of Miss	0	0	0	0	0	

Table 19: Think of where you live most of the time. Which of the following people live there with you? Foster Father

Response	6	8	10	12	Total	
No	99.1	98.3	99.4	97.7	98.7	
Yes	0.9	1.7	0.6	2.3	1.3	
N of Valid	211	175	178	131	695	
N of Miss	0	0	0	0	0	

Table 20: Think of where you live most of the time. Which of the following people live there with you? Grandfather

Response	6	8	10	12	Total
No	94.8	95.4	94.9	99.2	95.8
Yes	5.2	4.6	5.1	0.8	4.2
N of Valid	211	175	178	131	695
N of Miss	0	0	0	0	0

Table 21: Think of where you live most of the time. Which of the following people live there with you? Uncle

Response	6	8	10	12	Total
No	96.2	98.9	98.9	98.5	98.0
Yes	3.8	1.1	1.1	1.5	2.0
N of Valid	211	175	178	131	695
N of Miss	0	0	0	0	0

Table 22: Think of where you live most of the time. Which of the following people live there with you? Other Adults

Response	6	8	10	12	Total
No	98.1	98.3	97.2	93.1	97.0
Yes	1.9	1.7	2.8	6.9	3
N of Valid	211	175	178	131	
N of Miss	0	0	0	0	

Table 23: Think of where you live most of the time. Which of the following people live there with you? Brother(s)

Response	6	8	10	12	Total
No	55.0	51.4	63.5	69.5	59.0
Yes	45.0	48.6	36.5	30.5	41.0
N of Valid	211	175	178	131	695
N of Miss	0	0	0	0	(

Table 24: Think of where you live most of the time. Which of the following people live there with you? Stepbrother(s)

Response	6	8	10	12	Total
No	97.6	97.7	97.8	99.2	98.0
Yes	2.4	2.3	2.2	0.8	2.0
N of Valid	211	175	178	131	695
N of Miss	0	0	0	0	0

Table 25: Think of where you live most of the time. Which of the following people live there with you? Sister(s)

Response	6	8	10	12	Total
No	56.4	62.9	60.7	71.0	61.9
Yes	43.6	37.1	39.3	29.0	38.1
N of Valid	211	175	178	131	695
N of Miss	0	0	0	0	0

Response	6	8	10	12	Total
No	97.2	98.3	92.7	99.2	96.7
Yes	2.8	1.7	7.3	0.8	3.3
N of Valid	211	175	178	131	695
N of Miss	0	0	0	0	0

Table 26: Think of where you live most of the time. Which of the following people live there with you? Stepsister(s)

Table 27: Think of where you live most of the time. Which of the following people live there with you? Other Children

Response	6	8	10	12	Total
No	94.8	98.3	92.1	90.8	94.2
Yes	5.2	1.7	7.9	9.2	5.8
N of Valid	211	175	178	131	695
N of Miss	0	0	0	0	0

Table 28: In my school, students have lots of chances to help decide things like class activities and rules.

Response	6	8	10	12	Total
NO! 14	.3	18.7	11.9	24.4	16.6
no 45.	.2	37.4	35.0	32.3	38.2
yes 33.	.8	39.8	48.6	35.4	39.4
YES! 6.	.7	4.1	4.5	7.9	5.7
N of Valid 21	10	171	177	127	685
N of Miss	1	4	1	4	10

Table 29: Teachers ask me to work on special classroom projects.

Response	6	8	10	12	Total
NO!	14.3	10.0	10.8	12.5	12.0
no	36.7	37.1	38.1	34.4	36.7
yes	38.6	44.1	44.3	42.2	42.1
YES!	10.5	8.8	6.8	10.9	9.2
N of Valid	210	170	176	128	684
N of Miss	1	5	2	3	11

Table 30: My teacher(s) notices when I am doing a good job and lets me know about it.

Response	6	8	10	12	Total	
NO!	6.2	3.6	5.1	7.1	5.4	
no	8.6	14.2	12.4	21.3	13.3	
yes	48.1	46.7	57.9	48.8	50.4	
YES!	37.1	35.5	24.7	22.8	30.8	
N of Valid	210	169	178	127	684	
N of Miss	1	6	0	4	11	

Table 31: There are lots of chances for students in my school to get involved in sports, clubs, and other school activities outside of class.

Response	6	8	10	12	Total
NO!	3.8	5.8	2.3	3.1	3.8
no	15.2	6.4	5.7	9.4	9.5
yes	39.8	39.0	44.9	49.2	42.6
YES!	41.2	48.8	47.2	38.3	44.1
N of Valid	211	172	176	128	687
N of Miss	0	3	2	3	8

Response	6	8	10	12	Total	
NO!	4.3	4.1	6.8	9.5	5.8	
no	15.2	18.7	22.0	29.4	20.5	
yes	49.0	46.2	49.7	42.1	47.2	
YES!	31.4	31.0	21.5	19.0	26.5	
N of Valid	210	171	177	126	684	
N of Miss	1	4	1	5	11	

Table 32: There are lots of chances for students in my school to talk with a teacher one-on-one.

Table 33: I feel safe at my school.

Response	6	8	10	12	Total
NO!	4.8	8.2	7.3	11.0	7.5
no	8.7	17.5	19.1	13.4	14.5
yes	40.9	43.3	56.7	53.5	48.0
YES!	45.7	31.0	16.9	22.0	30.1
N of Valid	208	171	178	127	684
N of Miss	3	4	0	4	11

Table 34: The school lets my parents know when I have done something well.

Response	6	8	10	12	Total
NO!	7.2	13.5	18.9	26.8	15.4
no	29.8	35.7	38.3	42.5	35.8
yes	34.6	38.6	32.0	22.8	32.7
YES!	28.4	12.3	10.9	7.9	16.0
N of Valid	208	171	175	127	681
N of Miss	3	4	3	4	14

Table 35: My teachers praise me when I work hard in school.

Response	6	8	10	12	Total
NO!	9.6	14.1	15.3	15.7	13.3
no	27.4	33.5	31.6	33.9	31.2
yes	43.8	41.2	41.8	40.9	42.1
YES!	19.2	11.2	11.3	9.4	13.3
N of Valid	208	170	177	127	682
N of Miss	3	5	1	4	13

Table 36: Are your school grades better than the grades of most students in your class?

Response	6	8	10	12	Total
NO!	7.7	5.8	5.1	10.4	7.1
no	26.6	24.6	26.1	22.4	25.2
yes	45.4	49.1	51.7	46.4	48.2
YES!	20.3	20.5	17.0	20.8	19.6
N of Valid	207	171	176	125	679
N of Miss	4	4	2	6	16

Table 37: I have lots of chances to be part of class discussions or activities.

Response	6	8	10	12	Total
NO!	3.3	4.1	2.9	1.6	3.1
no	10.0	19.4	12.6	18.5	14.6
yes	55.5	55.3	69.5	55.6	59.1
YES!	31.3	21.2	14.9	24.2	23.3
N of Valid	211	170	174	124	679
N of Miss	0	5	4	7	16

Response	6	8	10	12	Total	
Never	7.1	7.5	10.7	15.7	9.8	
Seldom	9.5	8.7	13.6	16.5	11.6	
Sometimes	36.2	48.0	45.2	39.4	42.1	
Often	27.6	26.6	18.1	17.3	23.0	
Almost always	19.5	9.2	12.4	11.0	13.5	
N of Valid	210	173	177	127	687	
N of Miss	1	2	1	4	8	

Table 38: Now thinking back over the past year in school, how often did you: enjoy being in school?

Table 39: Now thinking back over the past year in school, how often did you: hate being in school?

Response	6	8	10	12	Total		
Never	16.3	8.7	5.7	4.8	9.5		
Seldom	24.4	20.3	19.3	23.0	21.8		
Sometimes	32.1	35.5	34.1	31.0	33.2		
Often	15.8	26.2	27.8	20.6	22.4		
Almost always	11.5	9.3	13.1	20.6	13.0		
N of Valid	209	172	176	126	683		
N of Miss	2	3	2	5	12		

Table 40: Now thinking back over the past year in school, how often did you: try to do your best work in school?

Response	6	8	10	12	Total		
Never	0.5	0.6	1.1	0.0	0.6		
Seldom	3.4	2.9	5.1	1.6	3.4		
Sometimes	7.3	14.5	10.7	18.4	12.1		
Often	21.4	35.5	31.6	26.4	28.5		
Almost always	67.5	46.5	51.4	53.6	55.4		
N of Valid	206	172	177	125	680		
N of Miss	5	3	1	6	15		

Response	6	8	10	12	Total
Never	3.4	4.6	8.5	8.7	6.0
Seldom	6.3	23.7	16.9	15.9	15.3
Sometimes	17.1	31.2	36.2	41.3	30.1
Often	35.1	25.4	26.0	26.2	28.6
Almost always	38.0	15.0	12.4	7.9	20.0
N of Valid	205	173	177	126	681
N of Miss	6	2	1	5	14

Table 41: How often do you feel that the school work you are assigned is meaningful and important?

Table 42: Putting them all together, what were your grades like last year?

Response	6	8	10	12	Total
Mostly F's	2.0	1.2	0.6	1.6	1.4
Mostly D's	3.0	1.8	6.4	3.2	3.6
Mostly C's	12.5	21.0	24.4	23.8	19.8
Mostly B's	33.0	35.9	36.0	42.9	36.4
Mostly A's	49.5	40.1	32.6	28.6	38.8
N of Valid	200	167	172	126	665
N of Miss	11	8	6	5	30

Table 43: How important do you think the things you are learning in school are going to be for your later life?

Response	6	8	10	12	Total
Very important	63.9	33.5	28.7	20.8	39.2
Quite important	21.2	33.5	23.6	28.8	26.3
Fairly important	9.6	20.2	27.5	28.8	20.5
Slightly important	4.3	9.8	16.3	18.4	11.4
Not at all important	1.0	2.9	3.9	3.2	2.6
N of Valid	208	173	178	125	684
N of Miss	3	2	0	6	11

Table 44: How interesting are most of your courses to you?

Response	6	8	10	12	Total
Very interesting and stimulating	23.3	9.8	6.7	7.2	12.6
Quite interesting	37.9	26.4	25.8	17.6	28.1
Fairly interesting	24.8	37.9	41.0	38.4	34.8
Slightly dull	7.3	17.2	19.7	24.0	16.1
Very dull	6.8	8.6	6.7	12.8	8.3
N of Valid	206	174	178	125	683
N of Miss	5	1	0	6	12

Table 45: During the LAST FOUR WEEKS how many whole days of school have you missed because you skipped or 'cut'?

Response	6	8	10	12	Total
None	80.8	80.3	74.9	56.2	74.7
1	9.9	9.2	8.6	17.4	10.7
2	6.4	4.0	8.0	11.6	7.1
3	2.5	2.9	3.4	4.1	3.1
4-5	0.5	3.5	2.9	8.3	3.3
6-10	0.0	0.0	2.3	2.5	1.0
11 or more	0.0	0.0	0.0	0.0	0.
N of Valid	203	173	175	121	67
N of Miss	8	2	3	10	23

Table 46: Think of your four best friends (the friends you feel closest to). In the past year (12 months), how many of your best friends have: participated in clubs, organizations or activities at school?

Response	6	8	10	12	Total	
0	12.4	5.8	12.7	16.9	11.6	
1	14.8	11.0	12.7	16.1	13.5	
2	22.0	23.1	15.6	27.4	21.6	
3	21.5	16.2	15.0	12.9	16.9	
4	29.2	43.9	43.9	26.6	36.2	
N of Valid	209	173	173	124	679	
N of Miss	2	2	5	7	16	

Response	6	8	10	12	Total
0	93.7	64.2	44.8	38.4	63.5
1	2.4	15.0	17.4	8.0	10.5
2	1.4	6.4	19.2	16.0	9.9
3	1.0	8.1	7.6	6.4	5.5
4	1.4	6.4	11.0	31.2	10.6
N of Valid	207	173	172	125	677
N of Miss	4	2	6	6	18

Table 47: Think of your four best friends (the friends you feel closest to). In the past year (12 months), how many of your best friends have: smoked cigarettes?

Table 48: Think of your four best friends (the friends you feel closest to). In the past year (12 months), how many of your best friends have: tried beer, wine or hard liquor (for example, vodka, whiskey, or gin) when their parents didn't know about it?

Response	6	8	10	12	Total
0	87.1	47.7	28.3	26.2	50.9
1	5.7	11.5	15.0	9.5	10.3
2	3.3	14.9	17.9	14.3	12.0
3	2.4	10.3	11.6	7.1	7.6
4	1.4	15.5	27.2	42.9	19.:
N of Valid	209	174	173	126	68
N of Miss	2	1	5	5	13

Table 49: Think of your four best friends (the friends you feel closest to). In the past year (12 months), how many of your best friends have: made a commitment to stay drug-free?

Response	6	8	10	12	Total	
0	5.8	15.8	30.1	35.7	20.1	
1	5.8	8.8	19.1	14.3	11.5	
2	5.3	10.5	9.2	19.0	10.2	
3	6.3	12.3	9.2	7.1	8.7	
4	76.7	52.6	32.4	23.8	49.4	
N of Valid	206	171	173	126	676	
N of Miss	5	4	5	5	19	

Response	6	8	10	12	Total	
0	97.6	87.2	64.7	50.8	78.0	
1	1.4	6.4	11.0	10.5	6.8	
2	0.5	2.3	10.4	12.1	5.6	
3	0.0	1.2	4.6	6.5	2.7	
4	0.5	2.9	9.2	20.2	6.9	
N of Valid	208	172	173	124	677	
N of Miss	3	3	5	7	18	

Table 50: Think of your four best friends (the friends you feel closest to). In the past year (12 months), how many of your best friends have: used marijuana?

Table 51: Think of your four best friends (the friends you feel closest to). In the past year (12 months), how many of your best friends have: tried to do well in school?

Response	6	8	10	12	Total
0	1.9	1.7	5.8	6.3	3.7
1	1.9	5.7	4.1	8.7	4.7
2	5.8	10.9	13.4	22.2	12.1
3	16.4	23.0	19.8	15.1	18.7
4	73.9	58.6	57.0	47.6	60.8
N of Valid	207	174	172	126	679
N of Miss	4	1	6	5	16

Table 52: Think of your four best friends (the friends you feel closest to). In the past year (12 months), how many of your best friends have: used LSD, cocaine, amphetamines, or other illegal drugs?

Response	6	8	10	12	Total
0	97.1	92.0	90.8	87.3	92.4
1	1.0	4.6	4.0	3.2	3.1
2	0.0	2.3	1.7	4.0	1.
3	1.4	0.0	0.6	1.6	(
4	0.5	1.1	2.9	4.0	
N of Valid	208	174	174	126	
N of Miss	3	1	4	5	

Response	6	8	10	12	Total
0	72.7	65.7	67.6	67.5	68.7
1	16.7	21.5	17.3	15.1	17.8
2	3.3	7.6	10.4	10.3	7.5
3	2.4	2.9	0.6	4.8	2.5
4	4.8	2.3	4.0	2.4	3.5
N of Valid	209	172	173	126	680
N of Miss	2	3	5	5	15

Table 53: Think of your four best friends (the friends you feel closest to). In the past year (12 months), how many of your best friends have: been suspended from school?

Table 54: Think of your four best friends (the friends you feel closest to). In the past year (12 months), how many of your best friends have: liked school?

Response 6	8	10	12	Total
0 20.7	32.6	38.5	42.4	32.3
1 7.2	11.6	12.6	14.4	11.0
2 21.2	23.3	18.4	20.8	20.9
3 23.1	14.5	13.8	11.2	16.3
4 27.9	18.0	16.7	11.2	19.4
N of Valid 208	172	174	125	679
N of Miss 3	3	4	6	16

Table 55: Think of your four best friends (the friends you feel closest to). In the past year (12 months), how many of your best friends have: carried a handgun?

Response	6	8	10	12	Total
0	96.1	89.7	91.4	88.8	91.9
1	3.4	6.9	5.2	4.8	5.0
2	0.5	1.7	0.0	1.6	0.
3	0.0	1.1	0.6	0.8	0
4	0.0	0.6	2.9	4.0	
N of Valid	207	174	174	125	
N of Miss	4	1	4	6	

Response	6	8	10	12	Total
0	98.6	94.8	89.0	77.8	91.3
1	1.0	4.0	6.4	11.1	5.0
2	0.0	0.6	0.6	4.0	1.0
3	0.5	0.0	1.2	2.4	0.9
4	0.0	0.6	2.9	4.8	
N of Valid	208	173	173	126	
N of Miss	3	2	5	5	

Table 56: Think of your four best friends (the friends you feel closest to). In the past year (12 months), how many of your best friends have: sold illegal drugs?

Table 57: Think of your four best friends (the friends you feel closest to). In the past year (12 months), how many of your best friends have: regularly attended religious services?

Response	6	8	10	12	Total	
0	16.5	14.5	15.1	21.8	16.6	
1	6.8	7.5	9.3	18.5	9.8	
2	11.7	14.5	19.2	17.7	15.4	
3	15.0	14.5	15.7	12.1	14.5	
4	50.0	49.1	40.7	29.8	43.7	
N of Valid	206	173	172	124	675	
N of Miss	5	2	6	7	20	

Table 58: Think of your four best friends (the friends you feel closest to). In the past year (12 months), how many of your best friends have: stolen or tried to steal a motor vehicle such as a car or motorcycle?

Response	6	8	10	12	Total
0	96.7	98.9	88.5	93.6	94.6
1	1.0	0.6	9.2	3.2	3.4
2	1.4	0.6	1.7	0.8	1
3	0.0	0.0	0.0	1.6	
4	1.0	0.0	0.6	0.8	
N of Valid	210	174	174	125	ľ
N of Miss	1	1	4	6	

Response	6	8	10	12	Total
0	91.9	84.5	79.8	71.4	83.2
1	6.7	13.2	13.3	18.3	12.2
2	0.0	1.7	5.2	6.3	2.9
3	0.5	0.0	0.0	1.6	0.4
4	1.0	0.6	1.7	2.4	1.3
N of Valid	210	174	173	126	683
N of Miss	1	1	5	5	12

Table 59: Think of your four best friends (the friends you feel closest to). In the past year (12 months), how many of your best friends have: been arrested?

Table 60: Think of your four best friends (the friends you feel closest to). In the past year (12 months), how many of your best friends have: dropped out of school?

Response	6	8	10	12	Total
0	95.7	93.1	87.9	75.0	89.3
1	2.4	5.2	8.0	17.7	7.3
2	1.0	0.6	2.3	5.6	2
3	0.0	0.6	0.6	0.8	
4	1.0	0.6	1.1	0.8	
N of Valid	210	174	174	124	
N of Miss	1	1	4	7	

Table 61: Think of your four best friends (the friends you feel closest to). In the past year (12 months), how many of your best friends have: been members of a gang?

Response	6	8	10	12	Total
0	84.7	82.1	78.7	85.7	82.7
1	4.3	5.8	4.0	4.0	4.5
2	5.3	3.5	7.5	3.2	5.0
3	2.9	2.3	2.9	0.8	2.3
4	2.9	6.4	6.9	6.3	5.
N of Valid	209	173	174	126	6
N of Miss	2	2	4	5	-

Response	6	8	10	12	Total
No or very little chance	86.6	68.4	54.0	56.5	68.1
Little chance	8.1	11.5	25.0	19.4	15.4
Some chance	2.4	12.6	15.3	12.1	10.1
Pretty good chance	1.4	5.7	2.3	5.6	3.5
Very good chance	1.4	1.7	3.4	6.5	2.9
N of Valid	209	174	176	124	683
N of Miss	2	1	2	7	12

Table 62: What are the chances you would be seen as cool if you: smoked cigarettes?

Table 63: What are the chances you would be seen as cool if you: worked hard at school?

Response	6	8	10	12	Total
No or very little chance	8.7	12.6	13.6	20.0	13.0
Little chance	6.3	20.1	22.2	20.0	16.4
Some chance	10.6	23.6	24.4	20.8	19.3
Pretty good chance	25.5	19.5	17.0	13.6	19.6
Very good chance	49.0	24.1	22.7	25.6	31.6
N of Valid	208	174	176	125	683
N of Miss	3	1	2	6	12

Table 64: What are the chances you would be seen as cool if you: began drinking alcoholic beverages regularly, that is, at least once or twice a month?

Response	6	8	10	12	Total
No or very little chance	85.1	55.7	36.6	45.6	57.9
Little chance	8.7	12.1	16.6	10.4	11.9
Some chance	3.4	20.1	24.0	28.8	17.6
Pretty good chance	1.4	7.5	13.7	7.2	7.2
Very good chance	1.4	4.6	9.1	8.0	5.4
N of Valid	208	174	175	125	682
N of Miss	3	1	3	6	13

Response	6	8	10	12	Total	
No or very little chance	15.9	14.4	17.7	17.6	16.3	
Little chance	7.7	12.6	14.9	12.0	11.6	
Some chance	16.3	20.1	22.9	23.2	20.2	
Pretty good chance	24.0	24.7	21.7	17.6	22.4	
Very good chance	36.1	28.2	22.9	29.6	29.5	
N of Valid	208	174	175	125	682	
N of Miss	3	1	3	6	13	

Table 65: What are the chances you would be seen as cool if you: defended someone who was being verbally abused at school?

Table 66: What are the chances you would be seen as cool if you: smoked marijuana?

Response	6	8	10	12	Total
No or very little chance	91.8	79.2	59.1	57.6	73.9
Little chance	5.3	9.2	16.5	12.0	10.4
Some chance	1.0	4.6	9.1	16.0	6.8
Pretty good chance	0.5	3.5	10.2	4.8	4.6
Very good chance	1.4	3.5	5.1	9.6	4.4
N of Valid	207	173	176	125	681
N of Miss	4	2	2	6	14

Table 67: What are the chances you would be seen as cool if you: carried a handgun?

Response	6	8	10	12	Total
No or very little chance	89.8	76.3	75.6	77.6	80.4
Little chance	4.9	9.2	9.7	8.0	7.8
Some chance	1.9	4.0	7.4	4.8	4.4
Pretty good chance	0.5	5.2	5.1	4.0	3.
Very good chance	2.9	5.2	2.3	5.6	
N of Valid	206	173	176	125	
N of Miss	5	2	2	6	

Response	6	8	10	12	Total	
No or very little chance	23.3	37.9	36.0	36.8	32.8	
Little chance	15.0	18.4	17.7	21.6	17.8	
Some chance	17.5	17.8	21.7	20.0	19.1	
Pretty good chance	16.0	15.5	13.1	9.6	14.0	
Very good chance	28.2	10.3	11.4	12.0	16.3	
N of Valid	206	174	175	125	680	
N of Miss	5	1	3	6	15	

Table 68: What are the chances you would be seen as cool if you: regularly volunteered to do community service?

Response	6	8	10	12	Total
Never	100.0	93.7	79.8	57.1	85.3
10 or younger	0.0	1.1	2.2	3.2	1.5
11	0.0	1.7	1.7	0.8	1.0
12	0.0	2.3	1.1	3.2	1.5
13	0.0	1.1	2.2	6.3	2.0
14	0.0	0.0	6.2	4.8	2.5
15	0.0	0.0	5.1	8.7	2.9
16	0.0	0.0	1.1	10.3	2.2
17 or older	0.0	0.0	0.6	5.6	1.2
N of Valid	208	175	178	126	687
N of Miss	3	0	0	5	8

Table 69: How old were you when you first: smoked marijuana?

Response	6	8	10	12	Total
Never	91.3	63.8	49.7	37.0	63.5
10 or younger	6.3	14.9	20.3	15.7	13.9
11	2.4	6.9	5.6	3.1	4.5
12	0.0	8.6	2.8	8.7	4.5
13	0.0	4.6	6.2	11.0	4.8
14	0.0	1.1	6.8	7.1	3.4
15	0.0	0.0	6.8	6.3	2.9
16	0.0	0.0	1.7	7.9	1.9
17 or older	0.0	0.0	0.0	3.1	0.6
N of Valid	207	174	177	127	685
N of Miss	4	1	1	4	10

Table 70: How old were you when you first: smoked a cigarette, even just a puff?

Table 71: How old were you when you first: had	ad more than a sip or two of beer, wi	vine or hard liquor (for example, v	vodka, whiskey, or gin)?
--	---------------------------------------	-------------------------------------	--------------------------

Response	6	8	10	12	Total		
Never	81.3	49.7	29.9	26.8	49.9		
10 or younger	10.6	16.2	17.5	12.6	14.2		
11	7.7	6.4	6.2	3.1	6.1		
12	0.5	12.1	6.2	6.3	6.0		
13	0.0	12.1	8.5	11.0	7.3		
14	0.0	2.3	11.9	11.0	5.7		
15	0.0	1.2	14.1	13.4	6.4		
16	0.0	0.0	4.5	11.8	3.4		
17 or older	0.0	0.0	1.1	3.9	1.0		
N of Valid	208	173	177	127	685		
N of Miss	3	2	1	4	10		

Response	6	8	10	12	Total
Never	98.1	84.0	69.1	62.2	80.3
10 or younger	0.5	1.7	2.8	1.6	1.6
11	1.0	1.1	1.1	0.8	1.0
12	0.5	1.7	2.2	2.4	1.6
13	0.0	9.1	6.7	6.3	5.2
14	0.0	2.3	5.6	0.8	2.2
15	0.0	0.0	10.1	8.7	4.2
16	0.0	0.0	2.2	8.7	2.2
17 or older	0.0	0.0	0.0	8.7	1.6
N of Valid	207	175	178	127	687
N of Miss	4	0	0	4	8

Table 72: How old were you when you first: began drinking alcoholic beverages regularly, that is, at least once or twice a month?

Response	6	8	10	12	Total
Never	100.0	100.0	100.0	100.0	100.0
10 or younger	0.0	0.0	0.0	0.0	0.0
11	0.0	0.0	0.0	0.0	0.0
12	0.0	0.0	0.0	0.0	0.0
13	0.0	0.0	0.0	0.0	0.0
14	0.0	0.0	0.0	0.0	0.0
15	0.0	0.0	0.0	0.0	0.0
16	0.0	0.0	0.0	0.0	0.0
17 or older	0.0	0.0	0.0	0.0	0.0
N of Valid	208	174	178	124	684
N of Miss	3	1	0	7	11

Table 73: How old were you when you first: used phenoxydine (pox, px, breeze)?

Response	6	8	10	12	Total
Never	87.0	88.0	79.2	74.6	83.0
10 or younger	7.2	2.9	5.6	4.8	5.2
11	5.3	2.9	1.7	2.4	3.2
12	0.5	1.7	3.4	3.2	2.0
13	0.0	4.0	3.4	4.8	2.8
14	0.0	0.6	3.9	4.0	1.9
15	0.0	0.0	2.8	4.0	1.5
16	0.0	0.0	0.0	2.4	0.4
17 or older	0.0	0.0	0.0	0.0	0.0
N of Valid	208	175	178	126	687
N of Miss	3	0	0	5	8

Table 74: How old were you when you first: got suspended from school?

Response	6	8	10	12	Total
Never	97.1	97.1	94.9	88.2	94.9
10 or younger	1.4	0.0	0.6	0.0	0.6
11	1.4	0.0	0.6	1.6	0.9
12	0.0	0.0	0.6	0.0	0.1
13	0.0	1.7	1.1	1.6	1.
14	0.0	1.1	0.0	3.1	0.9
15	0.0	0.0	1.7	2.4	0.
16	0.0	0.0	0.6	1.6	0.4
17 or older	0.0	0.0	0.0	1.6	0.
N of Valid	209	175	175	127	68
N of Miss	2	0	3	4	9

Response	6	8	10	12	Total
Never	97.6	94.9	94.4	93.7	95.3
10 or younger	0.5	0.0	2.3	1.6	1.0
11	1.9	0.6	0.0	0.0	0.7
12	0.0	1.1	0.0	0.8	0.4
13	0.0	2.3	0.0	0.8	0.7
14	0.0	1.1	0.6	0.8	0.6
15	0.0	0.0	2.3	1.6	0.9
16	0.0	0.0	0.6	0.8	0.3
17 or older	0.0	0.0	0.0	0.0	0.0
N of Valid	206	175	177	126	684
N of Miss	5	0	1	5	11

Table 76: How old were you when you first: carried a handgun?

Table 77: How old were you when you first: attacked someone with the idea of seriously hu	irting them?
---	--------------

Response	6	8	10	12	Total
Never	83.7	80.9	76.3	74.8	79.4
10 or younger	9.6	1.2	7.3	5.5	6.1
11	5.8	2.9	2.3	3.1	3.6
12	1.0	4.6	2.3	3.1	2.
13	0.0	7.5	2.8	0.8	2
14	0.0	2.3	3.4	3.1	
15	0.0	0.6	4.0	2.4	
16	0.0	0.0	1.1	3.9	
17 or older	0.0	0.0	0.6	3.1	
N of Valid	208	173	177	127	
N of Miss	3	2	1	4	

Response	6	8	10	12	Total
Never	96.1	92.0	91.0	92.1	93.0
10 or younger	2.4	1.7	2.2	0.8	1.9
11	1.5	1.1	0.6	0.0	0
12	0.0	0.6	1.1	1.6	(
13	0.0	4.0	2.2	0.8	
14	0.0	0.6	1.7	1.6	
15	0.0	0.0	1.1	0.8	
16	0.0	0.0	0.0	2.4	
17 or older	0.0	0.0	0.0	0.0	
N of Valid	206	175	178	126	
N of Miss	5	0	0	5	

Table 78: How old were you when you first: belonged to a gang?

Table 79: How wrong do you think it is for someone your age to: take a handgun to school?

Response	6	8	10	12	Total
Very wrong	91.9	81.6	85.4	88.9	87.0
Wrong	7.2	14.4	13.5	7.1	10.6
A little bit wrong	1.0	2.3	0.6	2.4	1
Not wrong at all	0.0	1.7	0.6	1.6	
N of Valid	209	174	178	126	
N of Miss	2	1	0	5	

Table 80: How wrong do you think it is for someone your age to: steal anything worth more than \$5?

Response	6	8	10	12	Total
Very wrong	70.8	51.7	49.2	66.4	59.6
Wrong	23.9	37.9	33.3	26.4	30.4
A little bit wrong	5.3	8.6	13.6	7.2	8.6
Not wrong at all	0.0	1.7	4.0	0.0	1.5
N of Valid	209	174	177	125	685
N of Miss	2	1	1	6	10

Response	6	8	10	12	Total
Very wrong	53.1	36.6	40.1	53.2	45.6
Wrong	30.0	37.2	32.8	28.6	32.3
A little bit wrong	13.5	20.9	20.3	15.1	17.4
Not wrong at all	3.4	5.2	6.8	3.2	4.7
N of Valid	207	172	177	126	682
N of Miss	4	3	1	5	13

Table 81: How wrong do you think it is for someone your age to: pick a fight with someone?

Table 82: How wrong do you think it is for someone your age to: attack someone with the idea of seriously hurting them?

Response	6	8	10	12	Total
Very wrong	79.4	69.4	59.6	64.3	69.0
Wrong	13.9	17.9	25.8	18.3	18.8
A little bit wrong	4.3	8.7	9.6	12.7	8.3
Not wrong at all	2.4	4.0	5.1	4.8	3.9
N of Valid	209	173	178	126	686
N of Miss	2	2	0	5	9

Table 83: How wrong do you think it is for someone your age to: stay away from school all day when their parents think they are at school?

Response	6	8	10	12	Total		
Very wrong	85.2	61.5	43.3	50.0	61.9		
Wrong	11.4	23.6	25.8	25.4	20.8		
A little bit wrong	2.9	12.1	24.7	18.3	13.7		
Not wrong at all	0.5	2.9	6.2	6.3	3.6		
N of Valid	210	174	178	126	688		
N of Miss	1	1	0	5	7		

Table 84: How wrong do you think it is for someone your age to: drink beer, wine or hard liquor (for example, vodka, whiskey, or gin) regularly?

Response	6	8	10	12	Total	
Very wrong	91.8	58.6	37.6	40.8	60.0	
Wrong	4.3	16.7	22.5	18.4	14.7	
A little bit wrong	3.8	17.8	27.5	29.6	18.2	
Not wrong at all	0.0	6.9	12.4	11.2	7.0	
N of Valid	208	174	178	125	685	
N of Miss	3	1	0	6	10	

Table 85: How wrong do you think it is for someone your age to: smoke cigarettes?

Response	6	8	10	12	Total		
Very wrong	90.4	64.9	44.9	37.3	62.4		
Wrong	7.2	17.8	27.5	24.6	18.4		
A little bit wrong	2.4	11.5	18.0	25.4	13.0		
Not wrong at all	0.0	5.7	9.6	12.7	6.3		
N of Valid	208	174	178	126	686		
N of Miss	3	1	0	5	9		

Table 86: How wrong do you think it is for someone your age to: smoke marijuana?

Response	6	8	10	12	Total
Very wrong	96.6	88.5	69.1	54.4	79.6
Wrong	2.4	6.9	15.2	23.2	10.7
A little bit wrong	0.5	2.9	9.6	8.8	5.0
Not wrong at all	0.5	1.7	6.2	13.6	4.7
N of Valid	206	174	178	125	6
N of Miss	5	1	0	6	

Response	6	8	10	12	Total
Very wrong	98.1	97.1	90.4	90.3	94.4
Wrong	1.4	2.3	5.1	7.3	3.7
A little bit wrong	0.0	0.0	1.7	1.6	0.7
Not wrong at all	0.5	0.6	2.8	0.8	1.:
N of Valid	209	174	177	124	6
N of Miss	2	1	1	7	

Table 87: How wrong do you think it is for someone your age to: use LSD, cocaine, amphetamines or another illegal drug?

Table 88: At school during the past 12 months, did you receive help from the resource teacher, speech therapist or other special education teacher?

Response	6	8	10	12	Total	
No	86.1	86.5	85.7	88.7	86.6	
Yes	13.9	13.5	14.3	11.3	13.4	
N of Valid	194	156	168	115	633	
N of Miss	17	19	10	16	62	

Table 89: How many times have you done the following things? done what feels good no matter what.

Response	6	8	10	12	Total	
Never	47.5	32.2	22.7	22.2	32.4	
I've done it, but not in the past year	17.3	21.6	13.1	10.3	16.0	
Less than once a month	8.4	14.6	11.4	7.9	10.7	
About once a month	6.4	8.8	10.8	15.1	9.8	
2 or 3 times a month	5.0	8.8	14.2	14.3	10.1	
Once a week or more	15.3	14.0	27.8	30.2	21.0	
N of Valid	202	171	176	126	675	
N of Miss	9	4	2	5	20	

Response	6	8	10	12	Total
Never	66.3	45.9	42.0	57.9	53.4
I've done it, but not in the past year	20.7	26.7	30.1	22.2	24.9
Less than once a month	5.3	9.9	10.8	6.3	8.1
About once a month	2.4	7.6	7.4	6.3	5.7
2 or 3 times a month	2.4	4.7	6.8	3.2	4.3
Once a week or more	2.9	5.2	2.8	4.0	3.7
N of Valid	208	172	176	126	682
N of Miss	3	3	2	5	13

Table 90: How many times have you done the following things? done something dangerous because someone dared you to do it.

Table 91: How many times have you done the following things? done crazy things even if they are a little dangerous.

Response	6	8	10	12	Total	
Never	54.5	34.9	25.0	35.7	38.5	
I've done it, but not in the past year	25.4	22.1	25.6	21.4	23.9	
Less than once a month	5.7	14.0	13.1	13.5	11.1	
About once a month	4.3	4.7	11.9	12.7	7.9	
2 or 3 times a month	2.9	10.5	12.5	9.5	8.5	
Once a week or more	7.2	14.0	11.9	7.1	10.1	
N of Valid	209	172	176	126	683	
N of Miss	2	3	2	5	12	

Response	6	8	10	12	Total
Never	91.9	93.1	91.5	93.7	92.4
1 to 2 times	7.1	2.9	6.3	5.6	5.5
3 to 5 times	1.0	2.9	1.7	0.8	1.0
6 to 9 times	0.0	1.1	0.6	0.0	0.
10 to 19 times	0.0	0.0	0.0	0.0	0
20 to 29 times	0.0	0.0	0.0	0.0	(
30 to 39 times	0.0	0.0	0.0	0.0	
40+ times	0.0	0.0	0.0	0.0	
N of Valid	210	175	176	126	
N of Miss	1	0	2	5	

Table 92: How many times in the past year (12 months) have you: been suspended from school?

Response	6	8	10	12	Total
Never	98.1	95.4	93.8	92.9	95.3
1 to 2 times	1.4	3.4	2.3	2.4	2.3
3 to 5 times	0.5	0.6	1.1	0.8	0.7
6 to 9 times	0.0	0.0	0.6	0.0	0.
10 to 19 times	0.0	0.0	0.0	1.6	0.3
20 to 29 times	0.0	0.0	1.1	0.0	0.3
30 to 39 times	0.0	0.0	0.0	0.0	0.0
40+ times	0.0	0.6	1.1	2.4	0.9
N of Valid	209	174	176	126	68
N of Miss	2	1	2	5	10

Table 93: How many times in the past year (12 months) have you: carried a handgun?

Response	6	8	10	12	Total
Never	100.0	98.9	94.9	95.1	97.5
1 to 2 times	0.0	0.6	1.7	1.6	0.9
3 to 5 times	0.0	0.0	1.1	0.8	0.4
6 to 9 times	0.0	0.0	0.0	0.0	0.0
10 to 19 times	0.0	0.0	0.6	0.0	0.1
20 to 29 times	0.0	0.6	1.7	0.0	0.6
30 to 39 times	0.0	0.0	0.0	0.8	0.1
40+ times	0.0	0.0	0.0	1.6	0.3
N of Valid	209	174	175	123	681
N of Miss	2	1	3	8	14

Table 94: How many times in the past year (12 months) have you: sold illegal drugs?

Response	6	8	10	12	Total
Never	98.6	97.7	96.0	98.4	97.7
1 to 2 times	1.4	2.3	2.3	1.6	1.9
3 to 5 times	0.0	0.0	1.1	0.0	0.3
6 to 9 times	0.0	0.0	0.6	0.0	0.1
10 to 19 times	0.0	0.0	0.0	0.0	0.0
20 to 29 times	0.0	0.0	0.0	0.0	0.0
30 to 39 times	0.0	0.0	0.0	0.0	0.0
40+ times	0.0	0.0	0.0	0.0	0.0
N of Valid	208	174	175	125	682
N of Miss	3	1	3	6	13

Table 95: How many times in the past year (12 months) have you: stolen or tried to steal a motor vehicle such as a car or motorcycle?

Response	6	8	10	12	Total	
Never 20	0.0	14.3	22.2	27.0	20.4	
1 to 2 times 28	8.1	24.0	20.5	23.0	24.2	
3 to 5 times 10	6.7	24.0	13.1	12.7	16.9	
6 to 9 times 12	1.9	6.9	12.5	10.3	10.5	
10 to 19 times 6	6.2	8.0	8.0	4.0	6.7	
20 to 29 times 4	4.3	7.4	4.5	4.0	5.1	
30 to 39 times	2.9	1.1	3.4	2.4	2.5	
40+ times 10	0.0	14.3	15.9	16.7	13.8	
N of Valid 2	210	175	176	126	687	
N of Miss	1	0	2	5	8	

Table 96: How many times in the past year (12 months) have you: participated in clubs, organizations or activities at school?

Response	6	8	10	12	Total
Never	97.6	97.7	95.5	95.2	96.6
1 to 2 times	1.9	2.3	4.5	4.0	3.1
3 to 5 times	0.0	0.0	0.0	0.8	0.
6 to 9 times	0.5	0.0	0.0	0.0	0
10 to 19 times	0.0	0.0	0.0	0.0	
20 to 29 times	0.0	0.0	0.0	0.0	
30 to 39 times	0.0	0.0	0.0	0.0	
40+ times	0.0	0.0	0.0	0.0	
N of Valid	209	174	176	126	
N of Miss	2	1	2	5	

Table 97: How many times in the past year (12 months) have you: been arrested?

Response	6	8	10	12	Total	
Never	25.7	30.1	28.0	29.6	28.1	
1 to 2 times	30.5	28.9	18.3	20.8	25.2	
3 to 5 times	15.7	13.9	13.1	14.4	14.3	
6 to 9 times	10.5	8.7	16.0	11.2	11.6	
10 to 19 times	6.2	5.2	12.6	4.8	7.3	
20 to 29 times	5.2	7.5	5.7	4.8	5.9	
30 to 39 times	0.5	1.2	1.7	4.8	1.8	
40+ times	5.7	4.6	4.6	9.6	5.9	
N of Valid	210	173	175	125	683	
N of Miss	1	2	3	6	12	

Table 98: How many times in the past year (12 months) have you: done extra work on your own for school?

Response	6	8	10	12	Total	
Never	85.6	82.3	83.4	83.3	83.8	

Table 99: How many times in the past year (12 months) have you: attacked someone with the idea of seriously hurting them?

(cop of loc	•	Ũ			. o ca.
Never	85.6	82.3	83.4	83.3	83.8
1 to 2 times	11.5	13.7	10.9	10.3	11.7
3 to 5 times	1.9	2.3	1.7	2.4	2.0
6 to 9 times	0.5	1.7	2.3	0.0	1.2
10 to 19 times	0.0	0.0	1.1	2.4	0.7
20 to 29 times	0.0	0.0	0.0	0.0	0.0
30 to 39 times	0.0	0.0	0.6	0.0	0.1
40+ times	0.5	0.0	0.0	1.6	0.4
N of Valid	209	175	175	126	685
N of Miss	2	0	3	5	10

Response	6	8	10	12	Total
Never	100.0	93.7	89.8	84.1	92.8
1 to 2 times	0.0	4.0	7.4	8.7	4.5
3 to 5 times	0.0	1.7	1.7	3.2	1.5
6 to 9 times	0.0	0.6	0.6	2.4	0.7
10 to 19 times	0.0	0.0	0.6	0.8	0.3
20 to 29 times	0.0	0.0	0.0	0.0	0.
30 to 39 times	0.0	0.0	0.0	0.8	0.1
40+ times	0.0	0.0	0.0	0.0	0.
N of Valid	207	175	176	126	68
N of Miss	4	0	2	5	1

Table 100: How many times in the past year (12 months) have you: been drunk or high at school?

Table 101: How many	times in the pa	st year (12	2 months)	have you:	volunteered to do	community service	e?

Response	6	8	10	12	Total	
Never	42.3	56.3	59.4	57.6	53.1	
1 to 2 times	31.3	23.0	14.3	14.4	21.7	
3 to 5 times	9.6	8.0	11.4	8.8	9.5	
6 to 9 times	8.7	7.5	6.3	1.6	6.5	
10 to 19 times	2.4	3.4	2.9	9.6	4.1	
20 to 29 times	1.4	0.0	1.7	2.4	1.3	
30 to 39 times	1.4	0.0	2.3	1.6	1.3	
40+ times	2.9	1.7	1.7	4.0	2.5	
N of Valid	208	174	175	125	682	
N of Miss	3	1	3	6	13	

Response	6	8	10	12	Total
Never	100.0	100.0	100.0	99.2	99.9
1 to 2 times	0.0	0.0	0.0	0.8	
3 to 5 times	0.0	0.0	0.0	0.0	
6 to 9 times	0.0	0.0	0.0	0.0	
10 to 19 times	0.0	0.0	0.0	0.0	
20 to 29 times	0.0	0.0	0.0	0.0	
30 to 39 times	0.0	0.0	0.0	0.0	
40+ times	0.0	0.0	0.0	0.0	
N of Valid	208	175	175	126	
N of Miss	3	0	3	5	

Table 102: How many times in the past year (12 months) have you: taken a handgun to school?

Table 103: Are you currently on probation, or assigned a probation officer with Juvenile Court?

Response	6	8	10	12	Total
No	97.6	98.3	98.9	93.5	97.4
Yes	2.4	1.7	1.1	6.5	2
N of Valid	206	175	177	124	
N of Miss	5	0	1	7	

Table 104: Have you ever belonged to a gang?

Response	6	8	10	12	Total
No	92.2	89.1	88.6	88.7	89.9
No, but would like to	1.5	0.6	1.7	1.6	1.3
Yes, in the past	4.4	4.6	2.9	4.0	4.0
Yes, belong now	1.0	5.7	6.3	4.0	4.1
Yes, but would like to get out	1.0	0.0	0.6	1.6	0
N of Valid	206	175	175	124	6
N of Miss	5	0	3	7	15

Table 105: If you have ever belonged to a gang, did that gang have a name?

Response	6	8	10	12	Total
No	6.3	4.0	6.9	18.9	8.1
Yes	5.3	10.9	11.0	8.2	8.7
I have never belonged to a gang	88.4	85.1	82.1	73.0	83.2
N of Valid	207	175	173	122	677
N of Miss	4	0	5	9	18

Table 106: You're looking at CD's in a music store with a friend. You look up and see her slip a CD under her coat. She smiles and says 'Which one do you want? Go ahead, take it while nobody's around.' There is nobody in sight, no employees and no other customers. What would you do now?

Response	6	8	10	12	Total	
Ignore her	13.2	19.1	24.9	35.5	21.8	
Grab a CD and leave the store	2.5	12.1	14.5	6.5	8.8	
Tell her to put the CD back	67.6	36.4	31.2	37.1	44.7	
Act like it is a joke, and ask her to put	16.7	32.4	29.5	21.0	24.8	
the CD back						
N of Valid	204	173	173	124	674	
N of Miss	7	2	5	7	21	

Table 107: You are visiting another part of town, and you don't know any of the people your age there. You are walking down the street, and some teenager you don't know is walking toward you. He is about your size, and as he is about to pass you, he deliberately bumps into you and you almost lose your balance. What would you say or do?

Response	6	8	10	12	Total	
Push the person back	17.9	17.9	14.5	17.9	17.0	
Say 'Excuse me' and keep on walking	44.9	34.7	45.9	54.5	44.3	
Say 'Watch where you are going' and	33.8	39.9	27.3	20.3	31.3	
keep on walking						
Swear at the person and walk away	3.4	7.5	12.2	7.3	7.4	
N of Valid	207	173	172	123	675	
N of Miss	4	2	6	8	20	

Table 108: You are at a party at someone's house, and one of your friends offers you a drink containing alcohol. What would you say or do?

Response	6	8	10	12	Total	
Drink it	1.9	27.0	37.4	40.0	24.3	
Tell your friend, 'No thanks, I don't drink'	50.2	33.3	27.0	21.7	34.8	
and suggest that you and your friend go						
and do something else						
Just say, 'No thanks' and walk away	31.4	27.6	25.3	30.8	28.7	
Make up a good excuse, tell your friend	16.4	12.1	10.3	7.5	12.1	
you had something else to do, and leave						
N of Valid	207	174	174	120	675	
N of Miss	4	1	4	11	20	

Table 109: It's 8:00 on a weeknight and you are about to go over to a friend's home when your mother asks you where you are going. You say 'Oh, just going to go hang out with some friends.' She says, 'No, you'll just get into trouble if you go out. Stay home tonight.' What would you do now?

Response	6	8	10	12	Total	
Leave the house anyway	3.4	7.5	11.6	8.2	7.4	
Explain what you are going to do with	59.2	64.9	63.0	64.8	62.7	
your friends, tell her when you will get						
home, and ask if you can go out						
Not say anything and start watching TV	33.5	17.2	14.5	18.9	21.8	
Get into an argument with her	3.9	10.3	11.0	8.2	8.1	
N of Valid	206	174	173	122	675	
N of Miss	5	1	5	9	20	

Table 110: How often do you attend religious services or activities?

Response	6	8	10	12	Total		
Never	7.4	8.1	9.2	13.9	9.2		
Rarely	11.8	16.2	16.7	18.9	15.5		
1-2 Times a Month	11.8	13.9	14.4	19.7	14.4		
About Once a Week or More	69.1	61.8	59.8	47.5	60.9		
N of Valid	204	173	174	122	673		
N of Miss	7	2	4	9	22		

Table 111: I do the opposite of what people tell me, just to get them mad.

Response	6	8	10	12	Total
Very False	51.7	32.6	36.6	43.4	41.5
Somewhat False	27.3	33.1	29.7	25.4	29.0
Somewhat True	18.2	29.1	29.1	28.7	25.6
Very True	2.9	5.2	4.7	2.5	3.9
N of Valid	209	172	172	122	675
N of Miss	2	3	6	9	20

Table 112: I like to see how much I can get away with.

Response	6	8	10	12	Total
Very False	58.5	34.1	31.8	36.9	41.5
Somewhat False	19.8	27.2	23.7	23.0	23.3
Somewhat True	18.8	29.5	34.1	32.8	28.0
Very True	2.9	9.2	10.4	7.4	7.3
N of Valid	207	173	173	122	675
N of Miss	4	2	5	9	20

Table 113: I ignore rules that get in my way.

Response	6	8	10	12	Total		
Very False	62.0	39.9	33.1	40.3	45.1		
Somewhat False	23.1	26.6	33.7	26.1	27.2		
Somewhat True	13.5	25.4	26.7	25.2	22.0		
Very True	1.4	8.1	6.4	8.4	5.7		
N of Valid	208	173	172	119	672		
N of Miss	3	2	6	12	23		

Table 114: I think sometimes it's okay to cheat at school.

Response	6	8	10	12	Total	
NO!	77.3	36.6	16.7	21.3	41.2	
no	15.9	30.8	27.0	34.4	25.9	
yes	6.8	27.9	46.6	36.1	27.7	
YES!	0.0	4.7	9.8	8.2	5.2	
N of Valid	207	172	174	122	675	
N of Miss	4	3	4	9	20	

Table 115: It is important to think before you act.

Response	6	8	10	12	Total
NO!	2.5	2.3	3.4	2.5	2.7
no	2.9	4.0	5.2	4.2	4.0
yes	26.0	37.9	42.5	40.0	35.9
YES!	68.6	55.7	48.9	53.3	57.4
N of Valid	204	174	174	120	672
N of Miss	7	1	4	11	23

Table 116: Sometimes I think that life is not worth it.

Response	6	8	10	12	Total
NO!	60.0	48.0	42.4	44.9	49.7
no	24.4	21.4	25.6	23.7	23.8
yes	12.2	22.5	20.9	20.3	18.6
YES!	3.4	8.1	11.0	11.0	7.9
N of Valid	205	173	172	118	668
N of Miss	6	2	6	13	27

Table 117: At times I think I am no good at all.

Response	6	8	10	12	Total
NO!	36.6	35.5	29.5	37.8	34.7
no	31.2	26.2	21.4	21.8	25.7
yes	22.9	25.0	35.3	25.2	27.1
YES!	9.3	13.4	13.9	15.1	12.6
N of Valid	205	172	173	119	669
N of Miss	6	3	5	12	26

Table 118: All in all, I am inclined to think that I am a failure.

Response	6	8	10	12	Total
NO!	53.7	55.2	44.8	50.4	51.2
no	28.1	21.3	34.9	30.3	28.4
yes	14.8	16.7	14.0	16.0	15.3
YES!	3.4	6.9	6.4	3.4	5.1
N of Valid	203	174	172	119	668
N of Miss	8	1	6	12	27

Table 119: In the past year, have you felt depressed or sad MOST days, even if you felt okay sometimes?

Response	6	8	10	12	Total	
NO! 32	2.2	30.1	15.0	24.2	25.7	
no 20	0.8	17.9	26.0	20.8	21.4	
yes 35	5.6	28.9	31.8	30.8	32.0	
YES! 1:	1.4	23.1	27.2	24.2	20.8	
N of Valid 2	202	173	173	120	668	
N of Miss	9	2	5	11	27	

Table 120: It is all right to beat up people if they start the fight.

Response	6	8	10	12	Total
NO!	51.2	28.3	20.7	22.7	32.4
no	20.8	12.7	24.1	17.6	19.0
yes	15.9	28.3	27.0	26.1	23.8
YES!	12.1	30.6	28.2	33.6	24.8
N of Valid	207	173	174	119	673
N of Miss	4	2	4	12	22

Table 121: I think it is okay to take something without asking if you can get away with it.

Response	6	8	10	12	Total
NO!	82.6	58.7	44.8	56.8	62.2
no	14.0	33.7	42.4	32.2	29.6
yes	3.4	5.8	9.3	8.5	6.4
YES!	0.0	1.7	3.5	2.5	1.8
N of Valid	207	172	172	118	669
N of Miss	4	3	6	13	26

Table 122: Sometimes we don't know what we will do as adults, but we may have an idea. Please answer how true these statements may be for you. WHEN I AM AN ADULT I WILL: smoke cigarettes.

Response	6	8	10	12	Total
NO!	87.2	73.6	67.6	66.9	75.0
no	9.4	18.4	18.5	16.5	15.4
yes	3.0	6.3	10.4	12.4	7.5
YES!	0.5	1.7	3.5	4.1	2.2
N of Valid	203	174	173	121	671
N of Miss	8	1	5	10	24

Table 123: Sometimes we don't know what we will do as adults, but we may have an idea. Please answer how true these statements may be for you. WHEN I AM AN ADULT I WILL: drink beer, wine, or liquor.

Response	6	8	10	12	Total
NO!	75.5	39.1	28.9	36.7	46.9
no	13.0	21.8	20.2	16.7	17.8
yes	10.5	31.0	33.5	35.0	26.2
YES!	1.0	8.0	17.3	11.7	9.0
N of Valid	200	174	173	120	667
N of Miss	11	1	5	11	28

Table 124: Sometimes we don't know what we will do as adults, but we may have an idea. Please answer how true these statements may be for you. WHEN I AM AN ADULT I WILL: smoke marijuana.

Response	6	8	10	12	Total
NO!	96.0	90.2	74.6	73.3	84.8
no	2.5	8.1	18.5	19.2	11.1
yes	1.0	0.0	4.0	3.3	2.0
YES!	0.5	1.7	2.9	4.2	2.1
N of Valid	200	173	173	120	666
N of Miss	11	2	5	11	29

Table 125: Sometimes we don't know what we will do as adults, but we may have an idea. Please answer how true these statements may be for you. WHEN I AM AN ADULT I WILL: use LSD, cocaine, amphetamines or another illegal drug.

Response	6	8	10	12	Total
NO!	97.5	96.0	91.4	90.0	94.2
no	2.0	4.0	8.0	8.3	5
yes	0.0	0.0	0.0	0.8	
YES!	0.5	0.0	0.6	0.8	
N of Valid	202	173	174	120	
N of Miss	9	2	4	11	

Table 126: How much do you think people risk harming themselves (physically or in other ways) if they: smoked one or more packs of cigarettes per day?

Response	6	8	10	12	Total		
No risk	11.8	7.5	4.6	11.6	8.8		
Slight risk	4.9	9.2	9.8	9.1	8.0		
Moderate risk	20.2	23.6	20.2	19.0	20.9		
Great risk	63.1	59.8	65.3	60.3	62.3		
N of Valid	203	174	173	121	671		
N of Miss	8	1	5	10	24		

Table 127: How much do you think people risk harming themselves (physically or in other ways) if they: try marijuana once or twice?

Response	õ 8	10	12	Total
No risk 13.2	2 14.4	15.0	24.2	15.9
Slight risk 19.6	5 28.2	28.3	31.7	26.2
Moderate risk 26.5	5 25.3	24.9	14.2	23.5
Great risk 40.7	7 32.2	31.8	30.0	34.3
N of Valid 204	174	173	120	671
N of Miss 7	7 1	5	11	24

Table 128: How much do you think people risk harming themselves (physically or in other ways) if they: smoke marijuana regularly?

Response	6	8	10	12	Total	
No risk 11.	8 9).5	9.9	11.8	10.7	
Slight risk 4.	1 2	2.4	5.8	13.4	5.8	
Moderate risk 6.	7 15	.4	18.1	19.3	14.2	
Great risk 77.	4 72	2.8	66.1	55.5	69.3	
N of Valid 19	5 1	69	171	119	654	
N of Miss 1	6	6	7	12	41	

Table 129: How much do you think people risk harming themselves (physically or in other ways) if they: take one or two drinks of an alcoholic beverage (beer, wine, liquor) nearly every day?

Response	6	8	10	12	Total	
No risk	10.8	15.0	14.4	14.0	13.4	
Slight risk	21.7	24.3	25.9	28.9	24.7	
Moderate risk	26.1	29.5	26.4	24.0	26.7	
Great risk	41.4	31.2	33.3	33.1	35.2	
N of Valid	203	173	174	121	671	
N of Miss	8	2	4	10	24	

Table 130: How much do you think people risk harming themselves (physically or in other ways) if they: have five or more drinks once or twice each weekend?

Response	6	8	10	12	Total	
No risk	11.3	9.8	12.6	16.5	12.2	
Slight risk	9.3	15.0	13.8	17.4	13.4	
Moderate risk	22.1	27.2	23.6	25.6	24.4	
Great risk	57.4	48.0	50.0	40.5	50.0	
N of Valid	204	173	174	121	672	
N of Miss	7	2	4	10	23	

Table 131: On how many occasions have you had alcoholic beverages (beer, wine or hard liquor) to drink in your lifetime - more than just a few sips?

Response 6	8	10	12	Total	
0 81.6	55.5	35.6	37.2	55.0	
1-2 12.6	17.3	20.7	14.0	16.2	
3-5 3.9	11.6	10.9	14.0	9.5	
6-9 1.0	4.6	10.3	5.8	5.2	
10-19 0.5	4.6	9.8	9.1	5.5	
20-39 0.0	2.3	4.6	5.0	2.7	
40+ 0.5	4.0	8.0	14.9	5.9	
N of Valid 206	173	174	121	674	
N of Miss 5	2	4	10	21	

Response	6	8	10	12	Total
0	98.5	81.9	72.3	65.3	81.5
1-2	1.0	9.9	17.9	15.7	10.3
3-5	0.5	2.3	4.6	8.3	3.4
6-9	0.0	4.1	2.3	5.0	2.5
10-19	0.0	0.0	0.6	3.3	0.7
20-39	0.0	0.6	0.6	2.5	0.7
40+	0.0	1.2	1.7	0.0	0.7
N of Valid	205	171	173	121	670
N of Miss	6	4	5	10	25

Table 132: On how many occasions have you had beer, wine or hard liquor to drink during the past 30 days?

Response	6	8	10	12	Total
0	100.0	94.7	80.9	67.2	87.8
1-2	0.0	4.1	7.5	10.7	4.9
3-5	0.0	0.0	3.5	5.7	1.9
6-9	0.0	0.0	4.0	3.3	1.6
10-19	0.0	1.2	2.3	4.1	1.6
20-39	0.0	0.0	0.6	0.8	0.
40+	0.0	0.0	1.2	8.2	1.
N of Valid	206	169	173	122	67
N of Miss	5	6	5	9	2

Table 133: On how many occasions have you used marijuana (grass, pot) or hashish (hash, hash oil) in your lifetime?

Response	6	8	10	12	Total
0	100.0	98.8	95.4	87.5	96.3
1-2	0.0	1.2	3.4	5.0	2.1
3-5	0.0	0.0	0.0	3.3	0.6
6-9	0.0	0.0	0.6	0.8	0.3
10-19	0.0	0.0	0.6	1.7	0.4
20-39	0.0	0.0	0.0	0.8	0.1
40+	0.0	0.0	0.0	0.8	0.1
N of Valid	205	172	174	120	671
N of Miss	6	3	4	11	24

Table 134: On how many occasions have you used marijuana (grass, pot) or hashish (hash, hash oil) during the past 30 days?

India 136 (In how many	i occasions have vol	u ucod I SI) or other	nsychodolics in your litetime (
			psychedelics in your lifetime?

Response	6	8	10	12	Total
0	100.0	100.0	98.3	96.7	99.0
1-2	0.0	0.0	1.7	2.5	0.9
3-5	0.0	0.0	0.0	0.0	0.
6-9	0.0	0.0	0.0	0.8	C
10-19	0.0	0.0	0.0	0.0	
20-39	0.0	0.0	0.0	0.0	
40+	0.0	0.0	0.0	0.0	
N of Valid	205	172	174	122	
N of Miss	6	3	4	9	

Response	6	8	10	12	Total
0	100.0	100.0	100.0	100.0	100.0
1-2	0.0	0.0	0.0	0.0	0.0
3-5	0.0	0.0	0.0	0.0	0.0
6-9	0.0	0.0	0.0	0.0	0.0
10-19	0.0	0.0	0.0	0.0	0.0
20-39	0.0	0.0	0.0	0.0	0.0
40+	0.0	0.0	0.0	0.0	0.0
N of Valid	205	171	174	121	671
N of Miss	6	4	4	10	24

Table 136: On how many occasions have you used LSD or other psychedelics during the past 30 days?

Table 137: On how many occasions have you used cocaine or crack in your lifetime?

Response	6	8	10	12	Total
0	100.0	99.4	98.9	98.4	99.3
1-2	0.0	0.6	1.1	0.8	0.6
3-5	0.0	0.0	0.0	0.8	0.
6-9	0.0	0.0	0.0	0.0	0
10-19	0.0	0.0	0.0	0.0	
20-39	0.0	0.0	0.0	0.0	
40+	0.0	0.0	0.0	0.0	
N of Valid	205	171	174	122	
N of Miss	6	4	4	9	

Response	6	8	10	12	Total
0	100.0	100.0	100.0	100.0	100.0
1-2	0.0	0.0	0.0	0.0	0.0
3-5	0.0	0.0	0.0	0.0	0.0
6-9	0.0	0.0	0.0	0.0	0.0
10-19	0.0	0.0	0.0	0.0	0.0
20-39	0.0	0.0	0.0	0.0	0
40+	0.0	0.0	0.0	0.0	
N of Valid	204	170	174	122	
N of Miss	7	5	4	9	

Table 138: On how many occasions have you used cocaine or crack during the past 30 days?

Table 139: On how many occasions have you sniffed glue, breathed the contents of an aerosol spray can, or inhaled other gases or sprays, in order to get high in your lifetime?

Response	6	8	10	12	Total
0	95.1	87.1	83.3	91.0	89.3
1-2	3.0	6.4	12.1	4.1	6
3-5	1.0	1.8	1.7	3.3	
6-9	0.5	2.3	1.7	0.8	
10-19	0.0	0.6	0.0	0.0	
20-39	0.0	0.6	0.0	0.8	
40+	0.5	1.2	1.1	0.0	
N of Valid	203	171	174	122	
N of Miss	8	4	4	9	

Response	6	8	10	12	Total
0	98.5	93.0	98.3	97.5	96.9
1-2	1.5	3.5	1.7	2.5	2.2
3-5	0.0	1.8	0.0	0.0	0.4
6-9	0.0	1.8	0.0	0.0	0.4
10-19	0.0	0.0	0.0	0.0	0.0
20-39	0.0	0.0	0.0	0.0	0.0
40+	0.0	0.0	0.0	0.0	0.0
N of Valid	205	171	174	122	672
N of Miss	6	4	4	9	23

Table 140: On how many occasions have you sniffed glue, breathed the contents of an aerosol spray can, or inhaled other gases or sprays, in order to get high during the past 30 days?

Table 141: On how many occasions have you used phenoxydine (pox, px, breeze) in your lifetime?

Response	6	8	10	12	Total
0	100.0	100.0	100.0	100.0	100.0
1-2	0.0	0.0	0.0	0.0	0.0
3-5	0.0	0.0	0.0	0.0	0.0
6-9	0.0	0.0	0.0	0.0	0.0
10-19	0.0	0.0	0.0	0.0	0.0
20-39	0.0	0.0	0.0	0.0	0.0
40+	0.0	0.0	0.0	0.0	0.0
N of Valid	205	171	173	121	670
N of Miss	6	4	5	10	25

Response	6	8	10	12	Total
0	100.0	100.0	100.0	100.0	100.0
1-2	0.0	0.0	0.0	0.0	0.0
3-5	0.0	0.0	0.0	0.0	0.0
6-9	0.0	0.0	0.0	0.0	0.0
10-19	0.0	0.0	0.0	0.0	0.0
20-39	0.0	0.0	0.0	0.0	0.0
40+	0.0	0.0	0.0	0.0	0
N of Valid	204	171	173	120	
N of Miss	7	4	5	11	

Table 142: On how many occasions have you used phenoxydine (pox, px, breeze) during the past 30 days?

Table 143: On how many occasions have you used sedatives (tranquilizers, such as Valium or Xanax, barbiturates, or sleeping pills) without a doctor telling you to take them, in your lifetime?

Response	6	8	10	12	Total
0	97.0	90.6	83.1	88.3	90.2
1-2	2.5	4.1	8.7	1.7	4.4
3-5	0.5	1.8	5.8	5.0	3.0
6-9	0.0	1.2	0.6	0.8	0.6
10-19	0.0	1.2	0.6	0.0	0.5
20-39	0.0	0.0	0.0	0.8	0.
40+	0.0	1.2	1.2	3.3	1
N of Valid	203	171	172	120	
N of Miss	8	4	6	11	

Response	6	8	10	12	Total	
0	99.5	97.1	93.6	96.7	96.8	
1-2	0.5	1.8	4.7	0.8	2.0	
3-5	0.0	0.6	0.0	0.0	0.2	
6-9	0.0	0.0	0.6	0.0	0.2	
10-19	0.0	0.0	0.6	1.7	0.5	
20-39	0.0	0.0	0.0	0.0	0.0	
40+	0.0	0.6	0.6	0.8	0.5	
N of Valid	203	171	172	120	666	
N of Miss	8	4	6	11	29	

Table 144: On how many occasions have you used sedatives (tranquilizers, such as Valium or Xanax, barbiturates, or sleeping pills) without a doctor telling you to take them, during the past 30 days?

Table 145: On how mar	v occasions have vou	used Methamphetamines (meth. speed. crank. cr	vstal meth) in vour lifetime?

Response	6	8	10	12	Total
0	99.5	100.0	98.8	100.0	99.5
1-2	0.5	0.0	1.2	0.0	0.5
3-5	0.0	0.0	0.0	0.0	0
6-9	0.0	0.0	0.0	0.0	
10-19	0.0	0.0	0.0	0.0	
20-39	0.0	0.0	0.0	0.0	
40+	0.0	0.0	0.0	0.0	
N of Valid	203	171	171	119	
N of Miss	8	4	7	12	

Response	6	8	10	12	Total
0	100.0	100.0	100.0	100.0	100.0
1-2	0.0	0.0	0.0	0.0	0.0
3-5	0.0	0.0	0.0	0.0	0.0
6-9	0.0	0.0	0.0	0.0	0.0
10-19	0.0	0.0	0.0	0.0	0.0
20-39	0.0	0.0	0.0	0.0	0.0
40+	0.0	0.0	0.0	0.0	0.0
N of Valid	204	171	171	120	666
N of Miss	7	4	7	11	29

Table 146: On how many occasions have you used Methamphetamines (meth, speed, crank, crystal meth) in the past 30 days?

Table 147: On how many occasions have you used stimulants, other than Methamphetamines (such as amphetamines, Ritalin or Dexedrine) without a doctor telling you to take them, in your lifetime?

Response	6	8	10	12	Total
0	100.0	98.8	98.2	96.7	98.6
1-2	0.0	1.2	1.2	0.8	0.
3-5	0.0	0.0	0.0	0.8	(
6-9	0.0	0.0	0.0	0.8	
10-19	0.0	0.0	0.6	0.8	
20-39	0.0	0.0	0.0	0.0	
40+	0.0	0.0	0.0	0.0	
N of Valid	204	169	171	120	
N of Miss	7	6	7	11	

Response	6	8	10	12	Total
0	100.0	100.0	100.0	99.2	99.8
1-2	0.0	0.0	0.0	0.8	0
3-5	0.0	0.0	0.0	0.0	
6-9	0.0	0.0	0.0	0.0	
10-19	0.0	0.0	0.0	0.0	
20-39	0.0	0.0	0.0	0.0	
40+	0.0	0.0	0.0	0.0	
N of Valid	205	168	171	119	
N of Miss	6	7	7	12	

Table 148: On how many occasions have you used stimulants, other than Methamphetamines (such as amphetamines, Ritalin or Dexedrine) without a doctor telling you to take them, during the past 30 days?

Table 149: On how many occasions have you used heroin or other opiates in your lifetime?

Response	6	8	10	12	Total
0	100.0	100.0	99.4	99.2	99.7
1-2	0.0	0.0	0.6	0.8	0.
3-5	0.0	0.0	0.0	0.0	(
6-9	0.0	0.0	0.0	0.0	
10-19	0.0	0.0	0.0	0.0	
20-39	0.0	0.0	0.0	0.0	
40+	0.0	0.0	0.0	0.0	
N of Valid	205	169	171	120	
N of Miss	6	6	7	11	

Response	6	8	10	12	Total
0	100.0	100.0	100.0	100.0	100.0
1-2	0.0	0.0	0.0	0.0	0.0
3-5	0.0	0.0	0.0	0.0	0.0
6-9	0.0	0.0	0.0	0.0	0.0
10-19	0.0	0.0	0.0	0.0	0.0
20-39	0.0	0.0	0.0	0.0	0.0
40+	0.0	0.0	0.0	0.0	0.0
N of Valid	204	169	168	119	660
N of Miss	7	6	10	12	35

Table 150: On how many occasions have you used heroin or other opiates during the past 30 days?

Table 151: On how many occasions have you used MDMA ('X', 'E', or ecstasy) in your lifetime?

Response	6	8	10	12	Total	
0	100.0	100.0	98.2	95.0	98.6	
1-2	0.0	0.0	1.2	3.4	0.9	
3-5	0.0	0.0	0.0	0.0	0.0	
6-9	0.0	0.0	0.6	0.8	0.3	•
10-19	0.0	0.0	0.0	0.8	0.2	
20-39	0.0	0.0	0.0	0.0	0.0	
40+	0.0	0.0	0.0	0.0	0.0	
N of Valid	204	169	170	119	662	
N of Miss	7	6	8	12	33	

Response	6	8	10	12	Total
0	100.0	100.0	99.4	99.2	99.7
1-2	0.0	0.0	0.6	0.8	
3-5	0.0	0.0	0.0	0.0	
6-9	0.0	0.0	0.0	0.0	
10-19	0.0	0.0	0.0	0.0	
20-39	0.0	0.0	0.0	0.0	
40+	0.0	0.0	0.0	0.0	
N of Valid	202	169	170	118	
N of Miss	9	6	8	13	

Table 152: On how many occasions have you used MDMA ('X', 'E', or ecstasy) during the past 30 days?

Table 153: On how many occasions have you taken prescription drugs (such as Valium, Xanax, Ritalin, Adderall, OxyContin, Darvocet, or sleeping pills) on your own-that is, without a doctor telling you to take them in your lifetime?

Response	6	8	10	12	Total
0	97.1	89.9	86.0	86.7	90.5
1-2	2.9	4.7	8.2	6.7	5
3-5	0.0	3.6	4.7	1.7	
6-9	0.0	0.6	0.6	1.7	
10-19	0.0	0.6	0.6	1.7	
20-39	0.0	0.0	0.0	0.0	
40+	0.0	0.6	0.0	1.7	
N of Valid	205	169	171	120	
N of Miss	6	6	7	11	

Response	6	8	10	12	Total
0	99.5	95.8	96.5	94.1	96.8
1-2	0.5	2.4	3.5	4.2	2.4
3-5	0.0	0.6	0.0	0.0	0.2
6-9	0.0	0.6	0.0	0.0	0.2
10-19	0.0	0.6	0.0	0.0	0.2
20-39	0.0	0.0	0.0	0.8	0.2
40+	0.0	0.0	0.0	0.8	0.2
N of Valid	204	168	171	119	662
N of Miss	7	7	7	12	33

Table 154: On how many occasions have you taken prescription drugs (such as Valium, Xanax, Ritalin, Adderall, OxyContin, Darvocet, or sleeping pills) on your own-that is, without a doctor telling you to take them during the past 30 days?

Table 155: On how many occasions have you taken non-prescription medicines such as diet pills (for example, Dietac, Dexatrim or Prolamine), stay-awake pills (for example No-Doz, Vivarin, or Wake), or cough or cold medicines (robos, DXM, etc.) to get high in your lifetime?

Response	6	8	10	12	Total
0	98.5	95.9	92.4	94.2	95.5
1-2	1.0	0.6	2.9	2.5	1.7
3-5	0.5	0.6	1.8	0.8	0.9
6-9	0.0	1.8	1.2	0.8	0.9
10-19	0.0	0.0	0.6	0.8	0.3
20-39	0.0	0.6	0.0	0.0	0.
40+	0.0	0.6	1.2	0.8	
N of Valid	205	169	171	120	
N of Miss	6	6	7	11	

Response	6	8	10	12	Total
0	100.0	97.0	97.7	97.4	98.2
1-2	0.0	1.8	1.8	0.9	
3-5	0.0	0.6	0.6	0.0	
6-9	0.0	0.6	0.0	1.7	
10-19	0.0	0.0	0.0	0.0	
20-39	0.0	0.0	0.0	0.0	
40+	0.0	0.0	0.0	0.0	
N of Valid	203	169	171	117	
N of Miss	8	6	7	14	

Table 156: On how many occasions have you taken non-prescription medicines such as diet pills (for example, Dietac, Dexatrim or Prolamine), stay-awake pills (for example No-Doz, Vivarin, or Wake), or cough or cold medicines (robos, DXM, etc.) to get high during the past 30 days?

Response	6	8	10	12	Total
0	99.0	89.9	84.7	79.3	89.5
1-2	1.0	4.7	8.2	12.9	5.
3-5	0.0	2.4	2.4	3.4	
6-9	0.0	0.0	1.8	1.7	
10-19	0.0	1.8	1.2	2.6	
20-39	0.0	0.6	0.6	0.0	
40+	0.0	0.6	1.2	0.0	
N of Valid	204	169	170	116	
N of Miss	7	6	8	15	

Table 157: On how many occasions have you been drunk or very high from drinking alcoholic beverages during the past 30 days?

Response	6	8	10	12	Total
None	98.6	84.5	82.6	75.4	86.8
Once	0.0	6.5	6.6	5.9	4.4
Twice	0.5	6.5	6.6	7.6	4.8
3-5 times	1.0	1.8	3.0	5.9	2.6
6-9 times	0.0	0.0	0.6	3.4	0.8
10 or more times	0.0	0.6	0.6	1.7	0.6
N of Valid	207	168	167	118	660
N of Miss	4	7	11	13	35

Table 158: Think back over the last two weeks. How many times have you had five or more alcoholic drinks in a row?

Table 159: Have you ever used smokeless tobacco (chew, snuff, plug, dipping tobacco, or chewing tobacco)?

Response	6	8	10	12	Total
Never	94.2	79.3	77.1	76.9	83.0
Once or Twice	3.4	10.1	10.8	6.8	7.6
Once in a while but not regularly	1.0	1.8	3.0	3.4	2.1
Regularly in the past	1.5	3.0	3.0	0.9	2.1
Regularly now	0.0	5.9	6.0	12.0	5.2
N of Valid	206	169	166	117	658
N of Miss	5	6	12	14	37

Table 160: How often have you taken smokeless tobacco during the past 30 days?

Response	6	8	10	12	Total
Not at all	98.6	87.6	88.6	84.6	90.8
Once or twice	1.0	3.6	3.0	1.7	2.3
Once or twice per week	0.5	1.8	0.0	1.7	0.9
Three to five times per week	0.0	1.2	1.8	0.0	0.8
About once a day	0.0	2.4	0.6	0.9	0.9
More than once a day	0.0	3.6	6.0	11.1	4.4
N of Valid	207	169	167	117	660
N of Miss	4	6	11	14	35

Table 161: Have you ever smoked cigarettes?

Response	6	8	10	12	Total
Never	91.7	66.7	56.9	50.0	69.0
Once or Twice	6.3	19.0	20.4	15.3	14.7
Once in a while but not regularly	1.5	7.1	12.0	12.7	7.6
Regularly in the past	0.5	3.0	7.2	11.0	4.7
Regularly now	0.0	4.2	3.6	11.0	4.0
N of Valid	205	168	167	118	658
N of Miss	6	7	11	13	37

Table 162: How frequently have you smoked cigarettes during the past 30 days?

Response	6	8	10	12	Total
Not at all	99.0	91.7	87.4	73.7	89.7
Less than one cigarette per day	0.5	3.6	8.4	8.5	4.7
One to five cigarettes per day	0.5	3.0	3.0	11.0	3.6
About one-half pack per day	0.0	1.2	1.2	2.5	1.1
About one pack per day	0.0	0.0	0.0	4.2	0.8
About one and one-half packs per day	0.0	0.6	0.0	0.0	0.2
Two packs or more per day	0.0	0.0	0.0	0.0	0.0
N of Valid	207	168	167	118	660
N of Miss	4	7	11	13	35

Response	6	8	10	12	Total
None	100.0	98.8	95.8	86.3	96.2
Less than 1 a day	0.0	0.6	2.4	4.3	1.5
1 a day	0.0	0.0	0.6	3.4	0.8
2-3 a day	0.0	0.0	1.2	2.6	0.8
4-6 a day	0.0	0.6	0.0	3.4	0.8
7-10 a day	0.0	0.0	0.0	0.0	0.0
11 or more a day	0.0	0.0	0.0	0.0	0.0
N of Valid	207	169	167	117	660
N of Miss	4	6	11	14	35

Table 163: During the last month, about how many marijuana cigarettes, or the equivalent, did you smoke a day, on the average?

Table 164: If you drank alcohol (not just a sip or taste) in the past year, how did you usually get it?

Response	6	8	10	12	Tota
I did not drink alcohol in the past year	92.1	67.1	51.2	45.2	67
I bought it myself with a fake ID	0.0	0.0	0.0	1.7	
I bought it myself without a fake ID	0.0	0.0	0.6	1.7	
I got it from someone I know age 21 or	1.5	9.8	15.0	23.5	
older					
I got it from someone I know under age	0.0	4.9	4.4	11.3	
21					
I got it from my brother or sister	0.0	1.8	3.1	0.0	
I got it from home with my parents' per-	2.0	3.0	5.6	0.9	
mission					
I got it from home without my parents'	0.0	4.3	2.5	1.7	
permission					
I got it from another relative	3.0	4.9	6.3	1.7	
A stranger bought it for me	0.0	0.6	0.6	0.9	
I took it from a store or shop	0.0	0.0	0.6	0.0	
Other	1.5	3.7	10.0	11.3	
N of Valid	202	164	160	115	
N of Miss	9	11	18	16	

Response	6	8	10	12	Total
I did not drink alcohol in the past year	92.0	66.7	53.5	48.7	68.1
at my home	3.0	10.3	14.6	10.6	9.1
at someone else's home	2.5	17.6	20.4	32.7	16.2
at an open area like a park, beach, field,	2.0	4.2	7.0	3.5	4.1
back road, woods, or a street corner					
at a sporting event or concert	0.0	0.0	0.0	0.0	0.0
at a restaurant, bar, or a nightclub	0.0	0.0	0.6	0.0	0.2
at an empty building or a construction	0.0	0.0	0.0	0.0	0.0
site					
at a hotel/motel	0.0	0.6	1.9	2.7	1.1
in a car	0.5	0.6	1.3	1.8	0.9
at school	0.0	0.0	0.6	0.0	0.2
N of Valid	199	165	157	113	634
N of Miss	12	10	21	18	61

Table 165: If you drank alcohol (not just a sip or taste) in the past year, where did you usually drink it?

Response	6	8	10	12	Total
I did not smoke cigarettes in the past year	96.5	81.4	75.9	62.6	81.4
I bought them myself with a fake ID	0.0	0.0	0.0	0.9	0.2
I bought them myself without a fake ID	0.0	0.0	0.6	10.4	2.0
I got them from someone I know age 18 or older	1.0	7.2	10.1	10.4	6.6
I got them from someone I know under age 18	0.0	3.6	2.5	3.5	2.2
I got them from my brother or sister	0.0	2.4	1.3	2.6	1.4
I got them from home with my parents' permission	0.0	0.0	1.3	0.9	0.5
I got them from home without my par- ents' permission	0.0	3.0	0.6	0.9	1.1
I got them from another relative	1.0	0.0	0.0	0.0	0.3
A stranger bought them for me	0.0	0.0	0.0	0.0	0.0
I took them from a store or shop	0.0	0.0	0.0	0.0	0.0
Other	1.5	2.4	7.6	7.8	4.4
N of Valid	201	167	158	115	641
N of Miss	10	8	20	16	54

Table 166: If you smoked cigarettes (not just a puff or drag) in the past year, how did you usually get them?

Response	6	8	10	12	Total
I did not smoke cigarettes in the past year	97.5	84.1	78.8	66.4	83.9
at my home	0.0	4.3	7.7	11.5	5.1
at someone else's home	1.0	6.7	7.1	3.5	4.4
at an open area like a park, beach, field,	1.5	3.7	3.2	5.3	3.2
back road, woods, or a street corner					
at a sporting event or concert	0.0	0.0	0.0	0.9	0.2
at a restaurant, bar, or a nightclub	0.0	0.0	0.0	0.0	0.0
at an empty building or a construction	0.0	0.0	0.0	0.9	0.
site					
at a hotel/motel	0.0	0.0	0.0	0.9	0.2
in a car	0.0	1.2	3.2	9.7	2.
at school	0.0	0.0	0.0	0.9	(
N of Valid	200	164	156	113	6
N of Miss	11	11	22	18	

Table 167: If you smoked cigarettes (not just a puff or drag) in the past year, where did you usually smoke them?

Table 168: During the past 30 days, how many times did you ride in a car or other vehicle driven by someone who had been drinking alcohol?

Response	6	8	10	12	Total
0 times	79.2	65.3	68.5	81.4	73.4
1 time	10.6	12.6	13.0	6.8	11.0
2 or 3 times	5.8	11.4	11.1	8.5	9.0
4 or 5 times	1.9	3.6	3.1	1.7	2.6
6 or more times	2.4	7.2	4.3	1.7	4.0
N of Valid	207	167	162	118	654
N of Miss	4	8	16	13	41

Response	6	8	10	12	Total
I did not drive a car in the past 30 days	56.2	54.5	44.7	32.8	48.7
0 times	43.3	37.0	48.4	59.5	45.9
1 time	0.5	3.6	3.1	1.7	2.2
2 or 3 times	0.0	3.6	3.7	3.4	2.5
4 or 5 times	0.0	0.6	0.0	2.6	0.6
6 or more times	0.0	0.6	0.0	0.0	0.2
N of Valid	201	165	161	116	643
N of Miss	10	10	17	15	52

Table 169: During the past 30 days, how many times did you drive a car or other vehicle when you had been drinking alcohol?

Table 170: How wrong would most adults (over 21) in your neighborhood think it is for kids your age: to use marijuana?

Response	6	8	10	12	Total
Very wrong	95.1	87.5	76.4	75.9	85.1
Wrong	3.4	8.3	13.0	8.6	8.0
A little bit wrong	1.5	1.2	6.8	9.5	4.2
Not wrong at all	0.0	3.0	3.7	6.0	2.8
N of Valid	204	168	161	116	649
N of Miss	7	7	17	15	46

Table 171: How wrong would most adults (over 21) in your neighborhood think it is for kids your age: to drink alcohol?

Response	6	8	10	12	Total	 	
Very wrong	85.8	60.1	47.5	54.8	64.1		
Wrong	10.8	22.0	25.0	19.1	18.7		
A little bit wrong	2.9	11.9	20.0	15.7	11.7		
Not wrong at all	0.5	6.0	7.5	10.4	5.4		
N of Valid	204	168	160	115	647		
N of Miss	7	7	18	16	48		

8 12 Total Response 6 10 Very wrong 88.7 66.7 56.6 50.4 68.3 Wrong 6.4 19.0 20.8 21.7 15.9 A little bit wrong 12.6 15.7 9.6 4.4 8.9 Not wrong at all 0.5 5.4 10.112.2 6.2 N of Valid 168 159 115 204 646 N of Miss 7 7 19 16 49

Table 172: How wrong would most adults (over 21) in your neighborhood think it is for kids your age: to smoke cigarettes?

Table 173: How much do each of the following statements describe your neighborhood? crime and/or drug selling

Response	6	8	10	12	Total	
NO!	82.8	69.9	66.9	72.4	73.7	
no	11.3	13.3	20.0	14.7	14.6	
yes	3.9	10.2	8.1	7.8	7.3	
YES!	2.0	6.6	5.0	5.2	4.5	
N of Valid	204	166	160	116	646	
N of Miss	7	9	18	15	49	

Table 174: How much do each of the following statements describe your neighborhood? fights

Response 6	j l	3	10	12	Total	
NO! 64.5	63.9	9 6	4.4	64.7	64.3	
no 12.8	13.) 1	6.3	18.1	14.9	
yes 17.2	2 15.	1	1.3	11.2	14.1	
YES! 5.4	+ 7.:	2	8.1	6.0	6.7	
N of Valid 203	16	5 1	160	116	645	
N of Miss 8	8)	18	15	50	

Response	6	8	10	12	Total
NO!	77.3	71.3	66.7	74.1	72.5
no	16.3	18.6	21.0	19.8	18.7
yes	5.4	7.8	9.9	3.4	6.8
YES!	1.0	2.4	2.5	2.6	2.0
N of Valid	203	167	162	116	648
N of Miss	8	8	16	15	47

Table 175: How much do each of the following statements describe your neighborhood? lots of empty or abandoned buildings

Table 176: How much do each of the following statements describe your neighborhood? lots of graffiti

Response 6	6 8	10	12	Total	
NO! 83.7	81.9	77.6	81.7	81.4	
no 10.8	13.9	16.1	13.9	13.5	
yes 3.9	3.0	3.7	0.9	3.1	
YES! 1.5	1.2	2.5	3.5	2.0	
N of Valid 203	166	161	115	645	
N of Miss 8	9	17	16	50	

Table 177: If I had to move, I would miss the neighborhood I now live in.

Response	6	8	10	12	Total	
NO!	14.6	11.0	16.6	28.2	16.6	
no	13.6	15.2	19.1	16.2	15.9	
yes	26.1	25.0	33.8	23.9	27.3	
YES!	45.7	48.8	30.6	31.6	40.2	
N of Valid	199	164	157	117	637	
N of Miss	12	11	21	14	58	

Response	6	8	10	12	Total	
NO!	28.9	34.1	38.0	45.6	35.5	
no	27.9	37.8	34.2	31.6	32.7	
yes	29.9	18.3	19.0	13.2	21.2	
YES!	13.4	9.8	8.9	9.6	10.7	
N of Valid	201	164	158	114	637	
N of Miss	10	11	20	17	58	

Table 178: My neighbors notice when I am doing a good job and let me know about it.

Table 179: I like my neighborhood.

Response	6	8	10	12	Total
NO!	7.4	9.4	12.0	20.5	11.5
no	9.9	8.8	17.1	10.3	11.5
yes	33.2	38.8	41.8	41.9	38.3
YES!	49.5	43.1	29.1	27.4	38.8
N of Valid	202	160	158	117	637
N of Miss	9	15	20	14	58

Table 180: There are lots of adults in my neighborhood I could talk to about something important.

Response	6	8	10	12	Total	
NO! 24	4.3	27.7	26.8	30.2	26.8	
no 23	3.3	23.3	33.1	31.0	27.1	
yes 25	5.7	25.2	24.8	22.4	24.8	
YES! 26	6.7	23.9	15.3	16.4	21.3	
N of Valid 2	202	159	157	116	634	
N of Miss	9	16	21	15	61	

Table 181: I'd like to get out of my neighborhood.

Response 6	8	10	12	Total
NO! 49.3	42.0	34.2	36.8	41.4
no 29.9	28.4	32.3	26.5	29.4
yes 11.9	18.5	17.4	21.4	16.7
YES! 9.0	11.1	16.1	15.4	12.4
N of Valid 201	162	155	117	635
N of Miss 10	13	23	14	60

Table 182: There are people in my neighborhood who are proud of me when I do something well.

Response	6	8	10	12	Total	
NO!	17.8	26.4	23.1	32.8	24.0	
no	18.8	23.3	30.1	18.1	22.6	
yes	37.1	27.6	31.4	31.9	32.3	
YES!	26.2	22.7	15.4	17.2	21.0	
N of Valid	202	163	156	116	637	
N of Miss	9	12	22	15	58	

Table 183: There are people in my neighborhood who encourage me to do my best.

Response	6	8	10	12	Total	
NO! 1	16.7	24.7	22.9	29.7	22.7	
no 1	17.2	22.8	31.2	16.1	21.9	
yes 3	30.5	30.2	26.8	33.9	30.2	
YES! 3	35.5	22.2	19.1	20.3	25.3	
N of Valid	203	162	157	118	640	
N of Miss	8	13	21	13	55	

Table 184: I feel safe in my neighborhood.

Response	6	8	10	12	Total
NO! 8.	06	.8	9.6	14.5	9.3
no 11.	4 14	.2	14.1	12.0	12.9
yes 31.	3 34	.0	39.1	37.6	35.1
YES! 49.	3 45	.1	37.2	35.9	42.8
N of Valid 20	1 16	62	156	117	636
N of Miss 1	0 1	13	22	14	59

Table 185: Which of the following activities for people your age are available in your community? sports teams?

Response	6	8	10	12	Total	
No	10.9	8.0	18.6	23.3	14.3	
Yes	89.1	92.0	81.4	76.7	85.7	
N of Valid	201	163	156	116	636	
N of Miss	10	12	22	15	59	

Table 186: Which of the following activities for people your age are available in your community? scouting?

Response	6	8	10	12	Total	
No	34.5	36.6	59.0	56.5	45.2	
Yes	65.5	63.4	41.0	43.5	54.8	
N of Valid	197	161	156	115	629	
N of Miss	14	14	22	16	66	

Response	6	8	10	12	Total	
No	23.6	14.1	33.3	31.9	25.0	
Yes	76.4	85.9	66.7	68.1	75.0	
N of Valid	199	163	156	113	631	
N of Miss	12	12	22	18	64	

Table 187: Which of the following activities for people your age are available in your community? boys and girls clubs?

Table 188: Which of the following activities for people your age are available in your community? 4-H clubs?

Response	6	8	10	12	Total
No	38.3	39.5	52.9	47.0	43.8
Yes	61.7	60.5	47.1	53.0	56.2
N of Valid	196	157	155	115	623
N of Miss	15	18	23	16	72

Table 189: Which of the following activities for people your age are available in your community? service clubs?

Response	6	8	10	12	Total
No	52.4	50.3	54.8	51.3	52.3
Yes	47.6	49.7	45.2	48.7	47.7
N of Valid	191	157	155	115	618
N of Miss	20	18	23	16	77

Response	6	8	10	12	Total	
NO!	8.5	16.7	28.7	41.7	21.6	
no	22.5	42.6	42.0	33.0	34.4	
yes	32.0	21.6	17.8	14.8	22.7	
YES!	37.0	19.1	11.5	10.4	21.3	
N of Valid	200	162	157	115	634	
N of Miss	11	13	21	16	61	

Table 190: If a kid smoked marijuana in your neighborhood would he or she be caught by the police?

Table 191: If a kid drank some beer, wine or hard liquor (for example, vodka, whiskey, or gin) in your neighborhood would he or she be caught by the police?

Response	6	8	10	12	Total	
NO!	10.0	24.5	38.0	42.2	26.5	
no	26.0	46.0	44.9	37.1	37.8	
yes	32.5	19.0	8.9	10.3	19.2	
YES!	31.5	10.4	8.2	10.3	16.5	
N of Valid	200	163	158	116	637	
N of Miss	11	12	20	15	58	

Table 192: If a kid carried a handgun in your neighborhood would he or she be caught by the police?

Response	6	8	10	12	Total	
NO!	8.1	23.9	31.2	37.7	23.2	
no 1	.9.2	31.4	33.1	31.6	28.0	
yes 3	80.3	21.4	20.4	13.2	22.5	
YES! 4	2.4	23.3	15.3	17.5	26.3	
N of Valid	198	159	157	114	628	
N of Miss	13	16	21	17	67	

Response	6	8	10	12	Total	
Very hard	73.4	45.7	24.4	20.9	44.3	
Sort of hard	13.5	17.1	10.9	3.5	12.0	
Sort of easy	8.3	18.3	23.7	22.6	17.4	
Very easy	4.7	18.9	41.0	53.0	26.3	
N of Valid	192	164	156	115	627	
N of Miss	19	11	22	16	68	

Table 193: If you wanted to get some cigarettes, how easy would it be for you to get some?

Table 194: If you wanted to get some beer, wine or hard liquor (for example, vodka, whiskey, or gin), how easy would it be for you to get some?

Response	6	8	10	12	Total	
Very hard	70.7	42.7	21.9	21.7	42.2	
Sort of hard	18.3	13.4	12.9	8.7	13.9	
Sort of easy	6.3	20.7	21.9	27.0	17.8	
Very easy	4.7	23.2	43.2	42.6	26.1	
N of Valid	191	164	155	115	625	
N of Miss	20	11	23	16	70	

Table 195: If you wanted to get a drug like cocaine, LSD, or amphetamines, how easy would it be for you to get some?

Response	6	8	10	12	Total
Very hard 9	91.7	84.0	59.0	57.9	75.4
Sort of hard	4.2	10.4	21.2	15.8	12.2
Sort of easy	3.1	2.5	12.2	14.0	7.2
Very easy	1.0	3.1	7.7	12.3	5.3
N of Valid	192	163	156	114	625
N of Miss	19	12	22	17	70

Response	6	8	10	12	Total
Very hard	72.4	54.6	44.2	43.1	55.3
Sort of hard	13.0	12.3	21.2	19.0	15.9
Sort of easy	6.8	14.7	16.7	13.8	12.6
Very easy	7.8	18.4	17.9	24.1	16.1
N of Valid	192	163	156	116	627
N of Miss	19	12	22	15	68

Table 196: If you wanted to get a handgun, how easy would it be for you to get one?

Table 197: If you wanted to get some marijuana, how easy would it be for you to get some?

Response	6	8	10	12	Total		
Very hard 94	1.8	71.8	44.2	33.6	65.1		
Sort of hard 3	3.1	12.3	13.5	10.6	9.5		
Sort of easy 1	L.6	6.1	14.7	14.2	8.3		
Very easy 0).5	9.8	27.6	41.6	17.1		
N of Valid 1	92	163	156	113	624		
N of Miss	19	12	22	18	71		

Table 198: During the past 12 months, have you participated in any alcohol prevention programs or seen any alcohol prevention messages in your school or community? Yes, a school-based program focused on preventing underage drinking and/or drinking and driving.

Response	6	8	10	12	Total
No 5	52.1	60.6	83.1	80.9	67.6
Yes	47.9	39.4	16.9	19.1	32.4
N of Valid	211	175	178	131	695
N of Miss	0	0	0	0	0

Table 199: During the past 12 months, have you participated in any alcohol prevention programs or seen any alcohol prevention messages in your school or community? Yes, a community-based program focused on preventing underage drinking and/or drinking and driving (for example, through your church or temple or through youth groups like Boys and Girls Club or 4-H).

Response	6	8	10	12	Total
No	82.0	89.1	92.7	91.6	88.3
Yes	18.0	10.9	7.3	8.4	11.7
N of Valid	211	175	178	131	695
N of Miss	0	0	0	0	0

Table 200: During the past 12 months, have you participated in any alcohol prevention programs or seen any alcohol prevention messages in your school or community? Yes, a media campaign addressing underage drinking and/or drinking and driving (for example, newspaper ads, posters, pamphlets, radio, TV).

Response	6	8	10	12	Total
No	82.9	82.3	91.0	93.9	86.9
Yes	17.1	17.7	9.0	6.1	13.1
N of Valid	211	175	178	131	695
N of Miss	0	0	0	0	0

Table 201: During the past 12 months, have you participated in any alcohol prevention programs or seen any alcohol prevention messages in your school or community? No

Response	6	8	10	12	Total
No	68.7	60.6	41.0	39.7	54.1
Yes	31.3	39.4	59.0	60.3	45.9
N of Valid	211	175	178	131	695
N of Miss	0	0	0	0	0

Table 202: How wrong do your parents feel it would be for YOU to: drink beer, wine or hard liquor (for example, vodka, whiskey or gin) regularly?

Response	6	8	10	12	Total	
Very wrong	92.6	77.8	59.1	58.3	74.4	
Wrong	5.0	12.3	20.8	19.1	13.3	
A little bit wrong	2.5	7.4	16.2	18.3	10.0	
Not wrong at all	0.0	2.5	3.9	4.3	2.4	
N of Valid	202	162	154	115	633	
N of Miss	9	13	24	16	62	

Table 203: How wrong do your parents feel it would be for YOU to: smoke cigarettes?

Response	6	8	10	12	Total
Very wrong	93.1	85.7	73.4	59.6	80.4
Wrong	4.4	10.6	13.6	22.8	11.6
A little bit wrong	1.5	1.9	9.1	10.5	5.1
Not wrong at all	1.0	1.9	3.9	7.0	3.0
N of Valid	203	161	154	114	632
N of Miss	8	14	24	17	63

Table 204: How wrong do your parents feel it would be for YOU to: smoke marijuana?

Response	6	8	10	12	Total
Very wrong	99.5	97.5	89.0	82.5	93.3
Wrong	0.5	0.6	5.8	8.8	3.3
A little bit wrong	0.0	1.3	1.3	6.1	1
Not wrong at all	0.0	0.6	3.9	2.6	
N of Valid	201	160	154	114	
N of Miss	10	15	24	17	

Response 6	8	10	12	Total	
Very wrong 92.5	85.8	81.2	80.7	85.9	
Wrong 6.5	10.5	14.9	13.2	10.8	
A little bit wrong 1.0	3.1	3.2	4.4	2.7	
Not wrong at all 0.0	0.6	0.6	1.8	0.6	
N of Valid 200	162	154	114	630	
N of Miss 11	13	24	17	65	

Table 205: How wrong do your parents feel it would be for YOU to: steal something worth more than \$5?

Table 206: How wrong do your parents feel it would be for YOU to: draw graffiti, write things, or draw pictures on buildings or other property (without the owner's permission)?

Response	6	8	10	12	Total
Very wrong	91.6	84.0	77.9	75.4	83.4
Wrong	4.0	11.7	13.0	12.3	9.7
A little bit wrong	3.5	3.1	5.8	7.9	4.7
Not wrong at all	1.0	1.2	3.2	4.4	2
N of Valid	202	162	154	114	
N of Miss	9	13	24	17	

Table 207: How wrong do your parents feel it would be for YOU to: pick a fight with someone?

Response	6	8	10	12	Total		
Very wrong	73.1	59.3	55.8	61.9	63.3		
Wrong	17.9	24.1	23.4	23.9	21.9		
A little bit wrong	8.0	13.6	16.9	8.8	11.7		
Not wrong at all	1.0	3.1	3.9	5.3	3.0		
N of Valid	201	162	154	113	630		
N of Miss	10	13	24	18	65		

Table 208: During the past 12 months, have you talked with at least one of your parents about the dangers of underage drinking and/or drinking and driving? By parents, we mean either your biological parents, adoptive parents, stepparents, or adult guardians - whether or not they live with you.

Response	6	8	10	12	Total	
No	44.0	55.6	58.9	54.5	52.4	
Yes	56.0	44.4	41.1	45.5	47.6	
N of Valid	200	160	146	110	616	
N of Miss	11	15	32	21	79	

Table 209: Have any of your brothers or sisters ever: drunk beer, wine or hard liquor (for example, vodka, whiskey or gin)?

Response	6	8	10	12	Total	
No	80.7	54.0	41.2	39.3	56.8	
Yes	13.9	42.2	55.6	55.4	38.7	
I don't have any brothers or sisters	5.4	3.7	3.3	5.4	4.5	
N of Valid	202	161	153	112	628	
N of Miss	9	14	25	19	67	

Table 210: Have any of your brothers or sisters ever: smoked marijuana?

Response	6	8	10	12	Total	
No	91.1	88.2	72.5	64.6	81.1	
Yes	3.5	8.1	24.2	29.2	14.3	
I don't have any brothers or sisters	5.4	3.7	3.3	6.2	4.6	
N of Valid	202	161	153	113	629	
N of Miss	9	14	25	18	66	

Table 211: Have any of your brothers or sisters ever: smoked cigarettes?

Response	6	8	10	12	Total
No	82.2	71.9	56.3	50.0	67.6
Yes	12.4	24.4	40.4	45.5	28.1
I don't have any brothers or sisters	5.4	3.8	3.3	4.5	4.3
N of Valid	202	160	151	110	623
N of Miss	9	15	27	21	72

Table 212: Have any of your brothers or sisters ever: taken a handgun to school?

Response	6	8	10	12	Total
No	93.5	94.4	96.0	94.6	94.5
Yes	1.0	1.9	0.7	0.9	1.1
I don't have any brothers or sisters	5.5	3.7	3.4	4.5	4.3
N of Valid	201	161	149	111	622
N of Miss	10	14	29	20	73

Table 213: Have any of your brothers or sisters ever: been suspended or expelled from school?

Response	6	8	10	12	Total
No	74.1	79.5	67.8	71.2	73.4
Yes	20.4	16.8	28.9	23.4	22.1
I don't have any brothers or sisters	5.5	3.7	3.3	5.4	4.5
N of Valid	201	161	152	111	625
N of Miss	10	14	26	20	70

Table 214: The rules in my family are clear.

Response	6	8	10	12	Total
NO!	3.9	3.8	5.3	9.8	5.3
no	5.9	7.0	11.8	9.8	8.3
yes	30.0	34.2	44.1	38.4	36.0
YES!	60.1	55.1	38.8	42.0	50.4
N of Valid	203	158	152	112	625
N of Miss	8	17	26	19	70

Table 215: People in my family often insult or yell at each other.

Response	6	8	10	12	Total	
NO!	36.2	19.1	18.3	30.9	26.5	
no	39.2	38.2	35.3	30.9	36.5	
yes	15.6	25.5	28.8	24.5	22.9	
YES!	9.0	17.2	17.6	13.6	14.1	
N of Valid	199	157	153	110	619	
N of Miss	12	18	25	21	76	

Table 216: When I am not at home, one of my parents knows where I am and who I am with.

Response	6	8	10	12	Total
NO!	3.0	1.9	4.6	11.7	4.7
no	2.5	5.1	7.9	8.1	5.5
yes	29.9	28.7	43.7	38.7	34.5
YES!	64.7	64.3	43.7	41.4	55.3
N of Valid	201	157	151	111	620
N of Miss	10	18	27	20	75

Table 217: We argue about the same things in my family over and over.

Response 6	8	10	12	Total	
NO! 44.8	17.3	17.3	22.7	27.3	
no 32.5	34.6	30.0	30.9	32.1	
yes 15.8	29.5	33.3	25.5	25.2	
YES! 6.9	18.6	19.3	20.9	15.3	
N of Valid 203	156	150	110	619	
N of Miss 8	19	28	21	76	

Table 218: If you drank some beer or wine or liquor (for example, vodka, whiskey, or gin) without your parents' permission, would you be caught by your parents?

Response	6	8	10	12	Total	
NO!	7.5	15.4	20.9	37.3	18.1	
no	5.0	21.2	37.9	30.0	21.7	
yes	17.6	22.4	24.8	19.1	20.9	
YES!	69.8	41.0	16.3	13.6	39.3	
N of Valid	199	156	153	110	618	
N of Miss	12	19	25	21	77	

Table 219: My family has clear rules about alcohol and drug use.

Response	6	8	10	12	Total	
NO!	4.5	5.7	9.2	16.5	8.1	
no	1.5	9.6	15.8	5.5	7.7	
yes	15.8	22.9	34.9	33.0	25.3	
YES!	78.2	61.8	40.1	45.0	58.9	
N of Valid	202	157	152	109	620	
N of Miss	9	18	26	22	75	

Response	6	8	10	12	Total	
NO!	5.0	10.5	10.6	30.3	12.3	
no	2.0	10.5	15.9	12.8	9.5	
yes	15.1	19.6	27.2	25.7	21.1	
YES!	77.9	59.5	46.4	31.2	57.2	
N of Valid	199	153	151	109	612	
N of Miss	12	22	27	22	83	

Table 220: If you carried a handgun without your parents' permission, would you be caught by your parents?

Table 221: If you skipped school would you be caught by your parents?

Response	6	8	10	12	Total	
NO!	4.5	7.1	13.9	25.0	11.1	
no	2.5	9.6	16.6	14.8	9.9	
yes	17.0	19.2	25.8	30.6	22.1	
YES!	76.0	64.1	43.7	29.6	56.9	
N of Valid	200	156	151	108	615	
N of Miss	11	19	27	23	80	

Table 222: Do you feel very close to your mother?

Response	6	8	10	12	Total	
NO!	3.4	6.5	11.3	13.6	7.9	
no	5.4	13.1	9.9	12.7	9.7	
yes	20.2	26.1	31.8	33.6	26.9	
YES!	70.9	54.2	47.0	40.0	55.4	
N of Valid	203	153	151	110	617	
N of Miss	8	22	27	21	78	

Table 223: Do you share your thoughts and feelings with your mother?

Response	6	8	10	12	Total		
NO!	7.4	16.7	15.9	23.9	14.7		
no	16.3	21.2	23.2	21.1	20.1		
yes	29.7	27.6	33.8	27.5	29.8		
YES!	46.5	34.6	27.2	27.5	35.4		
N of Valid	202	156	151	109	618		
N of Miss	9	19	27	22	77		

Table 224: My parents ask me what I think before most family decisions affecting me are made.

Response	6	8	10	12	Total	
NO!	10.5	16.8	16.6	24.8	16.1	
no	11.5	20.0	27.2	22.9	19.5	
yes	34.0	34.2	37.1	26.6	33.5	
YES!	44.0	29.0	19.2	25.7	30.9	
N of Valid	200	155	151	109	615	
N of Miss	11	20	27	22	80	

Table 225: Do you share your thoughts and feelings with your father?

Response	6	8	10	12	Total			
NO!	13.8	27.1	25.8	29.4	22.8			
no	23.6	27.1	29.1	28.4	26.7			
yes	26.1	25.8	27.2	22.0	25.6			
YES!	36.5	20.0	17.9	20.2	24.9			
N of Valid	203	155	151	109	618			
N of Miss	8	20	27	22	77			

Table 226: Do you enjoy spending time with your mother?

Response	6	8	10	12	Total
NO!	5.0	5.8	10.0	11.9	7.6
no	2.5	5.8	9.3	9.2	6.2
yes	23.9	37.4	47.3	42.2	36.3
YES!	68.7	51.0	33.3	36.7	49.9
N of Valid	201	155	150	109	615
N of Miss	10	20	28	22	80

Table 227: Do you enjoy spending time with your father?

Response	6	8	10	12	Total	
NO!	9.4	11.2	16.0	22.4	13.7	
no	1.5	10.5	11.3	14.0	8.3	
yes	19.2	32.9	38.0	34.6	29.9	
YES!	70.0	45.4	34.7	29.0	48.0	
N of Valid	203	152	150	107	612	
N of Miss	8	23	28	24	83	

Table 228: If I had a personal problem, I could ask my mom or dad for help.

Response	6	8	10	12	Total	
NO!	7.5	10.3	11.3	19.3	11.2	
no	5.0	11.0	10.6	12.8	9.3	
yes	20.1	32.9	42.4	32.1	30.9	
YES!	67.3	45.8	35.8	35.8	48.5	
N of Valid	199	155	151	109	614	
N of Miss	12	20	27	22	81	

Table 229: Do you feel very close to your father?

Response	6	8	10	12	Total	
NO!	7.0	16.9	21.5	27.8	16.7	
no	9.0	14.3	14.1	15.7	12.7	
yes	18.9	29.2	34.9	30.6	27.5	
YES!	65.2	39.6	29.5	25.9	43.1	
N of Valid	201	154	149	108	612	
N of Miss	10	21	29	23	83	

Table 230: My parents give me lots of chances to do fun things with them.

Response	6	8	10	12	Total	
NO!	5.4	8.3	13.9	21.1	11.0	
no	9.4	19.2	21.9	19.3	16.6	
yes	29.6	30.1	39.1	30.3	32.1	
YES!	55.7	42.3	25.2	29.4	40.2	
N of Valid	203	156	151	109	619	
N of Miss	8	19	27	22	76	

Table 231: My parents ask if I've gotten my homework done.

Response	6	8	10	12	Total	
NO!	2.5	5.8	10.1	18.2	8.0	
no	2.0	5.8	18.2	17.3	9.6	
yes	21.8	26.5	33.8	30.9	27.5	
YES!	73.8	61.9	37.8	33.6	55.0	
N of Valid	202	155	148	110	615	
N of Miss	9	20	30	21	80	

Table 232: People in my family have serious arguments.

Response	5 8	3 10	12	Total	
NO! 38.	2 25.0) 19.6	28.4	28.6	
no 38.	2 42.3	41.9	38.5	40.2	
yes 14.	1 17.3	8 17.6	18.3	16.5	
YES! 9.	5 15.4	20.9	14.7	14.7	
N of Valid 19	9 156	i 148	109	612	
N of Miss 1	2 19	30	22	83	

Table 233: Would your parents know if you did not come home on time?

Response	6	8	10	12	Total
NO!	5.0	5.2	10.7	18.2	8.8
no	5.5	6.5	9.3	8.2	7.2
yes	25.6	31.8	38.0	39.1	32.6
YES!	63.8	56.5	42.0	34.5	51.4
N of Valid	199	154	150	110	613
N of Miss	12	21	28	21	82

Table 234: It is important to be honest with your parents, even if they become upset or you get punished.

Response	6	8	10	12	Total
NO!	2.5	5.9	8.0	13.6	6.7
no	2.0	8.5	12.7	9.1	7.5
yes	20.9	30.1	45.3	41.8	32.9
YES!	74.6	55.6	34.0	35.5	52.9
N of Valid	201	153	150	110	614
N of Miss	10	22	28	21	81

Response	6	8	10	12	Total		
Never or Almost Never	4.9	7.7	9.5	11.1	7.8		
Sometimes	16.7	23.1	26.4	29.6	22.9		
Often	23.5	33.3	31.1	30.6	29.1		
All the time	54.9	35.9	33.1	28.7	40.3		
N of Valid	204	156	148	108	616		
N of Miss	7	19	30	23	79		

Table 235: My parents notice when I am doing a good job and let me know about it.

Table 236: How often do your parents tell you they're proud of you for something you've done?

Response	6	8	10	12	Total	
Never or Almost Never	2.9	5.8	13.5	9.3	7.3	
Sometimes	15.2	23.2	27.7	30.8	23.0	
Often	24.0	37.4	29.7	30.8	30.0	
All the time	57.8	33.5	29.1	29.0	39.7	
N of Valid	204	155	148	107	614	
N of Miss	7	20	30	24	81	

Table 237: How many brothers and sisters, including stepbrothers and stepsisters, do you have that are younger than you?

Response	6	8	10	12	Total
0	34.2	28.4	30.4	30.6	31.2
1	34.7	34.2	30.4	27.8	32.3
2	15.3	15.5	15.5	17.6	15.8
3	9.9	8.4	8.8	9.3	9.1
4	2.5	3.9	5.4	2.8	3.6
5	2.5	3.9	2.0	4.6	3.1
6 or more	1.0	5.8	7.4	7.4	4.9
N of Valid	202	155	148	108	613
N of Miss	9	20	30	23	82

Response	6	8	10	12	Total	
0 2	8.3	39.2	35.1	38.2	34.4	
1 3	2.2	25.5	26.4	25.5	27.9	
2 1	5.1	19.6	17.6	13.6	16.6	
3	9.8	3.3	10.1	10.0	8.3	
4	4.4	5.2	4.1	2.7	4.2	
5	2.4	0.7	2.0	4.5	2.3	
6 or more	7.8	6.5	4.7	5.5	6.3	
N of Valid	205	153	148	110	616	
N of Miss	6	22	30	21	79	

Table 238: How many brothers and sisters, including stepbrothers and stepsisters, do you have that are older than you?

Table 239: Have you changed homes in the past year (the last 12 months)?

Response	6	8	10	12	Total
No	74.0	75.2	78.2	82.0	76.7
Yes	26.0	24.8	21.8	18.0	23.3
N of Valid	204	153	147	111	615
N of Miss	7	22	31	20	80

Table 240: How many times have you changed homes since kindergarten?

Response	6	8	10	12	Total	
Never 34	4.2	31.4	37.0	32.7	33.9	
1 or 2 times 41	1.6	33.3	28.1	29.1	34.0	
3 or 4 times 12	2.9	18.3	16.4	20.0	16.4	
5 or 6 times 6	6.9	11.8	8.2	6.4	8.3	
7 or more times	4.5	5.2	10.3	11.8	7.4	
N of Valid 2	202	153	146	110	611	
N of Miss	9	22	32	21	84	

Table 241: Have you changed schools (including changing from elementary to middle and middle to high school) in the past year?

Response	6	8	10	12	Total
No	24.1	63.4	77.6	75.5	56.2
Yes	75.9	36.6	22.4	24.5	43.8
N of Valid	199	153	147	110	609
N of Miss	12	22	31	21	86

Table 242: How many times have you changed schools since kindergarten (including changing from elementary to middle and middle to high school)?

Response	6	8	10	12	Total		
Never	20.2	19.5	28.1	35.1	24.6		
1 or 2 times	47.5	29.2	24.7	25.2	33.3		
3 or 4 times	23.7	35.1	26.7	22.5	27.1		
5 or 6 times	6.1	9.7	13.7	10.8	9.7		
7 or more times	2.5	6.5	6.8	6.3	5.3		
N of Valid	198	154	146	111	609		
N of Miss	13	21	32	20	86		

Table 243: Has anyone in your family ever had severe alcohol or drug problems?

Response	6	8	10	12	Total
No	78.0	59.6	54.8	59.5	64.5
Yes	22.0	40.4	45.2	40.5	35.5
N of Valid	200	151	146	111	608
N of Miss	11	24	32	20	87

Response 6	8	10	12	Total	
0 78.2	54.6	49.3	49.5	60.3	
1 12.9	21.1	15.3	14.4	15.8	
2 5.4	12.5	11.1	8.1	9.0	
3-4 3.0	3.9	10.4	9.9	6.2	
5+ 0.5	7.9	13.9	18.0	8.7	
N of Valid 202	152	144	111	609	
N of Miss 9	23	34	20	86	

Table 244: About how many adults (over 21) have you known personally who in the past year have: used marijuana, crack, cocaine, or other drugs?

Table 245: About how many adults (over 21) have you known personally who in the past year have: sold or dealt drugs?

Response	6	8	10	12	Total
0	87.6	67.8	62.8	63.1	72.3
1	7.4	18.4	11.0	12.6	12.0
2	1.5	5.9	11.0	3.6	5.2
3-4	3.0	3.3	5.5	9.9	4.9
5+	0.5	4.6	9.7	10.8	5.6
N of Valid	202	152	145	111	610
N of Miss	9	23	33	20	85

Table 246: About how many adults (over 21) have you known personally who in the past year have: done other things that could get them in trouble with the police, like stealing, selling stolen goods, mugging or assaulting others, etc.?

Response	6	8	10	12	Total
0	78.1	65.8	56.6	59.1	66.4
1	14.9	15.8	10.3	15.5	14.1
2	3.0	7.2	6.9	6.4	5.6
3-4	1.5	5.3	13.1	4.5	5.8
5+	2.5	5.9	13.1	14.5	8.1
N of Valid	201	152	145	110	608
N of Miss	10	23	33	21	87

Response	6	8	10	12	Total
0	59.4	33.1	29.7	35.5	41.4
1	17.8	20.5	17.2	19.1	18.6
2	9.4	15.2	14.5	10.0	12.2
3-4	6.4	7.9	11.7	10.0	8.7
5+	6.9	23.2	26.9	25.5	19.1
N of Valid	202	151	145	110	608
N of Miss	9	24	33	21	87

Table 247: About how many adults (over 21) have you known personally who in the past year have: gotten drunk or high?

Table 248: How honest were you in filling out this survey?

Response	6	8	10	12	Total
I was very honest	82.8	85.0	74.1	68.5	78.7
I was honest pretty much of the time	15.8	13.1	21.8	17.1	16.8
I was honest some of the time	1.5	1.3	2.7	10.8	3.4
I was honest once in a while	0.0	0.7	1.4	3.6	1.1
l was not honest at all	0.0	0.0	0.0	0.0	0.
N of Valid	203	153	147	111	6
N of Miss	8	22	31	20	8