APNA



Arkansas Prevention Needs Assessment Student Survey

Van Buren County Frequency Distribution Report

Office of Alcohol and Drug Abuse Prevention Division of Behavioral Health Services Arkansas Department of Human Services March 2009

Contents

1	INTRODUCTION	12
2	PERCENTAGE TABLES	17

List of Tables

1	Sex	18
2	Age	18
3	Are you Hispanic or Latino?	18
4	What is your race? Black or African American	19
5	What is your race? Asian	19
6	What is your race? American Indian	19
7	What is your race? Alaska Native	19
8	What is your race? White	20
9	What is your race? Native Hawaiian or Other Pacific Islander	20
10	What is your race? Other	20
11	What is the highest level of schooling completed by your mother or father?	21
12	Think of where you live most of the time. Which of the following people live there with you? Mother	21
13	Think of where you live most of the time. Which of the following people live there with you? Stepmother	21
14	Think of where you live most of the time. Which of the following people live there with you? Foster Mother	22
15	Think of where you live most of the time. Which of the following people live there with you? Grandmother	22
16	Think of where you live most of the time. Which of the following people live there with you? Aunt	22
17	Think of where you live most of the time. Which of the following	22

18	Think of where you live most of the time. Which of the following people live there with you? Stepfather	23	33	I feel safe at my school	27
19	Think of where you live most of the time. Which of the following		34	The school lets my parents know when I have done something well.	27
	people live there with you? Foster Father	23	35	My teachers praise me when I work hard in school	28
20	Think of where you live most of the time. Which of the following people live there with you? Grandfather	23	36	Are your school grades better than the grades of most students in your class?	28
21	Think of where you live most of the time. Which of the following people live there with you? Uncle	23	37	I have lots of chances to be part of class discussions or activities.	28
22	Think of where you live most of the time. Which of the following people live there with you? Other Adults	24	38	Now thinking back over the past year in school, how often did you: enjoy being in school?	29
23	Think of where you live most of the time. Which of the following people live there with you? Brother(s) \dots	24	39	Now thinking back over the past year in school, how often did you: hate being in school?	29
24	Think of where you live most of the time. Which of the following people live there with you? Stepbrother(s) \dots	24	40	Now thinking back over the past year in school, how often did you: try to do your best work in school?	29
25	Think of where you live most of the time. Which of the following people live there with you? Sister(s)	24	41	How often do you feel that the school work you are assigned is meaningful and important?	30
26	Think of where you live most of the time. Which of the following people live there with you? Stepsister(s)	25	42	Putting them all together, what were your grades like last year?	30
27	Think of where you live most of the time. Which of the following people live there with you? Other Children	25	43	How important do you think the things you are learning in school are going to be for your later life?	30
28	In my school, students have lots of chances to help decide things like class activities and rules.	25	44	How interesting are most of your courses to you?	31
29	Teachers ask me to work on special classroom projects	26	45	During the LAST FOUR WEEKS how many whole days of school have you missed because you skipped or 'cut'?	31
30	My teacher(s) notices when I am doing a good job and lets me know about it	26	46	Think of your four best friends (the friends you feel closest to). In the past year (12 months), how many of your best friends have:	
31	There are lots of chances for students in my school to get involved in sports, clubs, and other school activities outside of class	26		participated in clubs, organizations or activities at school?	31
32	There are lots of chances for students in my school to talk with a teacher one-on-one.	27	47	Think of your four best friends (the friends you feel closest to). In the past year (12 months), how many of your best friends have: smoked cigarettes?	32

48	Think of your four best friends (the friends you feel closest to). In the past year (12 months), how many of your best friends have: tried beer, wine or hard liquor (for example, vodka, whiskey, or gin) when their parents didn't know about it?	32	58	Think of your four best friends (the friends you feel closest to). In the past year (12 months), how many of your best friends have: stolen or tried to steal a motor vehicle such as a car or motorcycle?	35
49	Think of your four best friends (the friends you feel closest to). In the past year (12 months), how many of your best friends have:		59	Think of your four best friends (the friends you feel closest to). In the past year (12 months), how many of your best friends have: been arrested?	36
50	made a commitment to stay drug-free?	32	60	Think of your four best friends (the friends you feel closest to). In the past year (12 months), how many of your best friends have:	
50	Think of your four best friends (the friends you feel closest to). In the past year (12 months), how many of your best friends have: used marijuana?	33		dropped out of school?	36
51	Think of your four best friends (the friends you feel closest to). In the past year (12 months), how many of your best friends have:	33	61	Think of your four best friends (the friends you feel closest to). In the past year (12 months), how many of your best friends have: been members of a gang?	36
	tried to do well in school?	33	62	What are the chances you would be seen as cool if you: smoked cigarettes?	37
52	Think of your four best friends (the friends you feel closest to). In the past year (12 months), how many of your best friends have: used LSD, cocaine, amphetamines, or other illegal drugs?	33	63	What are the chances you would be seen as cool if you: worked hard at school?	37
53	Think of your four best friends (the friends you feel closest to). In the past year (12 months), how many of your best friends have: been suspended from school?	34	64	What are the chances you would be seen as cool if you: began drinking alcoholic beverages regularly, that is, at least once or twice a month?	37
54	Think of your four best friends (the friends you feel closest to). In the past year (12 months), how many of your best friends have:		65	What are the chances you would be seen as cool if you: defended someone who was being verbally abused at school?	38
	liked school?	34	66	What are the chances you would be seen as cool if you: smoked marijuana?	38
55	Think of your four best friends (the friends you feel closest to). In the past year (12 months), how many of your best friends have: carried a handgun?	34	67	What are the chances you would be seen as cool if you: carried a handgun?	38
56	Think of your four best friends (the friends you feel closest to). In the past year (12 months), how many of your best friends have: sold illegal drugs?	35	68	What are the chances you would be seen as cool if you: regularly volunteered to do community service?	39
57	Think of your four best friends (the friends you feel closest to). In		69	How old were you when you first: smoked marijuana?	39
	the past year (12 months), how many of your best friends have: regularly attended religious services?	35	70	How old were you when you first: smoked a cigarette, even just a puff?	40

71	How old were you when you first: had more than a sip or two of beer, wine or hard liquor (for example, vodka, whiskey, or gin)? .	40	86	How wrong do you think it is for someone your age to: smoke marijuana?	46
72	How old were you when you first: began drinking alcoholic beverages regularly, that is, at least once or twice a month?	41	87	How wrong do you think it is for someone your age to: use LSD, cocaine, amphetamines or another illegal drug?	47
73	How old were you when you first: used phenoxydine (pox, px, breeze)?	41	88	At school during the past 12 months, did you receive help from the resource teacher, speech therapist or other special education teacher?	47
74	How old were you when you first: got suspended from school? .	42	89	How many times have you done the following things? done what	
75	How old were you when you first: got arrested?	42	03	feels good no matter what.	47
76	How old were you when you first: carried a handgun?	43	90	How many times have you done the following things? done something dangerous because someone dared you to do it	48
77	How old were you when you first: attacked someone with the idea of seriously hurting them?	43	91	How many times have you done the following things? done crazy things even if they are a little dangerous	48
7 8	How old were you when you first: belonged to a gang?	44	92	How many times in the past year (12 months) have you: been suspended from school?	49
79	How wrong do you think it is for someone your age to: take a handgun to school?	44	93	How many times in the past year (12 months) have you: carried a handgun?	49
80	How wrong do you think it is for someone your age to: steal anything worth more than \$5?	44	94	How many times in the past year (12 months) have you: sold illegal drugs?	50
81	How wrong do you think it is for someone your age to: pick a				
	fight with someone?	45	95	How many times in the past year (12 months) have you: stolen or tried to steal a motor vehicle such as a car or motorcycle?	50
82	How wrong do you think it is for someone your age to: attack someone with the idea of seriously hurting them?	45	96	How many times in the past year (12 months) have you: participated in clubs, organizations or activities at school?	51
83	How wrong do you think it is for someone your age to: stay away from school all day when their parents think they are at school?	45	97	How many times in the past year (12 months) have you: been arrested?	51
84	How wrong do you think it is for someone your age to: drink beer, wine or hard liquor (for example, vodka, whiskey, or gin) regularly?	46	98	How many times in the past year (12 months) have you: done extra work on your own for school?	
85	How wrong do you think it is for someone your age to: smoke cigarettes?	46	99	How many times in the past year (12 months) have you: attacked someone with the idea of seriously hurting them?	52

100	How many times in the past year (12 months) have you: been drunk or high at school?	53	113	I ignore rules that get in my way	57
101	How many times in the past year (12 months) have you: volun-		114	I think sometimes it's okay to cheat at school	58
101	teered to do community service?	53	115	It is important to think before you act	58
102	How many times in the past year (12 months) have you: taken a handgun to school?	54	116	Sometimes I think that life is not worth it	58
103	Are you currently on probation, or assigned a probation officer with Juvenile Court?	54	117	At times I think I am no good at all	59
			118	All in all, I am inclined to think that I am a failure	59
	Have you ever belonged to a gang?	54 55	119	In the past year, have you felt depressed or sad MOST days, even if you felt okay sometimes?	59
106	You're looking at CD's in a music store with a friend. You look up and see her slip a CD under her coat. She smiles and says		120	It is all right to beat up people if they start the fight	60
	'Which one do you want? Go ahead, take it while nobody's around.' There is nobody in sight, no employees and no other customers. What would you do now?	55	121	I think it is okay to take something without asking if you can get away with it	60
107	You are visiting another part of town, and you don't know any of the people your age there. You are walking down the street, and some teenager you don't know is walking toward you. He is		122	Sometimes we don't know what we will do as adults, but we may have an idea. Please answer how true these statements may be for you. WHEN I AM AN ADULT I WILL: smoke cigarettes	60
	about your size, and as he is about to pass you, he deliberately bumps into you and you almost lose your balance. What would you say or do?	55	123	Sometimes we don't know what we will do as adults, but we may have an idea. Please answer how true these statements may be for you. WHEN I AM AN ADULT I WILL: drink beer, wine, or	61
108	You are at a party at someone's house, and one of your friends offers you a drink containing alcohol. What would you say or do?	56		liquor	61
109	It's 8:00 on a weeknight and you are about to go over to a friend's home when your mother asks you where you are going.	30	124	Sometimes we don't know what we will do as adults, but we may have an idea. Please answer how true these statements may be for you. WHEN I AM AN ADULT I WILL: smoke marijuana	61
	You say 'Oh, just going to go hang out with some friends.' She says, 'No, you'll just get into trouble if you go out. Stay home	56	125	Sometimes we don't know what we will do as adults, but we may have an idea. Please answer how true these statements may be	
	tonight.' What would you do now?			for you. WHEN I AM AN ADULT I WILL: use LSD, cocaine,	.
110	How often do you attend religious services or activities?	56		amphetamines or another illegal drug.	61
	I do the opposite of what people tell me, just to get them mad.	57	126	How much do you think people risk harming themselves (physically or in other ways) if they: smoked one or more packs of	
112	I like to see how much I can get away with.	57		cigarettes per day?	62

127	How much do you think people risk harming themselves (physically or in other ways) if they: try marijuana once or twice?	62	140	On how many occasions have you sniffed glue, breathed the contents of an aerosol spray can, or inhaled other gases or sprays, in order to get high during the past 30 days?	68
128	How much do you think people risk harming themselves (physi-				
	cally or in other ways) if they: smoke marijuana regularly?	62	141	On how many occasions have you used phenoxydine (pox, px, breeze) in your lifetime?	68
129	How much do you think people risk harming themselves (physically or in other ways) if they: take one or two drinks of an alcoholic beverage (beer, wine, liquor) nearly every day?	63	142	On how many occasions have you used phenoxydine (pox, px, breeze) during the past 30 days?	69
130	How much do you think people risk harming themselves (physically or in other ways) if they: have five or more drinks once or twice each weekend?	63	143	On how many occasions have you used sedatives (tranquilizers, such as Valium or Xanax, barbiturates, or sleeping pills) without a doctor telling you to take them, in your lifetime?	69
131	On how many occasions have you had alcoholic beverages (beer, wine or hard liquor) to drink in your lifetime - more than just a few sips?	63	144	On how many occasions have you used sedatives (tranquilizers, such as Valium or Xanax, barbiturates, or sleeping pills) without a doctor telling you to take them, during the past 30 days?	70
132	On how many occasions have you had beer, wine or hard liquor to drink during the past 30 days?	64	145	On how many occasions have you used Methamphetamines (meth, speed, crank, crystal meth) in your lifetime?	70
133	On how many occasions have you used marijuana (grass, pot) or hashish (hash, hash oil) in your lifetime?	64	146	On how many occasions have you used Methamphetamines (meth, speed, crank, crystal meth) in the past 30 days?	71
134	On how many occasions have you used marijuana (grass, pot) or hashish (hash, hash oil) during the past 30 days?	65	147	On how many occasions have you used stimulants, other than Methamphetamines (such as amphetamines, Ritalin or Dexedrine) without a doctor telling you to take them, in your	
135	On how many occasions have you used LSD or other psychedelics in your lifetime?	65		lifetime?	71
136	On how many occasions have you used LSD or other psychedelics during the past 30 days?	66	148	On how many occasions have you used stimulants, other than Methamphetamines (such as amphetamines, Ritalin or Dexedrine) without a doctor telling you to take them, during	
137	On how many occasions have you used cocaine or crack in your			the past 30 days?	72
	lifetime?	66	149	On how many occasions have you used heroin or other opiates in your lifetime?	72
138	On how many occasions have you used cocaine or crack during				
	the past 30 days?	67	150	On how many occasions have you used heroin or other opiates during the past 30 days?	73
139	On how many occasions have you sniffed glue, breathed the con-		4.54	0.1	
	tents of an aerosol spray can, or inhaled other gases or sprays, in order to get high in your lifetime?	67	151	On how many occasions have you used MDMA ('X', 'E', or ecstasy) in your lifetime?	73
	order to get high in your metallie:	01 1		stasy, in your metime:	13

152	On how many occasions have you used MDMA ('X', 'E', or ecstasy) during the past 30 days?	74	During the last month, about how many marijuana cigarettes, or the equivalent, did you smoke a day, on the average?	79
153	On how many occasions have you taken prescription drugs (such as Valium, Xanax, Ritalin, Adderall, OxyContin, Darvocet, or	164	If you drank alcohol (not just a sip or taste) in the past year, how did you usually get it?	79
	sleeping pills) on your own-that is, without a doctor telling you to take them in your lifetime?	74 165	If you drank alcohol (not just a sip or taste) in the past year, where did you usually drink it?	80
154	On how many occasions have you taken prescription drugs (such as Valium, Xanax, Ritalin, Adderall, OxyContin, Darvocet, or sleeping pills) on your own-that is, without a doctor telling you	166	If you smoked cigarettes (not just a puff or drag) in the past year, how did you usually get them?	81
155	to take them during the past 30 days?	75 167	If you smoked cigarettes (not just a puff or drag) in the past year, where did you usually smoke them?	82
155	medicines such as diet pills (for example, Dietac, Dexatrim or Prolamine), stay-awake pills (for example No-Doz, Vivarin, or Wake), or cough or cold medicines (robos, DXM, etc.) to get		During the past 30 days, how many times did you ride in a car or other vehicle driven by someone who had been drinking alcohol?	82
	high in your lifetime?	75 169	During the past 30 days, how many times did you drive a car or other vehicle when you had been drinking alcohol?	83
156	On how many occasions have you taken non-prescription medicines such as diet pills (for example, Dietac, Dexatrim or Prolamine), stay-awake pills (for example No-Doz, Vivarin, or Wake), or cough or cold medicines (robos, DXM, etc.) to get	170	How wrong would most adults (over 21) in your neighborhood think it is for kids your age: to use marijuana?	83
	high during the past 30 days?	76 171	How wrong would most adults (over 21) in your neighborhood think it is for kids your age: to drink alcohol?	83
L57	On how many occasions have you been drunk or very high from drinking alcoholic beverages during the past 30 days?	76 172	How wrong would most adults (over 21) in your neighborhood think it is for kids your age: to smoke cigarettes?	84
158	Think back over the last two weeks. How many times have you had five or more alcoholic drinks in a row?	77 173	How much do each of the following statements describe your neighborhood? crime and/or drug selling	84
159	Have you ever used smokeless tobacco (chew, snuff, plug, dipping tobacco, or chewing tobacco)?	77 174	How much do each of the following statements describe your neighborhood? fights	84
160	How often have you taken smokeless tobacco during the past 30 days?	77	How much do each of the following statements describe your neighborhood? lots of empty or abandoned buildings	85
	Have you ever smoked cigarettes?	78 176	How much do each of the following statements describe your neighborhood? lots of graffiti	85
162	How frequently have you smoked cigarettes during the past 30 days?	78 177	If I had to move, I would miss the neighborhood I now live in	85

178	My neighbors notice when I am doing a good job and let me know about it	86
179	I like my neighborhood.	86
180	There are lots of adults in my neighborhood I could talk to about something important.	86
181	I'd like to get out of my neighborhood	87
182	There are people in my neighborhood who are proud of me when I do something well	87
183	There are people in my neighborhood who encourage me to do my best	87
184	I feel safe in my neighborhood	88
185	Which of the following activities for people your age are available in your community? sports teams?	88
186	Which of the following activities for people your age are available in your community? scouting?	88
187	Which of the following activities for people your age are available in your community? boys and girls clubs?	89
188	Which of the following activities for people your age are available in your community? 4-H clubs?	89
189	Which of the following activities for people your age are available in your community? service clubs?	89
190	If a kid smoked marijuana in your neighborhood would he or she be caught by the police?	90
191	If a kid drank some beer, wine or hard liquor (for example, vodka, whiskey, or gin) in your neighborhood would he or she be caught by the police?	90
192	If a kid carried a handgun in your neighborhood would he or she be caught by the police?	90

193	If you wanted to get some cigarettes, how easy would it be for you to get some?	91
194	If you wanted to get some beer, wine or hard liquor (for example, vodka, whiskey, or gin), how easy would it be for you to get some?	91
195	If you wanted to get a drug like cocaine, LSD, or amphetamines, how easy would it be for you to get some?	91
196	If you wanted to get a handgun, how easy would it be for you to get one?	92
197	If you wanted to get some marijuana, how easy would it be for you to get some?	92
198	During the past 12 months, have you participated in any alcohol prevention programs or seen any alcohol prevention messages in your school or community? Yes, a school-based program focused on preventing underage drinking and/or drinking and driving	92
199	During the past 12 months, have you participated in any alcohol prevention programs or seen any alcohol prevention messages in your school or community? Yes, a community-based program focused on preventing underage drinking and/or drinking and driving (for example, through your church or temple or through youth groups like Boys and Girls Club or 4-H)	93
200	During the past 12 months, have you participated in any alcohol prevention programs or seen any alcohol prevention messages in your school or community? Yes, a media campaign addressing underage drinking and/or drinking and driving (for example, newspaper ads, posters, pamphlets, radio, TV)	93
201	During the past 12 months, have you participated in any alcohol prevention programs or seen any alcohol prevention messages in your school or community? No	93
202	How wrong do your parents feel it would be for YOU to: drink beer, wine or hard liquor (for example, vodka, whiskey or gin) regularly?	94
203	How wrong do your parents feel it would be for YOU to: smoke cigarettes?	94

204	How wrong do your parents feel it would be for YOU to: smoke marijuana?	94	218	If you drank some beer or wine or liquor (for example, vodka, whiskey, or gin) without your parents' permission, would you be caught by your parents?	99
205	How wrong do your parents feel it would be for YOU to: steal something worth more than \$5?	95	219	My family has clear rules about alcohol and drug use	99
206	How wrong do your parents feel it would be for YOU to: draw graffiti, write things, or draw pictures on buildings or other property (without the owner's permission)?	95	220	If you carried a handgun without your parents' permission, would you be caught by your parents?	100
	city (without the owner's permission):	33	221	If you skipped school would you be caught by your parents? $\ \ .$.	100
207	How wrong do your parents feel it would be for YOU to: pick a fight with someone?	95	222	Do you feel very close to your mother?	100
208	During the past 12 months, have you talked with at least one		223	Do you share your thoughts and feelings with your mother?	101
	of your parents about the dangers of underage drinking and/or drinking and driving? By parents, we mean either your biological parents, adoptive parents, stepparents, or adult guardians -	0.6	224	My parents ask me what I think before most family decisions affecting me are made	101
	whether or not they live with you.	96	225	Do you share your thoughts and feelings with your father?	101
209	Have any of your brothers or sisters ever: drunk beer, wine or hard liquor (for example, vodka, whiskey or gin)?	96	226	Do you enjoy spending time with your mother?	102
210	Have any of your brothers or sisters ever: smoked marijuana?	96	227	Do you enjoy spending time with your father?	102
211	Have any of your brothers or sisters ever: smoked cigarettes?	97	228	If I had a personal problem, I could ask my mom or dad for help.	102
212	Have any of your brothers or sisters ever: taken a handgun to		229	Do you feel very close to your father?	103
212	school?	97	230	My parents give me lots of chances to do fun things with them.	103
213	Have any of your brothers or sisters ever: been suspended or expelled from school?	97	231	My parents ask if I've gotten my homework done	103
214	The rules in my family are clear.	98	232	People in my family have serious arguments	104
215	People in my family often insult or yell at each other	98	233	Would your parents know if you did not come home on time?	104
216	When I am not at home, one of my parents knows where I am and who I am with	98	234	It is important to be honest with your parents, even if they become upset or you get punished.	104
217	We argue about the same things in my family over and over	99	235	My parents notice when I am doing a good job and let me know about it	105

236	How often do your parents tell you they're proud of you for something you've done?	105
237	How many brothers and sisters, including stepbrothers and stepsisters, do you have that are younger than you?	105
238	How many brothers and sisters, including stepbrothers and stepsisters, do you have that are older than you?	106
239	Have you changed homes in the past year (the last 12 months)?	106
240	How many times have you changed homes since kindergarten? .	106
241	Have you changed schools (including changing from elementary to middle and middle to high school) in the past year?	107
242	How many times have you changed schools since kindergarten (including changing from elementary to middle and middle to high school)?	107
243	Has anyone in your family ever had severe alcohol or drug problems?	?107
244	About how many adults (over 21) have you known personally who in the past year have: used marijuana, crack, cocaine, or other drugs?	108
245	About how many adults (over 21) have you known personally who in the past year have: sold or dealt drugs?	108
246	About how many adults (over 21) have you known personally who in the past year have: done other things that could get them in trouble with the police, like stealing, selling stolen goods, mugging or assaulting others, etc.?	108
247	About how many adults (over 21) have you known personally who in the past year have: gotten drunk or high?	109
248	How honest were you in filling out this survey?	100

List of Figures

1	Grade Chart	13
2	Gender Chart	14
3	Age Chart	15
4	Ethnic Origin Chart	16

1 INTRODUCTION

This report was generated from data collected on the 2008 Arkansas Prevention Needs Assessment Student Survey. This report contains basic frequency tables of all data collected and graphs on the selected demographic variables of grade, gender, age and ethnic origin. The graph on ethnic origin is represented as a bar chart rather than as a pie chart. This is because students were allowed to mark more than one response for ethnic origin as opposed to being allowed to mark only one response. The bars represent the percent of students who marked each of the ethnic categories.

Questions regarding the information found in this report can be directed to:

Pride Surveys
160 Vanderbilt Court

Bowling Green, KY 42103 1-800-279-6361 www.pridesurveys.com

Grade Chart

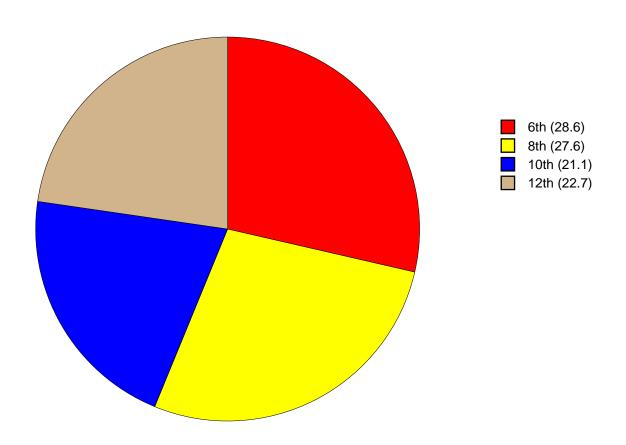


Figure 1: Grade Chart

Gender Chart

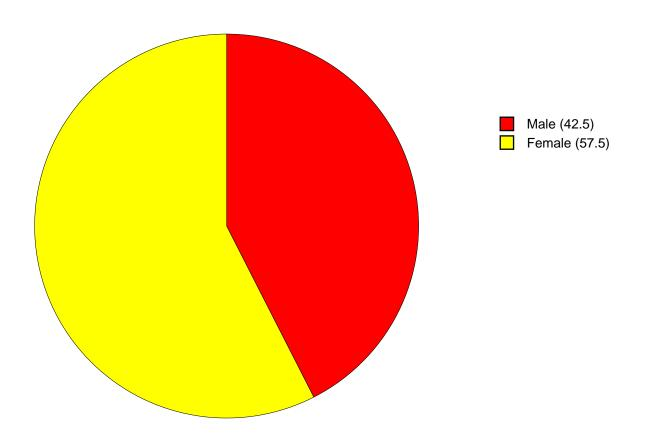


Figure 2: Gender Chart

Age Chart

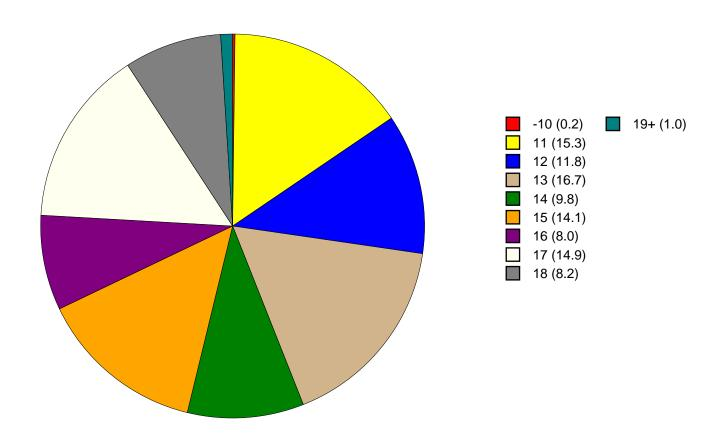


Figure 3: Age Chart

Ethnic Origin Chart

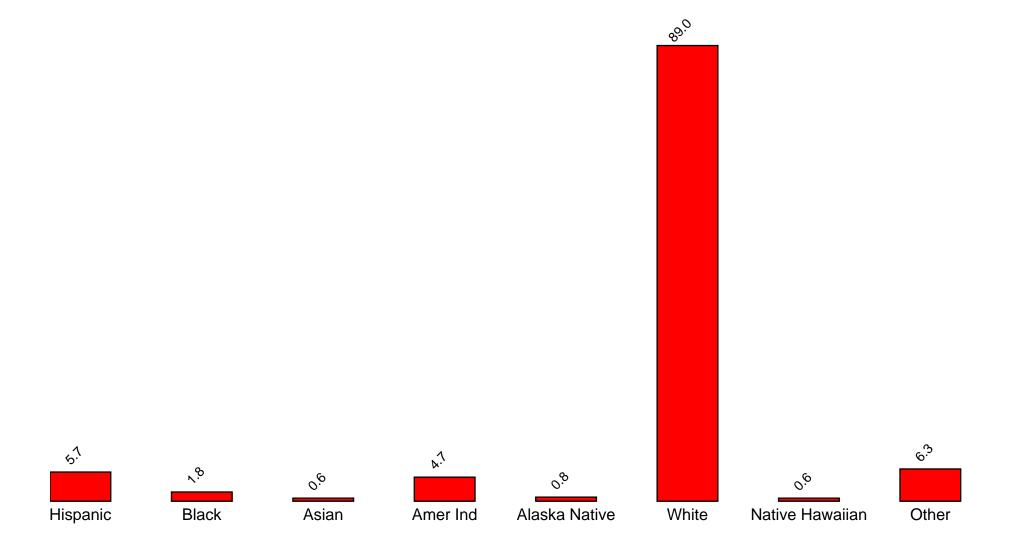


Figure 4: Ethnic Origin Chart

2 PERCENTAGE TABLES

The following tables contain frequency distribution detailing how your students responded to each question on the survey. The tables appear in the same order as the questions on the survey. The tables include breakdowns by grade level as well as overall percentages. The *N* of *Valid* row is a frequency count of the number of valid responses to each question for each grade and overall. The *N* of *Miss* row is a frequency count of the number of invalid(marked more than one response) or missing (i.e. did not respond) responses to each question for each grade and overall.

For the questions that allowed more than one response (i.e. race, live with, etc.) each response becomes a separate table. If a student did not mark the response, that was counted as a NO response, and if they did mark the response, that was counted as a YES response. Since a non response is a valid response for these questions, the *N of Miss* will always be zero for these questions.

Table 1: Sex

Response	6	8	10	12	Total	
Male	41.3	42.2	44.2	42.9	42.5	
Female	58.7	57.8	55.8	57.1	57.5	
N of Valid	138	135	104	112	489	
N of Miss	3	1	0	0	4	

Table 2: Age

Response	6	8	10	12	Total		
10 or younger	0.7	0.0	0.0	0.0	0.2		
11	53.6	0.0	0.0	0.0	15.3		
12	41.4	0.0	0.0	0.0	11.8		
13	2.9	58.2	0.0	0.0	16.7	ı	
14	1.4	33.6	1.0	0.0	9.8		
15	0.0	7.5	56.7	0.0	14.1		
16	0.0	0.7	35.6	0.9	8.0		
17	0.0	0.0	6.7	58.9	14.9		
18	0.0	0.0	0.0	35.7	8.2		
19 or older	0.0	0.0	0.0	4.5	1.0		
N of Valid	140	134	104	112	490		
N of Miss	1	2	0	0	3		

Table 3: Are you Hispanic or Latino?

Response	6	8	10	12	Total	
No	96.9	93.2	91.2	95.5	94.3	
Yes	3.1	6.8	8.8	4.5	5.7	
N of Valid	130	132	102	111	475	
N of Miss	11	4	2	1	18	

Table 4: What is your race? Black or African American

Response	6	8	10	12	Total
No 99	0.3	99.3	97.1	96.4	98.2
Yes 0).7	0.7	2.9	3.6	1.8
N of Valid	41	136	104	112	493
N of Miss	0	0	0	0	0

Table 5: What is your race? Asian

Response	6	8	10	12	Total
No	100.0	98.5	100.0	99.1	99.4
Yes	0.0	1.5	0.0	0.9	0.6
N of Valid	141	136	104	112	493
N of Miss	0	0	0	0	0

Table 6: What is your race? American Indian

Response	6	8	10	12	Total
No	93.6	94.1	97.1	97.3	95.3
Yes	6.4	5.9	2.9	2.7	4.7
N of Valid	141	136	104	112	493
N of Miss	0	0	0	0	0

Table 7: What is your race? Alaska Native

Response	6	8	10	12	Total	
No	100.0	99.3	97.1	100.0	99.2	
Yes	0.0	0.7	2.9	0.0	0.8	
N of Valid	141	136	104	112	493	
N of Miss	0	0	0	0	0	

Table 8: What is your race? White

Response	6	8	10	12	Total	
No	9.2	10.3	18.3	7.1	11.0	
Yes	90.8	89.7	81.7	92.9	89.0	
N of Valid	141	136	104	112	493	
N of Miss	0	0	0	0	0	

Table 9: What is your race? Native Hawaiian or Other Pacific Islander

Response	6	8	10	12	Total	
No	99.3	99.3	99.0	100.0	99.4	
Yes	0.7	0.7	1.0	0.0	0.6	
N of Valid	141	136	104	112	493	
N of Miss	0	0	0	0	0	

Table 10: What is your race? Other

Response	6	8	10	12	Total
No	96.5	94.1	86.5	96.4	93.7
Yes	3.5	5.9	13.5	3.6	6.3
N of Valid	141	136	104	112	493
N of Miss	0	0	0	0	0

Table 11: What is the highest level of schooling completed by your mother or father?

Response	6	8	10	12	Total	
Completed grade school or less	3.7	0.8	1.0	2.7	2.1	
Some high school	8.1	13.6	9.7	5.4	9.3	
Completed high school	16.2	19.7	28.2	27.9	22.4	
Some college	10.3	15.9	18.4	32.4	18.7	
Completed college	27.2	22.7	22.3	16.2	22.4	
Graduate or professional school after col-	8.1	5.3	4.9	8.1	6.6	
lege						
Don't know	26.5	20.5	13.6	4.5	17.0	
Does not apply	0.0	1.5	1.9	2.7	1.5	
N of Valid	136	132	103	111	482	
N of Miss	5	4	1	1	11	

Table 12: Think of where you live most of the time. Which of the following people live there with you? Mother

Response 6	8	10	12	Total
No 13.5	14.0	12.5	25.0	16.0
Yes 86.5	86.0	87.5	75.0	84.0
N of Valid 141	136	104	112	493
N of Miss 0	0	0	0	0

Table 13: Think of where you live most of the time. Which of the following people live there with you? Stepmother

Response	6	8	10	12	Total	
No	93.6	94.1	92.3	92.9	93.3	
Yes	6.4	5.9	7.7	7.1	6.7	
N of Valid	141	136	104	112	493	
N of Miss	0	0	0	0	0	

Table 14: Think of where you live most of the time. Which of the following people live there with you? Foster Mother

Response	6	8	10	12	Total	
No	98.6	99.3	99.0	99.1	99.0	
Yes	1.4	0.7	1.0	0.9	1.0	
N of Valid	141	136	104	112	493	
N of Miss	0	0	0	0	0	

Table 15: Think of where you live most of the time. Which of the following people live there with you? Grandmother

Response	6	8	10	12	Total	
No	89.4	89.0	94.2	90.2	90.5	
Yes	10.6	11.0	5.8	9.8	9.5	
N of Valid	141	136	104	112	493	
N of Miss	0	0	0	0	0	

Table 16: Think of where you live most of the time. Which of the following people live there with you? Aunt

Response 6	8	10	12	Total
No 95.7	96.3	98.1	98.2	97.0
Yes 4.3	3.7	1.9	1.8	3.0
N of Valid 141	136	104	112	493
N of Miss 0	0	0	0	0

Table 17: Think of where you live most of the time. Which of the following people live there with you? Father

Response	6	8	10	12	Total	
No	46.8	41.2	47.1	45.5	45.0	
Yes	53.2	58.8	52.9	54.5	55.0	
N of Valid	141	136	104	112	493	
N of Miss	0	0	0	0	0	

Table 18: Think of where you live most of the time. Which of the following people live there with you? Stepfather

Response	6	8	10	12	Total	
No	79.4	81.6	76.0	83.0	80.1	
Yes	20.6	18.4	24.0	17.0	19.9	
N of Valid	141	136	104	112	493	
N of Miss	0	0	0	0	0	

Table 19: Think of where you live most of the time. Which of the following people live there with you? Foster Father

Response	6	8	10	12	Total	
No	99.3	99.3	99.0	100.0	99.4	
Yes	0.7	0.7	1.0	0.0	0.6	
N of Valid	141	136	104	112	493	
N of Miss	0	0	0	0	0	

Table 20: Think of where you live most of the time. Which of the following people live there with you? Grandfather

Response	6	8	10	12	Total	
No 94.	.3 9	94.9	95.2	92.9	94.3	
Yes 5.	7	5.1	4.8	7.1	5.7	
N of Valid 14	1	136	104	112	493	
N of Miss	0	0	0	0	0	

Table 21: Think of where you live most of the time. Which of the following people live there with you? Uncle

Response	6	8	10	12	Total	
No	96.5	95.6	96.2	98.2	96.6	
Yes	3.5	4.4	3.8	1.8	3.4	
N of Valid	141	136	104	112	493	
N of Miss	0	0	0	0	0	

Table 22: Think of where you live most of the time. Which of the following people live there with you? Other Adults

Response	6	8	10	12	Total
No	98.6	96.3	99.0	93.8	97.
Yes	1.4	3.7	1.0	6.3	
N of Valid	141	136	104	112	
N of Miss	0	0	0	0	

Table 23: Think of where you live most of the time. Which of the following people live there with you? Brother(s)

Response	6	8	10	12	Total	
No	52.5	65.4	63.5	69.6	62.3	
Yes	47.5	34.6	36.5	30.4	37.7	
N of Valid	141	136	104	112	493	
N of Miss	0	0	0	0	0	

Table 24: Think of where you live most of the time. Which of the following people live there with you? Stepbrother(s)

Response	6	8	10	12	Total
No	95.7	94.1	96.2	97.3	95.7
Yes	4.3	5.9	3.8	2.7	4.3
N of Valid	141	136	104	112	493
N of Miss	0	0	0	0	0

Table 25: Think of where you live most of the time. Which of the following people live there with you? Sister(s)

Response	6	8	10	12	Total	
No	56.0	61.0	65.4	70.5	62.7	
Yes	44.0	39.0	34.6	29.5	37.3	
N of Valid	141	136	104	112	493	
N of Miss	0	0	0	0	0	

Table 26: Think of where you live most of the time. Which of the following people live there with you? Stepsister(s)

Response	6	8	10	12	Total	
No	94.3	94.9	99.0	96.4	95.9	
Yes	5.7	5.1	1.0	3.6	4.1	
N of Valid	141	136	104	112	493	
N of Miss	0	0	0	0	0	

Table 27: Think of where you live most of the time. Which of the following people live there with you? Other Children

Response	6	8	10	12	Total	
No	93.6	91.9	96.2	94.6	93.9	
Yes	6.4	8.1	3.8	5.4	6.1	
N of Valid	141	136	104	112	493	
N of Miss	0	0	0	0	0	

Table 28: In my school, students have lots of chances to help decide things like class activities and rules.

Response	6	8	10	12	Total	
NO!	28.3	17.6	16.3	21.6	21.3	
no	39.1	29.8	35.6	26.1	32.9	
yes	30.4	42.0	38.5	45.0	38.6	
YES!	2.2	10.7	9.6	7.2	7.2	
N of Valid	138	131	104	111	484	
N of Miss	3	5	0	1	9	

Table 29: Teachers ask me to work on special classroom projects.

Response	6	8	10	12	Total
NO!	16.3	12.7	9.6	10.0	12.4
no	31.9	47.8	40.4	38.2	39.5
yes	37.8	35.1	41.3	44.5	39.3
YES!	14.1	4.5	8.7	7.3	8.7
N of Valid	135	134	104	110	483
N of Miss	6	2	0	2	10

Table 30: My teacher(s) notices when I am doing a good job and lets me know about it.

Response	6	8	10	12	Total	
NO!	7.2	6.0	4.8	4.5	5.7	
no	18.7	19.4	20.2	20.7	19.7	
yes	44.6	48.5	53.8	64.0	52.0	
YES!	29.5	26.1	21.2	10.8	22.5	
N of Valid	139	134	104	111	488	
N of Miss	2	2	0	1	5	

Table 31: There are lots of chances for students in my school to get involved in sports, clubs, and other school activities outside of class.

Response	6	8	10	12	Total	
NO!	2.2	2.3	1.9	1.8	2.1	
no	11.6	3.8	9.7	4.5	7.4	
yes	38.4	31.6	35.9	45.0	37.5	
YES!	47.8	62.4	52.4	48.6	53.0	
N of Valid	138	133	103	111	485	
N of Miss	3	3	1	1	8	

Table 32: There are lots of chances for students in my school to talk with a teacher one-on-one.

Response	6	8	10	12	Total	
NO!	4.4	2.2	8.7	2.7	4.3	
no	16.1	17.2	22.3	17.1	17.9	
yes	42.3	46.3	50.5	64.0	50.1	
YES!	37.2	34.3	18.4	16.2	27.6	
N of Valid	137	134	103	111	485	
N of Miss	4	2	1	1	8	

Table 33: I feel safe at my school.

Response	6	8	10	12	Total
NO!	3.7	8.2	4.9	5.4	5.6
no	7.4	14.9	12.6	12.6	11.8
yes	33.1	49.3	57.3	55.9	47.9
YES!	55.9	27.6	25.2	26.1	34.7
N of Valid	136	134	103	111	484
N of Miss	5	2	1	1	9

Table 34: The school lets my parents know when I have done something well.

Response	6	8	10	12	Total	
NO!	10.9	18.7	31.1	27.9	21.2	
no	35.0	38.1	38.8	47.7	39.6	
yes	38.0	32.1	17.5	22.5	28.5	
YES!	16.1	11.2	12.6	1.8	10.7	
N of Valid	137	134	103	111	485	
N of Miss	4	2	1	1	8	

Table 35: My teachers praise me when I work hard in school.

Response	6	8	10	12	Total	
NO!	10.3	13.0	9.7	12.8	11.5	
no	27.9	32.8	45.6	28.4	33.2	
yes	44.1	38.9	27.2	52.3	40.9	
YES!	17.6	15.3	17.5	6.4	14.4	
N of Valid	136	131	103	109	479	
N of Miss	5	5	1	3	14	

Table 36: Are your school grades better than the grades of most students in your class?

Response	6	8	10	12	Total	
NO!	12.7	14.2	9.7	8.2	11.4	
no	29.1	31.3	25.2	31.8	29.5	
yes	37.3	38.8	46.6	44.5	41.4	
YES!	20.9	15.7	18.4	15.5	17.7	
N of Valid	134	134	103	110	481	
N of Miss	7	2	1	2	12	

Table 37: I have lots of chances to be part of class discussions or activities.

Response	6	8	10	12	Total	
NO!	3.8	3.8	2.9	1.8	3.1	
no	18.0	12.9	17.6	18.0	16.5	
yes	46.6	54.5	56.9	64.0	55.0	
YES!	31.6	28.8	22.5	16.2	25.3	
N of Valid	133	132	102	111	478	
N of Miss	8	4	2	1	15	

Table 38: Now thinking back over the past year in school, how often did you: enjoy being in school?

Response	6	8	10	12	Total
Never	4.3	7.6	11.7	13.5	8.8
Seldom	11.4	14.4	8.7	15.3	12.6
Sometimes	43.6	32.6	39.8	44.1	39.9
Often	22.9	28.0	25.2	19.8	24.1
Almost always	17.9	17.4	14.6	7.2	14.6
N of Valid	140	132	103	111	486
N of Miss	1	4	1	1	7

Table 39: Now thinking back over the past year in school, how often did you: hate being in school?

Response	6	8	10	12	Total	
Never	13.6	6.8	5.8	1.8	7.4	
Seldom	32.1	29.3	29.1	22.7	28.6	
Sometimes	31.4	36.1	36.9	32.7	34.2	
Often	16.4	14.3	15.5	28.2	18.3	
Almost always	6.4	13.5	12.6	14.5	11.5	
N of Valid	140	133	103	110	486	
N of Miss	1	3	1	2	7	

Table 40: Now thinking back over the past year in school, how often did you: try to do your best work in school?

Response	6	8	10	12	Total
Never	0.0	1.5	1.9	2.7	1.4
Seldom	0.7	4.5	2.9	5.4	3.3
Sometimes	7.9	12.8	23.3	27.9	17.0
Often	20.7	28.6	32.0	34.2	28.3
Almost always	70.7	52.6	39.8	29.7	49.9
N of Valid	140	133	103	111	487
N of Miss	1	3	1	1	6

Table 41: How often do you feel that the school work you are assigned is meaningful and important?

Response	6	8	10	12	Total	
Never	7.2	13.8	11.7	11.7	11.0	
Seldom	10.9	17.7	22.3	28.8	19.3	
Sometimes	22.5	30.8	38.8	38.7	32.0	
Often	27.5	26.9	19.4	18.0	23.4	
Almost always	31.9	10.8	7.8	2.7	14.3	
N of Valid	138	130	103	111	482	
N of Miss	3	6	1	1	11	

Table 42: Putting them all together, what were your grades like last year?

Response	6	8	10	12	Total	
Mostly F's	1.5	3.1	0.0	0.0	1.3	
Mostly D's	2.9	7.8	4.9	3.6	4.8	
Mostly C's	22.8	20.9	17.6	29.1	22.6	
Mostly B's	44.9	47.3	41.2	37.3	43.0	
Mostly A's	27.9	20.9	36.3	30.0	28.3	
N of Valid	136	129	102	110	477	
N of Miss	5	7	2	2	16	

Table 43: How important do you think the things you are learning in school are going to be for your later life?

Response	6	8	10	12	Total	
Very important 5	51.1	30.3	24.0	9.9	30.2	
Quite important 2	28.1	29.5	23.1	27.0	27.2	
Fairly important 1	2.2	26.5	31.7	40.5	26.7	
Slightly important	7.9	10.6	19.2	19.8	13.8	
Not at all important	0.7	3.0	1.9	2.7	2.1	
N of Valid	139	132	104	111	486	
N of Miss	2	4	0	1	7	

Table 44: How interesting are most of your courses to you?

Response	6	8	10	12	Total		
Very interesting and stimulating	14.6	3.8	6.8	1.8	7.1		
Quite interesting	30.7	24.4	25.2	18.9	25.1		
Fairly interesting	38.7	32.8	32.0	38.7	35.7		
Slightly dull	13.1	25.2	27.2	28.8	23.0		
Very dull	2.9	13.7	8.7	11.7	9.1		
N of Valid	137	131	103	111	482		
N of Miss	4	5	1	1	11		

Table 45: During the LAST FOUR WEEKS how many whole days of school have you missed because you skipped or 'cut'?

Response	6	8	10	12	Total
None	62.6	68.2	72.8	54.1	64.3
1	16.8	12.4	15.5	15.3	15.0
2	8.4	9.3	2.9	8.1	7.4
3	6.9	6.2	5.8	8.1	6.8
4-5	4.6	8.0	0.0	10.8	4.0
6-10	0.8	2.3	1.9	2.7	1.9
11 or more	0.0	8.0	1.0	0.9	0.6
N of Valid	131	129	103	111	474
N of Miss	10	7	1	1	19

Table 46: Think of your four best friends (the friends you feel closest to). In the past year (12 months), how many of your best friends have: participated in clubs, organizations or activities at school?

Response	6	8	10	12	Total
0	8.3	9.8	8.7	5.4	8.1
1	13.5	9.8	12.6	9.9	11.5
2	19.5	12.9	8.7	25.2	16.7
3	17.3	16.7	18.4	14.4	16.7
4	41.4	50.8	51.5	45.0	47.0
N of Valid	133	132	103	111	479
N of Miss	8	4	1	1	14

Table 47: Think of your four best friends (the friends you feel closest to). In the past year (12 months), how many of your best friends have: smoked cigarettes?

Response	6	8	10	12	Total	
0	92.4	64.9	43.7	35.1	60.9	
1	3.8	12.2	26.2	24.3	15.8	
2	3.1	9.2	13.6	18.0	10.5	
3	0.0	5.3	8.7	11.7	6.1	
4	0.8	8.4	7.8	10.8	6.7	
N of Valid	131	131	103	111	476	
N of Miss	10	5	1	1	17	

Table 48: Think of your four best friends (the friends you feel closest to). In the past year (12 months), how many of your best friends have: tried beer, wine or hard liquor (for example, vodka, whiskey, or gin) when their parents didn't know about it?

Response	6	8	10	12	Total	
0	85.6	44.3	23.3	27.9	47.4	
1	4.5	13.0	17.5	13.5	11.7	
2	4.5	12.2	16.5	17.1	12.2	
3	2.3	16.8	13.6	18.9	12.6	
4	3.0	13.7	29.1	22.5	16.1	
N of Valid	132	131	103	111	477	
N of Miss	9	5	1	1	16	

Table 49: Think of your four best friends (the friends you feel closest to). In the past year (12 months), how many of your best friends have: made a commitment to stay drug-free?

Response 6	8	10	12	Total
0 6.8	23.7	27.5	30.6	21.4
1 3.0	13.7	18.6	13.5	11.8
2 6.1	7.6	14.7	18.0	11.1
3 9.8	6.1	9.8	10.8	9.0
4 74.2	48.9	29.4	27.0	46.6
N of Valid 132	131	102	111	476
N of Miss 9	5	2	1	17

Table 50: Think of your four best friends (the friends you feel closest to). In the past year (12 months), how many of your best friends have: used marijuana?

Response	6	8	10	12	Total			_
0	93.9	69.8	53.4	42.7	66.7			
1	3.0	9.3	17.5	14.5	10.5			
2	0.8	11.6	15.5	19.1	11.2			
3	0.8	4.7	3.9	11.8	5.1			
4	1.5	4.7	9.7	11.8	6.5			
N of Valid	132	129	103	110	474			
N of Miss	9	7	1	2	19			

Table 51: Think of your four best friends (the friends you feel closest to). In the past year (12 months), how many of your best friends have: tried to do well in school?

Response	6	8	10	12	Total	
0	1.5	7.6	1.0	1.8	3.1	
1	3.0	6.1	7.8	10.9	6.7	
2	11.9	13.0	19.4	21.8	16.1	
3	17.0	22.9	20.4	19.1	19.8	
4	66.7	50.4	51.5	46.4	54.3	
N of Valid	135	131	103	110	479	
N of Miss	6	5	1	2	14	

Table 52: Think of your four best friends (the friends you feel closest to). In the past year (12 months), how many of your best friends have: used LSD, cocaine, amphetamines, or other illegal drugs?

Response	6	8	10	12	Total
0	97.0	83.1	80.6	80.0	85.7
1	1.5	7.7	7.8	9.1	6.3
2	0.8	4.6	4.9	2.7	3.2
3	0.8	0.0	4.9	2.7	1.9
4	0.0	4.6	1.9	5.5	2.
N of Valid	133	130	103	110	47
N of Miss	8	6	1	2	1

Table 53: Think of your four best friends (the friends you feel closest to). In the past year (12 months), how many of your best friends have: been suspended from school?

Response	6	8	10	12	Total	
0	73.7	60.6	68.9	84.7	71.6	
1	18.0	19.7	20.4	4.5	15.9	
2	4.5	10.6	4.9	8.1	7.1	
3	1.5	4.5	2.9	1.8	2.7	
4	2.3	4.5	2.9	0.9	2.7	
N of Valid	133	132	103	111	479	
N of Miss	8	4	1	1	14	

Table 54: Think of your four best friends (the friends you feel closest to). In the past year (12 months), how many of your best friends have: liked school?

Response	6	8	10	12	Total	
0	9.7	30.8	21.6	31.5	23.1	
1	13.4	10.8	18.6	15.3	14.3	
2	23.1	18.5	27.5	27.9	23.9	
3	17.9	18.5	11.8	16.2	16.4	
4	35.8	21.5	20.6	9.0	22.4	
N of Valid	134	130	102	111	477	
N of Miss	7	6	2	1	16	

Table 55: Think of your four best friends (the friends you feel closest to). In the past year (12 months), how many of your best friends have: carried a handgun?

Response	6	8	10	12	Total
0	94.0	84.7	89.3	90.9	89.7
1	2.2	5.3	4.9	3.6	4.0
2	0.0	5.3	1.0	2.7	2.3
3	0.7	2.3	1.9	1.8	1.7
4	3.0	2.3	2.9	0.9	2
N of Valid	134	131	103	110	4
N of Miss	7	5	1	2	

Table 56: Think of your four best friends (the friends you feel closest to). In the past year (12 months), how many of your best friends have: sold illegal drugs?

Response	6	8	10	12	Total
0	96.2	84.8	80.4	80.2	86.0
1	3.0	6.1	6.9	9.0	6.1
2	0.8	3.8	8.8	4.5	4
3	0.0	3.0	1.0	2.7	
4	0.0	2.3	2.9	3.6	
N of Valid	132	132	102	111	
N of Miss	9	4	2	1	

Table 57: Think of your four best friends (the friends you feel closest to). In the past year (12 months), how many of your best friends have: regularly attended religious services?

Response	6	8	10	12	Total	
0 23	.2	17.7	19.6	24.3	21.2	
1 8	.0	11.5	14.7	21.6	13.7	
2 11	.2	17.7	23.5	22.5	18.4	
3 16	8.	17.7	19.6	18.9	18.2	
4 40	8.	35.4	22.5	12.6	28.6	
N of Valid	25	130	102	111	468	
N of Miss	16	6	2	1	25	

Table 58: Think of your four best friends (the friends you feel closest to). In the past year (12 months), how many of your best friends have: stolen or tried to steal a motor vehicle such as a car or motorcycle?

Response	6	8	10	12	Total
0	95.5	87.9	91.3	93.7	92.1
1	3.0	6.1	5.8	3.6	4.6
2	1.5	3.8	1.0	0.9	1.9
3	0.0	8.0	1.9	1.8	1.0
4	0.0	1.5	0.0	0.0	0.4
N of Valid	133	132	103	111	47
N of Miss	8	4	1	1	14

Table 59: Think of your four best friends (the friends you feel closest to). In the past year (12 months), how many of your best friends have: been arrested?

Response	6	8	10	12	Total	
0	93.3	80.3	75.7	73.0	81.3	
1	5.2	12.1	14.6	17.1	11.9	
2	1.5	0.8	5.8	6.3	3.3	
3	0.0	3.8	1.9	1.8	1.9	
4	0.0	3.0	1.9	1.8	1.7	
N of Valid	134	132	103	111	480	
N of Miss	7	4	1	1	13	

Table 60: Think of your four best friends (the friends you feel closest to). In the past year (12 months), how many of your best friends have: dropped out of school?

Response	6	8	10	12	Total
0	97.0	88.5	83.5	82.9	88.5
1	1.5	6.1	8.7	15.3	7.5
2	0.0	3.8	4.9	0.0	2.1
3	1.5	0.0	1.9	0.9	1.0
4	0.0	1.5	1.0	0.9	0.8
N of Valid	134	131	103	111	479
N of Miss	7	5	1	1	14

Table 61: Think of your four best friends (the friends you feel closest to). In the past year (12 months), how many of your best friends have: been members of a gang?

Response	6	8	10	12	Total
0	91.7	87.9	90.3	91.9	90.4
1	5.3	6.1	7.8	4.5	5.8
2	1.5	1.5	1.0	0.0	1
3	0.0	2.3	0.0	1.8	
4	1.5	2.3	1.0	1.8	
N of Valid	133	132	103	111	I
N of Miss	8	4	1	1	

Table 62: What are the chances you would be seen as cool if you: smoked cigarettes?

Response	6	8	10	12	Total		
No or very little chance	86.0	62.1	67.0	54.1	68.0		
Little chance	5.1	11.4	20.4	26.1	14.9		
Some chance	2.2	13.6	5.8	16.2	9.3		
Pretty good chance	5.9	8.3	4.9	2.7	5.6		
Very good chance	0.7	4.5	1.9	0.9	2.1		
N of Valid	136	132	103	111	482		
N of Miss	5	4	1	1	11		

Table 63: What are the chances you would be seen as cool if you: worked hard at school?

Response	6	8	10	12	Total	
No or very little chance	5.9	19.7	14.6	19.8	14.7	
Little chance	12.5	18.2	14.6	23.4	17.0	
Some chance	17.6	14.4	28.2	28.8	21.6	
Pretty good chance	19.9	28.0	25.2	20.7	23.4	
Very good chance	44.1	19.7	17.5	7.2	23.2	
N of Valid	136	132	103	111	482	
N of Miss	5	4	1	1	11	

Table 64: What are the chances you would be seen as cool if you: began drinking alcoholic beverages regularly, that is, at least once or twice a month?

Response	6	8	10	12	Total		
No or very little chance	80.7	45.5	36.9	20.7	47.8		
Little chance	9.6	11.4	21.4	22.5	15.6		
Some chance	5.2	18.9	19.4	27.9	17.3		
Pretty good chance	3.0	15.9	17.5	21.6	13.9		
Very good chance	1.5	8.3	4.9	7.2	5.4		
N of Valid	135	132	103	111	481		
N of Miss	6	4	1	1	12		

Table 65: What are the chances you would be seen as cool if you: defended someone who was being verbally abused at school?

Response	6	8	10	12	Total	
No or very little chance	18.8	15.3	14.6	16.2	16.3	
Little chance	9.0	13.7	12.6	18.0	13.2	
Some chance	16.5	22.1	16.5	29.7	21.1	
Pretty good chance	19.5	22.1	33.0	21.6	23.6	
Very good chance	36.1	26.7	23.3	14.4	25.7	
N of Valid	133	131	103	111	478	
N of Miss	8	5	1	1	15	

Table 66: What are the chances you would be seen as cool if you: smoked marijuana?

Response	6	8	10	12	Total		
No or very little chance	90.4	62.1	61.8	42.3	65.4		
Little chance	2.2	9.1	14.7	17.1	10.2		
Some chance	0.0	9.8	13.7	16.2	9.4		
Pretty good chance	3.7	6.8	3.9	10.8	6.3		
Very good chance	3.7	12.1	5.9	13.5	8.8		
N of Valid	135	132	102	111	480	 	
N of Miss	6	4	2	1	13		

Table 67: What are the chances you would be seen as cool if you: carried a handgun?

Response	6	8	10	12	Total	
No or very little chance	87.4	71.2	75.5	75.7	77.7	
Little chance	5.9	10.6	13.7	9.0	9.6	
Some chance	0.7	7.6	7.8	9.0	6.0	
Pretty good chance	5.2	7.6	2.0	5.4	5.2	
Very good chance	0.7	3.0	1.0	0.9	1.5	
N of Valid	135	132	102	111	480	
N of Miss	6	4	2	1	13	

Table 68: What are the chances you would be seen as cool if you: regularly volunteered to do community service?

Response	6	8	10	12	Total		
No or very little chance	20.0	35.9	27.2	40.5	30.7		
Little chance	17.7	21.4	20.4	22.5	20.4		
Some chance	23.8	21.4	23.3	22.5	22.7		
Pretty good chance	13.1	13.7	17.5	10.8	13.7		
Very good chance	25.4	7.6	11.7	3.6	12.4		
N of Valid	130	131	103	111	475		
N of Miss	11	5	1	1	18		

Table 69: How old were you when you first: smoked marijuana?

Response	6	8	10	12	Total
Never	97.8	82.0	68.0	59.5	78.4
10 or younger	1.4	5.3	2.9	2.7	3.:
11	0.7	2.3	5.8	2.7	
12	0.0	5.3	5.8	5.4	
13	0.0	4.5	5.8	0.9	
14	0.0	8.0	6.8	8.1	
15	0.0	0.0	2.9	9.0	
16	0.0	0.0	1.9	8.1	
17 or older	0.0	0.0	0.0	3.6	
N of Valid	139	133	103	111	
N of Miss	2	3	1	1	

Table 70: How old were you when you first: smoked a cigarette, even just a puff?

Response	6	8	10	12	Total		
Never	82.6	66.7	50.5	39.6	61.6		
10 or younger	14.5	14.4	16.5	15.3	15.1		
11	2.2	4.5	6.8	9.0	5.4		
12	0.7	6.8	11.7	11.7	7.2		
13	0.0	6.1	3.9	7.2	4.1		
14	0.0	8.0	3.9	7.2	2.7		
15	0.0	0.8	4.9	1.8	1.7		
16	0.0	0.0	1.0	6.3	1.7		
17 or older	0.0	0.0	1.0	1.8	0.6		
N of Valid	138	132	103	111	484		
N of Miss	3	4	1	1	9		

Table 71: How old were you when you first: had more than a sip or two of beer, wine or hard liquor (for example, vodka, whiskey, or gin)?

Response	6	8	10	12	Total
Never	75.7	45.9	27.9	26.8	46.0
10 or younger	17.6	16.5	15.4	9.8	15.1
11	5.1	9.0	7.7	3.6	6.4
12	1.5	12.0	5.8	8.9	7.0
13	0.0	12.0	10.6	5.4	6.8
14	0.0	3.0	12.5	16.1	7.3
15	0.0	1.5	16.3	13.4	7.
16	0.0	0.0	2.9	8.9	2.
17 or older	0.0	0.0	1.0	7.1	1
N of Valid	136	133	104	112	
N of Miss	5	3	0	0	

Table 72: How old were you when you first: began drinking alcoholic beverages regularly, that is, at least once or twice a month?

Response	6	8	10	12	Total
Never	95.7	78.2	69.9	63.4	78.0
10 or younger	0.7	2.3	1.9	0.0	1.2
11	3.6	3.0	1.9	0.9	2.5
12	0.0	6.0	1.9	0.9	2.3
13	0.0	7.5	4.9	3.6	3.9
14	0.0	2.3	6.8	7.1	3.7
15	0.0	0.8	10.7	7.1	4.
16	0.0	0.0	1.9	9.8	2.7
17 or older	0.0	0.0	0.0	7.1	1.0
N of Valid	139	133	103	112	487
N of Miss	2	3	1	0	

Table 73: How old were you when you first: used phenoxydine (pox, px, breeze)?

Response	6	8	10	12	Total
Never	100.0	100.0	100.0	100.0	100.0
10 or younger	0.0	0.0	0.0	0.0	0.0
11	0.0	0.0	0.0	0.0	0.0
12	0.0	0.0	0.0	0.0	0.0
13	0.0	0.0	0.0	0.0	0.0
14	0.0	0.0	0.0	0.0	0.0
15	0.0	0.0	0.0	0.0	0.0
16	0.0	0.0	0.0	0.0	0.0
17 or older	0.0	0.0	0.0	0.0	0.0
N of Valid	131	132	104	111	478
N of Miss	10	4	0	1	15

Table 74: How old were you when you first: got suspended from school?

Response	6	8	10	12	Total
Never	92.9	82.6	82.7	82.9	85.6
10 or younger	6.4	6.8	2.9	2.7	4.9
11	0.0	3.0	1.0	2.7	1.6
12	0.7	1.5	1.0	0.9	1.0
13	0.0	3.8	5.8	3.6	3.1
14	0.0	2.3	3.8	3.6	2.3
15	0.0	0.0	1.9	0.9	0.6
16	0.0	0.0	1.0	2.7	0.8
17 or older	0.0	0.0	0.0	0.0	0.0
N of Valid	140	132	104	111	487
N of Miss	1	4	0	1	6

Table 75: How old were you when you first: got arrested?

Response	6	8	10	12	Total
Never	99.3	91.7	93.3	88.4	93.4
10 or younger	0.0	8.0	0.0	0.9	0.4
11	0.7	2.3	0.0	0.9	1
12	0.0	3.0	2.9	0.0	
13	0.0	1.5	0.0	0.0	
14	0.0	8.0	1.0	0.9	
15	0.0	0.0	2.9	0.9	
16	0.0	0.0	0.0	1.8	
17 or older	0.0	0.0	0.0	6.3	
N of Valid	139	133	104	112	
N of Miss	2	3	0	0	

Table 76: How old were you when you first: carried a handgun?

Response	6	8	10	12	Total
Never	96.4	84.2	92.3	91.1	91.0
10 or younger	2.9	9.0	2.9	2.7	4.5
11	0.0	8.0	1.0	0.0	0.4
12	0.7	2.3	1.0	0.0	1.0
13	0.0	3.0	1.9	0.0	1.2
14	0.0	0.0	0.0	1.8	0.4
15	0.0	8.0	0.0	0.0	0.2
16	0.0	0.0	1.0	2.7	0.8
17 or older	0.0	0.0	0.0	1.8	0.4
N of Valid	140	133	104	112	489
N of Miss	1	3	0	0	4

Table 77: How old were you when you first: attacked someone with the idea of seriously hurting them?

Response	6	8	10	12	Total
Never	86.0	72.2	72.1	72.3	76.1
10 or younger	2.9	6.8	4.8	4.5	4.7
11	9.6	8.3	1.0	0.9	5.
12	0.7	4.5	4.8	1.8	2
13	0.7	5.3	4.8	1.8	
14	0.0	2.3	4.8	7.1	
15	0.0	8.0	4.8	5.4	
16	0.0	0.0	1.0	4.5	
17 or older	0.0	0.0	1.9	1.8	
N of Valid	136	133	104	112	
N of Miss	5	3	0	0	

Table 78: How old were you when you first: belonged to a gang?

Response	6	8	10	12	Total
Never	96.4	90.2	97.1	97.3	95.1
10 or younger	2.2	3.8	1.0	0.9	2.0
11	1.4	1.5	0.0	0.0	0.8
12	0.0	2.3	1.0	0.9	1.0
13	0.0	8.0	0.0	0.0	0.2
14	0.0	1.5	0.0	0.9	0.6
15	0.0	0.0	0.0	0.0	0.0
16	0.0	0.0	1.0	0.0	0.2
17 or older	0.0	0.0	0.0	0.0	0.0
N of Valid	139	133	104	112	488
N of Miss	2	3	0	0	5

Table 79: How wrong do you think it is for someone your age to: take a handgun to school?

Response	6	8	10	12	Total
Very wrong	91.5	81.1	88.5	90.2	87.7
Wrong	5.7	9.8	10.6	5.4	7.8
A little bit wrong	2.1	6.1	1.0	3.6	3.3
Not wrong at all	0.7	3.0	0.0	0.9	1.
N of Valid	141	132	104	112	
N of Miss	0	4	0	0	

Table 80: How wrong do you think it is for someone your age to: steal anything worth more than \$5?

Response	6	8	10	12	Total	
Very wrong	62.1	51.5	46.2	55.0	54.2	
Wrong	29.3	31.8	33.7	32.4	31.6	
A little bit wrong	7.9	12.1	18.3	9.9	11.7	
Not wrong at all	0.7	4.5	1.9	2.7	2.5	
N of Valid	140	132	104	111	487	
N of Miss	1	4	0	1	6	

Table 81: How wrong do you think it is for someone your age to: pick a fight with someone?

Response	6	8	10	12	Total	
Very wrong	50.0	29.5	28.2	34.2	36.2	
Wrong	35.0	30.3	31.1	30.6	31.9	
A little bit wrong	14.3	26.5	30.1	25.2	23.5	
Not wrong at all	0.7	13.6	10.7	9.9	8.4	
N of Valid	140	132	103	111	486	
N of Miss	1	4	1	1	7	

Table 82: How wrong do you think it is for someone your age to: attack someone with the idea of seriously hurting them?

Response	6	8	10	12	Total
Very wrong 77.	.1 5	55.7	53.4	55.0	61.2
Wrong 12.	.9 2	25.2	24.3	34.2	23.5
A little bit wrong 6.	.4 1	13.0	16.5	8.1	10.7
Not wrong at all 3.	.6	6.1	5.8	2.7	4.5
N of Valid 14	10	131	103	111	485
N of Miss	1	5	1	1	8

Table 83: How wrong do you think it is for someone your age to: stay away from school all day when their parents think they are at school?

Response	6	8	10	12	Total	
Very wrong	82.7	53.0	46.6	34.8	56.0	
Wrong	10.8	20.5	28.2	25.9	20.6	
A little bit wrong	4.3	18.2	20.4	32.1	17.9	
Not wrong at all	2.2	8.3	4.9	7.1	5.6	
N of Valid	139	132	103	112	486	
N of Miss	2	4	1	0	7	

Table 84: How wrong do you think it is for someone your age to: drink beer, wine or hard liquor (for example, vodka, whiskey, or gin) regularly?

Response	6	8	10	12	Total			
Very wrong	85.6	47.7	36.9	34.8	53.3			
Wrong	6.5	23.5	23.3	17.9	17.3			
A little bit wrong	6.5	13.6	30.1	27.7	18.3			
Not wrong at all	1.4	15.2	9.7	19.6	11.1			
N of Valid	139	132	103	112	486			
N of Miss	2	4	1	0	7			

Table 85: How wrong do you think it is for someone your age to: smoke cigarettes?

Response	6	8	10	12	Total	
Very wrong	87.1	55.3	47.1	41.1	59.3	
Wrong	7.2	22.7	30.8	17.9	18.9	
A little bit wrong	5.0	9.1	11.5	26.8	12.5	
Not wrong at all	0.7	12.9	10.6	14.3	9.2	
N of Valid	139	132	104	112	487	
N of Miss	2	4	0	0	6	

Table 86: How wrong do you think it is for someone your age to: smoke marijuana?

Response	6	8	10	12	Total	
Very wrong	92.1	70.2	66.3	48.2	70.6	
Wrong	2.2	9.2	15.4	22.3	11.5	
A little bit wrong	4.3	9.2	7.7	15.2	8.8	
Not wrong at all	1.4	11.5	10.6	14.3	9.1	
N of Valid	139	131	104	112	486	
N of Miss	2	5	0	0	7	

Table 87: How wrong do you think it is for someone your age to: use LSD, cocaine, amphetamines or another illegal drug?

Response	6	8	10	12	Total
Very wrong	97.8	89.4	90.4	89.3	92.0
Wrong	0.7	6.8	4.8	7.1	4.
A little bit wrong	0.0	2.3	1.9	2.7	
Not wrong at all	1.4	1.5	2.9	0.9	
N of Valid	139	132	104	112	
N of Miss	2	4	0	0	

Table 88: At school during the past 12 months, did you receive help from the resource teacher, speech therapist or other special education teacher?

Response	6	8	10	12	Total	
No	79.6	88.9	90.6	90.3	87.3	
Yes	20.4	11.1	9.4	9.7	12.7	
N of Valid	108	117	96	103	424	
N of Miss	33	19	8	9	69	

Table 89: How many times have you done the following things? done what feels good no matter what.

Response	6	8	10	12	Total	
Never	45.0	32.6	27.5	24.3	32.9	
I've done it, but not in the past year	16.3	15.5	12.7	12.6	14.4	
Less than once a month	7.8	14.7	10.8	15.3	12.1	
About once a month	4.7	10.1	14.7	7.2	8.9	
2 or 3 times a month	9.3	7.0	11.8	13.5	10.2	
Once a week or more	17.1	20.2	22.5	27.0	21.4	
N of Valid	129	129	102	111	471	
N of Miss	12	7	2	1	22	

Table 90: How many times have you done the following things? done something dangerous because someone dared you to do it.

Response	6	8	10	12	Total
Never	66.4	44.6	35.0	40.2	47.7
I've done it, but not in the past year	21.9	20.0	22.3	22.3	21.6
Less than once a month	4.4	9.2	20.4	18.8	12.4
About once a month	1.5	8.5	7.8	7.1	6.0
2 or 3 times a month	2.9	6.2	11.7	8.0	6.8
Once a week or more	2.9	11.5	2.9	3.6	5.4
N of Valid	137	130	103	112	48
N of Miss	4	6	1	0	11

Table 91: How many times have you done the following things? done crazy things even if they are a little dangerous.

Response	6	8	10	12	Total
Never	53.7	31.3	19.4	25.0	33.6
I've done it, but not in the past year	24.3	20.6	21.4	18.8	21.4
Less than once a month	7.4	8.4	19.4	19.6	13.1
About once a month	3.7	6.9	10.7	7.1	6.8
2 or 3 times a month	2.2	11.5	15.5	14.3	10.4
Once a week or more	8.8	21.4	13.6	15.2	14.7
N of Valid	136	131	103	112	482
N of Miss	5	5	1	0	11

Table 92: How many times in the past year (12 months) have you: been suspended from school?

Response	6	8	10	12	Total
Never	97.9	89.5	88.5	95.5	93.0
1 to 2 times	2.1	9.0	8.7	4.5	5.9
3 to 5 times	0.0	1.5	1.9	0.0	(
6 to 9 times	0.0	0.0	0.0	0.0	(
10 to 19 times	0.0	0.0	1.0	0.0	
20 to 29 times	0.0	0.0	0.0	0.0	
30 to 39 times	0.0	0.0	0.0	0.0	
40+ times	0.0	0.0	0.0	0.0	
N of Valid	140	133	104	112	
N of Miss	1	3	0	0	

Table 93: How many times in the past year (12 months) have you: carried a handgun?

Response	6	8	10	12	Total
Never	93.6	85.7	93.3	95.5	91.8
1 to 2 times	3.6	3.8	1.0	0.0	2.2
3 to 5 times	1.4	4.5	2.9	2.7	2.9
6 to 9 times	0.0	2.3	1.0	0.0	0.8
10 to 19 times	1.4	2.3	0.0	0.0	1.0
20 to 29 times	0.0	0.0	1.0	0.0	0.2
30 to 39 times	0.0	0.0	0.0	0.0	0.0
40+ times	0.0	1.5	1.0	1.8	1.0
N of Valid	140	133	104	112	48
N of Miss	1	3	0	0	

Table 94: How many times in the past year (12 months) have you: sold illegal drugs?

Response	6	8	10	12	Total
Never	98.6	96.2	92.3	93.8	95.5
1 to 2 times	1.4	2.3	2.9	0.0	1.6
3 to 5 times	0.0	0.0	1.9	0.9	0.6
6 to 9 times	0.0	0.0	0.0	1.8	0.4
10 to 19 times	0.0	0.0	1.0	0.9	0.4
20 to 29 times	0.0	0.0	1.0	1.8	0.6
30 to 39 times	0.0	0.0	0.0	0.9	0.2
40+ times	0.0	1.5	1.0	0.0	0.6
N of Valid	139	133	104	112	488
N of Miss	2	3	0	0	

Table 95: How many times in the past year (12 months) have you: stolen or tried to steal a motor vehicle such as a car or motorcycle?

Response	6	8	10	12	Total
Never	97.1	96.2	95.2	99.1	96.9
1 to 2 times	2.9	2.3	2.9	0.0	2
3 to 5 times	0.0	0.0	1.0	0.9	
6 to 9 times	0.0	0.8	1.0	0.0	
10 to 19 times	0.0	0.8	0.0	0.0	
20 to 29 times	0.0	0.0	0.0	0.0	
30 to 39 times	0.0	0.0	0.0	0.0	I
40+ times	0.0	0.0	0.0	0.0	
N of Valid	140	133	104	112	
N of Miss	1	3	0	0	

Table 96: How many times in the past year (12 months) have you: participated in clubs, organizations or activities at school?

Response	6	8	10	12	Total	
Never 19	0.0	18.9	14.6	16.1	17.4	
1 to 2 times 24	1.1	14.4	8.7	11.6	15.3	
3 to 5 times 20	0.4	16.7	13.6	8.9	15.3	
6 to 9 times	8.8	6.1	17.5	11.6	10.5	
10 to 19 times 6	6.6	9.1	8.7	12.5	9.1	
20 to 29 times 5	5.1	5.3	6.8	13.4	7.4	
30 to 39 times 2	2.2	3.8	4.9	4.5	3.7	
40+ times 13	3.9	25.8	25.2	21.4	21.3	
N of Valid	37	132	103	112	484	
N of Miss	4	4	1	0	9	

Table 97: How many times in the past year (12 months) have you: been arrested?

Response	6	8	10	12	Total
Never	99.3	93.2	94.2	91.1	94.7
1 to 2 times	0.7	4.5	3.8	8.0	4
3 to 5 times	0.0	1.5	0.0	0.9	
6 to 9 times	0.0	0.8	1.0	0.0	I
10 to 19 times	0.0	0.0	0.0	0.0	
20 to 29 times	0.0	0.0	1.0	0.0	
30 to 39 times	0.0	0.0	0.0	0.0	
40+ times	0.0	0.0	0.0	0.0	
N of Valid	139	133	104	112	
N of Miss	2	3	0	0	

Table 98: How many times in the past year (12 months) have you: done extra work on your own for school?

Response	6	8	10	12	Total
Never	32.6	37.4	23.3	38.4	33.3
1 to 2 times	28.3	16.8	21.4	8.0	19.0
3 to 5 times	14.5	17.6	21.4	22.3	18.6
6 to 9 times	14.5	7.6	6.8	8.9	9.7
10 to 19 times	1.4	8.4	11.7	9.8	7.4
20 to 29 times	1.4	3.8	4.9	4.5	3.5
30 to 39 times	0.7	2.3	0.0	2.7	1.4
40+ times	6.5	6.1	10.7	5.4	7.0
N of Valid	138	131	103	112	484
N of Miss	3	5	1	0	9

Table 99: How many times in the past year (12 months) have you: attacked someone with the idea of seriously hurting them?

Response	6	8	10	12	Total
Never	85.5	75.9	75.0	82.1	79.9
1 to 2 times	9.4	14.3	17.3	12.5	13.1
3 to 5 times	2.9	5.3	4.8	3.6	4.1
6 to 9 times	1.4	1.5	1.0	0.0	1.0
10 to 19 times	0.7	1.5	1.0	0.9	1.0
20 to 29 times	0.0	8.0	1.0	0.0	0.4
30 to 39 times	0.0	0.0	0.0	0.0	0.0
40+ times	0.0	0.8	0.0	0.9	0.4
N of Valid	138	133	104	112	487
N of Miss	3	3	0	0	6

Table 100: How many times in the past year (12 months) have you: been drunk or high at school?

Response	6	8	10	12	Total
Never	97.1	85.7	83.7	76.8	86.5
1 to 2 times	1.4	4.5	10.6	8.0	5
3 to 5 times	0.7	2.3	2.9	4.5	
6 to 9 times	0.0	1.5	1.9	2.7	
10 to 19 times	0.7	3.0	1.0	1.8	
20 to 29 times	0.0	2.3	0.0	2.7	
30 to 39 times	0.0	0.0	0.0	1.8	Ì
40+ times	0.0	8.0	0.0	1.8	
N of Valid	140	133	104	112	
N of Miss	1	3	0	0	

Table 101: How many times in the past year (12 months) have you: volunteered to do community service?

Response	6	8	10	12	Total	
Never	49.6	52.3	39.4	50.9	48.5	
1 to 2 times	21.2	18.9	25.0	19.6	21.0	
3 to 5 times	13.9	7.6	13.5	16.1	12.6	
6 to 9 times	5.8	6.8	11.5	4.5	7.0	
10 to 19 times	4.4	2.3	7.7	7.1	5.2	
20 to 29 times	0.7	6.1	0.0	0.9	2.1	
30 to 39 times	0.7	8.0	0.0	0.0	0.4	
40+ times	3.6	5.3	2.9	0.9	3.3	
N of Valid	137	132	104	112	485	
N of Miss	4	4	0	0	8	

Table 102: How many times in the past year (12 months) have you: taken a handgun to school?

Response	6	8	10	12	Total
Never	99.3	98.5	95.2	98.2	98.0
1 to 2 times	0.7	1.5	2.9	0.0	1.2
3 to 5 times	0.0	0.0	1.0	1.8	0.
6 to 9 times	0.0	0.0	0.0	0.0	0.
10 to 19 times	0.0	0.0	0.0	0.0	0.
20 to 29 times	0.0	0.0	0.0	0.0	0
30 to 39 times	0.0	0.0	1.0	0.0	0
40+ times	0.0	0.0	0.0	0.0	
N of Valid	140	133	104	112	
N of Miss	1	3	0	0	

Table 103: Are you currently on probation, or assigned a probation officer with Juvenile Court?

Response	6	8	10	12	Total
No	98.5	93.1	96.1	94.6	95.6
Yes	1.5	6.9	3.9	5.4	4.4
N of Valid	136	131	103	112	482
N of Miss	5	5	1	0	11

Table 104: Have you ever belonged to a gang?

Response	6	8	10	12	Total
No	92.8	86.3	93.3	96.4	92.0
No, but would like to	4.3	1.5	2.9	0.0	2.3
Yes, in the past	2.2	8.4	3.8	2.7	4.3
Yes, belong now	0.7	3.8	0.0	0.9	1.4
Yes, but would like to get out	0.0	0.0	0.0	0.0	0.0
N of Valid	138	131	104	112	485
N of Miss	3	5	0	0	8

Table 105: If you have ever belonged to a gang, did that gang have a name?

Response	6	8	10	12	Total
No	8.8	9.1	10.6	4.5	8.3
Yes	2.2	9.1	2.9	3.6	4.5
I have never belonged to a gang	89.1	81.8	86.5	91.9	87.2
N of Valid	137	132	104	111	484
N of Miss	4	4	0	1	9

Table 106: You're looking at CD's in a music store with a friend. You look up and see her slip a CD under her coat. She smiles and says 'Which one do you want? Go ahead, take it while nobody's around.' There is nobody in sight, no employees and no other customers. What would you do now?

Response	6	8	10	12	Total	
Ignore her	11.5	15.8	27.9	21.4	18.4	
Grab a CD and leave the store	3.6	15.0	10.6	18.8	11.7	
Tell her to put the CD back	61.2	40.6	34.6	21.4	40.8	
Act like it is a joke, and ask her to put	23.7	28.6	26.9	38.4	29.1	
the CD back						
N of Valid	139	133	104	112	488	
N of Miss	2	3	0	0	5	

Table 107: You are visiting another part of town, and you don't know any of the people your age there. You are walking down the street, and some teenager you don't know is walking toward you. He is about your size, and as he is about to pass you, he deliberately bumps into you and you almost lose your balance. What would you say or do?

Response	6	8	10	12	Total	
Push the person back	9.5	20.6	14.6	10.9	13.9	
Say 'Excuse me' and keep on walking	54.0	38.9	50.5	54.5	49.3	
Say 'Watch where you are going' and	31.4	26.0	23.3	23.6	26.4	
keep on walking						
Swear at the person and walk away	5.1	14.5	11.7	10.9	10.4	
N of Valid	137	131	103	110	481	
N of Miss	4	5	1	2	12	

Table 108: You are at a party at someone's house, and one of your friends offers you a drink containing alcohol. What would you say or do?

Response	6	8	10	12	Total
Drink it	2.9	34.4	43.3	44.6	29.6
Tell your friend, 'No thanks, I don't drink'	49.6	33.6	26.9	24.1	34.6
and suggest that you and your friend go					
and do something else					
Just say, 'No thanks' and walk away	32.4	19.1	20.2	25.9	24.7
Make up a good excuse, tell your friend	15.1	13.0	9.6	5.4	11.1
you had something else to do, and leave					
N of Valid	139	131	104	112	486
N of Miss	2	5	0	0	7

Table 109: It's 8:00 on a weeknight and you are about to go over to a friend's home when your mother asks you where you are going. You say 'Oh, just going to go hang out with some friends.' She says, 'No, you'll just get into trouble if you go out. Stay home tonight.' What would you do now?

Response	6	8	10	12	Total		
Leave the house anyway	2.2	10.7	11.0	7.3	7.5		
Explain what you are going to do with	55.1	67.2	74.0	71.6	66.1		
your friends, tell her when you will get							
home, and ask if you can go out							
Not say anything and start watching TV	36.2	12.2	5.0	10.1	17.2		
Get into an argument with her	6.5	9.9	10.0	11.0	9.2		
N of Valid	138	131	100	109	478		
N of Miss	3	5	4	3	15		

Table 110: How often do you attend religious services or activities?

Response	6	8	10	12	Total	
Never	12.2	12.5	11.5	18.8	13.7	
Rarely	23.0	17.2	24.0	30.4	23.4	
1-2 Times a Month	7.9	12.5	17.3	11.6	12.0	
About Once a Week or More	56.8	57.8	47.1	39.3	50.9	
N of Valid	139	128	104	112	483	
N of Miss	2	8	0	0	10	

Table 111: I do the opposite of what people tell me, just to get them mad.

Response	6	8	10	12	Total	
Very False	47.1	34.4	43.1	40.2	41.2	
Somewhat False	31.2	35.1	28.4	30.4	31.5	
Somewhat True	19.6	26.0	25.5	26.8	24.2	
Very True	2.2	4.6	2.9	2.7	3.1	
N of Valid	138	131	102	112	483	
N of Miss	3	5	2	0	10	

Table 112: I like to see how much I can get away with.

Response	6	8	10	12	Total
Very False	57.1	38.2	32.0	24.1	39.1
Somewhat False	26.4	22.9	29.1	28.6	26.5
Somewhat True	14.3	23.7	34.0	40.2	27.0
Very True	2.1	15.3	4.9	7.1	7.4
N of Valid	140	131	103	112	486
N of Miss	1	5	1	0	7

Table 113: I ignore rules that get in my way.

Response	6	8	10	12	Total	
Very False	61.5	40.0	38.8	33.6	44.4	
Somewhat False	23.7	25.4	25.2	30.9	26.2	
Somewhat True	10.4	26.9	31.1	29.1	23.6	
Very True	4.4	7.7	4.9	6.4	5.9	
N of Valid	135	130	103	110	478	
N of Miss	6	6	1	2	15	

Table 114: I think sometimes it's okay to cheat at school.

Response	6	8	10	12	Total
NO!	75.5	32.8	23.1	17.9	39.5
no	18.7	25.2	24.0	34.8	25.3
yes	5.8	33.6	42.3	33.0	27.4
YES!	0.0	8.4	10.6	14.3	7.8
N of Valid	139	131	104	112	486
N of Miss	2	5	0	0	7

Table 115: It is important to think before you act.

Response	6	8	10	12	Total
NO!	3.6	2.3	0.0	1.8	2.1
no	7.2	10.8	6.7	6.3	7.9
yes	20.3	37.7	51.9	39.3	36.2
YES!	68.8	49.2	41.3	52.7	53.9
N of Valid	138	130	104	112	484
N of Miss	3	6	0	0	9

Table 116: Sometimes I think that life is not worth it.

Response	6	8	10	12	Total	
NO!	55.6	48.5	42.7	42.9	47.9	
no	18.5	14.6	22.3	31.3	21.3	
yes	17.0	25.4	26.2	18.8	21.7	
YES!	8.9	11.5	8.7	7.1	9.2	
N of Valid	135	130	103	112	480	
N of Miss	6	6	1	0	13	

Table 117: At times I think I am no good at all.

Response	6	8	10	12	Total	
NO!	24.8	26.6	30.8	22.5	26.0	
no	19.0	28.1	28.8	28.8	25.8	
yes	35.0	29.7	32.7	36.9	33.5	
YES!	21.2	15.6	7.7	11.7	14.6	
N of Valid	137	128	104	111	480	
N of Miss	4	8	0	1	13	

Table 118: All in all, I am inclined to think that I am a failure.

Response	6	8	10	12	Total
NO!	48.9	42.6	50.5	36.9	44.8
no	24.4	31.0	29.1	44.1	31.8
yes	16.3	14.7	15.5	15.3	15.5
YES!	10.4	11.6	4.9	3.6	7.9
N of Valid	135	129	103	111	478
N of Miss	6	7	1	1	15

Table 119: In the past year, have you felt depressed or sad MOST days, even if you felt okay sometimes?

Response	6	8	10	12	Total	
NO!	27.7	28.5	32.7	21.4	27.5	
no	21.9	23.1	26.9	33.9	26.1	
yes	28.5	24.6	27.9	25.0	26.5	
YES!	21.9	23.8	12.5	19.6	19.9	
N of Valid	137	130	104	112	483	
N of Miss	4	6	0	0	10	

Table 120: It is all right to beat up people if they start the fight.

Response	6	8	10	12	Total	
NO! 55	.5	23.8	26.0	18.8	32.1	
no 19	.7	20.8	13.5	21.4	19.0	
yes 12	.4	26.2	37.5	31.3	25.9	
YES! 12	.4	29.2	23.1	28.6	23.0	
N of Valid	37	130	104	112	483	
N of Miss	4	6	0	0	10	

Table 121: I think it is okay to take something without asking if you can get away with it.

Response	6	8	10	12	Total
NO!	83.3	51.9	44.7	49.1	58.7
no	13.0	33.6	44.7	42.9	32.2
yes	2.9	11.5	8.7	8.0	7.6
YES!	0.7	3.1	1.9	0.0	1.4
N of Valid	138	131	103	112	4
N of Miss	3	5	1	0	

Table 122: Sometimes we don't know what we will do as adults, but we may have an idea. Please answer how true these statements may be for you. WHEN I AM AN ADULT I WILL: smoke cigarettes.

Response	6	8	10	12	Total	
NO!	84.7	68.5	72.8	65.2	73.2	
no	11.7	18.5	15.5	17.9	15.8	
yes	3.6	6.2	8.7	10.7	7.1	
YES!	0.0	6.9	2.9	6.3	3.9	
N of Valid	137	130	103	112	482	
N of Miss	4	6	1	0	11	

Table 123: Sometimes we don't know what we will do as adults, but we may have an idea. Please answer how true these statements may be for you. WHEN I AM AN ADULT I WILL: drink beer, wine, or liquor.

Response	6	8	10	12	Total	
NO!	61.3	39.2	22.3	25.2	38.7	
no	22.6	17.7	17.5	17.1	18.9	
yes	13.9	24.6	46.6	38.7	29.5	
YES!	2.2	18.5	13.6	18.9	12.9	
N of Valid	137	130	103	111	481	
N of Miss	4	6	1	1	12	

Table 124: Sometimes we don't know what we will do as adults, but we may have an idea. Please answer how true these statements may be for you. WHEN I AM AN ADULT I WILL: smoke marijuana.

Response	6	8	10	12	Total			
NO!	93.4	76.9	73.1	64.9	78.0			
no	5.1	10.0	18.3	15.3	11.6			
yes	0.7	4.6	4.8	12.6	5.4			
YES!	0.7	8.5	3.8	7.2	5.0			
N of Valid	137	130	104	111	482			
N of Miss	4	6	0	1	11			

Table 125: Sometimes we don't know what we will do as adults, but we may have an idea. Please answer how true these statements may be for you. WHEN I AM AN ADULT I WILL: use LSD, cocaine, amphetamines or another illegal drug.

Response	6	8	10	12	Total
NO!	95.6	92.2	87.4	91.1	91.9
no	4.4	6.2	10.7	7.1	6.9
yes	0.0	8.0	1.9	0.9	0.
YES!	0.0	8.0	0.0	0.9	
N of Valid	137	129	103	112	
N of Miss	4	7	1	0	

Table 126: How much do you think people risk harming themselves (physically or in other ways) if they: smoked one or more packs of cigarettes per day?

Response	6	8	10	12	Total
No risk	6.6	4.7	4.8	1.8	4.6
Slight risk	4.4	11.6	2.9	5.4	6.2
Moderate risk 2	1.3	17.8	22.1	23.2	21.0
Great risk 6	7.6	65.9	70.2	69.6	68.2
N of Valid	136	129	104	112	481
N of Miss	5	7	0	0	12

Table 127: How much do you think people risk harming themselves (physically or in other ways) if they: try marijuana once or twice?

Response	6	8	10	12	Total	
No risk	7.4	16.3	19.2	27.3	16.9	
Slight risk	15.4	21.7	40.4	28.2	25.5	
Moderate risk	22.8	28.7	9.6	19.1	20.7	
Great risk	54.4	33.3	30.8	25.5	37.0	
N of Valid	136	129	104	110	479	
N of Miss	5	7	0	2	14	

Table 128: How much do you think people risk harming themselves (physically or in other ways) if they: smoke marijuana regularly?

Response	6	8	10	12	Total	
No risk	7.4	8.0	12.0	11.0	9.4	
Slight risk	2.2	8.8	16.0	19.3	10.9	
Moderate risk	10.3	14.4	20.0	22.0	16.2	
Great risk	80.1	68.8	52.0	47.7	63.6	
N of Valid	136	125	100	109	470	
N of Miss	5	11	4	3	23	

Table 129: How much do you think people risk harming themselves (physically or in other ways) if they: take one or two drinks of an alcoholic beverage (beer, wine, liquor) nearly every day?

Response	6	8	10	12	Total	
No risk	8.1	16.3	13.5	12.7	12.5	
Slight risk	24.3	25.6	29.8	27.3	26.5	
Moderate risk	27.9	31.0	34.6	30.0	30.7	
Great risk	39.7	27.1	22.1	30.0	30.3	
N of Valid	136	129	104	110	479	
N of Miss	5	7	0	2	14	

Table 130: How much do you think people risk harming themselves (physically or in other ways) if they: have five or more drinks once or twice each weekend?

Response	6	8	10	12	Total	
No risk 8	.1	10.9	11.5	9.8	10.0	
Slight risk 11	.0	15.5	15.4	19.6	15.2	
Moderate risk 25	.0	28.7	26.9	25.9	26.6	
Great risk 55	.9	45.0	46.2	44.6	48.2	
N of Valid	36	129	104	112	481	
N of Miss	5	7	0	0	12	

Table 131: On how many occasions have you had alcoholic beverages (beer, wine or hard liquor) to drink in your lifetime - more than just a few sips?

Response	6	8	10	12	Total
0	79.3	48.9	33.3	26.8	49.3
1-2	12.1	13.0	16.7	11.6	13.2
3-5	2.1	9.9	17.6	13.4	10.1
6-9	2.9	11.5	10.8	3.6	7.0
10-19	1.4	6.1	10.8	8.0	6.2
20-39	0.7	3.1	2.0	10.7	3.9
40+	1.4	7.6	8.8	25.9	10.3
N of Valid	140	131	102	112	485
N of Miss	1	5	2	0	8

Table 132: On how many occasions have you had beer, wine or hard liquor to drink during the past 30 days?

Response	6	8	10	12	Total
0	95.0	75.2	69.6	61.6	76.6
1-2	3.6	12.4	18.6	11.6	11.0
3-5	0.7	6.2	3.9	8.0	4.
6-9	0.0	2.3	4.9	8.0	3
10-19	0.7	1.6	2.0	8.0	
20-39	0.0	0.8	1.0	0.9	
40+	0.0	1.6	0.0	1.8	
N of Valid	139	129	102	112	١
N of Miss	2	7	2	0	

Table 133: On how many occasions have you used marijuana (grass, pot) or hashish (hash, hash oil) in your lifetime?

Response	6	8	10	12	Total
0	97.1	83.8	69.6	62.2	79.7
1-2	0.7	3.1	8.8	6.3	4.3
3-5	0.7	3.8	3.9	7.2	3.7
6-9	0.0	8.0	3.9	6.3	2.5
10-19	0.0	2.3	3.9	3.6	2.3
20-39	0.7	0.0	2.0	2.7	1.2
40+	0.7	6.2	7.8	11.7	6.2
N of Valid	140	130	102	111	483
N of Miss	1	6	2	1	10

Table 134: On how many occasions have you used marijuana (grass, pot) or hashish (hash, hash oil) during the past 30 days?

Response	6	8	10	12	Total
0	98.6	93.1	87.4	82.9	91.1
1-2	0.7	1.5	4.9	7.2	3.3
3-5	0.0	3.1	2.9	0.9	1.
6-9	0.0	0.8	3.9	2.7	1.
10-19	0.0	0.0	0.0	2.7	(
20-39	0.7	1.5	1.0	0.9	
40+	0.0	0.0	0.0	2.7	
N of Valid	140	131	103	111	
N of Miss	1	5	1	1	

Table 135: On how many occasions have you used LSD or other psychedelics in your lifetime?

Response	6	8	10	12	Total
0	100.0	99.2	99.0	96.4	98.8
1-2	0.0	0.8	0.0	1.8	0.6
3-5	0.0	0.0	1.0	0.0	0.
6-9	0.0	0.0	0.0	0.0	0
10-19	0.0	0.0	0.0	0.9	(
20-39	0.0	0.0	0.0	0.0	
40+	0.0	0.0	0.0	0.9	
N of Valid	136	131	102	112	
N of Miss	5	5	2	0	

Table 136: On how many occasions have you used LSD or other psychedelics during the past 30 days?

Response	6	8	10	12	Total
0	100.0	100.0	99.0	99.1	99.6
1-2	0.0	0.0	0.0	0.0	
3-5	0.0	0.0	1.0	0.9	
6-9	0.0	0.0	0.0	0.0	
10-19	0.0	0.0	0.0	0.0	
20-39	0.0	0.0	0.0	0.0	
40+	0.0	0.0	0.0	0.0	
N of Valid	137	131	103	112	
N of Miss	4	5	1	0	

Table 137: On how many occasions have you used cocaine or crack in your lifetime?

Response	6	8	10	12	Total
0	99.3	98.5	95.1	92.9	96.7
1-2	0.7	8.0	2.9	2.7	1.6
3-5	0.0	8.0	0.0	2.7	8.0
6-9	0.0	0.0	1.9	0.9	0.6
10-19	0.0	0.0	0.0	0.0	0.0
20-39	0.0	0.0	0.0	0.9	0.2
40+	0.0	0.0	0.0	0.0	0.0
N of Valid	139	131	103	112	485
N of Miss	2	5	1	0	:

Table 138: On how many occasions have you used cocaine or crack during the past 30 days?

Response	6	8	10	12	Total
0	100.0	99.2	99.0	98.2	99.2
1-2	0.0	0.8	0.0	0.9	0
3-5	0.0	0.0	0.0	0.9	
6-9	0.0	0.0	1.0	0.0	
10-19	0.0	0.0	0.0	0.0	
20-39	0.0	0.0	0.0	0.0	
40+	0.0	0.0	0.0	0.0	
N of Valid	139	131	103	111	
N of Miss	2	5	1	1	

Table 139: On how many occasions have you sniffed glue, breathed the contents of an aerosol spray can, or inhaled other gases or sprays, in order to get high in your lifetime?

Response	6	8	10	12	Total
0	89.1	80.2	82.5	80.2	83.2
1-2	8.0	8.4	9.7	9.0	8.7
3-5	0.0	3.8	1.9	5.4	2.7
6-9	0.0	1.5	3.9	2.7	1.9
10-19	0.7	3.1	0.0	1.8	1.4
20-39	1.4	0.0	1.9	0.0	0.8
40+	0.7	3.1	0.0	0.9	1.2
N of Valid	138	131	103	111	483
N of Miss	3	5	1	1	10

Table 140: On how many occasions have you sniffed glue, breathed the contents of an aerosol spray can, or inhaled other gases or sprays, in order to get high during the past 30 days?

Response	6	8	10	12	Total
0	95.7	94.6	96.0	99.1	96.3
1-2	2.2	2.3	3.0	0.0	1.9
3-5	0.7	0.0	0.0	0.0	0.
6-9	0.7	1.6	1.0	0.9	1.
10-19	0.7	0.8	0.0	0.0	0
20-39	0.0	8.0	0.0	0.0	
40+	0.0	0.0	0.0	0.0	
N of Valid	139	129	101	112	
N of Miss	2	7	3	0	

Table 141: On how many occasions have you used phenoxydine (pox, px, breeze) in your lifetime?

Response	6	8	10	12	Total
0	100.0	100.0	100.0	100.0	100.0
1-2	0.0	0.0	0.0	0.0	0.0
3-5	0.0	0.0	0.0	0.0	0.0
6-9	0.0	0.0	0.0	0.0	0.0
10-19	0.0	0.0	0.0	0.0	0.0
20-39	0.0	0.0	0.0	0.0	0.0
40+	0.0	0.0	0.0	0.0	0.0
N of Valid	134	131	102	112	479
N of Miss	7	5	2	0	14

Table 142: On how many occasions have you used phenoxydine (pox, px, breeze) during the past 30 days?

Response	6	8	10	12	Total
0	100.0	100.0	100.0	100.0	100.0
1-2	0.0	0.0	0.0	0.0	0.0
3-5	0.0	0.0	0.0	0.0	0.0
6-9	0.0	0.0	0.0	0.0	0.0
10-19	0.0	0.0	0.0	0.0	0.0
20-39	0.0	0.0	0.0	0.0	0.0
40+	0.0	0.0	0.0	0.0	0.0
N of Valid	134	128	100	112	474
N of Miss	7	8	4	0	19

Table 143: On how many occasions have you used sedatives (tranquilizers, such as Valium or Xanax, barbiturates, or sleeping pills) without a doctor telling you to take them, in your lifetime?

Response	6	8	10	12	Total
0	95.6	80.8	69.6	70.5	80.2
1-2	2.9	7.7	10.8	9.8	7.5
3-5	0.7	2.3	8.8	3.6	3.5
6-9	0.0	3.1	6.9	2.7	2.9
10-19	0.0	0.8	2.0	5.4	1.9
20-39	0.0	8.0	0.0	3.6	1.0
40+	0.7	4.6	2.0	4.5	2.9
N of Valid	137	130	102	112	481
N of Miss	4	6	2	0	12

Table 144: On how many occasions have you used sedatives (tranquilizers, such as Valium or Xanax, barbiturates, or sleeping pills) without a doctor telling you to take them, during the past 30 days?

Response	6	8	10	12	Total
0	98.5	89.9	86.3	88.4	91.3
1-2	0.7	4.7	8.8	6.3	4.8
3-5	0.0	3.1	1.0	2.7	1.7
6-9	0.0	8.0	2.0	1.8	1.0
10-19	0.0	0.0	2.0	0.9	0.6
20-39	0.0	8.0	0.0	0.0	0.2
40+	0.7	8.0	0.0	0.0	0.4
N of Valid	137	129	102	112	480
N of Miss	4	7	2	0	13

Table 145: On how many occasions have you used Methamphetamines (meth, speed, crank, crystal meth) in your lifetime?

Response	6	8	10	12	Total
0	99.3	97.7	97.1	94.6	97.3
1-2	0.7	8.0	2.0	1.8	1.2
3-5	0.0	8.0	0.0	0.0	0.2
6-9	0.0	0.0	1.0	0.9	0.4
10-19	0.0	0.0	0.0	0.9	0.2
20-39	0.0	0.0	0.0	0.0	0.
40+	0.0	8.0	0.0	1.8	0.0
N of Valid	138	129	102	112	48
N of Miss	3	7	2	0	

Table 146: On how many occasions have you used Methamphetamines (meth, speed, crank, crystal meth) in the past 30 days?

Response	6	8	10	12	Total
0	100.0	99.2	99.0	99.1	99.4
1-2	0.0	0.0	0.0	0.9	(
3-5	0.0	0.8	0.0	0.0	
6-9	0.0	0.0	1.0	0.0	
10-19	0.0	0.0	0.0	0.0	
20-39	0.0	0.0	0.0	0.0	
40+	0.0	0.0	0.0	0.0	
N of Valid	138	128	102	112	ľ
N of Miss	3	8	2	0	I

Table 147: On how many occasions have you used stimulants, other than Methamphetamines (such as amphetamines, Ritalin or Dexedrine) without a doctor telling you to take them, in your lifetime?

Response	6	8	10	12	Total
0	99.3	96.9	95.1	94.6	96.7
1-2	0.7	1.6	2.0	0.9	1.3
3-5	0.0	0.0	1.0	1.8	0.6
6-9	0.0	0.0	1.0	1.8	0.6
10-19	0.0	0.0	0.0	0.0	0.0
20-39	0.0	0.0	0.0	0.0	0.0
40+	0.0	1.6	1.0	0.9	0.8
N of Valid	138	127	102	112	479
N of Miss	3	9	2	0	14

Table 148: On how many occasions have you used stimulants, other than Methamphetamines (such as amphetamines, Ritalin or Dexedrine) without a doctor telling you to take them, during the past 30 days?

Response	6	8	10	12	Total
0	100.0	98.4	99.0	100.0	99.4
1-2	0.0	0.0	0.0	0.0	0.0
3-5	0.0	8.0	0.0	0.0	0.2
6-9	0.0	0.0	1.0	0.0	0.2
10-19	0.0	0.0	0.0	0.0	0.0
20-39	0.0	0.0	0.0	0.0	0.0
40+	0.0	8.0	0.0	0.0	0.2
N of Valid	138	126	102	112	478
N of Miss	3	10	2	0	1

Table 149: On how many occasions have you used heroin or other opiates in your lifetime?

Response	6	8	10	12	Total
0	100.0	98.4	97.1	97.3	98.3
1-2	0.0	8.0	0.0	0.0	0.2
3-5	0.0	0.8	1.0	0.0	0.4
6-9	0.0	0.0	2.0	0.9	0.6
10-19	0.0	0.0	0.0	0.9	0.2
20-39	0.0	0.0	0.0	0.0	0.0
40+	0.0	0.0	0.0	0.9	0.2
N of Valid	132	127	102	112	473
N of Miss	9	9	2	0	20

Table 150: On how many occasions have you used heroin or other opiates during the past 30 days?

Response	6	8	10	12	Total
0	100.0	99.2	99.0	99.1	99.4
1-2	0.0	8.0	0.0	0.0	0
3-5	0.0	0.0	0.0	0.0	
6-9	0.0	0.0	1.0	0.0	
10-19	0.0	0.0	0.0	0.0	
20-39	0.0	0.0	0.0	0.9	
40+	0.0	0.0	0.0	0.0	
N of Valid	131	126	102	112	
N of Miss	10	10	2	0	

Table 151: On how many occasions have you used MDMA ('X', 'E', or ecstasy) in your lifetime?

Response	6	8	10	12	Total
0	99.2	98.4	94.0	88.4	95.3
1-2	0.8	8.0	4.0	7.1	3.
3-5	0.0	8.0	1.0	0.9	0
6-9	0.0	0.0	1.0	0.9	C
10-19	0.0	0.0	0.0	1.8	
20-39	0.0	0.0	0.0	0.9	
40+	0.0	0.0	0.0	0.0	I
N of Valid	131	127	100	112	
N of Miss	10	9	4	0	I

Table 152: On how many occasions have you used MDMA ('X', 'E', or ecstasy) during the past 30 days?

Response	6	8	10	12	Total
0	100.0	100.0	99.0	97.3	99.1
1-2	0.0	0.0	0.0	1.8	(
3-5	0.0	0.0	0.0	0.9	
6-9	0.0	0.0	1.0	0.0	
10-19	0.0	0.0	0.0	0.0	
20-39	0.0	0.0	0.0	0.0	
40+	0.0	0.0	0.0	0.0	
N of Valid	130	126	100	112	
N of Miss	11	10	4	0	

Table 153: On how many occasions have you taken prescription drugs (such as Valium, Xanax, Ritalin, Adderall, OxyContin, Darvocet, or sleeping pills) on your own-that is, without a doctor telling you to take them in your lifetime?

Response	6	8	10	12	Total
0	94.8	77.2	80.2	69.4	81.0
1-2	3.7	10.2	5.9	8.1	7.0
3-5	1.5	3.9	5.0	4.5	3.6
6-9	0.0	3.1	3.0	4.5	2.5
10-19	0.0	1.6	3.0	2.7	1.7
20-39	0.0	0.0	1.0	3.6	1.1
40+	0.0	3.9	2.0	7.2	3.2
N of Valid	134	127	101	111	473
N of Miss	7	9	3	1	2

Table 154: On how many occasions have you taken prescription drugs (such as Valium, Xanax, Ritalin, Adderall, OxyContin, Darvocet, or sleeping pills) on your own-that is, without a doctor telling you to take them during the past 30 days?

Response	6	8	10	12	Total
0	98.5	90.5	91.2	85.6	91.8
1-2	1.5	6.3	4.9	5.4	4.4
3-5	0.0	2.4	0.0	3.6	1.5
6-9	0.0	0.0	2.9	0.9	0.8
10-19	0.0	0.0	1.0	2.7	0.8
20-39	0.0	0.0	0.0	0.9	0.2
40+	0.0	8.0	0.0	0.9	0.4
N of Valid	135	126	102	111	474
N of Miss	6	10	2	1	19

Table 155: On how many occasions have you taken non-prescription medicines such as diet pills (for example, Dietac, Dexatrim or Prolamine), stay-awake pills (for example No-Doz, Vivarin, or Wake), or cough or cold medicines (robos, DXM, etc.) to get high in your lifetime?

Response	6	8	10	12	Total
0 9	95.6	87.4	82.4	83.9	87.9
1-2	1.5	5.5	8.8	3.6	4.6
3-5	0.7	1.6	0.0	2.7	1.3
6-9	1.5	8.0	2.9	5.4	2.5
10-19	0.0	8.0	3.9	0.0	1.0
20-39	0.0	8.0	1.0	1.8	0.8
40+	0.7	3.1	1.0	2.7	1.9
N of Valid	137	127	102	112	478
N of Miss	4	9	2	0	15

Table 156: On how many occasions have you taken non-prescription medicines such as diet pills (for example, Dietac, Dexatrim or Prolamine), stay-awake pills (for example No-Doz, Vivarin, or Wake), or cough or cold medicines (robos, DXM, etc.) to get high during the past 30 days?

Response	6	8	10	12	Total
0	97.1	94.4	95.0	94.6	95.4
1-2	2.9	2.4	2.0	2.7	2.
3-5	0.0	1.6	2.0	0.9	
6-9	0.0	0.8	1.0	1.8	
10-19	0.0	8.0	0.0	0.0	
20-39	0.0	0.0	0.0	0.0	
40+	0.0	0.0	0.0	0.0	
N of Valid	137	126	101	112	
N of Miss	4	10	3	0	

Table 157: On how many occasions have you been drunk or very high from drinking alcoholic beverages during the past 30 days?

Response	6	8	10	12	Total
0	97.8	87.4	82.2	73.2	86.0
1-2	1.4	5.5	11.9	11.6	7.1
3-5	0.0	3.1	2.0	3.6	2.:
6-9	0.7	2.4	2.0	4.5	2.3
10-19	0.0	0.8	2.0	6.3	2.1
20-39	0.0	0.0	0.0	0.0	0.
40+	0.0	8.0	0.0	0.9	(
N of Valid	138	127	101	112	
N of Miss	3	9	3	0	

Table 158: Think back over the last two weeks. How many times have you had five or more alcoholic drinks in a row?

Response	6	8	10	12	Total
None	96.4	79.5	81.7	71.4	83.1
Once	2.1	7.4	5.8	9.8	6.1
Twice	0.7	4.9	4.8	5.4	3.8
3-5 times	0.7	3.3	3.8	6.3	3.3
6-9 times	0.0	8.0	1.0	3.6	1.
10 or more times	0.0	4.1	2.9	3.6	2
N of Valid	140	122	104	112	2
N of Miss	1	14	0	0	

Table 159: Have you ever used smokeless tobacco (chew, snuff, plug, dipping tobacco, or chewing tobacco)?

Response	6	8	10	12	Total
Never	89.2	79.2	75.0	70.5	79.2
Once or Twice	6.5	8.3	6.7	9.8	7.8
Once in a while but not regularly	1.4	5.8	9.6	8.9	6.1
Regularly in the past	2.2	5.0	2.9	3.6	3.4
Regularly now	0.7	1.7	5.8	7.1	3.6
N of Valid	139	120	104	112	475
N of Miss	2	16	0	0	18

Table 160: How often have you taken smokeless tobacco during the past 30 days?

Response	6	8	10	12	Total
Not at all	98.6	91.7	89.4	83.8	91.3
Once or twice	0.0	5.8	1.9	6.3	3.4
Once or twice per week	0.7	0.0	1.0	3.6	1.3
Three to five times per week	0.7	8.0	1.9	0.9	1.1
About once a day	0.0	0.0	1.0	1.8	0.6
More than once a day	0.0	1.7	4.8	3.6	2.3
N of Valid	138	120	104	111	473
N of Miss	3	16	0	1	20

Table 161: Have you ever smoked cigarettes?

Response	6	8	10	12	Total		
Never	85.4	68.4	54.4	47.3	65.2		
Once or Twice	10.9	12.8	19.4	21.4	15.8		
Once in a while but not regularly	2.9	4.3	9.7	12.5	7.0		
Regularly in the past	0.7	4.3	7.8	7.1	4.7		
Regularly now	0.0	10.3	8.7	11.6	7.2		
N of Valid	137	117	103	112	469		
N of Miss	4	19	1	0	24		

Table 162: How frequently have you smoked cigarettes during the past 30 days?

Response	6	8	10	12	Total
Not at all	96.4	87.2	85.6	73.2	86.2
Less than one cigarette per day	3.6	4.3	5.8	10.7	5.9
One to five cigarettes per day	0.0	3.4	4.8	8.0	3.8
About one-half pack per day	0.0	2.6	1.9	6.3	2.5
About one pack per day	0.0	0.0	1.9	1.8	0.8
About one and one-half packs per day	0.0	0.9	0.0	0.0	0.2
Two packs or more per day	0.0	1.7	0.0	0.0	0.4
N of Valid	139	117	104	112	472
N of Miss	2	19	0	0	21

Table 163: During the last month, about how many marijuana cigarettes, or the equivalent, did you smoke a day, on the average?

Response	6	8	10	12	Total
None	99.3	90.6	88.5	84.8	91.3
Less than 1 a day	0.7	2.6	4.8	8.0	3.8
1 a day	0.0	0.9	1.9	0.0	0.6
2-3 a day	0.0	2.6	1.9	6.3	2.5
4-6 a day	0.0	1.7	1.9	0.0	0.8
7-10 a day	0.0	0.9	1.0	0.9	0.6
11 or more a day	0.0	0.9	0.0	0.0	0.
N of Valid	140	117	104	112	
N of Miss	1	19	0	0	

Table 164: If you drank alcohol (not just a sip or taste) in the past year, how did you usually get it?

Response	6	8	10	12	Total	
I did not drink alcohol in the past year	91.8	65.1	44.7	47.7	64.2	
I bought it myself with a fake ID	0.0	0.0	0.0	0.0	0.0	
I bought it myself without a fake ID	0.0	0.0	0.0	0.0	0.0	
I got it from someone I know age 21 or older	1.5	8.3	16.5	31.2	13.6	
I got it from someone I know under age 21	0.0	2.8	10.7	6.4	4.6	
I got it from my brother or sister	0.0	0.9	1.9	0.9	0.9	
I got it from home with my parents' permission	0.7	5.5	5.8	6.4	4.4	
I got it from home without my parents' permission	2.2	10.1	3.9	0.0	4.0	
I got it from another relative	1.5	2.8	4.9	0.9	2.4	
A stranger bought it for me	0.0	0.0	0.0	0.9	0.2	
I took it from a store or shop	0.0	0.9	1.0	0.0	0.4	
Other	2.2	3.7	10.7	5.5	5.3	
N of Valid	134	109	103	109	455	
N of Miss	7	27	1	3	38	

Table 165: If you drank alcohol (not just a sip or taste) in the past year, where did you usually drink it?

Response	6	8	10	12	Total	
I did not drink alcohol in the past year	92.4	63.3	43.6	47.7	63.6	
at my home	5.3	12.8	23.8	10.3	12.5	
at someone else's home	1.5	11.9	19.8	27.1	14.3	
at an open area like a park, beach, field,	0.8	7.3	7.9	13.1	6.9	
back road, woods, or a street corner						
at a sporting event or concert	0.0	0.0	0.0	0.0	0.0	
at a restaurant, bar, or a nightclub	0.0	0.9	3.0	0.9	1.1	
at an empty building or a construction	0.0	0.9	1.0	0.0	0.4	
site						
at a hotel/motel	0.0	0.0	0.0	0.9	0.2	
in a car	0.0	1.8	1.0	0.0	0.7	
at school	0.0	0.9	0.0	0.0	0.2	
N of Valid	131	109	101	107	448	
N of Miss	10	27	3	5	45	

Table 166: If you smoked cigarettes (not just a puff or drag) in the past year, how did you usually get them?

Response	6	8	10	12	Tot
I did not smoke cigarettes in the past year	94.0	79.6	73.5	67.3	7
I bought them myself with a fake ID	0.0	0.0	0.0	0.0	
I bought them myself without a fake ID	0.0	0.0	0.0	8.2	
I got them from someone I know age 18 or older	0.7	2.7	7.8	10.9	
I got them from someone I know under age 18	0.0	2.7	4.9	5.5	
I got them from my brother or sister	0.0	1.8	1.0	0.0	
I got them from home with my parents' permission	0.0	2.7	2.0	1.8	
I got them from home without my parents' permission	2.2	7.1	2.9	0.9	
I got them from another relative	0.7	1.8	2.0	0.9	
A stranger bought them for me	0.0	0.0	0.0	0.0	
I took them from a store or shop	0.0	0.9	1.0	0.0	
Other	2.2	0.9	4.9	4.5	
N of Valid	134	113	102	110	
N of Miss	7	23	2	2	

Table 167: If you smoked cigarettes (not just a puff or drag) in the past year, where did you usually smoke them?

Response	6	8	10	12	Total
I did not smoke cigarettes in the past year	95.5	79.6	74.5	66.4	79.9
at my home	8.0	11.5	14.7	12.7	9.4
at someone else's home	3.0	2.7	3.9	0.9	2.6
at an open area like a park, beach, field,	8.0	5.3	3.9	4.5	3.5
back road, woods, or a street corner					
at a sporting event or concert	0.0	0.9	0.0	0.0	0.2
at a restaurant, bar, or a nightclub	0.0	0.0	0.0	1.8	0.4
at an empty building or a construction	0.0	0.0	0.0	0.0	0.0
site					
at a hotel/motel	0.0	0.0	1.0	0.0	0.2
in a car	0.0	0.0	1.0	13.6	3.5
at school	0.0	0.0	1.0	0.0	0.2
N of Valid	133	113	102	110	458
N of Miss	8	23	2	2	35

Table 168: During the past 30 days, how many times did you ride in a car or other vehicle driven by someone who had been drinking alcohol?

Response	6	8	10	12	Total	
0 times	79.7	70.7	78.8	74.1	76.0	
1 time	8.0	6.0	9.6	8.9	8.1	
2 or 3 times	5.8	8.6	5.8	10.7	7.7	
4 or 5 times	2.9	4.3	2.9	3.6	3.4	
6 or more times	3.6	10.3	2.9	2.7	4.9	
N of Valid	138	116	104	112	470	
N of Miss	3	20	0	0	23	

Table 169: During the past 30 days, how many times did you drive a car or other vehicle when you had been drinking alcohol?

Response	6	8	10	12	Total
I did not drive a car in the past 30 days	54.9	53.3	41.3	31.3	45.6
0 times	43.6	38.3	51.0	55.4	46.9
1 time	1.5	0.9	2.9	6.3	2.9
2 or 3 times	0.0	3.7	2.9	3.6	2.4
4 or 5 times	0.0	0.0	1.0	1.8	0.7
6 or more times	0.0	3.7	1.0	1.8	1.5
N of Valid	133	107	104	112	456
N of Miss	8	29	0	0	37

Table 170: How wrong would most adults (over 21) in your neighborhood think it is for kids your age: to use marijuana?

Response	6	8	10	12	Total
Very wrong 91	1.3	71.6	74.0	54.5	73.8
Wrong 5	5.1	12.9	17.3	25.9	14.7
A little bit wrong 1	L. 4	7.8	1.9	13.4	6.0
Not wrong at all 2	2.2	7.8	6.7	6.3	5.5
N of Valid	38	116	104	112	470
N of Miss	3	20	0	0	23

Table 171: How wrong would most adults (over 21) in your neighborhood think it is for kids your age: to drink alcohol?

Response	6	8	10	12	Total	
Very wrong	77.5	50.0	43.3	37.5	53.6	
Wrong	16.7	22.4	27.9	24.1	22.3	
A little bit wrong	4.3	12.9	22.1	27.7	16.0	
Not wrong at all	1.4	14.7	6.7	10.7	8.1	
N of Valid	138	116	104	112	470	
N of Miss	3	20	0	0	23	

Table 172: How wrong would most adults (over 21) in your neighborhood think it is for kids your age: to smoke cigarettes?

Response	6	8	10	12	Total	
Very wrong	81.0	58.6	54.4	31.3	57.7	
Wrong	15.3	17.2	15.5	29.5	19.2	
A little bit wrong	2.9	9.5	23.3	24.1	14.1	
Not wrong at all	0.7	14.7	6.8	15.2	9.0	
N of Valid	137	116	103	112	468	
N of Miss	4	20	1	0	25	

Table 173: How much do each of the following statements describe your neighborhood? crime and/or drug selling

Response	6	8	10	12	Total		
NO!	81.1	65.5	62.1	55.4	66.7		
no	12.1	16.4	24.3	27.7	19.7		
yes	3.0	12.9	11.7	12.5	9.7		
YES!	3.8	5.2	1.9	4.5	3.9		
N of Valid	132	116	103	112	463		
N of Miss	9	20	1	0	30		

Table 174: How much do each of the following statements describe your neighborhood? fights

Response	6	8	10	12	Total	
NO!	67.4	55.2	44.1	45.5	53.9	
no	17.4	14.7	25.5	30.4	21.6	
yes	12.1	10.3	24.5	19.6	16.2	
YES!	3.0	19.8	5.9	4.5	8.2	
N of Valid	132	116	102	112	462	
N of Miss	9	20	2	0	31	

Table 175: How much do each of the following statements describe your neighborhood? lots of empty or abandoned buildings

Response	6	8	10	12	Total	
NO!	64.9	59.5	55.3	62.5	60.9	
no	17.9	21.6	35.0	28.6	25.2	
yes	13.4	12.9	6.8	6.3	10.1	
YES!	3.7	6.0	2.9	2.7	3.9	
N of Valid	134	116	103	112	465	
N of Miss	7	20	1	0	28	

Table 176: How much do each of the following statements describe your neighborhood? lots of graffiti

Response	6	8	10	12	Total		
NO!	81.9	70.4	70.2	75.0	74.7		
no	12.6	22.6	24.0	22.3	20.1		
yes	3.1	4.3	3.8	2.7	3.5		
YES!	2.4	2.6	1.9	0.0	1.7		
N of Valid	127	115	104	112	458		
N of Miss	14	21	0	0	35		

Table 177: If I had to move, I would miss the neighborhood I now live in.

Response	6	8	10	12	Total	
NO!	7.4	16.4	12.5	13.4	12.2	
no	13.3	8.6	23.1	25.0	17.1	
yes	24.4	23.3	34.6	34.8	28.9	
YES!	54.8	51.7	29.8	26.8	41.8	
N of Valid	135	116	104	112	467	
N of Miss	6	20	0	0	26	

Table 178: My neighbors notice when I am doing a good job and let me know about it.

Response	6	8	10	12	Total	
NO!	39.7	48.7	35.6	39.6	41.0	
no	22.8	20.0	37.5	37.8	29.0	
yes	17.6	20.9	14.4	19.8	18.2	
YES!	19.9	10.4	12.5	2.7	11.8	
N of Valid	136	115	104	111	466	
N of Miss	5	21	0	1	27	

Table 179: I like my neighborhood.

Response	6	8	10	12	Total
NO!	5.9	8.6	11.7	8.9	8.6
no	8.1	9.5	17.5	20.5	13.5
yes	33.1	40.5	43.7	48.2	40.9
YES!	52.9	41.4	27.2	22.3	37.0
N of Valid	136	116	103	112	467
N of Miss	5	20	1	0	26

Table 180: There are lots of adults in my neighborhood I could talk to about something important.

Response	6	8	10	12	Total	
NO!	22.2	33.3	25.2	33.9	28.4	
no	19.3	20.2	28.2	25.9	23.1	
yes	26.7	23.7	26.2	29.5	26.5	
YES!	31.9	22.8	20.4	10.7	22.0	
N of Valid	135	114	103	112	464	
N of Miss	6	22	1	0	29	

Table 181: I'd like to get out of my neighborhood.

Response	6	8	10	12	Total	
NO!	58.2	46.6	30.8	28.6	42.1	
no	27.6	25.9	40.4	38.4	32.6	
yes	8.2	13.8	16.3	21.4	14.6	
YES!	6.0	13.8	12.5	11.6	10.7	
N of Valid	134	116	104	112	466	
N of Miss	7	20	0	0	27	

Table 182: There are people in my neighborhood who are proud of me when I do something well.

Response 6	8	10	12	Total
NO! 17.3	30.6	19.2	25.9	23.0
no 19.5	12.6	25.0	25.0	20.4
yes 38.3	41.4	37.5	38.4	38.9
YES! 24.8	15.3	18.3	10.7	17.6
N of Valid 133	111	104	112	460
N of Miss	25	0	0	33

Table 183: There are people in my neighborhood who encourage me to do my best.

Response	6	8	10	12	Total	
NO!	14.8	31.9	23.1	23.2	22.8	
no	20.0	11.5	23.1	27.7	20.5	
yes	33.3	33.6	30.8	38.4	34.1	
YES!	31.9	23.0	23.1	10.7	22.6	
N of Valid	135	113	104	112	464	
N of Miss	6	23	0	0	29	

Table 184: I feel safe in my neighborhood.

Response	6	8	10	12	Total
NO!	8.1	12.9	6.8	4.5	8.1
no	5.9	9.5	6.8	10.7	8.1
yes	31.6	36.2	50.5	50.0	41.3
YES!	54.4	41.4	35.9	34.8	42.4
N of Valid	136	116	103	112	467
N of Miss	5	20	1	0	26

Table 185: Which of the following activities for people your age are available in your community? sports teams?

Response	6	8	10	12	Total
No	10.3	7.0	11.5	11.6	10.1
Yes	89.7	93.0	88.5	88.4	89.9
N of Valid	136	114	104	112	466
N of Miss	5	22	0	0	27

Table 186: Which of the following activities for people your age are available in your community? scouting?

Response	6	8	10	12	Total	
No	29.8	33.0	36.6	44.1	35.6	
Yes	70.2	67.0	63.4	55.9	64.4	
N of Valid	131	112	101	111	455	
N of Miss	10	24	3	1	38	

Table 187: Which of the following activities for people your age are available in your community? boys and girls clubs?

Response	6	8	10	12	Total	
No	55.0	44.6	58.0	55.4	53.2	
Yes	45.0	55.4	42.0	44.6	46.8	
N of Valid	129	112	100	112	453	
N of Miss	12	24	4	0	40	

Table 188: Which of the following activities for people your age are available in your community? 4-H clubs?

Response	6	8	10	12	Total	
No	31.5	29.2	34.0	29.5	31.0	
Yes	68.5	70.8	66.0	70.5	69.0	
N of Valid	127	113	100	112	452	
N of Miss	14	23	4	0	41	

Table 189: Which of the following activities for people your age are available in your community? service clubs?

Response	6	8	10	12	Total	
No	58.3	36.9	33.3	42.9	43.4	
Yes	41.7	63.1	66.7	57.1	56.6	
N of Valid	120	111	99	112	442	
N of Miss	21	25	5	0	51	

Table 190: If a kid smoked marijuana in your neighborhood would he or she be caught by the police?

Response	6	8	10	12	Total	
NO!	20.0	27.5	28.2	30.4	26.1	
no	19.3	33.0	45.6	53.6	36.8	
yes	29.6	20.2	11.7	12.5	19.2	
YES!	31.1	19.3	14.6	3.6	17.9	
N of Valid	135	109	103	112	459	
N of Miss	6	27	1	0	34	

Table 191: If a kid drank some beer, wine or hard liquor (for example, vodka, whiskey, or gin) in your neighborhood would he or she be caught by the police?

Response	6	8	10	12	Total
NO!	23.9	38.2	34.6	34.8	32.4
no	24.6	33.6	46.2	55.4	39.1
yes	27.6	18.2	9.6	8.9	16.7
YES!	23.9	10.0	9.6	0.9	11.7
N of Valid	134	110	104	112	460
N of Miss	7	26	0	0	33

Table 192: If a kid carried a handgun in your neighborhood would he or she be caught by the police?

Response	6	8	10	12	Total	
NO!	16.3	26.4	18.3	24.1	21.0	
no	16.3	25.5	30.8	43.8	28.4	
yes	24.4	22.7	28.8	23.2	24.7	
YES!	43.0	25.5	22.1	8.9	25.8	
N of Valid	135	110	104	112	461	
N of Miss	6	26	0	0	32	

Table 193: If you wanted to get some cigarettes, how easy would it be for you to get some?

Response	6	8	10	12	Total	
Very hard	60.4	32.7	21.6	5.4	31.7	
Sort of hard	14.2	9.7	9.8	7.1	10.4	
Sort of easy	11.9	17.7	25.5	10.7	16.1	
Very easy	13.4	39.8	43.1	76.8	41.9	
N of Valid	134	113	102	112	461	
N of Miss	7	23	2	0	32	

Table 194: If you wanted to get some beer, wine or hard liquor (for example, vodka, whiskey, or gin), how easy would it be for you to get some?

Response	8	10	12	Total
Very hard 62.1	30.6	21.6	6.3	31.7
Sort of hard 15.2	12.6	9.8	11.6	12.5
Sort of easy 12.1	18.9	28.4	24.1	20.4
Very easy 10.6	37.8	40.2	58.0	35.4
N of Valid 132	111	102	112	457
N of Miss	25	2	0	36

Table 195: If you wanted to get a drug like cocaine, LSD, or amphetamines, how easy would it be for you to get some?

Response	6	8	10	12	Total	
Very hard	93.2	70.5	54.0	34.8	64.7	
Sort of hard	4.5	13.4	28.0	22.3	16.2	
Sort of easy	0.8	6.3	12.0	25.0	10.5	
Very easy	1.5	9.8	6.0	17.9	8.6	
N of Valid	132	112	100	112	456	
N of Miss	9	24	4	0	37	

Table 196: If you wanted to get a handgun, how easy would it be for you to get one?

Response	6	8	10	12	Total
Very hard 7	1.2	50.0	49.0	28.6	50.7
Sort of hard	8.3	14.3	19.6	21.4	15.5
Sort of easy	7.6	10.7	14.7	27.7	14.8
Very easy 1	2.9	25.0	16.7	22.3	19.0
N of Valid	132	112	102	112	458
N of Miss	9	24	2	0	35

Table 197: If you wanted to get some marijuana, how easy would it be for you to get some?

Response	6	8	10	12	Total
Very hard	87.9	51.8	33.3	14.3	48.9
Sort of hard	5.3	11.6	12.7	10.7	9.8
Sort of easy	3.0	12.5	27.5	14.3	13.5
Very easy	3.8	24.1	26.5	60.7	27.7
N of Valid	132	112	102	112	458
N of Miss	9	24	2	0	35

Table 198: During the past 12 months, have you participated in any alcohol prevention programs or seen any alcohol prevention messages in your school or community? Yes, a school-based program focused on preventing underage drinking and/or drinking and driving.

Response	6	8	10	12	Total	
No	43.3	64.7	70.2	58.0	58.2	
Yes	56.7	35.3	29.8	42.0	41.8	
N of Valid	141	136	104	112	493	
N of Miss	0	0	0	0	0	

Table 199: During the past 12 months, have you participated in any alcohol prevention programs or seen any alcohol prevention messages in your school or community? Yes, a community-based program focused on preventing underage drinking and/or drinking and driving (for example, through your church or temple or through youth groups like Boys and Girls Club or 4-H).

Response	6	8	10	12	Total
No	85.8	87.5	86.5	93.8	88.2
Yes	14.2	12.5	13.5	6.3	11.8
N of Valid	141	136	104	112	493
N of Miss	0	0	0	0	0

Table 200: During the past 12 months, have you participated in any alcohol prevention programs or seen any alcohol prevention messages in your school or community? Yes, a media campaign addressing underage drinking and/or drinking and driving (for example, newspaper ads, posters, pamphlets, radio, TV).

Response	6	8	10	12	Total	
No	94.3	84.6	84.6	86.6	87.8	
Yes	5.7	15.4	15.4	13.4	12.2	
N of Valid	141	136	104	112	493	
N of Miss	0	0	0	0	0	

Table 201: During the past 12 months, have you participated in any alcohol prevention programs or seen any alcohol prevention messages in your school or community? No

Response	6	8	10	12	Total	
No	72.3	66.9	49.0	50.9	61.1	
Yes	27.7	33.1	51.0	49.1	38.9	
N of Valid	141	136	104	112	493	
N of Miss	0	0	0	0	0	

Table 202: How wrong do your parents feel it would be for YOU to: drink beer, wine or hard liquor (for example, vodka, whiskey or gin) regularly?

Response	6	8	10	12	Total		
Very wrong	86.2	66.7	64.4	43.8	66.5		
Wrong	8.7	17.1	22.8	25.9	18.0		
A little bit wrong	5.1	7.2	8.9	23.2	10.8		
Not wrong at all	0.0	9.0	4.0	7.1	4.8		
N of Valid	138	111	101	112	462		
N of Miss	3	25	3	0	31		

Table 203: How wrong do your parents feel it would be for YOU to: smoke cigarettes?

Response	6	8	10	12	Total
Very wrong	91.2	74.8	75.2	52.3	74.3
Wrong	7.4	12.6	13.9	27.9	15.0
A little bit wrong	1.5	6.3	8.9	12.6	7.0
Not wrong at all	0.0	6.3	2.0	7.2	3.7
N of Valid	136	111	101	111	459
N of Miss	5	25	3	1	34

Table 204: How wrong do your parents feel it would be for YOU to: smoke marijuana?

Response	6	8	10	12	Total
Very wrong	97.1	82.7	82.2	70.6	84.0
Wrong	2.9	7.3	13.9	15.6	9.4
A little bit wrong	0.0	2.7	2.0	8.3	3.1
Not wrong at all	0.0	7.3	2.0	5.5	3.5
N of Valid	136	110	101	109	456
N of Miss	5	26	3	3	37

Table 205: How wrong do your parents feel it would be for YOU to: steal something worth more than \$5?

Response	6	8	10	12	Total	
Very wrong	89.6	81.7	78.8	75.2	81.9	
Wrong	8.9	13.8	14.1	17.4	13.3	
A little bit wrong	1.5	2.8	7.1	6.4	4.2	
Not wrong at all	0.0	1.8	0.0	0.9	0.7	
N of Valid	135	109	99	109	452	
N of Miss	6	27	5	3	41	

Table 206: How wrong do your parents feel it would be for YOU to: draw graffiti, write things, or draw pictures on buildings or other property (without the owner's permission)?

Response	6	8	10	12	Total		
Very wrong	91.8	81.1	75.2	76.1	81.8		
Wrong	6.7	8.1	22.8	15.6	12.7		
A little bit wrong	1.5	6.3	2.0	5.5	3.7		
Not wrong at all	0.0	4.5	0.0	2.8	1.8		
N of Valid	134	111	101	109	455		
N of Miss	7	25	3	3	38		

Table 207: How wrong do your parents feel it would be for YOU to: pick a fight with someone?

Response	6	8	10	12	Total	
Very wrong	73.3	61.3	52.5	47.7	59.6	
Wrong	17.0	14.4	25.7	27.0	20.7	
A little bit wrong	9.6	18.0	19.8	20.7	16.6	
Not wrong at all	0.0	6.3	2.0	4.5	3.1	
N of Valid	135	111	101	111	458	
N of Miss	6	25	3	1	35	

Table 208: During the past 12 months, have you talked with at least one of your parents about the dangers of underage drinking and/or drinking and driving? By parents, we mean either your biological parents, adoptive parents, or adult guardians - whether or not they live with you.

Response	6	8	10	12	Total	
No	60.0	62.0	50.0	57.3	57.6	
Yes	40.0	38.0	50.0	42.7	42.4	
N of Valid	130	108	98	110	446	
N of Miss	11	28	6	2	47	

Table 209: Have any of your brothers or sisters ever: drunk beer, wine or hard liquor (for example, vodka, whiskey or gin)?

Response	6	8	10	12	Total
No	72.1	49.5	43.6	34.5	51.3
Yes	26.5	46.8	52.5	60.0	45.2
I don't have any brothers or sisters	1.5	3.7	4.0	5.5	3.5
N of Valid	136	109	101	110	456
N of Miss	5	27	3	2	37

Table 210: Have any of your brothers or sisters ever: smoked marijuana?

Response	6	8	10	12	Total
No	93.4	70.6	62.4	51.8	71.1
Yes	5.1	26.6	33.7	43.6	25.8
I don't have any brothers or sisters	1.5	2.8	4.0	4.5	3.1
N of Valid	137	109	101	110	457
N of Miss	4	27	3	2	36

Table 211: Have any of your brothers or sisters ever: smoked cigarettes?

Response	6	8	10	12	Total	
No	79.1	62.0	49.5	43.6	59.8	
Yes	19.4	35.2	46.5	51.8	37.1	
I don't have any brothers or sisters	1.5	2.8	4.0	4.5	3.1	
N of Valid	134	108	101	110	453	
N of Miss	7	28	3	2	40	

Table 212: Have any of your brothers or sisters ever: taken a handgun to school?

Response	6	8	10	12	Total	
No	97.8	93.5	92.0	91.8	94.1	
Yes	0.0	2.8	4.0	3.6	2.4	
I don't have any brothers or sisters	2.2	3.7	4.0	4.5	3.5	
N of Valid	137	108	100	110	455	
N of Miss	4	28	4	2	38	

Table 213: Have any of your brothers or sisters ever: been suspended or expelled from school?

Response	6	8	10	12	Total	
No	87.4	70.6	69.3	66.4	74.3	
Yes	11.1	26.6	26.7	28.2	22.4	
I don't have any brothers or sisters	1.5	2.8	4.0	5.5	3.3	
N of Valid	135	109	101	110	455	
N of Miss	6	27	3	2	38	

Table 214: The rules in my family are clear.

Response	6	8	10	12	Total		
NO!	3.7	9.3	5.9	4.5	5.7		
no 6	5.7	5.6	8.9	11.7	8.1		
yes 28	3.1	40.2	48.5	48.6	40.5		
YES! 61	1.5	44.9	36.6	35.1	45.6		
N of Valid 1	.35	107	101	111	454		
N of Miss	6	29	3	1	39		

Table 215: People in my family often insult or yell at each other.

Response	6	8	10	12	Total	
NO!	30.5	17.8	25.7	19.8	23.8	
no	32.8	34.6	37.6	44.1	37.1	
yes	22.1	28.0	21.8	25.2	24.2	
YES!	14.5	19.6	14.9	10.8	14.9	
N of Valid	131	107	101	111	450	
N of Miss	10	29	3	1	43	

Table 216: When I am not at home, one of my parents knows where I am and who I am with.

Response	6	8	10	12	Total	
NO!	3.0	6.6	7.9	2.7	4.9	
no	1.5	12.3	4.0	20.9	9.3	
yes	18.5	27.4	43.6	40.9	31.6	
YES!	77.0	53.8	44.6	35.5	54.2	
N of Valid	135	106	101	110	452	
N of Miss	6	30	3	2	41	

Table 217: We argue about the same things in my family over and over.

Response	6	8	10	12	Total	
NO!	29.2	17.9	27.0	14.4	22.4	
no	30.0	30.2	21.0	36.0	29.5	
yes	26.2	31.1	36.0	35.1	31.8	
YES!	14.6	20.8	16.0	14.4	16.3	
N of Valid	130	106	100	111	447	
N of Miss	11	30	4	1	46	

Table 218: If you drank some beer or wine or liquor (for example, vodka, whiskey, or gin) without your parents' permission, would you be caught by your parents?

Response	6	8	10	12	Total	
NO!	14.6	13.2	15.7	20.0	15.8	
no	6.6	25.5	36.3	44.5	26.8	
yes	19.0	22.6	24.5	23.6	22.2	
YES!	59.9	38.7	23.5	11.8	35.2	
N of Valid	137	106	102	110	455	
N of Miss	4	30	2	2	38	

Table 219: My family has clear rules about alcohol and drug use.

Response	6	8	10	12	Total	
NO!	7.5	8.5	6.9	4.5	6.9	
no	3.7	12.3	8.9	10.9	8.6	
yes	17.2	22.6	34.7	46.4	29.5	
YES!	71.6	56.6	49.5	38.2	55.0	
N of Valid	134	106	101	110	451	
N of Miss	7	30	3	2	42	

Table 220: If you carried a handgun without your parents' permission, would you be caught by your parents?

Response	6	8	10	12	Total		
NO!	7.4	15.1	10.9	10.1	10.6		
no	2.9	10.4	12.9	26.6	12.6		
yes	14.0	17.9	22.8	20.2	18.4		
YES!	75.7	56.6	53.5	43.1	58.4		
N of Valid	136	106	101	109	452		
N of Miss	5	30	3	3	41		

Table 221: If you skipped school would you be caught by your parents?

Response	6	8	10	12	Total	
NO!	7.4	12.3	9.9	14.5	10.8	
no	4.4	17.0	11.9	27.3	14.6	
yes	18.4	17.9	34.7	30.9	24.9	
YES!	69.9	52.8	43.6	27.3	49.7	
N of Valid	136	106	101	110	453	
N of Miss	5	30	3	2	40	

Table 222: Do you feel very close to your mother?

Response	6	8	10	12	Total	
NO!	7.3	14.2	15.0	11.8	11.7	
no	10.2	12.3	7.0	11.8	10.4	
yes	13.1	21.7	22.0	31.8	21.6	
YES!	69.3	51.9	56.0	44.5	56.3	
N of Valid	137	106	100	110	453	
N of Miss	4	30	4	2	40	

Table 223: Do you share your thoughts and feelings with your mother?

Response	6	8	10	12	Total	
NO!	11.9	26.7	12.0	11.8	15.3	
no	13.3	17.1	17.0	23.6	17.6	
yes	26.7	21.0	34.0	38.2	29.8	
YES!	48.1	35.2	37.0	26.4	37.3	
N of Valid	135	105	100	110	450	
N of Miss	6	31	4	2	43	

Table 224: My parents ask me what I think before most family decisions affecting me are made.

Response	6	8	10	12	Total	
NO!	15.2	22.9	17.0	17.3	17.9	
no	15.2	24.8	22.0	24.5	21.3	
yes	34.1	22.9	39.0	40.0	34.0	
YES!	35.6	29.5	22.0	18.2	26.8	
N of Valid	132	105	100	110	447	
N of Miss	9	31	4	2	46	

Table 225: Do you share your thoughts and feelings with your father?

Response	6	8	10	12	Total	
NO!	28.0	31.1	24.0	32.7	29.0	
no	15.9	21.7	22.0	23.6	20.5	
yes	25.0	21.7	27.0	30.0	25.9	
YES!	31.1	25.5	27.0	13.6	24.6	
N of Valid	132	106	100	110	448	
N of Miss	9	30	4	2	45	

Table 226: Do you enjoy spending time with your mother?

Response	6	8	10	12	Total	
NO! 6.	6 1	15.5	10.0	9.1	10.0	
no 4.	4	8.7	6.0	9.1	6.9	
yes 20.	4 2	28.2	30.0	42.7	29.8	
YES! 68.	6 4	17.6	54.0	39.1	53.3	
N of Valid 13	7 1	103	100	110	450	
N of Miss	4	33	4	2	43	

Table 227: Do you enjoy spending time with your father?

Response	6	8	10	12	Total	
NO!	10.7	14.6	15.0	19.3	14.7	
no	3.8	15.5	12.0	11.0	10.2	
yes	20.6	27.2	27.0	42.2	28.9	
YES!	64.9	42.7	46.0	27.5	46.3	
N of Valid	131	103	100	109	443	
N of Miss	10	33	4	3	50	

Table 228: If I had a personal problem, I could ask my mom or dad for help.

Response	6	8	10	12	Total	
NO!	12.7	14.4	10.0	9.1	11.6	
no	6.7	12.5	15.0	15.5	12.1	
yes	18.7	28.8	24.0	41.8	27.9	
YES!	61.9	44.2	51.0	33.6	48.4	
N of Valid	134	104	100	110	448	
N of Miss	7	32	4	2	45	

Table 229: Do you feel very close to your father?

Response	6	8	10	12	Total	
NO!	14.8	22.1	20.0	25.5	20.4	
no	9.4	18.3	12.0	14.5	13.3	
yes	20.3	21.2	30.0	34.5	26.2	
YES!	55.5	38.5	38.0	25.5	40.0	
N of Valid	128	104	100	110	442	
N of Miss	13	32	4	2	51	

Table 230: My parents give me lots of chances to do fun things with them.

Response	6	8	10	12	Total			
NO!	9.6	18.3	13.0	14.5	13.6			
no	14.1	23.1	17.0	22.7	18.9			
yes	27.4	29.8	29.0	40.9	31.6			
YES!	48.9	28.8	41.0	21.8	35.9			
N of Valid	135	104	100	110	449			
N of Miss	6	32	4	2	44			

Table 231: My parents ask if I've gotten my homework done.

Response	6	8	10	12	Total	
NO!	5.9	8.7	12.0	14.5	10.0	
no	0.7	11.5	14.0	18.2	10.5	
yes	14.8	28.8	28.0	40.0	27.2	
YES!	78.5	51.0	46.0	27.3	52.3	
N of Valid	135	104	100	110	449	
N of Miss	6	32	4	2	44	

Table 232: People in my family have serious arguments.

Response	6	8	10	12	Total	
NO! 3:	1.6	19.2	25.0	18.2	23.9	
no 3	7.6	39.4	39.0	40.0	38.9	
yes 15	5.8	19.2	19.0	29.1	20.6	
YES! 1!	5.0	22.1	17.0	12.7	16.6	
N of Valid 1	.33	104	100	110	447	
N of Miss	8	32	4	2	46	

Table 233: Would your parents know if you did not come home on time?

Response	6	8	10	12	Total
NO!	5.3	10.7	8.1	5.5	7.2
no	4.5	13.6	10.1	21.8	12.2
yes	19.7	24.3	36.4	38.2	29.1
YES!	70.5	51.5	45.5	34.5	51.6
N of Valid	132	103	99	110	444
N of Miss	9	33	5	2	49

Table 234: It is important to be honest with your parents, even if they become upset or you get punished.

Response	6	8	10	12	Total	
NO!	7.4	10.6	8.1	6.4	8.0	
no	1.5	13.5	10.1	16.4	9.8	
yes	16.9	26.0	34.3	37.3	27.8	
YES!	74.3	50.0	47.5	40.0	54.3	
N of Valid	136	104	99	110	449	
N of Miss	5	32	5	2	44	

Table 235: My parents notice when I am doing a good job and let me know about it.

Response	6	8	10	12	Total
Never or Almost Never	9.7	14.7	6.1	10.9	10.3
Sometimes	14.9	33.3	29.3	32.7	26.7
Often	34.3	23.5	34.3	27.3	30.1
All the time	41.0	28.4	30.3	29.1	32.8
N of Valid	134	102	99	110	445
N of Miss	7	34	5	2	48

Table 236: How often do your parents tell you they're proud of you for something you've done?

Response	6	8	10	12	Total
Never or Almost Never	3.0	16.8	6.1	13.6	9.5
Sometimes	21.6	27.7	26.5	35.5	27.5
Often	32.8	28.7	39.8	23.6	31.2
All the time	42.5	26.7	27.6	27.3	31.8
N of Valid	134	101	98	110	443
N of Miss	7	35	6	2	50

Table 237: How many brothers and sisters, including stepbrothers and stepsisters, do you have that are younger than you?

Response	6	8	10	12	Total
0	36.0	38.2	32.7	37.3	36.1
1	22.1	28.4	30.6	30.9	27.6
2	22.1	21.6	19.4	8.2	17.9
3	8.8	3.9	9.2	10.0	8.1
4	4.4	5.9	3.1	2.7	4.0
5	2.2	1.0	2.0	7.3	3.1
6 or more	4.4	1.0	3.1	3.6	3.1
N of Valid	136	102	98	110	446
N of Miss	5	34	6	2	47

Table 238: How many brothers and sisters, including stepbrothers and stepsisters, do you have that are older than you?

Response	6	8	10	12	Total
0	25.0	28.8	38.4	36.7	31.7
1	34.6	26.0	15.2	22.9	25.4
2	11.8	22.1	27.3	13.8	18.1
3	11.0	9.6	7.1	11.9	10.0
4	5.1	3.8	3.0	6.4	4.7
5	4.4	7.7	4.0	4.6	5.
6 or more	8.1	1.9	5.1	3.7	4
N of Valid	136	104	99	109	4
N of Miss	5	32	5	3	4

Table 239: Have you changed homes in the past year (the last 12 months)?

Response	6	8	10	12	Total	
No	78.5	73.3	71.7	75.9	75.2	
Yes	21.5	26.7	28.3	24.1	24.8	
N of Valid	135	101	99	108	443	
N of Miss	6	35	5	4	50	

Table 240: How many times have you changed homes since kindergarten?

Response	6	8	10	12	Total	
Never	28.1	27.7	22.2	19.3	24.5	
1 or 2 times	39.3	24.8	36.4	29.4	32.9	
3 or 4 times	17.0	18.8	23.2	25.7	20.9	
5 or 6 times	7.4	8.9	5.1	11.0	8.1	
7 or more times	8.1	19.8	13.1	14.7	13.5	
N of Valid	135	101	99	109	444	
N of Miss	6	35	5	3	49	

Table 241: Have you changed schools (including changing from elementary to middle and middle to high school) in the past year?

Response	6	8	10	12	Total	
No	74.6	57.8	54.5	73.4	66.0	
Yes	25.4	42.2	45.5	26.6	34.0	
N of Valid	134	102	99	109	444	
N of Miss	7	34	5	3	49	

Table 242: How many times have you changed schools since kindergarten (including changing from elementary to middle and middle to high school)?

Response	6	8	10	12	Total	
Never	39.1	27.7	29.6	29.4	32.0	
1 or 2 times	42.1	30.7	19.4	24.8	30.2	
3 or 4 times	10.5	20.8	34.7	21.1	20.9	
5 or 6 times	5.3	8.9	9.2	15.6	9.5	
7 or more times	3.0	11.9	7.1	9.2	7.5	
N of Valid	133	101	98	109	441	
N of Miss	8	35	6	3	52	

Table 243: Has anyone in your family ever had severe alcohol or drug problems?

Response	6	8	10	12	Total	
No	72.4	44.4	50.5	47.7	55.1	
Yes	27.6	55.6	49.5	52.3	44.9	
N of Valid	134	99	97	107	437	
N of Miss	7	37	7	5	56	

Table 244: About how many adults (over 21) have you known personally who in the past year have: used marijuana, crack, cocaine, or other drugs?

Response	6	8	10	12	Total	
0	77.8	43.4	40.8	26.6	49.2	
1	10.4	18.2	17.3	23.9	17.0	
2	3.7	15.2	11.2	11.0	9.8	
3-4	4.4	9.1	8.2	11.0	7.9	
5+	3.7	14.1	22.4	27.5	16.1	
N of Valid	135	99	98	109	441	
N of Miss	6	37	6	3	52	

Table 245: About how many adults (over 21) have you known personally who in the past year have: sold or dealt drugs?

Response	6	8	10	12	Total	
0	86.7	61.6	60.6	45.0	64.9	
1	7.4	16.2	8.1	16.5	11.8	
2	3.0	6.1	10.1	15.6	8.4	
3-4	3.0	8.1	8.1	11.0	7.2	
5+	0.0	8.1	13.1	11.9	7.7	
N of Valid	135	99	99	109	442	
N of Miss	6	37	5	3	51	

Table 246: About how many adults (over 21) have you known personally who in the past year have: done other things that could get them in trouble with the police, like stealing, selling stolen goods, mugging or assaulting others, etc.?

Response	6	8	10	12	Total		
0 81.	.6 6	60.6	50.5	44.4	60.9		
1 9.	.6 1	11.1	18.2	19.4	14.3		
2 5.	.1	3.0	6.1	8.3	5.7		
3-4	.5	9.1	6.1	13.0	7.0		
5+ 2.	.2 1	16.2	19.2	14.8	12.2		
N of Valid 13	86	99	99	108	442		
N of Miss	5	37	5	4	51		

Table 247: About how many adults (over 21) have you known personally who in the past year have: gotten drunk or high?

Response	6	8	10	12	Total
0	64.2	34.3	24.2	18.3	37.4
1	19.0	15.2	18.2	14.7	16.9
2	6.6	11.1	11.1	12.8	10.1
3-4	4.4	9.1	9.1	13.8	8.8
5+	5.8	30.3	37.4	40.4	26
N of Valid	137	99	99	109	4
N of Miss	4	37	5	3	4

Table 248: How honest were you in filling out this survey?

Response	6	8	10	12	Total	
I was very honest	94.2	85.0	81.4	83.5	86.7	
I was honest pretty much of the time	5.1	11.0	16.5	14.7	11.3	
I was honest some of the time	0.0	1.0	2.1	1.8	1.1	
I was honest once in a while	0.7	3.0	0.0	0.0	0.9	
I was not honest at all	0.0	0.0	0.0	0.0	0.0	
N of Valid	137	100	97	109	443	
N of Miss	4	36	7	3	50	