APNA APNA

Arkansas Prevention Needs Assessment Survey

Howard County Tables

Arkansas Department of Human Services, Division of Aging, Adults, and Behavioral Health Services

And

University of Arkansas at Little Rock
MidSOUTH Center for Prevention and Training

Survey Conducted by International Survey Associates LLC

Contents

C	Contents			
1	INTRODUCTION	11		
2	PERCENTAGE TABLES	15		

List of Frequency Distribution Tables

2	Λ	
	Age	16
3		16
4	What is your race? Black or African American	17
5	What is your race? Asian	17
6	What is your race? American Indian	17
7	What is your race? Alaska Native	17
8	What is your race? White	18
9	What is your race? Native Hawaiian or Other Pacific Islander	18
10		18
11		
		19
12		
		19
13		_
		19
14		
		20
15		
		20
16		_0
		20
17		20
		20
18		20
10		21
10		21
19		21
20		21
20		21
21		21
21		21
22		21
22		22
72		22
23		22
24		22
24		22
25		22
25		22
26		22
∠0		വാ
	people live there with you! Stepsister(s)	23
	3 4 5 6 7 8 9	Are you Hispanic or Latino? What is your race? Asian What is your race? Asian What is your race? American Indian What is your race? American Indian What is your race? Alaska Native What is your race? White What is your race? Native Hawaiian or Other Pacific Islander What is your race? Other What is your race? Other What is your race? Other What is the highest level of schooling completed by your mother or father? Think of where you live most of the time. Which of the following people live there with you? Mother Think of where you live most of the time. Which of the following people live there with you? Stepmother Think of where you live most of the time. Which of the following people live there with you? Foster Mother Think of where you live most of the time. Which of the following people live there with you? Grandmother Think of where you live most of the time. Which of the following people live there with you? Aunt Think of where you live most of the time. Which of the following people live there with you? Father Think of where you live most of the time. Which of the following people live there with you? Stepfather Think of where you live most of the time. Which of the following people live there with you? Stepfather Think of where you live most of the time. Which of the following people live there with you? Foster Father Think of where you live most of the time. Which of the following people live there with you? Grandfather Think of where you live most of the time. Which of the following people live there with you? Grandfather Think of where you live most of the time. Which of the following people live there with you? Other Adults Think of where you live most of the time. Which of the following people live there with you? Stepbrother(s) Think of where you live most of the time. Which of the following people live there with you? Stepbrother(s) Think of where you live most of the time. Which of the following people live there with you? Stepbrother(s) Think of where you live most of the time. Which of the follo

27	Think of where you live most of the time. Which of the following people live there with you? Other Children	23
28	In my school, students have lots of chances to help decide things like class activities and rules.	23
29	Teachers ask me to work on special classroom projects	23
30	My teacher(s) notices when I am doing a good job and lets me know	
	about it.	24
31	There are lots of chances for students in my school to get involved	
	in sports, clubs, and other school activities outside of class	24
32	There are lots of chances for students in my school to talk with a	
	teacher one-on-one.	24
33	I feel safe at my school	25
34	The school lets my parents know when I have done something well.	25
35	My teachers praise me when I work hard in school	25
36	Are your school grades better than the grades of most students in	
	your class?	26
37	I have lots of chances to be part of class discussions or activities	26
38	Now thinking back over the past year in school, how often did you:	
	enjoy being in school?	26
39	Now thinking back over the past year in school, how often did you:	
	hate being in school?	27
40	Now thinking back over the past year in school, how often did you:	
	try to do your best work in school?	27
41	How often do you feel that the school work you are assigned is	
	meaningful and important?	27
42	Putting them all together, what were your grades like last year?	28
43	How important do you think the things you are learning in school	20
4.4	are going to be for your later life?	28
44	During the LAST FOUR WEEKS how many whole days of school	20
4.5	have you missed because you skipped or "cut"?	28
45	What are the chances you would be seen as cool if you: smoked	20
46	cigarettes?	29
40	at school?	29
47	What are the chances you would be seen as cool if you: began	29
41	drinking alcoholic beverages regularly, that is, at least once or twice	
	a month?	29
48	What are the chances you would be seen as cool if you: defended	23
40	someone who was being bullied?	30
49	What are the chances you would be seen as cool if you: smoked	50
	marijuana?	30
50	What are the chances you would be seen as cool if you: carried a	
	handgun?	30
51	What are the chances you would be seen as cool if you: used e-	
	cigarettes, e-cigars or e-hookahs (vaping)?	31

52	What are the chances you would be seen as cool if you: bullied someone or cyber bullied someone?	31
53	Think of your four best friends (the friends you feel closest to). In the past year (12 months), how many of your best friends have:	0.1
54	participated in clubs, organizations or activities at school? Think of your four best friends (the friends you feel closest to). In the past year (12 months), how many of your best friends have: smoked cigarettes?	31
55	Think of your four best friends (the friends you feel closest to). In the past year (12 months), how many of your best friends have: tried beer, wine or hard liquor (for example, vodka, whiskey, or gin)	
56	when their parents didn't know about it?	32
57	used e-cigarettes, e-cigars, or e-hookahs?	32
58	used marijuana?	33
59	getting high?	33
60	used synthetic marijuana (K2, spice) or bath salts?	33
61	used LSD, cocaine, amphetamines, or other illegal drugs? Think of your four best friends (the friends you feel closest to). In the past year (12 months), how many of your best friends have:	34
62	been bullied?	34
63	been suspended from school?	34
64	carried a handgun?	35
65	illegal drugs?	35
	regularly attended religious services?	35

66	Think of your four best friends (the friends you feel closest to). In the past year (12 months), how many of your best friends have:	
	stolen or tried to steal a motor vehicle such as a car or motorcycle?	36
67	Think of your four best friends (the friends you feel closest to). In	
	the past year (12 months), how many of your best friends have:	
	been arrested?	36
68	Think of your four best friends (the friends you feel closest to). In	
	the past year (12 months), how many of your best friends have:	26
60	dropped out of school?	36
69	the past year (12 months), how many of your best friends have:	
	been members of a gang?	37
70	How old were you when you first: smoked marijuana?	37
70 71	How old were you when you first: smoked a cigarette, even just a	31
11	puff?	38
72	How old were you when you first: had more than a sip or two of	
	beer, wine or hard liquor (for example, vodka, whiskey, or gin)?	38
73	How old were you when you first: began drinking alcoholic beverages	
	regularly, that is, at least once or twice a month?	39
74	How old were you when you first: used Pegaramide (peg, Peggy)? .	39
75	How old were you when you first: got suspended from school?	40
76	How old were you when you first: got arrested?	40
77	How old were you when you first: carried a handgun?	41
78	How old were you when you first: used e-cigarettes, e-cigars, or	41
70	e-hookahs (vaping)?	41 42
79 80	How old were you when you first: belonged to a gang? How old were you when you first: used prescription drugs not pre-	42
00	scribed to you?	42
81	How wrong do you think it is for someone your age to: take a	42
01	handgun to school?	43
82	How wrong do you think it is for someone your age to: steal anything?	43
83	How wrong do you think it is for someone your age to: pick a fight	
	with someone?	43
84	How wrong do you think it is for someone your age to: attack	
	someone with the idea of seriously hurting them?	44
85	How wrong do you think it is for someone your age to: stay away	
	from school all day when their parents think they are at school?	44
86	How wrong do you think it is for someone your age to: drink beer,	
	wine or hard liquor (for example, vodka, whiskey, or gin) regularly? .	44
87	How wrong do you think it is for someone your age to: smoke	
	cigarettes?	45
88	How wrong do you think it is for someone your age to: smoke	
	marijuana?	45

89	How wrong do you think it is for someone your age to: use prescription drugs or non-prescription drugs for the purpose of getting	
	high?	45
90	How wrong do you think it is for someone your age to: use synthetic marijuana (K2, spice) or bath salts?	46
91	How wrong do you think it is for someone your age to: use LSD,	
_	cocaine, amphetamines or another illegal drug?	46
92	How wrong do you think it is for someone your age to: use e-	
32	cigarettes, e-cigars or e-hookahs (vaping)?	46
93	At school during the past 12 months, did you receive help from the	70
33	resource teacher, speech therapist or other special education teacher?	47
94	How many times in the past year (12 months) have you: been	71
J 4	suspended from school?	47
95	How many times in the past year (12 months) have you: carried a	71
33	handgun?	47
96	How many times in the past year (12 months) have you: sold illegal	71
90	drugs?	48
97	How many times in the past year (12 months) have you: stolen or	70
31	tried to steal a motor vehicle such as a car or motorcycle?	48
98	How many times in the past year (12 months) have you: participated	10
50	in clubs, organizations or activities at school?	48
99	How many times in the past year (12 months) have you: been arrested?	49
100	How many times in the past year (12 months) have you: attacked	
	someone with the idea of seriously hurting them?	49
101	How many times in the past year (12 months) have you: been drunk	
	or high at school?	49
102	How many times in the past year (12 months) have you: taken a	
	handgun to school?	50
103	How many times in the past year (12 months) have you: used e-	
	cigarettes, e-cigars, or e-hookahs (vaping)?	50
104	Are you currently on probation, or assigned a probation officer with	
	Juvenile Court?	50
105	Have you ever belonged to a gang?	51
106	If you have ever belonged to a gang, did that gang have a name?	51
107	You are at a party at someone's house, and one of your friends offers	
	you a drink containing alcohol. What would you say or do?	51
108	How often do you attend religious services or activities?	52
109	· · · · · · · · · · · · · · · · · · ·	52
110	It is important to think before you act	52
111	Sometimes I think that life is not worth it	53
112	At times I think I am no good at all	53
113	All in all, I am inclined to think that I am a failure	53
114	In the past year, have you felt depressed or sad MOST days, even	
	if you felt okay sometimes?	54
115	It is all right to beat up people if they start the fight	54

116	I think it is okay to take something without asking if you can get away with it.	54
117	Where do you get the most information about living a drug and alcohol free life? Parents/guardians	55
118	Where do you get the most information about living a drug and alcohol free life? Friends	55
119	Where do you get the most information about living a drug and alcohol free life? Family members	55
120	Where do you get the most information about living a drug and alcohol free life? School	56
121	Where do you get the most information about living a drug and alcohol free life? Internet	56
122	Where do you get the most information about living a drug and alcohol free life? TV	56
123	Where do you get the most information about living a drug and alcohol free life? Social media	57
124	How much do you think people risk harming themselves (physically or in other ways) if they: smoked one or more packs of cigarettes	51
125	per day?	57
126	or in other ways) if they: try marijuana once or twice? How much do you think people risk harming themselves (physically	57
	or in other ways) if they: smoke marijuana once or twice a week?	58
127	How much do you think people risk harming themselves (physically or in other ways) if they: take one or two drinks of an alcoholic beverage (beer, wine, liquor) nearly every day?	58
128	How much do you think people risk harming themselves (physically or in other ways) if they: have five or more drinks of an alcoholic	
129	beverage once or twice a weekend?	58
	or in other ways) if they: use prescription drugs that are not prescribed to them?	59
130	How much do you think people risk harming themselves (physically or in other ways) if they: use non-prescription drugs to get high?	59
131	How much do you think people risk harming themselves (physically or in other ways) if they: use e-cigarettes, e-cigars, or e-hookahs? .	59
132	Have you ever used smokeless tobacco (chew, snuff, plug, dipping tobacco, or chewing tobacco)?	60
133	How often have you used smokeless tobacco during the past 30 days?	60
134	Have you ever smoked cigarettes?	60
135	How frequently have you smoked cigarettes during the past 30 days?	61
136	Which statement best describes rules about smoking inside your home or your family cars?	61
137	Have you ever used e-cigarettes, e-cigars, or e-hookahs (vaping)?	61

138	How frequently have you used e-cigarettes, e-cigars, or e-hookahs (vaping)?	62
139	During this school year, were you taught in any of your classes about	02
	the dangers of tobacco use?	62
140	During the past 12 months, have you participated in any community activities to discourage people your age from using cigarettes, chew-	
	ing tobacco, snuff, dip or cigars, e-cigarettes, e-cigars, or e-hookahs?	62
141	Think back over the last two weeks. How many times have you had five or more alcoholic drinks in a row?	63
142	During the past 30 days, how many times did you ride in a car or other vehicle driven by someone who had been drinking alcohol or using drugs to get high?	63
143	During the past 30 days, how many times did you drive a car or other vehicle when you had been drinking alcohol or using drugs to	
	get high?	63
144	If you drank alcohol (not just a sip or taste) in the past year, where did you usually drink it?	64
145	How do you feel about someone your age having one or two drinks of an alcoholic beverage nearly every day?	64
146	On how many occasions have you had alcoholic beverages (beer, wine or hard liquor) to drink in your lifetime - more than just a few	01
	sips?	64
147	On how many occasions have you drunk one of more drinks of an alcoholic beverage during the past 30 days?	65
148	On how many occasions have you used marijuana (grass, pot) or hashish (hash, hash oil) in your lifetime?	65
149	On how many occasions have you used marijuana (grass, pot) or hashish (hash, hash oil) during the past 30 days?	65
150	On how many occasions have you used LSD or other psychedelics in your lifetime?	66
151	On how many occasions have you used LSD or other psychedelics	
152	during the past 30 days?	66
153	On how many occasions have you used cocaine or crack during the past 30 days?	67
154	On how many occasions have you sniffed glue, breathed the contents of an aerosol spray can, or inhaled other gases or sprays, in order to	01
155	get high in your lifetime?	67
155	On how many occasions have you sniffed glue, breathed the contents of an aerosol spray can, or inhaled other gases or sprays, in order to	-
156	get high during the past 30 days?	67
156	On how many occasions have you used Pegaramide (peg, Peggy, etc.) in your lifetime?	68

157	On how many occasions have you used Pegaramide (peg, Peggy, etc.) during the past 30 days?	68
158	On how many occasions have you used synthetic marijuana (K2,	00
	spice) in your lifetime?	68
159	On how many occasions have you used synthetic marijuana (K2, spice) during the past 30 days?	69
160	On how many occasions have you used methamphetamines (meth, speed, crank, crystal meth) in your lifetime?	69
161	On how many occasions have you used methamphetamines (meth, speed, crank, crystal meth) in the past 30 days?	69
162	On how many occasions have you used other chemical products (bath salts, plant food, etc.) in your lifetime?	70
163	On how many occasions have you used other chemical products (bath salts, plant food, etc.) during the past 30 days?	70
164	On how many occasions have you used heroin or other opiates in	
165	your lifetime?	70
166	the past 30 days?	71
167	in your lifetime? On how many occasions have you used MDMA ('X', 'E', or ecstasy)	71
168	during the past 30 days? On how many occasions have you taken prescription drugs (such as	71
169	Valium, Xanax, Ritalin, Adderall, OxyContin, Tramadol, or sleeping pills) not prescribed to you in your lifetime?	72
	Valium, Xanax, Ritalin, Adderall, OxyContin, Tramadol, or sleeping pills) not prescribed to you during the past 30 days?	72
170	On how many occasions have you taken non-prescription medicines such as diet pills (for example, Dietac, Dexatrim or Prolamine), stay-awake pills (for example No-Doz, Vivarin, or Wake), or cough	
171	or cold medicines (robos, DXM, etc.) to get high in your lifetime? . On how many occasions have you taken non-prescription medicines	72
	such as diet pills (for example, Dietac, Dexatrim or Prolamine), stay-awake pills (for example No-Doz, Vivarin, or Wake), or cough or cold medicines (robos, DXM, etc.) to get high during the past	
172	30 days?	73
173	drinking alcoholic beverages during the past 30 days? On how many occasions have you drunk flavored alcoholic bev-	73
	erages, sometimes called 'alcopops' (like Mike's Hard Lemonade, Smirnoff Ice, Bacardi Breezers, etc.) in your lifetime?	73
174	On how many occasions have you drunk flavored alcoholic beverages, sometimes called 'alcopops' (like Mike's Hard Lemonade,	
	Smirnoff Ice, Bacardi Breezers, etc.) during the past 30 days?	74

175	If you smoked cigarettes (not just a puff or drag) in the past year, how did you usually get them?	. 74
176	If you used e-cigarettes, e-cigars, or e-hookahs (not just a puff or drag) in the past year, how did you usually get them? - I did not	
177	use e-cigarettes, e-cigars, or e-hookahs in the past year	. 75
	them in a store such as a convenience store, supermarket, discount store, or gas station	. 75
178	If you used e-cigarettes, e-cigars, or e-hookahs (not just a puff or drag) in the past year, how did you usually get them? - I got them on the Internet	. 75
179	If you used e-cigarettes, e-cigars, or e-hookahs (not just a puff or drag) in the past year, how did you usually get them? - I got them	75
180	at a store that sells electronic cigarettes, such as a "vape shop" If you used e-cigarettes, e-cigars, or e-hookahs (not just a puff or drag) in the past year, how did you usually get them? - I got them	. 75
181	from a family member	. 76
182	from a friend	. 76
183	got them for me	. 76
184	drag) in the past year, how did you usually get them? - I took them from a store or shop	. 76
185	drag) in the past year, how did you usually get them? - I got them some other way	. 77
	past year, how did you usually get it? - I did not use marijuana (grass, pot) in the past year	. 77
186	If you used marijuana (grass, pot) (not just a puff or drag) in the past year, how did you usually get it? - I bought it myself	. 77
187	If you used marijuana (grass, pot) (not just a puff or drag) in the past year, how did you usually get it? - I got it from someone at school	. 77
188	If you used marijuana (grass, pot) (not just a puff or drag) in the past year, how did you usually get it? - I got it from someone with	
189	a medical marijuana card	. 78
	sister	. 78

190	If you used marijuana (grass, pot) (not just a puff or drag) in the	
	past year, how did you usually get it? - I got it from another relative	78
191	If you used marijuana (grass, pot) (not just a puff or drag) in the	
	past year, how did you usually get it? - Other	78
192	If you drank alcohol (not just a sip or taste) in the past year, how	
	did you usually get it?	79
193	If you used prescription drugs or over the counter drugs without a	
	doctor telling you to use it or for the purpose of getting high, where	
	did you get these drugs? - Did not use	79
194	If you used prescription drugs or over the counter drugs without a	
	doctor telling you to use it or for the purpose of getting high, where	
	did you get these drugs? - Bought or took from store or shop	80
195	If you used prescription drugs or over the counter drugs without a	
	doctor telling you to use it or for the purpose of getting high, where	
	did you get these drugs? - Got from parents with permission	80
196	If you used prescription drugs or over the counter drugs without a	
	doctor telling you to use it or for the purpose of getting high, where	
107	did you get these drugs? - Got from home without permission	80
197	If you used prescription drugs or over the counter drugs without a	
	doctor telling you to use it or for the purpose of getting high, where	00
100	did you get these drugs? - Got from relative with permission	80
198	If you used prescription drugs or over the counter drugs without a	
	doctor telling you to use it or for the purpose of getting high, where	01
100	did you get these drugs? - Got from relative without permission	81
199	If you used prescription drugs or over the counter drugs without a	
	doctor telling you to use it or for the purpose of getting high, where	01
200	did you get these drugs? - Got from friend's home with permission . If you used prescription drugs or over the counter drugs without a	81
200	doctor telling you to use it or for the purpose of getting high, where	
	did you get these drugs? - Got from friend's home without permission	Ω1
201	If you used prescription drugs or over the counter drugs without a	01
201	doctor telling you to use it or for the purpose of getting high, where	
	did you get these drugs? - Got from friend at school	81
202	If you used prescription drugs or over the counter drugs without a	01
202	doctor telling you to use it or for the purpose of getting high, where	
	did you get these drugs? - Got from friend at party	82
203	If you used prescription drugs or over the counter drugs without a	-
	doctor telling you to use it or for the purpose of getting high, where	
	did you get these drugs? - Got from friend, elsewhere	82
204	If you used prescription drugs or over the counter drugs without a	
	doctor telling you to use it or for the purpose of getting high, where	
	did you get these drugs? - Got from internet sale	82
205	During the last month, about how many marijuana cigarettes, or	
	the equivalent, did you smoke a day, on the average?	83
	-	

206	How wrong do your friends feel it would be for YOU to: have one or two drinks of an alcoholic beverage nearly every day?	. 83
207	How wrong do your friends feel it would be for YOU to: smoke	. 03
	tobacco?	. 83
208	How wrong do your friends feel it would be for YOU to: smoke	
200	marijuana?	. 84
209	How wrong do your friends feel it would be for YOU to: use prescription drugs not prescribed to you?	. 84
210	How wrong would most adults (over 21) in your neighborhood think	. 04
	it is for kids your age: to use marijuana?	. 84
211	How wrong would most adults (over 21) in your neighborhood think	
	it is for kids your age: to drink alcohol?	. 85
212	How wrong would most adults (over 21) in your neighborhood think	
212	it is for kids your age: to smoke cigarettes?	. 85
213	How much do each of the following statements describe your neighborhood? crime and/or drug selling	. 85
214	How much do each of the following statements describe your neigh-	. 03
	borhood? fights	. 86
215	How much do each of the following statements describe your neigh-	
	borhood? lots of empty or abandoned buildings	. 86
216	How much do each of the following statements describe your neigh-	
017	borhood? lots of graffiti	
217	I feel safe in my neighborhood	. 87
218	caught by the police?	. 87
219	If a kid drank some beer, wine or hard liquor (for example, vodka,	. 01
	whiskey, or gin) in your neighborhood would he or she be caught by	
	the police?	. 87
220	If a kid carried a handgun in your neighborhood would he or she be	
001	caught by the police?	. 88
221	If you wanted to get some cigarettes, how easy would it be for you to get some?	. 88
222	If you wanted to get some beer, wine or hard liquor (for example,	. 00
	vodka, whiskey, or gin), how easy would it be for you to get some?	. 88
223	If you wanted to get a drug like cocaine, LSD, or amphetamines,	
	how easy would it be for you to get some?	. 89
224	If you wanted to get a handgun, how easy would it be for you to	
225	get one?	. 89
225	If you wanted to get some marijuana, how easy would it be for you to get some?	. 89
226	If you wanted to get prescription drugs for the purpose of getting	. 09
220	high, how easy would it be for you to get some?	. 90
227	If you wanted to get synthetic marijuana such as K2 or chemical	
	products such as bath salts to get high, how easy would it be for	
	you to get some?	. 90

228	If you wanted to get steroids to use or to enhance athletic performance, how easy would it be for you to get some?	90
229	If you wanted to get e-cigarettes, e-cigars, or e-hookahs, how easy	
230	would it be for you to get some?	91
231	prevention programs or seen any alcohol prevention messages in your school or community? Yes, a school-based program focused on preventing underage drinking and/or drinking and driving During the past 12 months, have you participated in any alcohol prevention programs or seen any alcohol prevention messages in your school or community? Yes, a community-based program focused	91
232	on preventing underage drinking and/or drinking and driving (for example, through your church or temple or through youth groups like Boys and Girls Club or 4-H). During the past 12 months, have you participated in any alcohol prevention programs or seen any alcohol prevention messages in your school or community? Yes, a media campaign addressing underage	91
233	drinking and/or drinking and driving (for example, newspaper ads, posters, pamphlets, radio, TV)	92
	prevention programs or seen any alcohol prevention messages in your school or community? No	92
234	or two drinks of an alcoholic beverate nearly every day?	92
235	How wrong do your parents feel it would be for YOU to: smoke tobacco?	92
236	How wrong do your parents feel it would be for YOU to: smoke marijuana?	93
237	How wrong do your parents feel it would be for YOU to: use prescription drugs not prescribed to you?	93
238	How wrong do your parents feel it would be for YOU to: steal something?	93
239	How wrong do your parents feel it would be for YOU to: draw graffiti, write things, or draw pictures on buildings or other property (without the owner's permission)?	
240	How wrong do your parents feel it would be for YOU to: pick a	
241	fight with someone?	94
242	they live with you	94
242243	The rules in my family are clear. People in my family have serious arguments about the same things,	95
	and often insult or yell at each other	95

244	When I am not at home, one of my parents knows where I am and	
	who I am with.	95
245	My family has clear rules about alcohol and drug use	96
246	If you skipped school would you be caught by your parents?	96
247	My parents ask if I've gotten my homework done	96
248	Would your parents know if you did not come home on time?	97
249	Do you know how to properly dispose of leftover prescription drugs?	97
250	Have any of your brothers or sisters ever: drunk beer, wine or hard	
	liquor (for example, vodka, whiskey or gin)?	97
251	Have any of your brothers or sisters ever: smoked marijuana?	97
252	Have any of your brothers or sisters ever: smoked cigarettes?	98
253	Have any of your brothers or sisters ever: taken a handgun to school?	98
254	Have any of your brothers or sisters ever: been suspended or expelled	
	from school?	98
255	Have any of your brothers or sisters ever: used e-cigarettes, e-cigars	
	or e-hookahs (vaping)?	98
256	Have any of your brothers or sisters ever: used prescription drugs	
	not prescribed to him/her?	99
257	Have you changed homes in the past year (the last 12 months)?	99
258	How many times have you changed homes since kindergarten?	99
259	Have you changed schools (including changing from elementary to	
	middle and middle to high school) in the past year?	99
260	How many times have you changed schools since kindergarten (in-	
	cluding changing from elementary to middle and middle to high	
	school)?	.00
261	Has anyone in your family ever had severe alcohol or drug problems? 1	.00
262	About how many adults (over 21) have you known personally who	
	in the past year have: used marijuana, crack, cocaine, or other drugs?1	.00
263	About how many adults (over 21) have you known personally who	
	in the past year have: sold or dealt drugs?	.01
264	About how many adults (over 21) have you known personally who	
	in the past year have: done other things that could get them in	
	trouble with the police, like stealing, selling stolen goods, mugging	
		01
265	About how many adults (over 21) have you known personally who	
	in the past year have: gotten drunk or high?	01
266	How honest were you in filling out this survey?	.02

List of Figures

1	Grade Chart .															12
2	Gender Chart															13
3	Age Chart															14

1 INTRODUCTION

This report was generated from data collected on the 2019 Arkansas Prevention Needs Assessment Student Survey. This report contains basic frequency tables of all data collected and graphs on the selected demographic variables of grade, gender and age.

Questions regarding the information found in this report can be directed to:

International Survey Associates dba Pride Surveys

Mr. Jay Gleaton 2140 Newmarket Parkway Suite 116 Marietta, GA 30067

Telephone: (800) 279-6361 Fax: (770) 726-9327

Website: http://www.pridesurveys.com

Grade Chart

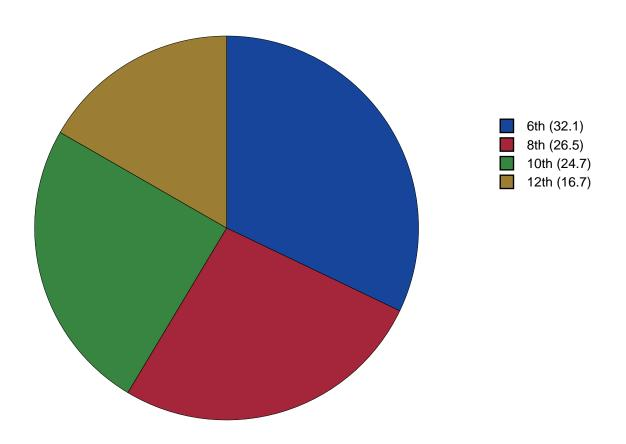


Figure 1: Grade Chart

Gender Chart

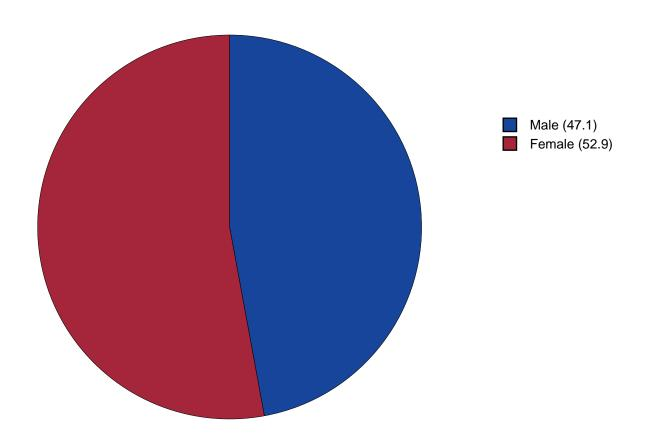


Figure 2: Gender Chart

Age Chart

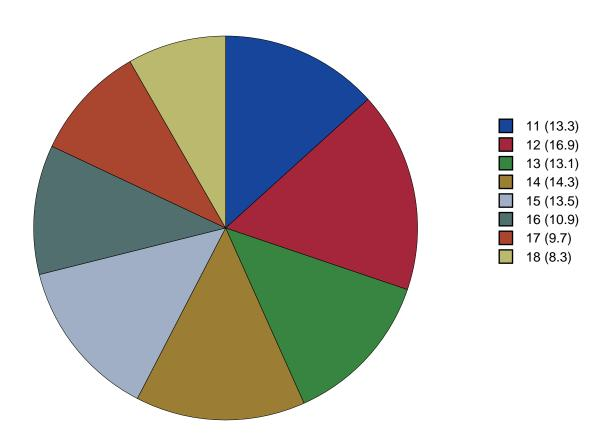


Figure 3: Age Chart

2 PERCENTAGE TABLES

The following tables contain frequency distribution detailing how your students responded to each question on the survey. The tables appear in the same order as the questions on the survey. The tables include breakdowns by grade level as well as overall percentages. The *N* of *Valid* row is a frequency count of the number of valid responses to each question for each grade and overall. The *N* of *Miss* row is a frequency count of the number of invalid(marked more than one response) or missing (i.e. did not respond) responses to each question for each grade and overall.

For the questions that allowed more than one response (i.e. race, live with, etc.) each response becomes a separate table. If a student did not mark the response, that was counted as a NO response, and if they did mark the response, that was counted as a YES response. Since a non response is a valid response for these questions, the *N of Miss* will always be zero for these questions.

Table 1: Gender

Response	6	8	10	12	Total	
Male	49.7	50.4	41.1	45.8	47.1	
Female	50.3	49.6	58.9	54.2	52.9	
N of Valid	161	133	124	83	501	
N of Miss	0	0	0	1	1	

Table 2: Age

Response	6	8	10	12	Total	
10 or younger	0.0	0.0	0.0	0.0	0.0	
11	41.8	0.0	0.0	0.0	13.3	
12	53.2	0.0	0.0	0.0	16.9	
13	5.1	43.5	0.0	0.0	13.1	
14	0.0	54.2	0.0	0.0	14.3	
15	0.0	2.3	52.0	0.0	13.5	
16	0.0	0.0	43.9	0.0	10.9	
17	0.0	0.0	4.1	51.2	9.7	
18	0.0	0.0	0.0	48.8	8.3	
19 or older	0.0	0.0	0.0	0.0	0.0	
N of Valid	158	131	123	84	496	
N of Miss	3	2	1	0	6	

Table 3: Are you Hispanic or Latino?

Response	6	8	10	12	Total	
No	76.1	68.0	78.0	72.0	73.8	
Yes	23.9	32.0	22.0	28.0	26.2	
N of Valid	159	128	123	82	492	
N of Miss	2	5	1	2	10	

Table 4: What is your race? Black or African American

Response	6	8	10	12	Total	
No	73.8	73.8	73.1	65.4	72.2	
Yes	26.2	26.2	26.9	34.6	27.8	
N of Valid	160	130	119	81	490	
N of Miss	0	0	0	0	0	

Table 5: What is your race? Asian

Response	6	8	10	12	Total	
No	97.5	98.5	100.0	98.8	98.6	
Yes	2.5	1.5	0.0	1.2	1.4	
N of Valid	160	130	119	81	490	
N of Miss	0	0	0	0	0	

Table 6: What is your race? American Indian

Response	6	8	10	12	Total
No	90.0	96.2	98.3	100.0	95.3
Yes	10.0	3.8	1.7	0.0	4.7
N of Valid	160	130	119	81	490
N of Miss	0	0	0	0	0

Table 7: What is your race? Alaska Native

Response	6	8	10	12	Total	
No	100.0	100.0	100.0	100.0	100.0	
Yes	0.0	0.0	0.0	0.0	0.0	
N of Valid	160	130	119	81	490	
N of Miss	0	0	0	0	0	

Table 8: What is your race? White

Response	6	8	10	12	Total	
No	46.2	51.5	42.9	54.3	48.2	
Yes	53.8	48.5	57.1	45.7	51.8	
N of Valid	160	130	119	81	490	
N of Miss	0	0	0	0	0	

Table 9: What is your race? Native Hawaiian or Other Pacific Islander

Response	6	8	10	12	Total	
No	98.1	100.0	100.0	100.0	99.4	
Yes	1.9	0.0	0.0	0.0	0.6	
N of Valid	160	130	119	81	490	
N of Miss	0	0	0	0	0	

Table 10: What is your race? Other

Response	6	8	10	12	Total	
No	74.4	72.3	80.7	80.2	76.3	
Yes	25.6	27.7	19.3	19.8	23.7	
N of Valid	160	130	119	81	490	
N of Miss	0	0	0	0	0	

Table 11: What is the highest level of schooling completed by your mother or father?

Response	6	8	10	12	Total
Completed grade school or less	5.9	1.5	2.6	2.4	3.3
Some high school	2.0	3.8	11.1	23.2	8.3
Completed high school	9.9	10.5	17.1	19.5	13.4
Some college	9.9	14.3	17.1	14.6	13.6
Completed college	20.4	20.3	30.8	25.6	23.8
Graduate or professional school after col-	11.2	9.8	7.7	3.7	8.7
lege					
Don't know	39.5	37.6	12.8	8.5	27.3
Does not apply	1.3	2.3	0.9	2.4	1.7
N of Valid	152	133	117	82	484
N of Miss	9	0	7	2	18

Table 12: Think of where you live most of the time. Which of the following people live there with you? Mother

Response	6	8	10	12	Total
No	13.8	13.8	6.6	14.6	12.2
Yes	86.2	86.2	93.4	85.4	87.8
N of Valid	159	130	122	82	493
N of Miss	0	0	0	0	0

Table 13: Think of where you live most of the time. Which of the following people live there with you? Stepmother

Response	6	8	10	12	Total	
No	94.3	96.9	97.5	91.5	95.3	
Yes	5.7	3.1	2.5	8.5	4.7	
N of Valid	159	130	122	82	493	
N of Miss	0	0	0	0	0	

Table 14: Think of where you live most of the time. Which of the following people live there with you? Foster Mother

Response	6	8	10	12	Total
No	98.7	98.5	100.0	100.0	99.2
Yes	1.3	1.5	0.0	0.0	0.8
N of Valid	159	130	122	82	493
N of Miss	0	0	0	0	0

Table 15: Think of where you live most of the time. Which of the following people live there with you? Grandmother

Response	6	8	10	12	Total	
No	88.1	84.6	91.0	85.4	87.4	
Yes	11.9	15.4	9.0	14.6	12.6	
N of Valid	159	130	122	82	493	
N of Miss	0	0	0	0	0	

Table 16: Think of where you live most of the time. Which of the following people live there with you? Aunt

Response	6	8	10	12	Total
No	96.2	96.2	98.4	96.3	96.8
Yes	3.8	3.8	1.6	3.7	3.2
N of Valid	159	130	122	82	493
N of Miss	0	0	0	0	0

Table 17: Think of where you live most of the time. Which of the following people live there with you? Father

Response	6	8	10	12	Total	
No	42.1	39.2	53.3	53.7	46.0	
Yes	57.9	60.8	46.7	46.3	54.0	
N of Valid	159	130	122	82	493	
N of Miss	0	0	0	0	0	

Table 18: Think of where you live most of the time. Which of the following people live there with you? Stepfather

Response	6	8	10	12	Total			
No	84.3	86.9	76.2	86.6	83.4			[
Yes	15.7	13.1	23.8	13.4	16.6			
N of Valid	159	130	122	82	493			
N of Miss	0	0	0	0	0			

Table 19: Think of where you live most of the time. Which of the following people live there with you? Foster Father

Response	6	8	10	12	Total	
No	99.4	99.2	100.0	100.0	99.6	
Yes	0.6	8.0	0.0	0.0	0.4	
N of Valid	159	130	122	82	493	
N of Miss	0	0	0	0	0	

Table 20: Think of where you live most of the time. Which of the following people live there with you? Grandfather

Response	6	8	10	12	Total
No	91.2	91.5	94.3	93.9	92.5
Yes	8.8	8.5	5.7	6.1	7.5
N of Valid	159	130	122	82	493
N of Miss	0	0	0	0	0

Table 21: Think of where you live most of the time. Which of the following people live there with you? Uncle

Response	6	8	10	12	Total
No	95.6	96.2	98.4	96.3	96.6
Yes	4.4	3.8	1.6	3.7	3.4
N of Valid	159	130	122	82	493
N of Miss	0	0	0	0	0

Table 22: Think of where you live most of the time. Which of the following people live there with you? Other Adults

Response	6	8	10	12	Total
No	96.2	97.7	99.2	98.8	97.8
Yes	3.8	2.3	8.0	1.2	2.2
N of Valid	159	130	122	82	493
N of Miss	0	0	0	0	0

Table 23: Think of where you live most of the time. Which of the following people live there with you? Brother(s)

Response	6	8	10	12	Total	
No	47.8	50.0	46.7	68.3	51.5	
Yes	52.2	50.0	53.3	31.7	48.5	
N of Valid	159	130	122	82	493	
N of Miss	0	0	0	0	0	

Table 24: Think of where you live most of the time. Which of the following people live there with you? Stepbrother(s)

Response 6 8	10 12
No 95.0 98.5	97.5 97.6
Yes 5.0 1.5	2.5 2.4
N of Valid 159 130	122 82
N of Miss 0 0	0 0

Table 25: Think of where you live most of the time. Which of the following people live there with you? Sister(s)

Response	6	8	10	12	Total	
No	51.6	56.9	56.6	56.1	55.0	
Yes	48.4	43.1	43.4	43.9	45.0	
N of Valid	159	130	122	82	493	
N of Miss	0	0	0	0	0	

Table 26: Think of where you live most of the time. Which of the following people live there with you? Stepsister(s)

Response	6	8	10	12	Total
No	93.7	96.9	99.2	96.3	96.3
Yes	6.3	3.1	8.0	3.7	3.7
N of Valid	159	130	122	82	493
N of Miss	0	0	0	0	0

Table 27: Think of where you live most of the time. Which of the following people live there with you? Other Children

Response	6	8	10	12	Total	
No	95.6	96.9	97.5	95.1	96.3	
Yes	4.4	3.1	2.5	4.9	3.7	
N of Valid	159	130	122	82	493	
N of Miss	0	0	0	0	0	

Table 28: In my school, students have lots of chances to help decide things like class activities and rules.

Response	6	8	10	12	Total
NO!	26.2	13.1	12.3	14.3	17.3
no	40.6	33.8	34.4	35.7	36.5
yes	23.8	45.4	46.7	42.9	38.3
YES!	9.4	7.7	6.6	7.1	7.9
N of Valid	160	130	122	84	496
N of Miss	1	3	2	0	6

Table 29: Teachers ask me to work on special classroom projects.

Response	6	8	10	12	Total	
NO!	7.5	12.5	5.7	9.6	8.7	
no	17.5	46.1	35.2	32.5	31.8	
yes	43.1	35.2	51.6	48.2	44.0	
YES!	31.9	6.2	7.4	9.6	15.4	
N of Valid	160	128	122	83	493	
N of Miss	1	5	2	1	9	

Table 30: My teacher(s) notices when I am doing a good job and lets me know about it.

Response	6	8	10	12	Total	
NO!	3.8	10.2	5.7	10.7	7.1	
no	16.2	24.4	16.4	17.9	18.7	
yes	51.9	48.0	56.6	63.1	54.0	
YES!	28.1	17.3	21.3	8.3	20.3	
N of Valid	160	127	122	84	493	
N of Miss	1	6	2	0	9	

Table 31: There are lots of chances for students in my school to get involved in sports, clubs, and other school activities outside of class.

Response	6	8	10	12	Total
NO!	7.6	1.6	0.0	4.8	3.7
no	18.4	9.4	2.4	6.0	9.9
yes	37.3	43.8	39.8	45.2	41.0
YES!	36.7	45.3	57.7	44.0	45.4
N of Valid	158	128	123	84	493
N of Miss	3	5	1	0	9

Table 32: There are lots of chances for students in my school to talk with a teacher one-on-one.

Response	6	8	10	12	Total	
NO!	2.5	3.1	2.4	4.8	3.0	
no	13.8	25.4	18.7	27.4	20.4	
yes	49.7	43.1	46.3	40.5	45.6	
YES!	34.0	28.5	32.5	27.4	31.0	
N of Valid	159	130	123	84	496	
N of Miss	2	3	1	0	6	

Table 33: I feel safe at my school.

Response	6	8	10	12	Total	
NO!	6.4	9.2	7.4	7.1	7.5	
no	10.8	19.2	14.8	23.8	16.2	
yes	41.4	43.8	54.9	52.4	47.3	
YES!	41.4	27.7	23.0	16.7	29.0	
N of Valid	157	130	122	84	493	
N of Miss	4	3	2	0	9	

Table 34: The school lets my parents know when I have done something well.

Response	6	8	10	12	Total	
NO!	18.2	18.9	10.0	14.3	15.7	
no	37.1	37.8	40.0	42.9	39.0	
yes	25.8	29.9	38.3	29.8	30.6	
YES!	18.9	13.4	11.7	13.1	14.7	
N of Valid	159	127	120	84	490	
N of Miss	2	6	4	0	12	

Table 35: My teachers praise me when I work hard in school.

Response	6	8	10	12	Total	
NO!	18.2	16.2	12.5	16.7	16.0	
no	25.8	40.0	33.3	41.7	34.1	
yes	39.6	37.7	44.2	35.7	39.6	
YES!	16.4	6.2	10.0	6.0	10.3	
N of Valid	159	130	120	84	493	
N of Miss	2	3	4	0	9	

Table 36: Are your school grades better than the grades of most students in your class?

Response	6	8	10	12	Total	
NO!	10.1	9.2	7.4	4.8	8.3	
no	20.8	26.0	27.0	22.6	24.0	
yes	54.7	48.1	53.3	57.1	53.0	
YES!	14.5	16.8	12.3	15.5	14.7	
N of Valid	159	131	122	84	496	
N of Miss	2	2	2	0	6	

Table 37: I have lots of chances to be part of class discussions or activities.

Response	6	8	10	12	Total	
NO!	4.4	2.3	1.6	1.2	2.6	
no	17.5	13.8	13.9	20.2	16.1	
yes	46.2	65.4	59.8	58.3	56.7	
YES!	31.9	18.5	24.6	20.2	24.6	
N of Valid	160	130	122	84	496	
N of Miss	1	3	2	0	6	

Table 38: Now thinking back over the past year in school, how often did you: enjoy being in school?

Response	6	8	10	12	Total	
Never	8.8	10.7	5.8	9.6	8.7	
Seldom	14.5	24.4	17.4	36.1	21.5	
Sometimes	39.6	38.9	45.5	38.6	40.7	
Often	22.6	18.3	25.6	13.3	20.6	
Almost always	14.5	7.6	5.8	2.4	8.5	
N of Valid	159	131	121	83	494	
N of Miss	2	2	3	1	8	

Table 39: Now thinking back over the past year in school, how often did you: hate being in school?

Response	6	8	10	12	Total	
Never	10.1	3.1	5.0	3.6	5.9	
Seldom	27.8	16.2	21.5	13.3	20.7	
Sometimes	22.8	32.3	33.9	36.1	30.3	
Often	20.9	32.3	26.4	19.3	25.0	
Almost always	18.4	16.2	13.2	27.7	18.1	
N of Valid	158	130	121	83	492	
N of Miss	3	3	3	1	10	

Table 40: Now thinking back over the past year in school, how often did you: try to do your best work in school?

Response	6	8	10	12	Total		
Never	0.0	0.0	0.0	3.6	0.6		
Seldom	1.3	1.6	0.0	1.2	1.0		
Sometimes	7.0	19.4	10.9	14.5	12.5		
Often	19.1	31.0	28.6	36.1	27.5		
Almost always	72.6	48.1	60.5	44.6	58.4		
N of Valid	157	129	119	83	488		
N of Miss	4	4	5	1	14		

Table 41: How often do you feel that the school work you are assigned is meaningful and important?

Response	6	8	10	12	Total	
Never	4.4	9.2	3.3	10.8	6.5	
Seldom	8.9	21.5	24.0	16.9	17.3	
Sometimes	25.3	35.4	39.7	42.2	34.3	
Often	31.6	23.1	19.8	21.7	24.8	
Almost always	29.7	10.8	13.2	8.4	17.1	
N of Valid	158	130	121	83	492	
N of Miss	3	3	3	1	10	

Table 42: Putting them all together, what were your grades like last year?

Response	6	8	10	12	Total
Mostly F's	0.7	0.8	0.0	0.0	0.4
Mostly D's	0.0	2.4	2.6	1.2	1.
Mostly C's	4.0	8.7	5.2	8.5	
Mostly B's	42.4	46.8	40.5	26.8	
Mostly A's	53.0	41.3	51.7	63.4	
N of Valid	151	126	116	82	
N of Miss	10	7	8	2	

Table 43: How important do you think the things you are learning in school are going to be for your later life?

Response	6	8	10	12	Total	
Very important	53.1	19.1	14.0	10.8	27.5	
Quite important	18.8	22.1	24.0	19.3	21.0	
Fairly important	17.5	29.0	32.2	38.6	27.7	
Slightly important	8.8	26.7	24.0	26.5	20.2	
Not at all important	1.9	3.1	5.8	4.8	3.6	
N of Valid	160	131	121	83	495	
N of Miss	1	2	3	1	7	

Table 44: During the LAST FOUR WEEKS how many whole days of school have you missed because you skipped or "cut"?

Response	6	8	10	12	Total
None	62.0	62.4	73.6	71.1	66.5
1	13.3	13.5	10.7	12.0	12.5
2	9.5	6.8	5.8	9.6	7.9
3	7.6	6.8	4.1	1.2	5.5
4-5	5.1	7.5	3.3	4.8	5
6-10	1.9	1.5	2.5	1.2	
11 or more	0.6	1.5	0.0	0.0	
N of Valid	158	133	121	83	
N of Miss	3	0	3	1	

Table 45: What are the chances you would be seen as cool if you: smoked cigarettes?

Response	6	8	10	12	Total
No or very little chance	93.5	78.8	61.7	67.5	77.3
Little chance	2.6	11.4	14.2	13.3	9.6
Some chance	1.9	6.1	14.2	15.7	8.4
Pretty good chance	1.9	3.0	8.3	1.2	3.7
Very good chance	0.0	0.8	1.7	2.4	1.0
N of Valid	154	132	120	83	489
N of Miss	7	1	4	1	13

Table 46: What are the chances you would be seen as cool if you: worked hard at school?

Response	6	8	10	12	Total	
No or very little chance	5.7	7.7	10.0	12.0	8.4	
Little chance	7.6	17.7	19.2	18.1	14.9	
Some chance	14.0	27.7	25.0	22.9	21.8	
Pretty good chance	35.0	34.6	22.5	25.3	30.2	
Very good chance	37.6	12.3	23.3	21.7	24.7	
N of Valid	157	130	120	83	490	
N of Miss	4	3	4	1	12	

Table 47: What are the chances you would be seen as cool if you: began drinking alcoholic beverages regularly, that is, at least once or twice a month?

Response	6	8	10	12	Total		
No or very little chance	87.2	65.4	42.9	49.4	64.1		
Little chance	7.7	16.9	14.3	8.4	11.9		
Some chance	2.6	9.2	20.2	19.3	11.5		
Pretty good chance	1.3	6.2	15.1	14.5	8.2		
Very good chance	1.3	2.3	7.6	8.4	4.3		
N of Valid	156	130	119	83	488		
N of Miss	5	3	5	1	14		

Table 48: What are the chances you would be seen as cool if you: defended someone who was being bullied?

Response	6	8	10	12	Total	
No or very little chance	9.0	10.7	15.0	13.3	11.6	
Little chance	7.7	13.7	17.5	9.6	12.0	
Some chance	12.8	19.1	21.7	30.1	19.6	
Pretty good chance	27.6	35.9	20.8	24.1	27.6	
Very good chance	42.9	20.6	25.0	22.9	29.2	
N of Valid	156	131	120	83	490	
N of Miss	5	2	4	1	12	

Table 49: What are the chances you would be seen as cool if you: smoked marijuana?

Response	6	8	10	12	Total
No or very little chance	91.7	67.7	50.8	53.0	68.8
Little chance	4.5	10.8	14.2	13.3	10.0
Some chance	1.9	7.7	14.2	13.3	8.4
Pretty good chance	0.0	9.2	13.3	10.8	7.6
Very good chance	1.9	4.6	7.5	9.6	5.
N of Valid	157	130	120	83	4
N of Miss	4	3	4	1	

Table 50: What are the chances you would be seen as cool if you: carried a handgun?

Response	6	8	10	12	Total		
No or very little chance	79.7	77.7	74.2	67.5	75.8		
Little chance	10.8	9.2	9.2	19.3	11.4		
Some chance	4.4	6.2	10.8	7.2	6.9		
Pretty good chance	2.5	3.8	2.5	2.4	2.9		
Very good chance	2.5	3.1	3.3	3.6	3.1		
N of Valid	158	130	120	83	491		
N of Miss	3	3	4	1	11		

Table 51: What are the chances you would be seen as cool if you: used e-cigarettes, e-cigars or e-hookahs (vaping)?

Response	6	8	10	12	Total
No or very little chance	88.5	65.4	46.7	53.0	66.1
Little chance	4.5	7.7	9.2	8.4	7.1
Some chance	4.5	6.2	10.8	20.5	9.2
Pretty good chance	0.6	10.8	18.3	7.2	8.8
Very good chance	1.9	10.0	15.0	10.8	8.8
N of Valid	157	130	120	83	490
N of Miss	4	3	4	1	12

Table 52: What are the chances you would be seen as cool if you: bullied someone or cyber bullied someone?

Response	6	8	10	12	Total
No or very little chance	88.5	65.4	46.7	53.0	66.1
Little chance	4.5	7.7	9.2	8.4	7.1
Some chance	4.5	6.2	10.8	20.5	9.2
Pretty good chance	0.6	10.8	18.3	7.2	8.8
Very good chance	1.9	10.0	15.0	10.8	8.
N of Valid	157	130	120	83	4
N of Miss	4	3	4	1	

Table 53: Think of your four best friends (the friends you feel closest to). In the past year (12 months), how many of your best friends have: participated in clubs, organizations or activities at school?

Response	6	8	10	12	Total	
0	33.5	18.5	14.4	8.6	20.7	
1	17.1	19.2	8.5	11.1	14.6	
2	19.0	15.4	19.5	22.2	18.7	
3	10.1	13.8	18.6	9.9	13.1	
4	20.3	33.1	39.0	48.1	32.9	
N of Valid	158	130	118	81	487	
N of Miss	3	3	6	3	15	

Table 54: Think of your four best friends (the friends you feel closest to). In the past year (12 months), how many of your best friends have: smoked cigarettes?

Response	6	8	10	12	Total
0	91.0	84.7	60.5	64.2	77.4
1	5.2	10.7	19.3	19.8	12.6
2	1.9	3.1	7.6	8.6	4.7
3	1.3	1.5	5.9	2.5	2.7
4	0.6	0.0	6.7	4.9	2
N of Valid	155	131	119	81	
N of Miss	6	2	5	3	

Table 55: Think of your four best friends (the friends you feel closest to). In the past year (12 months), how many of your best friends have: tried beer, wine or hard liquor (for example, vodka, whiskey, or gin) when their parents didn't know about it?

Response	6	8	10	12	Total		
0	80.9	65.4	32.5	37.0	57.6		
1	12.7	12.3	19.2	11.1	13.9		
2	3.2	9.2	19.2	24.7	12.3		
3	1.3	5.4	14.2	6.2	6.4		
4	1.9	7.7	15.0	21.0	9.8		
N of Valid	157	130	120	81	488		
N of Miss	4	3	4	3	14		

Table 56: Think of your four best friends (the friends you feel closest to). In the past year (12 months), how many of your best friends have: used e-cigarettes, e-cigars, or e-hookahs?

Response	6	8	10	12	Total
0	87.7	69.8	45.8	56.8	67.4
1	7.1	14.0	17.5	16.0	13.0
2	2.6	5.4	14.2	9.9	7.4
3	1.3	4.7	7.5	6.2	4.
4	1.3	6.2	15.0	11.1	
N of Valid	155	129	120	81	
N of Miss	6	4	4	3	

Table 57: Think of your four best friends (the friends you feel closest to). In the past year (12 months), how many of your best friends have: used marijuana?

Response	6	8	10	12	Total
0	91.6	75.6	59.5	56.2	73.5
1	5.8	10.2	17.4	13.8	11.2
2	0.6	4.7	14.0	12.5	7.0
3	0.0	3.9	4.1	6.2	3.1
4	1.9	5.5	5.0	11.2	5.
N of Valid	155	127	121	80	4
N of Miss	6	6	3	4	19

Table 58: Think of your four best friends (the friends you feel closest to). In the past year (12 months), how many of your best friends have: used prescription drugs or non-prescription drugs for the purpose of getting high?

Response	6	8	10	12	Total
0	95.6	88.4	94.1	84.0	91.4
1	2.5	8.5	4.2	7.4	5.3
2	0.6	1.6	8.0	2.5	1.2
3	0.0	0.0	0.0	2.5	0.4
4	1.3	1.6	8.0	3.7	1
N of Valid	158	129	119	81	
N of Miss	3	4	5	3	

Table 59: Think of your four best friends (the friends you feel closest to). In the past year (12 months), how many of your best friends have: used synthetic marijuana (K2, spice) or bath salts?

Response	6	8	10	12	Total
0	99.4	98.4	95.7	97.5	97.9
1	0.6	0.8	2.6	0.0	
2	0.0	8.0	1.7	1.2	
3	0.0	0.0	0.0	1.2	
4	0.0	0.0	0.0	0.0	
N of Valid	157	129	116	81	
N of Miss	4	4	8	3	

Table 60: Think of your four best friends (the friends you feel closest to). In the past year (12 months), how many of your best friends have: used LSD, cocaine, amphetamines, or other illegal drugs?

Response	6	8	10	12	Total
0	96.2	97.7	96.6	95.1	96.5
1	1.9	1.6	0.9	2.5	1.
2	1.3	0.0	1.7	1.2	
3	0.0	8.0	0.9	0.0	
4	0.6	0.0	0.0	1.2	
N of Valid	158	128	117	81	
N of Miss	3	5	7	3	

Table 61: Think of your four best friends (the friends you feel closest to). In the past year (12 months), how many of your best friends have: been bullied?

Response 6	8	10	12	Total
0 41.7	51.6	55.6	69.1	52.3
1 21.2	25.0	22.2	19.8	22.2
2 15.4	10.9	9.4	6.2	11.2
3 8.3	3.9	4.3	1.2	5.0
4 13.5	8.6	8.5	3.7	9.3
N of Valid 156	128	117	81	482
N of Miss 5	5	7	3	20

Table 62: Think of your four best friends (the friends you feel closest to). In the past year (12 months), how many of your best friends have: been suspended from school?

Response	6	8	10	12	Total		
0	68.2	60.9	66.4	72.8	66.6		
1	15.9	15.6	25.2	18.5	18.6		
2	8.9	11.7	3.4	3.7	7.4		
3	2.5	7.0	2.5	2.5	3.7		
4	4.5	4.7	2.5	2.5	3.7		
N of Valid	157	128	119	81	485		
N of Miss	4	5	5	3	17		

Table 63: Think of your four best friends (the friends you feel closest to). In the past year (12 months), how many of your best friends have: carried a handgun?

Response	6	8	10	12	Total
0	94.2	91.5	91.7	91.4	92.4
1	3.2	2.3	4.2	2.5	3.1
2	1.3	4.7	1.7	6.2	3.1
3	0.0	0.0	0.8	0.0	0.:
4	1.3	1.6	1.7	0.0	:
N of Valid	156	129	120	81	
N of Miss	5	4	4	3	

Table 64: Think of your four best friends (the friends you feel closest to). In the past year (12 months), how many of your best friends have: sold illegal drugs?

Response	6	8	10	12	Total
0	99.3	97.7	97.5	93.8	97.5
1	0.0	8.0	1.7	1.2	0.8
2	0.0	0.0	0.0	2.5	0.4
3	0.0	8.0	0.0	1.2	0.4
4	0.7	0.8	8.0	1.2	0.8
N of Valid	153	129	119	81	482
N of Miss	8	4	5	3	20

Table 65: Think of your four best friends (the friends you feel closest to). In the past year (12 months), how many of your best friends have: regularly attended religious services?

Response	6	8	10	12	Total	
0	25.0	30.2	18.3	30.9	25.7	
1	5.8	8.5	17.5	21.0	11.9	
2	12.8	12.4	19.2	17.3	15.0	
3	10.9	12.4	16.7	13.6	13.2	
4	45.5	36.4	28.3	17.3	34.2	
N of Valid	156	129	120	81	486	
N of Miss	5	4	4	3	16	

Table 66: Think of your four best friends (the friends you feel closest to). In the past year (12 months), how many of your best friends have: stolen or tried to steal a motor vehicle such as a car or motorcycle?

Response	6	8	10	12	Total
0	94.2	98.5	100.0	92.6	96.5
1	2.6	0.0	0.0	4.9	1
2	2.6	0.0	0.0	1.2	
3	0.6	0.0	0.0	1.2	
4	0.0	1.5	0.0	0.0	
N of Valid	154	132	120	81	
N of Miss	7	1	4	3	

Table 67: Think of your four best friends (the friends you feel closest to). In the past year (12 months), how many of your best friends have: been arrested?

Response	6	8	10	12	Total
0	92.9	95.3	100.0	93.8	95.5
1	5.1	2.3	0.0	3.7	2.9
2	1.9	1.6	0.0	1.2	1.2
3	0.0	0.0	0.0	1.2	0.2
4	0.0	0.8	0.0	0.0	(
N of Valid	156	129	119	81	
N of Miss	5	4	5	3	

Table 68: Think of your four best friends (the friends you feel closest to). In the past year (12 months), how many of your best friends have: dropped out of school?

Response	6	8	10	12	Total
0	94.9	94.6	97.5	93.8	95.3
1	3.8	3.1	1.7	4.9	3
2	0.6	8.0	8.0	1.2	
3	0.0	8.0	0.0	0.0	
4	0.6	8.0	0.0	0.0	
N of Valid	156	129	119	81	
N of Miss	5	4	5	3	

Table 69: Think of your four best friends (the friends you feel closest to). In the past year (12 months), how many of your best friends have: been members of a gang?

Response	6	8	10	12	Total
0	89.7	90.6	95.8	90.1	91.5
1	4.5	2.3	1.7	3.7	3.1
2	2.6	2.3	0.0	2.5	1.9
3	1.3	0.0	0.0	0.0	0.4
4	1.9	4.7	2.5	3.7	3.:
N of Valid	155	128	119	81	48
N of Miss	6	5	5	3	1

Table 70: How old were you when you first: smoked marijuana?

Response	6	8	10	12	Total
Never	98.1	90.8	80.2	67.5	86.8
10 or younger	1.3	0.0	1.7	0.0	0.8
11	0.6	1.5	0.8	0.0	0.8
12	0.0	2.3	0.0	3.8	1.2
13	0.0	4.6	2.5	6.2	2.
14	0.0	8.0	4.1	5.0	2
15	0.0	0.0	6.6	6.2	
16	0.0	0.0	3.3	6.2	
17 or older	0.0	0.0	0.8	5.0	
N of Valid	159	131	121	80	
N of Miss	2	2	3	4	

Table 71: How old were you when you first: smoked a cigarette, even just a puff?

Response	6	8	10	12	Total
Never	92.4	84.6	71.1	71.2	81.6
10 or younger	5.7	3.1	6.6	6.2	5.3
11	1.3	3.8	1.7	2.5	2
12	0.6	3.8	1.7	1.2	
13	0.0	2.3	8.0	2.5	
14	0.0	2.3	6.6	2.5	
15	0.0	0.0	7.4	2.5	
16	0.0	0.0	4.1	6.2	
17 or older	0.0	0.0	0.0	5.0	
N of Valid	157	130	121	80	
N of Miss	4	3	3	4	

Table 72: How old were you when you first: had more than a sip or two of beer, wine or hard liquor (for example, vodka, whiskey, or gin)?

Response	6	8	10	12	Total		
Never	79.9	66.1	42.5	40.0	60.5		
10 or younger	14.5	4.7	5.8	6.2	8.4		
11	4.4	5.5	0.0	7.5	4.1		
12	1.3	9.4	3.3	0.0	3.7		
13	0.0	10.2	8.3	5.0	5.6		
14	0.0	3.9	10.0	8.8	4.9		
15	0.0	0.0	25.8	11.2	8.2		
16	0.0	0.0	4.2	12.5	3.1		
17 or older	0.0	0.0	0.0	8.8	1.4		
N of Valid	159	127	120	80	486		
N of Miss	2	6	4	4	16		

Table 73: How old were you when you first: began drinking alcoholic beverages regularly, that is, at least once or twice a month?

Response	6	8	10	12	Total
Never	96.8	93.8	78.3	73.4	87.6
10 or younger	0.6	0.0	8.0	0.0	0.4
11	1.9	0.0	0.0	0.0	0.6
12	0.6	2.3	8.0	0.0	1.0
13	0.0	1.6	8.0	0.0	0.6
14	0.0	1.6	3.3	1.3	1.4
15	0.0	8.0	13.3	5.1	4.3
16	0.0	0.0	2.5	10.1	2.3
17 or older	0.0	0.0	0.0	10.1	1.
N of Valid	158	128	120	79	4
N of Miss	3	5	4	5	

Table 74: How old were you when you first: used Pegaramide (peg, Peggy)?

Response	6	8	10	12	Total	
Never	100.0	100.0	100.0	100.0	100.0	
10 or younger	0.0	0.0	0.0	0.0	0.0	
11	0.0	0.0	0.0	0.0	0.0	
12	0.0	0.0	0.0	0.0	0.0	
13	0.0	0.0	0.0	0.0	0.0	
14	0.0	0.0	0.0	0.0	0.0	
15	0.0	0.0	0.0	0.0	0.0	
16	0.0	0.0	0.0	0.0	0.0	
17 or older	0.0	0.0	0.0	0.0	0.0	
N of Valid	157	130	121	79	487	
N of Miss	4	3	3	5	15	

Table 75: How old were you when you first: got suspended from school?

Response	6	8	10	12	Total
Never	85.4	79.2	81.7	76.2	81.4
10 or younger	7.0	3.8	8.0	6.2	4.5
11	6.3	3.1	8.0	5.0	3.9
12	1.3	6.2	4.2	0.0	3.1
13	0.0	3.8	0.8	2.5	1.
14	0.0	3.1	3.3	3.8	2
15	0.0	0.8	5.8	2.5	
16	0.0	0.0	2.5	3.8	
17 or older	0.0	0.0	0.0	0.0	
N of Valid	158	130	120	80	
N of Miss	3	3	4	4	

Table 76: How old were you when you first: got arrested?

Response	6	8	10	12	Total	
Never	100.0	98.4	99.2	98.8	99.2	
10 or younger	0.0	0.0	0.0	0.0	0.0	
11	0.0	0.0	0.0	0.0	0.0	
12	0.0	0.8	0.0	0.0	0.2	
13	0.0	0.0	0.0	0.0	0.0	
14	0.0	0.8	8.0	0.0	0.4	
15	0.0	0.0	0.0	0.0	0.0	
16	0.0	0.0	0.0	0.0	0.0	
17 or older	0.0	0.0	0.0	1.2	0.2	
N of Valid	158	127	121	80	486	
N of Miss	3	6	3	4	16	

Table 77: How old were you when you first: carried a handgun?

Response	6	8	10	12	Total
Never	91.0	93.8	91.7	92.5	92.2
10 or younger	3.2	4.7	1.7	2.5	3.1
11	4.5	0.0	8.0	0.0	1.6
12	1.3	0.0	1.7	0.0	0.8
13	0.0	8.0	8.0	0.0	0.4
14	0.0	8.0	8.0	1.2	0.6
15	0.0	0.0	1.7	0.0	0.4
16	0.0	0.0	8.0	0.0	0.2
17 or older	0.0	0.0	0.0	3.8	0.6
N of Valid	156	128	121	80	485
N of Miss	5	5	3	4	17

Table 78: How old were you when you first: used e-cigarettes, e-cigars, or e-hookahs (vaping)?

Response	6	8	10	12	Total		
Never	92.4	79.5	61.7	72.2	78.1		
10 or younger	1.9	0.0	8.0	0.0	8.0		
11	4.4	8.0	8.0	0.0	1.9		
12	1.3	2.4	1.7	1.3	1.7		
13	0.0	9.4	4.2	5.1	4.3		
14	0.0	7.9	10.0	2.5	5.0		
15	0.0	0.0	16.7	7.6	5.4		
16	0.0	0.0	2.5	3.8	1.2		
17 or older	0.0	0.0	1.7	7.6	1.7		
N of Valid	158	127	120	79	484		
N of Miss	3	6	4	5	18		

Table 79: How old were you when you first: belonged to a gang?

Response	6	8	10	12	Total
Never	96.8	94.5	97.5	97.5	96.5
10 or younger	1.3	8.0	0.0	0.0	0.6
11	1.3	0.0	8.0	0.0	0.6
12	0.6	2.4	0.0	0.0	0.8
13	0.0	1.6	0.0	0.0	0.
14	0.0	8.0	0.0	1.3	0
15	0.0	0.0	8.0	0.0	(
16	0.0	0.0	8.0	1.3	
17 or older	0.0	0.0	0.0	0.0	
N of Valid	157	127	121	79	
N of Miss	4	6	3	5	

Table 80: How old were you when you first: used prescription drugs not prescribed to you?

Response	6	8	10	12	Total	
Never	98.1	96.9	95.0	92.5	96.1	
10 or younger	1.9	0.0	0.8	0.0	8.0	
11	0.0	0.0	0.0	0.0	0.0	
12	0.0	8.0	0.0	0.0	0.2	
13	0.0	1.6	0.0	1.2	0.6	
14	0.0	8.0	3.3	1.2	1.2	
15	0.0	0.0	0.0	0.0	0.0	
16	0.0	0.0	8.0	3.8	8.0	
17 or older	0.0	0.0	0.0	1.2	0.2	
N of Valid	159	129	121	80	489	
N of Miss	2	4	3	4	13	

Table 81: How wrong do you think it is for someone your age to: take a handgun to school?

Response	6	8	10	12	Total
Very wrong	96.2	87.0	81.0	90.1	89.0
Wrong	3.2	10.7	12.4	4.9	7.7
A little bit wrong	0.6	1.5	4.1	4.9	2.
Not at all wrong	0.0	0.8	2.5	0.0	
N of Valid	158	131	121	81	Г
N of Miss	3	2	3	3	l

Table 82: How wrong do you think it is for someone your age to: steal anything?

Response	6	8	10	12	Total		
Very wrong	74.5	52.7	64.5	74.1	66.1		
Wrong	22.3	40.5	28.9	21.0	28.6		
A little bit wrong	3.2	6.1	5.0	3.7	4.5		
Not at all wrong	0.0	0.8	1.7	1.2	0.8		
N of Valid	157	131	121	81	490		
N of Miss	4	2	3	3	12		

Table 83: How wrong do you think it is for someone your age to: pick a fight with someone?

Response	6	8	10	12	Total	
Very wrong	59.5	36.4	51.7	55.6	50.8	
Wrong	24.7	36.4	30.8	24.7	29.3	
A little bit wrong	12.0	22.5	15.8	16.0	16.4	
Not at all wrong	3.8	4.7	1.7	3.7	3.5	
N of Valid	158	129	120	81	488	
N of Miss	3	4	4	3	14	

Table 84: How wrong do you think it is for someone your age to: attack someone with the idea of seriously hurting them?

Response	6	8	10	12	Total
Very wrong	87.9	79.1	85.8	75.3	83.0
Wrong	8.9	14.7	11.7	16.0	12.3
A little bit wrong	3.2	5.4	0.8	3.7	3.3
Not at all wrong	0.0	0.8	1.7	4.9	1.
N of Valid	157	129	120	81	4
N of Miss	4	4	4	3	

Table 85: How wrong do you think it is for someone your age to: stay away from school all day when their parents think they are at school?

Response	6	8	10	12	Total		
Very wrong	82.7	58.5	63.0	63.3	68.2		
Wrong	12.2	30.8	24.4	24.1	22.1		
A little bit wrong	4.5	8.5	10.1	8.9	7.6		
Not at all wrong	0.6	2.3	2.5	3.8	2.1		
N of Valid	156	130	119	79	484		
N of Miss	5	3	5	5	18		

Table 86: How wrong do you think it is for someone your age to: drink beer, wine or hard liquor (for example, vodka, whiskey, or gin) regularly?

Response	6	8	10	12	Total	
Very wrong	89.1	66.9	46.3	52.5	66.5	
Wrong	6.4	16.2	25.6	16.2	15.4	
A little bit wrong	3.8	15.4	22.3	17.5	13.8	
Not at all wrong	0.6	1.5	5.8	13.8	4.3	
N of Valid	156	130	121	80	487	
N of Miss	5	3	3	4	15	

Table 87: How wrong do you think it is for someone your age to: smoke cigarettes?

Response	6	8	10	12	Total
Very wrong	91.7	79.8	66.1	68.8	78.4
Wrong	6.4	11.6	20.7	12.5	12.3
A little bit wrong	1.9	7.0	8.3	8.8	6.0
Not at all wrong	0.0	1.6	5.0	10.0	3.3
N of Valid	157	129	121	80	487
N of Miss	4	4	3	4	15

Table 88: How wrong do you think it is for someone your age to: smoke marijuana?

Response	6	8	10	12	Total			
Very wrong	92.4	72.1	61.7	62.5	74.5			
Wrong	4.5	14.0	16.7	10.0	10.9	İ		
A little bit wrong	2.5	10.9	15.8	13.8	9.9			
Not at all wrong	0.6	3.1	5.8	13.8	4.7			
N of Valid	157	129	120	80	486	 		
N of Miss	4	4	4	4	16			

Table 89: How wrong do you think it is for someone your age to: use prescription drugs or non-prescription drugs for the purpose of getting high?

Response	6	8	10	12	Total
Very wrong	96.2	89.1	85.1	82.5	89.3
Wrong	3.8	10.1	10.7	6.2	7.6
A little bit wrong	0.0	0.8	2.5	5.0	1.6
Not at all wrong	0.0	0.0	1.7	6.2	1.4
N of Valid	156	129	121	80	486
N of Miss	5	4	3	4	16

Table 90: How wrong do you think it is for someone your age to: use synthetic marijuana (K2, spice) or bath salts?

Response	6	8	10	12	Total
Very wrong	96.2	89.7	85.1	93.8	91.3
Wrong	3.2	8.7	10.7	3.8	6.6
A little bit wrong	0.0	0.8	1.7	2.5	1.0
Not at all wrong	0.6	0.8	2.5	0.0	1.0
N of Valid	156	126	121	80	48
N of Miss	5	7	3	4	1

Table 91: How wrong do you think it is for someone your age to: use LSD, cocaine, amphetamines or another illegal drug?

Response	6	8	10	12	Total
Very wrong	95.5	92.8	90.1	92.5	92.9
Wrong	4.5	6.4	6.6	3.8	5.4
A little bit wrong	0.0	0.8	1.7	2.5	1
Not at all wrong	0.0	0.0	1.7	1.2	
N of Valid	155	125	121	80	
N of Miss	6	8	3	4	

Table 92: How wrong do you think it is for someone your age to: use e-cigarettes, e-cigars or e-hookahs (vaping)?

Response	6	8	10	12	Total	
Very wrong	89.2	68.5	56.3	63.7	71.4	
Wrong	7.0	15.0	20.2	17.5	14.1	
A little bit wrong	3.8	13.4	15.1	11.2	10.4	
Not at all wrong	0.0	3.1	8.4	7.5	4.1	
N of Valid	157	127	119	80	483	
N of Miss	4	6	5	4	19	

Table 93: At school during the past 12 months, did you receive help from the resource teacher, speech therapist or other special education teacher?

Response	6	8	10	12	Total	
No	0.0	0.0	0.0	0.0	0.0	
Yes	0.0	0.0	0.0	0.0	0.0	
N of Valid	0	0	0	0	0	
N of Miss	0	0	0	0	0	

Table 94: How many times in the past year (12 months) have you: been suspended from school?

Response	6	8	10	12	Total
Never	89.2	84.7	86.7	93.7	88.1
1 to 2 times	9.6	12.2	12.5	6.3	10.5
3 to 5 times	1.3	2.3	8.0	0.0	1
6 to 9 times	0.0	0.0	0.0	0.0	
10+ times	0.0	0.8	0.0	0.0	
N of Valid	157	131	120	79	
N of Miss	4	2	4	5	

Table 95: How many times in the past year (12 months) have you: carried a handgun?

Response	6	8	10	12	Total
Never	94.3	93.0	90.0	92.4	92.6
1 to 2 times	3.2	3.1	5.8	5.1	4.1
3 to 5 times	1.9	0.0	0.8	2.5	1.2
6 to 9 times	0.6	0.8	0.8	0.0	0.6
10+ times	0.0	3.1	2.5	0.0	1.4
N of Valid	157	128	120	79	484
N of Miss	4	5	4	5	18

Table 96: How many times in the past year (12 months) have you: sold illegal drugs?

Response	6	8	10	12	Total
Never	100.0	99.2	99.2	96.2	99.0
1 to 2 times	0.0	0.0	0.0	0.0	0.0
3 to 5 times	0.0	0.0	0.0	0.0	0.0
6 to 9 times	0.0	0.0	0.0	2.5	0
10+ times	0.0	0.8	0.8	1.3	
N of Valid	157	129	119	79	
N of Miss	4	4	5	5	

Table 97: How many times in the past year (12 months) have you: stolen or tried to steal a motor vehicle such as a car or motorcycle?

Response	6	8	10	12	Total
Never	97.5	96.9	98.3	97.5	97.5
1 to 2 times	1.9	1.5	8.0	1.3	1.4
3 to 5 times	0.6	0.0	0.0	1.3	0.4
6 to 9 times	0.0	0.0	8.0	0.0	0.2
10+ times	0.0	1.5	0.0	0.0	0.4
N of Valid	157	130	120	79	486
N of Miss	4	3	4	5	16

Table 98: How many times in the past year (12 months) have you: participated in clubs, organizations or activities at school?

Response	6	8	10	12	Total
Never	50.0	43.4	24.8	32.9	39.2
1 to 2 times	28.8	24.0	26.4	17.7	25.2
3 to 5 times	5.1	10.1	14.9	19.0	11.1
6 to 9 times	3.2	2.3	5.0	5.1	3.7
10+ times	12.8	20.2	28.9	25.3	20.8
N of Valid	156	129	121	79	485
N of Miss	5	4	3	5	17

Table 99: How many times in the past year (12 months) have you: been arrested?

Response	6	8	10	12	Total
Never	100.0	97.7	98.3	98.7	98.8
1 to 2 times	0.0	1.6	0.8	1.3	C
3 to 5 times	0.0	0.8	0.8	0.0	
6 to 9 times	0.0	0.0	0.0	0.0	
10+ times	0.0	0.0	0.0	0.0	
N of Valid	157	129	119	79	
N of Miss	4	4	5	5	

Table 100: How many times in the past year (12 months) have you: attacked someone with the idea of seriously hurting them?

Response	6	8	10	12	Total
Never	95.5	90.0	93.3	94.9	93.4
1 to 2 times	4.5	7.7	4.2	5.1	5
3 to 5 times	0.0	0.0	8.0	0.0	
6 to 9 times	0.0	0.0	8.0	0.0	
10+ times	0.0	2.3	8.0	0.0	
N of Valid	156	130	120	79	
N of Miss	5	3	4	5	

Table 101: How many times in the past year (12 months) have you: been drunk or high at school?

Response	6	8	10	12	Total		
Never	99.4	91.5	89.2	91.1	93.4		
1 to 2 times	0.0	6.2	6.7	6.3	4.3		
3 to 5 times	0.0	1.5	2.5	1.3	1.2		
6 to 9 times	0.0	0.0	0.8	0.0	0.2		
10+ times	0.6	0.8	0.8	1.3	0.8		
N of Valid	158	130	120	79	487		
N of Miss	3	3	4	5	15		

Table 102: How many times in the past year (12 months) have you: taken a handgun to school?

Response	6	8	10	12	Total
Never	100.0	99.2	99.2	100.0	99.6
1 to 2 times	0.0	0.0	0.8	0.0	0
3 to 5 times	0.0	0.0	0.0	0.0	
6 to 9 times	0.0	0.0	0.0	0.0	
10+ times	0.0	0.8	0.0	0.0	
N of Valid	157	129	120	79	
N of Miss	4	4	4	5	

Table 103: How many times in the past year (12 months) have you: used e-cigarettes, e-cigars, or e-hookahs (vaping)?

Response	6	8	10	12	Total
Never	100.0	99.2	99.2	100.0	99.6
1 to 2 times	0.0	0.0	8.0	0.0	0
3 to 5 times	0.0	0.0	0.0	0.0	
6 to 9 times	0.0	0.0	0.0	0.0	
10+ times	0.0	8.0	0.0	0.0	
N of Valid	157	129	120	79	
N of Miss	4	4	4	5	

Table 104: Are you currently on probation, or assigned a probation officer with Juvenile Court?

Response	6	8	10	12	Total	
No	98.4	99.0	100.0	98.4	99.0	
Yes	1.6	1.0	0.0	1.6	1.0	
N of Valid	125	103	94	63	385	
N of Miss	36	30	30	21	117	

Table 105: Have you ever belonged to a gang?

Response	6	8	10	12	Total
No	96.8	92.3	94.2	91.1	94.0
No, but would like to	0.0	0.8	2.5	3.8	1.4
Yes, in the past	1.9	2.3	8.0	2.5	1.8
Yes, belong now	1.3	4.6	1.7	2.5	2.5
Yes, but would like to get out	0.0	0.0	8.0	0.0	C
N of Valid	158	130	120	79	
N of Miss	3	3	4	5	

Table 106: If you have ever belonged to a gang, did that gang have a name?

Response	6	8	10	12	Total	
No	13.9	14.0	18.2	13.8	15.0	
Yes	2.5	7.0	2.5	5.0	4.1	
I have never belonged to a gang	83.5	79.1	79.3	81.2	80.9	
N of Valid	158	129	121	80	488	
N of Miss	3	4	3	4	14	

Table 107: You are at a party at someone's house, and one of your friends offers you a drink containing alcohol. What would you say or do?

Response	6	8	10	12	Total	
Drink it	5.8	18.5	35.5	50.6	23.8	
Tell your friend, 'No thanks, I don't drink'	45.5	30.0	34.7	16.9	34.1	
and suggest that you and your friend go						
and do something else						
Just say, 'No thanks' and walk away	30.1	40.0	21.5	22.1	29.3	
Make up a good excuse, tell your friend	18.6	11.5	8.3	10.4	12.8	
you had something else to do, and leave						
N of Valid	156	130	121	77	484	
N of Miss	5	3	3	7	18	

Table 108: How often do you attend religious services or activities?

Response	6	8	10	12	Total		
Never	23.9	15.2	14.0	17.7	18.1		
Rarely	11.6	18.2	15.7	13.9	14.8		
1-2 Times a Month	13.5	11.4	17.4	21.5	15.2		
About Once a Week or More	51.0	55.3	52.9	46.8	52.0		
N of Valid	155	132	121	79	487		
N of Miss	6	1	3	5	15		

Table 109: I think sometimes it's okay to cheat at school.

Response	6	8	10	12	Total	
NO!	65.2	26.0	18.5	32.1	37.7	
no	28.4	48.1	47.9	32.1	39.1	
yes	5.8	22.9	27.7	24.4	18.8	
YES!	0.6	3.1	5.9	11.5	4.3	
N of Valid	155	131	119	78	483	
N of Miss	6	2	5	6	19	

Table 110: It is important to think before you act.

Response	6	8	10	12	Total	
NO!	2.5	2.3	8.0	1.3	1.9	
no	0.6	3.8	1.7	1.3	1.9	
yes	21.0	35.4	30.8	39.7	30.3	
YES!	75.8	58.5	66.7	57.7	66.0	
N of Valid	157	130	120	78	485	
N of Miss	4	3	4	6	17	

Table 111: Sometimes I think that life is not worth it.

Response	6	8	10	12	Total		
NO!	43.6	33.8	43.3	39.7	40.3		
no	25.0	20.8	16.7	20.5	21.1		
yes	20.5	25.4	24.2	28.2	24.0		
YES!	10.9	20.0	15.8	11.5	14.7		
N of Valid	156	130	120	78	484		
N of Miss	5	3	4	6	18		

Table 112: At times I think I am no good at all.

Response	6	8	10	12	Total	
NO!	19.9	22.5	24.8	26.0	22.8	
no	22.4	20.2	12.8	28.6	20.5	
yes	37.8	34.1	37.6	27.3	35.1	
YES!	19.9	23.3	24.8	18.2	21.7	
N of Valid	156	129	117	77	479	
N of Miss	5	4	7	7	23	

Table 113: All in all, I am inclined to think that I am a failure.

Response	6	8	10	12	Total	
NO!	41.6	28.6	35.0	36.4	35.7	
no	26.0	34.1	32.5	33.8	31.0	
yes	24.0	19.0	17.9	16.9	20.0	
YES!	8.4	18.3	14.5	13.0	13.3	
N of Valid	154	126	117	77	474	
N of Miss	7	7	7	7	28	

Table 114: In the past year, have you felt depressed or sad MOST days, even if you felt okay sometimes?

Response	6	8	10	12	Total	
NO!	33.1	23.8	24.4	24.7	27.1	
no	21.0	18.3	24.4	23.4	21.5	
yes	24.2	31.0	23.5	24.7	25.9	
YES!	21.7	27.0	27.7	27.3	25.5	
N of Valid	157	126	119	77	479	
N of Miss	4	7	5	7	23	

Table 115: It is all right to beat up people if they start the fight.

Response	6	8	10	12	Total	
NO!	35.3	22.3	25.6	31.2	28.7	
no	18.6	20.8	18.2	16.9	18.8	
yes	23.7	34.6	27.3	24.7	27.7	
YES!	22.4	22.3	28.9	27.3	24.8	
N of Valid	156	130	121	77	484	
N of Miss	5	3	3	7	18	

Table 116: I think it is okay to take something without asking if you can get away with it.

Response	6	8	10	12	Total	
NO!	72.7	62.2	60.8	63.6	65.5	
no	24.7	33.1	33.3	28.6	29.7	
yes	2.6	2.4	5.0	3.9	3.3	
YES!	0.0	2.4	0.8	3.9	1.5	
N of Valid	154	127	120	77	478	
N of Miss	7	6	4	7	24	

Table 117: Where do you get the most information about living a drug and alcohol free life? Parents/guardians

Response	6	8	10	12	Total	
All the time	63.6	43.7	55.8	51.3	54.3	
Most	15.2	34.1	15.8	17.9	20.8	
Some	6.6	9.5	15.8	20.5	12.0	
Very little	14.6	12.7	12.5	10.3	12.8	
N of Valid	151	126	120	78	475	
N of Miss	10	7	4	6	27	

Table 118: Where do you get the most information about living a drug and alcohol free life? Friends

Response	6	8	10	12	Total	
All the time	23.0	13.8	10.8	12.8	15.8	
Most	16.2	12.2	15.0	16.7	14.9	
Some	26.4	30.1	30.8	26.9	28.6	
Very little	34.5	43.9	43.3	43.6	40.7	
N of Valid	148	123	120	78	469	
N of Miss	13	10	4	6	33	

Table 119: Where do you get the most information about living a drug and alcohol free life? Family members

Response	6	8	10	12	Total	
All the time	51.7	37.1	46.2	37.2	44.0	
Most	17.9	27.4	17.1	17.9	20.2	
Some	14.6	17.7	21.4	23.1	18.5	
Very little	15.9	17.7	15.4	21.8	17.2	
N of Valid	151	124	117	78	470	
N of Miss	10	9	7	6	32	

Table 120: Where do you get the most information about living a drug and alcohol free life? School

Response	6	8	10	12	Total
All the time	68.5	50.0	45.8	39.7	53.1
Most	11.4	22.6	22.5	24.4	19.3
Some	8.7	18.5	19.2	19.2	15.7
Very little	11.4	8.9	12.5	16.7	11.9
N of Valid	149	124	120	78	471
N of Miss	12	9	4	6	31

Table 121: Where do you get the most information about living a drug and alcohol free life? Internet

Response	6	8	10	12	Total	
All the time	14.8	16.7	27.4	19.5	19.3	
Most	12.7	15.9	16.2	19.5	15.6	
Some	26.1	23.0	32.5	28.6	27.3	
Very little	46.5	44.4	23.9	32.5	37.9	
N of Valid	142	126	117	77	462	
N of Miss	19	7	7	7	40	

Table 122: Where do you get the most information about living a drug and alcohol free life? TV

Response	6	8	10	12	Total	
All the time	17.6	21.6	24.2	15.4	20.0	
Most	19.0	16.8	22.5	20.5	19.6	
Some	23.9	28.8	26.7	34.6	27.7	
Very little	39.4	32.8	26.7	29.5	32.7	
N of Valid	142	125	120	78	465	
N of Miss	19	8	4	6	37	

Table 123: Where do you get the most information about living a drug and alcohol free life? Social media

Response	6	8	10	12	Total
All the time	16.9	12.4	23.3	16.9	17.4
Most	10.6	14.9	15.0	13.0	13.3
Some	23.2	28.1	25.8	29.9	26.3
Very little	49.3	44.6	35.8	40.3	43.0
N of Valid	142	121	120	77	460
N of Miss	19	12	4	7	42

Table 124: How much do you think people risk harming themselves (physically or in other ways) if they: smoked one or more packs of cigarettes per day?

Response	6	8	10	12	Total	
No risk	12.8	7.0	6.7	8.1	9.0	
Slight risk	3.2	7.8	4.2	2.7	4.6	
Moderate risk	14.7	22.5	22.5	14.9	18.8	
Great risk	69.2	62.8	66.7	74.3	67.6	
N of Valid	156	129	120	74	479	
N of Miss	5	4	4	10	23	

Table 125: How much do you think people risk harming themselves (physically or in other ways) if they: try marijuana once or twice?

Response	6	8	10	12	Total	
No risk	17.5	21.4	27.7	37.3	24.3	
Slight risk	18.8	29.4	33.6	26.7	26.6	
Moderate risk	22.1	26.2	21.0	14.7	21.7	
Great risk	41.6	23.0	17.6	21.3	27.4	
N of Valid	154	126	119	75	474	
N of Miss	7	7	5	9	28	

Table 126: How much do you think people risk harming themselves (physically or in other ways) if they: smoke marijuana once or twice a week?

Response	6	8	10	12	Total	
No risk	16.8	11.5	15.0	29.3	17.0	
Slight risk	8.1	19.7	24.2	13.3	16.1	
Moderate risk	18.1	27.0	29.2	26.7	24.7	
Great risk	57.0	41.8	31.7	30.7	42.3	
N of Valid	149	122	120	75	466	
N of Miss	12	11	4	9	36	

Table 127: How much do you think people risk harming themselves (physically or in other ways) if they: take one or two drinks of an alcoholic beverage (beer, wine, liquor) nearly every day?

Response	6	8	10	12	Total	
No risk	13.8	11.6	7.6	6.7	10.5	
Slight risk	11.2	13.2	24.4	22.7	16.9	
Moderate risk	21.7	29.8	30.3	28.0	27.0	
Great risk	53.3	45.5	37.8	42.7	45.6	
N of Valid	152	121	119	75	467	
N of Miss	9	12	5	9	35	

Table 128: How much do you think people risk harming themselves (physically or in other ways) if they: have five or more drinks of an alcoholic beverage once or twice a weekend?

Response	6	8	10	12	Total	
No risk	13.7	8.2	10.3	8.0	10.5	
Slight risk	7.2	9.8	20.5	17.3	12.8	
Moderate risk	22.9	25.4	23.1	25.3	24.0	
Great risk	56.2	56.6	46.2	49.3	52.7	
N of Valid	153	122	117	75	467	
N of Miss	8	11	7	9	35	

Table 129: How much do you think people risk harming themselves (physically or in other ways) if they: use prescription drugs that are not prescribed to them?

Response	6	8	10	12	Total	
No risk	12.4	4.1	5.8	6.7	7.7	
Slight risk	2.0	6.6	6.7	10.7	5.8	
Moderate risk	18.3	27.3	20.0	9.3	19.6	
Great risk	67.3	62.0	67.5	73.3	67.0	
N of Valid	153	121	120	75	469	
N of Miss	8	12	4	9	33	

Table 130: How much do you think people risk harming themselves (physically or in other ways) if they: use non-prescription drugs to get high?

Response	6	8	10	12	Total	
No risk	12.5	3.3	5.9	9.3	7.9	
Slight risk	3.9	4.1	4.2	4.0	4.1	
Moderate risk	12.5	23.0	19.3	14.7	17.3	
Great risk	71.1	69.7	70.6	72.0	70.7	
N of Valid	152	122	119	75	468	
N of Miss	9	11	5	9	34	

Table 131: How much do you think people risk harming themselves (physically or in other ways) if they: use e-cigarettes, e-cigars, or e-hookahs?

Response	6	8	10	12	Total	
No risk	13.1	9.8	9.2	12.0	11.1	
Slight risk	8.5	22.0	23.5	17.3	17.2	
Moderate risk	19.0	28.5	26.9	28.0	24.9	
Great risk	59.5	39.8	40.3	42.7	46.8	
N of Valid	153	123	119	75	470	
N of Miss	8	10	5	9	32	

Table 132: Have you ever used smokeless tobacco (chew, snuff, plug, dipping tobacco, or chewing tobacco)?

Response	6	8	10	12	Total
Never	94.3	89.0	83.3	85.3	88.7
Once or Twice	3.8	6.3	7.5	10.7	6.5
Once in a while but not regularly	0.6	1.6	1.7	0.0	1.0
Regularly in the past	1.3	1.6	3.3	0.0	1.7
Regularly now	0.0	1.6	4.2	4.0	2
N of Valid	157	127	120	75	4
N of Miss	4	6	4	9	

Table 133: How often have you used smokeless tobacco during the past 30 days?

Response	6	8	10	12	Total
Not at all	99.4	96.1	90.1	96.0	95.6
Once or twice	0.6	1.6	5.0	1.3	2.1
Once or twice per week	0.0	0.8	0.0	0.0	0.2
Three to five times per week	0.0	1.6	8.0	0.0	0.6
About once a day	0.0	0.0	8.0	0.0	0.2
More than once a day	0.0	0.0	3.3	2.7	1.3
N of Valid	156	127	121	75	479
N of Miss	5	6	3	9	23

Table 134: Have you ever smoked cigarettes?

Response	6	8	10	12	Total	
Never	91.1	88.0	75.8	76.0	84.1	
Once or Twice	8.3	9.6	14.2	10.7	10.5	
Once in a while but not regularly	0.6	1.6	5.8	4.0	2.7	
Regularly in the past	0.0	8.0	2.5	5.3	1.7	
Regularly now	0.0	0.0	1.7	4.0	1.0	
N of Valid	157	125	120	75	477	
N of Miss	4	8	4	9	25	

Table 135: How frequently have you smoked cigarettes during the past 30 days?

Response	6	8	10	12	Total
Not at all	100.0	98.4	92.6	90.7	96.2
Less than one cigarette per day	0.0	1.6	6.6	5.3	2.9
One to five cigarettes per day	0.0	0.0	0.0	2.7	0.4
About one-half pack per day	0.0	0.0	0.8	1.3	0.4
About one pack per day	0.0	0.0	0.0	0.0	0.0
About one and one-half packs per day	0.0	0.0	0.0	0.0	0.0
Two packs or more per day	0.0	0.0	0.0	0.0	0.0
N of Valid	157	126	121	75	479
N of Miss	4	7	3	9	23

Table 136: Which statement best describes rules about smoking inside your home or your family cars?

Response	6	8	10	12	Total	
Smoking is not allowed anywhere inside	67.5	72.8	74.2	70.7	71.1	
your home or cars						
Smoking is allowed in some places and at	9.1	8.8	12.5	14.7	10.8	
some times or in some cars						
Smoking is allowed anywhere inside the	2.6	2.4	8.0	0.0	1.7	
home or cars						
There are no rules about smoking inside	1.3	1.6	6.7	1.3	2.7	
the home or cars						
I don't know	19.5	14.4	5.8	13.3	13.7	
N of Valid	154	125	120	75	474	
N of Miss	7	8	4	9	28	

Table 137: Have you ever used e-cigarettes, e-cigars, or e-hookahs (vaping)?

Response	6	8	10	12	Total
Never	94.1	76.5	50.8	61.1	73.3
Once or Twice	4.6	10.1	19.2	18.1	11.9
Once in a while but not regularly	0.7	5.0	15.0	11.1	7.1
Regularly in the past	0.7	7.6	6.7	4.2	4.5
Regularly now	0.0	0.8	8.3	5.6	3.2
N of Valid	153	119	120	72	464
N of Miss	8	14	4	12	38

Table 138: How frequently have you used e-cigarettes, e-cigars, or e-hookahs (vaping)?

Response	6	8	10	12	Total
Not at all	98.7	85.8	73.9	80.0	86.1
Less than 10 puffs per day	1.3	8.3	16.0	10.7	8.3
10 to 50 puffs per day	0.0	2.5	5.9	4.0	2.8
About one-half cartomiser per day	0.0	8.0	1.7	2.7	1.1
About one cartomiser per day	0.0	2.5	1.7	2.7	1.5
About one and one-half cartomisers per	0.0	0.0	0.8	0.0	0.2
day					
Two cartomisers or more per day	0.0	0.0	0.0	0.0	0
N of Valid	154	120	119	75	4
N of Miss	7	13	5	9	

Table 139: During this school year, were you taught in any of your classes about the dangers of tobacco use?

Response	6	8	10	12	Total		
Never	21.7	19.0	37.5	37.3	27.5		
Rarely	13.4	23.1	22.5	25.3	20.1		
Sometimes	31.2	24.0	20.0	22.7	25.2		
Often	17.2	20.7	14.2	6.7	15.6		
Almost always	16.6	13.2	5.8	8.0	11.6		
N of Valid	157	121	120	75	473		
N of Miss	4	12	4	9	29		

Table 140: During the past 12 months, have you participated in any community activities to discourage people your age from using cigarettes, chewing tobacco, snuff, dip or cigars, e-cigarettes, e-cigars, or e-hookahs?

Response	6	8	10	12	Total
Never	72.9	75.6	76.5	68.9	73.9
Rarely	10.3	10.9	8.4	13.5	10.5
Sometimes	5.2	7.6	6.7	10.8	7.1
Often	3.9	3.4	3.4	4.1	3.6
Almost always	7.7	2.5	5.0	2.7	4.9
N of Valid	155	119	119	74	467
N of Miss	6	14	5	10	35

Table 141: Think back over the last two weeks. How many times have you had five or more alcoholic drinks in a row?

Response	6	8	10	12	Total
None	96.8	95.9	84.0	79.7	90.6
Once	1.9	1.6	6.7	5.4	3.6
Twice	0.6	0.0	3.4	8.1	2.
3-5 times	0.6	0.8	3.4	5.4	2
6-9 times	0.0	0.0	0.8	1.4	
10 or more times	0.0	1.6	1.7	0.0	
N of Valid	154	123	119	74	
N of Miss	7	10	5	10	

Table 142: During the past 30 days, how many times did you ride in a car or other vehicle driven by someone who had been drinking alcohol or using drugs to get high?

Response	6	8	10	12	Total
0 times	92.2	81.1	84.0	79.7	85.3
1 time	2.0	8.2	5.9	12.2	6.3
2 or 3 times	3.3	4.9	6.7	5.4	2
4 or 5 times	0.0	3.3	2.5	1.4	
6 or more times	2.6	2.5	8.0	1.4	
N of Valid	153	122	119	74	
N of Miss	8	11	5	10	

Table 143: During the past 30 days, how many times did you drive a car or other vehicle when you had been drinking alcohol or using drugs to get high?

Response	6	8	10	12	Total	
I did not drive a car in the past 30 days	47.3	53.7	26.3	31.5	41.1	
0 times	52.7	43.0	66.1	58.9	54.5	
1 time	0.0	1.7	5.9	5.5	2.8	
2 or 3 times	0.0	1.7	1.7	4.1	1.5	
4 or 5 times	0.0	0.0	0.0	0.0	0.0	
6 or more times	0.0	0.0	0.0	0.0	0.0	
N of Valid	150	121	118	73	462	
N of Miss	11	12	6	11	40	

Table 144: If you drank alcohol (not just a sip or taste) in the past year, where did you usually drink it?

Response	6	8	10	12	Total
I did not drink alcohol in the past year	91.6	81.4	51.3	57.5	73.3
At my home	4.5	9.3	12.6	15.1	9.5
At someone else's home	3.2	5.9	24.4	20.5	12.0
At an open area like a park, beach, field,	0.0	8.0	8.4	2.7	2
back road, woods, or a street corner					
At a sporting event or concert	0.0	0.8	2.5	0.0	
At a restaurant, bar, or a nightclub	0.0	8.0	0.0	0.0	
At an empty building or a construction	0.0	0.0	0.0	0.0	
site					
At a hotel/motel	0.0	0.8	0.0	2.7	
An a car	0.0	0.0	0.0	1.4	
At school	0.6	0.0	0.8	0.0	
N of Valid	155	118	119	73	Ī
N of Miss	6	15	5	11	

Table 145: How do you feel about someone your age having one or two drinks of an alcoholic beverage nearly every day?

Response	6	8	10	12	Total	
Neither approve nor disapprove	22.1	34.4	32.5	33.8	29.9	
Somewhat disapprove	5.4	16.4	17.1	14.9	12.8	
Strongly disapprove	57.0	32.8	38.5	36.5	42.6	
Don't know or can't say	15.4	16.4	12.0	14.9	14.7	
N of Valid	149	122	117	74	462	
N of Miss	12	11	7	10	40	

Table 146: On how many occasions have you had alcoholic beverages (beer, wine or hard liquor) to drink in your lifetime - more than just a few sips?

Response	6	8	10	12	Total		
0	84.3	71.5	44.9	48.6	65.4		
1-2	13.1	17.1	20.3	12.2	15.8		
3-5	0.0	4.9	12.7	6.8	5.6		
6-9	0.7	8.0	5.1	10.8	3.4		
10+	2.0	5.7	16.9	21.6	9.8		
N of Valid	153	123	118	74	468		
N of Miss	8	10	6	10	34		

Table 147: On how many occasions have you drunk one of more drinks of an alcoholic beverage during the past 30 days?

Response	6	8	10	12	Total
0	98.0	94.2	79.3	75.7	88.7
1-2	1.3	3.3	12.1	14.9	6.7
3-5	0.0	1.7	6.0	6.8	3
6-9	0.7	0.0	2.6	1.4	
10+	0.0	8.0	0.0	1.4	
N of Valid	152	120	116	74	
N of Miss	9	13	8	10	

Table 148: On how many occasions have you used marijuana (grass, pot) or hashish (hash, hash oil) in your lifetime?

Response	6	8	10	12	Total
0	98.1	89.1	79.7	68.5	86.4
1-2	1.3	4.2	8.5	11.0	5.4
3-5	0.0	3.4	5.1	5.5	3.
6-9	0.0	8.0	0.0	2.7	
10+	0.6	2.5	6.8	12.3	
N of Valid	154	119	118	73	
N of Miss	7	14	6	11	

Table 149: On how many occasions have you used marijuana (grass, pot) or hashish (hash, hash oil) during the past 30 days?

Response	6	8	10	12	Total
0	99.4	95.0	89.8	83.6	93.3
1-2	0.0	1.7	7.6	9.6	3.9
3-5	0.0	1.7	1.7	2.7	1.3
6-9	0.0	8.0	0.0	0.0	0.
10+	0.6	8.0	8.0	4.1	
N of Valid	154	119	118	73	
N of Miss	7	14	6	11	

Table 150: On how many occasions have you used LSD or other psychedelics in your lifetime?

Response	6	8	10	12	Total
0	100.0	100.0	99.2	98.6	99.6
1-2	0.0	0.0	8.0	1.4	0
3-5	0.0	0.0	0.0	0.0	
6-9	0.0	0.0	0.0	0.0	
10+	0.0	0.0	0.0	0.0	
N of Valid	152	121	118	74	
N of Miss	9	12	6	10	

Table 151: On how many occasions have you used LSD or other psychedelics during the past 30 days?

Response	6	8	10	12	Total
0	100.0	100.0	100.0	100.0	100.0
1-2	0.0	0.0	0.0	0.0	0.0
3-5	0.0	0.0	0.0	0.0	0.0
6-9	0.0	0.0	0.0	0.0	C
10+	0.0	0.0	0.0	0.0	
N of Valid	151	121	116	74	
N of Miss	10	12	8	10	

Table 152: On how many occasions have you used cocaine or crack in your lifetime?

Response	6	8	10	12	Total	
0	99.3	100.0	100.0	100.0	99.8	
1-2	0.7	0.0	0.0	0.0	0.2	
3-5	0.0	0.0	0.0	0.0	0.0	
6-9	0.0	0.0	0.0	0.0	0.0	
10+	0.0	0.0	0.0	0.0	0.0	
N of Valid	150	120	118	74	462	
N of Miss	11	13	6	10	40	

Table 153: On how many occasions have you used cocaine or crack during the past 30 days?

Response	6	8	10	12	Total
0	100.0	99.1	100.0	100.0	99.8
1-2	0.0	0.9	0.0	0.0	
3-5	0.0	0.0	0.0	0.0	
6-9	0.0	0.0	0.0	0.0	l
10+	0.0	0.0	0.0	0.0	
N of Valid	147	117	117	74	
N of Miss	14	16	7	10	

Table 154: On how many occasions have you sniffed glue, breathed the contents of an aerosol spray can, or inhaled other gases or sprays, in order to get high in your lifetime?

Response	6	8	10	12	Total
0	98.7	94.1	95.7	93.2	95.9
1-2	1.3	5.0	2.6	1.4	2.6
3-5	0.0	8.0	0.9	2.7	C
6-9	0.0	0.0	0.0	0.0	
10+	0.0	0.0	0.9	2.7	
N of Valid	151	119	116	74	
N of Miss	10	14	8	10	

Table 155: On how many occasions have you sniffed glue, breathed the contents of an aerosol spray can, or inhaled other gases or sprays, in order to get high during the past 30 days?

Response	6	8	10	12	Total
0	100.0	96.6	98.3	98.6	98
1-2	0.0	3.4	0.9	1.4	
3-5	0.0	0.0	0.0	0.0	
6-9	0.0	0.0	0.9	0.0	
10+	0.0	0.0	0.0	0.0	
N of Valid	151	119	117	74	
N of Miss	10	14	7	10	

Table 156: On how many occasions have you used Pegaramide (peg, Peggy, etc.) in your lifetime?

Response	6	8	10	12	Total
0	100.0	100.0	100.0	100.0	100.0
1-2	0.0	0.0	0.0	0.0	0
3-5	0.0	0.0	0.0	0.0	
6-9	0.0	0.0	0.0	0.0	
10+	0.0	0.0	0.0	0.0	
N of Valid	150	118	117	74	
N of Miss	11	15	7	10	İ

Table 157: On how many occasions have you used Pegaramide (peg, Peggy, etc.) during the past 30 days?

Response	6	8	10	12	Total
0	100.0	100.0	100.0	100.0	100.0
1-2	0.0	0.0	0.0	0.0	
3-5	0.0	0.0	0.0	0.0	
6-9	0.0	0.0	0.0	0.0	
10+	0.0	0.0	0.0	0.0	
N of Valid	151	119	118	74	
N of Miss	10	14	6	10	

Table 158: On how many occasions have you used synthetic marijuana (K2, spice) in your lifetime?

Response	6	8	10	12	Total
0	100.0	99.1	98.3	100.0	99.3
1-2	0.0	0.9	1.7	0.0	0.7
3-5	0.0	0.0	0.0	0.0	0.0
6-9	0.0	0.0	0.0	0.0	0.0
10+	0.0	0.0	0.0	0.0	0.0
N of Valid	151	117	117	74	4.
N of Miss	10	16	7	10	

Table 159: On how many occasions have you used synthetic marijuana (K2, spice) during the past 30 days?

Response	6	8	10	12	Total
0	100.0	99.1	99.1	100.0	99.6
1-2	0.0	0.9	0.9	0.0	0.
3-5	0.0	0.0	0.0	0.0	
6-9	0.0	0.0	0.0	0.0	
10+	0.0	0.0	0.0	0.0	
N of Valid	153	116	117	74	
N of Miss	8	17	7	10	

Table 160: On how many occasions have you used methamphetamines (meth, speed, crank, crystal meth) in your lifetime?

Response	6	8	10	12	Total
0	100.0	100.0	100.0	98.6	99.8
1-2	0.0	0.0	0.0	1.4	0
3-5	0.0	0.0	0.0	0.0	
6-9	0.0	0.0	0.0	0.0	
10+	0.0	0.0	0.0	0.0	
N of Valid	150	116	118	74	
N of Miss	11	17	6	10	

Table 161: On how many occasions have you used methamphetamines (meth, speed, crank, crystal meth) in the past 30 days?

Response	6	8	10	12	Total
0	100.0	100.0	100.0	100.0	100.0
1-2	0.0	0.0	0.0	0.0	0.0
3-5	0.0	0.0	0.0	0.0	0.0
6-9	0.0	0.0	0.0	0.0	0.0
10+	0.0	0.0	0.0	0.0	0.0
N of Valid	151	118	118	74	461
N of Miss	10	15	6	10	41

Table 162: On how many occasions have you used other chemical products (bath salts, plant food, etc.) in your lifetime?

Response	6	8	10	12	Total
0	98.7	97.4	99.1	98.6	98.5
1-2	0.7	1.7	0.9	0.0	0.9
3-5	0.7	0.0	0.0	1.4	C
6-9	0.0	0.0	0.0	0.0	
10+	0.0	0.9	0.0	0.0	
N of Valid	151	116	116	74	
N of Miss	10	17	8	10	

Table 163: On how many occasions have you used other chemical products (bath salts, plant food, etc.) during the past 30 days?

Response	6	8	10	12	Total
0	100.0	98.3	100.0	100.0	99.6
1-2	0.0	0.0	0.0	0.0	0
3-5	0.0	8.0	0.0	0.0	
6-9	0.0	0.0	0.0	0.0	
10+	0.0	0.8	0.0	0.0	
N of Valid	148	118	117	74	
N of Miss	13	15	7	10	

Table 164: On how many occasions have you used heroin or other opiates in your lifetime?

Response	6	8	10	12	Total
0 100	.0	100.0	98.3	100.0	99.6
1-2 0	.0	0.0	1.7	0.0	0.4
	.0	0.0	0.0	0.0	0.0
6-9 0	.0	0.0	0.0	0.0	0.0
10+	.0	0.0	0.0	0.0	0.0
N of Valid	50	117	117	74	458
N of Miss	1	16	7	10	44

Table 165: On how many occasions have you used heroin or other opiates during the past 30 days?

Response	6	8	10	12	Total
0	100.0	100.0	100.0	100.0	100.0
1-2	0.0	0.0	0.0	0.0	0.0
3-5	0.0	0.0	0.0	0.0	0.0
6-9	0.0	0.0	0.0	0.0	0.0
10+	0.0	0.0	0.0	0.0	0.0
N of Valid	149	115	116	74	454
N of Miss	12	18	8	10	48

Table 166: On how many occasions have you used MDMA ('X', 'E', or ecstasy) in your lifetime?

Response	6	8	10	12	Total
0	100.0	100.0	100.0	97.3	99.6
1-2	0.0	0.0	0.0	2.7	
3-5	0.0	0.0	0.0	0.0	
6-9	0.0	0.0	0.0	0.0	
10+	0.0	0.0	0.0	0.0	
N of Valid	152	119	118	74	
N of Miss	9	14	6	10	

Table 167: On how many occasions have you used MDMA ('X', 'E', or ecstasy) during the past 30 days?

Response	6	8	10	12	Total
0	100.0	100.0	100.0	98.6	99.8
1-2	0.0	0.0	0.0	1.4	0.2
3-5	0.0	0.0	0.0	0.0	
6-9	0.0	0.0	0.0	0.0	
10+	0.0	0.0	0.0	0.0	
N of Valid	150	118	117	74	
N of Miss	11	15	7	10	

Table 168: On how many occasions have you taken prescription drugs (such as Valium, Xanax, Ritalin, Adderall, OxyContin, Tramadol, or sleeping pills) not prescribed to you in your lifetime?

Response	6	8	10	12	Total
0	98.7	95.0	91.3	91.9	94.8
1-2	1.3	2.5	5.2	4.1	
3-5	0.0	1.7	0.9	0.0	
6-9	0.0	8.0	0.0	0.0	
10+	0.0	0.0	2.6	4.1	
N of Valid	152	120	115	74	
N of Miss	9	13	9	10	

Table 169: On how many occasions have you taken prescription drugs (such as Valium, Xanax, Ritalin, Adderall, OxyContin, Tramadol, or sleeping pills) not prescribed to you during the past 30 days?

Response	6	8	10	12	Total
0	99.3	98.3	94.9	97.3	97.6
1-2	0.7	8.0	1.7	0.0	0.9
3-5	0.0	8.0	2.5	1.4	1.
6-9	0.0	0.0	0.0	1.4	(
10+	0.0	0.0	0.8	0.0	
N of Valid	152	118	118	74	
N of Miss	9	15	6	10	

Table 170: On how many occasions have you taken non-prescription medicines such as diet pills (for example, Dietac, Dexatrim or Prolamine), stay-awake pills (for example No-Doz, Vivarin, or Wake), or cough or cold medicines (robos, DXM, etc.) to get high in your lifetime?

Response	6	8	10	12	Total
0	100.0	96.6	99.2	98.6	98.7
1-2	0.0	1.7	0.0	1.4	0.7
3-5	0.0	1.7	0.0	0.0	0.4
6-9	0.0	0.0	8.0	0.0	0.2
10+	0.0	0.0	0.0	0.0	0
N of Valid	150	119	118	74	4
N of Miss	11	14	6	10	

Table 171: On how many occasions have you taken non-prescription medicines such as diet pills (for example, Dietac, Dexatrim or Prolamine), stay-awake pills (for example No-Doz, Vivarin, or Wake), or cough or cold medicines (robos, DXM, etc.) to get high during the past 30 days?

Response	6	8	10	12	Total
0	100.0	98.3	99.2	100.0	99.3
1-2	0.0	1.7	0.8	0.0	
3-5	0.0	0.0	0.0	0.0	
6-9	0.0	0.0	0.0	0.0	
10+	0.0	0.0	0.0	0.0	
N of Valid	148	117	118	74	
N of Miss	13	16	6	10	

Table 172: On how many occasions have you been drunk or very high from drinking alcoholic beverages during the past 30 days?

Response	6	8	10	12	Total
0	98.0	96.6	85.3	86.5	92.6
1-2	0.7	3.4	9.5	5.4	
3-5	0.7	0.0	3.4	4.1	
6-9	0.0	0.0	1.7	2.7	
10+	0.7	0.0	0.0	1.4	
N of Valid	151	118	116	74	
N of Miss	10	15	8	10	

Table 173: On how many occasions have you drunk flavored alcoholic beverages, sometimes called 'alcopops' (like Mike's Hard Lemonade, Smirnoff Ice, Bacardi Breezers, etc.) in your lifetime?

Response	6	8	10	12	Total
0	97.3	86.8	61.0	66.2	80.3
1-2	1.3	5.8	16.1	5.4	6.
3-5	0.0	2.5	10.2	6.8	
6-9	0.7	2.5	3.4	4.1	
10+	0.7	2.5	9.3	17.6	
N of Valid	150	121	118	74	
N of Miss	11	12	6	10	

Table 174: On how many occasions have you drunk flavored alcoholic beverages, sometimes called 'alcopops' (like Mike's Hard Lemonade, Smirnoff Ice, Bacardi Breezers, etc.) during the past 30 days?

Response	6	8	10	12	Total
0	98.7	95.8	79.7	82.4	90.4
1-2	0.7	4.2	14.4	8.1	6
3-5	0.0	0.0	2.5	4.1	
6-9	0.0	0.0	2.5	1.4	
10+	0.7	0.0	8.0	4.1	
N of Valid	150	118	118	74	
N of Miss	11	15	6	10	

Table 175: If you smoked cigarettes (not just a puff or drag) in the past year, how did you usually get them?

Response	6	8	10	12	Total
I did not smoke cigarettes in the past year	93.5	93.8	86.3	83.8	90.2
I bought them myself with a fake ID	0.0	0.0	0.0	0.0	0.0
I bought them myself without a fake ID	0.0	0.0	2.6	2.7	1.1
I got them from someone I know age 18	0.0	0.9	3.4	9.5	2.6
or older					
I got them from someone I know under	0.6	0.9	1.7	0.0	0.9
age 18					
I got them from my brother or sister	0.6	0.9	0.9	0.0	0.7
I got them from home with my parents'	0.6	0.0	0.0	0.0	0.2
permission					
I got them from home without my par-	0.0	1.8	1.7	0.0	0.9
ents' permission					
I got them from another relative	0.6	0.9	0.0	0.0	0.4
A stranger bought them for me	0.0	0.0	0.0	0.0	0.0
I took them from a store or shop	0.0	0.0	0.0	0.0	0.0
Other	3.9	0.9	3.4	4.1	3.1
N of Valid	154	113	117	74	458
N of Miss	7	20	7	10	44

Table 176: If you used e-cigarettes, e-cigars, or e-hookahs (not just a puff or drag) in the past year, how did you usually get them? - I did not use e-cigarettes, e-cigars, or e-hookahs in the past year

Response	6	8	10	12	Total
No 3	3.4	15.3	30.8	24.3	16.9
Yes 96	6.6	84.7	69.2	75.7	83.1
N of Valid 1	48	111	117	74	450
N of Miss	0	0	0	0	0

Table 177: If you used e-cigarettes, e-cigars, or e-hookahs (not just a puff or drag) in the past year, how did you usually get them? - I bought them in a store such as a convenience store, supermarket, discount store, or gas station

Response 6	8	10	12	Total
No 100.0	98.2	97.4	94.6	98.0
Yes 0.0	1.8	2.6	5.4	2.0
N of Valid 148	111	117	74	450
N of Miss 0	0	0	0	0

Table 178: If you used e-cigarettes, e-cigars, or e-hookahs (not just a puff or drag) in the past year, how did you usually get them? - I got them on the Internet

Response	6	8	10	12	Total
No	100.0	100.0	98.3	100.0	99.6
Yes	0.0	0.0	1.7	0.0	0.4
N of Valid	148	111	117	74	450
N of Miss	0	0	0	0	0

Table 179: If you used e-cigarettes, e-cigars, or e-hookahs (not just a puff or drag) in the past year, how did you usually get them? - I got them at a store that sells electronic cigarettes, such as a "vape shop"

Response	6	8	10	12	Total	
No	99.3	100.0	100.0	100.0	99.8	
Yes	0.7	0.0	0.0	0.0	0.2	
N of Valid	148	111	117	74	450	
N of Miss	0	0	0	0	0	

Table 180: If you used e-cigarettes, e-cigars, or e-hookahs (not just a puff or drag) in the past year, how did you usually get them? - I got them from a family member

Response	6	8	10	12	Total	
No	99.3	96.4	97.4	98.6	98.0	
Yes	0.7	3.6	2.6	1.4	2.0	
N of Valid	148	111	117	74	450	
N of Miss	0	0	0	0	0	

Table 181: If you used e-cigarettes, e-cigars, or e-hookahs (not just a puff or drag) in the past year, how did you usually get them? - I got them from a friend

Response	6	8	10	12	Total	
No	98.6	92.8	80.3	83.8	90.0	
Yes	1.4	7.2	19.7	16.2	10.0	
N of Valid	148	111	117	74	450	
N of Miss	0	0	0	0	0	

Table 182: If you used e-cigarettes, e-cigars, or e-hookahs (not just a puff or drag) in the past year, how did you usually get them? - A stranger got them for me

Response	6	8	10	12	Total	
No	100.0	100.0	99.1	100.0	99.8	
Yes	0.0	0.0	0.9	0.0	0.2	
N of Valid	148	111	117	74	450	
N of Miss	0	0	0	0	0	

Table 183: If you used e-cigarettes, e-cigars, or e-hookahs (not just a puff or drag) in the past year, how did you usually get them? - I took them from a store or shop

Response	6	8	10	12	Total	
No	100.0	100.0	100.0	100.0	100.0	
Yes	0.0	0.0	0.0	0.0	0.0	
N of Valid	148	111	117	74	450	
N of Miss	0	0	0	0	0	

Table 184: If you used e-cigarettes, e-cigars, or e-hookahs (not just a puff or drag) in the past year, how did you usually get them? - I got them some other way

Response	6	8	10	12	Total
No 9	99.3	97.3	96.6	98.6	98.0
Yes	0.7	2.7	3.4	1.4	2.0
N of Valid	148	111	117	74	450
N of Miss	0	0	0	0	0

Table 185: If you used marijuana (grass, pot) (not just a puff or drag) in the past year, how did you usually get it? - I did not use marijuana (grass, pot) in the past year

Response	6	8	10	12	Total	
No	4.7	8.0	17.9	27.0	12.6	
Yes	95.3	92.0	82.1	73.0	87.4	
N of Valid	150	112	117	74	453	
N of Miss	0	0	0	0	0	

Table 186: If you used marijuana (grass, pot) (not just a puff or drag) in the past year, how did you usually get it? - I bought it myself

Response	6	8	10	12	Total
No	99.3	99.1	93.2	90.5	96.2
Yes	0.7	0.9	6.8	9.5	3.8
N of Valid	150	112	117	74	453
N of Miss	0	0	0	0	0

Table 187: If you used marijuana (grass, pot) (not just a puff or drag) in the past year, how did you usually get it? - I got it from someone at school

Response	6	8	10	12	Total	
No	100.0	100.0	98.3	97.3	99.1	
Yes	0.0	0.0	1.7	2.7	0.9	
N of Valid	150	112	117	74	453	
N of Miss	0	0	0	0	0	

Table 188: If you used marijuana (grass, pot) (not just a puff or drag) in the past year, how did you usually get it? - I got it from someone with a medical marijuana card

Response	6	8	10	12	Total	
No	100.0	98.2	98.3	100.0	99.1	
Yes	0.0	1.8	1.7	0.0	0.9	
N of Valid	150	112	117	74	453	
N of Miss	0	0	0	0	0	

Table 189: If you used marijuana (grass, pot) (not just a puff or drag) in the past year, how did you usually get it? - I got it from my brother or sister

Response	6	8	10	12	Total
No	100.0	100.0	100.0	97.3	99.6
Yes	0.0	0.0	0.0	2.7	0.4
N of Valid	150	112	117	74	453
N of Miss	0	0	0	0	0

Table 190: If you used marijuana (grass, pot) (not just a puff or drag) in the past year, how did you usually get it? - I got it from another relative

Response	6	8	10	12	Total	
No	99.3	98.2	97.4	98.6	98.5	
Yes	0.7	1.8	2.6	1.4	1.5	
N of Valid	150	112	117	74	453	
N of Miss	0	0	0	0	0	

Table 191: If you used marijuana (grass, pot) (not just a puff or drag) in the past year, how did you usually get it? - Other

Response	6	8	10	12	Total	
No	96.7	96.4	94.9	87.8	94.7	
Yes	3.3	3.6	5.1	12.2	5.3	
N of Valid	150	112	117	74	453	
N of Miss	0	0	0	0	0	

Table 192: If you drank alcohol (not just a sip or taste) in the past year, how did you usually get it?

Response	6	8	10	12	Total
·					
I did not drink alcohol in the past year	90.7	81.8	55.2	61.6	74.6
I bought it myself with a fake ID	0.0	0.0	0.9	0.0	0.2
I bought it myself without a fake ID	0.0	0.9	1.7	2.7	1.1
I got it from someone I know age 21 or	0.7	2.7	6.0	15.1	4.9
older					
I got it from someone I know under age	0.7	1.8	12.1	4.1	4.5
21					
I got it from my brother or sister	0.7	0.0	2.6	0.0	0.9
I got it from home with my parents' per-	2.0	2.7	7.8	6.8	4.5
mission					
I got it from home without my parents'	0.7	4.5	3.4	1.4	2.4
permission					
I got it from another relative	0.7	2.7	5.2	2.7	2.7
A stranger bought it for me	0.0	0.9	0.0	0.0	0.2
I took it from a store or shop	0.7	0.0	0.0	0.0	0.
Other	3.3	1.8	5.2	5.5	;
N of Valid	150	110	116	73	4
N of Miss	11	23	8	11	

Table 193: If you used prescription drugs or over the counter drugs without a doctor telling you to use it or for the purpose of getting high, where did you get these drugs? - Did not use

Response	6	8	10	12	Total
No	1.4	2.7	5.2	5.4	3.3
Yes	98.6	97.3	94.8	94.6	96.7
N of Valid	148	110	116	74	448
N of Miss	0	0	0	0	0

Table 194: If you used prescription drugs or over the counter drugs without a doctor telling you to use it or for the purpose of getting high, where did you get these drugs? - Bought or took from store or shop

Response	6	8	10	12	Total
No	100.0	99.1	99.1	97.3	99.1
Yes	0.0	0.9	0.9	2.7	0.9
N of Valid	148	110	116	74	448
N of Miss	0	0	0	0	0

Table 195: If you used prescription drugs or over the counter drugs without a doctor telling you to use it or for the purpose of getting high, where did you get these drugs? Got from parents with permission

Response	6	8	10	12	Total
No	100.0	100.0	99.1	98.6	99.6
Yes	0.0	0.0	0.9	1.4	0.4
N of Valid	148	110	116	74	448
N of Miss	0	0	0	0	0

Table 196: If you used prescription drugs or over the counter drugs without a doctor telling you to use it or for the purpose of getting high, where did you get these drugs? Got from home without permission

Response	6	8	10	12	Total	
No	100.0	100.0	100.0	100.0	100.0	
Yes	0.0	0.0	0.0	0.0	0.0	
N of Valid	148	110	116	74	448	
N of Miss	0	0	0	0	0	

Table 197: If you used prescription drugs or over the counter drugs without a doctor telling you to use it or for the purpose of getting high, where did you get these drugs? Got from relative with permission

Response	6	8	10	12	Total	
No	100.0	99.1	98.3	98.6	99.1	
Yes	0.0	0.9	1.7	1.4	0.9	
N of Valid	148	110	116	74	448	
N of Miss	0	0	0	0	0	

Table 198: If you used prescription drugs or over the counter drugs without a doctor telling you to use it or for the purpose of getting high, where did you get these drugs?
Got from relative without permission

Response	6	8	10	12	Total
No	100.0	100.0	100.0	100.0	100.0
Yes	0.0	0.0	0.0	0.0	0.0
N of Valid	148	110	116	74	448
N of Miss	0	0	0	0	0

Table 199: If you used prescription drugs or over the counter drugs without a doctor telling you to use it or for the purpose of getting high, where did you get these drugs? Got from friend's home with permission

Response	6	8	10	12	Total
No	98.6	100.0	100.0	100.0	99.6
Yes	1.4	0.0	0.0	0.0	0.4
N of Valid	148	110	116	74	448
N of Miss	0	0	0	0	0

Table 200: If you used prescription drugs or over the counter drugs without a doctor telling you to use it or for the purpose of getting high, where did you get these drugs? Got from friend's home without permission

Response	6	8	10	12	Total	
No	100.0	100.0	100.0	100.0	100.0	
Yes	0.0	0.0	0.0	0.0	0.0	
N of Valid	148	110	116	74	448	
N of Miss	0	0	0	0	0	

Table 201: If you used prescription drugs or over the counter drugs without a doctor telling you to use it or for the purpose of getting high, where did you get these drugs?
Got from friend at school

Response	6	8	10	12	Total	
No	100.0	100.0	98.3	100.0	99.6	
Yes	0.0	0.0	1.7	0.0	0.4	
N of Valid	148	110	116	74	448	
N of Miss	0	0	0	0	0	

Table 202: If you used prescription drugs or over the counter drugs without a doctor telling you to use it or for the purpose of getting high, where did you get these drugs? Got from friend at party

Response	6	8	10	12	Total
No	100.0	100.0	100.0	100.0	100.0
Yes	0.0	0.0	0.0	0.0	0.0
N of Valid	148	110	116	74	448
N of Miss	0	0	0	0	0

Table 203: If you used prescription drugs or over the counter drugs without a doctor telling you to use it or for the purpose of getting high, where did you get these drugs? Got from friend, elsewhere

Response	6	8	10	12	Total
No	100.0	99.1	98.3	100.0	99.3
Yes	0.0	0.9	1.7	0.0	0.7
N of Valid	148	110	116	74	448
N of Miss	0	0	0	0	0

Table 204: If you used prescription drugs or over the counter drugs without a doctor telling you to use it or for the purpose of getting high, where did you get these drugs?
Got from internet sale

Response	6	8	10	12	Total	
No	100.0	100.0	100.0	100.0	100.0	
Yes	0.0	0.0	0.0	0.0	0.0	
N of Valid	148	110	116	74	448	
N of Miss	0	0	0	0	0	

Table 205: During the last month, about how many marijuana cigarettes, or the equivalent, did you smoke a day, on the average?

Response	6	8	10	12	Total
None	99.3	94.6	90.3	87.8	93.9
Less than 1 a day	0.7	3.6	3.5	5.4	2.9
1 a day	0.0	0.9	3.5	4.1	1.8
2-3 a day	0.0	0.0	1.8	0.0	0.4
4-6 a day	0.0	0.0	0.0	0.0	0.0
7-10 a day	0.0	0.0	0.9	2.7	0.7
11 or more a day	0.0	0.9	0.0	0.0	0.2
N of Valid	147	112	113	74	446
N of Miss	14	21	11	10	56

Table 206: How wrong do your friends feel it would be for YOU to: have one or two drinks of an alcoholic beverage nearly every day?

Response	6	8	10	12	Total
Very wrong	76.9	57.3	43.8	45.3	58.3
Wrong	11.6	28.2	20.5	26.7	20.5
A little bit wrong	8.8	9.1	24.1	18.7	14.4
Not at all wrong	2.7	5.5	11.6	9.3	6.8
N of Valid	147	110	112	75	444
N of Miss	14	23	12	9	58

Table 207: How wrong do your friends feel it would be for YOU to: smoke tobacco?

Response	6	8	10	12	Total
Very wrong	86.1	60.0	50.4	62.7	66.5
Wrong	10.4	25.5	23.0	12.0	17.6
A little bit wrong	3.5	8.2	12.4	14.7	8.8
Not at all wrong	0.0	6.4	14.2	10.7	7.0
N of Valid	144	110	113	75	442
N of Miss	17	23	11	9	60

Table 208: How wrong do your friends feel it would be for YOU to: smoke marijuana?

Response	6	8	10	12	Total
Very wrong	85.8	58.7	47.8	46.7	62.6
Wrong	9.2	22.0	17.7	18.7	16.2
A little bit wrong	4.3	11.0	15.9	18.7	11.4
Not at all wrong	0.7	8.3	18.6	16.0	9.8
N of Valid	141	109	113	75	438
N of Miss	20	24	11	9	64

Table 209: How wrong do your friends feel it would be for YOU to: use prescription drugs not prescribed to you?

Response	6	8	10	12	Total		
Very wrong	90.0	67.9	73.2	77.3	78.0		
Wrong	7.9	22.9	12.5	13.3	13.8		
A little bit wrong	2.1	4.6	8.0	5.3	4.8		
Not at all wrong	0.0	4.6	6.2	4.0	3.4		
N of Valid	140	109	112	75	436		
N of Miss	21	24	12	9	66		

Table 210: How wrong would most adults (over 21) in your neighborhood think it is for kids your age: to use marijuana?

Response	6	8	10	12	Total
Very wrong	89.1	73.5	74.1	66.2	77.6
Wrong	8.8	17.7	17.0	23.0	15.5
A little bit wrong	0.0	6.2	5.4	5.4	3.8
Not at all wrong	2.0	2.7	3.6	5.4	3.1
N of Valid	147	113	112	74	446
N of Miss	14	20	12	10	56

Table 211: How wrong would most adults (over 21) in your neighborhood think it is for kids your age: to drink alcohol?

Response	6	8	10	12	Total
Very wrong	83.7	65.1	57.1	59.5	68.1
Wrong	9.2	21.1	23.2	21.6	17.9
A little bit wrong	3.5	8.3	14.3	13.5	9.2
Not at all wrong	3.5	5.5	5.4	5.4	4.8
N of Valid	141	109	112	74	436
N of Miss	20	24	12	10	66

Table 212: How wrong would most adults (over 21) in your neighborhood think it is for kids your age: to smoke cigarettes?

Response	6	8	10	12	Total	
Very wrong	86.3	67.6	73.2	67.6	75.0	
Wrong	10.1	21.6	16.1	21.6	16.5	
A little bit wrong	1.4	6.3	7.1	4.1	4.6	
Not at all wrong	2.2	4.5	3.6	6.8	3.9	
N of Valid	139	111	112	74	436	
N of Miss	22	22	12	10	66	

Table 213: How much do each of the following statements describe your neighborhood? crime and/or drug selling

Response	6	8	10	12	Total	
NO!	88.4	64.0	71.9	65.8	74.4	
no	8.8	26.1	16.7	24.7	17.8	
yes	2.0	7.2	5.3	5.5	4.7	
YES!	0.7	2.7	6.1	4.1	3.1	
N of Valid	147	111	114	73	445	
N of Miss	14	22	10	11	57	

Table 214: How much do each of the following statements describe your neighborhood? fights

Response	6	8	10	12	Total
NO!	65.8	56.8	70.2	64.4	64.4
no	14.4	26.1	17.5	28.8	20.5
yes	13.7	14.4	8.8	5.5	11.3
YES!	6.2	2.7	3.5	1.4	3.8
N of Valid	146	111	114	73	444
N of Miss	15	22	10	11	58

Table 215: How much do each of the following statements describe your neighborhood? lots of empty or abandoned buildings

Response	6	8	10	12	Total	
NO!	72.4	64.5	73.5	68.5	70.1	
no	18.6	21.8	15.0	23.3	19.3	
yes	7.6	11.8	7.1	5.5	8.2	
YES!	1.4	1.8	4.4	2.7	2.5	
N of Valid	145	110	113	73	441	
N of Miss	16	23	11	11	61	

Table 216: How much do each of the following statements describe your neighborhood? lots of graffiti

Response	6	8	10	12	Total	
NO!	78.9	70.3	81.4	72.6	76.3	
no	20.4	25.2	15.0	23.3	20.7	
yes	0.7	2.7	1.8	2.7	1.8	
YES!	0.0	1.8	1.8	1.4	1.1	
N of Valid	142	111	113	73	439	
N of Miss	19	22	11	11	63	

Table 217: I feel safe in my neighborhood.

Response	6	8	10	12	Total	
NO!	6.2	4.6	4.4	8.1	5.6	
no	4.1	13.8	2.6	8.1	6.8	
yes	31.5	24.8	37.7	43.2	33.4	
YES!	58.2	56.9	55.3	40.5	54.2	
N of Valid	146	109	114	74	443	
N of Miss	15	24	10	10	59	

Table 218: If a kid smoked marijuana in your neighborhood would he or she be caught by the police?

Response	6	8	10	12	Total	
NO!	11.3	18.3	20.0	20.0	16.7	
no	22.5	40.4	44.3	45.3	36.2	
yes	33.1	27.5	18.3	21.3	26.0	
YES!	33.1	13.8	17.4	13.3	21.1	
N of Valid	151	109	115	75	450	
N of Miss	10	24	9	9	52	

Table 219: If a kid drank some beer, wine or hard liquor (for example, vodka, whiskey, or gin) in your neighborhood would he or she be caught by the police?

Response	6	8	10	12	Total	
NO!	13.4	24.3	30.4	21.3	21.7	
no	27.5	42.1	45.2	53.3	39.9	
yes	34.2	24.3	13.9	16.0	23.5	
YES!	24.8	9.3	10.4	9.3	14.8	
N of Valid	149	107	115	75	446	
N of Miss	12	26	9	9	56	

Table 220: If a kid carried a handgun in your neighborhood would he or she be caught by the police?

Response	6	8	10	12	Total	
NO!	11.5	16.0	24.6	22.7	17.8	
no	21.6	26.4	28.1	41.3	27.8	
yes	26.4	32.1	25.4	18.7	26.2	
YES!	40.5	25.5	21.9	17.3	28.2	
N of Valid	148	106	114	75	443	
N of Miss	13	27	10	9	59	

Table 221: If you wanted to get some cigarettes, how easy would it be for you to get some?

Response	8	10	12	Total
Very hard 77.2	49.5	44.8	29.7	54.3
Sort of hard 9.4	13.3	12.1	18.9	12.6
Sort of easy 4.0	21.0	26.7	27.0	17.8
Very easy 9.4	16.2	16.4	24.3	15.3
N of Valid 149	105	116	74	444
N of Miss	28	8	10	58

Table 222: If you wanted to get some beer, wine or hard liquor (for example, vodka, whiskey, or gin), how easy would it be for you to get some?

Response	6	8	10	12	Total	
Very hard	74.0	41.9	26.7	27.0	46.0	
Sort of hard	9.6	13.3	13.8	17.6	12.9	
Sort of easy	6.2	22.9	27.6	24.3	18.8	
Very easy	10.3	21.9	31.9	31.1	22.2	
N of Valid	146	105	116	74	441	
N of Miss	15	28	8	10	61	

Table 223: If you wanted to get a drug like cocaine, LSD, or amphetamines, how easy would it be for you to get some?

Response	6	8	10	12	Total
Very hard	92.5	76.9	76.7	60.8	79.4
Sort of hard	4.8	15.4	15.5	25.7	13.6
Sort of easy	1.4	4.8	6.0	8.1	4.5
Very easy	1.4	2.9	1.7	5.4	2.5
N of Valid	147	104	116	74	441
N of Miss	14	29	8	10	61

Table 224: If you wanted to get a handgun, how easy would it be for you to get one?

Response	6	8	10	12	Total	
Very hard	71.6	62.1	54.8	55.4	62.3	
Sort of hard	10.1	14.6	11.3	21.6	13.4	
Sort of easy	10.8	8.7	11.3	12.2	10.7	
Very easy	7.4	14.6	22.6	10.8	13.6	
N of Valid	148	103	115	74	440	
N of Miss	13	30	9	10	62	

Table 225: If you wanted to get some marijuana, how easy would it be for you to get some?

Response	6	8	10	12	Total	
Very hard	89.7	65.0	41.7	33.8	61.9	
Sort of hard	2.7	13.6	18.3	16.2	11.6	
Sort of easy	4.8	7.8	20.9	24.3	13.0	
Very easy	2.7	13.6	19.1	25.7	13.5	
N of Valid	146	103	115	74	438	
N of Miss	15	30	9	10	64	

Table 226: If you wanted to get prescription drugs for the purpose of getting high, how easy would it be for you to get some?

Response	6	8	10	12	Total	-	
Very hard	85.1	68.9	58.8	54.1	69.2		
Sort of hard	6.8	13.6	15.8	23.0	13.4		
Sort of easy	4.1	5.8	14.9	10.8	8.4		
Very easy	4.1	11.7	10.5	12.2	8.9		
N of Valid	148	103	114	74	439		
N of Miss	13	30	10	10	63		

Table 227: If you wanted to get synthetic marijuana such as K2 or chemical products such as bath salts to get high, how easy would it be for you to get some?

Response	6	8	10	12	Total
Very hard	93.2	80.6	77.6	67.6	81.9
Sort of hard	4.1	10.7	12.1	21.6	10.7
Sort of easy	0.7	5.8	4.3	8.1	4.1
Very easy	2.0	2.9	6.0	2.7	3.4
N of Valid	148	103	116	74	441
N of Miss	13	30	8	10	61

Table 228: If you wanted to get steroids to use or to enhance athletic performance, how easy would it be for you to get some?

Response	6	8	10	12	Total			
Very hard	84.0	78.6	74.1	64.9	77.0			
Sort of hard	10.7	9.7	13.8	24.3	13.5			
Sort of easy	2.0	4.9	6.0	8.1	4.7			
Very easy	3.3	6.8	6.0	2.7	4.7			
N of Valid	150	103	116	74	443			
N of Miss	11	30	8	10	59			

Table 229: If you wanted to get e-cigarettes, e-cigars, or e-hookahs, how easy would it be for you to get some?

Response	6	8	10	12	Total
Very hard	83.8	63.7	41.4	41.9	60.9
Sort of hard	5.4	2.9	4.3	13.5	5.9
Sort of easy	6.1	12.7	24.1	12.2	13.4
Very easy	4.7	20.6	30.2	32.4	19.8
N of Valid	148	102	116	74	440
N of Miss	13	31	8	10	62

Table 230: During the past 12 months, have you participated in any alcohol prevention programs or seen any alcohol prevention messages in your school or community? Yes, a school-based program focused on preventing underage drinking and/or drinking and driving.

Response	6	8	10	12	Total	
No	67.4	71.0	89.4	79.7	76.2	
Yes	32.6	29.0	10.6	20.3	23.8	
N of Valid	141	100	113	74	428	
N of Miss	0	0	0	0	0	

Table 231: During the past 12 months, have you participated in any alcohol prevention programs or seen any alcohol prevention messages in your school or community? Yes, a community-based program focused on preventing underage drinking and/or drinking and driving (for example, through your church or temple or through youth groups like Boys and Girls Club or 4-H).

Response	6	8	10	12	Total
No	95.0	92.0	99.1	94.6	95.3
Yes	5.0	8.0	0.9	5.4	4.7
N of Valid	141	100	113	74	428
N of Miss	0	0	0	0	0

Table 232: During the past 12 months, have you participated in any alcohol prevention programs or seen any alcohol prevention messages in your school or community? Yes, a media campaign addressing underage drinking and/or drinking and driving (for example, newspaper ads, posters, pamphlets, radio, TV).

Response	6	8	10	12	Total
No	97.2	93.0	92.9	91.9	94.2
Yes	2.8	7.0	7.1	8.1	5.8
N of Valid	141	100	113	74	4
N of Miss	0	0	0	0	

Table 233: During the past 12 months, have you participated in any alcohol prevention programs or seen any alcohol prevention messages in your school or community? No

Response	6	8	10	12	Total
No	35.5	39.0	17.7	33.8	31.3
Yes	64.5	61.0	82.3	66.2	68.7
N of Valid	141	100	113	74	428
N of Miss	0	0	0	0	0

Table 234: How wrong do your parents feel it would be for YOU to: have one or two drinks of an alcoholic beverate nearly every day?

Response	6	8	10	12	Total
Very wrong	90.4	87.9	78.9	82.4	85.5
Wrong	5.5	6.5	14.0	9.5	8.6
A little bit wrong	1.4	4.7	7.0	6.8	4.5
Not at all wrong	2.7	0.9	0.0	1.4	1.4
N of Valid	146	107	114	74	441
N of Miss	15	26	10	10	61

Table 235: How wrong do your parents feel it would be for YOU to: smoke tobacco?

Response	6	8	10	12	Total
Very wrong	95.2	94.3	88.6	87.8	92.0
Wrong	2.7	4.7	9.6	6.8	5.7
A little bit wrong	0.7	0.9	1.8	4.1	1.6
Not at all wrong	1.4	0.0	0.0	1.4	0.7
N of Valid	146	106	114	74	440
N of Miss	15	27	10	10	62

Table 236: How wrong do your parents feel it would be for YOU to: smoke marijuana?

Response	6	8	10	12	Total
Very wrong	95.8	90.6	86.4	83.8	90.1
Wrong	2.1	6.6	8.2	5.4	5.3
A little bit wrong	0.7	1.9	3.6	6.8	2.8
Not at all wrong	1.4	0.9	1.8	4.1	1
N of Valid	144	106	110	74	
N of Miss	17	27	14	10	

Table 237: How wrong do your parents feel it would be for YOU to: use prescription drugs not prescribed to you?

Response	6	8	10	12	Total
Very wrong	97.2	91.5	98.2	94.6	95.6
Wrong	2.1	6.6	0.9	1.4	2.8
A little bit wrong	0.0	0.9	0.9	2.7	0.9
Not at all wrong	0.7	0.9	0.0	1.4	(
N of Valid	142	106	113	74	
N of Miss	19	27	11	10	

Table 238: How wrong do your parents feel it would be for YOU to: steal something?

Response	6	8	10	12	Total
Very wrong	83.3	84.8	92.9	95.9	88.3
Wrong	11.8	13.3	5.3	4.1	9.2
A little bit wrong	3.5	1.0	0.9	0.0	1.6
Not at all wrong	1.4	1.0	0.9	0.0	0.9
N of Valid	144	105	113	74	436
N of Miss	17	28	11	10	66

Table 239: How wrong do your parents feel it would be for YOU to: draw graffiti, write things, or draw pictures on buildings or other property (without the owner's permission)?

Response	6	8	10	12	Total
Very wrong	87.5	91.3	88.5	90.5	89.2
Wrong	8.3	4.8	7.1	6.8	6.9
A little bit wrong	2.1	3.8	4.4	2.7	3.2
Not at all wrong	2.1	0.0	0.0	0.0	0
N of Valid	144	104	113	74	
N of Miss	17	29	11	10	

Table 240: How wrong do your parents feel it would be for YOU to: pick a fight with someone?

Response	6	8	10	12	Total
Very wrong	70.1	59.4	70.3	67.6	67.1
Wrong	18.8	23.6	18.9	14.9	19.3
A little bit wrong	6.9	15.1	8.1	16.2	10.8
Not at all wrong	4.2	1.9	2.7	1.4	2.8
N of Valid	144	106	111	74	435
N of Miss	17	27	13	10	67

Table 241: During the past 12 months, have you talked with at least one of your parents about the dangers of underage drinking and/or drinking and driving? By parents, we mean either your biological parents, adoptive parents, or adult guardians - whether or not they live with you.

Response	6	8	10	12	Total	
No	52.1	51.5	44.1	45.8	48.8	
Yes	47.9	48.5	55.9	54.2	51.2	
N of Valid	146	103	111	72	432	
N of Miss	15	30	13	12	70	

Table 242: The rules in my family are clear.

Response	6	8	10	12	Total		
NO!	4.9	1.9	2.6	4.1	3.4		
no	5.6	6.5	5.2	6.8	5.9		
yes	25.7	33.6	35.7	39.2	32.5		
YES!	63.9	57.9	56.5	50.0	58.2		
N of Valid	144	107	115	74	440		
N of Miss	17	26	9	10	62		

Table 243: People in my family have serious arguments about the same things, and often insult or yell at each other.

Response	6	8	10	12	Total	
NO!	39.6	39.8	36.0	40.5	38.9	
no	36.8	34.0	36.0	33.8	35.4	
yes	10.4	19.4	16.7	16.2	15.2	
YES!	13.2	6.8	11.4	9.5	10.6	
N of Valid	144	103	114	74	435	
N of Miss	17	30	10	10	67	

Table 244: When I am not at home, one of my parents knows where I am and who I am with.

Response	6	8	10	12	Total	
NO!	6.3	2.9	0.9	6.8	4.1	
no	7.0	9.6	3.5	5.4	6.4	
yes	19.6	32.7	34.2	40.5	30.1	
YES!	67.1	54.8	61.4	47.3	59.3	
N of Valid	143	104	114	74	435	
N of Miss	18	29	10	10	67	

Table 245: My family has clear rules about alcohol and drug use.

Response	6	8	10	12	Total		
NO!	3.5	3.8	4.4	8.1	4.6		
no	6.2	8.6	9.7	17.6	9.6		
yes	19.4	33.3	32.7	32.4	28.4		
YES!	70.8	54.3	53.1	41.9	57.3		
N of Valid	144	105	113	74	436		
N of Miss	17	28	11	10	66		

Table 246: If you skipped school would you be caught by your parents?

Response	6	8	10	12	Total	
NO!	4.1	3.8	3.5	12.2	5.3	
no	8.2	11.4	11.5	18.9	11.6	
yes	19.9	25.7	25.7	32.4	24.9	
YES!	67.8	59.0	59.3	36.5	58.2	
N of Valid	146	105	113	74	438	
N of Miss	15	28	11	10	64	

Table 247: My parents ask if I've gotten my homework done.

Response	6	8	10	12	Total	
NO!	5.6	4.8	7.0	20.3	8.3	
no	3.5	12.5	23.7	25.7	14.7	
yes	23.2	32.7	25.4	25.7	26.5	
YES!	67.6	50.0	43.9	28.4	50.5	
N of Valid	142	104	114	74	434	
N of Miss	19	29	10	10	68	

Table 248: Would your parents know if you did not come home on time?

Response	6	8	10	12	Total	
NO!	4.1	4.0	3.5	9.3	4.8	
no	7.6	7.0	9.6	12.0	8.7	
yes	26.9	29.0	27.0	30.7	28.0	
YES!	61.4	60.0	60.0	48.0	58.4	
N of Valid	145	100	115	75	435	
N of Miss	16	33	9	9	67	

Table 249: Do you know how to properly dispose of leftover prescription drugs?

Response	6	8	10	12	Total	
No	78.5	72.0	61.9	53.4	68.2	
Yes	21.5	28.0	38.1	46.6	31.8	
N of Valid	135	100	113	73	421	
N of Miss	26	33	11	11	81	

Table 250: Have any of your brothers or sisters ever: drunk beer, wine or hard liquor (for example, vodka, whiskey or gin)?

Response	6	8	10	12	Total	
No	80.3	61.8	48.3	56.6	63.2	
Yes	19.0	36.4	45.8	38.2	33.6	
I don't have any brothers or sisters	0.7	1.8	5.9	5.3	3.1	
N of Valid	142	110	118	76	446	
N of Miss	19	23	6	8	56	

Table 251: Have any of your brothers or sisters ever: smoked marijuana?

Response	6	8	10	12	Total	
No	93.8	73.4	73.3	69.7	79.3	
Yes	5.6	24.8	21.6	25.0	17.8	
I don't have any brothers or sisters	0.7	1.8	5.2	5.3	2.9	
N of Valid	144	109	116	76	445	
N of Miss	17	24	8	8	57	

Table 252: Have any of your brothers or sisters ever: smoked cigarettes?

Response	6	8	10	12	Total	
No	90.1	76.4	75.0	68.4	79.0	
Yes	9.2	21.8	19.0	26.3	17.8	
I don't have any brothers or sisters	0.7	1.8	6.0	5.3	3.2	
N of Valid	141	110	116	76	443	
N of Miss	20	23	8	8	59	

Table 253: Have any of your brothers or sisters ever: taken a handgun to school?

Response	6	8	10	12	Total
No	98.6	96.3	94.8	94.7	96.4
Yes	0.7	1.9	0.0	0.0	0.7
I don't have any brothers or sisters	0.7	1.9	5.2	5.3	3.0
N of Valid	139	108	116	76	439
N of Miss	22	25	8	8	63

Table 254: Have any of your brothers or sisters ever: been suspended or expelled from school?

Response	6	8	10	12	Total		
No	77.4	73.4	71.9	78.9	75.2		
Yes	21.9	24.8	22.8	15.8	21.8		
I don't have any brothers or sisters	0.7	1.8	5.3	5.3	3.0		
N of Valid	137	109	114	76	436		
N of Miss	24	24	10	8	66		

Table 255: Have any of your brothers or sisters ever: used e-cigarettes, e-cigars or e-hookahs (vaping)?

Response	6	8	10	12	Total	
No	90.1	73.6	68.4	72.4	77.3	
Yes	9.2	23.6	26.5	22.4	19.6	
I don't have any brothers or sisters	0.7	2.7	5.1	5.3	3.1	
N of Valid	142	110	117	76	445	
N of Miss	19	23	7	8	57	

Table 256: Have any of your brothers or sisters ever: used prescription drugs not prescribed to him/her?

Response	6	8	10	12	Total
No	97.9	89.7	92.2	88.2	92.7
Yes	1.4	8.4	2.6	6.6	4.3
I don't have any brothers or sisters	0.7	1.9	5.2	5.3	3.0
N of Valid	140	107	115	76	438
N of Miss	21	26	9	8	64

Table 257: Have you changed homes in the past year (the last 12 months)?

Response	6	8	10	12	Total	
No	76.9	80.6	80.7	75.0	78.5	
Yes	23.1	19.4	19.3	25.0	21.5	
N of Valid	143	108	119	76	446	
N of Miss	18	25	5	8	56	

Table 258: How many times have you changed homes since kindergarten?

Response	6	8	10	12	Total
Never	43.6	41.3	31.9	39.5	39.2
1 or 2 times	28.6	29.4	37.0	31.6	31.5
3 or 4 times	18.6	18.3	15.1	14.5	16.9
5 or 6 times	6.4	5.5	5.9	6.6	6.1
7 or more times	2.9	5.5	10.1	7.9	6.3
N of Valid	140	109	119	76	444
N of Miss	21	24	5	8	58

Table 259: Have you changed schools (including changing from elementary to middle and middle to high school) in the past year?

Response	6	8	10	12	Total	
No	83.3	73.4	42.7	82.7	69.9	
Yes	16.7	26.6	57.3	17.3	30.1	
N of Valid	138	109	117	75	439	
N of Miss	23	24	7	9	63	

Table 260: How many times have you changed schools since kindergarten (including changing from elementary to middle and middle to high school)?

Response	6	8	10	12	Total	
Never	45.1	48.6	33.1	45.3	42.8	
1 or 2 times	40.1	18.7	14.4	14.7	23.8	
3 or 4 times	8.5	25.2	37.3	30.7	24.0	
5 or 6 times	4.9	6.5	6.8	5.3	5.9	
7 or more times	1.4	0.9	8.5	4.0	3.6	
N of Valid	142	107	118	75	442	
N of Miss	19	26	6	9	60	

Table 261: Has anyone in your family ever had severe alcohol or drug problems?

Response	6	8	10	12	Total	
No	73.9	61.3	60.2	70.3	66.6	
Yes	26.1	38.7	39.8	29.7	33.4	
N of Valid	142	106	118	74	440	
N of Miss	19	27	6	10	62	

Table 262: About how many adults (over 21) have you known personally who in the past year have: used marijuana, crack, cocaine, or other drugs?

Response	6	8	10	12	Total		
0	81.0	69.2	55.6	55.3	67.0		
1	8.5	10.3	14.5	10.5	10.9		
2	4.9	9.3	12.0	11.8	9.0		
3-4	2.8	4.7	6.8	5.3	4.8		
5	2.8	6.5	11.1	17.1	8.4		
N of Valid	142	107	117	76	442		
N of Miss	19	26	7	8	60		

Table 263: About how many adults (over 21) have you known personally who in the past year have: sold or dealt drugs?

Response	6	8	10	12	Total
0	90.8	81.3	75.4	73.7	81.5
1	5.6	6.5	9.3	5.3	6.8
2	1.4	4.7	5.9	2.6	3
3-4	0.0	2.8	5.1	6.6	
5	2.1	4.7	4.2	11.8	
N of Valid	142	107	118	76	
N of Miss	19	26	6	8	

Table 264: About how many adults (over 21) have you known personally who in the past year have: done other things that could get them in trouble with the police, like stealing, selling stolen goods, mugging or assaulting others, etc.?

Response	6	8	10	12	Total
0	83.8	69.8	74.6	65.8	74.9
1	7.7	13.2	8.5	14.5	10.4
2	4.2	7.5	5.9	5.3	5.7
3-4	1.4	4.7	5.1	3.9	3.6
5	2.8	4.7	5.9	10.5	5
N of Valid	142	106	118	76	
N of Miss	19	27	6	8	

Table 265: About how many adults (over 21) have you known personally who in the past year have: gotten drunk or high?

Response	6	8	10	12	Total	
0	62.7	41.9	31.4	39.5	45.4	
1	15.5	15.2	18.6	6.6	14.7	
2	6.3	13.3	10.2	7.9	9.3	
3-4	4.2	7.6	16.1	11.8	9.5	
5	11.3	21.9	23.7	34.2	21.1	
N of Valid	142	105	118	76	441	
N of Miss	19	28	6	8	61	

Table 266: How honest were you in filling out this survey?

Response	6	8	10	12	Total
I was very honest	79.6	66.7	76.3	67.1	73.5
I was honest pretty much of the time	14.8	23.8	17.8	23.7	19.3
I was honest some of the time	3.5	8.6	2.5	7.9	5.2
I was honest once in a while	2.1	1.0	3.4	1.3	2.0
I was not honest at all	0.0	0.0	0.0	0.0	0.0
N of Valid	142	105	118	76	441
N of Miss	19	28	6	8	61