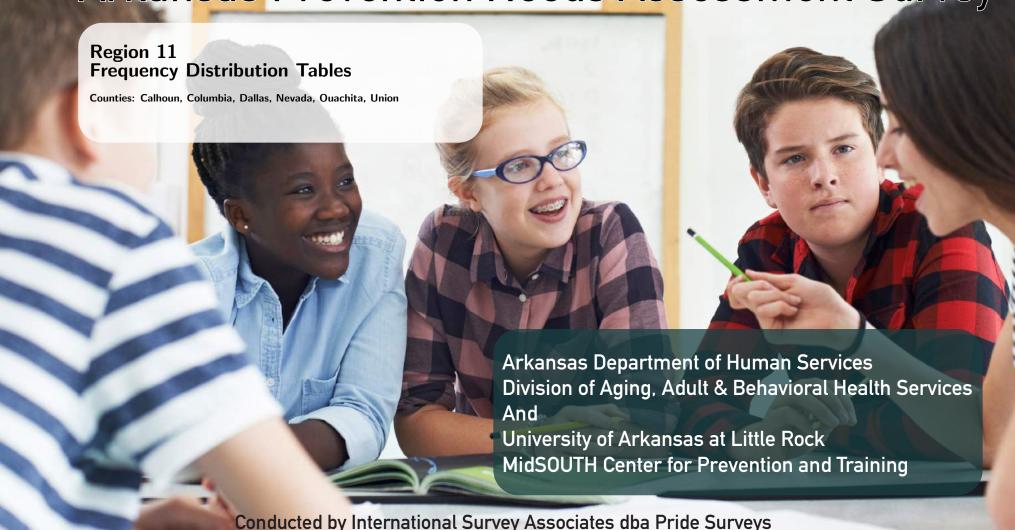
2018 APNA

Arkansas Prevention Needs Assessment Survey



Contents

C	Contents			
1	INTRODUCTION	11		
2	PERCENTAGE TABLES	15		

List of Frequency Distribution Tables

2	Λ	
	Age	16
3		16
4	What is your race? Black or African American	17
5	What is your race? Asian	17
6	What is your race? American Indian	17
7	What is your race? Alaska Native	17
8	What is your race? White	18
9	What is your race? Native Hawaiian or Other Pacific Islander	18
10		18
11		
		19
12		
		19
13		_
		19
14		
		20
15		
		20
16		_0
		20
17		20
		20
18		20
10		21
10		21
19		21
20		21
20		21
21		21
21		21
22		21
22		22
72		22
23		22
24		22
24		22
25		22
25		22
26		22
∠0		വാ
	people live there with you! Stepsister(s)	23
	3 4 5 6 7 8 9	Are you Hispanic or Latino? What is your race? Asian What is your race? Asian What is your race? American Indian What is your race? American Indian What is your race? Alaska Native What is your race? White What is your race? Native Hawaiian or Other Pacific Islander What is your race? Other What is your race? Other What is your race? Other What is the highest level of schooling completed by your mother or father? Think of where you live most of the time. Which of the following people live there with you? Mother Think of where you live most of the time. Which of the following people live there with you? Stepmother Think of where you live most of the time. Which of the following people live there with you? Foster Mother Think of where you live most of the time. Which of the following people live there with you? Grandmother Think of where you live most of the time. Which of the following people live there with you? Aunt Think of where you live most of the time. Which of the following people live there with you? Father Think of where you live most of the time. Which of the following people live there with you? Stepfather Think of where you live most of the time. Which of the following people live there with you? Stepfather Think of where you live most of the time. Which of the following people live there with you? Foster Father Think of where you live most of the time. Which of the following people live there with you? Grandfather Think of where you live most of the time. Which of the following people live there with you? Grandfather Think of where you live most of the time. Which of the following people live there with you? Other Adults Think of where you live most of the time. Which of the following people live there with you? Stepbrother(s) Think of where you live most of the time. Which of the following people live there with you? Stepbrother(s) Think of where you live most of the time. Which of the following people live there with you? Stepbrother(s) Think of where you live most of the time. Which of the follo

27	Think of where you live most of the time. Which of the following people live there with you? Other Children	23
28	In my school, students have lots of chances to help decide things like class activities and rules.	23
29	Teachers ask me to work on special classroom projects	23
30	My teacher(s) notices when I am doing a good job and lets me know	
	about it.	24
31	There are lots of chances for students in my school to get involved	
	in sports, clubs, and other school activities outside of class	24
32	There are lots of chances for students in my school to talk with a	
	teacher one-on-one.	24
33	I feel safe at my school	25
34	The school lets my parents know when I have done something well.	25
35	My teachers praise me when I work hard in school	25
36	Are your school grades better than the grades of most students in	
	your class?	26
37	I have lots of chances to be part of class discussions or activities	26
38	Now thinking back over the past year in school, how often did you:	
	enjoy being in school?	26
39	Now thinking back over the past year in school, how often did you:	
	hate being in school?	27
40	Now thinking back over the past year in school, how often did you:	
	try to do your best work in school?	27
41	How often do you feel that the school work you are assigned is	
	meaningful and important?	27
42	Putting them all together, what were your grades like last year?	28
43	How important do you think the things you are learning in school	20
4.4	are going to be for your later life?	28
44	During the LAST FOUR WEEKS how many whole days of school	20
4.5	have you missed because you skipped or "cut"?	28
45	What are the chances you would be seen as cool if you: smoked	20
46	cigarettes?	29
40	at school?	29
47	What are the chances you would be seen as cool if you: began	29
41	drinking alcoholic beverages regularly, that is, at least once or twice	
	a month?	29
48	What are the chances you would be seen as cool if you: defended	23
40	someone who was being bullied?	30
49	What are the chances you would be seen as cool if you: smoked	50
	marijuana?	30
50	What are the chances you would be seen as cool if you: carried a	
	handgun?	30
51	What are the chances you would be seen as cool if you: used e-	
	cigarettes, e-cigars or e-hookahs (vaping)?	31

52	What are the chances you would be seen as cool if you: bullied someone or cyber bullied someone?	31
53	Think of your four best friends (the friends you feel closest to). In the past year (12 months), how many of your best friends have:	0.1
54	participated in clubs, organizations or activities at school? Think of your four best friends (the friends you feel closest to). In the past year (12 months), how many of your best friends have: smoked cigarettes?	31
55	Think of your four best friends (the friends you feel closest to). In the past year (12 months), how many of your best friends have: tried beer, wine or hard liquor (for example, vodka, whiskey, or gin)	
56	when their parents didn't know about it?	32
57	used e-cigarettes, e-cigars, or e-hookahs?	32
58	used marijuana?	33
59	getting high?	33
60	used synthetic marijuana (K2, spice) or bath salts?	33
61	used LSD, cocaine, amphetamines, or other illegal drugs? Think of your four best friends (the friends you feel closest to). In the past year (12 months), how many of your best friends have:	34
62	been bullied?	34
63	been suspended from school?	34
64	carried a handgun?	35
65	illegal drugs?	35
	regularly attended religious services?	35

66	Think of your four best friends (the friends you feel closest to). In the past year (12 months), how many of your best friends have:	
	stolen or tried to steal a motor vehicle such as a car or motorcycle?	36
67	Think of your four best friends (the friends you feel closest to). In	
	the past year (12 months), how many of your best friends have:	
	been arrested?	36
68	Think of your four best friends (the friends you feel closest to). In	
	the past year (12 months), how many of your best friends have:	26
60	dropped out of school?	36
69	the past year (12 months), how many of your best friends have:	
	been members of a gang?	37
70	How old were you when you first: smoked marijuana?	37
70 71	How old were you when you first: smoked a cigarette, even just a	31
11	puff?	38
72	How old were you when you first: had more than a sip or two of	
	beer, wine or hard liquor (for example, vodka, whiskey, or gin)?	38
73	How old were you when you first: began drinking alcoholic beverages	
	regularly, that is, at least once or twice a month?	39
74	How old were you when you first: used Pegaramide (peg, Peggy)? .	39
75	How old were you when you first: got suspended from school?	40
76	How old were you when you first: got arrested?	40
77	How old were you when you first: carried a handgun?	41
78	How old were you when you first: used e-cigarettes, e-cigars, or	41
70	e-hookahs (vaping)?	41 42
79 80	How old were you when you first: belonged to a gang? How old were you when you first: used prescription drugs not pre-	42
00	scribed to you?	42
81	How wrong do you think it is for someone your age to: take a	42
01	handgun to school?	43
82	How wrong do you think it is for someone your age to: steal anything?	43
83	How wrong do you think it is for someone your age to: pick a fight	
	with someone?	43
84	How wrong do you think it is for someone your age to: attack	
	someone with the idea of seriously hurting them?	44
85	How wrong do you think it is for someone your age to: stay away	
	from school all day when their parents think they are at school?	44
86	How wrong do you think it is for someone your age to: drink beer,	
	wine or hard liquor (for example, vodka, whiskey, or gin) regularly? .	44
87	How wrong do you think it is for someone your age to: smoke	
	cigarettes?	45
88	How wrong do you think it is for someone your age to: smoke	
	marijuana?	45

89	How wrong do you think it is for someone your age to: use prescription drugs or non-prescription drugs for the purpose of getting	
	high?	45
90	How wrong do you think it is for someone your age to: use synthetic marijuana (K2, spice) or bath salts?	46
91	How wrong do you think it is for someone your age to: use LSD,	
_	cocaine, amphetamines or another illegal drug?	46
92	How wrong do you think it is for someone your age to: use e-	
32	cigarettes, e-cigars or e-hookahs (vaping)?	46
93	At school during the past 12 months, did you receive help from the	70
33	resource teacher, speech therapist or other special education teacher?	47
94	How many times in the past year (12 months) have you: been	71
J 4	suspended from school?	47
95	How many times in the past year (12 months) have you: carried a	71
33	handgun?	47
96	How many times in the past year (12 months) have you: sold illegal	71
90	drugs?	48
97	How many times in the past year (12 months) have you: stolen or	70
31	tried to steal a motor vehicle such as a car or motorcycle?	48
98	How many times in the past year (12 months) have you: participated	10
50	in clubs, organizations or activities at school?	48
99	How many times in the past year (12 months) have you: been arrested?	49
100	How many times in the past year (12 months) have you: attacked	
	someone with the idea of seriously hurting them?	49
101	How many times in the past year (12 months) have you: been drunk	
	or high at school?	49
102	How many times in the past year (12 months) have you: taken a	
	handgun to school?	50
103	How many times in the past year (12 months) have you: used e-	
	cigarettes, e-cigars, or e-hookahs (vaping)?	50
104	Are you currently on probation, or assigned a probation officer with	
	Juvenile Court?	50
105	Have you ever belonged to a gang?	51
106	If you have ever belonged to a gang, did that gang have a name?	51
107	You are at a party at someone's house, and one of your friends offers	
	you a drink containing alcohol. What would you say or do?	51
108	How often do you attend religious services or activities?	52
109	· · · · · · · · · · · · · · · · · · ·	52
110	It is important to think before you act	52
111	Sometimes I think that life is not worth it	53
112	At times I think I am no good at all	53
113	All in all, I am inclined to think that I am a failure	53
114	In the past year, have you felt depressed or sad MOST days, even	
	if you felt okay sometimes?	54
115	It is all right to beat up people if they start the fight	54

116	I think it is okay to take something without asking if you can get away with it.	54
117	Where do you get the most information about living a drug and alcohol free life? Parents/guardians	55
118	Where do you get the most information about living a drug and alcohol free life? Friends	55
119	Where do you get the most information about living a drug and alcohol free life? Family members	55
120	Where do you get the most information about living a drug and alcohol free life? School	56
121	Where do you get the most information about living a drug and alcohol free life? Internet	56
122	Where do you get the most information about living a drug and alcohol free life? TV	56
123	Where do you get the most information about living a drug and alcohol free life? Social media	57
124	How much do you think people risk harming themselves (physically or in other ways) if they: smoked one or more packs of cigarettes	51
125	per day?	57
126	or in other ways) if they: try marijuana once or twice? How much do you think people risk harming themselves (physically	57
	or in other ways) if they: smoke marijuana once or twice a week?	58
127	How much do you think people risk harming themselves (physically or in other ways) if they: take one or two drinks of an alcoholic beverage (beer, wine, liquor) nearly every day?	58
128	How much do you think people risk harming themselves (physically or in other ways) if they: have five or more drinks of an alcoholic	
129	beverage once or twice a weekend?	58
	or in other ways) if they: use prescription drugs that are not prescribed to them?	59
130	How much do you think people risk harming themselves (physically or in other ways) if they: use non-prescription drugs to get high?	59
131	How much do you think people risk harming themselves (physically or in other ways) if they: use e-cigarettes, e-cigars, or e-hookahs? .	59
132	Have you ever used smokeless tobacco (chew, snuff, plug, dipping tobacco, or chewing tobacco)?	60
133	How often have you used smokeless tobacco during the past 30 days?	60
134	Have you ever smoked cigarettes?	60
135	How frequently have you smoked cigarettes during the past 30 days?	61
136	Which statement best describes rules about smoking inside your home or your family cars?	61
137	Have you ever used e-cigarettes, e-cigars, or e-hookahs (vaping)?	61

138	How frequently have you used e-cigarettes, e-cigars, or e-hookahs (vaping)?	62
139	During this school year, were you taught in any of your classes about	02
	the dangers of tobacco use?	62
140	During the past 12 months, have you participated in any community activities to discourage people your age from using cigarettes, chew-	
	ing tobacco, snuff, dip or cigars, e-cigarettes, e-cigars, or e-hookahs?	62
141	Think back over the last two weeks. How many times have you had five or more alcoholic drinks in a row?	63
142	During the past 30 days, how many times did you ride in a car or other vehicle driven by someone who had been drinking alcohol or using drugs to get high?	63
143	During the past 30 days, how many times did you drive a car or other vehicle when you had been drinking alcohol or using drugs to	
	get high?	63
144	If you drank alcohol (not just a sip or taste) in the past year, where did you usually drink it?	64
145	How do you feel about someone your age having one or two drinks of an alcoholic beverage nearly every day?	64
146	On how many occasions have you had alcoholic beverages (beer, wine or hard liquor) to drink in your lifetime - more than just a few	01
	sips?	64
147	On how many occasions have you drunk one of more drinks of an alcoholic beverage during the past 30 days?	65
148	On how many occasions have you used marijuana (grass, pot) or hashish (hash, hash oil) in your lifetime?	65
149	On how many occasions have you used marijuana (grass, pot) or hashish (hash, hash oil) during the past 30 days?	65
150	On how many occasions have you used LSD or other psychedelics in your lifetime?	66
151	On how many occasions have you used LSD or other psychedelics	
152	during the past 30 days?	66
153	On how many occasions have you used cocaine or crack during the past 30 days?	67
154	On how many occasions have you sniffed glue, breathed the contents of an aerosol spray can, or inhaled other gases or sprays, in order to	01
155	get high in your lifetime?	67
155	On how many occasions have you sniffed glue, breathed the contents of an aerosol spray can, or inhaled other gases or sprays, in order to	-
156	get high during the past 30 days?	67
156	On how many occasions have you used Pegaramide (peg, Peggy, etc.) in your lifetime?	68

157	On how many occasions have you used Pegaramide (peg, Peggy, etc.) during the past 30 days?	68
158	On how many occasions have you used synthetic marijuana (K2,	00
	spice) in your lifetime?	68
159	On how many occasions have you used synthetic marijuana (K2, spice) during the past 30 days?	69
160	On how many occasions have you used methamphetamines (meth, speed, crank, crystal meth) in your lifetime?	69
161	On how many occasions have you used methamphetamines (meth, speed, crank, crystal meth) in the past 30 days?	69
162	On how many occasions have you used other chemical products (bath salts, plant food, etc.) in your lifetime?	70
163	On how many occasions have you used other chemical products (bath salts, plant food, etc.) during the past 30 days?	70
164	On how many occasions have you used heroin or other opiates in	
165	your lifetime?	70
166	the past 30 days?	71
167	in your lifetime? On how many occasions have you used MDMA ('X', 'E', or ecstasy)	71
168	during the past 30 days? On how many occasions have you taken prescription drugs (such as	71
169	Valium, Xanax, Ritalin, Adderall, OxyContin, Tramadol, or sleeping pills) not prescribed to you in your lifetime?	72
	Valium, Xanax, Ritalin, Adderall, OxyContin, Tramadol, or sleeping pills) not prescribed to you during the past 30 days?	72
170	On how many occasions have you taken non-prescription medicines such as diet pills (for example, Dietac, Dexatrim or Prolamine), stay-awake pills (for example No-Doz, Vivarin, or Wake), or cough	
171	or cold medicines (robos, DXM, etc.) to get high in your lifetime? . On how many occasions have you taken non-prescription medicines	72
	such as diet pills (for example, Dietac, Dexatrim or Prolamine), stay-awake pills (for example No-Doz, Vivarin, or Wake), or cough or cold medicines (robos, DXM, etc.) to get high during the past	
172	30 days?	73
173	drinking alcoholic beverages during the past 30 days? On how many occasions have you drunk flavored alcoholic bev-	73
	erages, sometimes called 'alcopops' (like Mike's Hard Lemonade, Smirnoff Ice, Bacardi Breezers, etc.) in your lifetime?	73
174	On how many occasions have you drunk flavored alcoholic beverages, sometimes called 'alcopops' (like Mike's Hard Lemonade,	
	Smirnoff Ice, Bacardi Breezers, etc.) during the past 30 days?	74

175	If you smoked cigarettes (not just a puff or drag) in the past year, how did you usually get them?	. 74
176	If you used e-cigarettes, e-cigars, or e-hookahs (not just a puff or drag) in the past year, how did you usually get them? - I did not	
177	use e-cigarettes, e-cigars, or e-hookahs in the past year	. 75
	them in a store such as a convenience store, supermarket, discount store, or gas station	. 75
178	If you used e-cigarettes, e-cigars, or e-hookahs (not just a puff or drag) in the past year, how did you usually get them? - I got them on the Internet	. 75
179	If you used e-cigarettes, e-cigars, or e-hookahs (not just a puff or drag) in the past year, how did you usually get them? - I got them	75
180	at a store that sells electronic cigarettes, such as a "vape shop" If you used e-cigarettes, e-cigars, or e-hookahs (not just a puff or drag) in the past year, how did you usually get them? - I got them	. 75
181	from a family member	. 76
182	from a friend	. 76
183	got them for me	. 76
184	drag) in the past year, how did you usually get them? - I took them from a store or shop	. 76
185	drag) in the past year, how did you usually get them? - I got them some other way	. 77
	past year, how did you usually get it? - I did not use marijuana (grass, pot) in the past year	. 77
186	If you used marijuana (grass, pot) (not just a puff or drag) in the past year, how did you usually get it? - I bought it myself	. 77
187	If you used marijuana (grass, pot) (not just a puff or drag) in the past year, how did you usually get it? - I got it from someone at school	. 77
188	If you used marijuana (grass, pot) (not just a puff or drag) in the past year, how did you usually get it? - I got it from someone with	
189	a medical marijuana card	. 78
	sister	. 78

190	If you used marijuana (grass, pot) (not just a puff or drag) in the	
	past year, how did you usually get it? - I got it from another relative	78
191	If you used marijuana (grass, pot) (not just a puff or drag) in the	
	past year, how did you usually get it? - Other	78
192	If you drank alcohol (not just a sip or taste) in the past year, how	
	did you usually get it?	79
193	If you used prescription drugs or over the counter drugs without a	
	doctor telling you to use it or for the purpose of getting high, where	
	did you get these drugs? - Did not use	79
194	If you used prescription drugs or over the counter drugs without a	
	doctor telling you to use it or for the purpose of getting high, where	
	did you get these drugs? - Bought or took from store or shop	80
195	If you used prescription drugs or over the counter drugs without a	
	doctor telling you to use it or for the purpose of getting high, where	
	did you get these drugs? - Got from parents with permission	80
196	If you used prescription drugs or over the counter drugs without a	
	doctor telling you to use it or for the purpose of getting high, where	
107	did you get these drugs? - Got from home without permission	80
197	If you used prescription drugs or over the counter drugs without a	
	doctor telling you to use it or for the purpose of getting high, where	00
100	did you get these drugs? - Got from relative with permission	80
198	If you used prescription drugs or over the counter drugs without a	
	doctor telling you to use it or for the purpose of getting high, where	01
100	did you get these drugs? - Got from relative without permission	81
199	If you used prescription drugs or over the counter drugs without a	
	doctor telling you to use it or for the purpose of getting high, where	01
200	did you get these drugs? - Got from friend's home with permission . If you used prescription drugs or over the counter drugs without a	81
200	doctor telling you to use it or for the purpose of getting high, where	
	did you get these drugs? - Got from friend's home without permission	Ω1
201	If you used prescription drugs or over the counter drugs without a	01
201	doctor telling you to use it or for the purpose of getting high, where	
	did you get these drugs? - Got from friend at school	81
202	If you used prescription drugs or over the counter drugs without a	01
202	doctor telling you to use it or for the purpose of getting high, where	
	did you get these drugs? - Got from friend at party	82
203	If you used prescription drugs or over the counter drugs without a	-
	doctor telling you to use it or for the purpose of getting high, where	
	did you get these drugs? - Got from friend, elsewhere	82
204	If you used prescription drugs or over the counter drugs without a	
	doctor telling you to use it or for the purpose of getting high, where	
	did you get these drugs? - Got from internet sale	82
205	During the last month, about how many marijuana cigarettes, or	
	the equivalent, did you smoke a day, on the average?	83
	-	

206	How wrong do your friends feel it would be for YOU to: have one or two drinks of an alcoholic beverage nearly every day?	. 83
207	How wrong do your friends feel it would be for YOU to: smoke	. 03
	tobacco?	. 83
208	How wrong do your friends feel it would be for YOU to: smoke	
200	marijuana?	. 84
209	How wrong do your friends feel it would be for YOU to: use prescription drugs not prescribed to you?	. 84
210	How wrong would most adults (over 21) in your neighborhood think	. 04
	it is for kids your age: to use marijuana?	. 84
211	How wrong would most adults (over 21) in your neighborhood think	
	it is for kids your age: to drink alcohol?	. 85
212	How wrong would most adults (over 21) in your neighborhood think	
212	it is for kids your age: to smoke cigarettes?	. 85
213	How much do each of the following statements describe your neighborhood? crime and/or drug selling	. 85
214	How much do each of the following statements describe your neigh-	. 03
	borhood? fights	. 86
215	How much do each of the following statements describe your neigh-	
	borhood? lots of empty or abandoned buildings	. 86
216	How much do each of the following statements describe your neigh-	
017	borhood? lots of graffiti	
217	I feel safe in my neighborhood	. 87
218	caught by the police?	. 87
219	If a kid drank some beer, wine or hard liquor (for example, vodka,	. 01
	whiskey, or gin) in your neighborhood would he or she be caught by	
	the police?	. 87
220	If a kid carried a handgun in your neighborhood would he or she be	
001	caught by the police?	. 88
221	If you wanted to get some cigarettes, how easy would it be for you to get some?	. 88
222	If you wanted to get some beer, wine or hard liquor (for example,	. 00
	vodka, whiskey, or gin), how easy would it be for you to get some?	. 88
223	If you wanted to get a drug like cocaine, LSD, or amphetamines,	
	how easy would it be for you to get some?	. 89
224	If you wanted to get a handgun, how easy would it be for you to	
225	get one?	. 89
225	If you wanted to get some marijuana, how easy would it be for you to get some?	. 89
226	If you wanted to get prescription drugs for the purpose of getting	. 09
220	high, how easy would it be for you to get some?	. 90
227	If you wanted to get synthetic marijuana such as K2 or chemical	
	products such as bath salts to get high, how easy would it be for	
	you to get some?	. 90

228	If you wanted to get steroids to use or to enhance athletic performance, how easy would it be for you to get some?	90
229	If you wanted to get e-cigarettes, e-cigars, or e-hookahs, how easy	
230	would it be for you to get some?	91
231	prevention programs or seen any alcohol prevention messages in your school or community? Yes, a school-based program focused on preventing underage drinking and/or drinking and driving During the past 12 months, have you participated in any alcohol prevention programs or seen any alcohol prevention messages in your school or community? Yes, a community-based program focused	91
232	on preventing underage drinking and/or drinking and driving (for example, through your church or temple or through youth groups like Boys and Girls Club or 4-H). During the past 12 months, have you participated in any alcohol prevention programs or seen any alcohol prevention messages in your school or community? Yes, a media campaign addressing underage	91
233	drinking and/or drinking and driving (for example, newspaper ads, posters, pamphlets, radio, TV)	92
	prevention programs or seen any alcohol prevention messages in your school or community? No	92
234	or two drinks of an alcoholic beverate nearly every day?	92
235	How wrong do your parents feel it would be for YOU to: smoke tobacco?	92
236	How wrong do your parents feel it would be for YOU to: smoke marijuana?	93
237	How wrong do your parents feel it would be for YOU to: use prescription drugs not prescribed to you?	93
238	How wrong do your parents feel it would be for YOU to: steal something?	93
239	How wrong do your parents feel it would be for YOU to: draw graffiti, write things, or draw pictures on buildings or other property (without the owner's permission)?	
240	How wrong do your parents feel it would be for YOU to: pick a	
241	fight with someone?	94
242	they live with you	94
242243	The rules in my family are clear. People in my family have serious arguments about the same things,	95
	and often insult or yell at each other	95

244	When I am not at home, one of my parents knows where I am and	
	who I am with.	95
245	My family has clear rules about alcohol and drug use	96
246	If you skipped school would you be caught by your parents?	96
247	My parents ask if I've gotten my homework done	96
248	Would your parents know if you did not come home on time?	97
249	Do you know how to properly dispose of leftover prescription drugs?	97
250	Have any of your brothers or sisters ever: drunk beer, wine or hard	
	liquor (for example, vodka, whiskey or gin)?	97
251	Have any of your brothers or sisters ever: smoked marijuana?	97
252	Have any of your brothers or sisters ever: smoked cigarettes?	98
253	Have any of your brothers or sisters ever: taken a handgun to school?	98
254	Have any of your brothers or sisters ever: been suspended or expelled	
	from school?	98
255	Have any of your brothers or sisters ever: used e-cigarettes, e-cigars	
	or e-hookahs (vaping)?	98
256	Have any of your brothers or sisters ever: used prescription drugs	
	not prescribed to him/her?	99
257	Have you changed homes in the past year (the last 12 months)?	99
258	How many times have you changed homes since kindergarten?	99
259	Have you changed schools (including changing from elementary to	
	middle and middle to high school) in the past year?	99
260	How many times have you changed schools since kindergarten (in-	
	cluding changing from elementary to middle and middle to high	
	school)?	.00
261	Has anyone in your family ever had severe alcohol or drug problems? 1	.00
262	About how many adults (over 21) have you known personally who	
	in the past year have: used marijuana, crack, cocaine, or other drugs?1	.00
263	About how many adults (over 21) have you known personally who	
	in the past year have: sold or dealt drugs?	.01
264	About how many adults (over 21) have you known personally who	
	in the past year have: done other things that could get them in	
	trouble with the police, like stealing, selling stolen goods, mugging	
		01
265	About how many adults (over 21) have you known personally who	
	in the past year have: gotten drunk or high?	01
266	How honest were you in filling out this survey?	.02

List of Figures

1	Grade Chart .															12
2	Gender Chart															13
3	Age Chart															14

1 INTRODUCTION

This report was generated from data collected on the 2018 Arkansas Prevention Needs Assessment Student Survey. This report contains basic frequency tables of all data collected and graphs on the selected demographic variables of grade, gender and age.

Questions regarding the information found in this report can be directed to:

International Survey Associates dba Pride Surveys

Mr. Jay Gleaton 2140 Newmarket Parkway Suite 116 Marietta, GA 30067

Telephone: (800) 279-6361 Fax: (770) 726-9327

Website: http://www.pridesurveys.com

Grade Chart

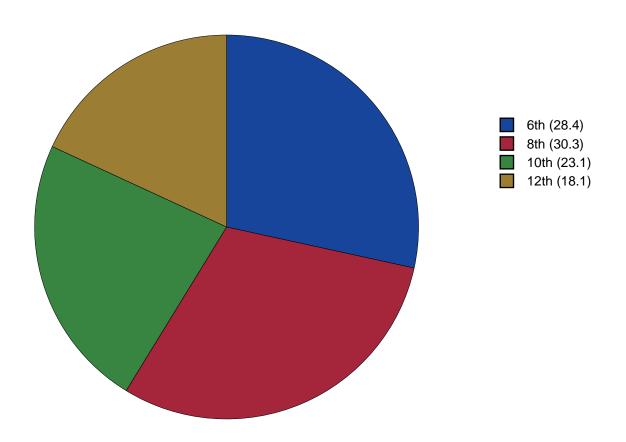


Figure 1: Grade Chart

Gender Chart

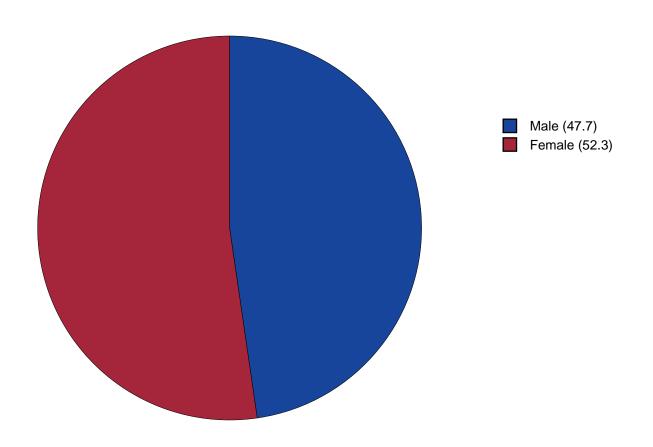


Figure 2: Gender Chart

Age Chart

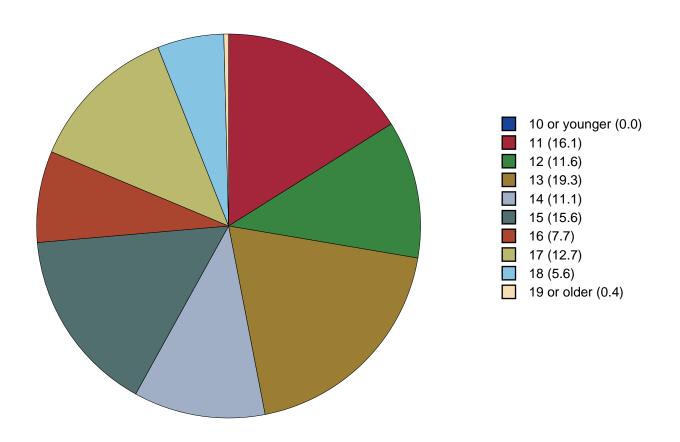


Figure 3: Age Chart

2 PERCENTAGE TABLES

The following tables contain frequency distribution detailing how your students responded to each question on the survey. The tables appear in the same order as the questions on the survey. The tables include breakdowns by grade level as well as overall percentages. The *N* of *Valid* row is a frequency count of the number of valid responses to each question for each grade and overall. The *N* of *Miss* row is a frequency count of the number of invalid(marked more than one response) or missing (i.e. did not respond) responses to each question for each grade and overall.

For the questions that allowed more than one response (i.e. race, live with, etc.) each response becomes a separate table. If a student did not mark the response, that was counted as a NO response, and if they did mark the response, that was counted as a YES response. Since a non response is a valid response for these questions, the *N of Miss* will always be zero for these questions.

Table 1: Gender

Response	6	8	10	12	Total	
Male	48.4	48.1	47.7	46.0	47.7	
Female	51.6	51.9	52.3	54.0	52.3	
N of Valid	766	807	614	470	2657	
N of Miss	14	24	20	27	85	

Table 2: Age

Response	6	8	10	12	Total	
10 or younger	0.1	0.0	0.0	0.0	0.0	
11	56.8	0.0	0.0	0.0	16.1	
12	40.4	0.2	0.0	0.0	11.6	
13	2.7	61.1	0.0	0.0	19.3	
14	0.0	36.4	0.3	0.0	11.1	
15	0.0	2.3	64.3	0.2	15.6	
16	0.0	0.0	33.0	0.4	7.7	
17	0.0	0.0	2.4	66.6	12.7	
18	0.0	0.0	0.0	30.6	5.6	
19 or older	0.0	0.0	0.0	2.2	0.4	
N of Valid	777	827	631	497	2732	
N of Miss	3	4	3	0	10	

Table 3: Are you Hispanic or Latino?

Response	6	8	10	12	Total	
No	90.7	88.4	90.3	92.2	90.2	
Yes	9.3	11.6	9.7	7.8	9.8	
N of Valid	739	809	618	487	2653	
N of Miss	41	22	16	10	89	

Table 4: What is your race? Black or African American

Response	6	8	10	12	Total	
No	60.9	58.6	59.9	54.7	58.9	
Yes	39.1	41.4	40.1	45.3	41.1	
N of Valid	770	822	628	488	2708	
N of Miss	0	0	0	0	0	

Table 5: What is your race? Asian

Response	6	8	10	12	Total	
No	99.1	98.5	98.2	99.4	98.8	
Yes	0.9	1.5	1.8	0.6	1.2	
N of Valid	770	822	628	488	2708	
N of Miss	0	0	0	0	0	

Table 6: What is your race? American Indian

Response	6	8	10	12	Total
No	93.6	95.1	94.6	95.7	94.7
Yes	6.4	4.9	5.4	4.3	5.3
N of Valid	770	822	628	488	2708
N of Miss	0	0	0	0	0

Table 7: What is your race? Alaska Native

Response	6	8	10	12	Total	
No	99.9	100.0	99.2	100.0	99.8	
Yes	0.1	0.0	8.0	0.0	0.2	
N of Valid	770	822	628	488	2708	
N of Miss	0	0	0	0	0	

Table 8: What is your race? White

Response	6	8	10	12	Total	
No	46.4	48.3	42.7	46.9	46.2	
Yes	53.6	51.7	57.3	53.1	53.8	
N of Valid	770	822	628	488	2708	
N of Miss	0	0	0	0	0	

Table 9: What is your race? Native Hawaiian or Other Pacific Islander

Response	6	8	10	12	Total
No	99.5	99.0	99.0	99.8	99.3
Yes	0.5	1.0	1.0	0.2	0.7
N of Valid	770	822	628	488	2708
N of Miss	0	0	0	0	0

Table 10: What is your race? Other

Response	6	8	10	12	Total	
No	87.4	89.8	93.5	94.7	90.8	
Yes	12.6	10.2	6.5	5.3	9.2	
N of Valid	770	822	628	488	2708	
N of Miss	0	0	0	0	0	

Table 11: What is the highest level of schooling completed by your mother or father?

Response	6	8	10	12	Total
Completed grade school or less	2.4	2.2	1.1	3.5	2.2
Some high school	4.3	5.1	8.8	18.0	8.1
Completed high school	10.9	17.5	17.9	21.6	16.5
Some college	11.4	14.5	18.7	16.7	15.0
Completed college	24.5	28.0	30.8	24.5	27.0
Graduate or professional school after col-	9.1	10.6	10.8	7.1	9.6
lege					
Don't know	34.9	20.0	9.9	7.6	19.6
Does not apply	2.5	2.0	2.1	1.0	2.0
N of Valid	760	818	627	490	2695
N of Miss	20	13	7	7	47

Table 12: Think of where you live most of the time. Which of the following people live there with you? Mother

Response	6	8	10	12	Total	
No	14.1	17.8	16.8	17.8	16.5	
Yes	85.9	82.2	83.2	82.2	83.5	
N of Valid	774	827	631	490	2722	
N of Miss	0	0	0	0	0	

Table 13: Think of where you live most of the time. Which of the following people live there with you? Stepmother

Response	6	8	10	12	Total	
No	93.4	94.2	94.0	95.5	94.2	
Yes	6.6	5.8	6.0	4.5	5.8	
N of Valid	774	827	631	490	2722	
N of Miss	0	0	0	0	0	

Table 14: Think of where you live most of the time. Which of the following people live there with you? Foster Mother

Response	6	8	10	12	Total
No	99.1	99.6	98.7	99.0	99.2
Yes	0.9	0.4	1.3	1.0	8.0
N of Valid	774	827	631	490	2722
N of Miss	0	0	0	0	0

Table 15: Think of where you live most of the time. Which of the following people live there with you? Grandmother

Response	6	8	10	12	Total	
No	81.0	79.8	84.8	81.8	81.7	
Yes	19.0	20.2	15.2	18.2	18.3	
N of Valid	774	827	631	490	2722	
N of Miss	0	0	0	0	0	

Table 16: Think of where you live most of the time. Which of the following people live there with you? Aunt

Response	6	8	10	12	Total
No	93.3	92.1	95.2	95.3	93.8
Yes	6.7	7.9	4.8	4.7	6.2
N of Valid	774	827	631	490	2722
N of Miss	0	0	0	0	0

Table 17: Think of where you live most of the time. Which of the following people live there with you? Father

Response	6	8	10	12	Total	
No	45.3	52.0	49.9	58.2	50.7	
Yes	54.7	48.0	50.1	41.8	49.3	
N of Valid	774	827	631	490	2722	
N of Miss	0	0	0	0	0	

Table 18: Think of where you live most of the time. Which of the following people live there with you? Stepfather

Response 6	8	10	12	Total	
No 82.9	81.9	80.2	82.9	82.0	
Yes 17.1	18.1	19.8	17.1	18.0	
N of Valid 774	827	631	490	2722	
N of Miss 0	0	0	0	0	

Table 19: Think of where you live most of the time. Which of the following people live there with you? Foster Father

Response	6	8	10	12	Total	
No	99.1	99.9	99.2	99.2	99.4	
Yes	0.9	0.1	8.0	8.0	0.6	
N of Valid	774	827	631	490	2722	
N of Miss	0	0	0	0	0	

Table 20: Think of where you live most of the time. Which of the following people live there with you? Grandfather

Response	6	8	10	12	Total
No	89.4	87.2	91.4	93.9	90.0
Yes	10.6	12.8	8.6	6.1	10.0
N of Valid	774	827	631	490	2722
N of Miss	0	0	0	0	0

Table 21: Think of where you live most of the time. Which of the following people live there with you? Uncle

Response	6	8	10	12	Total	
No	94.8	95.0	96.5	97.8	95.8	
Yes	5.2	5.0	3.5	2.2	4.2	
N of Valid	774	827	631	490	2722	
N of Miss	0	0	0	0	0	

Table 22: Think of where you live most of the time. Which of the following people live there with you? Other Adults

Response	6	8	10	12	Total
No	97.8	97.3	98.6	96.9	97.7
Yes	2.2	2.7	1.4	3.1	2.3
N of Valid	774	827	631	490	2722
N of Miss	0	0	0	0	0

Table 23: Think of where you live most of the time. Which of the following people live there with you? Brother(s)

Response	6	8	10	12	Total	
No	50.6	53.9	51.2	59.4	53.3	
Yes	49.4	46.1	48.8	40.6	46.7	
N of Valid	774	827	631	490	2722	
N of Miss	0	0	0	0	0	

Table 24: Think of where you live most of the time. Which of the following people live there with you? Stepbrother(s)

Response	6	8	10	12	Total
No	92.5	94.7	94.8	97.1	94.5
Yes	7.5	5.3	5.2	2.9	5.5
N of Valid	774	827	631	490	2722
N of Miss	0	0	0	0	0

Table 25: Think of where you live most of the time. Which of the following people live there with you? Sister(s)

Response	6	8	10	12	Total	
No	58.7	56.5	59.6	67.1	59.7	
Yes	41.3	43.5	40.4	32.9	40.3	
N of Valid	774	827	631	490	2722	
N of Miss	0	0	0	0	0	

Table 26: Think of where you live most of the time. Which of the following people live there with you? Stepsister(s)

Response	6	8	10	12	Total
No	94.3	95.3	94.8	98.2	95.4
Yes	5.7	4.7	5.2	1.8	4.6
N of Valid	774	827	631	490	2722
N of Miss	0	0	0	0	0

Table 27: Think of where you live most of the time. Which of the following people live there with you? Other Children

Response	6	8	10	12	Total
No	93.9	94.7	95.2	94.5	94.6
Yes	6.1	5.3	4.8	5.5	5.4
N of Valid	774	827	631	490	2722
N of Miss	0	0	0	0	0

Table 28: In my school, students have lots of chances to help decide things like class activities and rules.

Response 6	8	10	12	Total
NO! 17.4	13.6	16.4	19.6	16.4
no 35.1	34.2	32.1	39.0	34.8
yes 38.5	45.0	43.3	36.3	41.2
YES! 9.0	7.2	8.1	5.1	7.5
N of Valid 758	802	616	490	2666
N of Miss 22	29	18	7	76

Table 29: Teachers ask me to work on special classroom projects.

Response	6	8	10	12	Total	
NO!	13.2	10.1	9.5	9.3	10.7	
no	39.8	37.1	43.0	40.8	39.9	
yes	36.9	42.5	40.6	43.5	40.6	
YES!	10.1	10.3	6.9	6.4	8.7	
N of Valid	743	790	609	483	2625	
N of Miss	37	41	25	14	117	

Table 30: My teacher(s) notices when I am doing a good job and lets me know about it.

Response	6	8	10	12	Total		
NO!	5.1	6.2	6.5	4.9	5.7		
no	12.5	23.1	24.2	24.1	20.6		
yes	47.1	48.6	53.1	52.4	49.9		
YES!	35.3	22.2	16.3	18.6	23.8		
N of Valid	728	780	603	485	2596		
N of Miss	52	51	31	12	146		

Table 31: There are lots of chances for students in my school to get involved in sports, clubs, and other school activities outside of class.

Response	6	8	10	12	Total
NO!	3.9	3.6	2.9	4.1	3.6
no	12.9	7.5	6.8	8.8	9.1
yes	41.6	39.4	41.1	47.4	41.9
YES!	41.6	49.4	49.1	39.6	45.4
N of Valid	738	797	615	487	2637
N of Miss	42	34	19	10	105

Table 32: There are lots of chances for students in my school to talk with a teacher one-on-one.

Response	6	8	10	12	Total	
NO!	6.0	7.0	4.7	3.9	5.6	
no	13.1	19.3	21.1	22.5	18.5	
yes	44.3	46.3	50.3	49.5	47.3	
YES!	36.6	27.4	23.9	24.1	28.6	
N of Valid	749	797	616	485	2647	
N of Miss	31	34	18	12	95	

Table 33: I feel safe at my school.

Response	6	8	10	12	Total	
NO!	10.5	11.8	9.2	10.6	10.6	
no	15.1	19.9	23.2	20.9	19.5	
yes	40.4	50.4	52.1	53.0	48.5	
YES!	34.1	17.8	15.5	15.5	21.4	
N of Valid	743	797	608	483	2631	
N of Miss	37	34	26	14	111	

Table 34: The school lets my parents know when I have done something well.

Response	6	8	10	12	Total	
NO!	10.6	18.7	22.6	24.6	18.4	
no	30.9	42.1	46.3	47.0	40.8	
yes	35.6	28.4	24.9	21.5	28.4	
YES!	22.9	10.8	6.2	6.8	12.5	
N of Valid	752	796	611	483	2642	
N of Miss	28	35	23	14	100	

Table 35: My teachers praise me when I work hard in school.

Response	6	8	10	12	Total	
NO!	12.4	15.5	13.8	14.6	14.1	
no	32.8	39.2	39.4	40.6	37.7	
yes	36.7	36.2	38.1	35.6	36.7	
YES!	18.1	9.1	8.7	9.2	11.6	
N of Valid	728	789	609	478	2604	
N of Miss	52	42	25	19	138	

Table 36: Are your school grades better than the grades of most students in your class?

Response	6	8	10	12	Total	
NO!	8.2	7.4	6.4	4.3	6.8	
no	27.6	26.8	25.2	27.0	26.6	
yes	43.9	49.0	50.0	50.0	48.0	
YES!	20.3	16.8	18.5	18.7	18.5	
N of Valid	729	796	612	486	2623	
N of Miss	51	35	22	11	119	

Table 37: I have lots of chances to be part of class discussions or activities.

Response	6	8	10	12	Total	
NO!	5.6	4.7	3.6	2.5	4.3	
no	16.9	17.0	14.6	21.7	17.2	
yes	45.5	56.2	62.1	59.4	55.1	
YES!	32.0	22.1	19.7	16.5	23.3	
N of Valid	747	795	610	480	2632	
N of Miss	33	36	24	17	110	

Table 38: Now thinking back over the past year in school, how often did you: enjoy being in school?

Response	6	8	10	12	Total	
Never	8.9	8.8	10.7	13.6	10.2	
Seldom	15.8	20.8	18.4	20.6	18.8	
Sometimes	36.4	37.4	43.0	40.8	39.0	
Often	21.8	20.8	21.7	19.2	21.0	
Almost always	17.0	12.2	6.1	5.8	11.0	
N of Valid	751	803	618	485	2657	
N of Miss	29	28	16	12	85	

Table 39: Now thinking back over the past year in school, how often did you: hate being in school?

Response	6	8	10	12	Total	
Never	13.1	6.4	3.3	3.1	7.0	
Seldom	26.8	20.6	19.1	13.3	20.7	
Sometimes	29.3	36.2	37.5	39.0	35.0	
Often	13.8	19.3	23.1	27.1	20.1	
Almost always	17.0	17.5	17.0	17.5	17.2	
N of Valid	740	796	606	480	2622	
N of Miss	40	35	28	17	120	

Table 40: Now thinking back over the past year in school, how often did you: try to do your best work in school?

Response	6	8	10	12	Total		
Never	0.8	0.9	0.5	0.6	0.7		
Seldom	1.3	1.4	2.8	2.3	1.8		
Sometimes	7.3	11.3	15.1	12.3	11.3		
Often	17.9	27.4	32.8	34.6	27.3		
Almost always	72.7	59.0	48.8	50.2	58.9		
N of Valid	754	802	615	486	2657		
N of Miss	26	29	19	11	85		

Table 41: How often do you feel that the school work you are assigned is meaningful and important?

Response	6	8	10	12	Total
Never	4.7	4.9	7.3	7.2	5.8
Seldom	7.6	17.3	21.5	20.4	16.1
Sometimes	27.5	36.6	39.2	42.6	35.7
Often	31.1	26.4	21.0	20.0	25.3
Almost always	29.1	14.8	10.9	9.9	17.1
N of Valid	752	803	613	486	2654
N of Miss	28	28	21	11	88

Table 42: Putting them all together, what were your grades like last year?

Response	6	8	10	12	Total
Mostly F's	1.5	1.0	1.0	0.4	1.0
Mostly D's	2.9	5.3	3.1	2.7	3.6
Mostly C's	15.3	20.9	18.5	21.3	18.8
Mostly B's	38.7	34.8	35.9	38.6	36.9
Mostly A's	41.5	38.0	41.5	37.0	39.6
N of Valid	751	793	615	484	2643
N of Miss	29	38	19	13	99

Table 43: How important do you think the things you are learning in school are going to be for your later life?

Response	6	8	10	12	Total	
Very important	51.1	26.2	14.1	12.7	28.0	
Quite important	23.5	24.5	19.2	15.6	21.4	
Fairly important	17.0	29.2	34.1	37.2	28.3	
Slightly important	6.3	16.5	26.8	27.4	18.0	
Not at all important	2.0	3.5	5.8	7.1	4.2	
N of Valid	757	804	619	481	2661	
N of Miss	23	27	15	16	81	

Table 44: During the LAST FOUR WEEKS how many whole days of school have you missed because you skipped or "cut"?

Response	6	8	10	12	Total
None	58.1	62.3	70.4	55.8	61.8
1	14.8	13.4	10.7	14.1	13.3
2	9.8	7.6	7.6	12.2	9.0
3	6.9	8.4	4.5	7.1	6.8
4-5	7.3	5.3	3.7	6.6	5.7
6-10	1.3	2.2	2.1	2.1	1.9
11 or more	1.8	0.7	1.0	2.1	1.4
N of Valid	757	806	619	482	2664
N of Miss	23	25	15	15	78

Table 45: What are the chances you would be seen as cool if you: smoked cigarettes?

Response	6	8	10	12	Total
No or very little chance	85.7	69.3	66.6	68.5	73.2
Little chance	7.0	13.3	17.0	14.8	12.6
Some chance	4.3	10.9	9.8	9.6	8.5
Pretty good chance	1.9	4.1	4.3	5.4	3.8
Very good chance	1.1	2.4	2.3	1.7	1.9
N of Valid	742	799	601	479	262
N of Miss	38	32	33	18	121

Table 46: What are the chances you would be seen as cool if you: worked hard at school?

Response	6	8	10	12	Total	
No or very little chance	8.3	9.0	10.8	10.2	9.4	
Little chance	8.3	13.7	15.5	15.7	12.9	
Some chance	13.1	23.0	22.7	24.8	20.5	
Pretty good chance	25.5	27.7	29.3	27.6	27.4	
Very good chance	44.8	26.6	21.7	21.7	29.7	
N of Valid	734	790	594	471	2589	
N of Miss	46	41	40	26	153	

Table 47: What are the chances you would be seen as cool if you: began drinking alcoholic beverages regularly, that is, at least once or twice a month?

Response	6	8	10	12	Total	
No or very little chance	82.7	62.4	49.3	47.5	62.4	
Little chance	8.1	14.2	15.2	16.6	13.1	
Some chance	4.8	12.3	16.6	17.2	12.1	
Pretty good chance	2.6	6.7	12.7	12.8	8.1	
Very good chance	1.9	4.3	6.2	5.9	4.4	
N of Valid	732	788	598	476	2594	
N of Miss	48	43	36	21	148	

Table 48: What are the chances you would be seen as cool if you: defended someone who was being bullied?

Response	6	8	10	12	Total		
No or very little chance	12.0	12.3	14.9	12.4	12.8		
Little chance	9.3	15.9	16.7	15.7	14.2		
Some chance	18.0	23.6	27.7	27.7	23.7		
Pretty good chance	22.7	24.3	24.0	27.5	24.4		
Very good chance	38.1	23.9	16.7	16.8	25.0		
N of Valid	735	794	599	477	2605		
N of Miss	45	37	35	20	137		

Table 49: What are the chances you would be seen as cool if you: smoked marijuana?

Response	6	8	10	12	Total
No or very little chance	87.7	61.0	49.4	45.2	63.0
Little chance	4.3	11.3	12.1	13.2	9.9
Some chance	3.5	8.7	11.4	14.9	9.0
Pretty good chance	1.9	8.0	14.3	12.2	8.5
Very good chance	2.6	11.0	12.8	14.5	9.7
N of Valid	740	790	603	476	2609
N of Miss	40	41	31	21	133

Table 50: What are the chances you would be seen as cool if you: carried a handgun?

Response	6	8	10	12	Total		
No or very little chance	76.9	65.1	67.7	66.9	69.4		
Little chance	9.5	12.8	12.8	14.7	12.2		
Some chance	4.6	7.7	8.0	8.8	7.1		
Pretty good chance	2.7	7.2	6.8	5.5	5.5		
Very good chance	6.2	7.2	4.7	4.0	5.8		
N of Valid	737	794	601	475	2607		
N of Miss	43	37	33	22	135		

Table 51: What are the chances you would be seen as cool if you: used e-cigarettes, e-cigars or e-hookahs (vaping)?

Response	6	8	10	12	Total
No or very little chance	85.0	58.5	48.9	46.9	61.6
Little chance	4.8	12.1	9.8	12.2	9.5
Some chance	5.2	10.2	13.6	15.2	10.5
Pretty good chance	2.2	9.3	14.1	12.6	9.0
Very good chance	2.9	9.9	13.5	13.1	9.3
N of Valid	731	785	601	475	2592
N of Miss	49	46	33	22	150

Table 52: What are the chances you would be seen as cool if you: bullied someone or cyber bullied someone?

Response	6	8	10	12	Total	
No or very little chance	85.0	58.5	48.9	46.9	61.6	
Little chance	4.8	12.1	9.8	12.2	9.5	
Some chance	5.2	10.2	13.6	15.2	10.5	
Pretty good chance	2.2	9.3	14.1	12.6	9.0	
Very good chance	2.9	9.9	13.5	13.1	9.3	
N of Valid	731	785	601	475	2592	
N of Miss	49	46	33	22	150	

Table 53: Think of your four best friends (the friends you feel closest to). In the past year (12 months), how many of your best friends have: participated in clubs, organizations or activities at school?

Response	6	8	10	12	Total	
0	21.1	14.2	12.7	15.2	16.0	
1	16.7	10.6	9.8	14.6	12.9	
2	19.3	18.2	19.3	17.3	18.6	
3	13.1	17.4	16.8	16.7	15.9	
4	29.8	39.6	41.3	36.3	36.6	
N of Valid	735	791	600	474	2600	
N of Miss	45	40	34	23	142	

Table 54: Think of your four best friends (the friends you feel closest to). In the past year (12 months), how many of your best friends have: smoked cigarettes?

Response	6	8	10	12	Total
0	93.6	81.6	68.8	61.6	78.5
1	3.6	10.4	12.4	15.7	9.9
2	1.2	4.6	10.6	10.9	6.2
3	0.4	1.7	4.3	4.4	2.4
4	1.1	1.7	3.9	7.4	3.
N of Valid	724	778	587	458	25
N of Miss	56	53	47	39	195

Table 55: Think of your four best friends (the friends you feel closest to). In the past year (12 months), how many of your best friends have: tried beer, wine or hard liquor (for example, vodka, whiskey, or gin) when their parents didn't know about it?

Response	6	8	10	12	Total	
0	88.1	62.2	46.2	37.0	61.3	
1	6.7	16.5	13.7	16.3	13.0	
2	1.8	8.1	12.0	15.0	8.5	
3	1.4	6.1	10.7	10.6	6.6	
4	2.0	7.1	17.4	21.1	10.6	
N of Valid	733	789	599	473	2594	
N of Miss	47	42	35	24	148	

Table 56: Think of your four best friends (the friends you feel closest to). In the past year (12 months), how many of your best friends have: used e-cigarettes, e-cigars, or e-hookahs?

Response	6	8	10	12	Total
0	93.9	73.9	57.2	54.1	72.1
1	4.4	11.0	13.1	14.2	10.2
2	1.1	6.2	9.5	11.2	6.4
3	0.3	3.9	9.2	8.0	4.
4	0.4	5.1	11.0	12.5	
N of Valid	734	792	601	473	
N of Miss	46	39	33	24	

Table 57: Think of your four best friends (the friends you feel closest to). In the past year (12 months), how many of your best friends have: used marijuana?

Response	6	8	10	12	Total
0	96.2	77.3	59.7	45.8	72.8
1	2.7	9.6	12.7	16.2	9.6
2	0.4	6.2	10.9	13.3	6.9
3	0.1	2.0	5.7	7.4	3.3
4	0.5	4.8	11.0	17.3	7
N of Valid	730	788	598	474	2
N of Miss	50	43	36	23	

Table 58: Think of your four best friends (the friends you feel closest to). In the past year (12 months), how many of your best friends have: used prescription drugs or non-prescription drugs for the purpose of getting high?

Response	6	8	10	12	Total
0	96.9	87.1	81.4	77.9	86.9
1	1.8	6.2	10.0	10.2	6.6
2	8.0	3.2	4.5	6.2	3.4
3	0.3	1.5	1.3	1.3	1.1
4	0.3	2.0	2.7	4.5	2.1
N of Valid	735	788	598	471	2592
N of Miss	45	43	36	26	150

Table 59: Think of your four best friends (the friends you feel closest to). In the past year (12 months), how many of your best friends have: used synthetic marijuana (K2, spice) or bath salts?

Response	6	8	10	12	Total
0	98.9	95.2	94.7	90.1	95.2
1	0.4	2.8	2.5	5.1	2
2	0.1	8.0	2.0	2.7	
3	0.1	0.6	0.5	0.2	
4	0.4	0.6	0.3	1.9	
N of Valid	730	788	602	473	
N of Miss	50	43	32	24	

Table 60: Think of your four best friends (the friends you feel closest to). In the past year (12 months), how many of your best friends have: used LSD, cocaine, amphetamines, or other illegal drugs?

Response	6	8	10	12	Total
0	98.5	94.3	91.7	89.2	93.9
1	0.6	2.9	5.1	4.7	3
2	0.3	0.9	2.5	3.2	
3	0.3	1.1	0.2	1.9	
4	0.4	8.0	0.5	1.1	
N of Valid	727	791	602	472	
N of Miss	53	40	32	25	

Table 61: Think of your four best friends (the friends you feel closest to). In the past year (12 months), how many of your best friends have: been bullied?

Response	6	8	10	12	Total	
0	34.8	39.7	51.3	63.1	45.2	
1	25.1	24.3	17.2	12.1	20.7	
2	18.0	16.4	13.9	10.6	15.2	
3	7.1	8.2	6.3	4.2	6.7	
4	14.9	11.4	11.4	10.0	12.1	
N of Valid	732	791	599	471	2593	
N of Miss	48	40	35	26	149	

Table 62: Think of your four best friends (the friends you feel closest to). In the past year (12 months), how many of your best friends have: been suspended from school?

Response	6	8	10	12	Total	
0	63.4	55.0	63.6	66.2	61.4	
1	20.2	17.8	19.1	15.9	18.4	
2	6.1	12.9	9.3	9.1	9.5	
3	4.5	5.2	3.8	3.8	4.4	
4	5.7	9.0	4.2	5.1	6.2	
N of Valid	733	785	601	473	2592	
N of Miss	47	46	33	24	150	

Table 63: Think of your four best friends (the friends you feel closest to). In the past year (12 months), how many of your best friends have: carried a handgun?

Response	6	8	10	12	Total
0	91.5	86.7	88.5	90.5	89.2
1	4.5	5.4	5.3	3.8	4.9
2	1.0	2.9	2.7	1.9	2.1
3	1.0	2.2	1.3	1.3	1.
4	2.1	2.8	2.2	2.5	
N of Valid	729	790	601	472	
N of Miss	51	41	33	25	

Table 64: Think of your four best friends (the friends you feel closest to). In the past year (12 months), how many of your best friends have: sold illegal drugs?

Response	6	8	10	12	Total
0	98.8	92.2	89.2	84.8	92.0
1	0.4	4.8	7.0	6.6	4.4
2	0.1	0.9	2.2	4.7	1.7
3	0.6	0.5	0.7	1.5	0.7
4	0.1	1.5	1.0	2.4	1.2
N of Valid	727	785	600	467	2579
N of Miss	53	46	34	30	163

Table 65: Think of your four best friends (the friends you feel closest to). In the past year (12 months), how many of your best friends have: regularly attended religious services?

Response	6	8	10	12	Total	
0	45.4	30.3	25.5	30.4	33.4	
1	8.5	10.8	14.6	16.8	12.1	
2	9.0	12.8	16.1	18.5	13.6	
3	11.4	15.0	16.4	14.0	14.1	
4	25.7	31.1	27.5	20.4	26.8	
N of Valid	720	779	597	471	2567	
N of Miss	60	52	37	26	175	

Table 66: Think of your four best friends (the friends you feel closest to). In the past year (12 months), how many of your best friends have: stolen or tried to steal a motor vehicle such as a car or motorcycle?

Response	6	8	10	12	Total
0	97.8	93.1	93.4	94.9	94.8
1	1.2	4.4	4.0	3.4	3
2	0.4	1.4	1.9	1.1	
3	0.0	0.3	0.2	0.0	
4	0.6	0.9	0.5	0.6	
N of Valid	723	781	594	471	
N of Miss	57	50	40	26	

Table 67: Think of your four best friends (the friends you feel closest to). In the past year (12 months), how many of your best friends have: been arrested?

Response	6	8	10	12	Total
0	97.0	86.6	88.0	88.1	90.1
1	1.9	7.3	8.2	5.9	5.8
2	0.3	3.4	2.2	3.8	2.3
3	0.3	1.1	0.7	1.3	0.8
4	0.6	1.5	1.0	8.0	:
N of Valid	727	791	599	472	
N of Miss	53	40	35	25	

Table 68: Think of your four best friends (the friends you feel closest to). In the past year (12 months), how many of your best friends have: dropped out of school?

Response	6	8	10	12	Total
0	97.8	95.7	94.2	90.2	94.9
1	1.7	2.3	4.0	6.6	3.3
2	0.3	8.0	1.0	2.5	1.0
3	0.1	0.5	0.2	0.4	0.3
4	0.1	8.0	0.7	0.2	0.5
N of Valid	726	789	601	471	2587
N of Miss	54	42	33	26	155

Table 69: Think of your four best friends (the friends you feel closest to). In the past year (12 months), how many of your best friends have: been members of a gang?

Response	6	8	10	12	Total
0	90.5	80.8	83.3	85.6	85.0
1	5.1	7.6	8.0	7.2	6.
2	1.5	2.9	3.3	1.7	
3	0.6	2.8	1.2	1.7	
4	2.3	5.9	4.2	3.8	
N of Valid	726	791	598	473	
N of Miss	54	40	36	24	

Table 70: How old were you when you first: smoked marijuana?

Response	6	8	10	12	Total
Never	98.2	89.0	75.8	63.4	83.8
10 or younger	0.4	2.0	1.0	1.7	1.3
11	1.1	1.6	1.3	1.1	1.3
12	0.3	2.7	2.3	3.0	2.0
13	0.0	3.8	5.0	4.9	3.
14	0.0	0.8	6.7	4.9	2
15	0.0	0.1	6.5	7.0	
16	0.0	0.0	1.3	7.4	
17 or older	0.0	0.0	0.0	6.8	
N of Valid	724	790	600	473	
N of Miss	56	41	34	24	

Table 71: How old were you when you first: smoked a cigarette, even just a puff?

Response	6	8	10	12	Total
Never	91.2	82.5	74.3	65.2	80.0
10 or younger	5.9	6.9	7.4	6.1	6.6
11	2.2	3.6	2.1	3.7	2.
12	0.6	3.7	4.5	3.1	2
13	0.0	2.7	3.9	4.4	
14	0.0	0.5	3.9	4.6	
15	0.0	0.1	3.4	3.5	
16	0.0	0.0	0.5	6.8	
17 or older	0.1	0.0	0.0	2.6	
N of Valid	717	781	584	457	
N of Miss	63	50	50	40	

Table 72: How old were you when you first: had more than a sip or two of beer, wine or hard liquor (for example, vodka, whiskey, or gin)?

Response	6	8	10	12	Total	
Never	84.3	64.4	51.8	41.0	62.8	
10 or younger	9.5	12.4	8.4	5.8	9.4	
11	4.8	5.7	3.5	2.1	4.3	
12	1.0	7.7	5.4	5.3	4.8	
13	0.3	7.7	6.5	6.0	5.0	
14	0.0	1.8	10.9	8.8	4.6	
15	0.0	0.3	11.5	9.2	4.4	
16	0.0	0.0	1.8	12.8	2.7	
17 or older	0.1	0.1	0.2	9.0	1.7	
N of Valid	726	792	598	468	2584	
N of Miss	54	39	36	29	158	

Table 73: How old were you when you first: began drinking alcoholic beverages regularly, that is, at least once or twice a month?

Response	6	8	10	12	Total
Never	98.1	93.8	83.8	73.9	89.1
10 or younger	0.7	1.1	0.5	0.0	0.7
11	0.7	1.1	0.2	0.6	0.7
12	0.3	1.3	8.0	1.9	1.
13	0.3	1.9	1.8	2.3	1
14	0.0	0.5	4.3	3.0	
15	0.0	0.0	7.7	3.4	
16	0.0	0.0	8.0	8.3	
17 or older	0.0	0.3	0.0	6.6	
N of Valid	728	788	598	471	
N of Miss	52	43	36	26	

Table 74: How old were you when you first: used Pegaramide (peg, Peggy)?

Response	6	8	10	12	Total	
Never	100.0	100.0	100.0	100.0	100.0	
10 or younger	0.0	0.0	0.0	0.0	0.0	
11	0.0	0.0	0.0	0.0	0.0	
12	0.0	0.0	0.0	0.0	0.0	
13	0.0	0.0	0.0	0.0	0.0	
14	0.0	0.0	0.0	0.0	0.0	
15	0.0	0.0	0.0	0.0	0.0	
16	0.0	0.0	0.0	0.0	0.0	
17 or older	0.0	0.0	0.0	0.0	0.0	
N of Valid	717	786	597	473	2573	
N of Miss	63	45	37	24	169	

Table 75: How old were you when you first: got suspended from school?

Response	6	8	10	12	Total
Never	79.7	72.2	73.8	66.3	73.6
10 or younger	14.0	10.9	8.2	8.3	10.7
11	4.6	5.2	3.3	3.4	4.3
12	1.7	5.3	2.2	3.6	3.3
13	0.0	4.7	3.8	4.9	3.2
14	0.0	1.5	5.5	2.8	2.2
15	0.1	0.0	2.8	5.1	1.6
16	0.0	0.0	0.2	4.0	0.8
17 or older	0.0	0.1	0.2	1.7	0.
N of Valid	724	787	599	472	258
N of Miss	56	44	35	25	1

Table 76: How old were you when you first: got arrested?

Response	6	8	10	12	Total
Never	99.2	95.0	93.8	92.4	95.4
10 or younger	0.4	0.5	0.3	0.6	0.5
11	0.4	8.0	0.0	0.2	0.4
12	0.0	8.0	1.0	0.6	0.6
13	0.0	1.4	0.7	0.6	0.7
14	0.0	1.1	2.2	1.1	1.0
15	0.0	0.3	2.0	1.7	0.9
16	0.0	0.0	0.0	2.1	0.4
17 or older	0.0	0.1	0.0	0.6	0.2
N of Valid	725	787	598	472	2582
N of Miss	55	44	36	25	160

Table 77: How old were you when you first: carried a handgun?

Response	6	8	10	12	Total
Never	92.5	90.2	92.3	90.6	91.4
10 or younger	2.8	1.9	1.5	1.1	1.9
11	3.3	1.5	1.0	1.1	1.8
12	1.1	2.5	0.7	1.3	1.5
13	0.0	2.3	1.2	0.6	1.1
14	0.0	1.3	1.3	1.3	0.9
15	0.0	0.1	1.0	1.5	0.
16	0.0	0.0	0.8	1.3	0
17 or older	0.3	0.1	0.2	1.3	
N of Valid	724	787	596	468	2
N of Miss	56	44	38	29	

Table 78: How old were you when you first: used e-cigarettes, e-cigars, or e-hookahs (vaping)?

Response	6	8	10	12	Total	
Never	95.9	82.6	69.9	68.7	80.9	
10 or younger	1.2	1.8	0.3	0.2	1.0	
11	2.3	3.3	1.5	0.6	2.1	
12	0.6	3.7	2.8	1.9	2.3	
13	0.0	7.1	4.0	3.2	3.7	
14	0.0	1.3	6.7	4.0	2.7	
15	0.0	0.1	13.5	5.1	4.1	
16	0.0	0.0	1.2	9.5	2.0	
17 or older	0.0	0.1	0.0	6.8	1.3	
N of Valid	725	788	599	473	2585	
N of Miss	55	43	35	24	157	

Table 79: How old were you when you first: belonged to a gang?

Response	6	8	10	12	Total
Never	95.0	93.0	95.3	94.3	94.3
10 or younger	2.1	1.9	0.7	0.8	1.5
11	2.5	8.0	0.2	0.2	1.0
12	0.4	1.4	0.3	0.4	0.
13	0.0	2.0	0.7	0.6	C
14	0.0	0.6	8.0	0.6	
15	0.0	0.1	1.5	0.6	
16	0.0	0.0	0.3	1.3	
17 or older	0.0	0.1	0.2	1.1	
N of Valid	726	784	599	471	
N of Miss	54	47	35	26	

Table 80: How old were you when you first: used prescription drugs not prescribed to you?

Response	6	8	10	12	Total
Never	97.5	92.4	91.2	83.9	92.0
10 or younger	1.5	1.5	1.0	1.9	1.5
11	0.8	1.0	0.7	8.0	0.8
12	0.0	2.4	0.7	0.6	1.0
13	0.0	2.0	1.3	1.3	1.2
14	0.0	0.5	3.3	2.5	1.4
15	0.0	0.1	1.5	3.8	1.1
16	0.0	0.0	0.3	3.2	0.7
17 or older	0.1	0.0	0.0	1.9	0.4
N of Valid	728	789	599	473	2589
N of Miss	52	42	35	24	153

Table 81: How wrong do you think it is for someone your age to: take a handgun to school?

Response	6	8	10	12	Total
Very wrong	92.4	86.1	85.1	87.4	87.9
Wrong	5.0	9.3	10.4	8.8	8.3
A little bit wrong	1.8	4.1	3.5	2.7	3.1
Not at all wrong	0.8	0.5	1.0	1.1	0.8
N of Valid	727	797	605	475	2604
N of Miss	53	34	29	22	138

Table 82: How wrong do you think it is for someone your age to: steal anything?

Response	6	8	10	12	Total		
Very wrong	71.6	58.6	62.8	67.9	64.9		
Wrong	24.4	32.1	29.2	23.7	27.7		
A little bit wrong	3.1	7.4	7.2	7.0	6.1		
Not at all wrong	1.0	1.8	8.0	1.5	1.3		
N of Valid	721	781	596	473	2571		
N of Miss	59	50	38	24	171		

Table 83: How wrong do you think it is for someone your age to: pick a fight with someone?

Response	6	8	10	12	Total	
Very wrong	52.8	40.2	44.4	56.4	47.6	
Wrong	32.5	34.1	36.4	28.5	33.2	
A little bit wrong	12.4	21.6	17.0	11.8	16.2	
Not at all wrong	2.3	4.2	2.2	3.2	3.0	
N of Valid	724	792	601	473	2590	
N of Miss	56	39	33	24	152	

Table 84: How wrong do you think it is for someone your age to: attack someone with the idea of seriously hurting them?

Response	6	8	10	12	Total
Very wrong	87.0	75.8	74.4	74.3	78.3
Wrong	8.6	14.9	17.4	16.7	14.0
A little bit wrong	1.8	7.1	6.5	7.2	5.5
Not at all wrong	2.6	2.3	1.7	1.9	2.2
N of Valid	723	792	602	474	259
N of Miss	57	39	32	23	151

Table 85: How wrong do you think it is for someone your age to: stay away from school all day when their parents think they are at school?

Response	8	10	12	Total
Very wrong 79.	58.5	55.0	59.8	63.7
Wrong 15.3	28.9	31.5	22.8	24.7
A little bit wrong 4.:	10.0	11.6	12.9	9.3
Not at all wrong 1.0	2.7	2.0	4.4	2.4
N of Valid 723	792	604	473	2592
N of Miss 5	39	30	24	150

Table 86: How wrong do you think it is for someone your age to: drink beer, wine or hard liquor (for example, vodka, whiskey, or gin) regularly?

Response	6	8	10	12	Total
Very wrong	89.9	68.8	52.7	47.8	67.1
Wrong	7.1	18.8	22.8	20.5	16.8
A little bit wrong	2.1	9.1	18.4	22.6	11.8
Not at all wrong	1.0	3.3	6.1	9.1	4.4
N of Valid	722	792	602	473	2589
N of Miss	58	39	32	24	153

Table 87: How wrong do you think it is for someone your age to: smoke cigarettes?

Response	6	8	10	12	Total	
Very wrong	90.7	76.4	63.6	60.2	74.4	
Wrong	7.1	15.3	22.0	20.4	15.5	
A little bit wrong	1.4	6.1	10.6	10.1	6.6	
Not at all wrong	0.8	2.3	3.8	9.3	3.5	
N of Valid	720	793	605	475	2593	
N of Miss	60	38	29	22	149	

Table 88: How wrong do you think it is for someone your age to: smoke marijuana?

Response	8	10	12	Total	
Very wrong 93.6	73.4	59.5	50.7	71.6	
Wrong 4.2	13.9	16.6	15.2	12.1	
A little bit wrong 1.4	7.1	14.0	16.3	8.8	
Not at all wrong 0.8	5.7	10.0	17.8	7.5	
N of Valid 719	792	602	473	2586	
N of Miss 61	39	32	24	156	

Table 89: How wrong do you think it is for someone your age to: use prescription drugs or non-prescription drugs for the purpose of getting high?

Response	6	8	10	12	Total
Very wrong	94.2	85.4	82.2	79.2	86.0
Wrong	3.9	10.0	12.6	13.7	9.6
A little bit wrong	1.1	2.9	3.3	5.1	2.9
Not at all wrong	0.8	1.6	1.8	2.1	1.5
N of Valid	723	789	602	475	2589
N of Miss	57	42	32	22	153

Table 90: How wrong do you think it is for someone your age to: use synthetic marijuana (K2, spice) or bath salts?

Response	6	8	10	12	Total
Very wrong	94.6	89.1	89.7	89.1	90.8
Wrong	3.5	8.1	8.1	8.0	6.8
A little bit wrong	0.8	2.2	1.0	2.3	1.5
Not at all wrong	1.1	0.6	1.2	0.6	0.9
N of Valid	721	787	604	475	2587
N of Miss	59	44	30	22	155

Table 91: How wrong do you think it is for someone your age to: use LSD, cocaine, amphetamines or another illegal drug?

Response	6	8	10	12	Total
Very wrong	97.1	92.0	90.7	87.9	92.4
Wrong	1.9	6.8	6.6	7.2	5.5
A little bit wrong	0.3	1.1	1.8	3.8	1.6
Not at all wrong	0.7	0.1	0.8	1.1	(
N of Valid	720	785	602	473	
N of Miss	60	46	32	24	

Table 92: How wrong do you think it is for someone your age to: use e-cigarettes, e-cigars or e-hookahs (vaping)?

Response	6	8	10	12	Total	
Very wrong	89.8	65.8	54.5	52.1	67.4	
Wrong	6.5	15.1	14.1	14.7	12.4	
A little bit wrong	2.0	11.4	19.0	14.7	11.2	
Not at all wrong	1.7	7.6	12.3	18.6	9.1	
N of Valid	708	773	594	463	2538	
N of Miss	72	58	40	34	204	

Table 93: At school during the past 12 months, did you receive help from the resource teacher, speech therapist or other special education teacher?

Response	6	8	10	12	Total	
No	0.0	0.0	0.0	0.0	0.0	
Yes	0.0	0.0	0.0	0.0	0.0	
N of Valid	0	0	0	0	0	
N of Miss	0	0	0	0	0	

Table 94: How many times in the past year (12 months) have you: been suspended from school?

Response	6	8	10	12	Total
Never	85.4	82.7	87.1	87.6	85.4
1 to 2 times	10.8	13.3	10.4	9.3	11.2
3 to 5 times	2.6	3.0	1.2	2.1	2.3
6 to 9 times	0.7	8.0	0.5	0.4	0
10+ times	0.6	0.3	0.8	0.6	
N of Valid	724	790	607	474	:
N of Miss	56	41	27	23	

Table 95: How many times in the past year (12 months) have you: carried a handgun?

Response	6	8	10	12	Total
Never	93.4	92.2	93.4	93.9	93.1
1 to 2 times	3.4	4.2	3.0	2.8	3.4
3 to 5 times	1.4	1.4	1.5	1.1	1.4
6 to 9 times	0.7	0.6	0.5	0.4	0.6
10+ times	1.1	1.5	1.7	1.9	1.5
N of Valid	726	786	602	472	2586
N of Miss	54	45	32	25	156

Table 96: How many times in the past year (12 months) have you: sold illegal drugs?

Response	6	8	10	12	Total
Never	99.7	98.3	97.4	92.6	97.4
1 to 2 times	0.1	1.1	1.7	3.8	1.5
3 to 5 times	0.1	0.0	0.3	1.1	0.3
6 to 9 times	0.0	0.0	0.5	0.2	0.2
10+ times	0.0	0.5	0.2	2.3	0.6
N of Valid	722	787	605	471	2585
N of Miss	58	44	29	26	157

Table 97: How many times in the past year (12 months) have you: stolen or tried to steal a motor vehicle such as a car or motorcycle?

Response	6	8	10	12	Total
Never	98.9	97.6	98.8	98.3	98.4
1 to 2 times	0.6	1.5	1.0	1.1	1.0
3 to 5 times	0.0	0.6	0.2	0.4	0.3
6 to 9 times	0.4	0.1	0.0	0.0	0.2
10+ times	0.1	0.1	0.0	0.2	0.1
N of Valid	723	784	604	470	2581
N of Miss	57	47	30	27	161

Table 98: How many times in the past year (12 months) have you: participated in clubs, organizations or activities at school?

Response	6	8	10	12	Total	
Never	42.8	39.5	37.2	39.5	39.9	
1 to 2 times	29.1	20.9	14.5	13.9	20.4	
3 to 5 times	11.8	15.4	15.7	13.9	14.2	
6 to 9 times	3.9	5.6	7.4	7.0	5.8	
10+ times	12.5	18.7	25.1	25.7	19.7	
N of Valid	722	788	605	474	2589	
N of Miss	58	43	29	23	153	

Table 99: How many times in the past year (12 months) have you: been arrested?

Response	6	8	10	12	Total
Never	98.9	96.8	96.2	96.4	97.2
1 to 2 times	1.0	2.3	3.3	3.0	2.3
3 to 5 times	0.0	0.6	0.5	0.2	0.3
6 to 9 times	0.1	0.3	0.0	0.2	0.2
10+ times	0.0	0.0	0.0	0.2	0.
N of Valid	725	787	602	471	25
N of Miss	55	44	32	26	1

Table 100: How many times in the past year (12 months) have you: attacked someone with the idea of seriously hurting them?

Response	6	8	10	12	Total
Never	92.8	89.7	91.9	92.6	91.6
1 to 2 times	5.4	6.7	6.8	5.9	6
3 to 5 times	1.0	1.9	8.0	1.5	
6 to 9 times	0.1	1.0	0.0	0.0	
10+ times	0.7	0.6	0.5	0.0	
N of Valid	724	789	602	472	
N of Miss	56	42	32	25	

Table 101: How many times in the past year (12 months) have you: been drunk or high at school?

Response	6	8	10	12	Total
Never	99.0	93.9	91.1	85.2	93.1
1 to 2 times	1.0	3.8	3.8	6.1	3.4
3 to 5 times	0.0	0.9	2.5	3.2	1.4
6 to 9 times	0.0	8.0	1.0	2.3	0.9
10+ times	0.0	0.6	1.7	3.2	1.2
N of Valid	727	790	606	474	2597
N of Miss	53	41	28	23	145

Table 102: How many times in the past year (12 months) have you: taken a handgun to school?

Response	6	8	10	12	Total
Never	99.3	99.2	99.8	99.2	99.4
1 to 2 times	0.4	0.5	0.2	0.6	0.4
3 to 5 times	0.0	0.3	0.0	0.0	0.1
6 to 9 times	0.0	0.0	0.0	0.2	0.0
10+ times	0.3	0.0	0.0	0.0	0.1
N of Valid	725	785	605	473	2588
N of Miss	55	46	29	24	15

Table 103: How many times in the past year (12 months) have you: used e-cigarettes, e-cigars, or e-hookahs (vaping)?

Response	6	8	10	12	Total
Never	99.3	99.2	99.8	99.2	99.4
1 to 2 times	0.4	0.5	0.2	0.6	0.4
3 to 5 times	0.0	0.3	0.0	0.0	0.1
6 to 9 times	0.0	0.0	0.0	0.2	0.0
10+ times	0.3	0.0	0.0	0.0	0.1
N of Valid	725	785	605	473	2588
N of Miss	55	46	29	24	154

Table 104: Are you currently on probation, or assigned a probation officer with Juvenile Court?

Response	6	8	10	12	Total	
No	97.9	97.0	96.3	95.6	96.8	
Yes	2.1	3.0	3.7	4.4	3.2	
N of Valid	711	759	572	452	2494	
N of Miss	69	72	62	45	248	

Table 105: Have you ever belonged to a gang?

Response	6	8	10	12	Total
No	93.1	89.8	90.7	90.1	91.0
No, but would like to	0.7	2.2	3.2	2.1	2.0
Yes, in the past	3.6	3.5	3.2	2.8	3.3
Yes, belong now	2.1	3.7	3.0	4.7	3.3
Yes, but would like to get out	0.6	0.8	0.0	0.2	0.4
N of Valid	726	776	600	467	2569
N of Miss	54	55	34	30	173

Table 106: If you have ever belonged to a gang, did that gang have a name?

Response	6	8	10	12	Total	
No	14.4	14.9	17.9	20.9	16.6	
Yes	6.7	7.1	5.1	7.9	6.7	
I have never belonged to a gang	78.9	78.0	76.9	71.2	76.8	
N of Valid	721	777	602	469	2569	
N of Miss	59	54	32	28	173	

Table 107: You are at a party at someone's house, and one of your friends offers you a drink containing alcohol. What would you say or do?

Response	6	8	10	12	Total	
Drink it	4.5	15.9	28.5	34.7	19.1	
Tell your friend, 'No thanks, I don't drink'	46.3	40.7	29.7	24.1	36.7	
and suggest that you and your friend go						
and do something else						
Just say, 'No thanks' and walk away	31.8	30.1	31.4	35.3	31.8	
Make up a good excuse, tell your friend	17.4	13.3	10.4	5.9	12.4	
you had something else to do, and leave						
N of Valid	730	781	606	473	2590	
N of Miss	50	50	28	24	152	

Table 108: How often do you attend religious services or activities?

Response	6	8	10	12	Total	
Never	22.0	12.3	13.6	11.9	15.2	
Rarely	18.4	18.1	19.5	25.4	19.9	
1-2 Times a Month	12.3	15.7	15.5	16.9	14.9	
About Once a Week or More	47.4	53.9	51.4	45.8	50.0	
N of Valid	718	778	605	472	2573	
N of Miss	62	53	29	25	169	

Table 109: I think sometimes it's okay to cheat at school.

Response	6	8	10	12	Total
NO!	63.8	33.5	21.3	19.9	36.7
no	27.5	36.7	34.0	34.5	33.1
yes	7.5	24.2	35.3	34.9	24.1
YES!	1.2	5.5	9.3	10.8	6.2
N of Valid	721	776	600	473	2570
N of Miss	59	55	34	24	172

Table 110: It is important to think before you act.

Response	6	8	10	12	Total	
NO!	3.8	4.7	3.2	2.3	3.7	
no	1.7	4.3	3.4	2.3	3.0	
yes	22.7	35.5	32.7	31.4	30.5	
YES!	71.8	55.5	60.8	63.9	62.9	
N of Valid	714	761	597	471	2543	
N of Miss	66	70	37	26	199	

Table 111: Sometimes I think that life is not worth it.

Response	6	8	10	12	Total	
NO!	51.7	43.3	36.3	39.4	43.3	
no	19.2	20.0	24.6	26.8	22.1	
yes	19.8	22.4	27.6	23.2	23.0	
YES!	9.3	14.4	11.5	10.6	11.6	
N of Valid	708	765	598	470	2541	
N of Miss	72	66	36	27	201	

Table 112: At times I think I am no good at all.

Response	6	8	10	12	Total	
NO!	37.0	29.3	25.5	27.0	30.1	
no	20.3	23.3	23.5	27.4	23.3	
yes	29.6	30.2	36.9	32.8	32.1	
YES!	13.1	17.1	14.0	12.8	14.5	
N of Valid	709	767	599	470	2545	
N of Miss	71	64	35	27	197	

Table 113: All in all, I am inclined to think that I am a failure.

Response	6	8	10	12	Total	
NO!	54.8	44.0	38.9	41.3	45.3	
no	22.2	27.8	29.5	34.0	27.8	
yes	15.3	17.2	22.3	16.2	17.7	
YES!	7.7	11.0	9.2	8.5	9.2	
N of Valid	704	762	596	470	2532	
N of Miss	76	69	38	27	210	

Table 114: In the past year, have you felt depressed or sad MOST days, even if you felt okay sometimes?

Response	6	8	10	12	Total	
NO!	32.8	29.7	28.7	25.8	29.6	
no	16.7	19.8	18.2	19.7	18.5	
yes	32.1	27.1	30.4	31.5	30.1	
YES!	18.5	23.3	22.7	23.0	21.8	
N of Valid	708	767	599	473	2547	
N of Miss	72	64	35	24	195	

Table 115: It is all right to beat up people if they start the fight.

Response	6	8	10	12	Total	
NO!	43.5	28.9	24.8	25.6	31.4	
no	18.7	19.9	20.6	20.1	19.8	
yes	19.4	24.3	26.0	25.6	23.6	
YES!	18.3	26.8	28.6	28.6	25.2	
N of Valid	710	768	597	472	2547	
N of Miss	70	63	37	25	195	

Table 116: I think it is okay to take something without asking if you can get away with it.

Response	6	8	10	12	Total	
NO!	80.8	61.6	57.3	63.5	66.3	
no	16.2	31.3	35.6	29.5	27.8	
yes	2.1	5.0	5.6	5.8	4.5	
YES!	0.8	2.1	1.5	1.3	1.5	
N of Valid	708	764	593	468	2533	
N of Miss	72	67	41	29	209	

Table 117: Where do you get the most information about living a drug and alcohol free life? Parents/guardians

Response	6	8	10	12	Total
All the time	59.3	58.1	50.1	48.0	54.7
Most	16.5	16.7	22.4	20.3	18.7
Some	9.1	14.3	14.8	18.3	13.8
Very little	15.1	10.9	12.6	13.4	12.9
N of Valid	690	762	593	469	2514
N of Miss	90	69	41	28	228

Table 118: Where do you get the most information about living a drug and alcohol free life? Friends

Response	6	8	10	12	Total	
All the time	23.4	19.0	14.2	12.7	17.9	
Most	14.5	19.1	16.5	16.3	16.7	
Some	20.0	24.5	27.3	26.7	24.3	
Very little	42.0	37.4	42.0	44.3	41.1	
N of Valid	674	743	583	465	2465	
N of Miss	106	88	51	32	277	

Table 119: Where do you get the most information about living a drug and alcohol free life? Family members

Response	6	8	10	12	Total	
All the time	53.0	47.6	39.8	36.1	45.1	
Most	18.6	20.0	23.3	20.4	20.5	
Some	13.8	17.4	19.0	23.0	17.9	
Very little	14.6	15.0	17.9	20.4	16.6	
N of Valid	676	746	588	465	2475	
N of Miss	104	85	46	32	267	

Table 120: Where do you get the most information about living a drug and alcohol free life? School

Response	6	8	10	12	Total	
All the time	62.6	57.7	50.1	42.8	54.4	
Most	14.9	21.2	23.1	22.9	20.2	
Some	7.7	11.9	16.5	21.2	13.6	
Very little	14.7	9.2	10.3	13.1	11.7	
N of Valid	685	754	593	472	2504	
N of Miss	95	77	41	25	238	

Table 121: Where do you get the most information about living a drug and alcohol free life? Internet

Response	6	8	10	12	Total	
All the time	27.5	26.3	21.4	18.3	24.0	
Most	14.6	15.0	16.5	16.8	15.6	
Some	21.6	25.8	27.0	33.4	26.4	
Very little	36.3	32.9	35.1	31.5	34.1	
N of Valid	672	748	589	464	2473	
N of Miss	108	83	45	33	269	

Table 122: Where do you get the most information about living a drug and alcohol free life? TV

Response	6	8	10	12	Total	
All the time	35.3	30.6	22.0	21.8	28.1	
Most	17.2	17.1	18.4	17.7	17.6	
Some	21.3	26.8	31.2	30.3	27.1	
Very little	26.2	25.5	28.4	30.1	27.3	
N of Valid	675	749	592	468	2484	
N of Miss	105	82	42	29	258	

Table 123: Where do you get the most information about living a drug and alcohol free life? Social media

Response	6	8	10	12	Total	
All the time	22.1	22.4	17.5	18.8	20.5	
Most	14.3	11.7	13.0	15.6	13.4	
Some	18.8	24.1	27.2	27.8	24.1	
Very little	44.8	41.8	42.3	37.7	42.0	
N of Valid	665	746	593	467	2471	
N of Miss	115	85	41	30	271	

Table 124: How much do you think people risk harming themselves (physically or in other ways) if they: smoked one or more packs of cigarettes per day?

Response	6	8	10	12	Total	
No risk	16.8	12.1	10.4	8.1	12.2	
Slight risk	8.8	9.2	11.2	11.3	9.9	
Moderate risk	15.7	23.2	18.2	19.8	19.3	
Great risk	58.8	55.6	60.2	60.9	58.5	
N of Valid	708	763	598	470	2539	
N of Miss	72	68	36	27	203	

Table 125: How much do you think people risk harming themselves (physically or in other ways) if they: try marijuana once or twice?

Response	6	8	10	12	Total	
No risk	18.9	24.6	35.5	43.1	29.0	
Slight risk	22.6	28.9	28.4	28.1	26.9	
Moderate risk	20.2	22.1	16.9	12.4	18.6	
Great risk	38.2	24.4	19.3	16.3	25.5	
N of Valid	702	759	592	466	2519	
N of Miss	78	72	42	31	223	

Table 126: How much do you think people risk harming themselves (physically or in other ways) if they: smoke marijuana once or twice a week?

Response	6	8	10	12	Total	
No risk	18.1	18.3	25.9	29.5	22.1	
Slight risk	10.8	16.2	21.0	26.9	17.8	
Moderate risk	22.9	27.8	23.5	20.9	24.2	
Great risk	48.2	37.6	29.6	22.6	35.9	
N of Valid	703	758	595	468	2524	
N of Miss	77	73	39	29	218	

Table 127: How much do you think people risk harming themselves (physically or in other ways) if they: take one or two drinks of an alcoholic beverage (beer, wine, liquor) nearly every day?

Response	6	8	10	12	Total	
No risk	17.8	15.5	15.5	13.6	15.8	
Slight risk	17.0	19.8	20.8	21.3	19.5	
Moderate risk	22.0	27.1	29.2	30.7	26.8	
Great risk	43.2	37.5	34.5	34.3	37.8	
N of Valid	706	759	595	469	2529	
N of Miss	74	72	39	28	213	

Table 128: How much do you think people risk harming themselves (physically or in other ways) if they: have five or more drinks of an alcoholic beverage once or twice a weekend?

Response	6	8	10	12	Total	
No risk	17.5	13.5	13.3	10.4	14.0	
Slight risk	9.7	10.6	14.5	14.9	12.0	
Moderate risk	21.7	25.5	27.7	28.8	25.6	
Great risk	51.1	50.5	44.5	45.8	48.4	
N of Valid	704	765	595	469	2533	
N of Miss	76	66	39	28	209	

Table 129: How much do you think people risk harming themselves (physically or in other ways) if they: use prescription drugs that are not prescribed to them?

Response	6	8	10	12	Total	
No risk	16.0	11.6	10.6	8.5	12.0	
Slight risk	6.0	9.0	8.2	9.6	8.1	
Moderate risk	12.8	15.7	17.8	22.2	16.6	
Great risk	65.2	63.7	63.4	59.7	63.3	
N of Valid	701	765	595	469	2530	
N of Miss	79	66	39	28	212	

Table 130: How much do you think people risk harming themselves (physically or in other ways) if they: use non-prescription drugs to get high?

Response	6	8	10	12	Total	
No risk	16.6	11.9	10.7	8.1	12.2	
Slight risk	4.5	6.0	6.9	8.1	6.2	
Moderate risk	11.1	17.1	16.3	20.6	15.9	
Great risk	67.8	65.1	66.1	63.2	65.7	
N of Valid	705	756	596	470	2527	
N of Miss	75	75	38	27	215	

Table 131: How much do you think people risk harming themselves (physically or in other ways) if they: use e-cigarettes, e-cigars, or e-hookahs?

Response	6	8	10	12	Total	
No risk	18.6	18.9	24.4	24.1	21.1	
Slight risk	14.8	24.0	31.2	30.2	24.3	
Moderate risk	17.7	22.7	17.6	18.7	19.4	
Great risk	48.8	34.3	26.8	27.0	35.2	
N of Valid	694	757	590	460	2501	
N of Miss	86	74	44	37	241	

Table 132: Have you ever used smokeless tobacco (chew, snuff, plug, dipping tobacco, or chewing tobacco)?

Response	6	8	10	12	Total
Never	95.1	90.7	85.6	82.2	89.1
Once or Twice	4.0	6.6	8.1	9.5	6.8
Once in a while but not regularly	0.4	1.5	2.7	3.5	1.8
Regularly in the past	0.1	0.8	1.9	3.3	1.3
Regularly now	0.3	0.4	1.7	1.5	0.9
N of Valid	694	741	592	461	248
N of Miss	86	90	42	36	25

Table 133: How often have you used smokeless tobacco during the past 30 days?

Response	6	8	10	12	Total
Not at all	98.6	96.8	94.1	93.5	96.0
Once or twice	0.7	2.1	2.5	2.6	1.9
Once or twice per week	0.3	0.4	1.2	0.6	0.6
Three to five times per week	0.1	0.3	0.5	1.3	0.5
About once a day	0.0	0.1	0.3	0.2	0.2
More than once a day	0.3	0.3	1.4	1.7	0.8
N of Valid	691	754	590	465	2500
N of Miss	89	77	44	32	242

Table 134: Have you ever smoked cigarettes?

Response	6	8	10	12	Total	
Never	92.4	82.1	75.0	66.6	80.4	
Once or Twice	5.5	14.0	14.8	15.2	12.0	
Once in a while but not regularly	0.6	2.2	6.2	7.8	3.7	
Regularly in the past	0.9	1.3	2.7	5.0	2.2	
Regularly now	0.7	0.4	1.4	5.4	1.7	
N of Valid	693	742	583	461	2479	
N of Miss	87	89	51	36	263	

Table 135: How frequently have you smoked cigarettes during the past 30 days?

Response	6	8	10	12	Total
Not at all	98.7	97.2	92.8	87.0	94.7
Less than one cigarette per day	0.4	1.9	4.9	6.0	3.0
One to five cigarettes per day	0.4	0.7	1.7	3.9	1.4
About one-half pack per day	0.0	0.1	0.5	1.5	0.4
About one pack per day	0.0	0.0	0.0	1.5	0.3
About one and one-half packs per day	0.1	0.1	0.0	0.0	0.1
Two packs or more per day	0.3	0.0	0.0	0.0	0.1
N of Valid	696	745	587	463	2491
N of Miss	84	86	47	34	251

Table 136: Which statement best describes rules about smoking inside your home or your family cars?

Response	6	8	10	12	Total	
Smoking is not allowed anywhere inside	60.6	58.4	61.5	62.5	60.5	
your home or cars						
Smoking is allowed in some places and at	9.8	11.9	11.9	12.9	11.5	
some times or in some cars						
Smoking is allowed anywhere inside the	3.6	3.8	3.9	4.5	3.9	
home or cars						
There are no rules about smoking inside	3.1	5.5	5.6	4.7	4.7	
the home or cars						
I don't know	22.8	20.4	17.1	15.3	19.4	
N of Valid	701	746	590	464	2501	
N of Miss	79	85	44	33	241	

Table 137: Have you ever used e-cigarettes, e-cigars, or e-hookahs (vaping)?

Response	6	8	10	12	Total
Never	93.3	79.3	64.2	58.6	75.8
Once or Twice	4.9	10.5	12.4	16.3	10.5
Once in a while but not regularly	1.0	5.0	12.1	11.3	6.7
Regularly in the past	0.1	2.6	4.4	4.3	2.7
Regularly now	0.6	2.7	6.8	9.5	4.3
N of Valid	691	745	587	461	2484
N of Miss	89	86	47	36	258

Table 138: How frequently have you used e-cigarettes, e-cigars, or e-hookahs (vaping)?

Response	6	8	10	12	Total
Not at all	98.1	89.1	79.4	74.7	86.6
Less than 10 puffs per day	1.0	5.8	11.3	12.4	7.0
10 to 50 puffs per day	0.4	3.0	5.9	7.7	3.8
About one-half cartomiser per day	0.1	8.0	1.2	2.8	1.1
About one cartomiser per day	0.0	0.4	8.0	1.7	0.6
About one and one-half cartomisers per	0.1	0.3	8.0	0.2	0.4
day					
Two cartomisers or more per day	0.1	0.7	0.5	0.4	0.4
N of Valid	695	743	591	467	2496
N of Miss	85	88	43	30	24

Table 139: During this school year, were you taught in any of your classes about the dangers of tobacco use?

Response	6	8	10	12	Total	
Never	20.1	18.9	27.1	38.1	24.7	
Rarely	12.4	16.0	22.7	18.9	17.1	
Sometimes	22.7	25.1	26.2	19.8	23.7	
Often	23.7	22.9	16.8	15.1	20.2	
Almost always	21.1	17.1	7.2	8.2	14.2	
N of Valid	701	750	595	465	2511	
N of Miss	79	81	39	32	231	

Table 140: During the past 12 months, have you participated in any community activities to discourage people your age from using cigarettes, chewing tobacco, snuff, dip or cigars, e-cigarettes, e-cigars, or e-hookahs?

Response	6	8	10	12	Total		
Never	62.3	59.8	70.5	72.4	65.4		
Rarely	13.7	16.7	13.8	13.7	14.6		
Sometimes	10.3	11.2	10.0	8.0	10.1		
Often	7.0	7.0	3.1	3.0	5.3		
Almost always	6.7	5.4	2.7	2.8	4.6		
N of Valid	687	744	589	460	2480		
N of Miss	93	87	45	37	262		

Table 141: Think back over the last two weeks. How many times have you had five or more alcoholic drinks in a row?

Response	6	8	10	12	Total
None	98.2	92.9	89.1	83.7	91.8
Once	1.2	3.5	5.1	7.6	4.0
Twice	0.3	1.9	1.9	3.3	1.7
3-5 times	0.3	0.7	2.6	3.9	1.
6-9 times	0.0	0.7	0.3	0.7	0.
10 or more times	0.0	0.3	1.0	0.9	C
N of Valid	678	736	586	461	2
N of Miss	102	95	48	36	

Table 142: During the past 30 days, how many times did you ride in a car or other vehicle driven by someone who had been drinking alcohol or using drugs to get high?

Response	6	8	10	12	Total
0 times	88.3	83.0	82.8	81.7	84.2
1 time	4.2	7.0	7.5	4.8	5.9
2 or 3 times	3.9	5.8	4.6	7.6	5.3
4 or 5 times	1.0	1.6	1.9	1.1	1
6 or more times	2.5	2.6	3.2	4.8	
N of Valid	686	743	587	459	:
N of Miss	94	88	47	38	

Table 143: During the past 30 days, how many times did you drive a car or other vehicle when you had been drinking alcohol or using drugs to get high?

Response	6	8	10	12	Total	
I did not drive a car in the past 30 days	44.3	51.1	43.5	27.8	43.1	
0 times	54.1	46.4	50.2	63.5	52.6	
1 time	0.4	1.1	3.6	3.3	1.9	
2 or 3 times	0.4	8.0	1.7	2.6	1.3	
4 or 5 times	0.1	0.1	0.2	0.7	0.2	
6 or more times	0.6	0.5	0.9	2.2	0.9	
N of Valid	684	742	586	457	2469	
N of Miss	96	89	48	40	273	

Table 144: If you drank alcohol (not just a sip or taste) in the past year, where did you usually drink it?

Response	6	8	10	12	Total
I did not drink alcohol in the past year	93.1	82.7	66.8	54.6	76.6
At my home	3.2	6.5	11.1	16.4	8.5
At someone else's home	1.9	6.9	15.6	22.9	10.6
At an open area like a park, beach, field,	0.3	1.5	3.3	3.3	1.
back road, woods, or a street corner					
At a sporting event or concert	0.3	0.3	0.5	0.2	
At a restaurant, bar, or a nightclub	0.6	0.5	0.2	0.4	
At an empty building or a construction	0.4	0.1	0.5	0.0	
site					
At a hotel/motel	0.0	0.3	0.7	0.2	
An a car	0.1	0.7	1.2	1.7	
At school	0.0	0.4	0.2	0.2	
N of Valid	683	734	584	458	Ī
N of Miss	97	97	50	39	

Table 145: How do you feel about someone your age having one or two drinks of an alcoholic beverage nearly every day?

Response	6	8	10	12	Total	
Neither approve nor disapprove	21.3	28.4	34.5	35.6	29.2	
Somewhat disapprove	6.5	14.1	17.8	18.7	13.7	
Strongly disapprove	54.0	41.5	32.1	34.1	41.3	
Don't know or can't say	18.3	16.1	15.6	11.7	15.8	
N of Valid	682	740	591	461	2474	
N of Miss	98	91	43	36	268	

Table 146: On how many occasions have you had alcoholic beverages (beer, wine or hard liquor) to drink in your lifetime - more than just a few sips?

Response	6	8	10	12	Total
0	90.6	77.5	62.6	50.3	72.5
1-2	6.1	13.7	15.3	16.6	12.5
3-5	1.6	4.9	8.0	12.6	6.2
6-9	0.3	1.1	4.4	6.8	2.7
10+	1.3	2.8	9.7	13.7	6.1
N of Valid	683	738	588	459	2468
N of Miss	97	93	46	38	274

Table 147: On how many occasions have you drunk one of more drinks of an alcoholic beverage during the past 30 days?

Response	6	8	10	12	Total
0	98.4	91.7	84.4	78.7	89.4
1-2	1.2	6.3	10.5	13.4	7.2
3-5	0.4	1.1	2.9	5.0	2.1
6-9	0.0	0.4	0.7	0.9	0.4
10+	0.0	0.5	1.5	2.0	0
N of Valid	677	735	589	456	24
N of Miss	103	96	45	41	2

Table 148: On how many occasions have you used marijuana (grass, pot) or hashish (hash, hash oil) in your lifetime?

Response	6	8	10	12	Total
0	99.0	91.7	79.8	67.9	86.4
1-2	0.6	4.2	7.1	9.0	4.
3-5	0.0	1.1	3.4	4.4	
6-9	0.1	1.1	1.4	2.6	
10+	0.3	1.9	8.3	16.2	
N of Valid	679	734	588	458	
N of Miss	101	97	46	39	

Table 149: On how many occasions have you used marijuana (grass, pot) or hashish (hash, hash oil) during the past 30 days?

Response	6	8	10	12	Total
0	99.4	96.2	89.8	84.6	93.4
1-2	0.4	1.9	5.1	4.4	:
3-5	0.0	1.0	1.7	2.6	
6-9	0.1	0.4	0.3	2.4	
10+	0.0	0.5	3.1	5.9	
N of Valid	677	732	587	455	
N of Miss	103	99	47	42	

Table 150: On how many occasions have you used LSD or other psychedelics in your lifetime?

Response	6	8	10	12	Total
0	99.9	98.9	98.3	97.8	98.8
1-2	0.1	8.0	1.5	1.3	0.9
3-5	0.0	0.0	0.0	0.4	0.1
6-9	0.0	0.3	0.0	0.0	0.1
10+	0.0	0.0	0.2	0.4	0.1
N of Valid	678	733	588	458	2457
N of Miss	102	98	46	39	285

Table 151: On how many occasions have you used LSD or other psychedelics during the past 30 days?

Response	6	8	10	12	Total
0	100.0	99.3	99.3	99.1	99.5
1-2	0.0	0.4	0.3	0.4	0.3
3-5	0.0	0.1	0.0	0.4	0.1
6-9	0.0	0.1	0.0	0.0	0.0
10+	0.0	0.0	0.3	0.0	0.1
N of Valid	674	733	586	456	2449
N of Miss	106	98	48	41	293

Table 152: On how many occasions have you used cocaine or crack in your lifetime?

Response	6	8	10	12	Total	
0	99.7	99.0	99.1	98.0	99.1	
1-2	0.3	0.4	0.9	1.1	0.6	
3-5	0.0	0.1	0.0	0.2	0.1	
6-9	0.0	0.3	0.0	0.2	0.1	
10+	0.0	0.1	0.0	0.4	0.1	
N of Valid	677	733	587	458	2455	
N of Miss	103	98	47	39	287	

Table 153: On how many occasions have you used cocaine or crack during the past 30 days?

Response	6	8	10	12	Total
0	100.0	99.6	99.7	99.1	99.6
1-2	0.0	0.1	0.3	0.7	0.2
3-5	0.0	0.3	0.0	0.0	0.1
6-9	0.0	0.0	0.0	0.0	0.0
10+	0.0	0.0	0.0	0.2	0.0
N of Valid	674	731	584	456	244
N of Miss	106	100	50	41	29

Table 154: On how many occasions have you sniffed glue, breathed the contents of an aerosol spray can, or inhaled other gases or sprays, in order to get high in your lifetime?

Response	6	8	10	12	Total
0	96.3	93.9	96.3	95.6	95.4
1-2	2.1	4.8	2.6	3.1	3.2
3-5	0.6	8.0	0.7	1.3	0.8
6-9	0.3	0.1	0.0	0.0	0.
10+	0.7	0.4	0.5	0.0	
N of Valid	679	734	587	458	2
N of Miss	101	97	47	39	

Table 155: On how many occasions have you sniffed glue, breathed the contents of an aerosol spray can, or inhaled other gases or sprays, in order to get high during the past 30 days?

Response	6	8	10	12	Total
0	98.1	96.3	98.6	99.1	97.9
1-2	1.0	2.7	0.7	0.9	
3-5	0.3	0.7	0.2	0.0	
6-9	0.3	0.0	0.2	0.0	
10+	0.3	0.3	0.3	0.0	
N of Valid	673	729	584	451	
N of Miss	107	102	50	46	

Table 156: On how many occasions have you used Pegaramide (peg, Peggy, etc.) in your lifetime?

Response	6	8	10	12	Total
0	100.0	100.0	100.0	100.0	100.0
1-2	0.0	0.0	0.0	0.0	0.0
3-5	0.0	0.0	0.0	0.0	(
6-9	0.0	0.0	0.0	0.0	
10+	0.0	0.0	0.0	0.0	
N of Valid	668	724	585	457	
N of Miss	112	107	49	40	ĺ

Table 157: On how many occasions have you used Pegaramide (peg, Peggy, etc.) during the past 30 days?

Response	6	8	10	12	Total
0	100.0	100.0	100.0	100.0	100.0
1-2	0.0	0.0	0.0	0.0	0.0
3-5	0.0	0.0	0.0	0.0	0.0
6-9	0.0	0.0	0.0	0.0	0.0
10+	0.0	0.0	0.0	0.0	0.0
N of Valid	664	727	582	456	2429
N of Miss	116	104	52	41	31

Table 158: On how many occasions have you used synthetic marijuana (K2, spice) in your lifetime?

Response	6	8	10	12	Total
0	99.7	98.6	98.8	97.2	98.7
1-2	0.3	1.1	0.9	2.2	1.0
3-5	0.0	0.1	0.2	0.4	0.2
6-9	0.0	0.0	0.0	0.2	0.0
10+	0.0	0.1	0.2	0.0	0.
N of Valid	672	728	586	457	24
N of Miss	108	103	48	40	2

Table 159: On how many occasions have you used synthetic marijuana (K2, spice) during the past 30 days?

Response	6	8	10	12	Total
0	99.9	99.4	100.0	100.0	99.8
1-2	0.1	0.3	0.0	0.0	0.:
3-5	0.0	0.1	0.0	0.0	(
6-9	0.0	0.1	0.0	0.0	
10+	0.0	0.0	0.0	0.0	
N of Valid	671	726	584	455	
N of Miss	109	105	50	42	l

Table 160: On how many occasions have you used methamphetamines (meth, speed, crank, crystal meth) in your lifetime?

Response	6	8	10	12	Total
0	100.0	99.9	99.3	99.6	99.7
1-2	0.0	0.0	0.5	0.2	0.2
3-5	0.0	0.1	0.2	0.0	0.1
6-9	0.0	0.0	0.0	0.0	0.0
10+	0.0	0.0	0.0	0.2	0.
N of Valid	675	730	585	455	244
N of Miss	105	101	49	42	29

Table 161: On how many occasions have you used methamphetamines (meth, speed, crank, crystal meth) in the past 30 days?

Response	6	8	10	12	Total
0	99.9	99.9	100.0	99.8	99.9
1-2	0.0	0.0	0.0	0.2	0.0
3-5	0.0	0.0	0.0	0.0	0.0
6-9	0.0	0.0	0.0	0.0	0.0
10+	0.1	0.1	0.0	0.0	0.1
N of Valid	674	728	584	455	2441
N of Miss	106	103	50	42	301

Table 162: On how many occasions have you used other chemical products (bath salts, plant food, etc.) in your lifetime?

Response	6	8	10	12	Total
0	98.5	98.8	99.3	100.0	99.1
1-2	0.3	8.0	0.2	0.0	0.4
3-5	0.3	0.4	0.0	0.0	0.
6-9	0.3	0.0	0.2	0.0	
10+	0.6	0.0	0.3	0.0	
N of Valid	672	730	586	455	Γ
N of Miss	108	101	48	42	

Table 163: On how many occasions have you used other chemical products (bath salts, plant food, etc.) during the past 30 days?

Response	6	8	10	12	Total
0	99.3	99.2	99.5	99.8	99.4
1-2	0.3	0.5	0.3	0.2	0.4
3-5	0.1	0.0	0.0	0.0	0.
6-9	0.1	0.1	0.2	0.0	
10+	0.1	0.1	0.0	0.0	
N of Valid	667	729	584	452	
N of Miss	113	102	50	45	

Table 164: On how many occasions have you used heroin or other opiates in your lifetime?

Response	6	8	10	12	Total
0	99.7	99.9	99.7	98.7	99.5
1-2	0.1	0.1	0.0	0.4	0.2
3-5	0.1	0.0	0.0	0.0	0.0
6-9	0.0	0.0	0.0	0.2	0.0
10+	0.0	0.0	0.3	0.7	0.2
N of Valid	669	727	585	453	2434
N of Miss	111	104	49	44	308

Table 165: On how many occasions have you used heroin or other opiates during the past 30 days?

Response	6	8	10	12	Total
0	99.8	99.7	99.8	99.8	99.8
1-2	0.2	0.1	0.0	0.2	0.1
3-5	0.0	0.0	0.0	0.0	0.0
6-9	0.0	0.1	0.0	0.0	0.0
10+	0.0	0.0	0.2	0.0	0.0
N of Valid	649	709	568	450	2376
N of Miss	131	122	66	47	366

Table 166: On how many occasions have you used MDMA ('X', 'E', or ecstasy) in your lifetime?

Response	6	8	10	12	Total
0	100.0	99.2	99.0	98.2	99.2
1-2	0.0	0.3	0.7	1.3	
3-5	0.0	0.6	0.2	0.0	
6-9	0.0	0.0	0.0	0.0	
10+	0.0	0.0	0.2	0.4	
N of Valid	670	722	586	456	
N of Miss	110	109	48	41	

Table 167: On how many occasions have you used MDMA ('X', 'E', or ecstasy) during the past 30 days?

Response	6	8	10	12	Total
0	100.0	99.7	99.8	99.3	99.8
1-2	0.0	0.3	0.2	0.4	0.2
3-5	0.0	0.0	0.0	0.2	0.0
6-9	0.0	0.0	0.0	0.0	0.0
10+	0.0	0.0	0.0	0.0	0.0
N of Valid	662	721	586	454	2423
N of Miss	118	110	48	43	319

Table 168: On how many occasions have you taken prescription drugs (such as Valium, Xanax, Ritalin, Adderall, OxyContin, Tramadol, or sleeping pills) not prescribed to you in your lifetime?

Response	6	8	10	12	Total
0	97.5	96.3	93.7	88.6	94.6
1-2	1.9	1.4	3.1	4.6	2
3-5	0.3	1.0	1.7	2.9	
6-9	0.0	0.6	0.7	0.4	
10+	0.3	8.0	0.9	3.5	
N of Valid	674	727	586	456	
N of Miss	106	104	48	41	

Table 169: On how many occasions have you taken prescription drugs (such as Valium, Xanax, Ritalin, Adderall, OxyContin, Tramadol, or sleeping pills) not prescribed to you during the past 30 days?

Response	6	8	10	12	Total
0	99.4	98.2	97.3	96.7	98.0
1-2	0.3	1.7	1.5	2.6	1.4
3-5	0.3	0.0	0.7	0.2	0
6-9	0.0	0.0	0.2	0.0	
10+	0.0	0.1	0.3	0.4	
N of Valid	673	723	585	456	
N of Miss	107	108	49	41	

Table 170: On how many occasions have you taken non-prescription medicines such as diet pills (for example, Dietac, Dexatrim or Prolamine), stay-awake pills (for example No-Doz, Vivarin, or Wake), or cough or cold medicines (robos, DXM, etc.) to get high in your lifetime?

Response	6	8	10	12	Total
0	99.3	98.4	97.1	94.7	97.6
1-2	0.4	1.0	1.4	2.2	1.3
3-5	0.1	0.3	0.5	1.1	0.
6-9	0.1	0.1	0.3	1.3	(
10+	0.0	0.3	0.7	0.7	
N of Valid	673	730	587	456	2
N of Miss	107	101	47	41	29

Table 171: On how many occasions have you taken non-prescription medicines such as diet pills (for example, Dietac, Dexatrim or Prolamine), stay-awake pills (for example No-Doz, Vivarin, or Wake), or cough or cold medicines (robos, DXM, etc.) to get high during the past 30 days?

Response	6	8	10	12	Total
0	99.1	98.9	99.0	99.1	99.0
1-2	0.7	1.1	0.7	0.4	0.8
3-5	0.0	0.0	0.3	0.2	(
6-9	0.1	0.0	0.0	0.2	
10+	0.0	0.0	0.0	0.0	
N of Valid	673	725	584	455	
N of Miss	107	106	50	42	

Table 172: On how many occasions have you been drunk or very high from drinking alcoholic beverages during the past 30 days?

Response	6	8	10	12	Total
0	99.3	97.9	91.3	87.4	94.7
1-2	0.7	1.2	5.1	7.3	3
3-5	0.0	0.3	2.1	2.6	
6-9	0.0	0.3	0.5	1.1	
10+	0.0	0.3	1.0	1.5	
N of Valid	673	725	584	454	
N of Miss	107	106	50	43	

Table 173: On how many occasions have you drunk flavored alcoholic beverages, sometimes called 'alcopops' (like Mike's Hard Lemonade, Smirnoff Ice, Bacardi Breezers, etc.) in your lifetime?

Response	6	8	10	12	Total
0	96.3	88.4	80.2	73.7	85.9
1-2	3.0	6.6	6.7	8.4	6.0
3-5	0.4	2.5	5.7	4.6	3
6-9	0.0	0.6	2.7	2.9	
10+	0.3	1.9	4.6	10.4	
N of Valid	670	724	582	453	Ī
N of Miss	110	107	52	44	

Table 174: On how many occasions have you drunk flavored alcoholic beverages, sometimes called 'alcopops' (like Mike's Hard Lemonade, Smirnoff Ice, Bacardi Breezers, etc.) during the past 30 days?

Response	6	8	10	12	Total
0	99.6	96.5	91.6	88.8	94.7
1-2	0.3	2.5	5.1	7.2	;
3-5	0.0	0.3	1.9	2.6	
6-9	0.0	0.3	0.7	0.2	
10+	0.1	0.4	0.7	1.1	I
N of Valid	669	723	586	457	1
N of Miss	111	108	48	40	

Table 175: If you smoked cigarettes (not just a puff or drag) in the past year, how did you usually get them?

Response	6	8	10	12	Total
I did not smoke cigarettes in the past year	95.0	90.7	84.6	78.8	88.2
I bought them myself with a fake ID	0.0	0.1	0.2	0.0	0.1
I bought them myself without a fake ID	0.0	0.3	0.7	3.1	0.8
I got them from someone I know age 18	1.1	1.7	6.6	9.4	4.1
or older					
I got them from someone I know under	0.5	1.2	1.7	1.3	1.2
age 18					
I got them from my brother or sister	0.0	0.4	0.2	0.4	0.2
I got them from home with my parents'	0.0	0.3	1.0	1.6	0.6
permission					
I got them from home without my par-	8.0	1.5	1.4	0.2	1.0
ents' permission					
I got them from another relative	0.2	0.3	1.2	0.2	0.5
A stranger bought them for me	0.3	0.0	0.0	0.4	0.2
I took them from a store or shop	0.2	0.0	0.0	0.2	0.1
Other	2.1	3.5	2.4	4.2	3.0
N of Valid	658	721	577	449	2405
N of Miss	122	110	57	48	337

Table 176: If you used e-cigarettes, e-cigars, or e-hookahs (not just a puff or drag) in the past year, how did you usually get them? - I did not use e-cigarettes, e-cigars, or e-hookahs in the past year

Response	6	8	10	12	Total
No	2.3	12.8	25.8	27.1	15.8
Yes	97.7	87.2	74.2	72.9	84.2
N of Valid	640	716	569	446	2371
N of Miss	0	0	0	0	0

Table 177: If you used e-cigarettes, e-cigars, or e-hookahs (not just a puff or drag) in the past year, how did you usually get them? - I bought them in a store such as a convenience store, supermarket, discount store, or gas station

Response	6	8	10	12	Total
No	99.7	98.3	98.6	96.2	98.4
Yes	0.3	1.7	1.4	3.8	1.6
N of Valid	640	716	569	446	2371
N of Miss	0	0	0	0	0

Table 178: If you used e-cigarettes, e-cigars, or e-hookahs (not just a puff or drag) in the past year, how did you usually get them? - I got them on the Internet

Response	6	8	10	12	Total
No	99.8	99.0	98.8	98.0	99.0
Yes	0.2	1.0	1.2	2.0	1.0
N of Valid	640	716	569	446	2371
N of Miss	0	0	0	0	0

Table 179: If you used e-cigarettes, e-cigars, or e-hookahs (not just a puff or drag) in the past year, how did you usually get them? - I got them at a store that sells electronic cigarettes, such as a "vape shop"

Response	6	8	10	12	Total	
No	99.8	98.9	98.6	96.2	98.6	
Yes	0.2	1.1	1.4	3.8	1.4	
N of Valid	640	716	569	446	2371	
N of Miss	0	0	0	0	0	

Table 180: If you used e-cigarettes, e-cigars, or e-hookahs (not just a puff or drag) in the past year, how did you usually get them? - I got them from a family member

Response	6	8	10	12	Total
No	99.1	95.3	94.2	95.5	96.1
Yes	0.9	4.7	5.8	4.5	3.9
N of Valid	640	716	569	446	2371
N of Miss	0	0	0	0	0

Table 181: If you used e-cigarettes, e-cigars, or e-hookahs (not just a puff or drag) in the past year, how did you usually get them? - I got them from a friend

Response	6	8	10	12	Total
No	99.4	94.1	82.4	86.1	91.2
Yes	0.6	5.9	17.6	13.9	8.8
N of Valid	640	716	569	446	2371
N of Miss	0	0	0	0	0

Table 182: If you used e-cigarettes, e-cigars, or e-hookahs (not just a puff or drag) in the past year, how did you usually get them? - A stranger got them for me

Response	6	8	10	12	Total
No	99.8	99.7	99.3	99.8	99.7
Yes	0.2	0.3	0.7	0.2	0.3
N of Valid	640	716	569	446	2371
N of Miss	0	0	0	0	0

Table 183: If you used e-cigarettes, e-cigars, or e-hookahs (not just a puff or drag) in the past year, how did you usually get them? - I took them from a store or shop

Response	6	8	10	12	Total	
No	100.0	99.2	99.6	99.6	99.6	
Yes	0.0	8.0	0.4	0.4	0.4	
N of Valid	640	716	569	446	2371	
N of Miss	0	0	0	0	0	

Table 184: If you used e-cigarettes, e-cigars, or e-hookahs (not just a puff or drag) in the past year, how did you usually get them? - I got them some other way

Response	6	8	10	12	Total	
No	99.7	97.1	97.2	96.9	97.8	
Yes	0.3	2.9	2.8	3.1	2.2	
N of Valid	640	716	569	446	2371	
N of Miss	0	0	0	0	0	

Table 185: If you used marijuana (grass, pot) (not just a puff or drag) in the past year, how did you usually get it? - I did not use marijuana (grass, pot) in the past year

Response	6	8	10	12	Total	
No	2.5	8.4	19.6	29.2	13.4	
Yes	97.5	91.6	80.4	70.8	86.6	
N of Valid	642	712	570	445	2369	
N of Miss	0	0	0	0	0	

Table 186: If you used marijuana (grass, pot) (not just a puff or drag) in the past year, how did you usually get it? - I bought it myself

Response	6	8	10	12	Total
No	99.8	98.2	92.6	87.2	95.2
Yes	0.2	1.8	7.4	12.8	4.8
N of Valid	642	712	570	445	2369
N of Miss	0	0	0	0	0

Table 187: If you used marijuana (grass, pot) (not just a puff or drag) in the past year, how did you usually get it? - I got it from someone at school

Response 6	8	10	12	Total
No 100.0	99.0	96.3	95.7	98.0
Yes 0.0	1.0	3.7	4.3	2.0
N of Valid 642	712	570	445	2369
N of Miss 0	0	0	0	0

Table 188: If you used marijuana (grass, pot) (not just a puff or drag) in the past year, how did you usually get it? - I got it from someone with a medical marijuana card

Response	6	8	10	12	Total
No	99.8	99.2	99.3	100.0	99.5
Yes	0.2	8.0	0.7	0.0	0.5
N of Valid	642	712	570	445	2369
N of Miss	0	0	0	0	0

Table 189: If you used marijuana (grass, pot) (not just a puff or drag) in the past year, how did you usually get it? - I got it from my brother or sister

Response	6	8	10	12	Total
No	99.7	98.3	96.8	97.8	98.2
Yes	0.3	1.7	3.2	2.2	1.8
N of Valid	642	712	570	445	2369
N of Miss	0	0	0	0	0

Table 190: If you used marijuana (grass, pot) (not just a puff or drag) in the past year, how did you usually get it? - I got it from another relative

Response	6	8	10	12	Total
No	99.4	98.3	96.3	96.4	97.8
Yes	0.6	1.7	3.7	3.6	2.2
N of Valid	642	712	570	445	2369
N of Miss	0	0	0	0	0

Table 191: If you used marijuana (grass, pot) (not just a puff or drag) in the past year, how did you usually get it? - Other

Response	6	8	10	12	Total	
No	98.1	96.1	91.2	86.1	93.6	
Yes	1.9	3.9	8.8	13.9	6.4	
N of Valid	642	712	570	445	2369	
N of Miss	0	0	0	0	0	

Table 192: If you drank alcohol (not just a sip or taste) in the past year, how did you usually get it?

Response	6	8	10	12	Total
<u>'</u>					
I did not drink alcohol in the past year	94.2	84.7	67.7	56.5	78.0
I bought it myself with a fake ID	0.2	0.3	0.2	0.4	0.3
I bought it myself without a fake ID	0.2	0.6	0.2	0.9	0.4
I got it from someone I know age 21 or	1.1	2.8	8.5	17.9	6.5
older					
I got it from someone I know under age	0.3	1.7	4.6	4.7	2.6
21					
I got it from my brother or sister	0.0	0.3	0.9	1.3	0.5
I got it from home with my parents' per-	0.9	2.8	6.7	4.5	3.5
mission					
I got it from home without my parents'	0.3	2.1	3.2	2.5	1.9
permission					
I got it from another relative	0.6	2.1	2.8	3.8	2.2
A stranger bought it for me	0.0	0.0	0.0	0.4	0.
I took it from a store or shop	0.0	0.1	0.0	0.0	(
Other	2.3	2.6	5.3	7.1	
N of Valid	652	721	566	448	:
N of Miss	128	110	68	49	

Table 193: If you used prescription drugs or over the counter drugs without a doctor telling you to use it or for the purpose of getting high, where did you get these drugs? - Did not use

Response	6	8	10	12	Total
No	1.6	3.4	5.8	9.4	4.6
Yes	98.4	96.6	94.2	90.6	95.4
N of Valid	641	710	566	448	2365
N of Miss	0	0	0	0	0

Table 194: If you used prescription drugs or over the counter drugs without a doctor telling you to use it or for the purpose of getting high, where did you get these drugs? - Bought or took from store or shop

Response	6	8	10	12	Total
No	99.5	99.2	99.1	98.9	99.2
Yes	0.5	8.0	0.9	1.1	0.8
N of Valid	641	710	566	448	2365
N of Miss	0	0	0	0	0

Table 195: If you used prescription drugs or over the counter drugs without a doctor telling you to use it or for the purpose of getting high, where did you get these drugs? Got from parents with permission

Response	6	8	10	12	Total
No	99.8	99.2	99.3	97.5	99.1
Yes	0.2	8.0	0.7	2.5	0.9
N of Valid	641	710	566	448	2365
N of Miss	0	0	0	0	0

Table 196: If you used prescription drugs or over the counter drugs without a doctor telling you to use it or for the purpose of getting high, where did you get these drugs? Got from home without permission

Response	6	8	10	12	Total	
No	99.7	99.0	98.4	98.0	98.9	
Yes	0.3	1.0	1.6	2.0	1.1	
N of Valid	641	710	566	448	2365	
N of Miss	0	0	0	0	0	

Table 197: If you used prescription drugs or over the counter drugs without a doctor telling you to use it or for the purpose of getting high, where did you get these drugs? Got from relative with permission

Response	6	8	10	12	Total
No 100.	.0	99.7	99.8	98.9	99.7
Yes 0.	.0	0.3	0.2	1.1	0.3
N of Valid 64	1	710	566	448	2365
N of Miss	0	0	0	0	0

Table 198: If you used prescription drugs or over the counter drugs without a doctor telling you to use it or for the purpose of getting high, where did you get these drugs?
Got from relative without permission

Response	6	8	10	12	Total
No	99.7	99.9	99.3	99.1	99.5
Yes	0.3	0.1	0.7	0.9	0.5
N of Valid	641	710	566	448	2365
N of Miss	0	0	0	0	0

Table 199: If you used prescription drugs or over the counter drugs without a doctor telling you to use it or for the purpose of getting high, where did you get these drugs? Got from friend's home with permission

Response	6	8	10	12	Total
No	99.8	99.6	99.5	99.1	99.5
Yes	0.2	0.4	0.5	0.9	0.5
N of Valid	641	710	566	448	2365
N of Miss	0	0	0	0	0

Table 200: If you used prescription drugs or over the counter drugs without a doctor telling you to use it or for the purpose of getting high, where did you get these drugs? Got from friend's home without permission

Response	6	8	10	12	Total	
No	99.8	99.6	99.8	99.8	99.7	
Yes	0.2	0.4	0.2	0.2	0.3	
N of Valid	641	710	566	448	2365	
N of Miss	0	0	0	0	0	

Table 201: If you used prescription drugs or over the counter drugs without a doctor telling you to use it or for the purpose of getting high, where did you get these drugs?
Got from friend at school

Response	6	8	10	12	Total
No	99.8	100.0	98.6	98.7	99.4
Yes	0.2	0.0	1.4	1.3	0.6
N of Valid	641	710	566	448	2365
N of Miss	0	0	0	0	0

Table 202: If you used prescription drugs or over the counter drugs without a doctor telling you to use it or for the purpose of getting high, where did you get these drugs? Got from friend at party

Response	6	8	10	12	Total
No 10	0.00	99.6	99.5	99.6	99.7
Yes	0.0	0.4	0.5	0.4	0.3
N of Valid	641	710	566	448	2365
N of Miss	0	0	0	0	0

Table 203: If you used prescription drugs or over the counter drugs without a doctor telling you to use it or for the purpose of getting high, where did you get these drugs? Got from friend, elsewhere

Response	6	8	10	12	Total	
No	99.5	100.0	98.8	97.1	99.0	
Yes	0.5	0.0	1.2	2.9	1.0	
N of Valid	641	710	566	448	2365	
N of Miss	0	0	0	0	0	

Table 204: If you used prescription drugs or over the counter drugs without a doctor telling you to use it or for the purpose of getting high, where did you get these drugs? - Got from internet sale

Response	6	8	10	12	Total
No	100.0	99.6	99.8	99.6	99.7
Yes	0.0	0.4	0.2	0.4	0.3
N of Valid	641	710	566	448	2365
N of Miss	0	0	0	0	0

Table 205: During the last month, about how many marijuana cigarettes, or the equivalent, did you smoke a day, on the average?

Response	6	8	10	12	Total
None	98.5	95.1	90.5	85.6	93.2
Less than 1 a day	0.6	1.3	4.0	4.1	2.3
1 a day	0.0	0.8	1.4	3.4	1.2
2-3 a day	0.6	1.5	2.3	3.2	1.8
4-6 a day	0.2	0.3	0.9	1.4	0.6
7-10 a day	0.2	0.7	0.2	1.1	0.5
11 or more a day	0.0	0.3	0.7	1.4	0.5
N of Valid	655	715	569	444	2383
N of Miss	125	116	65	53	359

Table 206: How wrong do your friends feel it would be for YOU to: have one or two drinks of an alcoholic beverage nearly every day?

Response	5 6	3 10	12	Total
Very wrong 80.2	63.1	. 45.0	5 44.3	60.1
Wrong 12.9	20.3	24.8	25.3	20.3
A little bit wrong 4.2	2 11.0	18.2	16.9	11.9
Not at all wrong 2.7	5.6	11.4	13.5	7.7
N of Valid 667	729	57	451	2424
N of Miss	102	2 5	46	318

Table 207: How wrong do your friends feel it would be for YOU to: smoke tobacco?

Response	6	8	10	12	Total
Very wrong	84.3	67.6	55.4	52.2	66.4
Wrong	10.5	21.2	21.7	20.9	18.3
A little bit wrong	3.1	7.3	14.6	12.9	8.9
Not at all wrong	2.1	4.0	8.3	14.0	6.4
N of Valid	667	728	576	450	2421
N of Miss	113	103	58	47	321

Table 208: How wrong do your friends feel it would be for YOU to: smoke marijuana?

Response	6	8	10	12	Total	
Very wrong	88.4	66.0	46.5	40.9	62.9	
Wrong	7.5	14.1	17.5	16.4	13.5	
A little bit wrong	1.5	11.2	17.4	17.1	11.1	
Not at all wrong	2.6	8.7	18.6	25.6	12.5	
N of Valid	665	724	576	450	2415	
N of Miss	115	107	58	47	327	

Table 209: How wrong do your friends feel it would be for YOU to: use prescription drugs not prescribed to you?

Response	6	8	10	12	Total	
Very wrong	89.2	76.1	68.8	66.4	76.2	
Wrong	7.9	13.9	17.5	18.3	13.9	
A little bit wrong	1.5	5.8	10.7	8.9	6.4	
Not at all wrong	1.4	4.2	3.0	6.3	3.5	
N of Valid	660	720	571	447	2398	
N of Miss	120	111	63	50	344	

Table 210: How wrong would most adults (over 21) in your neighborhood think it is for kids your age: to use marijuana?

Response	6	8	10	12	Total
Very wrong	91.2	78.1	69.2	62.5	76.6
Wrong	4.7	11.1	15.4	18.4	11.7
A little bit wrong	2.4	6.2	11.6	10.4	7.3
Not at all wrong	1.7	4.6	3.8	8.6	4.4
N of Valid	660	721	578	451	2410
N of Miss	120	110	56	46	332

Table 211: How wrong would most adults (over 21) in your neighborhood think it is for kids your age: to drink alcohol?

Response	6	8	10	12	Total			
Very wrong	85.4	73.4	63.1	55.3	70.8			
Wrong	7.8	15.4	18.3	20.7	15.0			
A little bit wrong	4.1	6.8	13.8	16.2	9.5			
Not at all wrong	2.7	4.3	4.9	7.8	4.7			
N of Valid	657	719	574	450	2400			
N of Miss	123	112	60	47	342			

Table 212: How wrong would most adults (over 21) in your neighborhood think it is for kids your age: to smoke cigarettes?

Response	6	8	10	12	Total
Very wrong	87.3	77.6	67.6	61.3	74.8
Wrong	6.4	13.3	20.4	19.6	14.3
A little bit wrong	3.7	4.9	8.2	11.6	6.6
Not at all wrong	2.6	4.2	3.8	7.6	4.3
N of Valid	656	713	574	450	2393
N of Miss	124	118	60	47	349

Table 213: How much do each of the following statements describe your neighborhood? crime and/or drug selling

Response	6	8	10	12	Total	
NO!	81.5	72.9	67.5	66.7	72.8	
no	9.3	15.1	20.0	16.9	15.0	
yes	6.6	8.8	9.7	12.9	9.2	
YES!	2.6	3.2	2.8	3.6	3.0	
N of Valid	653	720	576	450	2399	
N of Miss	127	111	58	47	343	

Table 214: How much do each of the following statements describe your neighborhood? fights

Response	6	8	10	12	Total		
NO!	73.9	66.9	66.1	67.0	68.7		
no	12.2	16.9	23.1	17.7	17.3		
yes	9.2	10.4	8.6	11.2	9.8		
YES!	4.7	5.7	2.3	4.0	4.3		
N of Valid	655	720	572	446	2393		
N of Miss	125	111	62	51	349		

Table 215: How much do each of the following statements describe your neighborhood? lots of empty or abandoned buildings

Response	6	8	10	12	Total	
NO!	77.5	72.4	67.9	65.4	71.4	
no	13.7	16.8	23.0	19.9	18.0	
yes	5.7	8.0	7.2	11.4	7.8	
YES!	3.1	2.8	1.9	3.3	2.8	
N of Valid	649	715	573	448	2385	
N of Miss	131	116	61	49	357	

Table 216: How much do each of the following statements describe your neighborhood? lots of graffiti

Response	6	8	10	12	Total	
NO!	84.7	77.4	74.9	75.7	78.5	
no	11.9	17.6	22.8	20.7	17.9	
yes	1.6	3.0	1.9	2.0	2.2	
YES!	1.9	2.0	0.4	1.6	1.5	
N of Valid	645	704	569	444	2362	
N of Miss	135	127	65	53	380	

Table 217: I feel safe in my neighborhood.

Response	6	8	10	12	Total	
NO!	6.0	6.4	2.6	3.6	4.9	
no	7.8	8.4	7.4	8.6	8.0	
yes	31.1	37.7	44.5	39.5	37.9	
YES!	55.1	47.5	45.5	48.3	49.2	
N of Valid	652	714	571	443	2380	
N of Miss	128	117	63	54	362	

Table 218: If a kid smoked marijuana in your neighborhood would he or she be caught by the police?

Response	6	8	10	12	Total	
NO!	25.1	28.3	31.7	38.8	30.2	
no	20.5	31.4	42.6	41.5	33.0	
yes	21.9	22.7	16.1	13.2	19.1	
YES!	32.5	17.5	9.6	6.5	17.6	
N of Valid	649	713	571	448	2381	
N of Miss	131	118	63	49	361	

Table 219: If a kid drank some beer, wine or hard liquor (for example, vodka, whiskey, or gin) in your neighborhood would he or she be caught by the police?

Response	6	8	10	12	Total	
NO!	26.0	30.8	36.2	40.8	32.7	
no	24.6	37.6	42.9	41.7	36.1	
yes	21.2	17.6	13.5	12.5	16.7	
YES!	28.2	14.0	7.4	4.9	14.6	
N of Valid	646	715	569	448	2378	
N of Miss	134	116	65	49	364	

Table 220: If a kid carried a handgun in your neighborhood would he or she be caught by the police?

Response	6	8	10	12	Total		
NO!	22.5	28.2	30.7	35.9	28.7		
no	15.7	24.7	33.9	34.4	26.3		
yes	23.5	25.0	23.5	18.8	23.0		
YES!	38.3	22.2	11.9	10.9	22.0		
N of Valid	648	713	570	448	2379		
N of Miss	132	118	64	49	363		

Table 221: If you wanted to get some cigarettes, how easy would it be for you to get some?

Response	6	8	10	12	Total	
Very hard	80.5	60.7	43.6	30.0	56.1	
Sort of hard	8.6	14.6	19.9	15.1	14.4	
Sort of easy	6.4	12.5	20.4	19.8	14.2	
Very easy	4.4	12.2	16.1	35.1	15.4	
N of Valid	636	704	573	444	2357	
N of Miss	144	127	61	53	385	

Table 222: If you wanted to get some beer, wine or hard liquor (for example, vodka, whiskey, or gin), how easy would it be for you to get some?

Response	6	8	10	12	Total	
Very hard	80.5	54.5	38.3	29.0	52.8	
Sort of hard	7.9	17.0	17.2	18.3	14.8	
Sort of easy	6.6	15.7	23.2	22.9	16.4	
Very easy	5.0	12.8	21.3	29.9	16.0	
N of Valid	635	701	574	442	2352	!
N of Miss	145	130	60	55	390	

Table 223: If you wanted to get a drug like cocaine, LSD, or amphetamines, how easy would it be for you to get some?

Response	6	8	10	12	Total
Very hard	94.0	83.8	75.6	68.2	81.6
Sort of hard	3.3	9.4	13.8	14.8	9.9
Sort of easy	1.3	3.4	6.6	8.5	4.6
Very easy	1.4	3.3	4.0	8.5	3.
N of Valid	637	699	573	446	235
N of Miss	143	132	61	51	38

Table 224: If you wanted to get a handgun, how easy would it be for you to get one?

Response	6	8	10	12	Total
Very hard 80).7	63.8	60.1	49.7	64.8
Sort of hard 7	7.9	13.9	13.6	14.8	12.4
Sort of easy 5	5.0	11.0	13.2	15.0	10.7
Very easy 6	5.4	11.3	13.1	20.6	12.2
N of Valid 63	36	698	574	447	2355
N of Miss	44	133	60	50	387

Table 225: If you wanted to get some marijuana, how easy would it be for you to get some?

Response	6	8	10	12	Total	
Very hard	90.6	67.7	53.2	36.1	64.3	
Sort of hard	3.8	10.4	10.6	11.7	8.9	
Sort of easy	2.7	10.4	14.3	18.2	10.8	
Very easy	2.9	11.4	21.8	34.1	16.0	
N of Valid	629	699	573	446	2347	
N of Miss	151	132	61	51	395	

Table 226: If you wanted to get prescription drugs for the purpose of getting high, how easy would it be for you to get some?

Response	6	8	10	12	Total
Very hard	88.5	70.0	57.5	50.3	68.2
Sort of hard	4.9	11.0	13.4	17.2	11.1
Sort of easy	2.8	8.4	16.2	15.7	10.2
Very easy	3.8	10.6	12.9	16.8	10.5
N of Valid	634	701	574	447	2356
N of Miss	146	130	60	50	386

Table 227: If you wanted to get synthetic marijuana such as K2 or chemical products such as bath salts to get high, how easy would it be for you to get some?

Response	6	8	10	12	Total
Very hard	94.0	80.6	75.0	65.5	80.0
Sort of hard	2.8	9.4	14.2	14.8	9.8
Sort of easy	1.6	5.3	6.0	8.3	5.0
Very easy	1.6	4.7	4.9	11.4	5.2
N of Valid	633	700	571	446	2350
N of Miss	147	131	63	51	392

Table 228: If you wanted to get steroids to use or to enhance athletic performance, how easy would it be for you to get some?

Response	6	8	10	12	Total
Very hard	93.0	81.4	75.5	65.2	80.0
Sort of hard	4.0	10.7	12.9	17.5	10.7
Sort of easy	1.7	4.1	6.1	8.3	4.8
Very easy	1.3	3.7	5.4	9.0	4.5
N of Valid	630	700	572	445	2347
N of Miss	150	131	62	52	395

Table 229: If you wanted to get e-cigarettes, e-cigars, or e-hookahs, how easy would it be for you to get some?

Response	6	8	10	12	Total
Very hard	87.1	67.6	50.7	39.4	63.3
Sort of hard	5.6	10.7	10.7	10.7	9.3
Sort of easy	3.7	9.0	16.3	15.0	10.5
Very easy	3.7	12.7	22.4	34.9	16.9
N of Valid	630	700	572	447	2349
N of Miss	150	131	62	50	393

Table 230: During the past 12 months, have you participated in any alcohol prevention programs or seen any alcohol prevention messages in your school or community? Yes, a school-based program focused on preventing underage drinking and/or drinking and driving.

Response	6	8	10	12	Total	
No	66.0	64.1	76.7	80.0	70.7	
Yes	34.0	35.9	23.3	20.0	29.3	
N of Valid	635	697	570	444	2346	
N of Miss	0	0	0	0	0	

Table 231: During the past 12 months, have you participated in any alcohol prevention programs or seen any alcohol prevention messages in your school or community? Yes, a community-based program focused on preventing underage drinking and/or drinking and driving (for example, through your church or temple or through youth groups like Boys and Girls Club or 4-H).

Response	6	8	10	12	Total	
No	86.8	87.7	93.7	92.8	89.9	
Yes	13.2	12.3	6.3	7.2	10.1	
N of Valid	635	697	570	444	2346	
N of Miss	0	0	0	0	0	

Table 232: During the past 12 months, have you participated in any alcohol prevention programs or seen any alcohol prevention messages in your school or community? Yes, a media campaign addressing underage drinking and/or drinking and driving (for example, newspaper ads, posters, pamphlets, radio, TV).

Response	6	8	10	12	Total	
No	90.1	87.2	89.3	90.8	89.2	
Yes	9.9	12.8	10.7	9.2	10.8	
N of Valid	635	697	570	444	2346	
N of Miss	0	0	0	0	0	

Table 233: During the past 12 months, have you participated in any alcohol prevention programs or seen any alcohol prevention messages in your school or community? No

Response	6	8	10	12	Total
No	38.7	41.2	29.8	27.5	35.2
Yes	61.3	58.8	70.2	72.5	64.8
N of Valid	635	697	570	444	2346
N of Miss	0	0	0	0	0

Table 234: How wrong do your parents feel it would be for YOU to: have one or two drinks of an alcoholic beverate nearly every day?

Response	6	8	10	12	Total
Very wrong	91.6	89.6	82.2	76.2	85.8
Wrong	4.3	6.2	12.2	14.9	8.8
A little bit wrong	2.2	2.3	4.1	6.3	3.5
Not at all wrong	1.9	1.9	1.6	2.5	1.9
N of Valid	645	691	567	442	234
N of Miss	135	140	67	55	39

Table 235: How wrong do your parents feel it would be for YOU to: smoke tobacco?

Response	6	8	10	12	Total
Very wrong	93.3	92.6	85.7	79.8	88.7
Wrong	3.6	4.9	9.9	11.8	7.0
A little bit wrong	1.4	1.6	2.5	6.3	2.6
Not at all wrong	1.7	0.9	1.9	2.0	1.6
N of Valid	643	692	567	441	234
N of Miss	137	139	67	56	39

Table 236: How wrong do your parents feel it would be for YOU to: smoke marijuana?

Response	6	8	10	12	Total
Very wrong	95.3	90.7	83.6	76.0	87.5
Wrong	2.7	4.5	9.0	12.2	6.5
A little bit wrong	1.1	3.1	4.4	8.1	3.
Not at all wrong	0.9	1.7	3.0	3.6	
N of Valid	638	688	568	442	
N of Miss	142	143	66	55	

Table 237: How wrong do your parents feel it would be for YOU to: use prescription drugs not prescribed to you?

Response	6	8	10	12	Total	
Very wrong	95.5	92.9	90.5	86.8	91.9	
Wrong	2.8	4.8	6.5	9.6	5.6	
A little bit wrong	0.8	1.5	1.6	2.5	1.5	
Not at all wrong	0.9	0.9	1.4	1.1	1.1	
N of Valid	638	689	566	439	2332	
N of Miss	142	142	68	58	410	

Table 238: How wrong do your parents feel it would be for YOU to: steal something?

Response	6	8	10	12	Total	
Very wrong	92.0	87.6	88.9	85.3	88.7	
Wrong	6.4	9.6	9.7	11.6	9.1	
A little bit wrong	0.8	1.9	1.1	1.8	1.4	
Not at all wrong	0.8	0.9	0.4	1.4	0.8	
N of Valid	637	688	567	441	2333	
N of Miss	143	143	67	56	409	

Table 239: How wrong do your parents feel it would be for YOU to: draw graffiti, write things, or draw pictures on buildings or other property (without the owner's permission)?

Response	6	8	10	12	Total
Very wrong	92.8	86.4	85.5	83.7	87.4
Wrong	4.4	9.4	10.2	10.4	8.4
A little bit wrong	1.6	3.0	3.4	5.2	3.
Not at all wrong	1.3	1.2	0.9	0.7	
N of Valid	637	691	567	441	
N of Miss	143	140	67	56	

Table 240: How wrong do your parents feel it would be for YOU to: pick a fight with someone?

Response	6	8	10	12	Total
Very wrong	76.0	67.1	68.6	66.6	69.8
Wrong	15.2	19.7	22.2	20.8	19.3
A little bit wrong	6.6	10.4	7.3	9.7	8.5
Not at all wrong	2.2	2.8	2.0	2.9	2.4
N of Valid	638	689	564	443	2334
N of Miss	142	142	70	54	408

Table 241: During the past 12 months, have you talked with at least one of your parents about the dangers of underage drinking and/or drinking and driving? By parents, we mean either your biological parents, adoptive parents, stepparents, or adult guardians - whether or not they live with you.

Response	6	8	10	12	Total	
No	51.1	53.5	53.5	54.9	53.1	
Yes	48.9	46.5	46.5	45.1	46.9	
N of Valid	613	648	536	417	2214	
N of Miss	167	183	98	80	528	

Table 242: The rules in my family are clear.

Response	6	8	10	12	Total		
NO!	6.2	8.6	8.0	7.9	7.7		
no	4.0	7.2	6.2	7.4	6.1		
yes	26.4	31.5	34.3	36.3	31.7		
YES!	63.4	52.7	51.5	48.3	54.5		
N of Valid	628	677	565	443	2313		
N of Miss	152	154	69	54	429		

Table 243: People in my family have serious arguments about the same things, and often insult or yell at each other.

Response	6	8	10	12	Total	
NO!	45.5	36.7	29.2	32.0	36.4	
no	26.6	32.4	34.2	37.8	32.3	
yes	16.7	17.9	21.2	17.8	18.4	
YES!	11.1	13.0	15.3	12.4	13.0	
N of Valid	628	683	561	444	2316	
N of Miss	152	148	73	53	426	

Table 244: When I am not at home, one of my parents knows where I am and who I am with.

Response	6	8	10	12	Total	
NO!	7.7	10.9	7.6	9.5	8.9	
no	3.0	4.7	4.8	7.2	4.8	
yes	19.9	26.8	33.3	33.6	27.8	
YES!	69.4	57.6	54.3	49.8	58.5	
N of Valid	627	680	564	444	2315	
N of Miss	153	151	70	53	427	

Table 245: My family has clear rules about alcohol and drug use.

Response	6	8	10	12	Total		
NO!	11.4	10.2	8.7	9.5	10.0		
no	4.8	8.0	8.4	10.8	7.8		
yes	15.4	24.9	29.7	33.1	25.1		
YES!	68.3	57.0	53.2	46.6	57.1		i
N of Valid	622	679	562	444	2307		
N of Miss	158	152	72	53	435		

Table 246: If you skipped school would you be caught by your parents?

Response	6	8	10	12	Total	
NO!	9.9	11.2	10.5	14.6	11.3	
no	5.1	11.9	11.7	19.1	11.4	
yes	14.9	25.6	28.2	29.5	24.1	
YES!	70.1	51.3	49.6	36.7	53.2	
N of Valid	626	679	563	444	2312	
N of Miss	154	152	71	53	430	

Table 247: My parents ask if I've gotten my homework done.

Response	6	8	10	12	Total	
NO!	6.8	12.7	12.4	17.2	11.9	
no	3.9	12.3	16.2	19.2	12.3	
yes	20.6	24.9	31.1	31.6	26.5	
YES!	68.8	50.1	40.3	32.1	49.3	
N of Valid	622	683	563	443	2311	
N of Miss	158	148	71	54	431	

Table 248: Would your parents know if you did not come home on time?

Response	6	8	10	12	Total	
NO!	7.5	10.3	9.1	11.5	9.5	
no	3.7	6.6	7.7	12.4	7.2	
yes	20.0	25.4	29.2	28.7	25.5	
YES!	68.8	57.7	54.0	47.3	57.8	
N of Valid	629	678	561	442	2310	
N of Miss	151	153	73	55	432	

Table 249: Do you know how to properly dispose of leftover prescription drugs?

Response	6	8	10	12	Total	
No	75.8	74.3	62.0	67.0	70.3	
Yes	24.2	25.7	38.0	33.0	29.7	
N of Valid	603	654	548	430	2235	
N of Miss	177	177	86	67	507	

Table 250: Have any of your brothers or sisters ever: drunk beer, wine or hard liquor (for example, vodka, whiskey or gin)?

Response	6	8	10	12	Total	
No	79.8	64.2	54.1	48.0	62.9	
Yes	15.4	31.8	42.5	46.8	32.9	
I don't have any brothers or sisters	4.8	4.0	3.3	5.2	4.3	
N of Valid	630	676	569	444	2319	
N of Miss	150	155	65	53	423	

Table 251: Have any of your brothers or sisters ever: smoked marijuana?

Response	6	8	10	12	Total		
No	89.8	76.3	67.4	59.6	74.6		
Yes	5.6	19.8	29.2	35.0	21.1		
I don't have any brothers or sisters	4.6	4.0	3.4	5.4	4.3		
N of Valid	627	678	565	443	2313		
N of Miss	153	153	69	54	429		

Table 252: Have any of your brothers or sisters ever: smoked cigarettes?

Response	6	8	10	12	Total	
No	82.1	74.8	69.2	62.7	73.1	
Yes	13.1	21.1	27.4	32.1	22.6	
I don't have any brothers or sisters	4.8	4.1	3.4	5.2	4.3	
N of Valid	624	679	565	445	2313	
N of Miss	156	152	69	52	429	

Table 253: Have any of your brothers or sisters ever: taken a handgun to school?

Response	6	8	10	12	Total	
No	94.6	93.0	93.8	92.3	93.5	
Yes	0.6	2.8	2.8	2.5	2.2	
I don't have any brothers or sisters	4.8	4.1	3.4	5.2	4.3	
N of Valid	627	675	566	443	2311	
N of Miss	153	156	68	54	431	

Table 254: Have any of your brothers or sisters ever: been suspended or expelled from school?

Response	6	8	10	12	Total	
No	74.4	68.7	72.7	67.3	71.0	
Yes	20.8	27.0	23.9	27.7	24.7	
I don't have any brothers or sisters	4.8	4.3	3.3	5.0	4.3	
N of Valid	626	674	568	444	2312	
N of Miss	154	157	66	53	430	

Table 255: Have any of your brothers or sisters ever: used e-cigarettes, e-cigars or e-hookahs (vaping)?

Response	6	8	10	12	Total	
No	85.3	73.6	70.4	66.3	74.6	
Yes	9.9	22.3	26.2	28.5	21.1	
I don't have any brothers or sisters	4.8	4.1	3.4	5.2	4.3	
N of Valid	627	677	565	445	2314	
N of Miss	153	154	69	52	428	

Table 256: Have any of your brothers or sisters ever: used prescription drugs not prescribed to him/her?

Response	6	8	10	12	Total
No	93.3	86.7	86.0	82.5	87.5
Yes	1.8	9.0	10.6	12.4	8.1
I don't have any brothers or sisters	5.0	4.3	3.4	5.2	4.4
N of Valid	625	676	565	445	2311
N of Miss	155	155	69	52	431

Table 257: Have you changed homes in the past year (the last 12 months)?

Response	6	8	10	12	Total	
No	71.0	73.9	74.8	80.6	74.6	
Yes	29.0	26.1	25.2	19.4	25.4	
N of Valid	614	666	544	432	2256	
N of Miss	166	165	90	65	486	

Table 258: How many times have you changed homes since kindergarten?

Response	6	8	10	12	Total	
Never	39.5	34.4	36.7	32.7	36.0	
1 or 2 times	32.4	28.6	31.5	32.5	31.1	
3 or 4 times	15.3	20.3	16.7	16.5	17.4	
5 or 6 times	6.0	9.3	7.5	8.4	7.8	
7 or more times	6.8	7.3	7.7	9.9	7.7	
N of Valid	620	674	562	443	2299	
N of Miss	160	157	72	54	443	

Table 259: Have you changed schools (including changing from elementary to middle and middle to high school) in the past year?

Response	6	8	10	12	Total	
No	64.3	66.8	70.7	81.4	69.9	
Yes	35.7	33.2	29.3	18.6	30.1	
N of Valid	617	665	557	436	2275	
N of Miss	163	166	77	61	467	

Table 260: How many times have you changed schools since kindergarten (including changing from elementary to middle and middle to high school)?

Response	6	8	10	12	Total	
Never	43.8	33.0	34.9	38.2	37.4	
1 or 2 times	32.9	28.8	24.2	24.3	27.9	
3 or 4 times	14.7	25.5	23.9	20.5	21.2	
5 or 6 times	6.4	8.8	9.9	10.5	8.7	
7 or more times	2.2	3.9	7.1	6.6	4.7	
N of Valid	624	670	565	440	2299	
N of Miss	156	161	69	57	443	

Table 261: Has anyone in your family ever had severe alcohol or drug problems?

Response	6	8	10	12	Total	
No	71.5	58.6	58.1	49.4	60.2	
Yes	28.5	41.4	41.9	50.6	39.8	
N of Valid	615	664	565	437	2281	
N of Miss	165	167	69	60	461	

Table 262: About how many adults (over 21) have you known personally who in the past year have: used marijuana, crack, cocaine, or other drugs?

Response	6	8	10	12	Total	
0	77.4	61.3	58.0	52.6	63.2	
1	11.3	16.0	16.2	11.7	13.9	
2	5.1	8.7	8.6	11.2	8.2	
3-4	2.7	6.9	7.6	12.4	7.0	
5	3.5	7.1	9.7	12.1	7.7	
N of Valid	628	677	569	445	2319	
N of Miss	152	154	65	52	423	

Table 263: About how many adults (over 21) have you known personally who in the past year have: sold or dealt drugs?

Response	6	8	10	12	Total
0	87.3	71.7	71.4	63.9	74.3
1	6.4	13.4	11.5	13.5	11.1
2	2.3	6.1	7.1	7.0	5
3-4	1.3	4.0	3.9	7.9	
5	2.7	4.8	6.2	7.7	
N of Valid	622	671	567	443	
N of Miss	158	160	67	54	

Table 264: About how many adults (over 21) have you known personally who in the past year have: done other things that could get them in trouble with the police, like stealing, selling stolen goods, mugging or assaulting others, etc.?

Response	6	8	10	12	Total
0	83.9	70.1	71.1	65.6	73.2
1	7.3	12.7	9.9	11.5	10.3
2	3.5	7.1	7.4	7.6	6.3
3-4	1.1	4.9	4.6	7.4	4.3
5	4.2	5.3	7.1	7.9	5
N of Valid	626	678	567	445	23
N of Miss	154	153	67	52	4

Table 265: About how many adults (over 21) have you known personally who in the past year have: gotten drunk or high?

Response	6	8	10	12	Total	
0	66.6	46.8	42.0	36.2	48.9	
1	15.3	15.6	13.2	16.2	15.1	
2	6.7	12.2	13.2	11.2	10.8	
3-4	3.7	8.0	10.6	12.6	8.4	
5	7.8	17.3	21.1	23.8	16.9	
N of Valid	616	671	555	437	2279	
N of Miss	164	160	79	60	463	

Table 266: How honest were you in filling out this survey?

Response	6	8	10	12	Total																						tal	То		12		.0	1		8			ĵ	6	6															(6	6	,					8	8			1	LO)			1	12	12	12	12	12	12	2	2		7	То	ota	:al	I										
I was very honest	82.2	78.1	77.7	76.6	78.9																						3.9	7		6.6	7	7	77.	•	.1	78	7	2	2	2.2	2.:	2.	32	82	8	8				8	8	32	2	2.	:	.2	2			7	7	8	.1	1		7	7.	.7	7		7	6.	6.6	.6	5.6	5.6	5.6	.6	6	ĵ			78	78.	.9)										
I was honest pretty much of the time	14.0	17.2	16.6	17.2	16.1																						5.1	1		7.2	1	6	16.		.2	17	1)	0	٠.C	4.0	4.	L4	14	1	1				:	1	L4	4	1.	٠.(.0	0	1		1	1	7	.2	2		1	6.	.6	5		1	7.	.2	.2	.2	7.2	7.2	.2	2	2			1	١6.	.1	L		ı								
I was honest some of the time	3.2	3.7	4.3	4.7	3.9																						3.9			4.7		3	4.		.7	3		2	2	1.2	3.:	3.	3	3								3	3	3.		.2	2					3	.7	7			4.	.3	3			4.	.7	.7	.7	1.7	1.7	.7	7	7			:	3.	.9)		ı								
I was honest once in a while	0.6	1.1	1.4	1.6	1.1																						1.1			1.6		4	1.		.1	1		õ	6	1.6	0.0	0.	0	(C	0).	١.(.6	6	,				1	.1	1			1.	.4	ļ			1.	6	.6	6	1.6	1.6	.6	6	5				1.	.1	L										
I was not honest at all	0.0	0.0	0.0	0.0	0.0																						0.0	(0.0		0	0.		0.0	0)	0).C	0.0	0.	0	(C	0).).(.0	0)				0	0.0	О		(0.	.0)			0.	0.0	.0	0.0	0.0	0.0	.0	0)			(0.	.0)										
N of Valid	681	711	579	448	2419																						19	24		148	4	9	57		11	71		L	1	81	8	68	68	6	6						6	6	58	8	8	31	1				7	71	11	1		5	57	79)		2	44	48	48	48	48	48	48	8	3	Γ	2	24	41	19)										
N of Miss	99	120	55	49	323																						23	3		49		5	5		20	12)	9	99	9	9	ç										ç	9	9	9	9)			1	12	20	0			5	55	5			4	49	49	49	49	49	49	9	9			3	32	23	3										