2017 APIA Arkansas Prevention Needs Assessment Survey

Region 1 Frequency Distribution Tables

Counties: Benton, Carroll, Madison, Washington

Arkansas Department of Human Services, Division of Aging, Adults and Behavioral Health Services

And

University of Arkansas at Little Rock
MidSOUTH Center for Prevention and Training

Conducted by International Survey Associates dba Pride Surveys

Contents

C	Contents			
1	INTRODUCTION	11		
2	PERCENTAGE TABLES	15		

List of Frequency Distribution Tables

2	Λ	
	Age	16
3		16
4	What is your race? Black or African American	17
5	What is your race? Asian	17
6	What is your race? American Indian	17
7	What is your race? Alaska Native	17
8	What is your race? White	18
9	What is your race? Native Hawaiian or Other Pacific Islander	18
10		18
11		
		19
12		
		19
13		_
		19
14		
		20
15		
		20
16		_0
		20
17		20
		20
18		20
10		21
10		21
19		21
20		21
20		21
21		21
21		21
22		21
22		22
72		22
23		22
24		22
24		22
25		22
25		22
26		22
∠0		വാ
	people live there with you! Stepsister(s)	23
	3 4 5 6 7 8 9	Are you Hispanic or Latino? What is your race? Asian What is your race? Asian What is your race? American Indian What is your race? American Indian What is your race? Alaska Native What is your race? White What is your race? Native Hawaiian or Other Pacific Islander What is your race? Other What is your race? Other What is your race? Other What is the highest level of schooling completed by your mother or father? Think of where you live most of the time. Which of the following people live there with you? Mother Think of where you live most of the time. Which of the following people live there with you? Stepmother Think of where you live most of the time. Which of the following people live there with you? Foster Mother Think of where you live most of the time. Which of the following people live there with you? Grandmother Think of where you live most of the time. Which of the following people live there with you? Aunt Think of where you live most of the time. Which of the following people live there with you? Father Think of where you live most of the time. Which of the following people live there with you? Stepfather Think of where you live most of the time. Which of the following people live there with you? Stepfather Think of where you live most of the time. Which of the following people live there with you? Foster Father Think of where you live most of the time. Which of the following people live there with you? Grandfather Think of where you live most of the time. Which of the following people live there with you? Grandfather Think of where you live most of the time. Which of the following people live there with you? Other Adults Think of where you live most of the time. Which of the following people live there with you? Stepbrother(s) Think of where you live most of the time. Which of the following people live there with you? Stepbrother(s) Think of where you live most of the time. Which of the following people live there with you? Stepbrother(s) Think of where you live most of the time. Which of the follo

27	Think of where you live most of the time. Which of the following people live there with you? Other Children	23
28	In my school, students have lots of chances to help decide things like class activities and rules.	23
29	Teachers ask me to work on special classroom projects	23
30	My teacher(s) notices when I am doing a good job and lets me know	
	about it.	24
31	There are lots of chances for students in my school to get involved	
	in sports, clubs, and other school activities outside of class	24
32	There are lots of chances for students in my school to talk with a	
	teacher one-on-one.	24
33	I feel safe at my school	25
34	The school lets my parents know when I have done something well.	25
35	My teachers praise me when I work hard in school	25
36	Are your school grades better than the grades of most students in	
	your class?	26
37	I have lots of chances to be part of class discussions or activities	26
38	Now thinking back over the past year in school, how often did you:	
	enjoy being in school?	26
39	Now thinking back over the past year in school, how often did you:	
	hate being in school?	27
40	Now thinking back over the past year in school, how often did you:	
	try to do your best work in school?	27
41	How often do you feel that the school work you are assigned is	
	meaningful and important?	27
42	Putting them all together, what were your grades like last year?	28
43	How important do you think the things you are learning in school	20
4.4	are going to be for your later life?	28
44	During the LAST FOUR WEEKS how many whole days of school	20
4.5	have you missed because you skipped or "cut"?	28
45	What are the chances you would be seen as cool if you: smoked	20
46	cigarettes?	29
40	at school?	29
47	What are the chances you would be seen as cool if you: began	29
41	drinking alcoholic beverages regularly, that is, at least once or twice	
	a month?	29
48	What are the chances you would be seen as cool if you: defended	23
40	someone who was being bullied?	30
49	What are the chances you would be seen as cool if you: smoked	50
	marijuana?	30
50	What are the chances you would be seen as cool if you: carried a	
	handgun?	30
51	What are the chances you would be seen as cool if you: used e-	
	cigarettes, e-cigars or e-hookahs (vaping)?	31

52	What are the chances you would be seen as cool if you: bullied someone or cyber bullied someone?	31
53	Think of your four best friends (the friends you feel closest to). In the past year (12 months), how many of your best friends have:	0.1
54	participated in clubs, organizations or activities at school? Think of your four best friends (the friends you feel closest to). In the past year (12 months), how many of your best friends have: smoked cigarettes?	31
55	Think of your four best friends (the friends you feel closest to). In the past year (12 months), how many of your best friends have: tried beer, wine or hard liquor (for example, vodka, whiskey, or gin)	
56	when their parents didn't know about it?	32
57	used e-cigarettes, e-cigars, or e-hookahs?	32
58	used marijuana?	33
59	getting high?	33
60	used synthetic marijuana (K2, spice) or bath salts?	33
61	used LSD, cocaine, amphetamines, or other illegal drugs? Think of your four best friends (the friends you feel closest to). In the past year (12 months), how many of your best friends have:	34
62	been bullied?	34
63	been suspended from school?	34
64	carried a handgun?	35
65	illegal drugs?	35
	regularly attended religious services?	35

66	Think of your four best friends (the friends you feel closest to). In the past year (12 months), how many of your best friends have:	
	stolen or tried to steal a motor vehicle such as a car or motorcycle?	36
67	Think of your four best friends (the friends you feel closest to). In	
	the past year (12 months), how many of your best friends have:	
	been arrested?	36
68	Think of your four best friends (the friends you feel closest to). In	
	the past year (12 months), how many of your best friends have:	26
60	dropped out of school?	36
69	the past year (12 months), how many of your best friends have:	
	been members of a gang?	37
70	How old were you when you first: smoked marijuana?	37
70 71	How old were you when you first: smoked a cigarette, even just a	31
11	puff?	38
72	How old were you when you first: had more than a sip or two of	
	beer, wine or hard liquor (for example, vodka, whiskey, or gin)?	38
73	How old were you when you first: began drinking alcoholic beverages	
	regularly, that is, at least once or twice a month?	39
74	How old were you when you first: used Pegaramide (peg, Peggy)? .	39
75	How old were you when you first: got suspended from school?	40
76	How old were you when you first: got arrested?	40
77	How old were you when you first: carried a handgun?	41
78	How old were you when you first: used e-cigarettes, e-cigars, or	41
70	e-hookahs (vaping)?	41 42
79 80	How old were you when you first: belonged to a gang? How old were you when you first: used prescription drugs not pre-	42
00	scribed to you?	42
81	How wrong do you think it is for someone your age to: take a	42
01	handgun to school?	43
82	How wrong do you think it is for someone your age to: steal anything?	43
83	How wrong do you think it is for someone your age to: pick a fight	
	with someone?	43
84	How wrong do you think it is for someone your age to: attack	
	someone with the idea of seriously hurting them?	44
85	How wrong do you think it is for someone your age to: stay away	
	from school all day when their parents think they are at school?	44
86	How wrong do you think it is for someone your age to: drink beer,	
	wine or hard liquor (for example, vodka, whiskey, or gin) regularly? .	44
87	How wrong do you think it is for someone your age to: smoke	
	cigarettes?	45
88	How wrong do you think it is for someone your age to: smoke	
	marijuana?	45

89	How wrong do you think it is for someone your age to: use prescription drugs or non-prescription drugs for the purpose of getting	
	high?	45
90	How wrong do you think it is for someone your age to: use synthetic marijuana (K2, spice) or bath salts?	46
91	How wrong do you think it is for someone your age to: use LSD,	
_	cocaine, amphetamines or another illegal drug?	46
92	How wrong do you think it is for someone your age to: use e-	
32	cigarettes, e-cigars or e-hookahs (vaping)?	46
93	At school during the past 12 months, did you receive help from the	70
33	resource teacher, speech therapist or other special education teacher?	47
94	How many times in the past year (12 months) have you: been	71
J 4	suspended from school?	47
95	How many times in the past year (12 months) have you: carried a	71
33	handgun?	47
96	How many times in the past year (12 months) have you: sold illegal	71
90	drugs?	48
97	How many times in the past year (12 months) have you: stolen or	70
31	tried to steal a motor vehicle such as a car or motorcycle?	48
98	How many times in the past year (12 months) have you: participated	10
50	in clubs, organizations or activities at school?	48
99	How many times in the past year (12 months) have you: been arrested?	49
100	How many times in the past year (12 months) have you: attacked	
	someone with the idea of seriously hurting them?	49
101	How many times in the past year (12 months) have you: been drunk	
	or high at school?	49
102	How many times in the past year (12 months) have you: taken a	
	handgun to school?	50
103	How many times in the past year (12 months) have you: used e-	
	cigarettes, e-cigars, or e-hookahs (vaping)?	50
104	Are you currently on probation, or assigned a probation officer with	
	Juvenile Court?	50
105	Have you ever belonged to a gang?	51
106	If you have ever belonged to a gang, did that gang have a name?	51
107	You are at a party at someone's house, and one of your friends offers	
	you a drink containing alcohol. What would you say or do?	51
108	How often do you attend religious services or activities?	52
109	· · · · · · · · · · · · · · · · · · ·	52
110	It is important to think before you act	52
111	Sometimes I think that life is not worth it	53
112	At times I think I am no good at all	53
113	All in all, I am inclined to think that I am a failure	53
114	In the past year, have you felt depressed or sad MOST days, even	
	if you felt okay sometimes?	54
115	It is all right to beat up people if they start the fight	54

116	I think it is okay to take something without asking if you can get away with it.	54
117	Where do you get the most information about living a drug and alcohol free life? Parents/guardians	55
118	Where do you get the most information about living a drug and alcohol free life? Friends	55
119	Where do you get the most information about living a drug and alcohol free life? Family members	55
120	Where do you get the most information about living a drug and alcohol free life? School	56
121	Where do you get the most information about living a drug and alcohol free life? Internet	56
122	Where do you get the most information about living a drug and alcohol free life? TV	56
123	Where do you get the most information about living a drug and alcohol free life? Social media	57
124	How much do you think people risk harming themselves (physically or in other ways) if they: smoked one or more packs of cigarettes	51
125	per day?	57
126	or in other ways) if they: try marijuana once or twice? How much do you think people risk harming themselves (physically	57
	or in other ways) if they: smoke marijuana once or twice a week?	58
127	How much do you think people risk harming themselves (physically or in other ways) if they: take one or two drinks of an alcoholic beverage (beer, wine, liquor) nearly every day?	58
128	How much do you think people risk harming themselves (physically or in other ways) if they: have five or more drinks of an alcoholic	
129	beverage once or twice a weekend?	58
	or in other ways) if they: use prescription drugs that are not prescribed to them?	59
130	How much do you think people risk harming themselves (physically or in other ways) if they: use non-prescription drugs to get high?	59
131	How much do you think people risk harming themselves (physically or in other ways) if they: use e-cigarettes, e-cigars, or e-hookahs? .	59
132	Have you ever used smokeless tobacco (chew, snuff, plug, dipping tobacco, or chewing tobacco)?	60
133	How often have you used smokeless tobacco during the past 30 days?	60
134	Have you ever smoked cigarettes?	60
135	How frequently have you smoked cigarettes during the past 30 days?	61
136	Which statement best describes rules about smoking inside your home or your family cars?	61
137	Have you ever used e-cigarettes, e-cigars, or e-hookahs (vaping)?	61

138	How frequently have you used e-cigarettes, e-cigars, or e-hookahs (vaping)?	62
139	During this school year, were you taught in any of your classes about	02
	the dangers of tobacco use?	62
140	During the past 12 months, have you participated in any community activities to discourage people your age from using cigarettes, chew-	
	ing tobacco, snuff, dip or cigars, e-cigarettes, e-cigars, or e-hookahs?	62
141	Think back over the last two weeks. How many times have you had five or more alcoholic drinks in a row?	63
142	During the past 30 days, how many times did you ride in a car or other vehicle driven by someone who had been drinking alcohol or using drugs to get high?	63
143	During the past 30 days, how many times did you drive a car or other vehicle when you had been drinking alcohol or using drugs to	
	get high?	63
144	If you drank alcohol (not just a sip or taste) in the past year, where did you usually drink it?	64
145	How do you feel about someone your age having one or two drinks of an alcoholic beverage nearly every day?	64
146	On how many occasions have you had alcoholic beverages (beer, wine or hard liquor) to drink in your lifetime - more than just a few	01
	sips?	64
147	On how many occasions have you drunk one of more drinks of an alcoholic beverage during the past 30 days?	65
148	On how many occasions have you used marijuana (grass, pot) or hashish (hash, hash oil) in your lifetime?	65
149	On how many occasions have you used marijuana (grass, pot) or hashish (hash, hash oil) during the past 30 days?	65
150	On how many occasions have you used LSD or other psychedelics in your lifetime?	66
151	On how many occasions have you used LSD or other psychedelics	
152	during the past 30 days?	66
153	On how many occasions have you used cocaine or crack during the past 30 days?	67
154	On how many occasions have you sniffed glue, breathed the contents of an aerosol spray can, or inhaled other gases or sprays, in order to	01
155	get high in your lifetime?	67
155	On how many occasions have you sniffed glue, breathed the contents of an aerosol spray can, or inhaled other gases or sprays, in order to	-
156	get high during the past 30 days?	67
156	On how many occasions have you used Pegaramide (peg, Peggy, etc.) in your lifetime?	68

157	On how many occasions have you used Pegaramide (peg, Peggy, etc.) during the past 30 days?	68
158	On how many occasions have you used synthetic marijuana (K2,	00
	spice) in your lifetime?	68
159	On how many occasions have you used synthetic marijuana (K2, spice) during the past 30 days?	69
160	On how many occasions have you used methamphetamines (meth, speed, crank, crystal meth) in your lifetime?	69
161	On how many occasions have you used methamphetamines (meth, speed, crank, crystal meth) in the past 30 days?	69
162	On how many occasions have you used other chemical products (bath salts, plant food, etc.) in your lifetime?	70
163	On how many occasions have you used other chemical products (bath salts, plant food, etc.) during the past 30 days?	70
164	On how many occasions have you used heroin or other opiates in	
165	your lifetime?	70
166	the past 30 days?	71
167	in your lifetime? On how many occasions have you used MDMA ('X', 'E', or ecstasy)	71
168	during the past 30 days? On how many occasions have you taken prescription drugs (such as	71
169	Valium, Xanax, Ritalin, Adderall, OxyContin, Tramadol, or sleeping pills) not prescribed to you in your lifetime?	72
	Valium, Xanax, Ritalin, Adderall, OxyContin, Tramadol, or sleeping pills) not prescribed to you during the past 30 days?	72
170	On how many occasions have you taken non-prescription medicines such as diet pills (for example, Dietac, Dexatrim or Prolamine), stay-awake pills (for example No-Doz, Vivarin, or Wake), or cough	
171	or cold medicines (robos, DXM, etc.) to get high in your lifetime? . On how many occasions have you taken non-prescription medicines	72
	such as diet pills (for example, Dietac, Dexatrim or Prolamine), stay-awake pills (for example No-Doz, Vivarin, or Wake), or cough or cold medicines (robos, DXM, etc.) to get high during the past	
172	30 days?	73
173	drinking alcoholic beverages during the past 30 days? On how many occasions have you drunk flavored alcoholic bev-	73
	erages, sometimes called 'alcopops' (like Mike's Hard Lemonade, Smirnoff Ice, Bacardi Breezers, etc.) in your lifetime?	73
174	On how many occasions have you drunk flavored alcoholic beverages, sometimes called 'alcopops' (like Mike's Hard Lemonade,	
	Smirnoff Ice, Bacardi Breezers, etc.) during the past 30 days?	74

175	If you smoked cigarettes (not just a puff or drag) in the past year, how did you usually get them?	. 74
176	If you used e-cigarettes, e-cigars, or e-hookahs (not just a puff or drag) in the past year, how did you usually get them? - I did not	
177	use e-cigarettes, e-cigars, or e-hookahs in the past year	. 75
	them in a store such as a convenience store, supermarket, discount store, or gas station	. 75
178	If you used e-cigarettes, e-cigars, or e-hookahs (not just a puff or drag) in the past year, how did you usually get them? - I got them on the Internet	. 75
179	If you used e-cigarettes, e-cigars, or e-hookahs (not just a puff or drag) in the past year, how did you usually get them? - I got them	75
180	at a store that sells electronic cigarettes, such as a "vape shop" If you used e-cigarettes, e-cigars, or e-hookahs (not just a puff or drag) in the past year, how did you usually get them? - I got them	. 75
181	from a family member	. 76
182	from a friend	. 76
183	got them for me	. 76
184	drag) in the past year, how did you usually get them? - I took them from a store or shop	. 76
185	drag) in the past year, how did you usually get them? - I got them some other way	. 77
	past year, how did you usually get it? - I did not use marijuana (grass, pot) in the past year	. 77
186	If you used marijuana (grass, pot) (not just a puff or drag) in the past year, how did you usually get it? - I bought it myself	. 77
187	If you used marijuana (grass, pot) (not just a puff or drag) in the past year, how did you usually get it? - I got it from someone at school	. 77
188	If you used marijuana (grass, pot) (not just a puff or drag) in the past year, how did you usually get it? - I got it from someone with	
189	a medical marijuana card	. 78
	sister	. 78

190	If you used marijuana (grass, pot) (not just a puff or drag) in the	
	past year, how did you usually get it? - I got it from another relative	78
191	If you used marijuana (grass, pot) (not just a puff or drag) in the	
	past year, how did you usually get it? - Other	78
192	If you drank alcohol (not just a sip or taste) in the past year, how	
	did you usually get it?	79
193	If you used prescription drugs or over the counter drugs without a	
	doctor telling you to use it or for the purpose of getting high, where	
	did you get these drugs? - Did not use	79
194	If you used prescription drugs or over the counter drugs without a	
	doctor telling you to use it or for the purpose of getting high, where	
	did you get these drugs? - Bought or took from store or shop	80
195	If you used prescription drugs or over the counter drugs without a	
	doctor telling you to use it or for the purpose of getting high, where	
	did you get these drugs? - Got from parents with permission	80
196	If you used prescription drugs or over the counter drugs without a	
	doctor telling you to use it or for the purpose of getting high, where	
107	did you get these drugs? - Got from home without permission	80
197	If you used prescription drugs or over the counter drugs without a	
	doctor telling you to use it or for the purpose of getting high, where	00
100	did you get these drugs? - Got from relative with permission	80
198	If you used prescription drugs or over the counter drugs without a	
	doctor telling you to use it or for the purpose of getting high, where	01
100	did you get these drugs? - Got from relative without permission	81
199	If you used prescription drugs or over the counter drugs without a	
	doctor telling you to use it or for the purpose of getting high, where	01
200	did you get these drugs? - Got from friend's home with permission . If you used prescription drugs or over the counter drugs without a	81
200	doctor telling you to use it or for the purpose of getting high, where	
	did you get these drugs? - Got from friend's home without permission	Ω1
201	If you used prescription drugs or over the counter drugs without a	01
201	doctor telling you to use it or for the purpose of getting high, where	
	did you get these drugs? - Got from friend at school	81
202	If you used prescription drugs or over the counter drugs without a	01
202	doctor telling you to use it or for the purpose of getting high, where	
	did you get these drugs? - Got from friend at party	82
203	If you used prescription drugs or over the counter drugs without a	-
	doctor telling you to use it or for the purpose of getting high, where	
	did you get these drugs? - Got from friend, elsewhere	82
204	If you used prescription drugs or over the counter drugs without a	
	doctor telling you to use it or for the purpose of getting high, where	
	did you get these drugs? - Got from internet sale	82
205	During the last month, about how many marijuana cigarettes, or	
	the equivalent, did you smoke a day, on the average?	83
	-	

206	How wrong do your friends feel it would be for YOU to: have one or two drinks of an alcoholic beverage nearly every day?	. 83
207	How wrong do your friends feel it would be for YOU to: smoke	. 03
	tobacco?	. 83
208	How wrong do your friends feel it would be for YOU to: smoke	
200	marijuana?	. 84
209	How wrong do your friends feel it would be for YOU to: use prescription drugs not prescribed to you?	. 84
210	How wrong would most adults (over 21) in your neighborhood think	. 04
	it is for kids your age: to use marijuana?	. 84
211	How wrong would most adults (over 21) in your neighborhood think	
	it is for kids your age: to drink alcohol?	. 85
212	How wrong would most adults (over 21) in your neighborhood think	
212	it is for kids your age: to smoke cigarettes?	. 85
213	How much do each of the following statements describe your neighborhood? crime and/or drug selling	. 85
214	How much do each of the following statements describe your neigh-	. 03
	borhood? fights	. 86
215	How much do each of the following statements describe your neigh-	
	borhood? lots of empty or abandoned buildings	. 86
216	How much do each of the following statements describe your neigh-	
017	borhood? lots of graffiti	
217	I feel safe in my neighborhood	. 87
218	caught by the police?	. 87
219	If a kid drank some beer, wine or hard liquor (for example, vodka,	. 01
	whiskey, or gin) in your neighborhood would he or she be caught by	
	the police?	. 87
220	If a kid carried a handgun in your neighborhood would he or she be	
001	caught by the police?	. 88
221	If you wanted to get some cigarettes, how easy would it be for you to get some?	. 88
222	If you wanted to get some beer, wine or hard liquor (for example,	. 00
	vodka, whiskey, or gin), how easy would it be for you to get some?	. 88
223	If you wanted to get a drug like cocaine, LSD, or amphetamines,	
	how easy would it be for you to get some?	. 89
224	If you wanted to get a handgun, how easy would it be for you to	
225	get one?	. 89
225	If you wanted to get some marijuana, how easy would it be for you to get some?	. 89
226	If you wanted to get prescription drugs for the purpose of getting	. 09
220	high, how easy would it be for you to get some?	. 90
227	If you wanted to get synthetic marijuana such as K2 or chemical	
	products such as bath salts to get high, how easy would it be for	
	you to get some?	. 90

228	If you wanted to get steroids to use or to enhance athletic performance, how easy would it be for you to get some?	90
229	If you wanted to get e-cigarettes, e-cigars, or e-hookahs, how easy	
230	would it be for you to get some?	91
231	prevention programs or seen any alcohol prevention messages in your school or community? Yes, a school-based program focused on preventing underage drinking and/or drinking and driving During the past 12 months, have you participated in any alcohol prevention programs or seen any alcohol prevention messages in your school or community? Yes, a community-based program focused	91
232	on preventing underage drinking and/or drinking and driving (for example, through your church or temple or through youth groups like Boys and Girls Club or 4-H). During the past 12 months, have you participated in any alcohol prevention programs or seen any alcohol prevention messages in your school or community? Yes, a media campaign addressing underage	91
233	drinking and/or drinking and driving (for example, newspaper ads, posters, pamphlets, radio, TV)	92
	prevention programs or seen any alcohol prevention messages in your school or community? No	92
234	or two drinks of an alcoholic beverate nearly every day?	92
235	How wrong do your parents feel it would be for YOU to: smoke tobacco?	92
236	How wrong do your parents feel it would be for YOU to: smoke marijuana?	93
237	How wrong do your parents feel it would be for YOU to: use prescription drugs not prescribed to you?	93
238	How wrong do your parents feel it would be for YOU to: steal something?	93
239	How wrong do your parents feel it would be for YOU to: draw graffiti, write things, or draw pictures on buildings or other property (without the owner's permission)?	
240	How wrong do your parents feel it would be for YOU to: pick a	
241	fight with someone?	94
242	they live with you	94
242243	The rules in my family are clear. People in my family have serious arguments about the same things,	95
	and often insult or yell at each other	95

244	When I am not at home, one of my parents knows where I am and	
	who I am with.	95
245	My family has clear rules about alcohol and drug use	96
246	If you skipped school would you be caught by your parents?	96
247	My parents ask if I've gotten my homework done	96
248	Would your parents know if you did not come home on time?	97
249	Do you know how to properly dispose of leftover prescription drugs?	97
250	Have any of your brothers or sisters ever: drunk beer, wine or hard	
	liquor (for example, vodka, whiskey or gin)?	97
251	Have any of your brothers or sisters ever: smoked marijuana?	97
252	Have any of your brothers or sisters ever: smoked cigarettes?	98
253	Have any of your brothers or sisters ever: taken a handgun to school?	98
254	Have any of your brothers or sisters ever: been suspended or expelled	
	from school?	98
255	Have any of your brothers or sisters ever: used e-cigarettes, e-cigars	
	or e-hookahs (vaping)?	98
256	Have any of your brothers or sisters ever: used prescription drugs	
	not prescribed to him/her?	99
257	Have you changed homes in the past year (the last 12 months)?	99
258	How many times have you changed homes since kindergarten?	99
259	Have you changed schools (including changing from elementary to	
	middle and middle to high school) in the past year?	99
260	How many times have you changed schools since kindergarten (in-	
	cluding changing from elementary to middle and middle to high	
	school)?	.00
261	Has anyone in your family ever had severe alcohol or drug problems? 1	.00
262	About how many adults (over 21) have you known personally who	
	in the past year have: used marijuana, crack, cocaine, or other drugs?1	.00
263	About how many adults (over 21) have you known personally who	
	in the past year have: sold or dealt drugs?	.01
264	About how many adults (over 21) have you known personally who	
	in the past year have: done other things that could get them in	
	trouble with the police, like stealing, selling stolen goods, mugging	
		01
265	About how many adults (over 21) have you known personally who	
	in the past year have: gotten drunk or high?	01
266	How honest were you in filling out this survey?	.02

List of Figures

1	Grade Chart .															12
2	Gender Chart															13
3	Age Chart															14

1 INTRODUCTION

This report was generated from data collected on the 2017 Arkansas Prevention Needs Assessment Student Survey. This report contains basic frequency tables of all data collected and graphs on the selected demographic variables of grade, gender and age.

Questions regarding the information found in this report can be directed to:

International Survey Associates dba Pride Surveys

Mr. Jay Gleaton 2140 Newmarket Parkway Suite 116 Marietta, GA 30067

Telephone: (800) 279-6361 Fax: (770) 726-9327

Website: http://www.pridesurveys.com



A note on the changing regions:

For the purposes of prevention in the state of Arkansas in 2013 the state moved from a 13-region system to an 8-region system. For the 2017 survey year the state reverted back to a 13-region system.

What this means for your regional data:

We have retroactively calculated all tables and year to year comparisons for THIS REPORT back to 13 regions. Because of this your reports from 2013 to 2016 that contain 8-regions CAN NOT BE COMPARED directly with this year's regional report. Regional reports will have different school groupings and will not be representative of the current 13-region system.

To reiterate, data in this report going back in time is comparable to previous years in the report because we recalculated previous years to 13 regions. However, the data should not be compared against any regional report going back 4 years because the regions were defined differently and represent different cohorts of students.

What this means for statewide, county, and school data:

This change will only affect the regional data. All other data is comparable with previous years.

Grade Chart

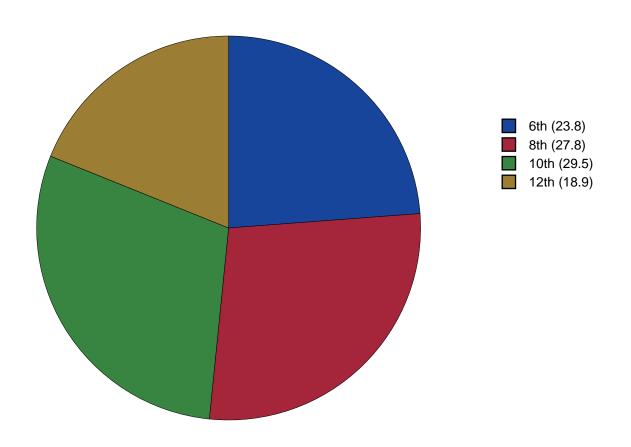


Figure 1: Grade Chart

Gender Chart

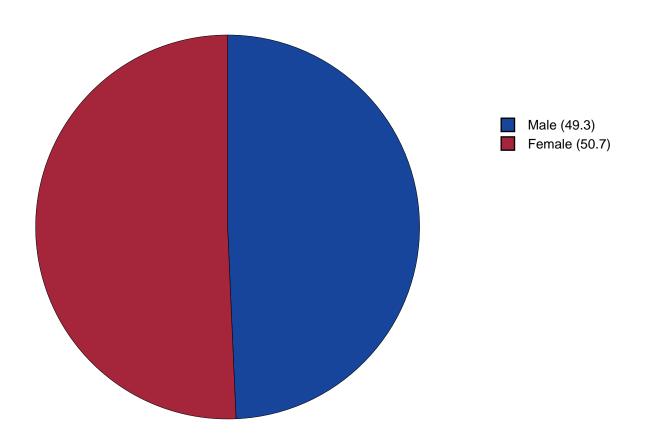


Figure 2: Gender Chart

Age Chart

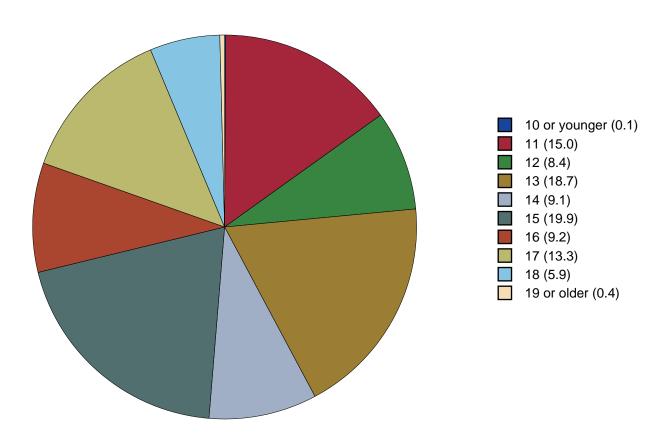


Figure 3: Age Chart

2 PERCENTAGE TABLES

The following tables contain frequency distribution detailing how your students responded to each question on the survey. The tables appear in the same order as the questions on the survey. The tables include breakdowns by grade level as well as overall percentages. The *N* of *Valid* row is a frequency count of the number of valid responses to each question for each grade and overall. The *N* of *Miss* row is a frequency count of the number of invalid(marked more than one response) or missing (i.e. did not respond) responses to each question for each grade and overall.

For the questions that allowed more than one response (i.e. race, live with, etc.) each response becomes a separate table. If a student did not mark the response, that was counted as a NO response, and if they did mark the response, that was counted as a YES response. Since a non response is a valid response for these questions, the *N of Miss* will always be zero for these questions.

Table 1: Gender

Response	6	8	10	12	Total	
Male	50.6	48.6	49.1	49.2	49.3	
Female	49.4	51.4	50.9	50.8	50.7	
N of Valid	3621	4215	4459	2843	15138	
N of Miss	54	83	102	85	324	

Table 2: Age

Response	6	8	10	12	Total	
10 or younger	0.4	0.0	0.0	0.0	0.1	
11	63.0	0.0	0.0	0.0	15.0	
12	35.0	0.4	0.0	0.0	8.4	
13	1.6	65.8	0.0	0.0	18.7	
14	0.1	32.3	0.5	0.0	9.1	
15	0.0	1.5	66.3	0.0	19.9	
16	0.0	0.0	31.0	0.5	9.2	
17	0.0	0.0	2.1	67.0	13.3	
18	0.0	0.0	0.2	30.5	5.9	
19 or older	0.0	0.0	0.0	2.0	0.4	
N of Valid	3652	4280	4535	2920	15387	
N of Miss	23	18	26	8	75	

Table 3: Are you Hispanic or Latino?

Response	6	8	10	12	Total	
No	66.0	70.9	70.0	71.8	69.7	
Yes	34.0	29.1	30.0	28.2	30.3	
N of Valid	3508	4213	4493	2898	15112	
N of Miss	167	85	68	30	350	

Table 4: What is your race? Black or African American

Response	6	8	10	12	Total	
No	94.5	94.8	95.4	96.0	95.1	
Yes	5.5	5.2	4.6	4.0	4.9	
N of Valid	3542	4176	4388	2797	14903	
N of Miss	0	0	0	0	0	

Table 5: What is your race? Asian

Response	6	8	10	12	Total
No	97.5	96.4	96.2	95.1	96.4
Yes	2.5	3.6	3.8	4.9	3.6
N of Valid	3542	4176	4388	2797	14903
N of Miss	0	0	0	0	0

Table 6: What is your race? American Indian

Response	6	8	10	12	Total
No 9	92.3	93.7	94.1	95.3	93.8
Yes	7.7	6.3	5.9	4.7	6.2
N of Valid 35	542	4176	4388	2797	14903
N of Miss	0	0	0	0	0

Table 7: What is your race? Alaska Native

Response	6	8	10	12	Total	
No	99.6	99.8	99.8	99.7	99.7	
Yes	0.4	0.2	0.2	0.3	0.3	
N of Valid	3542	4176	4388	2797	14903	
N of Miss	0	0	0	0	0	

Table 8: What is your race? White

Response	6	8	10	12	Total	
No	43.5	35.5	31.6	26.8	34.6	
Yes	56.5	64.5	68.4	73.2	65.4	
N of Valid	3542	4176	4388	2797	14903	
N of Miss	0	0	0	0	0	

Table 9: What is your race? Native Hawaiian or Other Pacific Islander

Response	6	8	10	12	Total
No	95.2	96.3	95.8	95.2	95.7
Yes	4.8	3.7	4.2	4.8	4.3
N of Valid	3542	4176	4388	2797	14903
N of Miss	0	0	0	0	0

Table 10: What is your race? Other

Response	6	8	10	12	Total	
No	63.8	72.8	77.0	83.5	73.9	
Yes	36.2	27.2	23.0	16.5	26.1	
N of Valid	3542	4176	4388	2797	14903	
N of Miss	0	0	0	0	0	

Table 11: What is the highest level of schooling completed by your mother or father?

Response	6	8	10	12	Total	
Completed grade school or less	3.9	4.4	5.1	5.5	4.7	
Some high school	3.7	6.2	12.5	14.3	9.1	
Completed high school	11.8	14.7	17.2	17.2	15.2	
Some college	8.5	11.2	12.9	14.2	11.7	
Completed college	19.3	25.1	24.3	24.0	23.3	
Graduate or professional school after col-	9.5	12.6	13.4	12.6	12.1	
lege						
Don't know	41.5	24.2	12.8	9.4	22.0	
Does not apply	1.7	1.5	1.8	2.9	1.9	
N of Valid	3523	4210	4506	2890	15129	
N of Miss	152	88	55	38	333	

Table 12: Think of where you live most of the time. Which of the following people live there with you? Mother

Response	6	8	10	12	Total	
No	10.4	10.4	12.0	13.5	11.4	
Yes	89.6	89.6	88.0	86.5	88.6	
N of Valid	3641	4265	4529	2899	15334	
N of Miss	0	0	0	0	0	

Table 13: Think of where you live most of the time. Which of the following people live there with you? Stepmother

Response	6	8	10	12	Total
No	94.1	94.4	94.5	95.7	94.6
Yes	5.9	5.6	5.5	4.3	5.4
N of Valid	3641	4265	4529	2899	15334
N of Miss	0	0	0	0	0

Table 14: Think of where you live most of the time. Which of the following people live there with you? Foster Mother

Response	6	8	10	12	Total
No	99.7	99.7	99.8	99.7	99.7
Yes	0.3	0.3	0.2	0.3	0.3
N of Valid	3641	4265	4529	2899	15334
N of Miss	0	0	0	0	0

Table 15: Think of where you live most of the time. Which of the following people live there with you? Grandmother

Response	6	8	10	12	Total	
No 8	87.2	90.1	91.5	92.9	90.3	
Yes	12.8	9.9	8.5	7.1	9.7	
N of Valid 3	3641	4265	4529	2899	15334	
N of Miss	0	0	0	0	0	

Table 16: Think of where you live most of the time. Which of the following people live there with you? Aunt

Response	6	8	10	12	Total	
No	93.7	95.7	96.8	96.9	95.8	
Yes	6.3	4.3	3.2	3.1	4.2	
N of Valid	3641	4265	4529	2899	15334	
N of Miss	0	0	0	0	0	

Table 17: Think of where you live most of the time. Which of the following people live there with you? Father

Response	6	8	10	12	Total	
No	31.3	32.4	35.0	34.8	33.4	
Yes	68.7	67.6	65.0	65.2	66.6	
N of Valid	3641	4265	4529	2899	15334	
N of Miss	0	0	0	0	0	

Table 18: Think of where you live most of the time. Which of the following people live there with you? Stepfather

Response	6	8	10	12	Total	
No	87.8	84.4	85.1	87.8	86.0	
Yes	12.2	15.6	14.9	12.2	14.0	
N of Valid	3641	4265	4529	2899	15334	
N of Miss	0	0	0	0	0	

Table 19: Think of where you live most of the time. Which of the following people live there with you? Foster Father

Response	6	8	10	12	Total
No	99.7	99.6	99.8	99.7	99.7
Yes	0.3	0.4	0.2	0.3	0.3
N of Valid	3641	4265	4529	2899	15334
N of Miss	0	0	0	0	0

Table 20: Think of where you live most of the time. Which of the following people live there with you? Grandfather

Response	6	8	10	12	Total	
No	91.5	93.5	95.4	95.8	94.0	
Yes	8.5	6.5	4.6	4.2	6.0	
N of Valid	3641	4265	4529	2899	15334	
N of Miss	0	0	0	0	0	

Table 21: Think of where you live most of the time. Which of the following people live there with you? Uncle

Response	6	8	10	12	Total	
No	93.0	95.1	96.0	96.4	95.1	
Yes	7.0	4.9	4.0	3.6	4.9	
N of Valid	3641	4265	4529	2899	15334	
N of Miss	0	0	0	0	0	

Table 22: Think of where you live most of the time. Which of the following people live there with you? Other Adults

Response	6	8	10	12	Total
No	97.2	97.5	97.9	97.1	97.5
Yes	2.8	2.5	2.1	2.9	2.5
N of Valid	3641	4265	4529	2899	15334
N of Miss	0	0	0	0	0

Table 23: Think of where you live most of the time. Which of the following people live there with you? Brother(s)

Response	6	8	10	12	Total	
No	45.1	45.6	49.1	54.4	48.2	
Yes	54.9	54.4	50.9	45.6	51.8	
N of Valid	3641	4265	4529	2899	15334	
N of Miss	0	0	0	0	0	

Table 24: Think of where you live most of the time. Which of the following people live there with you? Stepbrother(s)

Response	6	8	10	12	Total
No	95.0	94.4	95.5	97.6	95.5
Yes	5.0	5.6	4.5	2.4	4.5
N of Valid	3641	4265	4529	2899	15334
N of Miss	0	0	0	0	0

Table 25: Think of where you live most of the time. Which of the following people live there with you? Sister(s)

Response	6	8	10	12	Total	
No	48.4	47.7	51.5	56.0	50.6	
Yes	51.6	52.3	48.5	44.0	49.4	
N of Valid	3641	4265	4529	2899	15334	
N of Miss	0	0	0	0	0	

Table 26: Think of where you live most of the time. Which of the following people live there with you? Stepsister(s)

Response	6	8	10	12	Total	
No	94.4	95.3	95.9	97.2	95.6	
Yes	5.6	4.7	4.1	2.8	4.4	
N of Valid	3641	4265	4529	2899	15334	
N of Miss	0	0	0	0	0	

Table 27: Think of where you live most of the time. Which of the following people live there with you? Other Children

Response	6	8	10	12	Total	
No	94.1	95.5	95.4	95.1	95.1	
Yes	5.9	4.5	4.6	4.9	4.9	
N of Valid	3641	4265	4529	2899	15334	
N of Miss	0	0	0	0	0	

Table 28: In my school, students have lots of chances to help decide things like class activities and rules.

Response	6	8	10	12	Total
NO!	5.9	6.6	9.1	12.7	8.3
no	35.1	32.4	32.2	32.8	33.1
yes	50.4	52.9	47.8	43.3	49.0
YES!	8.5	8.2	10.9	11.2	9.7
N of Valid	3557	4220	4492	2883	15152
N of Miss	118	78	69	45	310

Table 29: Teachers ask me to work on special classroom projects.

Response	6	8	10	12	Total	
NO!	7.6	8.0	9.0	8.6	8.3	
no	42.1	43.6	44.5	41.4	43.1	
yes	41.0	40.6	40.6	41.8	40.9	
YES!	9.4	7.8	5.9	8.2	7.7	
N of Valid	3531	4204	4470	2867	15072	
N of Miss	144	94	91	61	390	

Table 30: My teacher(s) notices when I am doing a good job and lets me know about it.

Response	6	8	10	12	Total	
NO!	2.7	5.1	7.8	8.2	5.9	
no	18.9	24.6	30.8	28.3	25.8	
yes	54.2	52.9	49.1	50.9	51.7	
YES!	24.2	17.4	12.4	12.5	16.6	
N of Valid	3545	4192	4474	2865	15076	
N of Miss	130	106	87	63	386	

Table 31: There are lots of chances for students in my school to get involved in sports, clubs, and other school activities outside of class.

Response	6	8	10	12	Total
NO!	2.1	1.2	1.7	2.5	1.8
no	9.0	4.7	5.7	7.2	6.5
yes	40.4	37.1	44.4	44.1	41.4
YES!	48.5	57.0	48.2	46.1	50.4
N of Valid	3575	4227	4481	2870	15153
N of Miss	100	71	80	58	309

Table 32: There are lots of chances for students in my school to talk with a teacher one-on-one.

Response	6	8	10	12	Total	
NO!	2.1	2.8	4.0	4.8	3.3	
no	15.9	16.1	21.0	18.6	18.0	
yes	50.5	52.9	55.2	53.5	53.1	
YES!	31.5	28.3	19.8	23.1	25.6	
N of Valid	3544	4209	4473	2867	15093	
N of Miss	131	89	88	61	369	

Table 33: I feel safe at my school.

Response	6	8	10	12	Total	
NO!	2.6	3.5	5.4	6.2	4.3	
no	8.1	11.6	15.8	14.2	12.5	
yes	42.1	55.0	59.7	59.5	54.2	
YES!	47.2	30.0	19.2	20.1	28.9	
N of Valid	3552	4202	4454	2868	15076	
N of Miss	123	96	107	60	386	

Table 34: The school lets my parents know when I have done something well.

Response	6	8	10	12	Total	
NO!	7.5	14.9	22.0	28.1	17.8	
no	35.2	46.0	49.6	45.8	44.5	
yes	40.2	30.7	23.4	20.6	28.9	
YES!	17.0	8.4	5.0	5.4	8.8	
N of Valid	3531	4197	4462	2853	15043	
N of Miss	144	101	99	75	419	

Table 35: My teachers praise me when I work hard in school.

Response	6	8	10	12	Total	
NO!	8.5	11.1	15.3	15.1	12.5	
no	35.1	39.7	45.1	41.4	40.6	
yes	43.8	41.0	33.6	36.3	38.5	
YES!	12.7	8.1	6.1	7.2	8.4	
N of Valid	3459	4171	4465	2865	14960	
N of Miss	216	127	96	63	502	

Table 36: Are your school grades better than the grades of most students in your class?

Response	6	8	10	12	Total	
NO!	5.5	6.3	7.7	5.5	6.4	
no S	33.7	32.4	32.6	28.8	32.1	
yes	46.4	47.1	47.0	50.5	47.6	
YES!	14.4	14.2	12.7	15.3	14.0	
N of Valid	3463	4180	4460	2858	14961	
N of Miss	212	118	101	70	501	

Table 37: I have lots of chances to be part of class discussions or activities.

Response	6	8	10	12	Total	
NO!	2.4	1.8	2.4	3.2	2.4	
no	12.8	11.7	15.1	15.5	13.7	
yes	50.7	58.9	64.6	64.3	59.7	
YES!	34.1	27.5	17.9	16.9	24.2	
N of Valid	3542	4219	4469	2869	15099	
N of Miss	133	79	92	59	363	

Table 38: Now thinking back over the past year in school, how often did you: enjoy being in school?

Response	6	8	10	12	Total	
Never	4.8	5.0	8.5	10.8	7.1	
Seldom	9.7	13.2	17.7	17.4	14.5	
Sometimes	30.9	37.3	40.2	40.6	37.3	
Often	27.6	30.8	25.9	23.8	27.3	
Almost always	27.1	13.6	7.6	7.4	13.9	
N of Valid	3575	4220	4475	2867	15137	
N of Miss	100	78	86	61	325	

Table 39: Now thinking back over the past year in school, how often did you: hate being in school?

Response	6	8	10	12	Total	
Never	15.9	6.2	4.3	5.0	7.7	
Seldom	35.9	29.6	23.1	20.0	27.3	
Sometimes	28.4	37.4	38.4	38.8	35.9	
Often	11.9	17.7	22.4	22.1	18.6	
Almost always	8.0	9.0	11.8	14.2	10.6	
N of Valid	3532	4193	4461	2852	15038	
N of Miss	143	105	100	76	424	

Table 40: Now thinking back over the past year in school, how often did you: try to do your best work in school?

Response	6	8	10	12	Total	
Never	0.5	0.4	0.7	1.2	0.7	
Seldom	1.4	1.5	2.9	3.1	2.2	
Sometimes	6.7	10.9	17.9	20.6	13.8	
Often	22.3	31.9	37.1	38.6	32.5	
Almost always	69.2	55.2	41.3	36.5	50.8	
N of Valid	3535	4177	4442	2859	15013	
N of Miss	140	121	119	69	449	

Table 41: How often do you feel that the school work you are assigned is meaningful and important?

Response	6	8	10	12	Total	
Never	2.8	4.5	8.5	9.6	6.3	
Seldom	8.8	16.2	26.9	29.8	20.2	
Sometimes	27.0	35.4	37.5	37.7	34.5	
Often	32.1	30.5	20.2	17.2	25.3	
Almost always	29.3	13.3	6.9	5.7	13.7	
N of Valid	3545	4206	4454	2858	15063	
N of Miss	130	92	107	70	399	

Table 42: Putting them all together, what were your grades like last year?

Response	6	8	10	12	Total	
Mostly F's	0.8	0.5	1.0	0.6	0.7	
Mostly D's	1.8	2.4	3.6	2.8	2.7	
Mostly C's	10.0	11.5	16.9	16.1	13.6	
Mostly B's	37.3	38.2	37.9	42.4	38.7	
Mostly A's	50.1	47.4	40.6	38.1	44.3	
N of Valid	3458	4123	4408	2837	14826	
N of Miss	217	175	153	91	636	

Table 43: How important do you think the things you are learning in school are going to be for your later life?

Response	6	8	10	12	Total	
Very important	43.9	22.9	12.8	10.0	22.5	
Quite important	28.2	27.9	18.7	17.0	23.2	
Fairly important	19.8	31.2	33.5	33.7	29.7	
Slightly important	6.8	15.5	27.6	31.0	19.9	
Not at all important	1.4	2.5	7.3	8.3	4.7	
N of Valid	3584	4215	4466	2853	15118	
N of Miss	91	83	95	75	344	

Table 44: During the LAST FOUR WEEKS how many whole days of school have you missed because you skipped or "cut"?

Response	6	8	10	12	Total		
None	66.0	72.8	70.3	57.6	67.6		
1	12.9	11.3	10.1	14.7	11.9		
2	7.8	6.0	6.4	10.4	7.4		
3	5.3	4.0	5.2	6.0	5.0		
1-5	5.5	4.1	4.6	6.8	5.1		
5-10	1.9	1.4	2.2	2.9	2.0		
11 or more	0.7	0.5	1.2	1.7	1.0		
N of Valid	3556	4218	4474	2863	15111		
N of Miss	119	80	87	65	351		

Table 45: What are the chances you would be seen as cool if you: smoked cigarettes?

Response	6	8	10	12	Total
No or very little chance	90.1	78.2	71.3	68.0	77.0
Little chance	5.8	11.6	14.6	15.9	12.0
Some chance	2.3	6.5	8.9	10.4	7.0
Pretty good chance	1.0	2.7	3.5	3.4	2
Very good chance	0.7	1.1	1.7	2.3	
N of Valid	3512	4174	4416	2843	
N of Miss	163	124	145	85	

Table 46: What are the chances you would be seen as cool if you: worked hard at school?

Response	6	8	10	12	Total		
No or very little chance	5.6	8.8	12.3	12.5	9.8		
Little chance	7.7	14.7	16.6	15.9	13.9		
Some chance	17.5	24.3	28.3	28.6	24.7		
Pretty good chance	31.8	30.4	26.8	27.5	29.1		
Very good chance	37.3	21.8	16.0	15.4	22.5		
N of Valid	3526	4153	4406	2837	14922		
N of Miss	149	145	155	91	540		

Table 47: What are the chances you would be seen as cool if you: began drinking alcoholic beverages regularly, that is, at least once or twice a month?

Response	6	8	10	12	Total		
No or very little chance	87.8	72.5	53.3	45.7	65.3		
Little chance	6.8	13.3	16.8	16.4	13.4		
Some chance	3.0	7.9	14.5	17.1	10.4		
Pretty good chance	1.4	5.1	11.0	13.1	7.5		
Very good chance	0.9	1.3	4.5	7.6	3.4		
N of Valid	3506	4163	4418	2834	14921		
N of Miss	169	135	143	94	541		

Table 48: What are the chances you would be seen as cool if you: defended someone who was being bullied?

Response	6	8	10	12	Total	
No or very little chance	8.5	8.6	12.1	11.7	10.2	
Little chance	9.4	12.1	15.3	12.6	12.5	
Some chance	17.0	23.0	27.0	27.2	23.6	
Pretty good chance	27.3	29.3	25.9	28.4	27.7	
Very good chance	37.7	26.9	19.7	20.2	26.1	
N of Valid	3518	4167	4406	2832	14923	
N of Miss	157	131	155	96	539	

Table 49: What are the chances you would be seen as cool if you: smoked marijuana?

Response	6	8	10	12	Total	
No or very little chance	90.8	72.0	51.0	43.9	64.9	
Little chance	4.0	9.8	12.1	14.0	9.9	
Some chance	2.6	7.4	14.1	16.9	10.0	
Pretty good chance	1.5	6.1	12.2	13.1	8.1	
Very good chance	1.2	4.7	10.6	12.1	7.0	
N of Valid	3503	4163	4411	2829	14906	
N of Miss	172	135	150	99	556	

Table 50: What are the chances you would be seen as cool if you: carried a handgun?

Response	6	8	10	12	Total			
No or very little chance	83.8	78.1	74.8	75.4	78.0			
Little chance	8.0	11.3	11.7	12.6	10.9			
Some chance	4.1	5.4	7.3	6.1	5.8			
Pretty good chance	2.1	2.5	3.3	2.8	2.7			
Very good chance	2.1	2.7	2.9	3.1	2.7			
N of Valid	3502	4159	4402	2830	14893			
N of Miss	173	139	159	98	569			

Table 51: What are the chances you would be seen as cool if you: used e-cigarettes, e-cigars or e-hookahs (vaping)?

Response	6	8	10	12	Total
No or very little chance	88.2	68.7	54.1	50.5	65.5
Little chance	5.6	11.6	11.8	13.1	10.5
Some chance	3.1	8.9	12.5	13.9	9.6
Pretty good chance	1.5	6.0	10.7	10.4	7.2
Very good chance	1.5	4.7	11.0	12.1	7.2
N of Valid	3494	4173	4409	2834	14910
N of Miss	181	125	152	94	552

Table 52: What are the chances you would be seen as cool if you: bullied someone or cyber bullied someone?

Response	6	8	10	12	Total				
No or very little chance	88.2	68.7	54.1	50.5	65.5				
Little chance	5.6	11.6	11.8	13.1	10.5				
Some chance	3.1	8.9	12.5	13.9	9.6				
Pretty good chance	1.5	6.0	10.7	10.4	7.2				
Very good chance	1.5	4.7	11.0	12.1	7.2				
N of Valid	3494	4173	4409	2834	14910				
N of Miss	181	125	152	94	552				

Table 53: Think of your four best friends (the friends you feel closest to). In the past year (12 months), how many of your best friends have: participated in clubs, organizations or activities at school?

Response	6	8	10	12	Total
0	16.3	8.0	12.3	11.4	11.8
1	13.4	10.4	12.7	12.1	12.1
2	19.7	17.9	19.0	18.3	18.7
3	16.6	18.5	17.4	14.2	16.9
4	33.9	45.2	38.7	44.0	40.4
N of Valid	3485	4135	4385	2819	14824
N of Miss	190	163	176	109	638

Table 54: Think of your four best friends (the friends you feel closest to). In the past year (12 months), how many of your best friends have: smoked cigarettes?

Response	6	8	10	12	Total
0	95.1	85.4	73.8	64.5	80.3
1	3.3	8.7	13.4	15.1	10.0
2	0.9	3.5	5.9	8.9	4.6
3	0.3	1.2	2.8	4.5	2.1
4	0.3	1.2	4.1	6.9	2.9
N of Valid	3500	4132	4377	2819	1482
N of Miss	175	166	184	109	634

Table 55: Think of your four best friends (the friends you feel closest to). In the past year (12 months), how many of your best friends have: tried beer, wine or hard liquor (for example, vodka, whiskey, or gin) when their parents didn't know about it?

Response	6	8	10	12	Total	
0	91.0	73.6	48.4	37.1	63.4	
1	5.6	13.4	17.1	14.9	12.9	
2	1.8	5.4	13.1	14.8	8.6	
3	0.7	3.0	8.1	9.6	5.2	
4	0.9	4.6	13.4	23.6	9.9	
N of Valid	3520	4152	4379	2813	14864	
N of Miss	155	146	182	115	598	

Table 56: Think of your four best friends (the friends you feel closest to). In the past year (12 months), how many of your best friends have: used e-cigarettes, e-cigars, or e-hookahs?

Response	6	8	10	12	Total
0	95.7	82.5	63.0	54.0	74.5
1	2.9	8.7	13.2	12.6	9.4
2	0.8	4.2	9.0	12.2	6.3
3	0.5	2.1	5.1	6.0	3.4
4	0.2	2.5	9.6	15.2	6.4
N of Valid	3519	4152	4378	2811	14860
N of Miss	156	146	183	117	602

Table 57: Think of your four best friends (the friends you feel closest to). In the past year (12 months), how many of your best friends have: used marijuana?

Response	6	8	10	12	Total	
0	96.5	82.3	59.1	48.4	72.4	
1	2.0	8.7	14.3	14.6	9.9	
2	0.7	4.0	9.3	13.6	6.6	
3	0.4	2.2	6.3	8.3	4.1	
4	0.3	2.7	11.0	15.0	6.9	
N of Valid	3496	4140	4375	2799	14810	
N of Miss	179	158	186	129	652	

Table 58: Think of your four best friends (the friends you feel closest to). In the past year (12 months), how many of your best friends have: used prescription drugs or non-prescription drugs for the purpose of getting high?

Response	6	8	10	12	Total
0	96.9	91.5	81.5	77.7	87.2
1	2.2	5.2	8.4	10.1	6.3
2	0.5	1.6	5.1	5.8	3.1
3	0.3	1.0	1.7	2.1	1.3
4	0.1	0.8	3.4	4.2	2.1
N of Valid	3512	4150	4376	2798	14836
N of Miss	163	148	185	130	626

Table 59: Think of your four best friends (the friends you feel closest to). In the past year (12 months), how many of your best friends have: used synthetic marijuana (K2, spice) or bath salts?

Response	6	8	10	12	Total
0	98.5	96.2	92.9	92.2	95.0
1	0.8	2.4	3.3	3.1	2.4
2	0.5	0.7	1.7	2.2	1.2
3	0.1	0.4	0.7	8.0	0.5
4	0.1	0.4	1.3	1.6	0.8
N of Valid	3493	4144	4381	2805	14823
N of Miss	182	154	180	123	639

Table 60: Think of your four best friends (the friends you feel closest to). In the past year (12 months), how many of your best friends have: used LSD, cocaine, amphetamines, or other illegal drugs?

Response	6	8	10	12	Total
0	98.3	94.9	88.3	85.5	91.9
1	1.2	3.3	6.1	8.3	4.6
2	0.3	1.0	2.9	2.7	1.7
3	0.1	0.4	1.1	1.6	0.
4	0.1	0.4	1.7	1.9	
N of Valid	3508	4144	4383	2808	
N of Miss	167	154	178	120	

Table 61: Think of your four best friends (the friends you feel closest to). In the past year (12 months), how many of your best friends have: been bullied?

Response	6	8	10	12	Total	
0	42.3	45.1	58.1	64.0	51.9	
1	27.8	26.5	19.0	16.7	22.7	
2	15.3	13.8	11.4	9.5	12.6	
3	6.2	5.8	4.4	3.7	5.1	
4	8.4	8.9	7.2	6.1	7.7	
N of Valid	3472	4144	4377	2805	14798	
N of Miss	203	154	184	123	664	

Table 62: Think of your four best friends (the friends you feel closest to). In the past year (12 months), how many of your best friends have: been suspended from school?

Response	6	8	10	12	Total	
0	76.4	71.8	71.7	78.0	74.0	
1	15.8	16.5	15.5	12.8	15.3	
2	4.6	6.6	7.1	5.1	6.0	
3	1.6	2.3	2.5	1.7	2.1	
4	1.7	2.8	3.2	2.4	2.6	
N of Valid	3495	4136	4372	2806	14809	
N of Miss	180	162	189	122	653	

Table 63: Think of your four best friends (the friends you feel closest to). In the past year (12 months), how many of your best friends have: carried a handgun?

Response	6	8	10	12	Total
0	95.5	95.4	93.4	93.0	94.4
1	3.1	3.1	3.6	3.3	3.3
2	0.6	0.7	1.3	1.6	1.0
3	0.3	0.3	0.7	0.4	(
4	0.5	0.5	1.1	1.6	
N of Valid	3510	4148	4379	2803	
N of Miss	165	150	182	125	

Table 64: Think of your four best friends (the friends you feel closest to). In the past year (12 months), how many of your best friends have: sold illegal drugs?

Response	6	8	10	12	Total
0	98.4	94.5	85.6	82.9	90.6
1	1.1	3.6	7.8	8.4	5.2
2	0.2	1.1	3.7	4.6	2.3
3	0.1	0.3	0.8	1.5	0.6
4	0.1	0.4	2.1	2.5	1.2
N of Valid	3488	4122	4367	2805	14782
N of Miss	187	176	194	123	680

Table 65: Think of your four best friends (the friends you feel closest to). In the past year (12 months), how many of your best friends have: regularly attended religious services?

Response	6	8	10	12	Total	
0	39.7	24.9	26.4	30.6	29.9	
1	12.5	15.5	17.9	19.9	16.4	
2	14.8	19.5	21.3	19.5	19.0	
3	12.3	16.3	15.6	11.7	14.3	
4	20.6	23.7	18.8	18.3	20.5	
N of Valid	3358	4105	4366	2801	14630	
N of Miss	317	193	195	127	832	

Table 66: Think of your four best friends (the friends you feel closest to). In the past year (12 months), how many of your best friends have: stolen or tried to steal a motor vehicle such as a car or motorcycle?

Response	6	8	10	12	Total
0	97.9	96.4	93.9	95.0	95.7
1	1.5	2.6	3.8	2.6	2.7
2	0.3	0.6	1.2	1.2	0.8
3	0.1	0.2	0.3	0.4	0
4	0.2	0.2	0.8	0.9	
N of Valid	3506	4146	4381	2805	
N of Miss	169	152	180	123	

Table 67: Think of your four best friends (the friends you feel closest to). In the past year (12 months), how many of your best friends have: been arrested?

Response	6	8	10	12	Total
0	97.0	92.6	87.9	87.0	91.2
1	2.2	5.5	7.6	8.0	5.8
2	0.3	1.2	2.3	2.9	1.6
3	0.2	0.3	1.0	1.0	0.6
4	0.2	0.4	1.2	1.1	0.7
N of Valid	3494	4147	4381	2807	1482
N of Miss	181	151	180	121	633

Table 68: Think of your four best friends (the friends you feel closest to). In the past year (12 months), how many of your best friends have: dropped out of school?

Response	6	8	10	12	Total
0	95.6	97.5	93.3	89.9	94.4
1	3.2	2.0	4.5	6.4	3.8
2	0.8	0.4	1.4	2.0	1.3
3	0.2	0.1	0.5	8.0	
4	0.1	0.1	0.4	1.0	
N of Valid	3505	4141	4374	2808	I
N of Miss	170	157	187	120	

Table 69: Think of your four best friends (the friends you feel closest to). In the past year (12 months), how many of your best friends have: been members of a gang?

Response	6	8	10	12	Total
0	94.0	93.3	91.7	93.4	93.0
1	3.7	4.1	4.1	3.2	3.8
2	1.0	1.1	1.9	0.9	1.3
3	0.3	0.6	0.6	0.7	0.5
4	1.1	0.9	1.8	1.8	1.4
N of Valid	3500	4143	4376	2805	14824
N of Miss	175	155	185	123	638

Table 70: How old were you when you first: smoked marijuana?

Response	6	8	10	12	Total
Never	98.9	92.9	77.7	66.8	84.9
10 or younger	0.5	0.7	1.4	1.0	0.9
11	0.4	0.8	1.2	1.0	0.8
12	0.1	1.8	2.1	2.0	1.5
13	0.0	3.3	3.5	3.3	2.6
14	0.0	0.4	6.8	4.8	3.0
15	0.0	0.0	6.4	7.1	3.2
16	0.0	0.0	0.8	8.2	1.8
17 or older	0.1	0.0	0.2	5.9	1.2
N of Valid	3517	4149	4389	2800	14855
N of Miss	158	149	172	128	607

Table 71: How old were you when you first: smoked a cigarette, even just a puff?

Response	6	8	10	12	Total
Never	96.7	90.2	80.8	72.5	85.6
10 or younger	1.9	3.5	4.3	3.7	3.4
11	1.1	1.6	1.7	2.0	1.6
12	0.3	2.2	1.9	2.1	1.7
13	0.0	2.1	2.6	2.4	1.8
14	0.0	0.4	4.1	3.4	2.0
15	0.0	0.0	3.8	4.0	1.9
16	0.0	0.0	0.6	5.4	1.2
17 or older	0.0	0.0	0.1	4.4	0.9
N of Valid	3506	4156	4375	2794	14831
N of Miss	169	142	186	134	631

Table 72: How old were you when you first: had more than a sip or two of beer, wine or hard liquor (for example, vodka, whiskey, or gin)?

Response	6	8	10	12	Total		
Never	88.0	75.0	55.7	43.3	66.4		
10 or younger	8.1	8.4	7.8	5.8	7.7		
11	3.4	3.5	2.9	2.0	3.0		
12	0.6	5.1	3.9	3.6	3.4		
13	0.0	6.6	6.2	4.7	4.6		
14	0.0	1.3	9.9	7.9	4.8		
15	0.0	0.1	11.4	9.7	5.2		
16	0.0	0.0	2.0	12.7	3.0		
17 or older	0.1	0.0	0.1	10.2	2.0		
N of Valid	3521	4154	4386	2801	14862	-	
N of Miss	154	144	175	127	600		

Table 73: How old were you when you first: began drinking alcoholic beverages regularly, that is, at least once or twice a month?

Response	6	8	10	12	Total
Never	99.3	96.3	86.7	77.2	90.6
10 or younger	0.4	0.4	0.6	0.5	0.5
11	0.3	0.5	0.3	0.2	0.3
12	0.1	0.7	0.7	0.7	0.5
13	0.0	1.6	1.3	1.2	1.1
14	0.0	0.4	3.4	1.9	1.5
15	0.0	0.0	5.6	3.8	2.4
16	0.0	0.0	1.3	6.3	1.6
17 or older	0.0	0.0	0.1	8.2	1.6
N of Valid	3525	4157	4389	2797	14868
N of Miss	150	141	172	131	594

Table 74: How old were you when you first: used Pegaramide (peg, Peggy)?

Response	6	8	10	12	Total	
Never	100.0	100.0	100.0	100.0	100.0	
10 or younger	0.0	0.0	0.0	0.0	0.0	
11	0.0	0.0	0.0	0.0	0.0	
12	0.0	0.0	0.0	0.0	0.0	
13	0.0	0.0	0.0	0.0	0.0	
14	0.0	0.0	0.0	0.0	0.0	
15	0.0	0.0	0.0	0.0	0.0	
16	0.0	0.0	0.0	0.0	0.0	
17 or older	0.0	0.0	0.0	0.0	0.0	
N of Valid	3433	4133	4379	2802	14747	
N of Miss	242	165	182	126	715	

Table 75: How old were you when you first: got suspended from school?

Response	6	8	10	12	Total
Never	91.3	87.0	84.2	86.0	87.0
10 or younger	5.7	4.9	4.4	3.4	4.6
11	2.4	1.5	1.8	1.4	1.8
12	0.5	3.5	2.2	1.8	2.1
13	0.1	2.6	2.7	1.7	1.9
14	0.0	0.4	2.7	1.6	1.2
15	0.0	0.0	1.6	1.3	0.7
16	0.0	0.0	0.3	1.8	0.4
17 or older	0.1	0.0	0.0	1.0	0.2
N of Valid	3511	4160	4381	2807	14859
N of Miss	164	138	180	121	60

Table 76: How old were you when you first: got arrested?

Response	6	8	10	12	Total
Never	99.5	98.1	95.9	95.5	97.3
10 or younger	0.2	0.4	0.3	0.3	0.3
11	0.1	0.3	0.2	0.1	0.2
12	0.1	0.5	0.4	0.2	0.3
13	0.0	0.5	0.8	0.5	0.5
14	0.0	0.2	0.9	0.5	0.4
15	0.0	0.0	1.2	8.0	0.5
16	0.0	0.0	0.3	1.3	0.3
17 or older	0.0	0.0	0.0	0.8	0.2
N of Valid	3517	4161	4377	2802	14857
N of Miss	158	137	184	126	605

Table 77: How old were you when you first: carried a handgun?

Response	6	8	10	12	Total
Never	96.0	95.5	94.1	94.7	95.1
10 or younger	2.1	1.4	1.8	1.3	1.7
11	1.5	0.9	0.6	0.4	0.9
12	0.3	0.8	0.5	0.2	0.5
13	0.0	1.1	1.0	0.6	0.7
14	0.0	0.2	0.8	0.6	0.4
15	0.0	0.0	1.1	0.6	0.4
16	0.0	0.0	0.2	0.7	0.2
17 or older	0.0	0.0	0.0	8.0	0.2
N of Valid	3506	4146	4370	2801	14823
N of Miss	169	152	191	127	639

Table 78: How old were you when you first: used e-cigarettes, e-cigars, or e-hookahs (vaping)?

Response	6	8	10	12	Total
Never	97.6	89.5	76.4	68.0	83.5
10 or younger	0.9	1.0	0.6	0.3	0.7
11	1.1	1.7	1.1	0.4	1.2
12	0.3	2.4	1.6	1.0	1.4
13	0.0	4.9	3.4	1.6	2.7
14	0.0	0.6	6.8	4.2	3.0
15	0.0	0.0	8.5	6.0	3.6
16	0.0	0.0	1.6	9.1	2.2
17 or older	0.0	0.0	0.0	9.4	1.8
N of Valid	3506	4156	4381	2807	14850
N of Miss	169	142	180	121	612

Table 79: How old were you when you first: belonged to a gang?

Response	6	8	10	12	Total
Never	97.7	97.7	97.4	97.9	97.7
10 or younger	1.0	0.6	0.6	0.4	0.7
11	0.9	0.3	0.3	0.1	0.4
12	0.3	0.5	0.2	0.2	0.3
13	0.0	0.8	0.3	0.2	0.4
14	0.1	0.1	0.6	0.2	0.3
15	0.0	0.0	0.5	0.3	0.2
16	0.0	0.0	0.1	0.2	0.1
17 or older	0.0	0.0	0.0	0.4	0.1
N of Valid	3504	4152	4385	2804	14845
N of Miss	171	146	176	124	617

Table 80: How old were you when you first: used prescription drugs not prescribed to you?

Response	6	8	10	12	Total
Never	98.5	96.0	91.1	89.2	93.9
10 or younger	0.9	0.8	1.1	0.6	0.9
11	0.4	0.4	0.3	0.2	0.3
12	0.1	0.9	0.6	0.8	0.6
13	0.0	1.6	1.2	0.9	0.9
14	0.0	0.2	2.4	1.6	1.1
15	0.0	0.0	3.0	2.1	1.3
16	0.0	0.0	0.3	3.1	0.7
17 or older	0.0	0.0	0.0	1.6	0.3
N of Valid	3519	4159	4381	2810	14869
N of Miss	156	139	180	118	593

Table 81: How wrong do you think it is for someone your age to: take a handgun to school?

Response	6	8	10	12	Total	
Very wrong	91.5	87.3	87.3	88.6	88.5	
Wrong	6.6	10.3	9.3	7.3	8.6	
A little bit wrong	1.3	2.1	2.4	2.8	2.1	
Not at all wrong	0.6	0.3	1.1	1.3	0.8	
N of Valid	3549	4183	4402	2820	14954	
N of Miss	126	115	159	108	508	

Table 82: How wrong do you think it is for someone your age to: steal anything?

Response	6	8	10	12	Total
Very wrong	70.4	59.4	57.3	66.3	62.7
Wrong	24.9	33.4	32.8	26.6	29.9
A little bit wrong	4.2	6.5	8.8	5.9	6.5
Not at all wrong	0.6	0.6	1.1	1.2	0.9
N of Valid	3533	4172	4391	2811	14907
N of Miss	142	126	170	117	555

Table 83: How wrong do you think it is for someone your age to: pick a fight with someone?

Response	6	8	10	12	Total	
Very wrong	57.4	41.4	39.2	47.4	45.7	
Wrong	30.4	38.3	35.0	31.3	34.1	
A little bit wrong	10.0	17.3	21.5	18.3	17.0	
Not at all wrong	2.2	3.0	4.3	3.0	3.2	
N of Valid	3522	4133	4376	2802	14833	
N of Miss	153	165	185	126	629	

Table 84: How wrong do you think it is for someone your age to: attack someone with the idea of seriously hurting them?

Response	6	8	10	12	Total	
Very wrong	88.7	81.2	75.8	77.3	80.6	
Wrong	8.0	14.6	17.6	15.8	14.1	
A little bit wrong	2.1	3.2	4.7	5.6	3.9	
Not at all wrong	1.2	1.0	1.9	1.3	1.4	
N of Valid	3523	4161	4385	2798	14867	
N of Miss	152	137	176	130	595	

Table 85: How wrong do you think it is for someone your age to: stay away from school all day when their parents think they are at school?

Response	6	8	10	12	Total	
Very wrong	82.7	66.1	49.7	45.6	61.3	
Wrong	14.0	26.3	32.6	31.1	26.2	
A little bit wrong	2.7	6.4	14.7	18.9	10.3	
Not at all wrong	0.7	1.2	3.0	4.4	2.2	
N of Valid	3532	4163	4391	2804	14890	
N of Miss	143	135	170	124	572	

Table 86: How wrong do you think it is for someone your age to: drink beer, wine or hard liquor (for example, vodka, whiskey, or gin) regularly?

Response	6	8	10	12	Total	
Very wrong	90.7	75.7	51.4	45.1	66.3	
Wrong	7.0	16.0	25.8	24.6	18.4	
A little bit wrong	1.7	6.5	16.9	20.4	11.1	
Not at all wrong	0.7	1.7	6.0	9.9	4.3	
N of Valid	3524	4172	4391	2810	14897	
N of Miss	151	126	170	118	565	

Table 87: How wrong do you think it is for someone your age to: smoke cigarettes?

Response	6	8	10	12	Total
Very wrong	92.8	82.3	67.0	59.0	75.9
Wrong	5.5	13.1	20.9	21.6	15.2
A little bit wrong	1.1	3.4	8.3	11.6	5.9
Not at all wrong	0.6	1.2	3.8	7.8	3.1
N of Valid	3525	4171	4393	2807	14896
N of Miss	150	127	168	121	566

Table 88: How wrong do you think it is for someone your age to: smoke marijuana?

Response	6	8	10	12	Total	
Very wrong	94.1	79.2	54.3	46.4	69.2	
Wrong	3.8	11.1	18.9	17.5	12.9	
A little bit wrong	1.2	6.1	14.4	17.7	9.6	
Not at all wrong	0.9	3.6	12.5	18.4	8.4	
N of Valid	3513	4169	4397	2808	14887	
N of Miss	162	129	164	120	575	

Table 89: How wrong do you think it is for someone your age to: use prescription drugs or non-prescription drugs for the purpose of getting high?

Response	6	8	10	12	Total
Very wrong	95.2	88.9	77.5	77.3	84.8
Wrong	3.6	8.4	16.0	16.3	11.0
A little bit wrong	0.6	1.8	4.7	4.3	2.8
Not at all wrong	0.6	0.8	1.9	2.0	1.3
N of Valid	3526	4165	4387	2806	14884
N of Miss	149	133	174	122	578

Table 90: How wrong do you think it is for someone your age to: use synthetic marijuana (K2, spice) or bath salts?

Response	6	8	10	12	Total
Very wrong	95.3	90.4	82.8	83.8	88.0
Wrong	3.5	7.5	13.0	11.7	9.0
A little bit wrong	0.7	1.3	2.6	2.7	1.8
Not at all wrong	0.5	0.8	1.6	1.7	1.2
N of Valid	3496	4157	4386	2809	14848
N of Miss	179	141	175	119	614

Table 91: How wrong do you think it is for someone your age to: use LSD, cocaine, amphetamines or another illegal drug?

Response	6	8	10	12	Total
Very wrong	97.0	93.0	85.4	84.6	90.1
Wrong	2.4	5.3	10.3	10.2	7.0
A little bit wrong	0.2	0.9	2.8	3.4	1.8
Not at all wrong	0.4	0.7	1.5	1.8	1.1
N of Valid	3512	4164	4384	2805	14865
N of Miss	163	134	177	123	597

Table 92: How wrong do you think it is for someone your age to: use e-cigarettes, e-cigars or e-hookahs (vaping)?

Response	6	8	10	12	Total	
Very wrong	90.7	74.1	52.6	48.1	66.8	
Wrong	6.3	13.1	17.1	15.0	13.0	
A little bit wrong	2.0	8.5	17.5	18.4	11.5	
Not at all wrong	1.0	4.3	12.8	18.6	8.7	
N of Valid	3514	4161	4390	2809	14874	
N of Miss	161	137	171	119	588	

Table 93: At school during the past 12 months, did you receive help from the resource teacher, speech therapist or other special education teacher?

Response	6	8	10	12	Total	
No	0.0	0.0	0.0	0.0	0.0	
Yes	0.0	0.0	0.0	0.0	0.0	
N of Valid	0	0	0	0	0	
N of Miss	0	0	0	0	0	

Table 94: How many times in the past year (12 months) have you: been suspended from school?

Response	6	8	10	12	Total
Never	93.9	92.7	91.6	94.8	93.1
1 to 2 times	5.2	5.9	6.8	4.4	5.7
3 to 5 times	0.6	1.0	0.9	0.4	0.8
6 to 9 times	0.1	0.2	0.2	0.1	0.2
10+ times	0.1	0.2	0.5	0.3	0.3
N of Valid	3518	4148	4368	2801	14835
N of Miss	157	150	193	127	627

Table 95: How many times in the past year (12 months) have you: carried a handgun?

Response	6	8	10	12	Total	
Never	96.8	96.6	95.6	96.0	96.2	
1 to 2 times	2.0	2.0	2.3	1.8	2.1	
3 to 5 times	0.4	0.7	8.0	1.0	0.7	
6 to 9 times	0.1	0.2	0.3	0.3	0.2	
10+ times	0.7	0.4	1.0	0.9	0.8	
N of Valid	3504	4136	4361	2795	14796	
N of Miss	171	162	200	133	666	

Table 96: How many times in the past year (12 months) have you: sold illegal drugs?

Response	6	8	10	12	Total
Never	99.9	98.7	95.5	95.0	97.3
1 to 2 times	0.1	0.8	2.1	2.1	1.3
3 to 5 times	0.0	0.1	0.9	0.9	0.5
6 to 9 times	0.0	0.1	0.6	0.5	0.3
10+ times	0.0	0.3	0.9	1.5	0.6
N of Valid	3491	4133	4350	2800	1477
N of Miss	184	165	211	128	688

Table 97: How many times in the past year (12 months) have you: stolen or tried to steal a motor vehicle such as a car or motorcycle?

Response	6	8	10	12	Total
Never	99.3	98.9	98.1	99.1	98.8
1 to 2 times	0.5	8.0	1.3	0.5	0.8
3 to 5 times	0.1	0.2	0.2	0.1	0.2
6 to 9 times	0.0	0.1	0.1	0.0	0.1
10+ times	0.0	0.0	0.3	0.2	0.1
N of Valid	3495	4147	4357	2797	14796
N of Miss	180	151	204	131	666

Table 98: How many times in the past year (12 months) have you: participated in clubs, organizations or activities at school?

Response	6	8	10	12	Total	
Never	39.0	29.9	32.3	33.5	33.4	
1 to 2 times	29.1	21.8	18.9	13.2	21.0	
3 to 5 times	14.8	18.0	14.4	13.7	15.4	
6 to 9 times	5.0	7.6	6.6	7.8	6.7	
10+ times	12.0	22.7	27.8	31.8	23.4	
N of Valid	3487	4132	4343	2796	14758	
N of Miss	188	166	218	132	704	

Table 99: How many times in the past year (12 months) have you: been arrested?

Response	6	8	10	12	Total
Never	99.4	98.5	96.8	97.3	98.0
1 to 2 times	0.4	1.2	2.5	2.1	1.6
3 to 5 times	0.1	0.2	0.4	0.4	0.3
6 to 9 times	0.0	0.0	0.1	0.0	0.0
10+ times	0.1	0.1	0.2	0.2	
N of Valid	3498	4136	4353	2799	
N of Miss	177	162	208	129	

Table 100: How many times in the past year (12 months) have you: attacked someone with the idea of seriously hurting them?

Response	6	8	10	12	Total
Never	95.0	94.0	94.7	95.7	94.8
1 to 2 times	3.8	4.9	4.1	3.3	4.1
3 to 5 times	0.7	0.7	0.5	0.6	0.6
6 to 9 times	0.2	0.2	0.3	0.2	0
10+ times	0.3	0.1	0.4	0.2	
N of Valid	3500	4143	4348	2799	
N of Miss	175	155	213	129	

Table 101: How many times in the past year (12 months) have you: been drunk or high at school?

Response	6	8	10	12	Total	
Never	99.4	96.3	89.8	87.8	93.5	
1 to 2 times	0.5	2.3	5.0	5.7	3.3	
3 to 5 times	0.0	0.7	2.1	2.2	1.2	
6 to 9 times	0.0	0.3	8.0	1.2	0.5	
10+ times	0.0	0.4	2.3	3.1	1.4	
N of Valid	3489	4140	4345	2800	14774	
N of Miss	186	158	216	128	688	

Table 102: How many times in the past year (12 months) have you: taken a handgun to school?

Response	6	8	10	12	Total
Never	99.9	99.7	99.5	99.5	99.7
1 to 2 times	0.1	0.2	0.1	0.1	0.1
3 to 5 times	0.0	0.0	0.0	0.1	0.0
6 to 9 times	0.1	0.0	0.0	0.0	0.0
10+ times	0.0	0.1	0.2	0.3	0.1
N of Valid	3491	4138	4355	2798	14782
N of Miss	184	160	206	130	680

Table 103: How many times in the past year (12 months) have you: used e-cigarettes, e-cigars, or e-hookahs (vaping)?

Response	6	8	10	12	Total
Never	99.9	99.7	99.5	99.5	99.7
1 to 2 times	0.1	0.2	0.1	0.1	0.1
3 to 5 times	0.0	0.0	0.0	0.1	0.0
6 to 9 times	0.1	0.0	0.0	0.0	0.0
10+ times	0.0	0.1	0.2	0.3	0.
N of Valid	3491	4138	4355	2798	1478
N of Miss	184	160	206	130	68

Table 104: Are you currently on probation, or assigned a probation officer with Juvenile Court?

Response	6	8	10	12	Total
No	99.0	98.6	98.7	98.8	98.8
Yes	1.0	1.4	1.3	1.2	1.2
N of Valid	3001	3415	3556	2362	12334
N of Miss	674	883	1005	566	3128

Table 105: Have you ever belonged to a gang?

Response	6	8	10	12	Total
No	96.0	95.2	95.1	96.6	95.6
No, but would like to	1.2	1.7	1.9	1.1	1.5
Yes, in the past	1.8	2.1	1.6	1.2	1.7
Yes, belong now	0.8	0.8	1.3	1.0	1.0
Yes, but would like to get out	0.1	0.2	0.1	0.1	0.1
N of Valid	3516	4154	4365	2801	14836
N of Miss	159	144	196	127	626

Table 106: If you have ever belonged to a gang, did that gang have a name?

Response	6	8	10	12	Total	
No	12.2	8.9	13.4	16.5	12.4	
Yes	2.2	2.8	3.1	2.2	2.6	
I have never belonged to a gang	85.6	88.3	83.5	81.3	84.9	
N of Valid	3504	4134	4340	2770	14748	
N of Miss	171	164	221	158	714	

Table 107: You are at a party at someone's house, and one of your friends offers you a drink containing alcohol. What would you say or do?

Response	6	8	10	12	Total	
Drink it	2.6	12.5	28.3	37.7	19.5	
Tell your friend, 'No thanks, I don't drink'	48.0	45.2	32.9	26.8	38.8	
and suggest that you and your friend go						
and do something else						
Just say, 'No thanks' and walk away	30.6	28.6	29.5	28.2	29.3	
Make up a good excuse, tell your friend	18.9	13.7	9.2	7.3	12.4	
you had something else to do, and leave						
N of Valid	3507	4147	4337	2791	14782	
N of Miss	168	151	224	137	680	

Table 108: How often do you attend religious services or activities?

Response	6	8	10	12	Total	
Never	22.4	16.8	20.2	24.1	20.5	
Rarely	24.1	23.3	24.8	24.7	24.2	
1-2 Times a Month	13.6	14.3	13.9	14.5	14.1	
About Once a Week or More	39.9	45.7	41.1	36.8	41.3	
N of Valid	3435	4146	4355	2799	14735	
N of Miss	240	152	206	129	727	

Table 109: I think sometimes it's okay to cheat at school.

Response	6	8	10	12	Total
NO!	68.1	43.0	26.9	24.9	40.8
no	27.4	42.8	41.2	39.1	38.0
yes	4.2	13.1	26.9	29.6	18.2
YES!	0.3	1.2	5.0	6.4	3.1
N of Valid	3487	4145	4336	2787	14755
N of Miss	188	153	225	141	707

Table 110: It is important to think before you act.

Response	6	8	10	12	Total		
NO!	2.7	2.1	2.1	2.3	2.3		
no	2.3	2.9	3.3	2.3	2.8		
yes	28.9	38.9	43.4	40.0	38.1		
YES!	66.1	56.0	51.2	55.4	56.9		
N of Valid	3454	4140	4326	2778	14698		
N of Miss	221	158	235	150	764		

Table 111: Sometimes I think that life is not worth it.

Response	6	8	10	12	Total
NO!	55.6	45.9	35.3	38.5	43.7
no	22.5	23.9	28.3	29.7	25.9
yes	16.4	20.9	25.0	22.6	21.4
YES!	5.6	9.3	11.4	9.1	9.0
N of Valid	3433	4122	4294	2758	14607
N of Miss	242	176	267	170	855

Table 112: At times I think I am no good at all.

Response	6	8	10	12	Total	
NO!	34.9	28.9	24.3	26.9	28.6	
no	27.3	27.8	28.0	29.2	28.0	
yes	28.9	30.8	34.0	32.1	31.5	
YES!	9.0	12.5	13.6	11.8	11.9	
N of Valid	3439	4123	4298	2768	14628	
N of Miss	236	175	263	160	834	

Table 113: All in all, I am inclined to think that I am a failure.

Response	6	8	10	12	Total	
NO!	53.2	43.4	34.8	38.2	42.2	
no	27.4	31.2	34.8	34.1	31.9	
yes	14.2	17.6	20.7	19.3	18.0	
YES!	5.2	7.8	9.7	8.5	7.9	
N of Valid	3393	4113	4300	2767	14573	
N of Miss	282	185	261	161	889	

Table 114: In the past year, have you felt depressed or sad MOST days, even if you felt okay sometimes?

Response	6	8	10	12	Total	
NO!	37.5	35.3	28.0	29.4	32.5	
no	24.1	24.7	27.0	28.4	25.9	
yes	27.0	25.5	27.1	26.9	26.6	
YES!	11.4	14.4	17.9	15.4	14.9	
N of Valid	3433	4126	4319	2776	14654	
N of Miss	242	172	242	152	808	

Table 115: It is all right to beat up people if they start the fight.

Response	6	8	10	12	Total
NO!	56.2	36.7	26.1	28.3	36.6
no	22.5	26.4	25.8	26.3	25.3
yes	14.5	23.2	28.0	26.0	23.1
YES!	6.9	13.7	20.1	19.4	15.1
N of Valid	3444	4124	4311	2769	14648
N of Miss	231	174	250	159	814

Table 116: I think it is okay to take something without asking if you can get away with it.

Response	6	8	10	12	Total	
NO!	80.1	66.4	53.6	55.7	63.8	
no	18.0	29.8	39.0	37.1	31.1	
yes	1.4	3.3	5.7	5.6	4.0	
YES!	0.5	0.6	1.6	1.7	1.1	
N of Valid	3448	4127	4316	2769	14660	
N of Miss	227	171	245	159	802	

Table 117: Where do you get the most information about living a drug and alcohol free life? Parents/guardians

Response	6	8	10	12	Total	
All the time	52.9	50.2	47.8	42.9	48.7	
Most	19.5	23.5	23.9	23.3	22.7	
Some	12.2	15.1	16.5	19.6	15.7	
Very little	15.4	11.2	11.8	14.2	12.9	
N of Valid	3296	4059	4274	2761	14390	
N of Miss	379	239	287	167	1072	

Table 118: Where do you get the most information about living a drug and alcohol free life? Friends

Response	6	8	10	12	Total	
All the time 20	.2 14	.8	13.0	13.1	15.1	
Most 17	.2 17	.8	17.1	15.2	17.0	
Some 21	.9 28	.2	30.4	28.6	27.5	
Very little 40	.7 39	.3	39.5	43.1	40.4	
N of Valid 315	52 39	39	4225	2731	14097	
N of Miss 52	23 30)9	336	197	1365	

Table 119: Where do you get the most information about living a drug and alcohol free life? Family members

Response	6	8	10	12	Total	
All the time	47.1	40.2	34.4	29.1	37.9	
Most	20.2	23.2	24.8	23.0	23.0	
Some	13.8	18.4	20.8	24.1	19.2	
Very little	19.0	18.2	20.0	23.8	20.0	
N of Valid	3213	4016	4236	2735	14200	
N of Miss	462	282	325	193	1262	

Table 120: Where do you get the most information about living a drug and alcohol free life? School

Response	6	8	10	12	Total
All the time	58.2	55.0	40.7	34.1	47.5
Most	19.2	24.6	25.2	24.2	23.5
Some	9.7	12.5	20.7	25.3	16.7
Very little	12.9	8.0	13.4	16.4	12.3
N of Valid	3252	4048	4243	2738	14281
N of Miss	423	250	318	190	1181

Table 121: Where do you get the most information about living a drug and alcohol free life? Internet

Response	6	8	10	12	Total	
All the time	9.3	16.2	12.9	13.2	15.3	
Most 1	5.6	16.7	15.0	14.5	15.5	
Some 2	1.3	29.7	32.0	28.8	28.3	
Very little 4	3.7	37.5	40.2	43.5	40.8	
N of Valid 31	145	3989	4206	2727	14067	
N of Miss	530	309	355	201	1395	

Table 122: Where do you get the most information about living a drug and alcohol free life? TV

Response	6	8	10	12	Total	
All the time	22.6	18.2	13.6	13.4	16.9	
Most	18.2	18.2	15.1	14.2	16.5	
Some	23.6	30.4	32.4	29.0	29.2	
Very little	35.6	33.2	38.9	43.4	37.4	
N of Valid	3179	4011	4220	2720	14130	
N of Miss	496	287	341	208	1332	

Table 123: Where do you get the most information about living a drug and alcohol free life? Social media

Response	6	8	10	12	Total	
All the time	15.8	13.8	12.1	12.2	13.4	
Most	12.7	14.3	11.7	11.4	12.6	
Some	20.2	26.9	28.0	27.1	25.8	
Very little	51.3	45.0	48.3	49.3	48.2	
N of Valid	3113	3987	4214	2724	14038	
N of Miss	562	311	347	204	1424	

Table 124: How much do you think people risk harming themselves (physically or in other ways) if they: smoked one or more packs of cigarettes per day?

Response	6	8	10	12	Total		
No risk	14.3	5.8	7.1	5.9	8.2		
Slight risk	7.4	7.0	8.4	7.1	7.5		
Moderate risk	17.0	19.7	19.1	17.7	18.5	1	
Great risk	61.3	67.5	65.4	69.2	65.8		
N of Valid	3403	4117	4280	2741	14541		
N of Miss	272	181	281	187	921		

Table 125: How much do you think people risk harming themselves (physically or in other ways) if they: try marijuana once or twice?

Response	6	8	10	12	Total	
No risk	17.4	17.4	36.0	44.5	28.0	
Slight risk	19.9	28.9	30.3	26.7	26.8	
Moderate risk	24.9	24.4	16.2	14.0	20.1	
Great risk	37.7	29.2	17.5	14.9	25.1	
N of Valid	3379	4090	4251	2736	14456	
N of Miss	296	208	310	192	1006	

Table 126: How much do you think people risk harming themselves (physically or in other ways) if they: smoke marijuana once or twice a week?

Response	6	8	10	12	Total	
No risk	16.3	12.1	24.7	30.0	20.2	
Slight risk	9.3	14.1	22.7	24.6	17.6	
Moderate risk	20.3	26.2	24.0	22.1	23.4	
Great risk	54.1	47.6	28.5	23.2	38.9	
N of Valid	3341	4060	4239	2728	14368	
N of Miss	334	238	322	200	1094	

Table 127: How much do you think people risk harming themselves (physically or in other ways) if they: take one or two drinks of an alcoholic beverage (beer, wine, liquor) nearly every day?

Response	6	8	10	12	Total	
No risk	16.9	7.8	11.2	12.2	11.8	
Slight risk	15.5	18.2	20.5	22.2	19.0	
Moderate risk	23.1	28.5	30.9	29.7	28.2	
Great risk	44.5	45.4	37.4	35.9	41.0	
N of Valid	3377	4100	4258	2743	14478	
N of Miss	298	198	303	185	984	

Table 128: How much do you think people risk harming themselves (physically or in other ways) if they: have five or more drinks of an alcoholic beverage once or twice a weekend?

Response	6	8	10	12	Total	
No risk	15.4	6.6	9.1	9.6	9.9	
Slight risk	8.8	9.6	14.6	15.7	12.0	
Moderate risk	21.2	26.0	29.7	30.4	26.8	
Great risk	54.6	57.8	46.7	44.2	51.2	
N of Valid	3378	4105	4261	2739	14483	
N of Miss	297	193	300	189	979	

Table 129: How much do you think people risk harming themselves (physically or in other ways) if they: use prescription drugs that are not prescribed to them?

Response	6	8	10	12	Total	
No risk	14.6	5.6	6.6	5.5	8.0	
Slight risk	5.3	6.3	8.3	8.3	7.1	
Moderate risk	15.4	19.3	22.7	21.3	19.8	
Great risk	64.7	68.8	62.4	64.9	65.2	
N of Valid	3367	4100	4255	2740	14462	
N of Miss	308	198	306	188	1000	

Table 130: How much do you think people risk harming themselves (physically or in other ways) if they: use non-prescription drugs to get high?

Response	6	8	10	12	Total
No risk	14.7	5.4	6.7	5.6	8.0
Slight risk	4.8	5.4	7.8	6.4	6.2
Moderate risk	13.2	17.8	22.9	21.0	18.8
Great risk	67.3	71.4	62.7	67.1	67.1
N of Valid	3364	4100	4256	2737	14457
N of Miss	311	198	305	191	1005

Table 131: How much do you think people risk harming themselves (physically or in other ways) if they: use e-cigarettes, e-cigars, or e-hookahs?

Response	6	8	10	12	Total	
No risk	17.0	13.1	23.9	26.4	19.7	
Slight risk	11.8	22.4	31.2	32.4	24.4	
Moderate risk	21.0	24.7	19.9	18.2	21.2	
Great risk	50.1	39.8	24.9	23.0	34.6	
N of Valid	3359	4096	4261	2737	14453	
N of Miss	316	202	300	191	1009	

Table 132: Have you ever used smokeless tobacco (chew, snuff, plug, dipping tobacco, or chewing tobacco)?

Response	6	8	10	12	Total
Never	97.2	94.7	90.2	84.5	92.0
Once or Twice	2.2	3.8	5.9	8.0	4.8
Once in a while but not regularly	0.2	0.8	1.7	3.1	1.4
Regularly in the past	0.2	0.4	1.3	2.0	0.9
Regularly now	0.2	0.3	0.9	2.4	0.8
N of Valid	3383	4096	4246	2740	14465
N of Miss	292	202	315	188	997

Table 133: How often have you used smokeless tobacco during the past 30 days?

Response	6	8	10	12	Total
Not at all	99.2	98.2	96.4	93.2	97.0
Once or twice	0.5	1.1	2.0	2.9	1.6
Once or twice per week	0.1	0.3	0.3	0.8	0.4
Three to five times per week	0.1	0.2	0.2	0.6	0.3
About once a day	0.1	0.0	0.3	0.5	0.2
More than once a day	0.1	0.2	0.7	2.0	0.7
N of Valid	3386	4088	4245	2739	14458
N of Miss	289	210	316	189	1004

Table 134: Have you ever smoked cigarettes?

Response	6	8	10	12	Total
Never	96.5	90.9	82.0	73.6	86.3
Once or Twice	2.8	6.2	10.7	13.0	8.0
Once in a while but not regularly	0.4	1.5	3.9	7.1	3.0
Regularly in the past	0.3	0.9	1.9	3.3	1.5
Regularly now	0.1	0.5	1.5	3.0	1.2
N of Valid	3371	4089	4236	2741	14437
N of Miss	304	209	325	187	1025

Table 135: How frequently have you smoked cigarettes during the past 30 days?

Response	6	8	10	12	Total
Not at all	99.3	98.0	94.8	90.8	96.0
Less than one cigarette per day	0.6	1.3	3.3	5.0	2.4
One to five cigarettes per day	0.1	0.5	1.4	2.8	1.1
About one-half pack per day	0.0	0.0	0.1	0.7	0.2
About one pack per day	0.0	0.0	0.3	0.3	0.2
About one and one-half packs per day	0.0	0.0	0.1	0.1	0.1
Two packs or more per day	0.0	0.0	0.0	0.2	0.1
N of Valid	3375	4095	4244	2741	14455
N of Miss	300	203	317	187	1007

Table 136: Which statement best describes rules about smoking inside your home or your family cars?

Response	6	8	10	12	Total	
Smoking is not allowed anywhere inside	69.3	71.8	74.6	76.7	73.0	
your home or cars						
Smoking is allowed in some places and at	7.3	7.7	7.9	7.6	7.7	
some times or in some cars						
Smoking is allowed anywhere inside the	2.6	1.8	2.5	2.5	2.3	
home or cars						
There are no rules about smoking inside	2.6	3.2	3.6	3.4	3.2	
the home or cars						
I don't know	18.3	15.5	11.4	9.8	13.8	
N of Valid	3353	4084	4232	2733	14402	
N of Miss	322	214	329	195	1060	

Table 137: Have you ever used e-cigarettes, e-cigars, or e-hookahs (vaping)?

Response	6	8	10	12	Total	
Never	96.5	86.2	71.3	60.2	79.3	
Once or Twice	2.4	8.0	12.1	15.5	9.3	
Once in a while but not regularly	0.6	3.4	9.0	12.5	6.1	
Regularly in the past	0.3	1.2	2.6	4.2	2.0	
Regularly now	0.2	1.2	5.0	7.6	3.3	
N of Valid	3327	4067	4222	2728	14344	
N of Miss	348	231	339	200	1118	

Table 138: How frequently have you used e-cigarettes, e-cigars, or e-hookahs (vaping)?

Response	6	8	10	12	Total
Not at all	98.7	94.3	84.2	76.2	88.9
Less than 10 puffs per day	0.9	4.0	9.8	13.4	6.8
10 to 50 puffs per day	0.2	1.2	3.9	5.8	2.6
About one-half cartomiser per day	0.1	0.2	0.9	1.6	0.6
About one cartomiser per day	0.0	0.1	0.4	1.2	0.4
About one and one-half cartomisers per	0.0	0.0	0.3	0.7	0.2
day					
Two cartomisers or more per day	0.1	0.2	0.6	1.1	0.4
N of Valid	3320	4045	4186	2718	14269
N of Miss	355	253	375	210	119

Table 139: During this school year, were you taught in any of your classes about the dangers of tobacco use?

Response	6	8	10	12	Total	
Never	24.1	24.2	42.3	50.1	34.4	
Rarely	15.4	17.6	20.7	18.4	18.2	
Sometimes	22.6	24.3	19.0	17.9	21.1	
Often	19.8	20.5	12.2	9.0	15.7	
Almost always	18.2	13.5	5.8	4.5	10.6	
N of Valid	3338	4074	4205	2716	14333	
N of Miss	337	224	356	212	1129	

Table 140: During the past 12 months, have you participated in any community activities to discourage people your age from using cigarettes, chewing tobacco, snuff, dip or cigars, e-cigarettes, e-cigars, or e-hookahs?

Response	6	8	10	12	Total	
Never	68.4	67.2	74.4	79.5	71.9	
Rarely	12.3	14.9	13.2	10.0	12.8	
Sometimes	10.4	10.1	7.6	6.5	8.7	
Often	5.5	5.3	2.9	2.3	4.1	
Almost always	3.4	2.6	1.8	1.7	2.4	
N of Valid	3285	4056	4197	2713	14251	
N of Miss	390	242	364	215	1211	

Table 141: Think back over the last two weeks. How many times have you had five or more alcoholic drinks in a row?

Response	6	8	10	12	Total
None	98.7	95.9	89.0	82.3	91.9
Once	8.0	1.8	4.5	7.2	3.4
Twice	0.3	1.2	2.8	4.5	2.1
3-5 times	0.1	0.7	2.3	3.3	1.5
6-9 times	0.0	0.2	0.5	0.7	0.3
10 or more times	0.1	0.2	1.0	2.0	0.7
N of Valid	3295	4034	4172	2704	14205
N of Miss	380	264	389	224	1257

Table 142: During the past 30 days, how many times did you ride in a car or other vehicle driven by someone who had been drinking alcohol or using drugs to get high?

Response	6	8	10	12	Total
0 times	92.1	89.4	86.6	84.7	88.3
1 time	4.0	5.0	5.4	6.6	5.2
2 or 3 times	2.0	3.7	4.6	4.9	3.8
4 or 5 times	0.6	0.6	1.2	1.2	0.9
6 or more times	1.4	1.3	2.1	2.6	1.8
N of Valid	3299	4039	4174	2709	1422
N of Miss	376	259	387	219	124

Table 143: During the past 30 days, how many times did you drive a car or other vehicle when you had been drinking alcohol or using drugs to get high?

Response	6	8	10	12	Total
I did not drive a car in the past 30 days	54.5	62.6	49.4	28.3	50.2
0 times	44.7	36.2	47.6	64.0	46.9
1 time	0.5	0.5	1.2	2.9	1.2
2 or 3 times	0.1	0.5	1.0	2.0	0.8
4 or 5 times	0.1	0.0	0.3	0.8	0.3
6 or more times	0.1	0.2	0.5	2.1	0.6
N of Valid	3200	3934	4116	2703	13953
N of Miss	475	364	445	225	1509

Table 144: If you drank alcohol (not just a sip or taste) in the past year, where did you usually drink it?

Response	6	8	10	12	Total
I did not drink alcohol in the past year	95.6	87.0	68.7	55.1	77.6
At my home	2.1	6.0	12.5	15.2	8.7
At someone else's home	1.5	5.0	15.7	24.9	11.1
At an open area like a park, beach, field,	0.3	0.9	1.2	2.1	1.1
back road, woods, or a street corner					
At a sporting event or concert	0.1	0.2	0.3	0.6	0.3
At a restaurant, bar, or a nightclub	0.2	0.3	0.4	0.8	0.4
At an empty building or a construction	0.1	0.2	0.0	0.2	0.1
site					
At a hotel/motel	0.1	0.1	0.3	0.3	0.2
An a car	0.1	0.2	0.3	0.5	0.3
At school	0.0	0.1	0.5	0.2	0.2
N of Valid	3251	3992	4097	2655	13995
N of Miss	424	306	464	273	1467

Table 145: How do you feel about someone your age having one or two drinks of an alcoholic beverage nearly every day?

Response	6	8	10	12	Total	
Neither approve nor disapprove	18.7	19.1	29.8	32.4	24.7	
Somewhat disapprove	6.0	13.1	21.5	23.4	15.9	
Strongly disapprove	60.6	56.7	39.1	35.8	48.4	
Don't know or can't say	14.6	11.1	9.6	8.5	10.9	
N of Valid	3245	4026	4172	2710	14153	
N of Miss	430	272	389	218	1309	

Table 146: On how many occasions have you had alcoholic beverages (beer, wine or hard liquor) to drink in your lifetime - more than just a few sips?

Response	6	8	10	12	Total	
0	92.3	81.7	61.7	48.8	72.0	
1-2	5.6	10.0	14.4	13.7	11.0	
3-5	1.3	4.0	9.3	11.0	6.3	
6-9	0.2	1.4	4.2	6.9	3.0	
10+	0.5	2.8	10.4	19.5	7.7	
N of Valid	3279	4052	4175	2689	14195	
N of Miss	396	246	386	239	1267	

Table 147: On how many occasions have you drunk one of more drinks of an alcoholic beverage during the past 30 days?

Response	6	8	10	12	Total
0	99.2	94.9	84.3	74.3	88.9
1-2	0.7	3.6	10.1	14.1	6.8
3-5	0.1	1.0	3.0	6.0	2.3
6-9	0.0	0.3	1.1	2.3	0.8
10+	0.0	0.3	1.5	3.2	1.1
N of Valid	3261	4031	4153	2687	1413
N of Miss	414	267	408	241	1330

Table 148: On how many occasions have you used marijuana (grass, pot) or hashish (hash, hash oil) in your lifetime?

Response	6	8	10	12	Total
0	98.7	92.8	78.5	68.8	85.4
1-2	8.0	2.7	6.8	8.2	4.5
3-5	0.2	1.5	3.9	5.3	2.6
6-9	0.1	0.9	2.0	2.5	1.4
10+	0.2	2.1	8.7	15.1	6.1
N of Valid	3270	4032	4149	2675	14126
N of Miss	405	266	412	253	1336

Table 149: On how many occasions have you used marijuana (grass, pot) or hashish (hash, hash oil) during the past 30 days?

Response	6	8	10	12	Total	
0 99	.4 9	96.4	89.5	84.3	92.8	
1-2	.5	1.9	4.3	6.4	3.1	
	.1	0.7	2.0	2.8	1.4	
6-9	.1	0.2	1.0	0.9	0.5	
10+	.0	8.0	3.1	5.6	2.2	
N of Valid 32	49 4	1027	4149	2680	14105	
N of Miss 4	26	271	412	248	1357	

Table 150: On how many occasions have you used LSD or other psychedelics in your lifetime?

Response	6	8	10	12	Total
0	99.8	99.4	96.8	95.2	97.9
1-2	0.2	0.4	2.1	2.7	1.3
3-5	0.0	0.0	0.4	1.0	0.3
6-9	0.0	0.0	0.2	0.6	0.2
10+	0.0	0.1	0.4	0.5	0.2
N of Valid	3210	4020	4149	2677	14056
N of Miss	465	278	412	251	1406

Table 151: On how many occasions have you used LSD or other psychedelics during the past 30 days?

Response	6	8	10	12	Total
0	99.7	99.8	99.0	98.4	99.3
1-2	0.2	0.1	0.6	1.1	0.4
3-5	0.0	0.0	0.2	0.3	0.1
6-9	0.0	0.0	0.0	0.1	0.0
10+	0.1	0.0	0.2	0.1	0.1
N of Valid	3192	4015	4147	2672	1402
N of Miss	483	283	414	256	143

Table 152: On how many occasions have you used cocaine or crack in your lifetime?

Response	6	8	10	12	Total
0	99.7	99.3	98.7	97.7	98.9
1-2	0.1	0.5	0.7	1.5	0.7
3-5	0.0	0.1	0.3	0.3	0.2
6-9	0.1	0.0	0.1	0.1	0.1
10+	0.1	0.1	0.2	0.3	0.2
N of Valid	3245	4035	4152	2674	14106
N of Miss	430	263	409	254	1356

Table 153: On how many occasions have you used cocaine or crack during the past 30 days?

Response	6	8	10	12	Total
0	99.8	99.6	99.6	99.3	99.6
1-2	0.1	0.2	0.3	0.5	0.2
3-5	0.0	0.1	0.0	0.2	0.1
6-9	0.1	0.0	0.0	0.0	0.0
10+	0.0	0.1	0.1	0.1	0.1
N of Valid	3233	4018	4139	2662	14052
N of Miss	442	280	422	266	1410

Table 154: On how many occasions have you sniffed glue, breathed the contents of an aerosol spray can, or inhaled other gases or sprays, in order to get high in your lifetime?

Response	6	8	10	12	Total			
0	97.7	95.0	96.0	97.2	96.3			
1-2	1.7	3.6	2.7	1.9	2.6			
3-5	0.4	0.7	0.6	0.6	0.6			
6-9	0.0	0.3	0.2	0.1	0.2			
10+	0.2	0.5	0.5	0.2	0.4			
N of Valid	3245	4036	4149	2674	14104			
N of Miss	430	262	412	254	1358			

Table 155: On how many occasions have you sniffed glue, breathed the contents of an aerosol spray can, or inhaled other gases or sprays, in order to get high during the past 30 days?

Response	6	8	10	12	Total
0	99.0	98.6	98.9	99.4	99.0
1-2	0.8	1.0	0.7	0.4	0.8
3-5	0.0	0.2	0.1	0.1	0.1
6-9	0.1	0.1	0.1	0.0	0.1
10+	0.1	0.0	0.1	0.0	0.1
N of Valid	3230	4026	4150	2667	14073
N of Miss	445	272	411	261	1389

Table 156: On how many occasions have you used Pegaramide (peg, Peggy, etc.) in your lifetime?

Response	6	8	10	12	Total
0	100.0	100.0	100.0	100.0	100.0
1-2	0.0	0.0	0.0	0.0	0.0
3-5	0.0	0.0	0.0	0.0	0.0
6-9	0.0	0.0	0.0	0.0	0.0
10+	0.0	0.0	0.0	0.0	0.0
N of Valid	3183	4012	4140	2674	14009
N of Miss	492	286	421	254	1453

Table 157: On how many occasions have you used Pegaramide (peg, Peggy, etc.) during the past 30 days?

Response	6	8	10	12	Total
0	100.0	100.0	100.0	100.0	100.0
1-2	0.0	0.0	0.0	0.0	0.0
3-5	0.0	0.0	0.0	0.0	
6-9	0.0	0.0	0.0	0.0	
10+	0.0	0.0	0.0	0.0	
N of Valid	3171	4010	4136	2664	
N of Miss	504	288	425	264	

Table 158: On how many occasions have you used synthetic marijuana (K2, spice) in your lifetime?

Response	6	8	10	12	Total
0	99.7	98.7	97.2	98.0	98.3
1-2	0.3	0.7	1.8	1.3	1.0
3-5	0.0	0.2	0.4	0.3	0.2
6-9	0.1	0.1	0.2	0.2	0.1
10+	0.0	0.2	0.4	0.3	0.2
N of Valid	3205	4029	4144	2669	1404
N of Miss	470	269	417	259	141

Table 159: On how many occasions have you used synthetic marijuana (K2, spice) during the past 30 days?

Response	6	8	10	12	Total
0	99.9	99.3	98.9	99.4	99.3
1-2	0.1	0.3	0.7	0.3	0.4
3-5	0.0	0.2	0.2	0.1	0.1
6-9	0.0	0.1	0.1	0.0	0.1
10+	0.0	0.1	0.1	0.1	0.1
N of Valid	3188	4022	4140	2667	14017
N of Miss	487	276	421	261	1445

Table 160: On how many occasions have you used methamphetamines (meth, speed, crank, crystal meth) in your lifetime?

Response	6	8	10	12	Total
0	99.9	99.6	99.0	98.8	99.3
1-2	0.1	0.3	0.5	0.7	0.4
3-5	0.0	0.0	0.2	0.1	0.1
6-9	0.0	0.0	0.1	0.1	0.0
10+	0.0	0.0	0.3	0.3	C
N of Valid	3196	4028	4140	2670	14
N of Miss	479	270	421	258	:

Table 161: On how many occasions have you used methamphetamines (meth, speed, crank, crystal meth) in the past 30 days?

Response	6	8	10	12	Total
0	99.9	99.8	99.5	99.6	99.7
1-2	0.1	0.2	0.3	0.2	0.2
3-5	0.0	0.0	0.1	0.0	0.0
6-9	0.0	0.0	0.0	0.0	0
10+	0.0	0.0	0.1	0.1	
N of Valid	3184	4018	4137	2663	1
N of Miss	491	280	424	265	

Table 162: On how many occasions have you used other chemical products (bath salts, plant food, etc.) in your lifetime?

Response	6	8	10	12	Total
0	97.6	97.8	98.9	99.5	98.4
1-2	1.3	1.4	0.5	0.1	0.9
3-5	0.5	0.4	0.2	0.0	0.3
6-9	0.1	0.0	0.1	0.1	(
10+	0.4	0.4	0.3	0.3	
N of Valid	3183	4014	4140	2662	
N of Miss	492	284	421	266	

Table 163: On how many occasions have you used other chemical products (bath salts, plant food, etc.) during the past 30 days?

Response	6	8	10	12	Total
0	98.9	99.2	99.5	99.8	99.3
1-2	0.8	0.5	0.2	0.2	0.4
3-5	0.2	0.1	0.1	0.0	0.1
6-9	0.1	0.0	0.0	0.0	0.
10+	0.1	0.1	0.1	0.1	
N of Valid	3167	4008	4135	2663	1
N of Miss	508	290	426	265	

Table 164: On how many occasions have you used heroin or other opiates in your lifetime?

Response	6	8	10	12	Total
0	100.0	99.7	98.9	98.8	99.3
1-2	0.0	0.2	0.5	0.3	0.3
3-5	0.0	0.0	0.3	0.3	0.2
6-9	0.0	0.0	0.1	0.1	(
10+	0.0	0.1	0.3	0.4	
N of Valid	3180	4027	4130	2666	
N of Miss	495	271	431	262	

Table 165: On how many occasions have you used heroin or other opiates during the past 30 days?

Response	6	8	10	12	Total
0	100.0	99.8	99.5	99.7	99.7
1-2	0.0	0.0	0.1	0.2	0.1
3-5	0.0	0.0	0.2	0.1	0.1
6-9	0.0	0.0	0.0	0.0	0.0
10+	0.0	0.1	0.1	0.1	0.1
N of Valid	3141	4004	4121	2657	1392
N of Miss	534	294	440	271	153

Table 166: On how many occasions have you used MDMA ('X', 'E', or ecstasy) in your lifetime?

Response	6	8	10	12	Total
0	99.9	99.7	98.6	98.1	99.1
1-2	0.1	0.1	0.9	1.1	0.5
3-5	0.0	0.1	0.4	0.5	0.2
6-9	0.0	0.0	0.1	0.1	0.1
10+	0.0	0.0	0.1	0.2	0.1
N of Valid	3134	4008	4134	2664	13940
N of Miss	541	290	427	264	1522

Table 167: On how many occasions have you used MDMA ('X', 'E', or ecstasy) during the past 30 days?

Response	6	8	10	12	Total
0	100.0	99.9	99.5	99.4	99.7
1-2	0.0	0.1	0.4	0.4	0.2
3-5	0.0	0.0	0.1	0.1	0.0
6-9	0.0	0.0	0.0	0.1	0.0
10+	0.0	0.0	0.0	0.0	0.0
N of Valid	3114	3995	4123	2660	13892
N of Miss	561	303	438	268	1570

Table 168: On how many occasions have you taken prescription drugs (such as Valium, Xanax, Ritalin, Adderall, OxyContin, Tramadol, or sleeping pills) not prescribed to you in your lifetime?

Response	6	8	10	12	Total
0	97.7	94.7	90.6	88.3	92.9
1-2	1.1	2.6	3.9	4.5	3.0
3-5	0.5	1.1	2.1	2.8	1.6
6-9	0.2	0.5	1.0	1.2	0
10+	0.6	1.0	2.5	3.1	
N of Valid	3175	4018	4135	2665	
N of Miss	500	280	426	263	

Table 169: On how many occasions have you taken prescription drugs (such as Valium, Xanax, Ritalin, Adderall, OxyContin, Tramadol, or sleeping pills) not prescribed to you during the past 30 days?

Response	6	8	10	12	Total
0	98.8	97.8	96.2	96.1	97.2
1-2	0.8	1.4	1.8	2.2	1.6
3-5	0.2	0.4	1.0	1.0	0.7
6-9	0.1	0.1	0.2	0.3	0
10+	0.1	0.3	0.7	0.5	
N of Valid	3176	4017	4131	2664	
N of Miss	499	281	430	264	

Table 170: On how many occasions have you taken non-prescription medicines such as diet pills (for example, Dietac, Dexatrim or Prolamine), stay-awake pills (for example No-Doz, Vivarin, or Wake), or cough or cold medicines (robos, DXM, etc.) to get high in your lifetime?

Response	6	8	10	12	Total
0	99.0	97.5	95.9	96.4	97.1
1-2	0.5	1.2	1.8	1.5	1.3
3-5	0.2	0.5	0.9	0.8	0.6
6-9	0.2	0.2	0.5	0.4	0.3
10+	0.1	0.6	0.9	1.0	0.6
N of Valid	3185	4022	4134	2663	14004
N of Miss	490	276	427	265	1458

Table 171: On how many occasions have you taken non-prescription medicines such as diet pills (for example, Dietac, Dexatrim or Prolamine), stay-awake pills (for example No-Doz, Vivarin, or Wake), or cough or cold medicines (robos, DXM, etc.) to get high during the past 30 days?

Response	6	8	10	12	Total
0	99.4	98.7	98.3	98.6	98.7
1-2	0.4	0.7	0.9	0.9	0.7
3-5	0.0	0.3	0.4	0.3	0.3
6-9	0.1	0.2	0.2	0.1	
10+	0.1	0.1	0.2	0.2	
N of Valid	3163	4018	4131	2656	
N of Miss	512	280	430	272	

Table 172: On how many occasions have you been drunk or very high from drinking alcoholic beverages during the past 30 days?

Response	6	8	10	12	Total
0	99.7	97.2	91.1	84.4	93.5
1-2	0.2	1.7	5.2	8.6	3.7
3-5	0.1	0.7	1.9	3.9	1.5
6-9	0.0	0.2	0.4	1.1	0.4
10+	0.0	0.2	1.4	2.0	0.9
N of Valid	3173	4011	4117	2653	1395
N of Miss	502	287	444	275	1508

Table 173: On how many occasions have you drunk flavored alcoholic beverages, sometimes called 'alcopops' (like Mike's Hard Lemonade, Smirnoff Ice, Bacardi Breezers, etc.) in your lifetime?

Response	6	8	10	12	Total	
0	97.6	90.1	77.7	68.9	84.1	
1-2	1.8	6.0	8.8	8.4	6.3	
3-5	0.4	2.0	5.7	7.4	3.8	
6-9	0.0	0.8	2.6	4.1	1.8	
10+	0.2	1.1	5.1	11.2	4.0	
N of Valid	3189	4026	4121	2663	13999	
N of Miss	486	272	440	265	1463	

Table 174: On how many occasions have you drunk flavored alcoholic beverages, sometimes called 'alcopops' (like Mike's Hard Lemonade, Smirnoff Ice, Bacardi Breezers, etc.) during the past 30 days?

Response	6	8	10	12	Total
0	99.4	97.0	90.5	85.6	93.5
1-2	0.6	2.3	6.3	8.4	4.2
3-5	0.0	0.5	1.7	3.2	1
6-9	0.0	0.1	0.4	1.2	
10+	0.0	0.2	1.1	1.7	
N of Valid	3162	4020	4126	2656	
N of Miss	513	278	435	272	

Table 175: If you smoked cigarettes (not just a puff or drag) in the past year, how did you usually get them?

Response	6	8	10	12	Total	
I did not smoke cigarettes in the past year	97.4	94.4	89.3	83.0	91.4	
I bought them myself with a fake ID	0.1	0.1	0.1	0.3	0.2	
I bought them myself without a fake ID	0.0	0.0	0.3	2.8	0.6	
I got them from someone I know age 18	0.2	1.0	3.4	7.3	2.7	
or older						
I got them from someone I know under	0.3	1.1	2.1	1.6	1.3	
age 18						
I got them from my brother or sister	0.1	0.2	0.2	0.3	0.2	
I got them from home with my parents'	0.1	0.2	0.4	0.3	0.3	
permission						
I got them from home without my par-	0.2	1.0	1.4	0.5	0.8	
ents' permission						
I got them from another relative	0.2	0.4	0.4	0.4	0.4	
A stranger bought them for me	0.1	0.1	0.1	0.2	0.1	
I took them from a store or shop	0.0	0.0	0.0	0.1	0.0	
Other	1.4	1.5	2.2	3.2	2.0	
N of Valid	3113	3919	4042	2635	13709	
N of Miss	562	379	519	293	1753	

Table 176: If you used e-cigarettes, e-cigars, or e-hookahs (not just a puff or drag) in the past year, how did you usually get them? - I did not use e-cigarettes, e-cigars, or e-hookahs in the past year

Response	6	8	10	12	Total
No	2.0	7.9	19.1	26.4	13.4
Yes	98.0	92.1	80.9	73.6	86.6
N of Valid	3058	3908	4033	2629	13628
N of Miss	0	0	0	0	0

Table 177: If you used e-cigarettes, e-cigars, or e-hookahs (not just a puff or drag) in the past year, how did you usually get them? - I bought them in a store such as a convenience store, supermarket, discount store, or gas station

Response	6	8	10	12	Total
No	99.9	99.9	99.4	97.6	99.3
Yes	0.1	0.1	0.6	2.4	0.7
N of Valid	3058	3908	4033	2629	13628
N of Miss	0	0	0	0	0

Table 178: If you used e-cigarettes, e-cigars, or e-hookahs (not just a puff or drag) in the past year, how did you usually get them? - I got them on the Internet

Response	6	8	10	12	Total
No	99.9	99.7	98.9	99.0	99.4
Yes	0.1	0.3	1.1	1.0	0.6
N of Valid	3058	3908	4033	2629	13628
N of Miss	0	0	0	0	0

Table 179: If you used e-cigarettes, e-cigars, or e-hookahs (not just a puff or drag) in the past year, how did you usually get them? - I got them at a store that sells electronic cigarettes, such as a "vape shop"

Response	6	8	10	12	Total
No	99.9	99.7	98.9	95.2	98.6
Yes	0.1	0.3	1.1	4.8	1
N of Valid	3058	3908	4033	2629	13
N of Miss	0	0	0	0	

Table 180: If you used e-cigarettes, e-cigars, or e-hookahs (not just a puff or drag) in the past year, how did you usually get them? - I got them from a family member

Response	6	8	10	12	Total
No	99.3	97.7	97.0	98.3	98.0
Yes	0.7	2.3	3.0	1.7	2.0
N of Valid	3058	3908	4033	2629	13628
N of Miss	0	0	0	0	0

Table 181: If you used e-cigarettes, e-cigars, or e-hookahs (not just a puff or drag) in the past year, how did you usually get them? - I got them from a friend

Response	6	8	10	12	Total
No	99.4	95.8	87.1	84.7	91.9
Yes	0.6	4.2	12.9	15.3	8.1
N of Valid	3058	3908	4033	2629	13628
N of Miss	0	0	0	0	0

Table 182: If you used e-cigarettes, e-cigars, or e-hookahs (not just a puff or drag) in the past year, how did you usually get them? - A stranger got them for me

Response	6	8	10	12	Total
No	99.9	99.8	99.8	99.7	99.8
Yes	0.1	0.2	0.2	0.3	0.2
N of Valid	3058	3908	4033	2629	13628
N of Miss	0	0	0	0	0

Table 183: If you used e-cigarettes, e-cigars, or e-hookahs (not just a puff or drag) in the past year, how did you usually get them? - I took them from a store or shop

Response	6	8	10	12	Total
No	99.9	99.9	99.9	99.8	99.9
Yes	0.1	0.1	0.1	0.2	0.1
N of Valid	3058	3908	4033	2629	13628
N of Miss	0	0	0	0	0

Table 184: If you used e-cigarettes, e-cigars, or e-hookahs (not just a puff or drag) in the past year, how did you usually get them? - I got them some other way

Response	6	8	10	12	Total
No	99.5	98.8	97.8	97.8	98.5
Yes	0.5	1.2	2.2	2.2	1.5
N of Valid	3058	3908	4033	2629	13628
N of Miss	0	0	0	0	0

Table 185: If you used marijuana (grass, pot) (not just a puff or drag) in the past year, how did you usually get it? - I did not use marijuana (grass, pot) in the past year

Response	6	8	10	12	Total	
No	1.9	7.2	19.0	26.5	13.2	
Yes 9	98.1	92.8	81.0	73.5	86.8	
N of Valid 30	8051	3892	4019	2629	13591	
N of Miss	0	0	0	0	0	

Table 186: If you used marijuana (grass, pot) (not just a puff or drag) in the past year, how did you usually get it? - I bought it myself

Response	6	8	10	12	Total
No	99.5	98.1	92.8	88.7	95.0
Yes	0.5	1.9	7.2	11.3	5.0
N of Valid	3051	3892	4019	2629	13591
N of Miss	0	0	0	0	0

Table 187: If you used marijuana (grass, pot) (not just a puff or drag) in the past year, how did you usually get it? - I got it from someone at school

Response	6	8	10	12	Total	
No	99.9	98.6	95.7	94.7	97.3	
Yes	0.1	1.4	4.3	5.3	2.7	
N of Valid	3051	3892	4019	2629	13591	
N of Miss	0	0	0	0	0	

Table 188: If you used marijuana (grass, pot) (not just a puff or drag) in the past year, how did you usually get it? - I got it from someone with a medical marijuana card

Response	6	8	10	12	Total
No	99.8	99.8	99.7	99.6	99.7
Yes	0.2	0.2	0.3	0.4	0.3
N of Valid	3051	3892	4019	2629	13591
N of Miss	0	0	0	0	0

Table 189: If you used marijuana (grass, pot) (not just a puff or drag) in the past year, how did you usually get it? - I got it from my brother or sister

Response	6	8	10	12	Total	
No	99.8	98.8	98.2	98.9	98.9	
Yes	0.2	1.2	1.8	1.1	1.1	
N of Valid	3051	3892	4019	2629	13591	
N of Miss	0	0	0	0	0	

Table 190: If you used marijuana (grass, pot) (not just a puff or drag) in the past year, how did you usually get it? - I got it from another relative

Response	6	8	10	12	Total
No	99.7	99.0	98.3	98.3	98.8
Yes	0.3	1.0	1.7	1.7	1.2
N of Valid	3051	3892	4019	2629	13591
N of Miss	0	0	0	0	0

Table 191: If you used marijuana (grass, pot) (not just a puff or drag) in the past year, how did you usually get it? - Other

Response	6	8	10	12	Total	
No	98.8	97.1	93.2	90.7	95.1	
Yes	1.2	2.9	6.8	9.3	4.9	
N of Valid	3051	3892	4019	2629	13591	
N of Miss	0	0	0	0	0	

Table 192: If you drank alcohol (not just a sip or taste) in the past year, how did you usually get it?

Response	6	8	10	12	Total	
I did not drink alcohol in the past year	96.1	87.6	70.6	58.6	78.9	
I bought it myself with a fake ID	0.1	0.1	0.2	0.3	0.1	
I bought it myself without a fake ID	0.0	0.1	0.3	0.3	0.2	
I got it from someone I know age 21 or	0.5	1.7	6.7	16.2	5.7	
older						
I got it from someone I know under age	0.1	1.6	4.7	5.7	2.9	
21						
I got it from my brother or sister	0.3	0.7	1.1	1.0	0.8	
I got it from home with my parents' per-	0.9	2.6	5.5	6.4	3.8	
mission						
I got it from home without my parents'	0.2	2.0	3.5	1.9	2.0	
permission						
I got it from another relative	0.4	1.2	2.0	2.1	1.5	
A stranger bought it for me	0.1	0.1	0.3	0.9	0.3	
I took it from a store or shop	0.0	0.1	0.0	0.4	0.1	
Other	1.5	2.3	5.0	6.4	3.7	
N of Valid	3071	3888	4013	2611	13583	
N of Miss	604	410	548	317	1879	

Table 193: If you used prescription drugs or over the counter drugs without a doctor telling you to use it or for the purpose of getting high, where did you get these drugs? - Did not use

Response	6	8	10	12	Total
No	1.0	2.7	6.1	6.9	4.2
Yes	99.0	97.3	93.9	93.1	95.8
N of Valid	3051	3908	4028	2619	13606
N of Miss	0	0	0	0	0

Table 194: If you used prescription drugs or over the counter drugs without a doctor telling you to use it or for the purpose of getting high, where did you get these drugs? Bought or took from store or shop

Response	6	8	10	12	Total
No	100.0	99.7	99.4	99.3	99.6
Yes	0.0	0.3	0.6	0.7	0.4
N of Valid	3051	3908	4028	2619	13606
N of Miss	0	0	0	0	0

Table 195: If you used prescription drugs or over the counter drugs without a doctor telling you to use it or for the purpose of getting high, where did you get these drugs? Got from parents with permission

Response	6	8	10	12	Total
No	99.6	99.5	99.1	99.4	99.4
Yes	0.4	0.5	0.9	0.6	0.6
N of Valid	3051	3908	4028	2619	13606
N of Miss	0	0	0	0	0

Table 196: If you used prescription drugs or over the counter drugs without a doctor telling you to use it or for the purpose of getting high, where did you get these drugs? Got from home without permission

Response	6	8	10	12	Total
No	99.9	99.1	98.4	98.8	99.0
Yes	0.1	0.9	1.6	1.2	1.0
N of Valid	3051	3908	4028	2619	13606
N of Miss	0	0	0	0	0

Table 197: If you used prescription drugs or over the counter drugs without a doctor telling you to use it or for the purpose of getting high, where did you get these drugs? Got from relative with permission

Response	6	8	10	12	Total
No	99.7	99.6	99.6	99.5	99.6
Yes	0.3	0.4	0.4	0.5	0.4
N of Valid	3051	3908	4028	2619	13606
N of Miss	0	0	0	0	0

Table 198: If you used prescription drugs or over the counter drugs without a doctor telling you to use it or for the purpose of getting high, where did you get these drugs?
Got from relative without permission

Response	6	8	10	12	Total
No	100.0	99.9	99.5	99.6	99.7
Yes	0.0	0.1	0.5	0.4	0.3
N of Valid	3051	3908	4028	2619	13606
N of Miss	0	0	0	0	

Table 199: If you used prescription drugs or over the counter drugs without a doctor telling you to use it or for the purpose of getting high, where did you get these drugs? Got from friend's home with permission

Response	6	8	10	12	Total
No	100.0	99.7	99.2	99.4	99.6
Yes	0.0	0.3	0.8	0.6	0.4
N of Valid	3051	3908	4028	2619	13606
N of Miss	0	0	0	0	0

Table 200: If you used prescription drugs or over the counter drugs without a doctor telling you to use it or for the purpose of getting high, where did you get these drugs? Got from friend's home without permission

Response	6	8	10	12	Total
No	99.9	99.8	99.6	99.8	99.8
Yes	0.1	0.2	0.4	0.2	0.2
N of Valid	3051	3908	4028	2619	13606
N of Miss	0	0	0	0	0

Table 201: If you used prescription drugs or over the counter drugs without a doctor telling you to use it or for the purpose of getting high, where did you get these drugs?
Got from friend at school

Response	6	8	10	12	Total	
No	100.0	99.7	99.0	98.8	99.4	
Yes	0.0	0.3	1.0	1.2	0.6	
N of Valid	3051	3908	4028	2619	13606	
N of Miss	0	0	0	0	0	

Table 202: If you used prescription drugs or over the counter drugs without a doctor telling you to use it or for the purpose of getting high, where did you get these drugs? Got from friend at party

Response	6	8	10	12	Total
No	99.9	99.7	99.1	98.8	99.4
Yes	0.1	0.3	0.9	1.2	0.6
N of Valid	3051	3908	4028	2619	13606
N of Miss	0	0	0	0	0

Table 203: If you used prescription drugs or over the counter drugs without a doctor telling you to use it or for the purpose of getting high, where did you get these drugs? Got from friend, elsewhere

Response	6	8	10	12	Total
No	99.9	99.6	98.4	98.5	99.1
Yes	0.1	0.4	1.6	1.5	0.9
N of Valid	3051	3908	4028	2619	13606
N of Miss	0	0	0	0	0

Table 204: If you used prescription drugs or over the counter drugs without a doctor telling you to use it or for the purpose of getting high, where did you get these drugs?
Got from internet sale

Response	6	8	10	12	Total
No 9	9.8	99.9	99.9	99.8	99.8
Yes	0.2	0.1	0.1	0.2	0.2
N of Valid 30	051	3908	4028	2619	13606
N of Miss	0	0	0	0	0

Table 205: During the last month, about how many marijuana cigarettes, or the equivalent, did you smoke a day, on the average?

Response	6	8	10	12	Total
None	99.0	96.2	89.6	86.6	93.0
Less than 1 a day	0.5	1.9	4.8	6.5	3.3
1 a day	0.3	0.7	1.8	2.3	1.2
2-3 a day	0.1	0.7	1.9	2.6	1.3
4-6 a day	0.1	0.3	1.1	0.8	0.6
7-10 a day	0.1	0.1	0.3	0.5	0.2
11 or more a day	0.0	0.1	0.6	8.0	0.4
N of Valid	3071	3888	4022	2618	13599
N of Miss	604	410	539	310	1863

Table 206: How wrong do your friends feel it would be for YOU to: have one or two drinks of an alcoholic beverage nearly every day?

Response	6	8	10	12	Total		
Very wrong	82.3	69.5	50.2	45.4	62.2		
Wrong	12.5	18.9	25.7	24.6	20.5		
A little bit wrong	3.5	8.0	15.1	18.4	11.1		
Not at all wrong	1.7	3.6	8.9	11.6	6.3		
N of Valid	3114	3908	4022	2618	13662		
N of Miss	561	390	539	310	1800		

Table 207: How wrong do your friends feel it would be for YOU to: smoke tobacco?

Response	6	8	10	12	Total	
Very wrong	87.3	76.8	61.5	54.6	70.4	
Wrong	9.2	15.8	22.8	22.5	17.6	
A little bit wrong	2.1	5.0	9.0	12.3	6.9	
Not at all wrong	1.4	2.4	6.7	10.6	5.0	
N of Valid	3097	3893	4004	2605	13599	
N of Miss	578	405	557	323	1863	

Table 208: How wrong do your friends feel it would be for YOU to: smoke marijuana?

Response	6	8	10	12	Total	
Very wrong	89.8	73.2	48.2	39.6	63.1	
Wrong	6.1	12.5	18.1	17.0	13.6	
A little bit wrong	2.2	8.2	15.3	17.7	10.8	
Not at all wrong	1.9	6.1	18.5	25.7	12.6	
N of Valid	3088	3894	4002	2606	13590	
N of Miss	587	404	559	322	1872	

Table 209: How wrong do your friends feel it would be for YOU to: use prescription drugs not prescribed to you?

Response	6	8	10	12	Total			
Very wrong	88.2	81.1	69.2	68.1	76.7			
Wrong	8.7	13.4	18.4	19.4	15.0			
A little bit wrong	1.7	3.3	7.3	7.6	4.9			
Not at all wrong	1.4	2.2	5.1	4.9	3.4			
N of Valid	3085	3895	4001	2605	13586			
N of Miss	590	403	560	323	1876			

Table 210: How wrong would most adults (over 21) in your neighborhood think it is for kids your age: to use marijuana?

Response	6	8	10	12	Total	
Very wrong	91.3	81.5	67.0	61.6	75.6	
Wrong	5.5	11.9	20.0	21.1	14.6	
A little bit wrong	1.9	4.3	8.1	11.7	6.3	
Not at all wrong	1.3	2.3	4.8	5.6	3.4	
N of Valid	3072	3875	3992	2611	13550	
N of Miss	603	423	569	317	1912	

Table 211: How wrong would most adults (over 21) in your neighborhood think it is for kids your age: to drink alcohol?

Response	6	8	10	12	Total
Very wrong	85.8	76.1	61.7	55.1	70.0
Wrong	9.4	14.9	23.3	23.5	17.8
A little bit wrong	3.5	6.3	10.1	14.9	8.4
Not at all wrong	1.3	2.7	4.8	6.5	3.7
N of Valid	3056	3868	3981	2596	13501
N of Miss	619	430	580	332	1961

Table 212: How wrong would most adults (over 21) in your neighborhood think it is for kids your age: to smoke cigarettes?

Response	6	8	10	12	Total	
Very wrong	86.8	80.4	70.0	62.2	75.3	
Wrong	9.1	12.9	19.6	20.7	15.5	
A little bit wrong	2.8	4.6	6.4	11.3	6.0	
Not at all wrong	1.4	2.1	4.1	5.9	3.3	
N of Valid	3049	3862	3974	2595	13480	
N of Miss	626	436	587	333	1982	

Table 213: How much do each of the following statements describe your neighborhood? crime and/or drug selling

Response	6	8	10	12	Total		
NO!	84.4	78.0	70.5	71.5	76.0		
no	10.8	15.7	20.7	19.9	16.9		
yes	3.8	4.9	7.0	6.6	5.6		
YES!	1.1	1.3	1.8	2.0	1.5		
N of Valid	3020	3840	3972	2597	13429		
N of Miss	655	458	589	331	2033		

Table 214: How much do each of the following statements describe your neighborhood? fights

Response	6	8	10	12	Total
NO!	75.0	73.0	69.9	73.1	72.6
no	15.2	18.9	21.8	21.2	19.3
yes	7.6	6.3	6.6	4.3	6.3
YES!	2.2	1.8	1.7	1.4	1.8
N of Valid	3014	3839	3968	2586	13407
N of Miss	661	459	593	342	2055

Table 215: How much do each of the following statements describe your neighborhood? lots of empty or abandoned buildings

Response	6	8	10	12	Total	
NO!	82.1	78.8	74.2	75.7	77.6	
no	13.6	17.2	22.0	20.5	18.5	
yes	3.4	3.2	3.2	2.9	3.2	
YES!	0.9	8.0	0.7	0.9	0.8	
N of Valid	2992	3835	3963	2584	13374	
N of Miss	683	463	598	344	2088	

Table 216: How much do each of the following statements describe your neighborhood? lots of graffiti

Response	6	8	10	12	Total	
NO!	84.5	82.0	76.7	78.4	80.3	
no	12.0	15.1	20.2	18.4	16.6	
yes	2.4	2.1	2.3	2.4	2.3	
YES!	1.1	8.0	0.8	0.9	0.9	
N of Valid	2979	3828	3954	2584	13345	
N of Miss	696	470	607	344	2117	

Table 217: I feel safe in my neighborhood.

Response	6	8	10	12	Total	
NO!	4.9	3.6	4.6	3.9	4.3	
no	7.3	6.7	5.6	6.3	6.4	
yes	34.1	38.1	41.3	37.1	37.9	
YES!	53.7	51.6	48.5	52.7	51.4	
N of Valid	3044	3870	3979	2595	13488	
N of Miss	631	428	582	333	1974	

Table 218: If a kid smoked marijuana in your neighborhood would he or she be caught by the police?

Response	6	8	10	12	Total	
NO!	12.2	12.8	19.2	22.4	16.4	
no	17.5	31.2	42.9	45.3	34.3	
yes	31.1	32.5	25.9	21.8	28.2	
YES!	39.3	23.6	12.0	10.6	21.2	
N of Valid	3042	3872	3984	2596	13494	
N of Miss	633	426	577	332	1968	

Table 219: If a kid drank some beer, wine or hard liquor (for example, vodka, whiskey, or gin) in your neighborhood would he or she be caught by the police?

Response	6	8	10	12	Total	
NO!	13.4	14.9	23.1	27.5	19.4	
no	24.4	39.0	47.7	48.7	40.1	
yes	29.4	28.6	20.6	16.2	24.0	
YES!	32.8	17.5	8.7	7.6	16.4	
N of Valid	3028	3866	3975	2588	13457	
N of Miss	647	432	586	340	2005	

Table 220: If a kid carried a handgun in your neighborhood would he or she be caught by the police?

Response	6	8	10	12	Total	
NO!	12.0	11.6	16.6	18.8	14.6	
no	14.5	22.9	29.1	30.4	24.3	
yes	27.5	32.9	31.8	29.7	30.7	
YES!	46.0	32.7	22.5	21.0	30.4	
N of Valid	3029	3859	3974	2591	13453	
N of Miss	646	439	587	337	2009	

Table 221: If you wanted to get some cigarettes, how easy would it be for you to get some?

Response	6	8	10	12	Total	
Very hard	80.6	62.8	41.0	25.5	53.1	
Sort of hard	9.5	15.3	19.4	14.4	15.0	
Sort of easy	5.7	12.7	21.8	19.3	15.1	
Very easy	4.1	9.2	17.7	40.9	16.7	
N of Valid	2965	3851	3968	2585	13369	
N of Miss	710	447	593	343	2093	

Table 222: If you wanted to get some beer, wine or hard liquor (for example, vodka, whiskey, or gin), how easy would it be for you to get some?

Response	6	8	10	12	Total	
Very hard	75.8	50.7	31.9	23.5	45.4	
Sort of hard	11.3	16.9	16.3	15.1	15.1	
Sort of easy	7.9	16.8	25.0	26.2	19.1	
Very easy	5.1	15.7	26.8	35.2	20.4	
N of Valid	2941	3845	3957	2577	13320	
N of Miss	734	453	604	351	2142	

Table 223: If you wanted to get a drug like cocaine, LSD, or amphetamines, how easy would it be for you to get some?

Response	6	8	10	12	Total	
Very hard	93.5	86.0	68.6	57.3	76.9	
Sort of hard	4.2	8.7	17.1	21.8	12.7	
Sort of easy	1.1	3.2	8.3	11.2	5.8	
Very easy	1.2	2.1	6.0	9.7	4.5	
N of Valid	2932	3838	3953	2572	13295	
N of Miss	743	460	608	356	2167	

Table 224: If you wanted to get a handgun, how easy would it be for you to get one?

Response	8	10	12	Total	
Very hard 81.4	71.3	63.2	56.0	68.2	
Sort of hard 9.6	12.9	16.1	17.8	14.1	
Sort of easy 4.6	8.7	9.7	11.5	8.6	
Very easy 4.4	7.1	11.0	14.7	9.1	
N of Valid 2932	3829	3953	2568	13282	
N of Miss 743	469	608	360	2180	

Table 225: If you wanted to get some marijuana, how easy would it be for you to get some?

Response	6	8	10	12	Total	
Very hard	90.8	72.2	43.7	29.7	59.6	
Sort of hard	4.8	10.1	11.8	11.5	9.7	
Sort of easy	2.3	8.2	17.5	18.5	11.7	
Very easy	2.1	9.6	27.0	40.3	19.1	
N of Valid	2915	3813	3940	2558	13226	
N of Miss	760	485	621	370	2236	

Table 226: If you wanted to get prescription drugs for the purpose of getting high, how easy would it be for you to get some?

Response	6	8	10	12	Total	
Very hard	84.2	66.9	51.9	42.5	61.5	
Sort of hard	7.1	12.4	17.3	19.3	14.0	
Sort of easy	4.8	10.9	14.7	18.3	12.1	
Very easy	3.8	9.8	16.1	19.9	12.3	
N of Valid	2914	3820	3948	2566	13248	
N of Miss	761	478	613	362	2214	

Table 227: If you wanted to get synthetic marijuana such as K2 or chemical products such as bath salts to get high, how easy would it be for you to get some?

Response	6	8	10	12	Total	
Very hard	93.0	83.8	68.3	59.7	76.5	
Sort of hard	3.9	8.2	16.1	19.6	11.8	
Sort of easy	1.6	4.7	8.4	10.8	6.3	
Very easy	1.4	3.4	7.2	9.9	5.3	
N of Valid	2912	3820	3946	2566	13244	
N of Miss	763	478	615	362	2218	

Table 228: If you wanted to get steroids to use or to enhance athletic performance, how easy would it be for you to get some?

Response	5 6	10	12	Total	
Very hard 92.	. 84.	71.6	63.9	78.3	
Sort of hard 4.	9.8	16.6	18.2	12.4	
Sort of easy 1.	3.:	6.6	9.9	5.1	
Very easy 1.	2.	5.2	8.0	4.2	
N of Valid 290	3824	3941	2567	13238	
N of Miss 76	474	620	361	2224	

Table 229: If you wanted to get e-cigarettes, e-cigars, or e-hookahs, how easy would it be for you to get some?

Response	6	8	10	12	Total	
Very hard	88.6	70.1	45.8	32.8	59.7	
Sort of hard	5.5	10.0	12.2	10.0	9.6	
Sort of easy	3.1	9.5	15.8	15.7	11.2	
Very easy	2.8	10.4	26.2	41.4	19.4	
N of Valid	2923	3828	3944	2567	13262	
N of Miss	752	470	617	361	2200	

Table 230: During the past 12 months, have you participated in any alcohol prevention programs or seen any alcohol prevention messages in your school or community? Yes, a school-based program focused on preventing underage drinking and/or drinking and driving.

Response	6	8	10	12	Total	
No	72.9	72.8	85.8	87.7	79.6	
Yes	27.1	27.2	14.2	12.3	20.4	
N of Valid	2892	3779	3906	2545	13122	
N of Miss	0	0	0	0	0	

Table 231: During the past 12 months, have you participated in any alcohol prevention programs or seen any alcohol prevention messages in your school or community? Yes, a community-based program focused on preventing underage drinking and/or drinking and driving (for example, through your church or temple or through youth groups like Boys and Girls Club or 4-H).

Response	6	8	10	12	Total	
No	89.9	91.4	95.4	97.0	93.3	
Yes	10.1	8.6	4.6	3.0	6.7	
N of Valid	2892	3779	3906	2545	13122	
N of Miss	0	0	0	0	0	

Table 232: During the past 12 months, have you participated in any alcohol prevention programs or seen any alcohol prevention messages in your school or community? Yes, a media campaign addressing underage drinking and/or drinking and driving (for example, newspaper ads, posters, pamphlets, radio, TV).

Response	6	8	10	12	Total
No	88.8	86.6	90.1	91.9	89.2
Yes	11.2	13.4	9.9	8.1	10.8
N of Valid	2892	3779	3906	2545	13122
N of Miss	0	0	0	0	0

Table 233: During the past 12 months, have you participated in any alcohol prevention programs or seen any alcohol prevention messages in your school or community? No

Response	6	8	10	12	Total
No	34.3	36.9	23.1	19.0	28.7
Yes	65.7	63.1	76.9	81.0	71.3
N of Valid	2892	3779	3906	2545	13122
N of Miss	0	0	0	0	0

Table 234: How wrong do your parents feel it would be for YOU to: have one or two drinks of an alcoholic beverate nearly every day?

Response	6	8	10	12	Total
Very wrong 92	2.3	88.2	81.3	77.7	85.1
Wrong	5.2	7.8	11.7	13.8	9.5
A little bit wrong	1.6	3.0	5.0	6.4	3.9
Not at all wrong	0.9	1.0	2.0	2.0	1.5
N of Valid 29	998	3826	3919	2559	13302
N of Miss 6	677	472	642	369	2160

Table 235: How wrong do your parents feel it would be for YOU to: smoke tobacco?

Response	6	8	10	12	Total
Very wrong	95.6	93.6	86.9	80.9	89.7
Wrong	3.1	4.7	8.8	11.8	6.9
A little bit wrong	0.7	1.1	2.7	5.0	2.2
Not at all wrong	0.6	0.6	1.5	2.3	1.2
N of Valid	2995	3821	3918	2557	13291
N of Miss	680	477	643	371	2171

Table 236: How wrong do your parents feel it would be for YOU to: smoke marijuana?

Response	6	8	10	12	Total
Very wrong	96.5	91.2	80.4	75.6	86.2
Wrong	2.1	4.9	9.4	10.6	6.7
A little bit wrong	0.7	2.4	6.1	8.4	4.3
Not at all wrong	0.7	1.4	4.0	5.4	2.8
N of Valid	2967	3803	3903	2552	13225
N of Miss	708	495	658	376	2237

Table 237: How wrong do your parents feel it would be for YOU to: use prescription drugs not prescribed to you?

Response	6	8	10	12	Total
Very wrong	96.0	94.1	89.3	89.4	92.2
Wrong	2.7	4.2	7.4	7.3	5.4
A little bit wrong	0.7	1.0	1.9	2.4	1.5
Not at all wrong	0.5	0.7	1.4	0.9	0.9
N of Valid	2985	3820	3913	2559	132
N of Miss	690	478	648	369	2

Table 238: How wrong do your parents feel it would be for YOU to: steal something?

Response	6	8	10	12	Total	
Very wrong	89.9	86.9	84.1	87.5	86.9	
Wrong	8.4	10.8	12.8	10.5	10.8	
A little bit wrong	1.2	1.6	2.0	1.4	1.6	
Not at all wrong	0.5	0.6	1.2	0.5	0.7	
N of Valid	2964	3788	3901	2546	13199	
N of Miss	711	510	660	382	2263	

Table 239: How wrong do your parents feel it would be for YOU to: draw graffiti, write things, or draw pictures on buildings or other property (without the owner's permission)?

Response	6	8	10	12	Total
Very wrong	92.5	87.5	83.3	84.5	86.8
Wrong	5.0	9.2	12.1	11.2	9.5
A little bit wrong	1.7	2.5	3.2	3.1	2.6
Not at all wrong	0.7	0.9	1.5	1.1	1.1
N of Valid	2984	3809	3909	2549	13251
N of Miss	691	489	652	379	2211

Table 240: How wrong do your parents feel it would be for YOU to: pick a fight with someone?

Response	6	8	10	12	Total
Very wrong	77.7	66.7	62.4	66.1	67.8
Wrong	15.4	21.7	23.8	21.8	20.9
A little bit wrong	5.0	9.8	11.3	9.6	9.1
Not at all wrong	1.9	1.8	2.5	2.5	2.2
N of Valid	2961	3798	3900	2549	13208
N of Miss	714	500	661	379	2254

Table 241: During the past 12 months, have you talked with at least one of your parents about the dangers of underage drinking and/or drinking and driving? By parents, we mean either your biological parents, adoptive parents, or adult guardians - whether or not they live with you.

Response	6	8	10	12	Total	
No	45.0	45.1	49.2	51.9	47.6	
Yes	55.0	54.9	50.8	48.1	52.4	
N of Valid	2859	3734	3851	2497	12941	
N of Miss	816	564	710	431	2521	

Table 242: The rules in my family are clear.

Response	6	8	10	12	Total	
NO!	4.3	2.6	3.4	3.9	3.5	
no	4.1	5.4	6.0	6.4	5.5	
yes	26.7	33.6	39.6	39.3	34.9	
YES!	64.9	58.5	51.0	50.5	56.1	
N of Valid	2934	3813	3910	2562	13219	
N of Miss	741	485	651	366	2243	

Table 243: People in my family have serious arguments about the same things, and often insult or yell at each other.

Response	5 8	10	12	Total	
NO! 42.3	32.6	28.6	30.6	33.1	
no 34.7	39.2	39.5	39.5	38.3	
yes 15.8	19.6	21.3	20.0	19.3	
YES! 7.3	8.7	10.7	10.0	9.2	
N of Valid 2918	3800	3903	2553	13174	
N of Miss 757	498	658	375	2288	

Table 244: When I am not at home, one of my parents knows where I am and who I am with.

Response	6	8	10	12	Total	
NO!	6.2	3.4	4.0	4.8	4.5	
no	3.8	4.6	6.4	8.8	5.8	
yes	24.4	31.3	39.6	41.5	34.2	
YES!	65.6	60.8	50.0	44.8	55.6	
N of Valid	2936	3798	3903	2556	13193	
N of Miss	739	500	658	372	2269	

Table 245: My family has clear rules about alcohol and drug use.

Response	6	8	10	12	Total	
NO!	6.1	3.6	4.3	4.5	4.5	
no	4.6	6.1	8.7	9.7	7.2	
yes	17.3	23.6	32.5	36.0	27.3	
YES!	72.0	66.7	54.5	49.7	61.0	
N of Valid	2914	3791	3899	2546	13150	
N of Miss	761	507	662	382	2312	

Table 246: If you skipped school would you be caught by your parents?

Response	6	8	10	12	Total		
NO!	6.4	4.5	5.8	8.3	6.0		
no	4.8	7.6	14.7	18.7	11.2		
yes	19.6	25.1	33.7	33.7	28.1		
YES!	69.2	62.8	45.8	39.3	54.6		
N of Valid	2908	3776	3894	2552	13130		
N of Miss	767	522	667	376	2332		

Table 247: My parents ask if I've gotten my homework done.

Response	6	8	10	12	Total	
NO!	5.7	6.3	8.8	12.9	8.2	
no	7.3	12.6	17.8	23.3	15.0	
yes	26.7	30.8	36.4	34.0	32.2	
YES!	60.3	50.3	37.0	29.8	44.6	
N of Valid	2918	3787	3892	2556	13153	
N of Miss	757	511	669	372	2309	

Table 248: Would your parents know if you did not come home on time?

Response	6	8	10	12	Total	
NO!	4.9	3.7	4.6	6.0	4.7	
no	6.7	8.7	10.4	13.4	9.7	
yes	24.4	29.9	36.1	36.0	31.7	
YES!	64.1	57.7	48.9	44.5	53.9	
N of Valid	2901	3784	3883	2545	13113	
N of Miss	774	514	678	383	2349	

Table 249: Do you know how to properly dispose of leftover prescription drugs?

Response	6	8	10	12	Total	
No	78.1	73.0	65.9	60.8	69.6	
Yes	21.9	27.0	34.1	39.2	30.4	
N of Valid	2794	3692	3835	2523	12844	
N of Miss	881	606	726	405	2618	

Table 250: Have any of your brothers or sisters ever: drunk beer, wine or hard liquor (for example, vodka, whiskey or gin)?

Response	6	8	10	12	Total	
No	79.4	65.8	54.4	45.5	61.5	
Yes	16.5	30.3	41.3	49.5	34.2	
I don't have any brothers or sisters	4.1	3.9	4.3	5.0	4.3	
N of Valid	2954	3857	3967	2576	13354	
N of Miss	721	441	594	352	2108	

Table 251: Have any of your brothers or sisters ever: smoked marijuana?

Response	6	8	10	12	Total	
No	91.2	81.6	70.6	61.6	76.6	
Yes	4.8	14.4	25.1	33.4	19.1	
I don't have any brothers or sisters	4.0	4.0	4.3	5.0	4.3	
N of Valid	2935	3855	3957	2573	13320	
N of Miss	740	443	604	355	2142	

Table 252: Have any of your brothers or sisters ever: smoked cigarettes?

Response	6	8	10	12	Total		
No	86.6	79.7	73.5	66.2	76.7		
Yes	9.3	16.4	22.1	28.8	18.9	1	
I don't have any brothers or sisters	4.1	4.0	4.5	5.0	4.3		
N of Valid	2933	3846	3948	2570	13297		
N of Miss	742	452	613	358	2165		

Table 253: Have any of your brothers or sisters ever: taken a handgun to school?

Response	6	8	10	12	Total
No	95.2	94.8	94.4	94.0	94.6
Yes	0.7	1.2	1.2	1.1	1.1
I don't have any brothers or sisters	4.1	4.0	4.4	5.0	4.3
N of Valid	2921	3845	3947	2564	13277
N of Miss	754	453	614	364	2185

Table 254: Have any of your brothers or sisters ever: been suspended or expelled from school?

Response	6	8	10	12	Total	
No	82.6	79.3	76.0	76.0	78.4	
Yes	13.3	16.7	19.6	18.9	17.3	
I don't have any brothers or sisters	4.1	4.0	4.4	5.0	4.3	
N of Valid	2923	3843	3954	2567	13287	
N of Miss	752	455	607	361	2175	

Table 255: Have any of your brothers or sisters ever: used e-cigarettes, e-cigars or e-hookahs (vaping)?

Response	6	8	10	12	Total	
No	88.4	79.6	71.0	65.9	76.3	
Yes	7.6	16.5	24.7	29.1	19.4	
I don't have any brothers or sisters	4.0	4.0	4.3	5.0	4.3	
N of Valid	2919	3841	3954	2568	13282	
N of Miss	756	457	607	360	2180	

Table 256: Have any of your brothers or sisters ever: used prescription drugs not prescribed to him/her?

Response	6	8	10	12	Total
No	93.5	90.5	86.0	83.5	88.5
Yes	2.4	5.5	9.6	11.5	7.2
I don't have any brothers or sisters	4.1	4.0	4.4	5.0	4.3
N of Valid	2915	3834	3953	2565	13267
N of Miss	760	464	608	363	2195

Table 257: Have you changed homes in the past year (the last 12 months)?

Response	6	8	10	12	Total	
No	72.9	74.9	76.6	79.5	75.9	
Yes	27.1	25.1	23.4	20.5	24.1	
N of Valid	2936	3827	3934	2563	13260	
N of Miss	739	471	627	365	2202	

Table 258: How many times have you changed homes since kindergarten?

Response	6	8	10	12	Total	
Never	35.5	29.6	27.2	26.0	29.5	
1 or 2 times	35.2	33.6	32.5	30.6	33.0	
3 or 4 times	18.2	20.7	21.3	20.9	20.4	
5 or 6 times	6.3	8.4	10.3	12.5	9.3	
7 or more times	4.8	7.6	8.7	10.0	7.8	
N of Valid	2940	3825	3934	2561	13260	
N of Miss	735	473	627	367	2202	

Table 259: Have you changed schools (including changing from elementary to middle and middle to high school) in the past year?

Response	6	8	10	12	Total	
No	41.1	59.2	64.2	78.6	60.4	
Yes	58.9	40.8	35.8	21.4	39.6	
N of Valid	2912	3783	3924	2548	13167	
N of Miss	763	515	637	380	2295	

Table 260: How many times have you changed schools since kindergarten (including changing from elementary to middle and middle to high school)?

Response	6	8	10	12	Total	
Never	26.1	16.3	18.1	17.8	19.3	
1 or 2 times	44.8	31.8	19.2	16.4	27.9	
3 or 4 times	19.6	33.5	37.8	35.1	32.0	
5 or 6 times	6.4	11.7	16.2	19.7	13.4	
7 or more times	3.2	6.6	8.7	11.1	7.3	
N of Valid	2919	3822	3954	2559	13254	
N of Miss	756	476	607	369	2208	

Table 261: Has anyone in your family ever had severe alcohol or drug problems?

Response	6	8	10	12	Total	
No	77.6	68.6	62.8	61.0	67.4	
Yes	22.4	31.4	37.2	39.0	32.6	
N of Valid	2894	3805	3925	2548	13172	
N of Miss	781	493	636	380	2290	

Table 262: About how many adults (over 21) have you known personally who in the past year have: used marijuana, crack, cocaine, or other drugs?

Response	6	8	10	12	Total	
0	84.6	74.5	65.0	56.8	70.5	
1	9.3	12.1	13.0	14.1	12.1	
2	3.1	6.1	8.8	10.6	7.1	
3-4	1.3	4.1	6.5	8.8	5.1	
5	1.8	3.3	6.7	9.7	5.2	
N of Valid	2915	3845	3956	2565	13281	
N of Miss	760	453	605	363	2181	

Table 263: About how many adults (over 21) have you known personally who in the past year have: sold or dealt drugs?

Response	6	8	10	12	Total
0	92.3	86.4	79.4	75.2	83.4
1	5.0	7.8	9.3	10.2	8.1
2	1.5	2.4	5.0	6.4	3
3-4	0.5	1.9	3.2	3.7	
5	0.7	1.5	3.1	4.5	
N of Valid	2906	3828	3939	2564	ĺ
N of Miss	769	470	622	364	

Table 264: About how many adults (over 21) have you known personally who in the past year have: done other things that could get them in trouble with the police, like stealing, selling stolen goods, mugging or assaulting others, etc.?

Response	6	8	10	12	Total	
0	87.5	81.3	76.7	75.9	80.2	
1	8.4	10.4	10.9	9.8	10.0	
2	1.9	3.8	5.1	6.0	4.2	
3-4	1.0	2.1	3.2	3.4	2.4	
5	1.2	2.5	4.2	5.0	3.2	
N of Valid	2908	3832	3943	2566	13249	
N of Miss	767	466	618	362	2213	

Table 265: About how many adults (over 21) have you known personally who in the past year have: gotten drunk or high?

Response	6	8	10	12	Total	
0	67.1	52.6	42.1	36.9	49.6	
1	17.6	18.6	16.9	15.2	17.2	
2	6.5	9.6	12.1	12.0	10.2	
3-4	4.3	7.6	9.9	11.3	8.3	
5	4.4	11.6	19.0	24.5	14.7	
N of Valid	2904	3830	3943	2564	13241	
N of Miss	771	468	618	364	2221	

Table 266: How honest were you in filling out this survey?

Response	6	8	10	12	Total
I was very honest	83.6	80.0	73.9	74.2	77.9
I was honest pretty much of the time	14.3	16.6	20.5	20.5	18.0
I was honest some of the time	1.7	2.7	3.8	4.1	3.1
I was honest once in a while	0.5	0.7	1.8	1.1	1.1
I was not honest at all	0.0	0.0	0.0	0.0	0.0
N of Valid	3009	3846	3953	2557	13365
N of Miss	666	452	608	371	2097