2019 APNA Arkansas Prevention Needs Assessment Survey

Region 2 Frequency Distribution Tables

Counties: Baxter, Boone, Marion, Newton, Searcy

Arkansas Department of Human Services, Division of Aging, Adults, and Behavioral Health Services And University of Arkansas at Little Rock MidSOUTH Center for Prevention and Training

Survey Conducted by International Survey Associates LLC

Contents

- 1 INTRODUCTION
- 2 PERCENTAGE TABLES

1	1
1	5

List of Frequency Distribution Tables

1	Gender	16
2	Age	16
3	Are you Hispanic or Latino?	16
4	What is your race? Black or African American	17
5	What is your race? Asian	17
6	What is your race? American Indian	17
7	What is your race? Alaska Native	17
8	What is your race? White	18
9	What is your race? Native Hawaiian or Other Pacific Islander	18
10	What is your race? Other	18
11	What is the highest level of schooling completed by your mother or	
	father?	19
12	Think of where you live most of the time. Which of the following	
	people live there with you? Mother	19
13	Think of where you live most of the time. Which of the following	
	people live there with you? Stepmother	19
14	Think of where you live most of the time. Which of the following	
	people live there with you? Foster Mother	20
15	Think of where you live most of the time. Which of the following	
	people live there with you? Grandmother	20
16	Think of where you live most of the time. Which of the following	
	people live there with you? Aunt	20
17	Think of where you live most of the time. Which of the following	
	people live there with you? Father	20
18	Think of where you live most of the time. Which of the following	
	people live there with you? Stepfather	21
19	Think of where you live most of the time. Which of the following	
	people live there with you? Foster Father	21
20	Think of where you live most of the time. Which of the following	
	people live there with you? Grandfather	21
21	Think of where you live most of the time. Which of the following	
	people live there with you? Uncle	21
22	Think of where you live most of the time. Which of the following	
	people live there with you? Other Adults	22
23	Think of where you live most of the time. Which of the following	
	people live there with you? Brother(s)	22
24	Think of where you live most of the time. Which of the following	
	people live there with you? Stepbrother(s)	22
25	Think of where you live most of the time. Which of the following	
	people live there with you? Sister(s)	22
26	Think of where you live most of the time. Which of the following	
	people live there with you? Stepsister(s)	23

27	Think of where you live most of the time. Which of the following people live there with you? Other Children	. 23
28	In my school, students have lots of chances to help decide things	
	like class activities and rules.	. 23
29	Teachers ask me to work on special classroom projects	. 23
30	My teacher(s) notices when I am doing a good job and lets me know	
	about it	. 24
31	There are lots of chances for students in my school to get involved	
	in sports, clubs, and other school activities outside of class	. 24
32	There are lots of chances for students in my school to talk with a	
	teacher one-on-one.	
33	I feel safe at my school.	. 25
34	The school lets my parents know when I have done something well.	25
35	My teachers praise me when I work hard in school.	. 25
36	Are your school grades better than the grades of most students in	00
27	your class?	. 26
37	I have lots of chances to be part of class discussions or activities.	. 26
38	Now thinking back over the past year in school, how often did you: enjoy being in school?	. 26
39	Now thinking back over the past year in school, how often did you:	0
39	hate being in school?	. 27
40	Now thinking back over the past year in school, how often did you:	~ ~1
40	try to do your best work in school?	. 27
41	How often do you feel that the school work you are assigned is	~ ~ 1
	meaningful and important?	. 27
42	Putting them all together, what were your grades like last year?	
43	How important do you think the things you are learning in school	
	are going to be for your later life?	. 28
44	During the LAST FOUR WEEKS how many whole days of school	
	have you missed because you skipped or "cut"?	. 28
45	What are the chances you would be seen as cool if you: smoked	
	cigarettes?	. 29
46	What are the chances you would be seen as cool if you: worked hard	
	at school?	. 29
47	What are the chances you would be seen as cool if you: began	
	drinking alcoholic beverages regularly, that is, at least once or twice	
	a month?	. 29
48	What are the chances you would be seen as cool if you: defended	
	someone who was being bullied?	. 30
49	What are the chances you would be seen as cool if you: smoked	20
50	marijuana?	. 30
50	What are the chances you would be seen as cool if you: carried a	20
F 1	handgun?	. 30
51	cigarettes, e-cigars or e-hookahs (vaping)?	. 31
	cigarettes, e-cigars or e-nookans (Vaping)!	

52	What are the chances you would be seen as cool if you: bullied someone or cyber bullied someone?	31
53	Think of your four best friends (the friends you feel closest to). In the past year (12 months), how many of your best friends have:	
54	participated in clubs, organizations or activities at school? Think of your four best friends (the friends you feel closest to). In	31
54	the past year (12 months), how many of your best friends have:	
55	smoked cigarettes?	32
	the past year (12 months), how many of your best friends have: tried beer, wine or hard liquor (for example, vodka, whiskey, or gin)	
56	when their parents didn't know about it?	32
50	the past year (12 months), how many of your best friends have:	
57	used e-cigarettes, e-cigars, or e-hookahs?	32
	the past year (12 months), how many of your best friends have: used marijuana?	33
58	Think of your four best friends (the friends you feel closest to). In the past year (12 months), how many of your best friends have:	
	used prescription drugs or non-prescription drugs for the purpose of	22
59	getting high?	33
	the past year (12 months), how many of your best friends have: used synthetic marijuana (K2, spice) or bath salts?	33
60	Think of your four best friends (the friends you feel closest to). In the past year (12 months), how many of your best friends have:	
61	used LSD, cocaine, amphetamines, or other illegal drugs? Think of your four best friends (the friends you feel closest to). In	34
01	the past year (12 months), how many of your best friends have:	24
62	been bullied?	34
	the past year (12 months), how many of your best friends have: been suspended from school?	34
63	Think of your four best friends (the friends you feel closest to). In the past year (12 months), how many of your best friends have:	
64	carried a handgun?	35
-	the past year (12 months), how many of your best friends have: sold illegal drugs?	35
65	Think of your four best friends (the friends you feel closest to). In	55
	the past year (12 months), how many of your best friends have: regularly attended religious services?	35

66	Think of your four best friends (the friends you feel closest to). In the past year (12 months), how many of your best friends have:	
67	stolen or tried to steal a motor vehicle such as a car or motorcycle? Think of your four best friends (the friends you feel closest to). In the past year (12 months), how many of your best friends have:	36
68	been arrested?	36
	the past year (12 months), how many of your best friends have: dropped out of school?	36
69	Think of your four best friends (the friends you feel closest to). In the past year (12 months), how many of your best friends have:	
70	been members of a gang?	37 37
70	How old were you when you first: smoked a cigarette, even just a	
72	puff?	38
12	beer, wine or hard liquor (for example, vodka, whiskey, or gin)?	38
73	How old were you when you first: began drinking alcoholic beverages regularly, that is, at least once or twice a month?	39
74	How old were you when you first: used Pegaramide (peg, Peggy)?	39
75	How old were you when you first: got suspended from school?	40
76	How old were you when you first: got suspended norm school?	40
77	How old were you when you first: carried a handgun?	41
78	How old were you when you first: used e-cigarettes, e-cigars, or	
70	e-hookahs (vaping)?	41
79	How old were you when you first: belonged to a gang?	42
80	How old were you when you first: used prescription drugs not pre- scribed to you?	42
81	How wrong do you think it is for someone your age to: take a	
	handgun to school?	43
82	How wrong do you think it is for someone your age to: steal anything?	43
83	How wrong do you think it is for someone your age to: pick a fight	
	with someone?	43
84	How wrong do you think it is for someone your age to: attack someone with the idea of seriously hurting them?	44
85	How wrong do you think it is for someone your age to: stay away	44
86	How wrong do you think it is for someone your age to: drink beer,	44
07	wine or hard liquor (for example, vodka, whiskey, or gin) regularly?	44
87	How wrong do you think it is for someone your age to: smoke cigarettes?	45
88	How wrong do you think it is for someone your age to: smoke	40
00	marijuana?	45
		.0

89	How wrong do you think it is for someone your age to: use pre-	
09	scription drugs or non-prescription drugs for the purpose of getting	
	high?	45
90	How wrong do you think it is for someone your age to: use synthetic	
	marijuana (K2, spice) or bath salts?	46
91	How wrong do you think it is for someone your age to: use LSD,	
~~	cocaine, amphetamines or another illegal drug?	46
92	How wrong do you think it is for someone your age to: use e-	10
93	cigarettes, e-cigars or e-hookahs (vaping)?	46
95	resource teacher, speech therapist or other special education teacher?	47
94	How many times in the past year (12 months) have you: been	77
51	suspended from school?	47
95	How many times in the past year (12 months) have you: carried a	
	handgun?	47
96	How many times in the past year (12 months) have you: sold illegal	
	drugs?	48
97	How many times in the past year (12 months) have you: stolen or	
	tried to steal a motor vehicle such as a car or motorcycle?	48
98	How many times in the past year (12 months) have you: participated	40
00	in clubs, organizations or activities at school?	48 40
99 100	How many times in the past year (12 months) have you: been arrested? How many times in the past year (12 months) have you: attacked	49
100	someone with the idea of seriously hurting them?	49
101	How many times in the past year (12 months) have you: been drunk	чJ
	or high at school?	49
102	How many times in the past year (12 months) have you: taken a	
	handgun to school?	50
103	How many times in the past year (12 months) have you: used e-	
	cigarettes, e-cigars, or e-hookahs (vaping)?	50
104	Are you currently on probation, or assigned a probation officer with	- 0
105	Juvenile Court?	50
105 106	Have you ever belonged to a gang?	51 51
100	You are at a party at someone's house, and one of your friends offers	51
101	you a drink containing alcohol. What would you say or do?	51
108	How often do you attend religious services or activities?	52
109	I think sometimes it's okay to cheat at school	52
110	It is important to think before you act	52
111	Sometimes I think that life is not worth it	53
112	At times I think I am no good at all	53
113	All in all, I am inclined to think that I am a failure.	53
114	In the past year, have you felt depressed or sad MOST days, even	F (
115	if you felt okay sometimes?	54 54
115	It is all right to beat up people if they start the fight.	54

116	I think it is okay to take something without asking if you can get away with it.	54
117	Where do you get the most information about living a drug and alcohol free life? Parents/guardians	55
118	Where do you get the most information about living a drug and alcohol free life? Friends	55
119	Where do you get the most information about living a drug and alcohol free life? Family members	55
120	Where do you get the most information about living a drug and alcohol free life? School	56
121	Where do you get the most information about living a drug and alcohol free life? Internet	56
122	Where do you get the most information about living a drug and alcohol free life? TV	56
123	Where do you get the most information about living a drug and alcohol free life? Social media	57
124	How much do you think people risk harming themselves (physically or in other ways) if they: smoked one or more packs of cigarettes per day?	57
125	How much do you think people risk harming themselves (physically or in other ways) if they: try marijuana once or twice?	57
126	How much do you think people risk harming themselves (physically or in other ways) if they: smoke marijuana once or twice a week?	58
127	How much do you think people risk harming themselves (physically or in other ways) if they: take one or two drinks of an alcoholic beverage (beer, wine, liquor) nearly every day?	58
128	How much do you think people risk harming themselves (physically or in other ways) if they: have five or more drinks of an alcoholic	
129	beverage once or twice a weekend?	58
130	scribed to them?	59 59
131	How much do you think people risk harming themselves (physically or in other ways) if they: use e-cigarettes, e-cigars, or e-hookahs?	59
132	Have you ever used smokeless tobacco (chew, snuff, plug, dipping tobacco, or chewing tobacco)?	60
133	How often have you used smokeless tobacco during the past 30 days?	60
134	Have you ever smoked cigarettes?	60
135 136	How frequently have you smoked cigarettes during the past 30 days? Which statement best describes rules about smoking inside your	61
137	home or your family cars?	61 61

138	How frequently have you used e-cigarettes, e-cigars, or e-hookahs	60
139	(vaping)?	62 62
140	the dangers of tobacco use?	02
141	ing tobacco, snuff, dip or cigars, e-cigarettes, e-cigars, or e-hookahs? Think back over the last two weeks. How many times have you had	62
142	five or more alcoholic drinks in a row?	63
	other vehicle driven by someone who had been drinking alcohol or using drugs to get high?	63
143	During the past 30 days, how many times did you drive a car or other vehicle when you had been drinking alcohol or using drugs to	
144	get high?	63
145	did you usually drink it?	64
146	of an alcoholic beverage nearly every day?	64
140	wine or hard liquor) to drink in your lifetime - more than just a few sips?	64
147	On how many occasions have you drunk one of more drinks of an alcoholic beverage during the past 30 days?	65
148	On how many occasions have you used marijuana (grass, pot) or hashish (hash, hash oil) in your lifetime?	65
149	On how many occasions have you used marijuana (grass, pot) or hashish (hash, hash oil) during the past 30 days?	65
150	On how many occasions have you used LSD or other psychedelics in your lifetime?	66
151	On how many occasions have you used LSD or other psychedelics	
152	during the past 30 days?	66
153	On how many occasions have you used cocaine or crack during the	66 67
154	On how many occasions have you sniffed glue, breathed the contents	07
165	of an aerosol spray can, or inhaled other gases or sprays, in order to get high in your lifetime?	67
155	On how many occasions have you sniffed glue, breathed the contents of an aerosol spray can, or inhaled other gases or sprays, in order to	67
156	get high during the past 30 days?	67
	etc.) in your lifetime?	68

157	On how many occasions have you used Pegaramide (peg, Peggy, etc.) during the past 30 days?	68
158	On how many occasions have you used synthetic marijuana (K2,	00
	spice) in your lifetime?	68
159	On how many occasions have you used synthetic marijuana (K2,	
160	spice) during the past 30 days?	69
160	On how many occasions have you used methamphetamines (meth, speed, crank, crystal meth) in your lifetime?	69
161	On how many occasions have you used methamphetamines (meth,	05
	speed, crank, crystal meth) in the past 30 days?	69
162	On how many occasions have you used other chemical products	
	(bath salts, plant food, etc.) in your lifetime?	70
163	On how many occasions have you used other chemical products	70
164	(bath salts, plant food, etc.) during the past 30 days? On how many occasions have you used heroin or other opiates in	70
104	your lifetime?	70
165	On how many occasions have you used heroin or other opiates during	10
	the past 30 days?	71
166	On how many occasions have you used MDMA ('X', 'E', or ecstasy)	
1.67	in your lifetime?	71
167	On how many occasions have you used MDMA ('X', 'E', or ecstasy)	71
168	during the past 30 days?	71
100	Valium, Xanax, Ritalin, Adderall, OxyContin, Tramadol, or sleeping	
	pills) not prescribed to you in your lifetime?	72
169	On how many occasions have you taken prescription drugs (such as	
	Valium, Xanax, Ritalin, Adderall, OxyContin, Tramadol, or sleeping	
170	pills) not prescribed to you during the past 30 days?	72
170	On how many occasions have you taken non-prescription medicines such as diet pills (for example, Dietac, Dexatrim or Prolamine),	
	stay-awake pills (for example No-Doz, Vivarin, or Wake), or cough	
	or cold medicines (robos, DXM, etc.) to get high in your lifetime?	72
171	On how many occasions have you taken non-prescription medicines	
	such as diet pills (for example, Dietac, Dexatrim or Prolamine),	
	stay-awake pills (for example No-Doz, Vivarin, or Wake), or cough	
	or cold medicines (robos, DXM, etc.) to get high during the past 30 days?	73
172	On how many occasions have you been drunk or very high from	15
	drinking alcoholic beverages during the past 30 days?	73
173	On how many occasions have you drunk flavored alcoholic bev-	
	erages, sometimes called 'alcopops' (like Mike's Hard Lemonade,	
	Smirnoff Ice, Bacardi Breezers, etc.) in your lifetime?	73
174	On how many occasions have you drunk flavored alcoholic bev- erages, sometimes called 'alcopops' (like Mike's Hard Lemonade,	
	Smirnoff Ice, Bacardi Breezers, etc.) during the past 30 days?	74
	entitien ice, Ducural Dicezers, etc.) during the past of days:	

175	If you smoked cigarettes (not just a puff or drag) in the past year, how did you usually get them?	74
176	If you used e-cigarettes, e-cigars, or e-hookahs (not just a puff or drag) in the past year, how did you usually get them? - I did not	
177	use e-cigarettes, e-cigars, or e-hookahs in the past year If you used e-cigarettes, e-cigars, or e-hookahs (not just a puff or	75
	drag) in the past year, how did you usually get them? - I bought them in a store such as a convenience store, supermarket, discount	
178	store, or gas station	75
170	drag) in the past year, how did you usually get them? - I got them on the Internet	75
179	If you used e-cigarettes, e-cigars, or e-hookahs (not just a puff or drag) in the past year, how did you usually get them? - I got them at a store that sells electronic cigarettes, such as a "vape shop"	75
180	If you used e-cigarettes, e-cigars, or e-hookahs (not just a puff or drag) in the past year, how did you usually get them? - I got them	15
181	from a family member	76
	drag) in the past year, how did you usually get them? - I got them from a friend	76
182	If you used e-cigarettes, e-cigars, or e-hookahs (not just a puff or drag) in the past year, how did you usually get them? - A stranger	
183	got them for me	76
	drag) in the past year, how did you usually get them? - I took them from a store or shop	76
184	If you used e-cigarettes, e-cigars, or e-hookahs (not just a puff or drag) in the past year, how did you usually get them? - I got them	
185	some other way	77
186	past year, how did you usually get it? - I did not use marijuana (grass, pot) in the past year	77
187	past year, how did you usually get it? - I bought it myself If you used marijuana (grass, pot) (not just a puff or drag) in the	77
	past year, how did you usually get it? - I got it from someone at school	77
188	If you used marijuana (grass, pot) (not just a puff or drag) in the past year, how did you usually get it? - I got it from someone with	
189	a medical marijuana card	78
	past year, how did you usually get it? - I got it from my brother or sister	78

190	If you used marijuana (grass, pot) (not just a puff or drag) in the past year, how did you usually get it? - I got it from another relative	78
191	If you used marijuana (grass, pot) (not just a puff or drag) in the past year, how did you usually get it? - Other	78
192	If you drank alcohol (not just a sip or taste) in the past year, how did you usually get it?	79
193	If you used prescription drugs or over the counter drugs without a doctor telling you to use it or for the purpose of getting high, where	
194	did you get these drugs? - Did not use	79
195	did you get these drugs? - Bought or took from store or shop If you used prescription drugs or over the counter drugs without a doctor telling you to use it or for the purpose of getting high, where	80
196	did you get these drugs? - Got from parents with permission If you used prescription drugs or over the counter drugs without a doctor telling you to use it or for the purpose of getting high, where	80
197	did you get these drugs? - Got from home without permission If you used prescription drugs or over the counter drugs without a	80
198	doctor telling you to use it or for the purpose of getting high, where did you get these drugs? - Got from relative with permission If you used prescription drugs or over the counter drugs without a	80
199	doctor telling you to use it or for the purpose of getting high, where did you get these drugs? - Got from relative without permission If you used prescription drugs or over the counter drugs without a	81
100	doctor telling you to use it or for the purpose of getting high, where did you get these drugs? - Got from friend's home with permission	81
200	If you used prescription drugs or over the counter drugs without a doctor telling you to use it or for the purpose of getting high, where did you get these drugs? - Got from friend's home without permission	01
201	If you used prescription drugs or over the counter drugs without a doctor telling you to use it or for the purpose of getting high, where	01
202	did you get these drugs? - Got from friend at school	81
203	did you get these drugs? - Got from friend at party	82
204	doctor telling you to use it or for the purpose of getting high, where did you get these drugs? - Got from friend, elsewhere If you used prescription drugs or over the counter drugs without a	82
205	doctor telling you to use it or for the purpose of getting high, where did you get these drugs? - Got from internet sale	82
205	During the last month, about how many marijuana cigarettes, or the equivalent, did you smoke a day, on the average?	83

206	How wrong do your friends feel it would be for YOU to: have one or two drinks of an alcoholic beverage nearly every day?	83
207	How wrong do your friends feel it would be for YOU to: smoke tobacco?	83
208	How wrong do your friends feel it would be for YOU to: smoke marijuana?	84
209	How wrong do your friends feel it would be for YOU to: use pre- scription drugs not prescribed to you?	84
210	How wrong would most adults (over 21) in your neighborhood think it is for kids your age: to use marijuana?	
211	How wrong would most adults (over 21) in your neighborhood think it is for kids your age: to drink alcohol?	
212	How wrong would most adults (over 21) in your neighborhood think it is for kids your age: to smoke cigarettes?	
213	How much do each of the following statements describe your neigh- borhood? crime and/or drug selling	
214	How much do each of the following statements describe your neigh- borhood? fights	
215	How much do each of the following statements describe your neigh- borhood? lots of empty or abandoned buildings	
216	How much do each of the following statements describe your neigh- borhood? lots of graffiti	
217	I feel safe in my neighborhood.	
218	If a kid smoked marijuana in your neighborhood would he or she be caught by the police?	
219	If a kid drank some beer, wine or hard liquor (for example, vodka, whiskey, or gin) in your neighborhood would he or she be caught by	
220	the police?	87
220	If a kid carried a handgun in your neighborhood would he or she be caught by the police?	88
221	If you wanted to get some cigarettes, how easy would it be for you to get some?	88
222	If you wanted to get some beer, wine or hard liquor (for example, vodka, whiskey, or gin), how easy would it be for you to get some? .	88
223	If you wanted to get a drug like cocaine, LSD, or amphetamines, how easy would it be for you to get some?	89
224	If you wanted to get a handgun, how easy would it be for you to get one?	89
225	If you wanted to get some marijuana, how easy would it be for you to get some?	89
226	If you wanted to get prescription drugs for the purpose of getting high, how easy would it be for you to get some?	90
227	If you wanted to get synthetic marijuana such as K2 or chemical products such as bath salts to get high, how easy would it be for	
	you to get some?	90

228	If you wanted to get steroids to use or to enhance athletic perfor- mance, how easy would it be for you to get some?	90
229	If you wanted to get e-cigarettes, e-cigars, or e-hookahs, how easy	
230	would it be for you to get some?	91
231	your school or community? Yes, a school-based program focused on preventing underage drinking and/or drinking and driving During the past 12 months, have you participated in any alcohol prevention programs or seen any alcohol prevention messages in your school or community? Yes, a community-based program focused on preventing underage drinking and/or drinking and driving (for	91
232	example, through your church or temple or through youth groups like Boys and Girls Club or 4-H)	91
233	drinking and/or drinking and driving (for example, newspaper ads, posters, pamphlets, radio, TV)	92
234	your school or community? No	92
235	or two drinks of an alcoholic beverate nearly every day? How wrong do your parents feel it would be for YOU to: smoke	92
236	tobacco?	92
237	marijuana?	93
238	scription drugs not prescribed to you?	93
239	something?	93
200	graffiti, write things, or draw pictures on buildings or other property (without the owner's permission)?	94
240	How wrong do your parents feel it would be for YOU to: pick a	-
241	fight with someone?	94
242	they live with you	94 95
243	People in my family have serious arguments about the same things, and often insult or yell at each other.	95

244	When I am not at home, one of my parents knows where I am and	05
	who I am with.	95
245	My family has clear rules about alcohol and drug use	96
246	If you skipped school would you be caught by your parents?	96
247	My parents ask if I've gotten my homework done	96
248	Would your parents know if you did not come home on time?	97
249	Do you know how to properly dispose of leftover prescription drugs?	97
250	Have any of your brothers or sisters ever: drunk beer, wine or hard	
	liquor (for example, vodka, whiskey or gin)?	97
251	Have any of your brothers or sisters ever: smoked marijuana?	97
252	Have any of your brothers or sisters ever: smoked cigarettes?	98
253	Have any of your brothers or sisters ever: taken a handgun to school?	98
254	Have any of your brothers or sisters ever: been suspended or expelled	
	from school?	98
255	Have any of your brothers or sisters ever: used e-cigarettes, e-cigars	
	or e-hookahs (vaping)?	98
256	Have any of your brothers or sisters ever: used prescription drugs	
	not prescribed to him/her?	99
257	Have you changed homes in the past year (the last 12 months)?	99
258	How many times have you changed homes since kindergarten?	99
259	Have you changed schools (including changing from elementary to	
	middle and middle to high school) in the past year?	99
260	How many times have you changed schools since kindergarten (in-	55
	cluding changing from elementary to middle and middle to high	
		L00
261	Has anyone in your family ever had severe alcohol or drug problems?	
262	About how many adults (over 21) have you known personally who	
202	in the past year have: used marijuana, crack, cocaine, or other drugs?	00
263	About how many adults (over 21) have you known personally who	
200	in the past year have: sold or dealt drugs?	01
264	About how many adults (over 21) have you known personally who	
	in the past year have: done other things that could get them in	
	trouble with the police, like stealing, selling stolen goods, mugging	
	or assaulting others, etc.?	01
265	About how many adults (over 21) have you known personally who	101
200	in the past year have: gotten drunk or high?	01
266	How honest were you in filling out this survey?	
200		102

List of Figures

1	Grade Chart	12
2	Gender Chart	13
3	Age Chart	14

1 INTRODUCTION

This report was generated from data collected on the *2019 Arkansas Prevention Needs Assessment Student Survey.* This report contains basic frequency tables of all data collected and graphs on the selected demographic variables of grade, gender and age.

Questions regarding the information found in this report can be directed to:

International Survey Associates dba Pride Surveys Mr. Jay Gleaton 2140 Newmarket Parkway Suite 116 Marietta, GA 30067 Telephone: (800) 279-6361 Fax: (770) 726-9327 Website: http://www.pridesurveys.com

Grade Chart

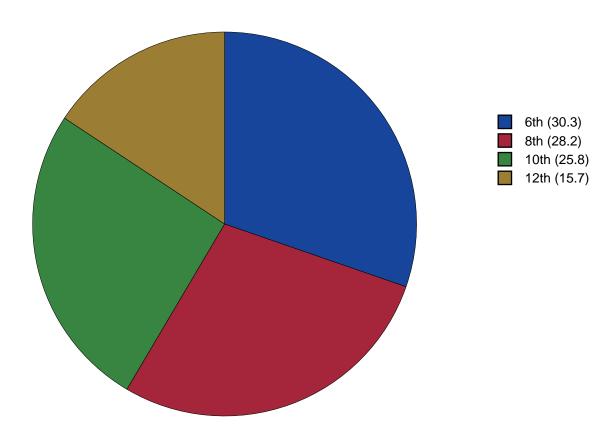


Figure 1: Grade Chart

Gender Chart

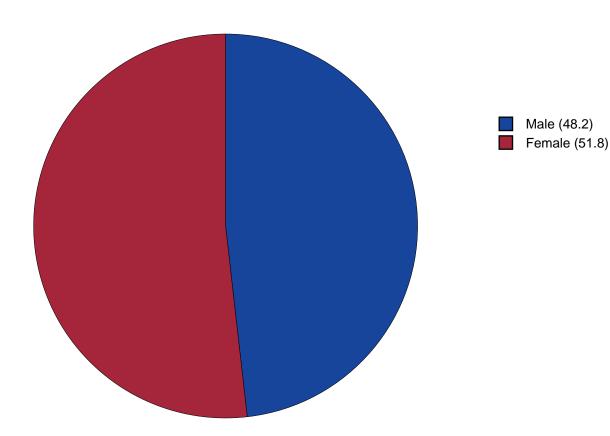


Figure 2: Gender Chart

Age Chart

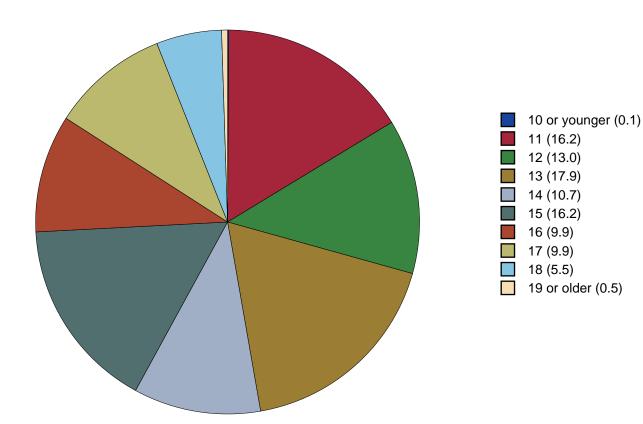


Figure 3: Age Chart

2 PERCENTAGE TABLES

The following tables contain frequency distribution detailing how your students responded to each question on the survey. The tables appear in the same order as the questions on the survey. The tables include breakdowns by grade level as well as overall percentages. The *N* of *Valid* row is a frequency count of the number of valid responses to each question for each grade and overall. The *N* of *Miss* row is a frequency count of the number of invalid(marked more than one response) or missing (i.e. did not respond) responses to each question for each grade and overall.

For the questions that allowed more than one response (i.e. race, live with, etc.) each response becomes a separate table. If a student did not mark the response, that was counted as a NO response, and if they did mark the response, that was counted as a YES response. Since a non response is a valid response for these questions, the *N* of *Miss* will always be zero for these questions.

Table 1: Gender

Response	6	8	10	12	Total	
Male	48.1	46.5	49.0	50.3	48.2	
Female	51.9	53.5	51.0	49.7	51.8	
N of Valid	876	797	718	441	2832	
N of Miss	20	36	44	24	124	

Га	b	le	2:	Age

Response	ô	8	10	12	Total	
10 or younger 0.	2 (0.0	0.0	0.0	0.1	
11 53.	5 (0.0	0.0	0.0	16.2	
12 43.) (0.1	0.0	0.0	13.0	
13 3.	3 59	9.9	0.0	0.0	17.9	
14 0.) 37	7.9	0.1	0.0	10.7	
15 0.) 2	2.0	60.3	0.0	16.2	
16 0.) (0.0	37.6	1.3	9.9	
17 0.) (0.0	1.8	60.2	9.9	
18 0.) (0.0	0.1	35.1	5.5	
19 or older 0.) (0.0	0.0	3.5	0.5	
N of Valid 89) 8	31	761	462	2944	
N of Miss	ô	2	1	3	12	

Table 3: Are you Hispanic or Latino?

Response	6	8	10	12	Total
No	93.0	92.9	91.4	92.1	92.4
Yes	7.0	7.1	8.6	7.9	7.6
N of Valid	823	812	743	457	2835
N of Miss	73	21	19	8	121

Table 4: What is your race? Black or African American

Response	6	8	10	12	Total	
No	98.1	97.9	97.6	97.8	97.9	
Yes	1.9	2.1	2.4	2.2	2.1	
N of Valid	878	829	760	465	2932	
N of Miss	0	0	0	0	0	

Table 5: What is your race? Asian

Response	6	8	10	12	Total	
No	98.3	98.3	96.8	98.5	98.0	
Yes	1.7	1.7	3.2	1.5	2.0	
N of Valid	878	829	760	465	2932	
N of Miss	0	0	0	0	0	

Table 6: What is your race? American Indian

Response	6	8	10	12	Total	
No	91.1	91.4	95.0	98.1	93.3	
Yes	8.9	8.6	5.0	1.9	6.7	
N of Valid	878	829	760	465	2932	
N of Miss	0	0	0	0	0	

Table 7: What is your race? Alaska Native

Response	6	8	10	12	Total
No	99.5	99.6	99.9	100.0	99.7
Yes	0.5	0.4	0.1	0.0	0.3
N of Valid	878	829	760	465	2932
N of Miss	0	0	0	0	0

Table 8: What is your race? White

Response	6	8	10	12	Total
No	10.7	6.8	7.1	3.9	7.6
Yes	89.3	93.2	92.9	96.1	92.4
N of Valid	878	829	760	465	2932
N of Miss	0	0	0	0	0

Table 9: What is your race? Native Hawaiian or Other Pacific Islander

Response	6	8	10	12	Total
No	98.9	98.4	99.2	99.4	98.9
Yes	1.1	1.6	0.8	0.6	1.1
N of Valid	878	829	760	465	2932
N of Miss	0	0	0	0	0

Table 10: What is your race? Other

Response	6	8	10	12	Total
No	89.9	92.3	95.4	97.0	93.1
Yes	10.1	7.7	4.6	3.0	6.9
N of Valid	878	829	760	465	2932
N of Miss	0	0	0	0	0

Response	6	8	10	12	Total	
Completed grade school or less	2.8	2.9	0.5	1.1	2.0	
Some high school	3.0	3.8	11.6	17.9	7.8	
Completed high school	10.4	15.7	14.1	19.4	14.3	
Some college	11.5	16.0	15.9	19.9	15.2	
Completed college	26.1	26.2	33.7	28.6	28.5	
Graduate or professional school after col-	7.7	12.5	13.2	5.9	10.2	
lege						
Don't know	37.2	21.5	9.6	5.9	20.6	
Does not apply	1.4	1.4	1.3	1.3	1.3	
N of Valid	869	814	759	458	2900	
N of Miss	27	19	3	7	56	

Table 11: What is the highest level of schooling completed by your mother or father?

Table 12: Think of where you live most of the time. Which of the following people live there with you? Mother

Response	6	8	10	12	Total	
No	13.7	16.5	17.2	27.3	17.5	
Yes	86.3	83.5	82.8	72.7	82.5	
N of Valid	885	826	760	465	2936	
N of Miss	0	0	0	0	0	

Table 13: Think of where you live most of the time. Which of the following people live there with you? Stepmother

Response 6	8	10	12	Total
No 93.2	90.3	90.4	89.9	91.1
Yes 6.8	9.7	9.6	10.1	8.9
N of Valid 885	826	760	465	2936
N of Miss 0	0	0	0	0

Table 14: Think of where you live most of the time. Which of the following people live there with you? Foster Mother

Response	6	8	10	12	Total
No	99.4	99.2	98.9	99.1	99.2
Yes	0.6	0.8	1.1	0.9	0.8
N of Valid	885	826	760	465	2936
N of Miss	0	0	0	0	0

Table 15: Think of where you live most of the time. Which of the following people live there with you? Grandmother

Response	6	8	10	12	Total	
No	85.4	87.8	87.9	87.7	87.1	
Yes	14.6	12.2	12.1	12.3	12.9	
N of Valid	885	826	760	465	2936	
N of Miss	0	0	0	0	0	

Table 16: Think of where you live most of the time. Which of the following people live there with you? Aunt

Response	6	8	10	12	Total
No	95.5	96.5	97.4	97.8	96.6
Yes	4.5	3.5	2.6	2.2	3.4
N of Valid	885	826	760	465	2936
N of Miss	0	0	0	0	0

Table 17: Think of where you live most of the time. Which of the following people live there with you? Father

Response	6	8	10	12	Total	
No	36.0	40.2	36.7	45.4	38.9	
Yes	64.0	59.8	63.3	54.6	61.1	
N of Valid	885	826	760	465	2936	
N of Miss	0	0	0	0	0	

Table 18: Think of where you live most of the time. Which of the following people live there with you? Stepfather

Response	6	8	10	12	Total	
No	85.0	81.4	83.6	82.6	83.2	
Yes	15.0	18.6	16.4	17.4	16.8	
N of Valid	885	826	760	465	2936	
N of Miss	0	0	0	0	0	

Table 19: Think of where you live most of the time. Which of the following people live there with you? Foster Father

Response	6	8	10	12	Total
No	99.4	99.0	98.9	99.4	99.2
Yes	0.6	1.0	1.1	0.6	0.8
N of Valid	885	826	760	465	2936
N of Miss	0	0	0	0	0

Table 20: Think of where you live most of the time. Which of the following people live there with you? Grandfather

Response	6	8	10	12	Total
No	90.7	92.9	92.9	94.2	92.4
Yes	9.3	7.1	7.1	5.8	7.6
N of Valid	885	826	760	465	2936
N of Miss	0	0	0	0	0

Table 21: Think of where you live most of the time. Which of the following people live there with you? Uncle

Response	6	8	10	12	Total
No	95.8	97.6	97.1	97.2	96.9
Yes	4.2	2.4	2.9	2.8	3.1
N of Valid	885	826	760	465	293
N of Miss	0	0	0	0	

Table 22: Think of where you live most of the time. Which of the following people live there with you? Other Adults

Response	6	8	10	12	Total
No	96.8	96.7	97.8	95.5	96.8
Yes	3.2	3.3	2.2	4.5	3.2
N of Valid	885	826	760	465	2936
N of Miss	0	0	0	0	0

Table 23: Think of where you live most of the time. Which of the following people live there with you? Brother(s)

Response	6	8	10	12	Total	
No	53.8	52.7	54.5	64.9	55.4	
Yes	46.2	47.3	45.5	35.1	44.6	
N of Valid	885	826	760	465	2936	
N of Miss	0	0	0	0	0	

Table 24: Think of where you live most of the time. Which of the following people live there with you? Stepbrother(s)

Response	6	8	10	12	Total
No	93.7	93.1	94.1	94.6	93.8
Yes	6.3	6.9	5.9	5.4	6.2
N of Valid	885	826	760	465	2936
N of Miss	0	0	0	0	0

Table 25: Think of where you live most of the time. Which of the following people live there with you? Sister(s)

Response	6	8	10	12	Total	
No	52.8	58.0	59.1	67.5	58.2	
Yes	47.2	42.0	40.9	32.5	41.8	
N of Valid	885	826	760	465	2936	
N of Miss	0	0	0	0	0	

Table 26: Think of where you live most of the time. Which of the following people live there with you? Stepsister(s)

Response	6	8	10	12	Total
No	94.8	93.1	94.7	94.6	94.3
Yes	5.2	6.9	5.3	5.4	5.7
N of Valid	885	826	760	465	2936
N of Miss	0	0	0	0	0

Table 27: Think of where you live most of the time. Which of the following people live there with you? Other Children

Response	6	8	10	12	Total
No	95.4	96.0	94.9	94.2	95.2
Yes	4.6	4.0	5.1	5.8	4.8
N of Valid	885	826	760	465	2936
N of Miss	0	0	0	0	0

Table 28: In my school, students have lots of chances to help decide things like class activities and rules.

Response	6	8	10	12	Total
NO!	8.4	7.5	9.0	13.6	9.1
no	42.1	37.6	35.3	32.0	37.5
yes	42.2	47.3	44.9	45.5	44.9
YES!	7.3	7.6	10.8	8.9	8.5
N of Valid	877	816	759	462	2914
N of Miss	19	17	3	3	42

Table 29: Teachers ask me to work on special classroom projects.

Response	6	8	10	12	Total
NO!	7.5	6.8	7.9	10.7	7.9
no	38.2	47.6	44.9	44.8	43.6
yes	44.0	39.2	41.2	37.4	40.9
YES!	10.4	6.4	6.0	7.2	7.6
N of Valid	859	803	746	460	2868
N of Miss	37	30	16	5	88

Response	6	8	10	12	Total
NO!	3.0	4.7	6.9	8.9	5.4
no	19.0	29.1	28.5	25.4	25.3
yes	55.1	53.7	52.8	54.1	54.0
YES!	22.9	12.5	11.8	11.5	15.3
N of Valid	861	791	744	460	2856
N of Miss	35	42	18	5	100

Table 30: My teacher(s) notices when I am doing a good job and lets me know about it.

Table 31: There are lots of chances for students in my school to get involved in sports, clubs, and other school activities outside of class.

Response	6	8	10	12	Total	
NO!	1.6	0.4	1.7	2.0	1.3	
no	7.4	5.0	3.6	7.8	5.8	
yes	41.3	36.6	41.7	47.5	41.1	
YES!	49.7	58.0	53.0	42.7	51.8	
N of Valid	876	808	753	461	2898	
N of Miss	20	25	9	4	58	

Table 32: There are lots of chances for students in my school to talk with a teacher one-on-one.

Response	6	8	10	12	Total	
NO!	2.2	3.7	4.1	5.4	3.6	
no	15.1	20.0	17.6	20.1	17.9	
yes	48.6	53.1	53.6	54.2	52.1	
YES!	34.2	23.2	24.7	20.3	26.4	
N of Valid	881	811	757	463	2912	
N of Miss	15	22	5	2	44	

Table 33: I feel safe at my school.

Response	6	8	10	12	Total	
NO!	3.0	6.1	6.2	7.1	5.4	
no	5.7	15.4	17.0	14.7	12.8	
yes	44.6	56.5	57.2	57.7	53.3	
YES!	46.8	22.1	19.6	20.5	28.6	
N of Valid	866	807	755	463	2891	
N of Miss	30	26	7	2	65	

Table 34: The school lets my parents know when I have done something well.

Response 6	8	10	12	Total
NO! 6.0	16.7	23.1	26.6	16.8
no 34.1	47.2	49.5	43.8	43.4
yes 42.2	29.0	22.6	27.0	31.0
YES! 17.7	7.0	4.8	2.6	8.9
N of Valid 861	809	749	463	2882
N of Miss 35	24	13	2	74

Table 35: My teachers praise me when I work hard in school.

Response	6	8	10	12	Total
NO!	10.3	12.3	13.4	14.2	12.3
no	35.4	42.2	44.1	38.6	40.1
yes	43.4	40.2	37.2	41.7	40.6
YES!	11.0	5.3	5.3	5.5	7.0
N of Valid	857	808	751	458	2874
N of Miss	39	25	11	7	82

Response	6	8	10	12	Total
NO!	8.7	9.2	6.8	7.8	8.2
no	32.2	27.9	31.5	34.3	31.1
yes	44.7	46.8	48.1	41.5	45.7
YES!	14.5	16.1	13.7	16.3	15.0
N of Valid	851	807	747	460	286
N of Miss	45	26	15	5	9

Table 36: Are your school grades better than the grades of most students in your class?

Table 37: I have lots of chances to be part of class discussions or activities.

Response	6	8	10	12	Total	
NO!	3.7	2.3	3.3	3.9	3.3	
no	11.8	14.1	15.1	19.0	14.4	
yes	53.6	60.6	61.8	58.8	58.5	
YES!	31.0	23.0	19.8	18.3	23.8	
N of Valid	868	810	753	459	2890	
N of Miss	28	23	9	6	66	

Table 38: Now thinking back over the past year in school, how often did you: enjoy being in school?

Response	6	8	10	12	Total	
Never	5.0	8.5	9.5	12.6	8.3	
Seldom	10.7	15.8	21.0	24.2	16.9	
Sometimes	30.9	35.0	33.8	34.6	33.4	
Often	25.9	28.8	27.2	21.6	26.4	
Almost always	27.6	11.9	8.6	7.0	15.0	
N of Valid	881	816	758	459	2914	
N of Miss	15	17	4	6	42	

Table 39: Now thinking back over the past year in school, how often did you: hate being in school?

Response	6	8	10	12	Total	
Never	13.2	4.1	2.8	5.3	6.7	
Seldom	36.4	24.7	19.8	18.4	26.0	
Sometimes	27.1	36.9	38.6	34.6	34.0	
Often	11.8	20.0	23.0	23.6	18.9	
Almost always	11.6	14.4	15.8	18.2	14.5	
N of Valid	874	811	752	457	2894	
N of Miss	22	22	10	8	62	

Table 40: Now thinking back over the past year in school, how often did you: try to do your best work in school?

Response	6	8	10	12	Total
Never	0.6	0.5	0.8	1.5	0.8
Seldom	1.0	2.8	2.2	4.6	2.4
Sometimes	4.5	14.3	17.0	19.3	12.8
Often	18.8	30.9	34.9	39.4	29.6
Almost always	75.1	51.5	45.0	35.2	54.4
N of Valid	880	812	757	457	2906
N of Miss	16	21	5	8	50

Table 41: How often do you feel that the school work you are assigned is meaningful and important?

Response	6	8	10	12	Total
Never	3.9	6.0	6.5	12.2	6.5
Seldom	8.5	20.8	25.8	29.5	19.8
Sometimes	24.4	36.4	39.0	38.2	33.7
Often	37.4	27.4	21.8	17.5	27.4
Almost always	25.9	9.4	6.9	2.6	12.7
N of Valid	878	817	756	458	2909
N of Miss	18	16	6	7	47

12 Total 8 Response 6 10 Mostly F's 0.5 0.7 1.2 0.2 0.7 Mostly D's 3.1 3.3 4.8 3.3 2.5 10.9 26.1 Mostly C's 16.5 14.6 10.3 Mostly B's 38.3 37.9 33.9 34.9 36.1 Mostly A's 52.8 46.9 44.0 30.9 45.4 N of Valid 750 2887 864 814 459 N of Miss 32 19 12 6 69

Table 42: Putting them all together, what were your grades like last year?

Table 43: How important do you think the things you are learning in school are going to be for your later life?

Response	6	8	10	12	Total	
Very important	40.0	15.5	8.9	7.0	19.9	
Quite important	29.1	24.9	18.9	16.6	23.3	
Fairly important	21.2	33.1	38.0	33.3	30.8	
Slightly important	8.0	22.2	27.4	32.5	20.9	
Not at all important	1.6	4.3	6.8	10.7	5.1	
N of Valid	882	815	755	459	2911	
N of Miss	14	18	7	6	45	

Table 44: During the LAST FOUR WEEKS how many whole days of school have you missed because you skipped or "cut"?

Response	6	8	10	12	Total
None	53.7	61.5	67.2	59.1	60.3
1	16.4	14.4	12.2	13.9	14.4
2	10.7	10.4	9.8	8.0	9.9
3	8.8	5.7	5.7	7.2	6.9
4-5	7.2	6.1	3.4	7.0	5.9
6-10	2.5	1.2	0.9	2.8	1.8
11 or more	0.6	0.6	0.8	2.0	0.9
N of Valid	871	818	756	460	2905
N of Miss	25	15	6	5	51

Table 45: What are the chances you v	would be seen as cool	if you: smoked cigarettes?
--------------------------------------	-----------------------	----------------------------

Response	6	8	10	12	Total
No or very little chance	90.9	71.3	59.4	59.4	72.2
Little chance	5.3	13.7	18.0	19.3	13.2
Some chance	2.5	9.7	13.8	11.8	8.9
Pretty good chance	0.8	3.9	6.7	5.7	4.0
Very good chance	0.5	1.5	2.1	3.7	1.7
N of Valid	869	804	756	456	2885
N of Miss	27	29	6	9	71

Table 46: What are the chances you would be seen as cool if you: worked hard at school?

Response	6	8	10	12	Total	
No or very little chance	4.8	11.1	13.9	15.3	10.6	
Little chance	7.1	15.3	22.4	19.8	15.4	
Some chance	13.2	26.7	24.2	28.0	22.2	
Pretty good chance	34.1	27.3	25.8	23.1	28.3	
Very good chance	40.8	19.5	13.8	13.8	23.5	
N of Valid	862	790	749	450	2851	
N of Miss	34	43	13	15	105	

Table 47: What are the chances you would be seen as cool if you: began drinking alcoholic beverages regularly, that is, at least once or twice a month?

Response	6	8	10	12	Total	
No or very little chance	88.3	62.2	41.1	43.7	61.6	
Little chance	6.9	17.2	17.2	18.6	14.3	
Some chance	2.2	11.8	17.2	15.5	10.9	
Pretty good chance	2.0	6.9	17.8	16.2	9.7	
Very good chance	0.6	2.0	6.8	6.0	3.5	
N of Valid	864	798	752	451	2865	
N of Miss	32	35	10	14	91	

Table 48: What are the chances you would be seen as cool if you: defended someone who was being bullied?

Response	6	8	10	12	Total	
No or very little chance	5.4	9.3	10.1	8.4	8.2	
Little chance	9.0	13.5	16.0	16.9	13.3	
Some chance	15.4	24.7	28.3	26.4	23.1	
Pretty good chance	29.9	27.7	26.8	30.8	28.6	
Very good chance	40.3	24.8	18.8	17.6	26.8	
N of Valid	866	794	750	455	2865	
N of Miss	30	39	12	10	91	

Table 49: What are the chances you would be seen as cool if you: smoked marijuana?

Response	6	8	10	12	Total
No or very little chance	92.0	62.8	43.1	42.3	63.2
Little chance	3.8	13.7	12.8	14.5	10.6
Some chance	1.5	9.7	16.0	16.7	10.0
Pretty good chance	0.9	7.8	14.6	13.0	8.4
Very good chance	1.7	6.0	13.6	13.4	7.9
N of Valid	865	803	752	454	2874
N of Miss	31	30	10	11	82

Table 50: What are the chances you would be seen as cool if you: carried a handgun?

Response	6	8	10	12	Total
No or very little chance	82.4	71.6	65.6	69.3	72.9
Little chance	8.4	13.5	15.4	14.6	12.6
Some chance	4.0	7.5	9.7	7.7	7.1
Pretty good chance	1.8	4.1	5.2	4.0	3.7
Very good chance	3.2	3.3	4.1	4.4	3.7
N of Valid	866	799	753	453	2871
N of Miss	30	34	9	12	85

Table 51: What are the chances you would be seen as cool if you: used e-cigarettes, e-cigars or e-hookahs (vaping)?

Response	6	8	10	12	Total
No or very little chance 84.	6 !	56.8	39.4	38.2	57.7
Little chance 7.	2	12.0	10.5	13.4	10.4
Some chance 3.	9	10.2	14.6	14.7	10.2
Pretty good chance 2.	2	11.2	15.5	16.4	10.4
Very good chance 2.	1	9.8	20.0	17.3	11.3
N of Valid 86	5	803	749	456	2873
N of Miss 3	1	30	13	9	83

Table 52: What are the chances you would be seen as cool if you: bullied someone or cyber bullied someone?

Response	6	8	10	12	Total
No or very little chance	84.6	56.8	39.4	38.2	57.7
Little chance	7.2	12.0	10.5	13.4	10.4
Some chance	3.9	10.2	14.6	14.7	10.2
Pretty good chance	2.2	11.2	15.5	16.4	10.4
Very good chance	2.1	9.8	20.0	17.3	11.3
N of Valid	865	803	749	456	2873
N of Miss	31	30	13	9	83

Table 53: Think of your four best friends (the friends you feel closest to). In the past year (12 months), how many of your best friends have: participated in clubs, organizations or activities at school?

Response	6	8	10	12	Total	
0	13.7	9.0	11.2	11.4	11.4	
1	12.8	9.0	9.4	14.5	11.1	
2	18.3	16.1	16.5	16.0	16.9	
3	18.6	19.4	18.0	16.9	18.4	
4	36.6	46.5	44.9	41.2	42.3	
N of Valid	864	800	752	456	2872	
N of Miss	32	33	10	9	84	

Table 54: Think of your four best friends (the friends you feel closest to). In the past year (12 months), how many of your best friends have: smoked cigarettes?

Response	6	8	10	12	Total
0	94.4	77.8	68.2	55.1	76.7
1	4.2	11.1	15.6	17.4	11.2
2	0.7	5.4	7.5	11.6	5.5
3	0.6	3.0	4.8	7.1	3.4
4	0.1	2.7	3.8	8.7	3.
N of Valid	851	775	729	448	280
N of Miss	45	58	33	17	153

Table 55: Think of your four best friends (the friends you feel closest to). In the past year (12 months), how many of your best friends have: tried beer, wine or hard liquor (for example, vodka, whiskey, or gin) when their parents didn't know about it?

Response	6	8	10	12	Total	
0	87.9	63.7	44.2	40.4	62.3	
1	7.8	15.2	16.6	12.8	12.9	
2	2.8	9.0	14.4	14.1	9.3	
3	0.9	6.0	8.0	11.9	5.9	
4	0.6	6.1	16.8	20.8	9.5	
N of Valid	869	802	749	453	2873	
N of Miss	27	31	13	12	83	

Table 56: Think of your four best friends (the friends you feel closest to). In the past year (12 months), how many of your best friends have: used e-cigarettes, e-cigars, or e-hookahs?

Response	6	8	10	12	Total
0	91.2	65.5	47.7	39.3	64.5
1	5.8	14.4	15.8	14.1	12.1
2	1.8	9.6	12.1	15.7	8.9
3	0.6	5.5	8.3	10.6	5.5
4	0.6	5.0	16.2	20.3	9.0
N of Valid	868	799	749	453	2869
N of Miss	28	34	13	12	87

Table 57: Think of your four best friends (the friends you feel closest to). In the past year (12 months), how many of your best friends have: used marijuana?

Response	6	8	10	12	Total
0	96.8	76.8	60.0	48.1	73.9
1	2.2	12.4	16.8	15.6	11.0
2	0.9	5.2	10.0	13.1	6.4
3	0.0	2.5	3.6	8.5	3.0
4	0.1	3.1	9.6	14.7	5.7
N of Valid	864	801	742	449	2856
N of Miss	32	32	20	16	100

Table 58: Think of your four best friends (the friends you feel closest to). In the past year (12 months), how many of your best friends have: used prescription drugs or non-prescription drugs for the purpose of getting high?

Response	6	8	10	12	Total
0	98.0	89.3	86.0	80.3	89.6
1	1.4	7.0	7.1	9.8	5
2	0.3	2.2	2.7	3.3	
3	0.2	1.0	1.9	2.9	
4	0.0	0.5	2.4	3.8	
N of Valid	867	802	748	451	
N of Miss	29	31	14	14	

Table 59: Think of your four best friends (the friends you feel closest to). In the past year (12 months), how many of your best friends have: used synthetic marijuana (K2, spice) or bath salts?

Response	6	8	10	12	Total
0	98.6	95.1	93.3	89.9	94.9
1	0.8	3.6	3.1	4.4	2.8
2	0.0	0.4	2.1	2.0	1.0
3	0.4	0.5	0.5	1.8	0.7
4	0.2	0.4	0.9	2.0	0.7
N of Valid	854	799	748	455	2856
N of Miss	42	34	14	10	100

Table 60: Think of your four best friends (the friends you feel closest to). In the past year (12 months), how many of your best friends have: used LSD, cocaine, amphetamines, or other illegal drugs?

Response	6	8	10	12	Total
0	98.6	93.8	90.8	84.7	93.0
1	0.8	3.6	5.3	8.0	3.9
2	0.2	2.0	2.1	3.1	1.
3	0.0	0.1	0.7	1.8	0
4	0.3	0.5	1.1	2.4	
N of Valid	863	800	748	450	2
N of Miss	33	33	14	15	

Table 61: Think of your four best friends (the friends you feel closest to). In the past year (12 months), how many of your best friends have: been bullied?

Response 6	8	10	12	Total
0 39.7	42.5	56.9	57.3	47.8
1 26.7	27.6	21.1	20.0	24.5
2 15.8	13.3	8.5	9.9	12.3
3 7.2	6.4	5.2	5.1	6.1
4 10.6	10.2	8.3	7.7	9.4
N of Valid 861	803	749	454	2867
N of Miss 35	30	13	11	89

Table 62: Think of your four best friends (the friends you feel closest to). In the past year (12 months), how many of your best friends have: been suspended from school?

Response	6	8	10	12	Total
0	78.3	70.2	72.7	77.0	74.4
1	14.7	17.5	16.1	12.8	15.5
2	3.6	6.0	6.9	6.4	5.6
3	1.5	3.5	1.6	1.3	2.1
4	1.9	2.9	2.7	2.4	2.4
N of Valid	858	801	750	453	2862
N of Miss	38	32	12	12	94

Table 63: Think of your four best friends (the friends you feel closest to). In the past year (12 months), how many of your best friends have: carried a handgun?

Response	6	8	10	12	Total
0	96.1	94.3	91.5	90.5	93.5
1	1.8	3.0	4.3	4.2	3.2
2	0.9	1.5	1.5	3.3	1.6
3	0.7	0.6	0.5	0.4	0.6
4	0.5	0.6	2.3	1.5	1.1
N of Valid	865	805	750	454	2874
N of Miss	31	28	12	11	82

Table 64: Think of your four best friends (the friends you feel closest to). In the past year (12 months), how many of your best friends have: sold illegal drugs?

Response	6	8	10	12	Total
0	98.7	93.9	88.8	85.9	92.7
1	0.6	4.3	6.3	6.4	4.0
2	0.2	1.3	2.3	3.8	1.6
3	0.2	0.1	1.1	1.5	0.6
4	0.2	0.5	1.6	2.4	1.
N of Valid	858	798	747	453	285
N of Miss	38	35	15	12	100

Table 65: Think of your four best friends (the friends you feel closest to). In the past year (12 months), how many of your best friends have: regularly attended religious services?

Response	6	8	10	12	Total
0	34.3	27.6	24.0	36.1	30.0
1	12.8	18.0	17.2	19.5	16.5
2	15.2	19.2	21.7	22.3	19.2
3	14.7	16.5	17.0	10.6	15.2
4	23.0	18.7	20.1	11.5	19.2
N of Valid	846	798	746	452	2842
N of Miss	50	35	16	13	114

Table 66: Think of your four best friends (the friends you feel closest to). In the past year (12 months), how many of your best friends have: stolen or tried to steal a motor vehicle such as a car or motorcycle?

Response	6	8	10	12	Total
0	98.0	96.1	93.0	95.6	95.8
1	1.6	2.9	4.4	2.9	2.9
2	0.2	0.5	1.6	0.7	0.7
3	0.0	0.3	0.4	0.2	0.
4	0.1	0.3	0.5	0.7	C
N of Valid	863	797	745	450	28
N of Miss	33	36	17	15	10

Table 67: Think of your four best friends (the friends you feel closest to). In the past year (12 months), how many of your best friends have: been arrested?

Response	6	8	10	12	Total
0	97.6	88.7	88.3	86.8	91.0
1	2.2	7.2	7.5	7.7	5.8
2	0.0	2.9	2.5	2.6	1.
3	0.1	0.7	0.7	0.9	
4	0.1	0.5	1.1	2.0	
N of Valid	865	804	750	454	
N of Miss	31	29	12	11	

Table 68: Think of your four best friends (the friends you feel closest to). In the past year (12 months), how many of your best friends have: dropped out of school?

Response	6	8	10	12	Total
0	96.1	95.9	92.3	89.4	94.0
1	3.0	2.9	6.1	7.3	4
2	0.7	0.9	0.8	0.9	
3	0.1	0.2	0.5	1.5	
4	0.1	0.1	0.3	0.9	
N of Valid	866	804	751	452	
N of Miss	30	29	11	13	

Table 69: Think of your four best friends (the friends you feel closest to). In the past year (12 months), how many of your best friends have: been members of a gang?

Response	6	8	10	12	Total
0	94.7	91.1	92.9	95.1	93.3
1	3.9	4.1	3.6	2.7	3.7
2	0.7	2.2	1.1	0.7	1.2
3	0.1	0.7	0.9	0.2	0
4	0.6	1.7	1.5	1.3	
N of Valid	857	802	751	452	1
N of Miss	39	31	11	13	

Table 70: How old were you when you first: smoked marijuana?

Response	6	8	10	12	Total
Never	98.5	89.2	78.7	62.3	85.0
10 or younger	0.7	1.2	1.7	2.9	1.5
11	0.7	1.2	0.9	0.9	0.
12	0.1	4.1	2.7	1.8	2
13	0.0	3.5	3.2	2.9	
14	0.0	0.7	6.1	6.4	
15	0.0	0.0	5.7	8.0	
16	0.0	0.0	0.8	9.1	1
17 or older	0.0	0.0	0.1	5.8	
N of Valid	867	805	751	451	2
N of Miss	29	28	11	14	

Response	6	8	10	12	Total
Never	93.6	83.7	73.7	57.8	80.0
10 or younger	4.2	6.4	6.0	4.7	5.4
11	1.8	2.3	3.0	4.1	2.6
12	0.5	3.7	3.1	2.3	2.3
13	0.0	3.2	4.1	3.8	2.
14	0.0	0.8	5.6	7.0	
15	0.0	0.0	3.5	7.9	
16	0.0	0.0	0.7	6.5	
17 or older	0.0	0.0	0.3	5.9	
N of Valid	855	786	735	443	
N of Miss	41	47	27	22	

Table 71: How old were you when you first: smoked a cigarette, even just a puff?

Table 72: How old were you when you first: had more than a sip or two of beer, wine or hard liquor (for example, vodka, whiskey, or gin)?

Response	6	8	10	12	Total
Never	86.0	68.9	54.9	41.6	66.1
10 or younger	10.1	10.5	8.0	6.7	9.1
11	3.0	3.7	2.3	0.7	2.7
12	0.9	6.2	4.5	4.9	4.0
13	0.0	9.2	6.5	4.9	5.1
14	0.0	1.1	11.2	9.6	4.8
15	0.0	0.2	9.7	10.2	4.2
16	0.0	0.0	2.7	12.7	2.7
17 or older	0.0	0.0	0.1	8.7	1.4
N of Valid	863	801	750	449	2863
N of Miss	33	32	12	16	93

Table 73. How old wore you y	when you first began drink	ving alcoholic hoverages regula	rly, that is, at least once or twice a month?
Table 75. TIOW Old were you v	when you mist, began units	alconolic beverages regula	The stat is, at least once of twice a month?

Response	6	8	10	12	Total
Never	99.1	92.9	85.3	73.1	89.6
10 or younger	0.5	1.1	0.9	0.9	0.8
11	0.2	0.4	0.4	0.4	0.3
12	0.2	1.4	0.7	0.2	0.7
13	0.0	3.5	0.8	0.2	1.2
14	0.0	0.6	4.3	3.5	1.8
15	0.0	0.1	6.7	5.1	2.6
16	0.0	0.0	0.8	7.9	1.5
17 or older	0.0	0.0	0.1	8.6	1.4
N of Valid	866	800	746	453	2865
N of Miss	30	33	16	12	91

Table 74: How old were you when you first: used Pegaramide (peg, Peggy)?

Response	6	8	10	12	Total
Never	100.0	100.0	100.0	100.0	100.0
10 or younger	0.0	0.0	0.0	0.0	0.0
11	0.0	0.0	0.0	0.0	0.0
12	0.0	0.0	0.0	0.0	0.0
13	0.0	0.0	0.0	0.0	0.0
14	0.0	0.0	0.0	0.0	0.0
15	0.0	0.0	0.0	0.0	0.0
16	0.0	0.0	0.0	0.0	0.0
17 or older	0.0	0.0	0.0	0.0	0.0
N of Valid	837	800	751	452	2840
N of Miss	59	33	11	13	116

Response	6	8	10	12	Total
Never	90.5	85.4	81.6	80.0	85.1
10 or younger	6.7	5.1	5.3	4.9	5.6
11	2.5	3.0	1.6	0.9	2.2
12	0.2	4.0	2.0	2.0	2.0
13	0.0	2.0	3.2	3.1	1.
14	0.0	0.5	3.6	2.0	
15	0.0	0.0	2.3	2.4	
16	0.0	0.0	0.3	3.1	
17 or older	0.0	0.0	0.1	1.6	
N of Valid	863	799	751	451	
N of Miss	33	34	11	14	

Table 75: How old were you when you first: got suspended from school?

Table 76: How old were you when you first: got arrested?

Response	6	8	10	12	Total
Never	99.8	96.9	95.9	92.5	96.8
10 or younger	0.1	0.6	0.4	0.2	0.3
11	0.1	1.0	0.4	0.2	0.5
12	0.0	0.5	0.4	0.4	0.3
13	0.0	0.7	0.7	0.4	0.5
14	0.0	0.2	0.7	0.7	0.3
15	0.0	0.0	1.5	1.5	0.6
16	0.0	0.0	0.0	1.8	0.3
17 or older	0.0	0.0	0.1	2.2	0.4
N of Valid	863	803	753	453	2872
N of Miss	33	30	9	12	84

Response	6	8	10	12	Total
Never	94.9	92.6	91.1	91.6	92.7
10 or younger	3.0	4.1	2.8	2.4	3.2
11	1.2	0.8	0.7	0.7	0.8
12	0.8	0.6	0.8	0.9	0.
13	0.1	1.6	2.0	0.2	
14	0.0	0.3	0.8	0.4	
15	0.0	0.0	1.3	0.9	
16	0.0	0.0	0.4	1.3	
17 or older	0.0	0.0	0.1	1.5	
N of Valid	864	799	751	452	
N of Miss	32	34	11	13	

Table 77: How old were you when you first: carried a handgun?

Table 78: How old were you when you first: used e-cigarettes, e-cigars, or e-hookahs (vaping)?

Response	6	8	10	12	Total
Never	94.2	77.2	64.2	50.7	74.7
10 or younger	2.6	1.4	1.5	0.4	1.6
11	2.6	2.2	1.3	0.2	1.8
12	0.7	6.4	2.0	1.1	2.7
13	0.0	11.0	5.3	2.0	4.8
14	0.0	1.7	14.0	6.4	5.2
15	0.0	0.0	10.0	11.3	4.4
16	0.0	0.1	1.6	16.6	3.1
17 or older	0.0	0.0	0.1	11.3	1.8
N of Valid	861	802	752	452	2867
N of Miss	35	31	10	13	89

Response	6	8	10	12	Total
Never	98.3	96.1	96.7	99.1	97.4
10 or younger	0.6	0.9	0.8	0.4	0.7
11	1.0	0.4	0.0	0.0	0.
12	0.1	1.0	0.3	0.2	
13	0.0	1.5	0.7	0.2	
14	0.0	0.0	0.3	0.0	
15	0.0	0.0	0.8	0.0	
16	0.0	0.0	0.4	0.0	
17 or older	0.0	0.1	0.1	0.0	
N of Valid	863	802	748	451	
N of Miss	33	31	14	14	

Table 79: How old were you when you first: belonged to a gang?

Table 80: How old were you when you first: used prescription drugs not prescribed to you?

Response	6	8	10	12	Total
Never	98.3	94.9	93.5	90.3	94.8
10 or younger	1.5	1.9	0.5	0.7	1.2
11	0.1	0.2	0.3	0.4	0.2
12	0.1	1.4	0.5	0.4	0.6
13	0.0	1.4	0.7	0.4	0.6
14	0.0	0.2	1.2	1.8	0.7
15	0.0	0.0	2.8	2.0	1.0
16	0.0	0.0	0.4	2.7	0.5
17 or older	0.0	0.0	0.1	1.3	0.2
N of Valid	866	803	754	452	2875
N of Miss	30	30	8	13	81

Table 81: How wrong do you think it is for someone your age to: take a handgun to school?

Response	6	8	10	12	Total
Very wrong	92.4	87.3	87.8	88.6	89.2
Wrong	6.0	10.0	8.1	7.9	8.0
A little bit wrong	1.4	2.2	2.4	2.4	2.0
Not at all wrong	0.2	0.5	1.7	1.1	0.8
N of Valid	873	808	756	455	28
N of Miss	23	25	6	10	

Table 82: How wrong do you think it is for someone your age to: steal anything?

Response	6	8	10	12	Total
Very wrong	73.8	60.7	60.9	66.1	65.6
Wrong	23.8	33.1	31.6	27.5	29.0
A little bit wrong	2.3	5.7	7.1	5.5	5.0
Not at all wrong	0.1	0.5	0.4	0.9	0.4
N of Valid	869	794	744	454	2861
N of Miss	27	39	18	11	95

Table 83: How wrong do you think it is for someone your age to: pick a fight with someone?

Response	6	8	10	12	Total	
Very wrong	53.2	33.5	36.6	41.9	41.6	
Wrong	34.1	36.7	38.3	32.7	35.7	
A little bit wrong	11.5	25.8	21.1	22.1	19.6	
Not at all wrong	1.3	4.0	4.0	3.3	3.1	
N of Valid	872	803	749	453	2877	
N of Miss	24	30	13	12	79	

Table 84: How wrong do you think it is for someone your age to: attack someone with the idea of seriously hurting them?

Response	6	8	10	12	Total		
Very wrong	89.2	72.9	73.6	74.4	78.2		
Wrong	7.8	20.9	19.4	19.6	16.4		
A little bit wrong	2.3	5.2	4.8	4.2	4.1		
Not at all wrong	0.7	1.0	2.1	1.8	1.3		
N of Valid	868	803	751	453	2875		
N of Miss	28	30	11	12	81		

Table 85: How wrong do you think it is for someone your age to: stay away from school all day when their parents think they are at school?

Response	6	8	10	12	Total
Very wrong	73.6	56.8	47.8	47.0	58.0
Wrong	20.6	30.2	34.8	32.2	28.8
A little bit wrong	4.9	11.6	14.9	18.1	11.5
Not at all wrong	0.9	1.4	2.5	2.6	1.7
N of Valid	871	804	753	453	2881
N of Miss	25	29	9	12	75

Table 86: How wrong do you think it is for someone your age to: drink beer, wine or hard liquor (for example, vodka, whiskey, or gin) regularly?

Response	6	8	10	12	Total		
Very wrong	90.3	70.4	51.3	45.3	67.5		
Wrong	8.2	19.2	23.9	26.2	18.2		
A little bit wrong	1.0	8.0	19.0	18.9	10.5		
Not at all wrong	0.5	2.5	5.8	9.7	3.9		
N of Valid	870	804	754	455	2883		
N of Miss	26	29	8	10	73		

Table 87: How wrong do you think it is for someone your age to: smoke cigarettes?

Response	6	8	10	12	Total	
Very wrong	92.2	77.4	60.9	52.9	73.7	
Wrong	6.2	15.9	24.1	22.7	16.2	
A little bit wrong	1.4	5.6	11.8	17.2	7.8	
Not at all wrong	0.2	1.1	3.2	7.3	2.4	
N of Valid	871	804	754	454	2883	
N of Miss	25	29	8	11	73	

Table 88: How wrong do you think it is for someone your age to: smoke marijuana?

Response	6	8	10	12	Total
Very wrong	94.0	76.0	55.9	45.9	71.4
Wrong	4.5	12.6	18.8	16.9	12.5
A little bit wrong	1.3	6.7	14.6	18.7	9.0
Not at all wrong	0.2	4.6	10.7	18.5	7.1
N of Valid	869	801	755	455	2880
N of Miss	27	32	7	10	76

Table 89: How wrong do you think it is for someone your age to: use prescription drugs or non-prescription drugs for the purpose of getting high?

Response	6	8	10	12	Total
Very wrong	96.9	86.2	80.2	80.4	86.9
Wrong	2.5	10.1	16.7	14.8	10.3
A little bit wrong	0.6	3.0	2.4	4.0	2.3
Not at all wrong	0.0	0.7	0.7	0.9	0.5
N of Valid	871	802	753	453	2879
N of Miss	25	31	9	12	77

Table 90: How wrong do you think it is for someone your age to: use synthetic marijuana (K2, spice) or bath salts?

Response	6	8	10	12	Total
Very wrong	95.7	87.0	83.4	83.0	88.0
Wrong	4.0	9.7	13.1	12.8	9.4
A little bit wrong	0.2	2.0	2.1	3.1	1.7
Not at all wrong	0.1	1.2	1.3	1.1	0.9
N of Valid	858	803	755	454	2870
N of Miss	38	30	7	11	86

Table 91: How wrong do you think it is for someone your age to: use LSD, cocaine, amphetamines or another illegal drug?

Response	6	8	10	12	Total
Very wrong	97.6	91.9	85.9	84.1	90.8
Wrong	2.1	6.5	11.6	11.7	7.3
A little bit wrong	0.2	1.0	1.7	2.9	1.3
Not at all wrong	0.1	0.6	0.8	1.3	0
N of Valid	866	798	752	454	2
N of Miss	30	35	10	11	

Table 92: How wrong do you think it is for someone your age to: use e-cigarettes, e-cigars or e-hookahs (vaping)?

Response	6	8	10	12	Total		
Very wrong	89.6	68.2	51.7	43.7	66.5		
Wrong	7.8	17.4	24.1	16.9	16.2		
A little bit wrong	2.2	10.5	16.9	25.8	12.1		
Not at all wrong	0.5	3.9	7.3	13.6	5.3		
N of Valid	864	799	752	449	2864		
N of Miss	32	34	10	16	92		

Table 93: At school during the past 12 months, did you receive help from the resource teacher, speech therapist or other special education teacher?

Response	6	8	10	12	Total	
No	0.0	0.0	0.0	0.0	0.0	
Yes	0.0	0.0	0.0	0.0	0.0	
N of Valid	0	0	0	0	0	
N of Miss	0	0	0	0	0	

Table 94: How many times in the past year (12 months) have you: been suspended from school?

Response	6	8	10	12	Total
Never	94.7	90.2	89.9	91.0	91.6
1 to 2 times	4.2	8.0	8.2	8.1	7.0
3 to 5 times	0.8	0.7	1.3	0.4	0
6 to 9 times	0.2	0.7	0.3	0.0	
10+ times	0.0	0.2	0.3	0.4	
N of Valid	874	808	754	454	
N of Miss	22	25	8	11	

Table 95: How many times in the past year (12 months) have you: carried a handgun?

Response	6	8	10	12	Total
Never	95.2	94.2	93.1	94.0	94.2
1 to 2 times	2.4	3.6	2.8	2.2	2.8
3 to 5 times	1.3	0.9	1.3	0.9	1.
6 to 9 times	0.2	0.1	0.3	0.7	
10+ times	0.9	1.1	2.5	2.2	
N of Valid	868	799	754	451	
N of Miss	28	34	8	14	

Table 96: How many times in the past year (12 months) have you: sold illegal drugs?

Response	6	8	10	12	Total
Never	100.0	99.0	96.1	94.7	97.9
1 to 2 times	0.0	0.4	1.6	3.5	1.1
3 to 5 times	0.0	0.4	1.1	0.9	0.5
6 to 9 times	0.0	0.2	0.7	0.7	0.3
10+ times	0.0	0.0	0.5	0.2	0.2
N of Valid	869	804	753	451	2877
N of Miss	27	29	9	14	79

Table 97: How many times in the past year (12 months) have you: stolen or tried to steal a motor vehicle such as a car or motorcycle?

Response	6	8	10	12	Total
Never	99.2	99.1	98.1	98.0	98.7
1 to 2 times	0.6	0.6	1.5	1.1	0.9
3 to 5 times	0.0	0.1	0.1	0.7	0.2
6 to 9 times	0.1	0.0	0.0	0.2	0.1
10+ times	0.1	0.1	0.3	0.0	0.
N of Valid	871	804	753	452	28
N of Miss	25	29	9	13	70

Table 98: How many times in the past year (12 months) have you: participated in clubs, organizations or activities at school?

Response	6	8	10	12	Total
Never	40.8	34.7	29.0	34.4	35.0
1 to 2 times	27.0	19.0	16.8	16.3	20.4
3 to 5 times	13.4	17.9	16.4	14.8	15.7
6 to 9 times	4.5	7.3	7.3	7.9	6.6
10+ times	14.4	21.1	30.5	26.5	22.4
N of Valid	868	805	755	453	2881
N of Miss	28	28	7	12	75

Response	6	8	10	12	Total
Never	99.5	97.8	97.3	95.8	97.9
1 to 2 times	0.5	1.9	2.0	3.8	
3 to 5 times	0.0	0.2	0.5	0.4	
6 to 9 times	0.0	0.0	0.0	0.0	
10+ times	0.0	0.1	0.1	0.0	
N of Valid	865	802	752	451	
N of Miss	31	31	10	14	

Table 99: How many times in the past year (12 months) have you: been arrested?

Table 100: How many times in the past year (12 months) have you: attacked someone with the idea of seriously hurting them?

Response	6	8	10	12	Total
Never	95.4	91.6	94.7	95.1	94.1
1 to 2 times	3.8	6.7	4.1	3.3	4.6
3 to 5 times	0.5	1.4	0.8	0.9	0
6 to 9 times	0.0	0.0	0.1	0.0	
10+ times	0.3	0.4	0.3	0.7	
N of Valid	870	806	755	452	ľ
N of Miss	26	27	7	13	

Table 101: How many times in the past year (12 months) have you: been drunk or high at school?

Response	6	8	10	12	Total
Never	98.9	94.1	91.7	87.0	93.8
1 to 2 times	0.7	4.5	4.5	6.0	3.6
3 to 5 times	0.5	0.7	1.3	1.5	0.9
6 to 9 times	0.0	0.6	0.3	1.5	0.5
10+ times	0.0	0.0	2.2	4.0	1
N of Valid	871	803	756	453	28
N of Miss	25	30	6	12	-

Table 102: How many times in the past year (12 months) have you: taken a handgun to school?

Response	6	8	10	12	Total
Never	99.9	99.6	99.7	99.1	99.7
1 to 2 times	0.0	0.0	0.0	0.4	0.1
3 to 5 times	0.0	0.2	0.1	0.2	0.1
6 to 9 times	0.0	0.0	0.0	0.0	0.0
10+ times	0.1	0.1	0.1	0.2	0.
N of Valid	868	806	753	451	28
N of Miss	28	27	9	14	

Table 103: How many times in the past year (12 months) have you: used e-cigarettes, e-cigars, or e-hookahs (vaping)?

Response	6	8	10	12	Total
Never	99.9	99.6	99.7	99.1	99.7
1 to 2 times	0.0	0.0	0.0	0.4	0.1
3 to 5 times	0.0	0.2	0.1	0.2	0.1
6 to 9 times	0.0	0.0	0.0	0.0	0.0
10+ times	0.1	0.1	0.1	0.2	
N of Valid	868	806	753	451	2
N of Miss	28	27	9	14	

Table 104: Are you currently on probation, or assigned a probation officer with Juvenile Court?

Response	6	8	10	12	Total
No	98.4	97.3	97.0	96.7	97.5
Yes	1.6	2.7	3.0	3.3	2.5
N of Valid	818	752	711	429	2710
N of Miss	78	81	51	36	246

Table 105: Have you ever belonged to a gang?

Response	6	8	10	12	Total
No	95.8	91.7	95.2	95.5	94.5
No, but would like to	1.6	3.4	1.7	2.7	2.3
Yes, in the past	1.6	2.9	1.7	1.3	2.0
Yes, belong now	0.8	2.0	1.1	0.4	1.2
Yes, but would like to get out	0.1	0.0	0.3	0.0	0.1
N of Valid	861	798	749	448	2856
N of Miss	35	35	13	17	100

Table 106: If you have ever belonged to a gang, did that gang have a name?

Response	6	8	10	12	Total	
No	14.6	14.3	16.8	21.2	16.1	
Yes	2.0	4.8	2.7	2.5	3.0	
I have never belonged to a gang	83.4	80.9	80.6	76.3	80.9	
N of Valid	861	806	752	448	2867	
N of Miss	35	27	10	17	89	

Table 107: You are at a party at someone's house, and one of your friends offers you a drink containing alcohol. What would you say or do?

Response	6	8	10	12	Total	
Drink it	3.0	18.4	29.1	35.6	19.3	
Tell your friend, 'No thanks, I don't drink'	48.6	42.1	35.2	28.8	40.1	
and suggest that you and your friend go						
and do something else						
Just say, 'No thanks' and walk away	27.9	27.6	26.5	29.0	27.6	
Make up a good excuse, tell your friend	20.5	11.8	9.2	6.6	12.9	
you had something else to do, and leave						
N of Valid	867	803	752	455	2877	
N of Miss	29	30	10	10	79	

T I I 100	11 6			1	•	
Table 108.	How often	do vou	attend	religious	Services o	r activities?
Tuble 100.	now oncen	uo you	attena	rengious	301 11003 0	activities.

Response	6	8	10	12	Total		
Never	18.4	18.8	19.9	28.8	20.5		
Rarely	23.2	24.3	21.6	27.0	23.7		
1-2 Times a Month	12.4	12.3	15.4	11.9	13.1		
About Once a Week or More	46.1	44.6	43.1	32.3	42.7		
N of Valid	855	805	754	452	2866		
N of Miss	41	28	8	13	90		

Table 109: I think sometimes it's okay to cheat at school.

Response	6	8	10	12	Total
NO!	64.3	35.4	24.6	21.7	39.2
no	30.3	43.8	40.3	35.6	37.5
yes	4.8	19.0	29.1	33.8	19.7
YES!	0.6	1.9	6.0	8.8	3.7
N of Valid	872	800	749	452	2873
N of Miss	24	33	13	13	83

Table 110: It is important to think before you act.

Response	6	8	10	12	Total
NO!	2.0	2.9	2.5	3.3	2.6
no	2.0	3.9	2.1	3.3	2.8
yes	27.4	41.2	41.9	39.0	36.9
YES!	68.7	52.0	53.4	54.3	57.8
N of Valid	865	796	747	451	2859
N of Miss	31	37	15	14	97

Table 111: Sometimes I think that life is not worth it.

Response	6	8	10	12	Total
NO! 54	4.6	40.1	37.7	38.6	43.6
no 23	3.2	24.5	26.2	25.5	24.7
yes 1	7.5	23.1	24.7	21.3	21.5
YES!	4.8	12.4	11.4	14.6	10.2
N of Valid 8	359	793	748	451	2851
N of Miss	37	40	14	14	105

Table 112: At times I think I am no good at all.

Response	6	8	10	12	Total	
NO!	36.2	26.1	23.1	27.3	28.6	
no	25.9	22.5	24.6	26.2	24.7	
yes	28.4	36.3	34.1	30.4	32.4	
YES!	9.5	15.1	18.2	16.0	14.3	
N of Valid	864	796	748	450	2858	
N of Miss	32	37	14	15	98	

Table 113: All in all, I am inclined to think that I am a failure.

Response	6	8	10	12	Total
NO! 55	52.2	37.9	33.7	34.1	40.5
no 2	27.7	29.5	34.3	34.5	31.0
yes 1	5.1	21.6	20.2	18.1	18.8
YES!	4.9	10.9	11.8	13.3	9.7
N of Valid 8	852	796	747	452	2847
N of Miss	44	37	15	13	109

Table 114: In the past year, have you felt depressed or sad MOST days, even if you felt okay sometimes?

Response	6	8	10	12	Total	
NO!	37.7	31.7	26.1	26.6	31.2	
no	24.9	21.0	23.5	24.6	23.4	
yes	26.5	27.5	28.5	27.1	27.4	
YES!	11.0	19.8	21.9	21.7	18.0	
N of Valid	865	799	748	451	2863	
N of Miss	31	34	14	14	93	

Table 115: It is all right to beat up people if they start the fight.

Response	6	8	10	12	Total	
NO!	49.9	27.1	26.1	21.2	32.8	
no	24.9	23.9	23.1	22.8	23.8	
yes	16.4	27.0	28.4	26.8	24.1	
YES!	8.8	22.0	22.4	29.2	19.2	
N of Valid	867	800	746	452	2865	
N of Miss	29	33	16	13	91	

Table 116: I think it is okay to take something without asking if you can get away with it.

Response	6	8	10	12	Total	
NO!	80.3	61.2	58.0	59.2	65.9	
no	18.4	34.4	37.3	34.8	30.3	
yes	1.0	3.6	3.8	4.0	2.9	
YES!	0.2	0.8	0.9	2.0	0.8	
N of Valid	869	797	743	451	2860	
N of Miss	27	36	19	14	96	

Table 117: Where do you get the most information about living a drug and alcohol free life? Parents/guardians

Response	6	8	10	12	Total
All the time	52.1	42.5	42.9	40.8	45.2
Most	19.4	24.7	26.4	24.9	23.6
Some	14.6	20.1	19.5	19.2	18.1
Very little	13.8	12.7	11.2	15.1	13.0
N of Valid	854	788	743	449	2834
N of Miss	42	45	19	16	122

Table 118: Where do you get the most information about living a drug and alcohol free life? Friends

Response	6	8	10	12	Total	
All the time	20.5	14.5	12.3	12.1	15.3	
Most	15.0	17.1	16.5	14.5	15.9	
Some	22.9	28.3	28.1	29.5	26.9	
Very little	41.6	40.1	43.1	43.8	42.0	
N of Valid	829	780	733	447	2789	
N of Miss	67	53	29	18	167	

Table 119: Where do you get the most information about living a drug and alcohol free life? Family members

Response	6	8	10	12	Total	
All the time	46.3	35.6	33.6	28.4	37.1	
Most	19.3	21.9	24.7	26.6	22.6	
Some	18.7	24.5	25.0	24.2	22.8	
Very little	15.7	18.1	16.7	20.8	17.4	
N of Valid	840	781	737	447	2805	
N of Miss	56	52	25	18	151	

Table 120: Where do you get the most information about living a drug and alcohol free life? School

Response	6	8	10	12	Total		
All the time	64.8	63.1	53.2	44.3	58.1		
Most	17.8	21.1	24.9	24.7	21.7		
Some	8.1	11.1	14.1	21.2	12.6		
Very little	9.3	4.8	7.8	9.8	7.7		
N of Valid	853	796	744	449	2842		
N of Miss	43	37	18	16	114		

Table 121: Where do you get the most information about living a drug and alcohol free life? Internet

Response	6	8	10	12	Total	
All the time	18.7	15.6	17.5	17.4	17.3	
Most	14.3	17.8	16.3	20.3	16.7	
Some	23.9	32.9	34.1	32.6	30.5	
Very little	43.1	33.8	32.1	29.7	35.4	
N of Valid	828	782	738	448	2796	
N of Miss	68	51	24	17	160	

Table 122: Where do you get the most information about living a drug and alcohol free life? TV

Response	6	8	10	12	Total	
All the time	21.7	15.8	15.9	16.8	17.7	
Most	14.0	15.0	15.5	14.1	14.7	
Some	27.1	33.6	30.6	36.0	31.3	
Very little	37.3	35.6	38.0	33.1	36.3	
N of Valid	831	779	735	447	2792	
N of Miss	65	54	27	18	164	

Table 123: Where do you get the most information about living a drug and alcohol free life? Social media

Response	6	8	10	12	Total	
All the time	15.8	13.5	14.0	15.0	14.5	
Most	12.0	14.3	14.3	16.3	13.9	
Some	22.4	27.7	29.3	34.8	27.7	
Very little	49.8	44.4	42.4	33.9	43.8	
N of Valid	811	783	735	448	2777	
N of Miss	85	50	27	17	179	

Table 124: How much do you think people risk harming themselves (physically or in other ways) if they: smoked one or more packs of cigarettes per day?

Response	6	8	10	12	Total	
No risk	8.9	4.4	5.9	7.3	6.6	
Slight risk	6.1	6.4	9.4	10.0	7.7	
Moderate risk	19.5	21.8	19.3	22.4	20.5	
Great risk	65.4	67.4	65.4	60.3	65.2	
N of Valid	862	798	746	451	2857	
N of Miss	34	35	16	14	99	

Table 125: How much do you think people risk harming themselves (physically or in other ways) if they: try marijuana once or twice?

Response	6	8	10	12	Total	
No risk	11.8	18.3	35.8	51.2	26.1	
Slight risk	21.3	29.3	29.3	23.0	25.9	
Moderate risk	25.7	23.3	16.9	12.5	20.6	
Great risk	41.2	29.1	18.1	13.2	27.4	
N of Valid	856	791	741	447	2835	
N of Miss	40	42	21	18	121	

Table 126: How much do you think people risk harming themselves (physically or in other ways) if they: smoke marijuana once or twice a week?

Response	6	8	10	12	Total	
No risk	10.3	13.3	22.2	35.1	18.2	
Slight risk	7.8	14.3	22.7	26.3	16.5	
Moderate risk	23.3	26.1	24.6	19.4	23.8	
Great risk	58.6	46.3	30.5	19.2	41.5	
N of Valid	848	790	740	453	2831	
N of Miss	48	43	22	12	125	

Table 127: How much do you think people risk harming themselves (physically or in other ways) if they: take one or two drinks of an alcoholic beverage (beer, wine, liquor) nearly every day?

Response	6	8	10	12	Total	
No risk	9.3	7.4	10.7	14.2	9.9	
Slight risk	17.6	20.2	22.3	23.7	20.5	
Moderate risk	25.2	31.1	31.9	34.5	30.1	
Great risk	47.9	41.3	35.1	27.7	39.5	
N of Valid	858	792	746	452	2848	
N of Miss	38	41	16	13	108	

Table 128: How much do you think people risk harming themselves (physically or in other ways) if they: have five or more drinks of an alcoholic beverage once or twice a weekend?

Response	6	8	10	12	Total	
No risk	9.5	6.2	8.1	11.9	8.6	
Slight risk	9.0	10.3	16.9	19.0	13.0	
Moderate risk	23.1	29.6	30.1	31.2	28.1	
Great risk	58.4	53.9	44.9	37.8	50.4	
N of Valid	860	796	744	452	2852	
N of Miss	36	37	18	13	104	

Table 129: How much do you think people risk harming themselves (physically or in other ways) if they: use prescription drugs that are not prescribed to them?

Response	6	8	10	12	Total	
No risk	9.1	4.3	4.3	5.5	5.9	
Slight risk	3.5	5.8	6.2	6.9	5.4	
Moderate risk	14.7	20.3	19.7	17.9	18.1	
Great risk	72.7	69.6	69.8	69.7	70.6	
N of Valid	858	793	746	452	2849	
N of Miss	38	40	16	13	107	

Table 130: How much do you think people risk harming themselves (physically or in other ways) if they: use non-prescription drugs to get high?

Response	6	8	10	12	Total	
No risk	9.5	5.2	4.4	5.5	6.3	
Slight risk	1.4	4.8	5.1	5.5	4.0	
Moderate risk	12.3	19.1	19.6	17.5	16.9	
Great risk	76.9	70.9	70.8	71.5	72.8	
N of Valid	856	795	744	452	2847	
N of Miss	40	38	18	13	109	

Table 131: How much do you think people risk harming themselves (physically or in other ways) if they: use e-cigarettes, e-cigars, or e-hookahs?

Response	6	8	10	12	Total	
No risk	9.4	7.6	10.5	13.8	9.9	
Slight risk	8.0	17.7	24.8	34.5	19.3	
Moderate risk	21.5	25.8	28.6	24.9	25.1	
Great risk	61.2	48.9	36.0	26.7	45.7	
N of Valid	855	790	741	449	2835	
N of Miss	41	43	21	16	121	

Table 132: Have you ever used smokeless tobacco (chew, snuff, plug, dipping tobacco, or chewing tobacco)?

Response	6	8	10	12	Total
Never	95.3	90.2	84.3	73.1	87.5
Once or Twice	3.5	5.9	8.3	12.6	6.9
Once in a while but not regularly	0.6	2.3	2.9	5.0	2.4
Regularly in the past	0.5	1.3	3.3	5.0	2.1
Regularly now	0.1	0.4	1.2	4.3	1.1
N of Valid	846	786	733	443	2808
N of Miss	50	47	29	22	148

Table 133: How often have you used smokeless tobacco during the past 30 days?

Response	6	8	10	12	Total
Not at all	99.4	96.8	93.5	89.9	95.6
Once or twice	0.4	1.9	4.1	2.7	2.1
Once or twice per week	0.0	0.5	0.4	2.0	0.6
Three to five times per week	0.1	0.6	0.3	1.6	0.5
About once a day	0.0	0.1	0.5	0.7	0.3
More than once a day	0.1	0.0	1.2	3.1	0.9
N of Valid	848	792	735	445	2820
N of Miss	48	41	27	20	136

Table 134: Have you ever smoked cigarettes?

Response	6	8	10	12	Total
Never	93.4	84.0	74.5	58.0	80.2
Once or Twice	5.6	10.2	14.9	18.7	11.4
Once in a while but not regularly	0.4	3.3	5.7	11.5	4.
Regularly in the past	0.7	1.8	2.7	6.8	2.
Regularly now	0.0	0.6	2.2	5.0	
N of Valid	845	782	738	443	
N of Miss	51	51	24	22	

Response	6	8	10	12	Total
Not at all	99.4	96.3	93.9	84.4	94.8
Less than one cigarette per day	0.5	2.8	4.1	7.9	3.2
One to five cigarettes per day	0.0	0.8	1.2	4.8	1.3
About one-half pack per day	0.1	0.0	0.4	1.4	0.4
About one pack per day	0.0	0.0	0.4	0.9	0.2
About one and one-half packs per day	0.0	0.1	0.0	0.5	0.1
Two packs or more per day	0.0	0.0	0.0	0.2	0.0
N of Valid	852	790	739	442	2823
N of Miss	44	43	23	23	133

Table 135: How frequently have you smoked cigarettes during the past 30 days?

Table 136: Which statement best describes rules about smoking inside your home or your family cars?

Response	6	8	10	12	Total	
Smoking is not allowed anywhere inside	62.3	65.2	67.7	63.6	64.7	
your home or cars						
Smoking is allowed in some places and at	10.6	11.5	11.4	14.8	11.7	
some times or in some cars						
Smoking is allowed anywhere inside the	4.3	4.4	3.5	4.0	4.1	
home or cars						
There are no rules about smoking inside	3.3	3.9	3.8	6.1	4.0	
the home or cars						
l don't know	19.6	15.0	13.6	11.5	15.5	
N of Valid	853	793	736	445	2827	
N of Miss	43	40	26	20	129	

Table 137: Have you ever used e-cigarettes, e-cigars, or e-hookahs (vaping)?

Response	6	8	10	12	Total
Never	91.5	72.1	57.0	42.4	69.3
Once or Twice	6.3	13.1	14.1	16.3	11.8
Once in a while but not regularly	0.9	7.4	12.0	10.7	7.2
Regularly in the past	0.8	5.1	8.8	11.8	5.8
Regularly now	0.5	2.3	8.1	18.8	5.9
N of Valid	844	784	739	441	2808
N of Miss	52	49	23	24	148

Table 138: How frequently have you used e-cigarettes, e-cigars, or e-hookahs (vaping)?

Response	6	8	10	12	Total
Not at all	98.0	86.5	76.2	61.5	83.3
Less than 10 puffs per day	1.4	7.8	12.1	13.3	7.9
10 to 50 puffs per day	0.4	3.7	6.1	15.4	5.2
About one-half cartomiser per day	0.2	0.9	3.0	4.5	1.8
About one cartomiser per day	0.0	0.6	1.5	4.1	1.2
About one and one-half cartomisers per	0.0	0.1	0.3	0.7	0.2
day					
Two cartomisers or more per day	0.0	0.4	0.8	0.5	0.4
N of Valid	846	787	735	442	2810
N of Miss	50	46	27	23	146

Table 139: During this school year, were you taught in any of your classes about the dangers of tobacco use?

Response	6	8	10	12	Total	
Never	13.3	9.3	18.1	26.4	15.5	
Rarely	12.0	11.5	14.2	16.3	13.1	
Sometimes	27.8	22.4	29.1	27.3	26.6	
Often	30.5	29.5	25.3	19.0	27.0	
Almost always	16.4	27.3	13.3	11.1	17.8	
N of Valid	856	794	739	443	2832	
N of Miss	40	39	23	22	124	

Table 140: During the past 12 months, have you participated in any community activities to discourage people your age from using cigarettes, chewing tobacco, snuff, dip or cigars, e-cigarettes, e-cigars, or e-hookahs?

Response	6	8	10	12	Total
Never	63.9	51.9	61.8	68.9	60.8
Rarely	15.2	18.1	17.1	14.3	16.4
Sometimes	12.2	12.6	10.3	8.2	11.2
Often	4.8	9.5	6.1	6.1	6.7
Almost always	3.9	8.0	4.6	2.5	5.0
N of Valid	850	792	736	441	2819
N of Miss	46	41	26	24	137

Table 141: Think back over the last two weeks. How many times have you had five or more alcoholic drinks in a row?

Response	6	8	10	12	Total
None	98.8	94.8	88.7	79.5	92.0
Once	0.5	2.3	5.0	7.3	3.2
Twice	0.1	1.5	3.7	6.4	2.4
3-5 times	0.5	0.9	2.0	2.7	1.4
6-9 times	0.1	0.4	0.0	2.1	0.5
10 or more times	0.0	0.1	0.5	2.1	0.5
N of Valid	851	782	734	438	2805
N of Miss	45	51	28	27	151

Table 142: During the past 30 days, how many times did you ride in a car or other vehicle driven by someone who had been drinking alcohol or using drugs to get high?

Response	6	8	10	12	Total
0 times	93.5	90.6	88.2	86.5	90.2
1 time	3.1	4.2	5.0	4.3	4.1
2 or 3 times	2.0	2.4	4.1	6.1	3.3
4 or 5 times	0.6	1.2	1.5	0.9	1
6 or more times	0.8	1.5	1.2	2.3	
N of Valid	844	780	738	443	
N of Miss	52	53	24	22	

Table 143: During the past 30 days, how many times did you drive a car or other vehicle when you had been drinking alcohol or using drugs to get high?

Response	6	8	10	12	Total	
I did not drive a car in the past 30 days	56.0	55.1	42.8	29.8	48.2	
0 times	42.9	43.6	54.8	62.7	49.3	
1 time	0.6	1.2	1.0	2.5	1.1	•
2 or 3 times	0.2	0.1	0.8	2.3	0.7	•
4 or 5 times	0.1	0.0	0.3	1.4	0.3	
6 or more times	0.1	0.0	0.4	1.4	0.4	
N of Valid	835	778	736	440	2789	
N of Miss	61	55	26	25	167	

Response	6	8	10	12	Total
I did not drink alcohol in the past year	94.8	81.8	64.7	53.2	76.7
At my home	3.7	8.9	14.0	13.7	9.4
At someone else's home	1.3	6.9	18.7	28.2	11.7
At an open area like a park, beach, field,	0.1	1.0	1.1	2.3	1.0
back road, woods, or a street corner					
At a sporting event or concert	0.1	0.3	0.1	0.0	0.1
At a restaurant, bar, or a nightclub	0.0	0.1	0.1	1.4	0.3
At an empty building or a construction	0.0	0.1	0.1	0.0	0.
site					
At a hotel/motel	0.0	0.5	0.5	0.5	0.4
An a car	0.0	0.1	0.4	0.9	0.3
At school	0.0	0.3	0.1	0.0	0.1
N of Valid	847	779	737	444	2807
N of Miss	49	54	25	21	149

Table 144: If you drank alcohol (not just a sip or taste) in the past year, where did you usually drink it?

Table 145: How do you feel about someone your age having one or two drinks of an alcoholic beverage nearly every day?

Response	6	8	10	12	Total
Neither approve nor disapprove	16.2	24.3	32.4	38.1	26.2
Somewhat disapprove	7.0	16.8	20.5	25.0	16.1
Strongly disapprove	65.8	48.2	39.1	30.4	48.3
Don't know or can't say	10.9	10.6	8.0	6.5	9.4
N of Valid	852	790	740	444	2826
N of Miss	44	43	22	21	130

Table 146: On how many occasions have you had alcoholic beverages (beer, wine or hard liquor) to drink in your lifetime - more than just a few sips?

Response 6	8	10	12	Total
0 90.8	76.2	60.2	45.1	71.5
1-2 5.9	12.7	14.1	15.6	11.5
3-5 1.8	5.1	9.7	11.7	6.4
6-9 0.0	2.0	5.1	5.0	2.7
10+ 1.5	3.9	10.8	22.6	7.9
N of Valid 850	786	739	443	2818
N of Miss 46	47	23	22	138

Table 147: On how many occasions have you drunk one of more drinks of an alcoholic beverage during the past 30 days?

Response	6	8	10	12	Total
0	99.2	93.2	85.2	74.4	90.0
1-2	0.7	4.5	10.7	13.8	6.4
3-5	0.1	1.1	2.3	5.9	1.9
6-9	0.0	0.5	0.7	2.3	0
10+	0.0	0.6	1.1	3.6	
N of Valid	846	785	735	441	2
N of Miss	50	48	27	24	

Table 148: On how many occasions have you used marijuana (grass, pot) or hashish (hash, hash oil) in your lifetime?

Response	6	8	10	12	Total
0	98.6	88.3	77.9	63.4	84.8
1-2	0.6	5.6	8.1	11.4	5.7
3-5	0.2	2.4	2.6	5.9	2.
6-9	0.0	0.6	2.4	2.0	
10+	0.6	3.1	9.0	17.3	
N of Valid	849	784	737	440	
N of Miss	47	49	25	25	

Table 149: On how many occasions have you used marijuana (grass, pot) or hashish (hash, hash oil) during the past 30 days?

Response	6	8	10	12	Total
0	99.6	95.0	90.8	84.6	93.7
1-2	0.1	2.4	4.2	3.8	2.4
3-5	0.1	1.7	1.5	2.5	1.3
6-9	0.1	0.3	0.9	1.1	0.5
10+	0.0	0.6	2.6	7.9	2.1
N of Valid	851	783	737	442	2813
N of Miss	45	50	25	23	143

Response	6	8	10	12	Total
0	99.8	99.6	97.0	93.2	98.0
1-2	0.2	0.4	2.2	3.6	1.3
3-5	0.0	0.0	0.5	1.6	0.4
6-9	0.0	0.0	0.3	0.2	0.1
10+	0.0	0.0	0.0	1.4	0.
N of Valid	837	780	739	442	279
N of Miss	59	53	23	23	158

Table 150: On how many occasions have you used LSD or other psychedelics in your lifetime?

Table 151: On how many occasions have you used LSD or other psychedelics during the past 30 days?

Response	6	8	10	12	Total
0	100.0	100.0	99.6	97.3	99.5
1-2	0.0	0.0	0.4	2.3	0.
3-5	0.0	0.0	0.0	0.2	
6-9	0.0	0.0	0.0	0.0	
10+	0.0	0.0	0.0	0.2	
N of Valid	836	780	738	440	
N of Miss	60	53	24	25	

Table 152: On how many occasions have you used cocaine or crack in your lifetime?

Response	6	8	10	12	Total
0	99.6	99.4	99.3	98.4	99.3
1-2	0.1	0.4	0.5	0.9	0.4
3-5	0.0	0.3	0.1	0.2	0
6-9	0.0	0.0	0.0	0.0	
10+	0.2	0.0	0.0	0.5	
N of Valid	851	782	739	441	
N of Miss	45	51	23	24	

Response	6	8	10	12	Total
0	99.9	99.6	99.6	99.8	99.7
1-2	0.1	0.3	0.4	0.0	0.2
3-5	0.0	0.1	0.0	0.0	(
6-9	0.0	0.0	0.0	0.0	
10+	0.0	0.0	0.0	0.2	
N of Valid	848	778	736	442	
N of Miss	48	55	26	23	

Table 153: On how many occasions have you used cocaine or crack during the past 30 days?

Table 154: On how many occasions have you sniffed glue, breathed the contents of an aerosol spray can, or inhaled other gases or sprays, in order to get high in your lifetime?

Response	6	8	10	12	Total
0	96.9	92.1	95.8	95.0	95.0
1-2	2.1	4.3	2.8	3.4	3.1
3-5	0.5	1.2	0.3	0.5	0.6
6-9	0.1	1.0	0.3	0.2	0.4
10+	0.4	1.4	0.8	0.9	C
N of Valid	849	782	739	442	28
N of Miss	47	51	23	23	14

Table 155: On how many occasions have you sniffed glue, breathed the contents of an aerosol spray can, or inhaled other gases or sprays, in order to get high during the past 30 days?

Response	6	8	10	12	Total
0	98.6	96.1	98.6	98.9	98.0
1-2	0.5	2.6	1.0	0.7	1
3-5	0.6	0.8	0.4	0.2	
6-9	0.0	0.3	0.0	0.0	
10+	0.4	0.3	0.0	0.2	
N of Valid	842	779	734	442	
N of Miss	54	54	28	23	

Table 156 [.]	On how many	occasions have yo	ou used Pe	egaramide (n	ρεσ Ρεσσγ	etc)	in your lifetime?
Table 150.	On now many	occasions nave ye	Ju uscu i c	Sarannac (b		c.c.,	in your metime:

Response	6	8	10	12	Total
0	100.0	100.0	100.0	100.0	100.0
1-2	0.0	0.0	0.0	0.0	
3-5	0.0	0.0	0.0	0.0	
6-9	0.0	0.0	0.0	0.0	
10+	0.0	0.0	0.0	0.0	
N of Valid	834	781	737	441	
N of Miss	62	52	25	24	

Table 157: On how many occasions have you used Pegaramide (peg, Peggy, etc.) during the past 30 days?

Response	6	8	10	12	Total
0	100.0	100.0	100.0	100.0	100.0
1-2	0.0	0.0	0.0	0.0	0.0
3-5	0.0	0.0	0.0	0.0	
6-9	0.0	0.0	0.0	0.0	
10+	0.0	0.0	0.0	0.0	
N of Valid	829	781	735	440	
N of Miss	67	52	27	25	

Table 158: On how many occasions have you used synthetic marijuana (K2, spice) in your lifetime?

Response	6	8	10	12	Total
0	99.6	97.2	98.0	97.5	98.2
1-2	0.2	2.0	1.5	2.0	1.4
3-5	0.0	0.3	0.3	0.0	0.1
6-9	0.0	0.1	0.3	0.2	0.1
10+	0.1	0.4	0.0	0.2	0.2
N of Valid	843	784	739	440	2806
N of Miss	53	49	23	25	150

Table 159: On how many occasions have you used synthetic marijuana (K2, spice) during the past 30 days?

Response	6	8	10	12	Total
0	99.9	98.8	99.6	99.5	99.5
1-2	0.0	0.5	0.4	0.5	0.3
3-5	0.0	0.4	0.0	0.0	0.1
6-9	0.1	0.0	0.0	0.0	0.0
10+	0.0	0.3	0.0	0.0	0.1
N of Valid	842	780	739	440	2801
N of Miss	54	53	23	25	155

Table 160: On how many occasions have you used methamphetamines (meth, speed, crank, crystal meth) in your lifetime?

Response	6	8	10	12	Total
0	99.9	99.7	99.3	99.1	99.6
1-2	0.0	0.1	0.4	0.5	0.2
3-5	0.1	0.0	0.0	0.2	0.1
6-9	0.0	0.1	0.0	0.2	0.1
10+	0.0	0.0	0.3	0.0	0.1
N of Valid	846	780	738	440	280
N of Miss	50	53	24	25	152

Table 161: On how many occasions have you used methamphetamines (meth, speed, crank, crystal meth) in the past 30 days?

Response	6	8	10	12	Total
0	100.0	99.9	99.6	100.0	99.9
1-2	0.0	0.1	0.3	0.0	0
3-5	0.0	0.0	0.0	0.0	
6-9	0.0	0.0	0.0	0.0	
10+	0.0	0.0	0.1	0.0	
N of Valid	845	783	739	440	
N of Miss	51	50	23	25	

Table 162: On how many occasions have you used other chemical products (bath salts, plant food, etc.) in your lifetime?

Response	6	8	10	12	Total
0	98.3	98.5	99.2	99.8	98.8
1-2	0.8	0.9	0.3	0.2	0.6
3-5	0.1	0.4	0.1	0.0	0.2
6-9	0.1	0.1	0.1	0.0	0.1
10+	0.6	0.1	0.3	0.0	0.
N of Valid	838	780	739	440	279
N of Miss	58	53	23	25	15

Table 163: On how many occasions have you used other chemical products (bath salts, plant food, etc.) during the past 30 days?

Response	6	8	10	12	Total
0	99.2	99.4	99.5	100.0	99.4
1-2	0.6	0.4	0.1	0.0	0
3-5	0.1	0.3	0.3	0.0	
6-9	0.1	0.0	0.1	0.0	
10+	0.0	0.0	0.0	0.0	
N of Valid	835	780	736	440	
N of Miss	61	53	26	25	

Table 164: On how many occasions have you used heroin or other opiates in your lifetime?

Response	6	8	10	12	Total
0	99.9	99.7	99.3	98.6	99.5
1-2	0.1	0.1	0.4	0.9	0.3
3-5	0.0	0.1	0.0	0.2	0.1
6-9	0.0	0.0	0.1	0.0	0.0
10+	0.0	0.0	0.1	0.2	0.1
N of Valid	840	783	738	440	2801
N of Miss	56	50	24	25	155

Table 165: On how many occasions have you used heroin or other opiates during the past 30 days?

Response	6	8	10	12	Total
0	100.0	99.9	99.9	100.0	99.9
1-2	0.0	0.1	0.0	0.0	
3-5	0.0	0.0	0.0	0.0	
6-9	0.0	0.0	0.0	0.0	
10+	0.0	0.0	0.1	0.0	
N of Valid	833	767	729	433	
N of Miss	63	66	33	32	

Table 166: On how many occasions have you used MDMA ('X', 'E', or ecstasy) in your lifetime?

Response	6	8	10	12	Total
0	100.0	99.5	99.5	98.9	99.5
1-2	0.0	0.4	0.3	0.9	0.3
3-5	0.0	0.1	0.3	0.2	0
6-9	0.0	0.0	0.0	0.0	
10+	0.0	0.0	0.0	0.0	
N of Valid	829	779	736	441	2
N of Miss	67	54	26	24	

Table 167: On how many occasions have you used MDMA ('X', 'E', or ecstasy) during the past 30 days?

Response	6	8	10	12	Total
0	100.0	99.9	99.7	99.8	99.9
1-2	0.0	0.0	0.3	0.2	0
3-5	0.0	0.1	0.0	0.0	
6-9	0.0	0.0	0.0	0.0	
10+	0.0	0.0	0.0	0.0	
N of Valid	828	781	736	439	
N of Miss	68	52	26	26	

Table 168: On how many occasions have you taken prescription drugs (such as Valium, Xanax, Ritalin, Adderall, OxyContin, Tramadol, or sleeping pills) not prescribed to you in your lifetime?

Response	6	8	10	12	Total
0	98.1	94.1	92.7	89.8	94.3
1-2	0.9	2.7	3.3	3.4	2.4
3-5	0.2	1.5	1.9	4.1	1
6-9	0.0	0.4	0.7	0.7	
10+	0.7	1.3	1.5	2.0	
N of Valid	850	785	737	441	:
N of Miss	46	48	25	24	

Table 169: On how many occasions have you taken prescription drugs (such as Valium, Xanax, Ritalin, Adderall, OxyContin, Tramadol, or sleeping pills) not prescribed to you during the past 30 days?

Response	6	8	10	12	Total
0	98.9	97.1	97.7	96.6	97.7
1-2	0.9	1.3	1.1	2.0	1.2
3-5	0.0	0.8	0.7	1.1	0.6
6-9	0.0	0.3	0.1	0.0	0.
10+	0.1	0.6	0.4	0.2	C
N of Valid	849	784	739	440	2
N of Miss	47	49	23	25	1

Table 170: On how many occasions have you taken non-prescription medicines such as diet pills (for example, Dietac, Dexatrim or Prolamine), stay-awake pills (for example No-Doz, Vivarin, or Wake), or cough or cold medicines (robos, DXM, etc.) to get high in your lifetime?

Response	6	8	10	12	Total
0	98.7	97.3	97.3	95.9	97.5
1-2	0.9	1.7	1.5	1.4	1.4
3-5	0.1	0.5	0.7	1.8	0.0
6-9	0.1	0.3	0.0	0.0	0
10+	0.1	0.3	0.5	0.9	
N of Valid	845	784	737	441	2
N of Miss	51	49	25	24	1

Table 171: On how many occasions have you taken non-prescription medicines such as diet pills (for example, Dietac, Dexatrim or Prolamine), stay-awake pills (for example No-Doz, Vivarin, or Wake), or cough or cold medicines (robos, DXM, etc.) to get high during the past 30 days?

Response	6	8	10	12	Total
0	99.5	98.6	99.1	98.9	99.0
1-2	0.4	1.0	0.3	0.2	0.5
3-5	0.1	0.1	0.5	0.5	0.
6-9	0.0	0.1	0.1	0.2	
10+	0.0	0.1	0.0	0.2	C
N of Valid	846	781	737	440	28
N of Miss	50	52	25	25	15

Table 172: On how many occasions have you been drunk or very high from drinking alcoholic beverages during the past 30 days?

Response	6	8	10	12	Total
0	99.8	96.3	91.1	84.4	94.1
1-2	0.2	2.4	6.3	8.2	3.7
3-5	0.0	0.8	1.9	3.2	1.2
6-9	0.0	0.1	0.3	1.8	0
10+	0.0	0.4	0.4	2.3	
N of Valid	843	780	733	437	2
N of Miss	53	53	29	28	1

Table 173: On how many occasions have you drunk flavored alcoholic beverages, sometimes called 'alcopops' (like Mike's Hard Lemonade, Smirnoff Ice, Bacardi Breezers, etc.) in your lifetime?

Response	6	8	10	12	Total
0	97.8	86.8	74.5	64.2	83.3
1-2	1.7	6.9	9.8	10.4	6.6
3-5	0.4	3.2	7.3	6.8	4.
6-9	0.0	0.9	3.7	5.0	
10+	0.2	2.2	4.7	13.6	
N of Valid	845	782	738	441	
N of Miss	51	51	24	24	

Table 174: On how many occasions have you drunk flavored alcoholic beverages, sometimes called 'alcopops' (like Mike's Hard Lemonade, Smirnoff Ice, Bacardi Breezers, etc.) during the past 30 days?

Response	6	8	10	12	Total
0	99.6	96.3	90.5	83.7	93.8
1-2	0.1	2.6	7.2	6.6	3.7
3-5	0.1	0.5	1.0	5.0	1.2
6-9	0.0	0.6	0.7	1.8	0.0
10+	0.1	0.0	0.7	2.9	0
N of Valid	843	782	736	442	280
N of Miss	53	51	26	23	15

Table 175: If you smoked cigarettes (not just a puff or drag) in the past year, how did you usually get them?

Response	6	8	10	12	Total
I did not smoke cigarettes in the past year	96.9	89.5	85.1	72.5	87.9
I bought them myself with a fake ID	0.0	0.4	0.1	0.2	0.2
I bought them myself without a fake ID	0.0	0.1	0.3	3.2	0.6
I got them from someone I know age 18	0.2	1.3	5.9	12.5	4.0
or older					
I got them from someone I know under	0.1	1.9	2.3	1.4	1.4
age 18					
I got them from my brother or sister	0.1	0.4	0.7	0.2	0.4
I got them from home with my parents'	0.1	0.1	0.4	0.5	0.3
permission					
I got them from home without my par-	0.2	2.3	1.2	1.6	1.3
ents' permission					
I got them from another relative	0.1	0.4	0.8	0.5	0.4
A stranger bought them for me	0.0	0.3	0.1	0.9	0.3
I took them from a store or shop	0.0	0.1	0.0	0.0	0.0
Other	2.1	3.1	2.9	6.5	3.3
N of Valid	818	772	726	432	2748
N of Miss	78	61	36	33	20

Table 176: If you used e-cigarettes, e-cigars, or e-hookahs (not just a puff or drag) in the past year, how did you usually get them? - I did not use e-cigarettes, e-cigars, or e-hookahs in the past year

Response	6	8	10	12	Total	
No	3.0	16.4	28.3	42.1	19.7	
Yes	97.0	83.6	71.7	57.9	80.3	
N of Valid	813	773	727	435	2748	
N of Miss	0	0	0	0	0	

Table 177: If you used e-cigarettes, e-cigars, or e-hookahs (not just a puff or drag) in the past year, how did you usually get them? - I bought them in a store such as a convenience store, supermarket, discount store, or gas station

Response	6	8	10	12	Total
No	99.9	99.9	98.6	95.2	98.8
Yes	0.1	0.1	1.4	4.8	1.2
N of Valid	813	773	727	435	2748
N of Miss	0	0	0	0	0

Table 178: If you used e-cigarettes, e-cigars, or e-hookahs (not just a puff or drag) in the past year, how did you usually get them? - I got them on the Internet

Response	6	8	10	12	Total
No	99.9	99.4	98.5	96.1	98.8
Yes	0.1	0.6	1.5	3.9	1.2
N of Valid	813	773	727	435	2748
N of Miss	0	0	0	0	0

Table 179: If you used e-cigarettes, e-cigars, or e-hookahs (not just a puff or drag) in the past year, how did you usually get them? - I got them at a store that sells electronic cigarettes, such as a "vape shop"

Response	6	8	10	12	Total
No	99.9	99.6	97.7	93.3	98.2
Yes	0.1	0.4	2.3	6.7	1.8
N of Valid	813	773	727	435	2748
N of Miss	0	0	0	0	0

Table 180: If you used e-cigarettes, e-cigars, or e-hookahs (not just a puff or drag) in the past year, how did you usually get them? - I got them from a family member

Response	6	8	10	12	Total	-	-	
No 98	8.5	95.5	96.3	94.7	96.5			
Yes 1	5	4.5	3.7	5.3	3.5			
N of Valid 81	13	773	727	435	2748			
N of Miss	0	0	0	0	0			

Table 181: If you used e-cigarettes, e-cigars, or e-hookahs (not just a puff or drag) in the past year, how did you usually get them? - I got them from a friend

Response	6	8	10	12	Total
No	98.5	88.5	77.9	73.8	86.3
Yes	1.5	11.5	22.1	26.2	13.7
N of Valid	813	773	727	435	2748
N of Miss	0	0	0	0	0

Table 182: If you used e-cigarettes, e-cigars, or e-hookahs (not just a puff or drag) in the past year, how did you usually get them? - A stranger got them for me

Response	6	8	10	12	Total
No	100.0	99.5	98.1	98.6	99.1
Yes	0.0	0.5	1.9	1.4	0.9
N of Valid	813	773	727	435	2748
N of Miss	0	0	0	0	0

Table 183: If you used e-cigarettes, e-cigars, or e-hookahs (not just a puff or drag) in the past year, how did you usually get them? - I took them from a store or shop

Response	6	8	10	12	Total
No	100.0	99.9	99.9	99.5	99.9
Yes	0.0	0.1	0.1	0.5	0.1
N of Valid	813	773	727	435	2748
N of Miss	0	0	0	0	0

Table 184: If you used e-cigarettes, e-cigars, or e-hookahs (not just a puff or drag) in the past year, how did you usually get them? - I got them some other way

Response	6	8	10	12	Total	
No	98.9	96.5	96.6	94.3	96.9	
Yes	1.1	3.5	3.4	5.7	3.1	
N of Valid	813	773	727	435	2748	
N of Miss	0	0	0	0	0	

Table 185: If you used marijuana (grass, pot) (not just a puff or drag) in the past year, how did you usually get it? - I did not use marijuana (grass, pot) in the past year

Response	6	8	10	12	Total	
No	2.0	10.6	19.3	30.5	13.5	
Yes	98.0	89.4	80.7	69.5	86.5	
N of Valid	814	764	727	436	2741	
N of Miss	0	0	0	0	0	

Table 186: If you used marijuana (grass, pot) (not just a puff or drag) in the past year, how did you usually get it? - I bought it myself

Response	6	8	10	12	Total
No	99.8	98.7	93.9	88.1	96.1
Yes	0.2	1.3	6.1	11.9	3.9
N of Valid	814	764	727	436	2741
N of Miss	0	0	0	0	0

Table 187: If you used marijuana (grass, pot) (not just a puff or drag) in the past year, how did you usually get it? - I got it from someone at school

Response	6	8	10	12	Total
No	100.0	97.4	96.7	95.0	97.6
Yes	0.0	2.6	3.3	5.0	2.4
N of Valid	814	764	727	436	2741
N of Miss	0	0	0	0	0

Table 188: If you used marijuana (grass, pot) (not just a puff or drag) in the past year, how did you usually get it? - I got it from someone with a medical marijuana card

Response	6	8	10	12	Total
No	100.0	99.5	99.3	98.9	99.5
Yes	0.0	0.5	0.7	1.1	0.5
N of Valid	814	764	727	436	2741
N of Miss	0	0	0	0	0

Table 189: If you used marijuana (grass, pot) (not just a puff or drag) in the past year, how did you usually get it? - I got it from my brother or sister

Response	6	8	10	12	Total
No	99.6	98.8	98.2	97.5	98.7
Yes	0.4	1.2	1.8	2.5	1.3
N of Valid	814	764	727	436	2741
N of Miss	0	0	0	0	0

Table 190: If you used marijuana (grass, pot) (not just a puff or drag) in the past year, how did you usually get it? - I got it from another relative

Response	6	8	10	12	Total
No	99.9	97.8	97.7	97.2	98.3
Yes	0.1	2.2	2.3	2.8	1.7
N of Valid	814	764	727	436	2741
N of Miss	0	0	0	0	(

Table 191: If you used marijuana (grass, pot) (not just a puff or drag) in the past year, how did you usually get it? - Other

Response	6	8	10	12	Total
No	98.2	94.8	90.4	84.4	93.0
Yes	1.8	5.2	9.6	15.6	7.0
N of Valid	814	764	727	436	2741
N of Miss	0	0	0	0	0

Table 192: If you drank alcohol	(not just a sin or taste) in the past year h	ow did you usually get it?
Table 192. If you draffk alcohor		j in the past year, in	Sw ald you asually get it.

Response	6	8	10	12	Total
I did not drink alcohol in the past year	95.5	82.8	67.4	55.3	78.2
I bought it myself with a fake ID	0.0	0.0	0.4	0.9	0.3
I bought it myself without a fake ID	0.0	0.0	0.0	0.5	0.1
I got it from someone I know age 21 or	0.4	2.1	8.7	21.3	6.3
older					
I got it from someone I know under age	0.2	1.4	4.5	3.5	2.2
21					
I got it from my brother or sister	0.2	1.4	0.7	1.6	0.9
I got it from home with my parents' per-	1.3	3.0	4.8	6.2	3.5
mission					
I got it from home without my parents'	0.1	3.4	4.4	1.2	2.3
permission					
I got it from another relative	0.5	1.6	1.9	0.7	1.2
A stranger bought it for me	0.0	0.1	0.4	0.7	0.3
I took it from a store or shop	0.0	0.1	0.3	0.5	0.2
Other	1.7	4.0	6.5	7.6	4.5
N of Valid	819	769	728	432	2748
N of Miss	77	64	34	33	208

Table 193: If you used prescription drugs or over the counter drugs without a doctor telling you to use it or for the purpose of getting high, where did you get these drugs? - Did not use

Response	6	8	10	12	Total
No	1.1	2.1	3.8	7.8	3.2
Yes	98.9	97.9	96.2	92.2	96.8
N of Valid	817	776	728	435	2756
N of Miss	0	0	0	0	0

Table 194: If you used prescription drugs or over the counter drugs without a doctor telling you to use it or for the purpose of getting high, where did you get these drugs? - Bought or took from store or shop

Response	6	8	10	12	Total
No	99.8	99.7	99.7	98.9	99.6
Yes	0.2	0.3	0.3	1.1	0.4
N of Valid	817	776	728	435	2756
N of Miss	0	0	0	0	0

Table 195: If you used prescription drugs or over the counter drugs without a doctor telling you to use it or for the purpose of getting high, where did you get these drugs? - Got from parents with permission

Response	6	8	10	12	Total
No	99.6	99.6	99.7	98.9	99.5
Yes	0.4	0.4	0.3	1.1	0.5
N of Valid	817	776	728	435	2756
N of Miss	0	0	0	0	0

Table 196: If you used prescription drugs or over the counter drugs without a doctor telling you to use it or for the purpose of getting high, where did you get these drugs? - Got from home without permission

Response	6	8	10	12	Total
No	99.8	99.1	98.8	98.6	99.1
Yes	0.2	0.9	1.2	1.4	0.9
N of Valid	817	776	728	435	2756
N of Miss	0	0	0	0	0

Table 197: If you used prescription drugs or over the counter drugs without a doctor telling you to use it or for the purpose of getting high, where did you get these drugs? - Got from relative with permission

Response	6	8	10	12	Total
No	100.0	99.5	99.7	98.9	99.6
Yes	0.0	0.5	0.3	1.1	0.4
N of Valid	817	776	728	435	2756
N of Miss	0	0	0	0	(

Table 198: If you used prescription drugs or over the counter drugs without a doctor telling you to use it or for the purpose of getting high, where did you get these drugs? - Got from relative without permission

Response	6	8	10	12	Total	
No	99.8	100.0	99.6	98.4	99.6	
Yes	0.2	0.0	0.4	1.6	0.4	
N of Valid	817	776	728	435	2756	
N of Miss	0	0	0	0	0	

Table 199: If you used prescription drugs or over the counter drugs without a doctor telling you to use it or for the purpose of getting high, where did you get these drugs? - Got from friend's home with permission

Response	6	8	10	12	Total
No	100.0	100.0	99.3	99.1	99.7
Yes	0.0	0.0	0.7	0.9	0.3
N of Valid	817	776	728	435	275
N of Miss	0	0	0	0	0

Table 200: If you used prescription drugs or over the counter drugs without a doctor telling you to use it or for the purpose of getting high, where did you get these drugs? - Got from friend's home without permission

Response	6	8	10	12	Total
No	99.9	99.7	99.6	98.9	99.6
Yes	0.1	0.3	0.4	1.1	0.4
N of Valid	817	776	728	435	2756
N of Miss	0	0	0	0	0

Table 201: If you used prescription drugs or over the counter drugs without a doctor telling you to use it or for the purpose of getting high, where did you get these drugs? - Got from friend at school

Response	6	8	10	12	Total
No	100.0	99.7	99.5	97.9	99.5
Yes	0.0	0.3	0.5	2.1	0.5
N of Valid	817	776	728	435	2756
N of Miss	0	0	0	0	0

Table 202: If you used prescription drugs or over the counter drugs without a doctor telling you to use it or for the purpose of getting high, where did you get these drugs? - Got from friend at party

Response	6	8	10	12	Total
No	99.9	99.9	99.5	97.9	99.5
Yes	0.1	0.1	0.5	2.1	0.5
N of Valid	817	776	728	435	275
N of Miss	0	0	0	0	

Table 203: If you used prescription drugs or over the counter drugs without a doctor telling you to use it or for the purpose of getting high, where did you get these drugs? - Got from friend, elsewhere

Response	6	8	10	12	Total
No	100.0	99.9	98.6	97.7	99.2
Yes	0.0	0.1	1.4	2.3	0.8
N of Valid	817	776	728	435	27
N of Miss	0	0	0	0	

Table 204: If you used prescription drugs or over the counter drugs without a doctor telling you to use it or for the purpose of getting high, where did you get these drugs? - Got from internet sale

Response	6	8	10	12	Total
No	99.8	99.6	99.7	99.1	99.6
Yes	0.2	0.4	0.3	0.9	0.4
N of Valid	817	776	728	435	2756
N of Miss	0	0	0	0	0

Table 205: During the last month, about how many marijuana cigarettes, or the equivalent, did you smoke a day, on the average?

Response	6	8	10	12	Total
None	99.1	95.0	91.9	85.2	93.9
Less than 1 a day	0.6	2.5	3.4	6.0	2.7
1 a day	0.1	1.2	1.1	1.8	0.9
2-3 a day	0.1	1.2	1.8	3.7	1.4
4-6 a day	0.0	0.0	0.8	1.2	0.4
7-10 a day	0.0	0.1	0.7	1.2	0.4
11 or more a day	0.0	0.0	0.3	0.9	0.2
N of Valid	822	765	726	433	2746
N of Miss	74	68	36	32	210

Table 206: How wrong do your friends feel it would be for YOU to: have one or two drinks of an alcoholic beverage nearly every day?

Response	6	8	10	12	Total	
Very wrong	81.2	59.6	45.6	38.4	59.0	
Wrong	13.4	23.6	25.4	24.7	21.2	
A little bit wrong	4.3	12.1	18.5	21.7	13.0	
Not at all wrong	1.1	4.8	10.5	15.1	6.8	
N of Valid	833	777	731	437	2778	
N of Miss	63	56	31	28	178	

Table 207: How wrong do your friends feel it would be for YOU to: smoke tobacco?

Response	6	8	10	12	Total
Very wrong 8	85.6	65.7	52.6	40.4	64.2
Wrong 1	11.1	20.1	22.2	22.8	18.4
A little bit wrong	2.9	10.5	16.3	18.0	10.9
Not at all wrong	0.5	3.7	8.9	18.7	6.5
N of Valid	831	778	730	438	2777
N of Miss	65	55	32	27	179

Table 208: How wrong do your friends feel it would be for YOU to: smoke marijuana?

Response	6	8	10	12	Total	
Very wrong	88.8	66.3	49.1	34.7	63.5	
Wrong	8.0	15.4	16.8	18.0	14.0	
A little bit wrong	2.0	10.6	15.7	20.1	10.9	
Not at all wrong	1.2	7.7	18.3	27.2	11.6	
N of Valid	830	777	731	438	2776	
N of Miss	66	56	31	27	180	

Table 209: How wrong do your friends feel it would be for YOU to: use prescription drugs not prescribed to you?

Response	6	8	10	12	Total
Very wrong	88.3	78.1	70.4	74.1	78.5
Wrong	8.3	15.1	17.7	14.9	13.7
A little bit wrong	2.5	4.4	8.3	4.8	4.9
Not at all wrong	0.8	2.5	3.6	6.2	2.9
N of Valid	832	775	727	436	2770
N of Miss	64	58	35	29	186

Table 210: How wrong would most adults (over 21) in your neighborhood think it is for kids your age: to use marijuana?

Response	6	8	10	12	Total
Very wrong	91.2	73.6	63.1	56.4	73.4
Wrong	5.9	16.8	20.7	22.9	15.6
A little bit wrong	1.8	6.7	10.6	11.2	7.0
Not at all wrong	1.1	2.8	5.6	9.4	4.1
N of Valid	827	772	729	436	2764
N of Miss	69	61	33	29	192

Table 211: How wrong would most adults (over 21) in your neighborhood think it is for kids your age: to drink alcohol?

Response	6	8	10	12	Total
Very wrong	85.2	70.3	56.7	48.3	67.7
Wrong	9.6	17.0	23.2	25.2	17.7
A little bit wrong	4.0	8.7	14.3	18.3	10.3
Not at all wrong	1.2	4.0	5.8	8.2	4.3
N of Valid	827	770	727	437	2761
N of Miss	69	63	35	28	195

Table 212: How wrong would most adults (over 21) in your neighborhood think it is for kids your age: to smoke cigarettes?

Response	6	8	10	12	Total
Very wrong	85.9	73.1	62.4	56.7	71.5
Wrong	9.2	16.5	22.7	22.0	16.8
A little bit wrong	3.9	7.4	10.6	13.5	8.1
Not at all wrong	1.1	3.0	4.4	7.8	3.5
N of Valid	828	770	728	436	2762
N of Miss	68	63	34	29	194

Table 213: How much do each of the following statements describe your neighborhood? crime and/or drug selling

Response	6	8	10	12	Total
NO!	82.5	71.9	67.5	65.0	72.8
no	11.7	17.7	19.0	19.6	16.5
yes	4.9	7.3	10.0	11.1	7.9
YES!	1.0	3.1	3.4	4.4	2.8
N of Valid	824	772	727	434	2757
N of Miss	72	61	35	31	199

Table 214: How much do each of the following statements describe your neighborhood? fights

Response	6	8	10	12	Total	
NO!	76.4	69.9	71.1	68.0	71.9	
no	16.4	20.1	20.5	22.3	19.4	
yes	5.8	7.3	6.5	7.0	6.6	
YES!	1.3	2.7	1.9	2.8	2.1	
N of Valid	823	771	726	431	2751	
N of Miss	73	62	36	34	205	

Table 215: How much do each of the following statements describe your neighborhood? lots of empty or abandoned buildings

Response	6	8	10	12	Total
NO!	74.1	69.6	68.1	69.4	70.5
no	16.4	20.2	22.4	20.3	19.6
yes	8.0	7.7	6.8	8.5	7.7
YES!	1.6	2.6	2.8	1.8	2.
N of Valid	825	769	724	434	27
N of Miss	71	64	38	31	2

Table 216: How much do each of the following statements describe your neighborhood? lots of graffiti

Response	6	8	10	12	Total	
NO!	83.7	77.8	76.5	76.8	79.1	
no	14.3	19.1	21.3	19.2	18.3	
yes	1.6	2.0	1.5	3.0	1.9	
YES!	0.4	1.2	0.7	0.9	0.8	
N of Valid	818	766	723	427	2734	
N of Miss	78	67	39	38	222	

Table 217: I feel safe in my neighborhood.

Response	6	8	10	12	Total
NO!	3.3	3.9	4.2	2.5	3.6
no	5.2	6.7	7.6	4.9	6.2
yes	37.5	42.4	41.3	41.4	40.5
YES!	54.1	47.0	47.0	51.2	49.7
N of Valid	827	773	722	432	2754
N of Miss	69	60	40	33	202

Table 218: If a kid smoked marijuana in your neighborhood would he or she be caught by the police?

Response	6	8	10	12	Total	
NO!	14.5	21.0	28.6	32.2	22.8	
no	25.7	37.9	45.5	49.7	38.1	
yes	28.6	27.4	19.1	12.9	23.3	
YES!	31.3	13.7	6.9	5.3	15.8	
N of Valid	822	775	728	435	2760	
N of Miss	74	58	34	30	196	

Table 219: If a kid drank some beer, wine or hard liquor (for example, vodka, whiskey, or gin) in your neighborhood would he or she be caught by the police?

Response	6	8	10	12	Total	
NO!	16.0	24.4	31.2	37.9	25.8	
no	29.9	42.6	48.1	47.1	41.0	
yes	28.5	21.4	15.9	10.3	20.3	
YES!	25.6	11.5	4.8	4.6	12.8	
N of Valid	820	774	728	435	2757	
N of Miss	76	59	34	30	199	

Table 220: If a kid carried a handgun in your neighborhood would he or she be caught by the police?

Response	6	8	10	12	Total	
NO! 1	4.7	19.9	24.8	31.3	21.4	
no 2	20.6	29.3	32.0	34.0	28.1	
yes 2	29.1	30.1	29.8	23.2	28.6	
YES! 3	85.6	20.7	13.5	11.5	21.8	
N of Valid	824	772	726	435	2757	
N of Miss	72	61	36	30	199	

Table 221: If you wanted to get some cigarettes, how easy would it be for you to get some?

Response	6	8	10	12	Total
Very hard	77.1	52.1	34.6	24.2	50.6
Sort of hard	9.4	17.9	18.5	12.9	14.7
Sort of easy	7.3	15.0	23.6	22.4	16.1
Very easy	6.2	15.0	23.4	40.6	18.6
N of Valid	827	773	726	434	2760
N of Miss	69	60	36	31	196

Table 222: If you wanted to get some beer, wine or hard liquor (for example, vodka, whiskey, or gin), how easy would it be for you to get some?

Response	6	8	10	12	Total	
Very hard	73.8	49.4	28.6	24.7	47.4	
Sort of hard	12.1	15.9	16.2	15.0	14.7	
Sort of easy	7.0	17.6	26.4	24.2	17.8	
Very easy	7.0	17.2	28.9	36.0	20.2	
N of Valid	825	769	724	433	2751	
N of Miss	71	64	38	32	205	

Table 223: If you wanted to get a drug like cocaine, LSD, or amphetamines, how easy would it be for you to get some?

Response	6	8	10	12	Total
Very hard	91.4	81.6	67.4	60.1	77.4
Sort of hard	4.9	10.6	18.4	19.8	12.4
Sort of easy	1.7	4.2	8.1	8.3	5.1
Very easy	2.1	3.6	6.0	11.8	5.1
N of Valid	821	770	728	434	2753
N of Miss	75	63	34	31	203

Table 224: If you wanted to get a handgun, how easy would it be for you to get one?

Response	6	8	10	12	Total	
Very hard	72.5	57.1	49.2	44.9	57.7	
Sort of hard	11.9	15.4	17.7	16.7	15.2	
Sort of easy	7.3	14.1	13.9	16.4	12.4	
Very easy	8.3	13.5	19.1	22.0	14.7	
N of Valid	823	773	727	432	2755	
N of Miss	73	60	35	33	201	

Table 225: If you wanted to get some marijuana, how easy would it be for you to get some?

Response	6	8	10	12	Total	
Very hard	89.1	67.2	41.4	32.3	61.5	
Sort of hard	4.9	11.4	15.6	7.9	10.0	
Sort of easy	3.0	9.8	17.2	19.9	11.3	
Very easy	3.0	11.6	25.9	40.0	17.2	
N of Valid	824	774	723	433	2754	
N of Miss	72	59	39	32	202	

Table 226: If you wanted to get prescription drugs for the purpose of getting high, how easy would it be for you to get some?

Response	6	8	10	12	Total	
Very hard	81.0	64.3	50.1	46.3	62.7	
Sort of hard	7.1	12.6	18.7	19.2	13.6	
Sort of easy	5.8	12.1	15.5	16.9	11.9	
Very easy	6.1	11.0	15.7	17.6	11.8	
N of Valid	822	771	727	432	2752	
N of Miss	74	62	35	33	204	

Table 227: If you wanted to get synthetic marijuana such as K2 or chemical products such as bath salts to get high, how easy would it be for you to get some?

Response	6	8	10	12	Total
Very hard	90.6	80.9	66.6	62.0	77.1
Sort of hard	4.9	9.5	15.2	18.3	11.0
Sort of easy	1.7	4.9	8.8	7.9	5.5
Very easy	2.8	4.7	9.3	11.8	6.5
N of Valid	821	770	728	432	2751
N of Miss	75	63	34	33	205

Table 228: If you wanted to get steroids to use or to enhance athletic performance, how easy would it be for you to get some?

Response	6	8	10	12	Total
Very hard	90.3	80.6	71.5	63.3	78.4
Sort of hard	6.0	10.0	14.0	20.6	11.5
Sort of easy	1.3	5.3	8.8	7.9	5.4
Very easy	2.3	4.0	5.6	8.3	4.6
N of Valid	827	770	726	433	2756
N of Miss	69	63	36	32	200

Table 229: If you wanted to get e-cigarettes, e-cigars, or e-hookahs, how easy would it be for you to get some?

Response	õ 8	10	12	Total	
Very hard 83.	57.3	35.8	28.2	55.0	
Sort of hard 6.7	8.9	9.5	7.4	8.2	
Sort of easy 4.4	13.9	16.4	16.9	12.2	
Very easy 5.3	8 19.9	38.3	47.5	24.7	
N of Valid 820	5 772	726	432	2756	
N of Miss 70) 61	36	33	200	

Table 230: During the past 12 months, have you participated in any alcohol prevention programs or seen any alcohol prevention messages in your school or community? Yes, a school-based program focused on preventing underage drinking and/or drinking and driving.

Response	6	8	10	12	Total
No	62.4	59.9	74.9	77.4	67.4
Yes	37.6	40.1	25.1	22.6	32.6
N of Valid	811	766	717	429	2723
N of Miss	0	0	0	0	0

Table 231: During the past 12 months, have you participated in any alcohol prevention programs or seen any alcohol prevention messages in your school or community? Yes, a community-based program focused on preventing underage drinking and/or drinking and driving (for example, through your church or temple or through youth groups like Boys and Girls Club or 4-H).

Response	6	8	10	12	Total
No	91.5	86.4	91.9	94.9	90.7
Yes	8.5	13.6	8.1	5.1	9.3
N of Valid	811	766	717	429	2723
N of Miss	0	0	0	0	0

Table 232: During the past 12 months, have you participated in any alcohol prevention programs or seen any alcohol prevention messages in your school or community? Yes, a media campaign addressing underage drinking and/or drinking and driving (for example, newspaper ads, posters, pamphlets, radio, TV).

Response	6	8	10	12	Total
No	89.6	87.6	85.4	92.1	88.3
Yes	10.4	12.4	14.6	7.9	11.7
N of Valid	811	766	717	429	2723
N of Miss	0	0	0	0	0

Table 233: During the past 12 months, have you participated in any alcohol prevention programs or seen any alcohol prevention messages in your school or community? No

Response	6	8	10	12	Total
No	42.3	45.8	35.8	28.0	39.3
Yes	57.7	54.2	64.2	72.0	60.7
N of Valid	811	766	717	429	2723
N of Miss	0	0	0	0	0

Table 234: How wrong do your parents feel it would be for YOU to: have one or two drinks of an alcoholic beverate nearly every day?

Response	6	8	10	12	Total
Very wrong	89.8	86.2	77.1	66.4	81.8
Wrong	7.2	10.3	15.6	19.3	12.2
A little bit wrong	1.9	2.6	4.8	10.0	4.1
Not at all wrong	1.1	0.9	2.5	4.2	1.9
N of Valid	830	767	726	429	2752
N of Miss	66	66	36	36	204

Table 235: How wrong do your parents feel it would be for YOU to: smoke tobacco?

Response	6	8	10	12	Total
Very wrong	93.0	90.3	83.3	69.4	86.0
Wrong	4.8	7.5	10.2	15.7	8.7
A little bit wrong	1.3	1.8	4.7	8.4	3.5
Not at all wrong	0.8	0.4	1.8	6.5	1.9
N of Valid	832	764	725	428	2749
N of Miss	64	69	37	37	207

Table 236: How wrong do your parents feel it would be for YOU to: smoke marijuana?

Response	6	8	10	12	Total
Very wrong	95.0	87.6	77.3	63.6	83.4
Wrong	3.4	7.1	10.0	15.4	8.0
A little bit wrong	0.7	4.2	6.9	9.3	4.7
Not at all wrong	0.8	1.1	5.8	11.7	3.9
N of Valid	828	759	722	428	2737
N of Miss	68	74	40	37	219

Table 237: How wrong do your parents feel it would be for YOU to: use prescription drugs not prescribed to you?

Response	6	8	10	12	Total
Very wrong	95.1	94.0	90.2	86.2	92.1
Wrong	3.7	4.7	7.7	9.8	6.0
A little bit wrong	0.7	0.8	1.5	2.6	1.
Not at all wrong	0.5	0.5	0.6	1.4	(
N of Valid	830	762	726	428	
N of Miss	66	71	36	37	

Table 238: How wrong do your parents feel it would be for YOU to: steal something?

Response	6	8	10	12	Total
Very wrong	90.2	86.5	84.0	84.1	86.6
Wrong	8.4	11.4	13.1	13.1	11.2
A little bit wrong	1.1	1.4	2.5	1.9	1.7
Not at all wrong	0.2	0.7	0.4	0.9	0.5
N of Valid	829	762	724	428	2743
N of Miss	67	71	38	37	213

Table 239: How wrong do your parents feel it would be for YOU to: draw graffiti, write things, or draw pictures on buildings or other property (without the owner's permission)?

Response	6	8	10	12	Total
Very wrong	90.8	82.8	82.4	78.6	84.5
Wrong	7.5	11.8	11.9	15.2	11.1
A little bit wrong	1.1	4.1	4.6	4.0	3.3
Not at all wrong	0.6	1.3	1.1	2.3	1
N of Valid	828	762	723	429	2
N of Miss	68	71	39	36	

Table 240: How wrong do your parents feel it would be for YOU to: pick a fight with someone?

Response	6	8	10	12	Total	
Very wrong	72.3	58.7	59.3	57.8	62.8	
Wrong	19.4	26.1	24.7	25.4	23.6	
A little bit wrong	6.9	12.7	13.4	11.9	11.0	
Not at all wrong	1.4	2.5	2.6	4.9	2.6	
N of Valid	829	763	722	429	2743	
N of Miss	67	70	40	36	213	

Table 241: During the past 12 months, have you talked with at least one of your parents about the dangers of underage drinking and/or drinking and driving? By parents, we mean either your biological parents, adoptive parents, stepparents, or adult guardians - whether or not they live with you.

Response	6	8	10	12	Total
No	49.6	52.2	46.5	56.0	50.5
Yes	50.4	47.8	53.5	44.0	49.5
N of Valid	794	740	710	418	2662
N of Miss	102	93	52	47	294

Table 242: The rules in my family are clear.

Response	6	8	10	12	Total
NO!	3.1	4.2	4.4	7.3	4.4
no	5.1	5.0	7.2	5.2	5.7
yes	29.5	36.1	38.0	35.3	34.5
YES!	62.3	54.7	50.4	52.2	55.4
N of Valid	816	761	722	425	2724
N of Miss	80	72	40	40	232

Table 243: People in my family have serious arguments about the same things, and often insult or yell at each other.

Response	6	8	10	12	Total	
NO!	43.6	31.6	33.3	35.9	36.3	
no	33.7	38.3	38.3	35.9	36.5	
yes	16.2	21.0	19.4	18.8	18.8	
YES!	6.5	9.2	9.0	9.4	8.4	
N of Valid	816	763	723	426	2728	
N of Miss	80	70	39	39	228	

Table 244: When I am not at home, one of my parents knows where I am and who I am with.

Response	6	8	10	12	Total	
NO!	4.4	4.3	6.3	9.2	5.6	
no	5.3	4.8	3.7	6.6	4.9	
yes	24.0	30.6	39.3	35.8	31.7	
YES!	66.4	60.2	50.6	48.5	57.7	
N of Valid	818	764	725	425	2732	
N of Miss	78	69	37	40	224	

Table 245: My family has clear rules about alcohol and drug use.

Response	6	8	10	12	Total	
NO!	3.7	4.7	5.7	8.7	5.3	
no	5.2	8.7	8.7	7.3	7.4	
yes	19.3	24.0	31.6	34.0	26.2	
YES!	71.9	62.6	54.0	50.0	61.1	
N of Valid	810	763	722	426	2721	
N of Miss	86	70	40	39	235	

Table 246: If you skipped school would you be caught by your parents?

Response	6	8	10	12	Total	
NO!	3.4	5.1	6.9	11.3	6.1	
no	3.2	7.2	9.4	14.2	7.7	
yes	20.9	30.0	33.6	32.1	28.6	
YES!	72.4	57.7	50.1	42.5	57.7	
N of Valid	812	763	724	424	2723	
N of Miss	84	70	38	41	233	

Table 247: My parents ask if I've gotten my homework done.

Response	6	8	10	12	Total	
NO!	4.4	8.0	9.4	17.9	8.8	
no	7.1	13.3	17.9	19.8	13.7	
yes	26.0	31.5	36.1	39.2	32.3	
YES!	62.5	47.2	36.6	23.1	45.2	
N of Valid	818	761	722	424	2725	
N of Miss	78	72	40	41	231	

Response	6	8	10	12	Total	
NO!	3.2	4.6	6.1	10.4	5.5	
no	4.9	6.7	8.6	10.8	7.3	
yes	23.6	30.7	32.6	35.8	29.9	
YES!	68.3	58.0	52.8	43.1	57.4	
N of Valid	817	759	725	425	2726	
N of Miss	79	74	37	40	230	

Table 248: Would your parents know if you did not come home on time?

Table 249: Do you know how to properly dispose of leftover prescription drugs?

Response	6	8	10	12	Total	
No	68.9	61.6	56.6	49.2	60.5	
Yes	31.1	38.4	43.4	50.8	39.5	
N of Valid	787	743	714	413	2657	
N of Miss	109	90	48	52	299	

Table 250: Have any of your brothers or sisters ever: drunk beer, wine or hard liquor (for example, vodka, whiskey or gin)?

Response	6	8	10	12	Total
No	78.1	59.7	47.3	38.6	58.7
Yes	17.8	34.8	46.8	54.8	35.9
I don't have any brothers or sisters	4.1	5.5	5.9	6.6	5.4
N of Valid	827	765	727	427	2746
N of Miss	69	68	35	38	210

Table 251: Have any of your brothers or sisters ever: smoked marijuana?

Response	6	8	10	12	Total
No	89.9	75.9	63.9	54.5	73.6
Yes	6.0	18.6	30.1	39.0	21.0
I don't have any brothers or sisters	4.1	5.5	6.0	6.6	5.4
N of Valid	823	760	728	426	2737
N of Miss	73	73	34	39	219

Table 252: Have any of your brothers or sisters ever: smoked cigarettes?

Response	6	8	10	12	Total		
No	83.4	69.0	62.3	52.6	69.0		
Yes	12.5	25.3	31.6	40.6	25.5		
I don't have any brothers or sisters	4.1	5.6	6.1	6.8	5.5		
N of Valid	826	762	727	426	2741		
N of Miss	70	71	35	39	215		

Table 253: Have any of your brothers or sisters ever: taken a handgun to school?

Response	6	8	10	12	Total
No	95.4	93.3	92.8	91.5	93.5
Yes	0.5	0.9	1.2	1.6	1.0
I don't have any brothers or sisters	4.1	5.8	5.9	6.8	5.5
N of Valid	825	760	724	426	2735
N of Miss	71	73	38	39	221

Table 254: Have any of your brothers or sisters ever: been suspended or expelled from school?

Response	6	8	10	12	Total		
No	80.4	73.5	71.3	69.8	74.4		
Yes	15.3	21.1	22.8	23.4	20.2		
I don't have any brothers or sisters	4.2	5.4	5.9	6.8	5.4		
N of Valid	828	759	728	427	2742		
N of Miss	68	74	34	38	214		

Table 255: Have any of your brothers or sisters ever: used e-cigarettes, e-cigars or e-hookahs (vaping)?

Response	6	8	10	12	Total
No	81.1	65.7	55.2	49.2	65.0
Yes	14.6	28.8	38.4	43.6	29.4
I don't have any brothers or sisters	4.2	5.5	6.3	7.3	5.6
N of Valid	826	763	726	427	2742
N of Miss	70	70	36	38	214

Table 256: Have any of your brothers or sisters ever: used prescription drugs not prescribed to him/her?

Response	6	8	10	12	Total
No	92.6	88.6	83.7	80.1	87.2
Yes	3.3	6.0	10.3	13.3	7.5
I don't have any brothers or sisters	4.1	5.4	5.9	6.6	5.3
N of Valid	824	761	725	427	2737
N of Miss	72	72	37	38	219

Table 257: Have you changed homes in the past year (the last 12 months)?

Response	6	8	10	12	Total
No	73.4	73.3	78.5	74.9	75.0
Yes	26.6	26.7	21.5	25.1	25.0
N of Valid	821	759	727	418	2725
N of Miss	75	74	35	47	231

Table 258: How many times have you changed homes since kindergarten?

Response	6	8	10	12	Total
Never	33.6	29.5	30.7	30.7	31.2
1 or 2 times	33.9	34.3	31.5	27.1	32.3
3 or 4 times	17.5	17.9	16.8	18.9	17.7
5 or 6 times	8.3	9.4	12.1	9.9	9.9
7 or more times	6.7	8.9	8.9	13.4	8.9
N of Valid	827	764	730	424	2745
N of Miss	69	69	32	41	211

Table 259: Have you changed schools (including changing from elementary to middle and middle to high school) in the past year?

Response	6	8	10	12	Total
No	56.2	61.1	64.4	78.7	63.2
Yes	43.8	38.9	35.6	21.3	36.8
N of Valid	821	758	720	422	2721
N of Miss	75	75	42	43	235

Table 260: How many times have you changed schools since kindergarten (including changing from elementary to middle and middle to high school)?

Response	6	8	10	12	Total	
Never	31.1	30.2	26.8	31.1	29.7	
1 or 2 times	37.7	32.5	21.4	22.6	29.6	
3 or 4 times	17.8	20.9	24.4	21.6	21.0	
5 or 6 times	8.3	8.4	19.2	14.7	12.2	
7 or more times	5.0	8.0	8.1	10.0	7.4	
N of Valid	819	762	724	421	2726	
N of Miss	77	71	38	44	230	

Table 261: Has anyone in your family ever had severe alcohol or drug problems?

Response	6	8	10	12	Total
No	66.7	56.5	52.4	49.6	57.4
Yes	33.3	43.5	47.6	50.4	42.6
N of Valid	809	761	721	421	2712
N of Miss	87	72	41	44	244

Table 262: About how many adults (over 21) have you known personally who in the past year have: used marijuana, crack, cocaine, or other drugs?

Response	6	8	10	12	Total	
0	79.7	65.5	55.7	48.9	64.6	
1	11.4	15.9	15.5	13.6	14.1	
2	3.1	6.8	9.8	12.9	7.4	
3-4	4.0	6.0	8.8	10.3	6.8	
5	1.8	5.8	10.3	14.3	7.1	
N of Valid	831	765	731	427	2754	
N of Miss	65	68	31	38	202	

Response	6	8	10	12	Total
0	88.8	80.7	73.7	67.9	79.3
1	6.6	8.8	12.7	12.4	9.7
2	1.9	5.2	5.9	7.7	4.8
3-4	1.4	2.9	4.2	4.7	3.1
5	1.2	2.4	3.4	7.3	3.
N of Valid	829	763	731	427	27
N of Miss	67	70	31	38	20

Table 263: About how many adults (over 21) have you known personally who in the past year have: sold or dealt drugs?

Table 264: About how many adults (over 21) have you known personally who in the past year have: done other things that could get them in trouble with the police, like stealing, selling stolen goods, mugging or assaulting others, etc.?

Response	6	8	10	12	Total
0	84.2	74.7	71.7	69.8	76.0
1	10.6	13.6	13.4	11.7	12.4
2	1.8	4.9	5.4	6.8	4.4
3-4	1.6	3.5	4.3	4.2	3.2
5	1.8	3.3	5.2	7.5	4.0
N of Valid	829	762	724	427	2742
N of Miss	67	71	38	38	214

Table 265: About how many adults (over 21) have you known personally who in the past year have: gotten drunk or high?

Response 6	8	10	12	Total
0 64.3	46.8	36.9	34.1	47.5
1 18.7	21.0	17.0	16.8	18.6
2 7.5	9.3	11.4	12.0	9.7
3-4 4.5	9.2	12.1	14.6	9.4
5 5.1	13.7	22.6	22.5	14.8
N of Valid 829	761	729	417	2736
N of Miss 67	72	33	48	220

Table 266: How honest were you in filling out this survey?

Response	6	8	10	12	Total	
I was very honest	84.2	79.2	77.0	73.2	79.2	
I was honest pretty much of the time	13.3	17.1	19.6	21.4	17.3	
I was honest some of the time	1.7	2.8	2.3	4.2	2.6	
I was honest once in a while	0.8	0.9	1.1	1.2	1.0	
I was not honest at all	0.0	0.0	0.0	0.0	0.0	
N of Valid	834	773	735	426	2768	
N of Miss	62	60	27	39	188	