# 2019 APNA

Arkansas Prevention Needs Assessment Survey

# Region 8 Frequency Distribution Tables

Counties: Clark, Garland, Hot Spring, Montgomery, Pike

Arkansas Department of Human Services,
Division of Aging, Adults, and Behavioral
Health Services
And
University of Arkansas at Little Rock

MidSOUTH Center for Prevention and Training

#### **Contents**

C	Contents			
1	INTRODUCTION	11		
2	PERCENTAGE TABLES	15		

### List of Frequency Distribution Tables

2	Λ	
	Age	16
3		16
4	What is your race? Black or African American	17
5	What is your race? Asian	17
6	What is your race? American Indian	17
7	What is your race? Alaska Native	17
8	What is your race? White	18
9	What is your race? Native Hawaiian or Other Pacific Islander	18
10		18
11		
		19
12		
		19
13		_
		19
14		
		20
15		
		20
16		_0
		20
17		20
		20
18		20
10		21
10		21
19		21
20		21
20		21
21		21
21		21
22		21
22		22
<b>72</b>		22
23		22
24		22
<b>24</b>		22
25		22
25		22
26		22
∠0		വാ
	people live there with you! Stepsister(s)	23
	3 4 5 6 7 8 9	Are you Hispanic or Latino? What is your race? Asian What is your race? Asian What is your race? American Indian What is your race? American Indian What is your race? Alaska Native What is your race? White What is your race? Native Hawaiian or Other Pacific Islander What is your race? Other What is your race? Other What is your race? Other What is the highest level of schooling completed by your mother or father? Think of where you live most of the time. Which of the following people live there with you? Mother Think of where you live most of the time. Which of the following people live there with you? Stepmother Think of where you live most of the time. Which of the following people live there with you? Foster Mother Think of where you live most of the time. Which of the following people live there with you? Grandmother Think of where you live most of the time. Which of the following people live there with you? Aunt Think of where you live most of the time. Which of the following people live there with you? Father Think of where you live most of the time. Which of the following people live there with you? Stepfather Think of where you live most of the time. Which of the following people live there with you? Stepfather Think of where you live most of the time. Which of the following people live there with you? Foster Father Think of where you live most of the time. Which of the following people live there with you? Grandfather Think of where you live most of the time. Which of the following people live there with you? Grandfather Think of where you live most of the time. Which of the following people live there with you? Other Adults Think of where you live most of the time. Which of the following people live there with you? Stepbrother(s) Think of where you live most of the time. Which of the following people live there with you? Stepbrother(s) Think of where you live most of the time. Which of the following people live there with you? Stepbrother(s) Think of where you live most of the time. Which of the follo

27	Think of where you live most of the time. Which of the following people live there with you? Other Children	23
28	In my school, students have lots of chances to help decide things like class activities and rules.	23
29	Teachers ask me to work on special classroom projects	23
30	My teacher(s) notices when I am doing a good job and lets me know	
	about it.	24
31	There are lots of chances for students in my school to get involved	
	in sports, clubs, and other school activities outside of class	24
32	There are lots of chances for students in my school to talk with a	
	teacher one-on-one.	24
33	I feel safe at my school	25
34	The school lets my parents know when I have done something well.	25
35	My teachers praise me when I work hard in school	25
36	Are your school grades better than the grades of most students in	
	your class?	26
37	I have lots of chances to be part of class discussions or activities	26
38	Now thinking back over the past year in school, how often did you:	
	enjoy being in school?	26
39	Now thinking back over the past year in school, how often did you:	
	hate being in school?	27
40	Now thinking back over the past year in school, how often did you:	
	try to do your best work in school?	27
41	How often do you feel that the school work you are assigned is	
	meaningful and important?	27
42	Putting them all together, what were your grades like last year?	28
43	How important do you think the things you are learning in school	20
4.4	are going to be for your later life?	28
44	During the LAST FOUR WEEKS how many whole days of school	20
4.5	have you missed because you skipped or "cut"?	28
45	What are the chances you would be seen as cool if you: smoked	20
46	cigarettes?	29
40	at school?	29
47	What are the chances you would be seen as cool if you: began	29
41	drinking alcoholic beverages regularly, that is, at least once or twice	
	a month?	29
48	What are the chances you would be seen as cool if you: defended	23
40	someone who was being bullied?	30
49	What are the chances you would be seen as cool if you: smoked	50
	marijuana?	30
50	What are the chances you would be seen as cool if you: carried a	
	handgun?	30
51	What are the chances you would be seen as cool if you: used e-	
	cigarettes, e-cigars or e-hookahs (vaping)?	31

52	What are the chances you would be seen as cool if you: bullied someone or cyber bullied someone?	31
53	Think of your four best friends (the friends you feel closest to). In the past year (12 months), how many of your best friends have:	21
54	participated in clubs, organizations or activities at school?  Think of your four best friends (the friends you feel closest to). In the past year (12 months), how many of your best friends have: smoked cigarettes?	31
55	Think of your four best friends (the friends you feel closest to). In the past year (12 months), how many of your best friends have: tried beer, wine or hard liquor (for example, vodka, whiskey, or gin)	
56	when their parents didn't know about it?	32
57	used e-cigarettes, e-cigars, or e-hookahs?	32
58	used marijuana?	33
59	getting high?	33
60	used synthetic marijuana (K2, spice) or bath salts?	33
61	used LSD, cocaine, amphetamines, or other illegal drugs? Think of your four best friends (the friends you feel closest to). In the past year (12 months), how many of your best friends have:	34
62	been bullied?	34
63	been suspended from school?	34
64	carried a handgun?	35
65	illegal drugs?	35
	regularly attended religious services?	35

66	Think of your four best friends (the friends you feel closest to). In the past year (12 months), how many of your best friends have:	
	stolen or tried to steal a motor vehicle such as a car or motorcycle?	36
67	Think of your four best friends (the friends you feel closest to). In	
	the past year (12 months), how many of your best friends have:	
	been arrested?	36
68	Think of your four best friends (the friends you feel closest to). In	
	the past year (12 months), how many of your best friends have:	26
60	dropped out of school?	36
69	the past year (12 months), how many of your best friends have:	
	been members of a gang?	37
70	How old were you when you first: smoked marijuana?	37
71	How old were you when you first: smoked a cigarette, even just a	51
	puff?	38
72	How old were you when you first: had more than a sip or two of	
	beer, wine or hard liquor (for example, vodka, whiskey, or gin)?	38
73	How old were you when you first: began drinking alcoholic beverages	
	regularly, that is, at least once or twice a month?	39
74	How old were you when you first: used Pegaramide (peg, Peggy)?	39
75	How old were you when you first: got suspended from school?	40
76	How old were you when you first: got arrested?	40
77	How old were you when you first: carried a handgun?	41
78	How old were you when you first: used e-cigarettes, e-cigars, or	
	e-hookahs (vaping)?	41
79	How old were you when you first: belonged to a gang?	42
80	How old were you when you first: used prescription drugs not pre-	40
01	scribed to you?	42
81	How wrong do you think it is for someone your age to: take a handgun to school?	43
82	How wrong do you think it is for someone your age to: steal anything?	43 43
83	How wrong do you think it is for someone your age to: stear anything:	43
03	with someone?	43
84	How wrong do you think it is for someone your age to: attack	.5
•	someone with the idea of seriously hurting them?	44
85	How wrong do you think it is for someone your age to: stay away	
	from school all day when their parents think they are at school?	44
86	How wrong do you think it is for someone your age to: drink beer,	
	wine or hard liquor (for example, vodka, whiskey, or gin) regularly? .	44
87	How wrong do you think it is for someone your age to: smoke	
	cigarettes?	45
88	How wrong do you think it is for someone your age to: smoke	
	marijuana?	45

89	How wrong do you think it is for someone your age to: use prescription drugs or non-prescription drugs for the purpose of getting	
	high?	45
90	How wrong do you think it is for someone your age to: use synthetic marijuana (K2, spice) or bath salts?	46
91	How wrong do you think it is for someone your age to: use LSD,	
_	cocaine, amphetamines or another illegal drug?	46
92	How wrong do you think it is for someone your age to: use e-	
32	cigarettes, e-cigars or e-hookahs (vaping)?	46
93	At school during the past 12 months, did you receive help from the	70
33	resource teacher, speech therapist or other special education teacher?	47
94	How many times in the past year (12 months) have you: been	71
<b>J</b> 4	suspended from school?	47
95	How many times in the past year (12 months) have you: carried a	71
33	handgun?	47
96	How many times in the past year (12 months) have you: sold illegal	71
90	drugs?	48
97	How many times in the past year (12 months) have you: stolen or	70
31	tried to steal a motor vehicle such as a car or motorcycle?	48
98	How many times in the past year (12 months) have you: participated	10
30	in clubs, organizations or activities at school?	48
99	How many times in the past year (12 months) have you: been arrested?	49
100	How many times in the past year (12 months) have you: attacked	
	someone with the idea of seriously hurting them?	49
101	How many times in the past year (12 months) have you: been drunk	
	or high at school?	49
102	How many times in the past year (12 months) have you: taken a	
	handgun to school?	50
103	How many times in the past year (12 months) have you: used e-	
	cigarettes, e-cigars, or e-hookahs (vaping)?	50
104	Are you currently on probation, or assigned a probation officer with	
	Juvenile Court?	50
105	Have you ever belonged to a gang?	51
106	If you have ever belonged to a gang, did that gang have a name?	51
107	You are at a party at someone's house, and one of your friends offers	
	you a drink containing alcohol. What would you say or do?	51
108	How often do you attend religious services or activities?	52
109	· · · · · · · · · · · · · · · · · · ·	52
110	It is important to think before you act	52
111	Sometimes I think that life is not worth it	53
112	At times I think I am no good at all	53
113	All in all, I am inclined to think that I am a failure	53
114	In the past year, have you felt depressed or sad MOST days, even	
	if you felt okay sometimes?	54
115	It is all right to beat up people if they start the fight	54

116	I think it is okay to take something without asking if you can get away with it.	54
117	Where do you get the most information about living a drug and alcohol free life? Parents/guardians	55
118	Where do you get the most information about living a drug and alcohol free life? Friends	55
119	Where do you get the most information about living a drug and alcohol free life? Family members	55
120	Where do you get the most information about living a drug and alcohol free life? School	56
121	Where do you get the most information about living a drug and alcohol free life? Internet	56
122	Where do you get the most information about living a drug and alcohol free life? TV	56
123	Where do you get the most information about living a drug and alcohol free life? Social media	57
124	How much do you think people risk harming themselves (physically or in other ways) if they: smoked one or more packs of cigarettes	01
125	per day?	57
126	or in other ways) if they: try marijuana once or twice?  How much do you think people risk harming themselves (physically	57
127	or in other ways) if they: smoke marijuana once or twice a week?  How much do you think people risk harming themselves (physically	58
121	or in other ways) if they: take one or two drinks of an alcoholic beverage (beer, wine, liquor) nearly every day?	58
128	How much do you think people risk harming themselves (physically or in other ways) if they: have five or more drinks of an alcoholic	F0
129	beverage once or twice a weekend?	58
130	scribed to them?	59
131	or in other ways) if they: use non-prescription drugs to get high? How much do you think people risk harming themselves (physically	59
	or in other ways) if they: use e-cigarettes, e-cigars, or e-hookahs?	59
132	Have you ever used smokeless tobacco (chew, snuff, plug, dipping tobacco, or chewing tobacco)?	60
133	How often have you used smokeless tobacco during the past 30 days?	60
134	Have you ever smoked cigarettes?	60
135	How frequently have you smoked cigarettes during the past 30 days?	61
136	Which statement best describes rules about smoking inside your home or your family cars?	61
137	Have you ever used e-cigarettes, e-cigars, or e-hookahs (vaping)?	61

138	How frequently have you used e-cigarettes, e-cigars, or e-hookahs (vaping)?	62
139	( , 9)	02
	the dangers of tobacco use?	62
140	activities to discourage people your age from using cigarettes, chew-	
141	ing tobacco, snuff, dip or cigars, e-cigarettes, e-cigars, or e-hookahs?  Think back over the last two weeks. How many times have you had	62
	five or more alcoholic drinks in a row?	63
142	Puring the past 30 days, how many times did you ride in a car or other vehicle driven by someone who had been drinking alcohol or using drugs to get high?	63
143	During the past 30 days, how many times did you drive a car or other vehicle when you had been drinking alcohol or using drugs to	
	get high?	63
144	did you usually drink it?	64
145	of an alcoholic beverage nearly every day?	64
146	wine or hard liquor) to drink in your lifetime - more than just a few	<i>C</i> 4
147	sips?	64
	alcoholic beverage during the past 30 days?	65
148	hashish (hash, hash oil) in your lifetime?	65
149	On how many occasions have you used marijuana (grass, pot) or hashish (hash, hash oil) during the past 30 days?	65
150	On how many occasions have you used LSD or other psychedelics in your lifetime?	66
151		66
152		66
153		67
154	On how many occasions have you sniffed glue, breathed the contents of an aerosol spray can, or inhaled other gases or sprays, in order to	
155	get high in your lifetime?  On how many occasions have you sniffed glue, breathed the contents of an aerosol spray can, or inhaled other gases or sprays, in order to	67
156	get high during the past 30 days?	67
100	etc.) in your lifetime?	68

157	On how many occasions have you used Pegaramide (peg, Peggy, etc.) during the past 30 days?	68
158	On how many occasions have you used synthetic marijuana (K2,	00
	spice) in your lifetime?	68
159	On how many occasions have you used synthetic marijuana (K2, spice) during the past 30 days?	69
160	On how many occasions have you used methamphetamines (meth, speed, crank, crystal meth) in your lifetime?	69
161	On how many occasions have you used methamphetamines (meth, speed, crank, crystal meth) in the past 30 days?	69
162	On how many occasions have you used other chemical products (bath salts, plant food, etc.) in your lifetime?	70
163	On how many occasions have you used other chemical products (bath salts, plant food, etc.) during the past 30 days?	70
164	On how many occasions have you used heroin or other opiates in	
165	your lifetime?	70
166	the past 30 days?	71
167	in your lifetime?  On how many occasions have you used MDMA ('X', 'E', or ecstasy)	71
168	during the past 30 days?  On how many occasions have you taken prescription drugs (such as Valium, Xanax, Ritalin, Adderall, OxyContin, Tramadol, or sleeping	71
169	pills) not prescribed to you in your lifetime?  On how many occasions have you taken prescription drugs (such as Valium, Xanax, Ritalin, Adderall, OxyContin, Tramadol, or sleeping	72
170	pills) not prescribed to you during the past 30 days? On how many occasions have you taken non-prescription medicines such as diet pills (for example, Dietac, Dexatrim or Prolamine),	72
	stay-awake pills (for example No-Doz, Vivarin, or Wake), or cough or cold medicines (robos, DXM, etc.) to get high in your lifetime?	72
171	On how many occasions have you taken non-prescription medicines such as diet pills (for example, Dietac, Dexatrim or Prolamine), stay-awake pills (for example No-Doz, Vivarin, or Wake), or cough or cold medicines (robos, DXM, etc.) to get high during the past	
172	30 days?	73
173	drinking alcoholic beverages during the past 30 days? On how many occasions have you drunk flavored alcoholic beverages competings called 'alcohole' (like Mike's Hard Lemonade)	73
174	erages, sometimes called 'alcopops' (like Mike's Hard Lemonade, Smirnoff Ice, Bacardi Breezers, etc.) in your lifetime? On how many occasions have you drunk flavored alcoholic bev-	73
114	erages, sometimes called 'alcopops' (like Mike's Hard Lemonade, Smirnoff Ice, Bacardi Breezers, etc.) during the past 30 days?	74

175	If you smoked cigarettes (not just a puff or drag) in the past year, how did you usually get them?	. 74
176	If you used e-cigarettes, e-cigars, or e-hookahs (not just a puff or drag) in the past year, how did you usually get them? - I did not	
177	use e-cigarettes, e-cigars, or e-hookahs in the past year	. 75
	them in a store such as a convenience store, supermarket, discount store, or gas station	. 75
178	If you used e-cigarettes, e-cigars, or e-hookahs (not just a puff or drag) in the past year, how did you usually get them? - I got them on the Internet	. 75
179	If you used e-cigarettes, e-cigars, or e-hookahs (not just a puff or drag) in the past year, how did you usually get them? - I got them	75
180	at a store that sells electronic cigarettes, such as a "vape shop" If you used e-cigarettes, e-cigars, or e-hookahs (not just a puff or drag) in the past year, how did you usually get them? - I got them	. 75
181	from a family member	. 76
182	from a friend	. 76
183	got them for me	. 76
184	drag) in the past year, how did you usually get them? - I took them from a store or shop	. 76
185	drag) in the past year, how did you usually get them? - I got them some other way	. 77
	past year, how did you usually get it? - I did not use marijuana (grass, pot) in the past year	. 77
186	If you used marijuana (grass, pot) (not just a puff or drag) in the past year, how did you usually get it? - I bought it myself	. 77
187	If you used marijuana (grass, pot) (not just a puff or drag) in the past year, how did you usually get it? - I got it from someone at school	. 77
188	If you used marijuana (grass, pot) (not just a puff or drag) in the past year, how did you usually get it? - I got it from someone with	
189	a medical marijuana card	. 78
	sister	. 78

190	If you used marijuana (grass, pot) (not just a puff or drag) in the	
	past year, how did you usually get it? - I got it from another relative	78
191	If you used marijuana (grass, pot) (not just a puff or drag) in the	
	past year, how did you usually get it? - Other	78
192	If you drank alcohol (not just a sip or taste) in the past year, how	
	did you usually get it?	79
193	If you used prescription drugs or over the counter drugs without a	
	doctor telling you to use it or for the purpose of getting high, where	
104	did you get these drugs? - Did not use	79
194	If you used prescription drugs or over the counter drugs without a	
	doctor telling you to use it or for the purpose of getting high, where	00
105	did you get these drugs? - Bought or took from store or shop	80
195	If you used prescription drugs or over the counter drugs without a	
	doctor telling you to use it or for the purpose of getting high, where	00
106	did you get these drugs? - Got from parents with permission	80
196	If you used prescription drugs or over the counter drugs without a doctor telling you to use it or for the purpose of getting high, where	
	did you get these drugs? - Got from home without permission	80
197	If you used prescription drugs or over the counter drugs without a	00
191	doctor telling you to use it or for the purpose of getting high, where	
	did you get these drugs? - Got from relative with permission	80
198	If you used prescription drugs or over the counter drugs without a	00
130	doctor telling you to use it or for the purpose of getting high, where	
	did you get these drugs? - Got from relative without permission	81
199	If you used prescription drugs or over the counter drugs without a	
	doctor telling you to use it or for the purpose of getting high, where	
	did you get these drugs? - Got from friend's home with permission .	81
200	If you used prescription drugs or over the counter drugs without a	
	doctor telling you to use it or for the purpose of getting high, where	
	did you get these drugs? - Got from friend's home without permission	81
201	If you used prescription drugs or over the counter drugs without a	
	doctor telling you to use it or for the purpose of getting high, where	
	did you get these drugs? - Got from friend at school	81
202	If you used prescription drugs or over the counter drugs without a	
	doctor telling you to use it or for the purpose of getting high, where	
000	did you get these drugs? - Got from friend at party	82
203	If you used prescription drugs or over the counter drugs without a	
	doctor telling you to use it or for the purpose of getting high, where	00
204	did you get these drugs? - Got from friend, elsewhere	82
204	If you used prescription drugs or over the counter drugs without a	
	doctor telling you to use it or for the purpose of getting high, where did you get these drugs? - Got from internet sale	82
205	During the last month, about how many marijuana cigarettes, or	02
200	the equivalent, did you smoke a day, on the average?	83
	the equivalent, and you smoke a day, on the average:	00

206	How wrong do your friends feel it would be for YOU to: have one or two drinks of an alcoholic beverage nearly every day?	. 83
207	How wrong do your friends feel it would be for YOU to: smoke	. 03
	tobacco?	. 83
208	How wrong do your friends feel it would be for YOU to: smoke	
200	marijuana?	. 84
209	How wrong do your friends feel it would be for YOU to: use prescription drugs not prescribed to you?	. 84
210	How wrong would most adults (over 21) in your neighborhood think	. 04
	it is for kids your age: to use marijuana?	. 84
211	How wrong would most adults (over 21) in your neighborhood think	
	it is for kids your age: to drink alcohol?	. 85
212	How wrong would most adults (over 21) in your neighborhood think	
212	it is for kids your age: to smoke cigarettes?	. 85
213	How much do each of the following statements describe your neighborhood? crime and/or drug selling	. 85
214	How much do each of the following statements describe your neigh-	. 03
	borhood? fights	. 86
215	How much do each of the following statements describe your neigh-	
	borhood? lots of empty or abandoned buildings	. 86
216	How much do each of the following statements describe your neigh-	
017	borhood? lots of graffiti	
217	I feel safe in my neighborhood	. 87
218	caught by the police?	. 87
219	If a kid drank some beer, wine or hard liquor (for example, vodka,	. 01
	whiskey, or gin) in your neighborhood would he or she be caught by	
	the police?	. 87
220	If a kid carried a handgun in your neighborhood would he or she be	
001	caught by the police?	. 88
221	If you wanted to get some cigarettes, how easy would it be for you to get some?	. 88
222	If you wanted to get some beer, wine or hard liquor (for example,	. 00
	vodka, whiskey, or gin), how easy would it be for you to get some?	. 88
223	If you wanted to get a drug like cocaine, LSD, or amphetamines,	
	how easy would it be for you to get some?	. 89
224	If you wanted to get a handgun, how easy would it be for you to	
225	get one?	. 89
225	If you wanted to get some marijuana, how easy would it be for you to get some?	. 89
226	If you wanted to get prescription drugs for the purpose of getting	. 09
220	high, how easy would it be for you to get some?	. 90
227	If you wanted to get synthetic marijuana such as K2 or chemical	
	products such as bath salts to get high, how easy would it be for	
	you to get some?	. 90

228	If you wanted to get steroids to use or to enhance athletic performance, how easy would it be for you to get some?	90
229	If you wanted to get e-cigarettes, e-cigars, or e-hookahs, how easy	
230	would it be for you to get some?	91
231	prevention programs or seen any alcohol prevention messages in your school or community? Yes, a school-based program focused on preventing underage drinking and/or drinking and driving During the past 12 months, have you participated in any alcohol prevention programs or seen any alcohol prevention messages in your school or community? Yes, a community-based program focused	91
232	on preventing underage drinking and/or drinking and driving (for example, through your church or temple or through youth groups like Boys and Girls Club or 4-H).  During the past 12 months, have you participated in any alcohol prevention programs or seen any alcohol prevention messages in your school or community? Yes, a media campaign addressing underage	91
233	drinking and/or drinking and driving (for example, newspaper ads, posters, pamphlets, radio, TV)	92
	prevention programs or seen any alcohol prevention messages in your school or community? No	92
234	or two drinks of an alcoholic beverate nearly every day?	92
235	How wrong do your parents feel it would be for YOU to: smoke tobacco?	92
236	How wrong do your parents feel it would be for YOU to: smoke marijuana?	93
237	How wrong do your parents feel it would be for YOU to: use prescription drugs not prescribed to you?	93
238	How wrong do your parents feel it would be for YOU to: steal something?	93
239	How wrong do your parents feel it would be for YOU to: draw graffiti, write things, or draw pictures on buildings or other property (without the owner's permission)?	
240	How wrong do your parents feel it would be for YOU to: pick a	
241	fight with someone?	94
242	they live with you	94
<ul><li>242</li><li>243</li></ul>	The rules in my family are clear.  People in my family have serious arguments about the same things,	95
	and often insult or yell at each other	95

244	When I am not at home, one of my parents knows where I am and	
	who I am with.	95
245	My family has clear rules about alcohol and drug use	96
246	If you skipped school would you be caught by your parents?	96
247	My parents ask if I've gotten my homework done	96
248	Would your parents know if you did not come home on time?	97
249	Do you know how to properly dispose of leftover prescription drugs?	97
250	Have any of your brothers or sisters ever: drunk beer, wine or hard	
	liquor (for example, vodka, whiskey or gin)?	97
251	Have any of your brothers or sisters ever: smoked marijuana?	97
252	Have any of your brothers or sisters ever: smoked cigarettes?	98
253	Have any of your brothers or sisters ever: taken a handgun to school?	98
254	Have any of your brothers or sisters ever: been suspended or expelled	
	from school?	98
255	Have any of your brothers or sisters ever: used e-cigarettes, e-cigars	
	or e-hookahs (vaping)?	98
256	Have any of your brothers or sisters ever: used prescription drugs	
	not prescribed to him/her?	99
257	Have you changed homes in the past year (the last 12 months)?	99
258	How many times have you changed homes since kindergarten?	99
259	Have you changed schools (including changing from elementary to	
	middle and middle to high school) in the past year?	99
260	How many times have you changed schools since kindergarten (in-	
	cluding changing from elementary to middle and middle to high	
	school)?	.00
261	Has anyone in your family ever had severe alcohol or drug problems? 1	.00
262	About how many adults (over 21) have you known personally who	
	in the past year have: used marijuana, crack, cocaine, or other drugs?1	.00
263	About how many adults (over 21) have you known personally who	
	in the past year have: sold or dealt drugs?	.01
264	About how many adults (over 21) have you known personally who	
	in the past year have: done other things that could get them in	
	trouble with the police, like stealing, selling stolen goods, mugging	
		01
265	About how many adults (over 21) have you known personally who	
	in the past year have: gotten drunk or high?	01
266	How honest were you in filling out this survey?	.02

## List of Figures

1	Grade Chart .															12
2	Gender Chart															13
3	Age Chart															14

#### 1 INTRODUCTION

This report was generated from data collected on the 2019 Arkansas Prevention Needs Assessment Student Survey. This report contains basic frequency tables of all data collected and graphs on the selected demographic variables of grade, gender and age.

Questions regarding the information found in this report can be directed to:

#### International Survey Associates dba Pride Surveys

Mr. Jay Gleaton 2140 Newmarket Parkway Suite 116 Marietta, GA 30067

Telephone: (800) 279-6361 Fax: (770) 726-9327

Website: http://www.pridesurveys.com

## **Grade Chart**

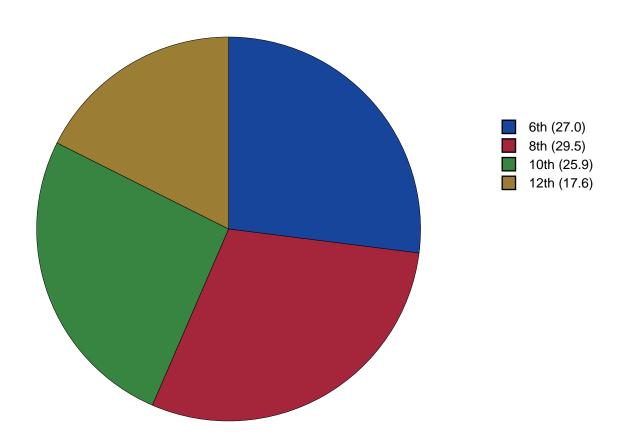


Figure 1: Grade Chart

## **Gender Chart**

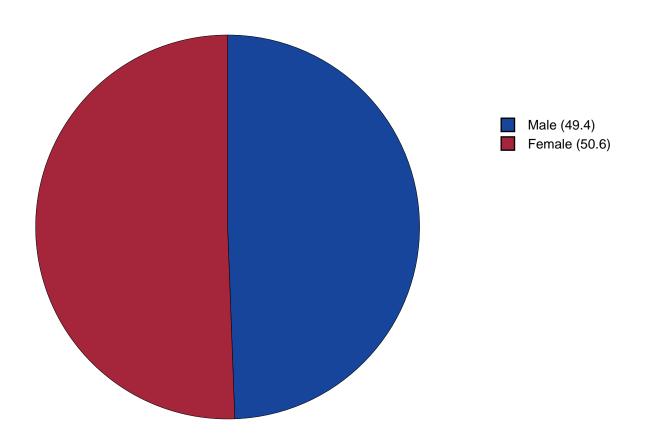


Figure 2: Gender Chart

## Age Chart

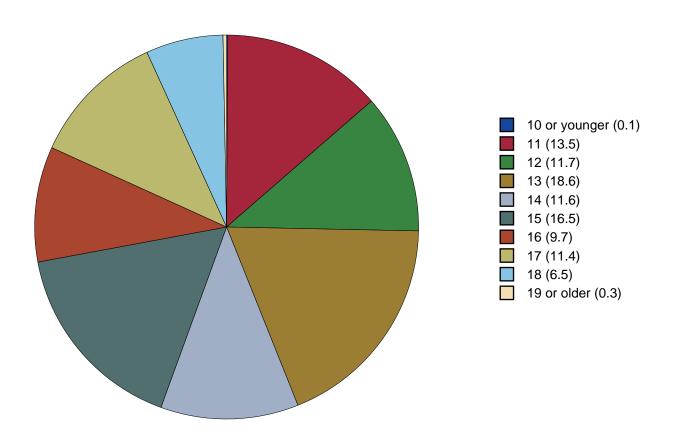


Figure 3: Age Chart

#### 2 PERCENTAGE TABLES

The following tables contain frequency distribution detailing how your students responded to each question on the survey. The tables appear in the same order as the questions on the survey. The tables include breakdowns by grade level as well as overall percentages. The *N* of *Valid* row is a frequency count of the number of valid responses to each question for each grade and overall. The *N* of *Miss* row is a frequency count of the number of invalid(marked more than one response) or missing (i.e. did not respond) responses to each question for each grade and overall.

For the questions that allowed more than one response (i.e. race, live with, etc.) each response becomes a separate table. If a student did not mark the response, that was counted as a NO response, and if they did mark the response, that was counted as a YES response. Since a non response is a valid response for these questions, the *N of Miss* will always be zero for these questions.

Table 1: Gender

Response	6	8	10	12	Total	
Male	50.3	48.6	49.6	49.1	49.4	
Female	49.7	51.4	50.4	50.9	50.6	
N of Valid	1178	1281	1104	742	4305	
N of Miss	36	48	63	52	199	

Table 2: Age

Response	6	8	10	12	Total	
10 or younger	0.5	0.0	0.0	0.0	0.1	
11 5	50.1	0.0	0.0	0.0	13.5	
12 4	13.0	0.4	0.0	0.0	11.7	
13	6.4	57.3	0.1	0.0	18.6	
14	0.1	39.0	0.2	0.0	11.6	
15	0.0	3.2	60.1	0.0	16.5	
16	0.0	0.2	37.2	0.3	9.7	
17	0.0	0.0	2.5	61.0	11.4	
18	0.0	0.0	0.0	36.9	6.5	
19 or older	0.0	0.0	0.0	1.9	0.3	
N of Valid	208	1323	1160	792	4483	
N of Miss	6	6	7	2	21	

Table 3: Are you Hispanic or Latino?

Response	6	8	10	12	Total	
No	86.4	82.7	85.9	85.8	85.1	
Yes	13.6	17.3	14.1	14.2	14.9	
N of Valid	1170	1304	1152	784	4410	
N of Miss	44	25	15	10	94	

Table 4: What is your race? Black or African American

Response	6	8	10	12	Total			
No	78.2	84.2	85.8	87.6	83.6			ĺ
Yes	21.8	15.8	14.2	12.4	16.4			
N of Valid	1192	1307	1149	777	4425			
N of Miss	0	0	0	0	0			

Table 5: What is your race? Asian

Response	6	8	10	12	Total
No	98.6	97.8	97.6	97.7	97.9
Yes	1.4	2.2	2.4	2.3	2.1
N of Valid	1192	1307	1149	777	4425
N of Miss	0	0	0	0	0

Table 6: What is your race? American Indian

Response	6	8	10	12	Total	
No	93.2	93.0	94.6	97.0	94.2	
Yes	6.8	7.0	5.4	3.0	5.8	
N of Valid	1192	1307	1149	777	4425	
N of Miss	0	0	0	0	0	

Table 7: What is your race? Alaska Native

Response	6	8	10	12	Total	
No	99.9	99.3	99.5	99.7	99.6	
Yes	0.1	0.7	0.5	0.3	0.4	
N of Valid	1192	1307	1149	777	4425	
N of Miss	0	0	0	0	0	

Table 8: What is your race? White

Response	6	8	10	12	Total	
No	29.6	23.1	18.0	16.2	22.3	
Yes	70.4	76.9	82.0	83.8	77.7	
N of Valid	1192	1307	1149	777	4425	
N of Miss	0	0	0	0	0	

Table 9: What is your race? Native Hawaiian or Other Pacific Islander

Response	6	8	10	12	Total	
No	99.1	98.7	99.1	99.1	99.0	
Yes	0.9	1.3	0.9	0.9	1.0	
N of Valid	1192	1307	1149	777	4425	
N of Miss	0	0	0	0	0	

Table 10: What is your race? Other

Response	6	8	10	12	Total	
No	84.1	84.4	91.3	92.3	87.5	
Yes	15.9	15.6	8.7	7.7	12.5	
N of Valid	1192	1307	1149	777	4425	
N of Miss	0	0	0	0	0	

Table 11: What is the highest level of schooling completed by your mother or father?

Response	6	8	10	12	Total
Completed grade school or less	2.8	3.0	1.1	2.7	2.4
Some high school	3.8	4.7	12.2	16.6	8.5
Completed high school	8.7	12.8	15.9	19.2	13.7
Some college	11.5	12.7	15.2	17.2	13.8
Completed college	20.3	26.7	29.8	24.6	25.4
Graduate or professional school after col-	8.4	13.2	10.4	11.5	10.9
lege					
Don't know	41.5	25.3	13.4	6.6	23.2
Does not apply	3.0	1.6	1.9	1.6	2.1
N of Valid	1184	1320	1160	790	4454
N of Miss	30	9	7	4	50

Table 12: Think of where you live most of the time. Which of the following people live there with you? Mother

Response	6	8	10	12	Total	
No	15.5	14.6	19.5	19.6	17.0	
Yes	84.5	85.4	80.5	80.4	83.0	
N of Valid	1204	1323	1164	789	4480	
N of Miss	0	0	0	0	0	

Table 13: Think of where you live most of the time. Which of the following people live there with you? Stepmother

Response	6	8	10	12	Total	
No	92.4	93.3	93.0	91.3	92.6	
Yes	7.6	6.7	7.0	8.7	7.4	
N of Valid	1204	1323	1164	789	4480	
N of Miss	0	0	0	0	0	

Table 14: Think of where you live most of the time. Which of the following people live there with you? Foster Mother

Response	6	8	10	12	Total
No	99.2	99.4	99.1	99.5	99.3
Yes	0.8	0.6	0.9	0.5	0.7
N of Valid	1204	1323	1164	789	4480
N of Miss	0	0	0	0	0

Table 15: Think of where you live most of the time. Which of the following people live there with you? Grandmother

Response	6	8	10	12	Total	
No	83.7	85.0	87.2	90.7	86.2	
Yes	16.3	15.0	12.8	9.3	13.8	
N of Valid	1204	1323	1164	789	4480	
N of Miss	0	0	0	0	0	

Table 16: Think of where you live most of the time. Which of the following people live there with you? Aunt

Response 6	8	10	12	Total
No 93.3	95.0	97.0	97.6	95.5
Yes 6.7	5.0	3.0	2.4	4.5
N of Valid 1204	1323	1164	789	4480
N of Miss 0	0	0	0	0

Table 17: Think of where you live most of the time. Which of the following people live there with you? Father

Response	6	8	10	12	Total	
No	41.6	43.2	44.2	45.5	43.5	
Yes	58.4	56.8	55.8	54.5	56.5	
N of Valid	1204	1323	1164	789	4480	
N of Miss	0	0	0	0	0	

Table 18: Think of where you live most of the time. Which of the following people live there with you? Stepfather

Response	6	8	10	12	Total	
No	81.5	82.2	83.8	83.1	82.6	
Yes	18.5	17.8	16.2	16.9	17.4	
N of Valid	1204	1323	1164	789	4480	
N of Miss	0	0	0	0	0	

Table 19: Think of where you live most of the time. Which of the following people live there with you? Foster Father

Response	6	8	10	12	Total	
No	99.3	99.4	99.4	99.6	99.4	
Yes	0.7	0.6	0.6	0.4	0.6	
N of Valid	1204	1323	1164	789	4480	
N of Miss	0	0	0	0	0	

Table 20: Think of where you live most of the time. Which of the following people live there with you? Grandfather

Response 6	8	10	12	Total	
No 90.4	90.4	93.2	95.2	92.0	
Yes 9.6	9.6	6.8	4.8	8.0	
N of Valid 1204	1323	1164	789	4480	
N of Miss 0	0	0	0	0	

Table 21: Think of where you live most of the time. Which of the following people live there with you? Uncle

Response	6	8	10	12	Total
No	93.6	95.5	96.7	98.5	95.8
Yes	6.4	4.5	3.3	1.5	4.2
N of Valid	1204	1323	1164	789	4480
N of Miss	0	0	0	0	0

Table 22: Think of where you live most of the time. Which of the following people live there with you? Other Adults

Response	6	8	10	12	Total
No	97.2	97.6	97.4	95.7	97.1
Yes	2.8	2.4	2.6	4.3	2.9
N of Valid	1204	1323	1164	789	4480
N of Miss	0	0	0	0	0

Table 23: Think of where you live most of the time. Which of the following people live there with you? Brother(s)

Response	6	8	10	12	Total	
No	51.5	52.5	58.4	60.6	55.2	
Yes	48.5	47.5	41.6	39.4	44.8	
N of Valid	1204	1323	1164	789	4480	
N of Miss	0	0	0	0	0	

Table 24: Think of where you live most of the time. Which of the following people live there with you? Stepbrother(s)

Response	6	8	10	12	Total	
No	93.4	94.8	93.6	95.1	94.2	
Yes	6.6	5.2	6.4	4.9	5.8	
N of Valid	1204	1323	1164	789	4480	
N of Miss	0	0	0	0	0	

Table 25: Think of where you live most of the time. Which of the following people live there with you? Sister(s)

Response	6	8	10	12	Total	
No	55.7	56.4	59.3	67.0	58.8	
Yes	44.3	43.6	40.7	33.0	41.2	
N of Valid	1204	1323	1164	789	4480	
N of Miss	0	0	0	0	0	

Table 26: Think of where you live most of the time. Which of the following people live there with you? Stepsister(s)

Response	6	8	10	12	Total
No	92.9	93.9	95.0	95.4	94.2
Yes	7.1	6.1	5.0	4.6	5.8
N of Valid	1204	1323	1164	789	4480
N of Miss	0	0	0	0	0

Table 27: Think of where you live most of the time. Which of the following people live there with you? Other Children

Response	6	8	10	12	Total
No	94.1	95.8	95.0	95.3	95.1
Yes	5.9	4.2	5.0	4.7	4.9
N of Valid	1204	1323	1164	789	4480
N of Miss	0	0	0	0	0

Table 28: In my school, students have lots of chances to help decide things like class activities and rules.

Response	6	8	10	12	Total
NO!	13.0	9.6	14.0	18.6	13.3
no	34.0	37.3	35.4	35.1	35.5
yes	46.4	46.1	43.6	39.7	44.4
YES!	6.6	7.0	7.0	6.6	6.8
N of Valid	1188	1296	1148	774	4406
N of Miss	26	33	19	20	98

Table 29: Teachers ask me to work on special classroom projects.

Response	6	8	10	12	Total	
NO!	8.6	9.7	10.5	12.7	10.1	
no	39.1	42.8	46.4	38.3	42.0	
yes	41.5	40.2	36.9	42.6	40.1	
YES!	10.8	7.3	6.2	6.5	7.8	
N of Valid	1170	1272	1131	773	4346	
N of Miss	44	57	36	21	158	

Table 30: My teacher(s) notices when I am doing a good job and lets me know about it.

Response	6	8	10	12	Total	
NO!	5.2	6.8	10.0	13.4	8.4	
no	17.2	25.3	31.9	29.6	25.6	
yes	50.4	51.3	46.7	46.5	49.0	
YES!	27.2	16.5	11.3	10.5	17.0	
N of Valid	1148	1263	1121	761	4293	
N of Miss	66	66	46	33	211	

Table 31: There are lots of chances for students in my school to get involved in sports, clubs, and other school activities outside of class.

Response	6	8	10	12	Total	
NO!	2.1	1.4	1.4	3.1	1.9	
no	7.7	5.8	5.2	5.7	6.2	
yes	40.2	39.8	42.8	48.8	42.3	
YES!	49.9	53.0	50.6	42.4	49.6	
N of Valid	1176	1286	1137	772	4371	
N of Miss	38	43	30	22	133	

Table 32: There are lots of chances for students in my school to talk with a teacher one-on-one.

Response	6	8	10	12	Total	
NO!	4.4	3.5	5.0	6.4	4.6	
no	16.2	20.2	24.3	21.5	20.4	
yes	46.0	53.5	53.4	53.1	51.4	
YES!	33.5	22.8	17.3	19.1	23.6	
N of Valid	1192	1287	1142	769	4390	
N of Miss	22	42	25	25	114	

Table 33: I feel safe at my school.

Response	6	8	10	12	Total	
NO!	5.8	5.9	10.2	8.8	7.5	
no 1	10.7	16.4	21.0	18.6	16.4	
yes 4	45.8	54.2	54.8	54.5	52.2	
YES! 3	37.8	23.5	14.0	18.1	23.9	
N of Valid	.178	1280	1138	770	4366	
N of Miss	36	49	29	24	138	

Table 34: The school lets my parents know when I have done something well.

Response	6	8	10	12	Total	
NO!	11.3	18.9	27.0	30.0	20.9	
no	33.6	41.4	46.3	44.5	41.1	
yes	38.9	32.2	21.6	20.9	29.3	
YES!	16.1	7.6	5.1	4.7	8.7	
N of Valid	1174	1278	1128	767	4347	
N of Miss	40	51	39	27	157	

Table 35: My teachers praise me when I work hard in school.

Response	6	8	10	12	Total	
NO!	14.1	14.7	18.0	20.9	16.5	
no	32.6	42.2	45.0	40.3	40.0	
yes	41.4	36.5	31.5	32.8	35.8	
YES!	11.9	6.6	5.5	6.1	7.6	
N of Valid	1155	1271	1136	772	4334	
N of Miss	59	58	31	22	170	

Table 36: Are your school grades better than the grades of most students in your class?

Response	6	8	10	12	Total	
NO!	7.7	7.6	7.8	4.9	7.2	
no 3	30.8	32.1	28.3	27.8	30.0	
yes	46.3	45.9	48.9	50.2	47.6	
YES!	15.2	14.4	15.1	17.0	15.2	
N of Valid 1	1148	1273	1135	769	4325	
N of Miss	66	56	32	25	179	

Table 37: I have lots of chances to be part of class discussions or activities.

Response	6	8	10	12	Total	
NO!	5.5	2.3	4.0	4.0	3.9	
no	14.0	15.9	16.9	17.0	15.8	
yes	51.5	60.5	63.1	61.1	58.9	
YES!	29.0	21.3	16.0	17.9	21.4	
N of Valid	1179	1279	1145	766	4369	
N of Miss	35	50	22	28	135	

Table 38: Now thinking back over the past year in school, how often did you: enjoy being in school?

Response	6	8	10	12	Total	
Never	8.3	8.3	11.9	12.7	10.0	
Seldom	13.2	16.5	20.7	21.5	17.6	
Sometimes	34.2	39.1	41.1	38.1	38.1	
Often	23.7	25.7	19.4	22.2	22.9	
Almost always	20.5	10.4	7.0	5.6	11.4	
N of Valid	1186	1294	1147	772	4399	
N of Miss	28	35	20	22	105	

Table 39: Now thinking back over the past year in school, how often did you: hate being in school?

Response	6	8	10	12	Total	
Never	11.1	4.5	3.7	3.1	5.8	
Seldom	28.2	23.8	16.7	15.8	21.8	
Sometimes	29.8	36.5	38.5	38.5	35.5	
Often	16.2	21.5	23.1	26.3	21.3	
Almost always	14.7	13.8	18.0	16.3	15.6	
N of Valid	1176	1280	1135	767	4358	
N of Miss	38	49	32	27	146	

Table 40: Now thinking back over the past year in school, how often did you: try to do your best work in school?

Response	6	8	10	12	Total	
Never	0.6	0.5	1.0	1.0	0.8	
Seldom	1.4	2.3	3.8	3.5	2.6	
Sometimes	7.8	12.6	17.7	19.3	13.8	
Often	21.1	31.4	32.7	37.5	30.0	
Almost always	69.2	53.2	44.8	38.7	52.7	
N of Valid	1178	1284	1144	768	4374	
N of Miss	36	45	23	26	130	

Table 41: How often do you feel that the school work you are assigned is meaningful and important?

Response	6	8	10	12	Total	
Never	3.6	5.8	9.4	8.4	6.6	
Seldom	10.8	21.4	27.8	30.4	21.8	
Sometimes	27.2	38.8	36.5	43.5	35.9	
Often	31.0	22.7	20.1	14.9	22.9	
Almost always	27.4	11.3	6.1	2.9	12.9	
N of Valid	1194	1292	1139	771	4396	
N of Miss	20	37	28	23	108	

Table 42: Putting them all together, what were your grades like last year?

Response	6	8	10	12	Total	
Mostly F's	1.3	0.8	1.1	0.1	0.9	
Mostly D's	2.2	2.7	3.5	1.4	2.6	
Mostly C's	9.0	13.3	17.3	16.6	13.8	
Mostly B's	37.3	38.8	35.7	39.0	37.6	
Mostly A's	50.2	44.3	42.5	42.9	45.2	
N of Valid	1177	1282	1142	772	4373	
N of Miss	37	47	25	22	131	

Table 43: How important do you think the things you are learning in school are going to be for your later life?

Response	6	8	10	12	Total	
Very important	41.5	15.8	10.5	6.2	19.7	
Quite important	25.8	25.6	16.2	15.1	21.4	
Fairly important	21.4	30.0	34.1	35.2	29.6	
Slightly important	8.5	23.8	31.6	33.2	23.3	
Not at all important	2.8	4.8	7.6	10.2	5.9	
N of Valid	1194	1296	1145	773	4408	
N of Miss	20	33	22	21	96	

Table 44: During the LAST FOUR WEEKS how many whole days of school have you missed because you skipped or "cut"?

Response	6	8	10	12	Total	
None	55.9	61.8	62.1	52.1	58.6	
1	15.4	14.5	15.6	18.4	15.7	
2	11.6	9.7	7.8	11.7	10.1	
3	6.2	7.1	5.4	8.0	6.6	
4-5	7.2	5.5	5.6	7.0	6.2	
6-10	2.4	1.2	2.2	1.8	1.9	
11 or more	1.2	0.2	1.4	1.0	0.9	
N of Valid	1194	1301	1151	776	4422	
N of Miss	20	28	16	18	82	

Table 45: What are the chances you would be seen as cool if you: smoked cigarettes?

Response	6	8	10	12	Total
No or very little chance	88.3	74.7	69.3	72.0	76.5
Little chance	6.7	12.5	14.4	15.6	12.0
Some chance	2.6	8.8	9.5	6.8	7.0
Pretty good chance	1.4	2.4	4.4	3.2	2.8
Very good chance	1.0	1.6	2.4	2.4	1.8
N of Valid	1175	1281	1134	751	4341
N of Miss	39	48	33	43	163

Table 46: What are the chances you would be seen as cool if you: worked hard at school?

Response	6	8	10	12	Total	
No or very little chance	6.9	10.4	11.6	13.4	10.3	
Little chance	7.7	13.3	18.3	16.4	13.6	
Some chance	15.9	24.3	26.5	24.3	22.6	
Pretty good chance	31.8	30.0	26.9	29.9	29.7	
Very good chance	37.7	22.0	16.6	16.0	23.9	
N of Valid	1175	1270	1119	745	4309	
N of Miss	39	59	48	49	195	

Table 47: What are the chances you would be seen as cool if you: began drinking alcoholic beverages regularly, that is, at least once or twice a month?

Response	6	8	10	12	Total	
No or very little chance	85.2	68.7	49.5	45.5	64.1	
Little chance	8.0	12.9	16.5	14.6	12.8	
Some chance	3.8	10.9	14.8	16.0	10.9	
Pretty good chance	1.9	5.8	13.2	16.0	8.4	
Very good chance	1.1	1.7	5.9	7.9	3.7	
N of Valid	1166	1269	1127	749	4311	
N of Miss	48	60	40	45	193	

Table 48: What are the chances you would be seen as cool if you: defended someone who was being bullied?

Response	6	8	10	12	Total		
No or very little chance	8.9	10.7	13.9	13.9	11.6		
Little chance	8.3	13.5	16.5	14.7	13.1		
Some chance	16.8	27.1	29.6	28.8	25.2		
Pretty good chance	27.9	26.9	22.5	24.0	25.5		
Very good chance	38.1	21.8	17.5	18.6	24.6	Ī	
N of Valid	1175	1277	1120	749	4321		
N of Miss	39	52	47	45	183		

Table 49: What are the chances you would be seen as cool if you: smoked marijuana?

Response	6	8	10	12	Total
No or very little chance 87	2 (	66.8	47.1	46.8	63.7
Little chance 5	.5	9.5	12.4	12.0	9.6
Some chance 2	.7	9.1	12.6	12.0	8.8
Pretty good chance 2	1	7.1	13.8	15.9	9.0
Very good chance 2	.5	7.4	14.1	13.2	8.9
N of Valid 117	0 1	1276	1132	748	4326
N of Miss	4	53	35	46	178

Table 50: What are the chances you would be seen as cool if you: carried a handgun?

Response	6	8	10	12	Total	
No or very little chance	80.1	75.2	68.3	73.8	74.4	
Little chance	9.2	10.6	13.4	12.4	11.3	
Some chance	4.7	6.8	9.2	5.3	6.6	
Pretty good chance	2.3	3.3	5.1	3.6	3.6	
Very good chance	3.8	4.1	4.0	4.8	4.1	
N of Valid	1158	1272	1126	749	4305	
N of Miss	56	57	41	45	199	

Table 51: What are the chances you would be seen as cool if you: used e-cigarettes, e-cigars or e-hookahs (vaping)?

Response	6	8	10	12	Total	
No or very little chance	83.2	61.6	45.9	45.0	60.5	
Little chance	6.3	10.8	10.9	10.9	9.6	
Some chance	4.0	8.7	11.8	11.6	8.8	
Pretty good chance	2.8	8.7	13.1	15.5	9.4	
Very good chance	3.6	10.2	18.3	17.0	11.7	
N of Valid	1163	1276	1126	749	4314	
N of Miss	51	53	41	45	190	

Table 52: What are the chances you would be seen as cool if you: bullied someone or cyber bullied someone?

Response	6	8	10	12	Total		
No or very little chance	83.2	61.6	45.9	45.0	60.5		
Little chance	6.3	10.8	10.9	10.9	9.6		
Some chance	4.0	8.7	11.8	11.6	8.8		
Pretty good chance	2.8	8.7	13.1	15.5	9.4		
Very good chance	3.6	10.2	18.3	17.0	11.7		
N of Valid	1163	1276	1126	749	4314		
N of Miss	51	53	41	45	190		

Table 53: Think of your four best friends (the friends you feel closest to). In the past year (12 months), how many of your best friends have: participated in clubs, organizations or activities at school?

Response	6	8	10	12	Total	
0 1	6.2	11.4	12.7	13.0	13.3	
1 1	2.2	11.7	9.2	11.6	11.2	
2	20.2	17.7	17.2	18.6	18.4	
3 1	16.3	18.1	15.6	13.5	16.2	
4 3	35.1	41.2	45.3	43.3	41.0	
N of Valid	175	1268	1119	748	4310	
N of Miss	39	61	48	46	194	

Table 54: Think of your four best friends (the friends you feel closest to). In the past year (12 months), how many of your best friends have: smoked cigarettes?

Response	6	8	10	12	Total
0	92.9	81.4	75.2	71.0	81.1
1	4.4	9.8	11.5	15.6	9.8
2	1.3	4.6	7.3	7.7	5.0
3	0.7	2.0	2.4	3.1	1
4	0.7	2.1	3.6	2.6	:
N of Valid	1140	1249	1103	738	4
N of Miss	74	80	64	56	:

Table 55: Think of your four best friends (the friends you feel closest to). In the past year (12 months), how many of your best friends have: tried beer, wine or hard liquor (for example, vodka, whiskey, or gin) when their parents didn't know about it?

Response	6	8	10	12	Total	
0	84.9	66.2	46.6	41.5	61.9	
1	7.9	14.6	15.2	12.9	12.7	
2	4.3	9.1	14.6	14.7	10.2	
3	1.1	4.2	8.5	10.9	5.6	
4	1.8	6.0	15.1	20.0	9.6	
N of Valid	1170	1275	1119	750	4314	
N of Miss	44	54	48	44	190	

Table 56: Think of your four best friends (the friends you feel closest to). In the past year (12 months), how many of your best friends have: used e-cigarettes, e-cigars, or e-hookahs?

Response	6	8	10	12	Total	
0	89.3	70.1	51.2	46.9	66.4	
1	6.4	13.2	14.6	13.5	11.8	
2	2.2	6.3	12.5	12.4	7.9	
3	1.0	3.5	6.9	9.3	4.7	
4	1.0	6.9	14.8	17.9	9.3	
N of Valid	1173	1270	1121	749	4313	
N of Miss	41	59	46	45	191	

Table 57: Think of your four best friends (the friends you feel closest to). In the past year (12 months), how many of your best friends have: used marijuana?

Response	6	8	10	12	Total
0	93.7	79.2	56.7	50.3	72.3
1	4.2	10.3	14.4	15.5	10.6
2	0.7	4.2	10.8	13.6	6.6
3	0.3	2.0	6.4	8.5	3.8
4	1.1	4.3	11.7	12.2	6
N of Valid	1171	1272	1118	744	4
N of Miss	43	57	49	50	1

Table 58: Think of your four best friends (the friends you feel closest to). In the past year (12 months), how many of your best friends have: used prescription drugs or non-prescription drugs for the purpose of getting high?

Response	6	8	10	12	Total
0	94.9	88.6	82.6	80.9	87.4
1	3.2	6.6	8.2	10.3	6.7
2	1.3	2.3	4.5	3.8	2
3	0.2	1.0	0.7	1.2	
4	0.5	1.5	4.0	3.8	
N of Valid	1168	1272	1119	744	
N of Miss	46	57	48	50	

Table 59: Think of your four best friends (the friends you feel closest to). In the past year (12 months), how many of your best friends have: used synthetic marijuana (K2, spice) or bath salts?

Response	6	8	10	12	Total
0	97.7	93.9	92.2	93.3	94.4
1	1.6	3.6	3.9	3.6	
2	0.4	1.2	1.4	1.5	
3	0.1	0.4	0.9	0.7	
4	0.2	0.9	1.6	0.9	
N of Valid	1165	1270	1114	745	
N of Miss	49	59	53	49	

Table 60: Think of your four best friends (the friends you feel closest to). In the past year (12 months), how many of your best friends have: used LSD, cocaine, amphetamines, or other illegal drugs?

Response	6	8	10	12	Total
0	97.6	93.9	88.9	89.0	92.8
1	1.8	3.5	5.5	5.2	3.8
2	0.2	1.3	2.2	3.1	
3	0.2	0.3	1.4	1.6	
4	0.3	1.0	2.0	1.1	
N of Valid	1169	1268	1119	748	
N of Miss	45	61	48	46	

Table 61: Think of your four best friends (the friends you feel closest to). In the past year (12 months), how many of your best friends have: been bullied?

Response	6	8	10	12	Total	
0	37.3	46.1	49.7	62.0	47.4	
1	26.1	24.8	19.9	15.1	22.2	
2	16.2	12.6	14.7	10.8	13.8	
3	6.1	7.7	5.1	4.8	6.1	
4	14.2	8.7	10.7	7.2	10.5	
N of Valid	1172	1266	1117	747	4302	
N of Miss	42	63	50	47	202	

Table 62: Think of your four best friends (the friends you feel closest to). In the past year (12 months), how many of your best friends have: been suspended from school?

Response	6	8	10	12	Total	
0	70.3	66.8	68.9	80.8	70.7	
1	17.3	16.4	15.7	11.4	15.6	
2	6.6	9.0	8.2	4.2	7.3	
3	2.4	3.5	2.6	1.6	2.6	
4	3.4	4.4	4.6	2.0	3.8	
N of Valid	1168	1271	1121	746	4306	
N of Miss	46	58	46	48	198	

Table 63: Think of your four best friends (the friends you feel closest to). In the past year (12 months), how many of your best friends have: carried a handgun?

Response	6	8	10	12	Total
0	93.4	92.5	91.1	90.2	92.0
1	3.7	3.4	4.8	4.0	3
2	1.1	2.0	2.0	3.4	
3	0.8	0.8	1.1	0.7	
4	1.0	1.3	1.1	1.7	
N of Valid	1167	1273	1119	746	
N of Miss	47	56	48	48	

Table 64: Think of your four best friends (the friends you feel closest to). In the past year (12 months), how many of your best friends have: sold illegal drugs?

Response	6	8	10	12	Total		
0	96.7	93.6	86.7	85.9	91.3		
1	2.5	3.5	7.5	7.2	4.9		
2	0.4	1.7	3.2	3.9	2.1		
3	0.2	0.5	1.2	1.1	0.7		
4	0.3	0.7	1.4	1.9	1.0		
N of Valid	1171	1271	1121	745	4308		
N of Miss	43	58	46	49	196		

Table 65: Think of your four best friends (the friends you feel closest to). In the past year (12 months), how many of your best friends have: regularly attended religious services?

Response	6	8	10	12	Total	
0	39.8	28.6	29.8	34.0	32.9	
1	12.3	14.8	15.6	17.3	14.8	
2	12.7	18.6	20.0	18.9	17.4	
3	13.3	15.1	17.1	13.7	14.9	
4	21.9	23.0	17.4	16.2	20.1	
N of Valid	1137	1260	1119	747	4263	
N of Miss	77	69	48	47	241	

Table 66: Think of your four best friends (the friends you feel closest to). In the past year (12 months), how many of your best friends have: stolen or tried to steal a motor vehicle such as a car or motorcycle?

Response	6	8	10	12	Total
0	97.3	92.9	93.8	95.7	94.8
1	1.9	5.0	4.1	2.6	
2	0.3	1.3	0.8	1.2	
3	0.1	0.3	0.6	0.1	
4	0.3	0.6	0.6	0.4	
N of Valid	1169	1263	1117	744	
N of Miss	45	66	50	50	

Table 67: Think of your four best friends (the friends you feel closest to). In the past year (12 months), how many of your best friends have: been arrested?

Response	6	8	10	12	Total
0	93.9	89.6	88.0	91.3	90.6
1	4.5	6.0	7.0	5.2	5
2	0.9	3.1	2.4	2.0	
3	0.3	0.8	1.2	0.5	
4	0.3	0.5	1.4	0.9	
N of Valid	1168	1273	1121	748	
N of Miss	46	56	46	46	

Table 68: Think of your four best friends (the friends you feel closest to). In the past year (12 months), how many of your best friends have: dropped out of school?

Response	6	8	10	12	Total
0	95.5	95.1	92.6	91.2	93.9
1	3.1	3.5	5.5	5.9	
2	0.5	0.6	0.8	1.9	
3	0.3	0.3	0.4	0.4	
4	0.5	0.4	0.7	0.7	
N of Valid	1165	1273	1120	749	
N of Miss	49	56	47	45	

Table 69: Think of your four best friends (the friends you feel closest to). In the past year (12 months), how many of your best friends have: been members of a gang?

Response	6	8	10	12	Total
0	89.5	90.5	88.7	92.4	90.1
1	4.2	4.0	5.4	2.5	4.
2	2.0	2.4	2.0	1.5	
3	1.2	1.0	0.9	1.1	
4	3.1	2.1	2.9	2.5	
N of Valid	1166	1275	1122	750	
N of Miss	48	54	45	44	

Table 70: How old were you when you first: smoked marijuana?

Response	6	8	10	12	Total
Never	97.3	90.6	76.6	68.4	84.9
10 or younger	1.1	2.0	2.0	1.2	1.6
11	1.0	1.3	1.2	1.3	1
12	0.6	2.7	2.2	2.1	
13	0.0	2.9	4.5	3.9	
14	0.0	0.6	7.7	3.9	
15	0.0	0.1	5.0	4.5	
16	0.0	0.0	8.0	9.3	
17 or older	0.0	0.0	0.1	5.3	
N of Valid	1175	1271	1118	749	
N of Miss	39	58	49	45	

Table 71: How old were you when you first: smoked a cigarette, even just a puff?

Response	6	8	10	12	Total
Never	91.8	86.0	77.0	73.5	83.1
10 or younger	5.3	5.1	6.2	3.6	5.
11	2.0	2.5	2.3	1.2	İ
12	0.8	3.0	2.6	2.5	
13	0.0	2.2	3.2	4.1	
14	0.0	1.1	4.9	2.6	
15	0.1	0.2	3.3	4.1	İ
16	0.0	0.0	0.5	5.7	
17 or older	0.0	0.0	0.1	2.7	
N of Valid	1152	1247	1102	732	
N of Miss	62	82	65	62	

Table 72: How old were you when you first: had more than a sip or two of beer, wine or hard liquor (for example, vodka, whiskey, or gin)?

Response	6	8	10	12	Total	
Never	84.4	71.5	54.1	47.2	66.3	
10 or younger	9.0	10.0	7.7	5.5	8.4	
11	4.3	4.0	3.0	1.3	3.4	
12	2.1	4.8	5.5	3.0	3.9	
13	0.0	7.7	6.5	4.0	4.7	
14	0.1	1.9	9.7	8.1	4.5	
15	0.0	0.2	11.3	8.7	4.5	
16	0.0	0.0	2.2	12.4	2.7	
17 or older	0.0	0.0	0.1	9.8	1.7	
N of Valid	1174	1274	1118	744	4310	
N of Miss	40	55	49	50	194	

Table 73: How old were you when you first: began drinking alcoholic beverages regularly, that is, at least once or twice a month?

Response	6	8	10	12	Total
Never	98.7	94.0	86.1	77.9	90.5
10 or younger	0.9	0.9	0.7	0.3	0.7
11	0.2	0.5	0.5	0.4	0.4
12	0.1	1.3	1.2	1.3	1.0
13	0.2	2.2	1.6	0.7	1.2
14	0.0	1.1	3.3	1.7	1.5
15	0.0	0.0	4.9	2.9	1.8
16	0.0	0.0	1.7	7.2	1.7
17 or older	0.0	0.0	0.0	7.5	1.3
N of Valid	1176	1268	1113	748	4305
N of Miss	38	61	54	46	199

Table 74: How old were you when you first: used Pegaramide (peg, Peggy)?

Response	6	8	10	12	Total
Never	100.0	100.0	100.0	100.0	100.0
10 or younger	0.0	0.0	0.0	0.0	0.0
11	0.0	0.0	0.0	0.0	0.0
12	0.0	0.0	0.0	0.0	0.0
13	0.0	0.0	0.0	0.0	0.0
14	0.0	0.0	0.0	0.0	0.0
15	0.0	0.0	0.0	0.0	0.0
16	0.0	0.0	0.0	0.0	0.0
17 or older	0.0	0.0	0.0	0.0	0.0
N of Valid	1164	1273	1116	748	4301
N of Miss	50	56	51	46	203

Table 75: How old were you when you first: got suspended from school?

Response	6	8	10	12	Total
Never	87.5	81.8	79.0	80.3	82.4
10 or younger	7.8	6.0	5.6	3.5	5.9
11	3.8	2.3	1.8	2.3	2.6
12	0.8	5.3	3.5	2.1	3.1
13	0.0	3.4	4.0	3.4	2.6
14	0.0	0.9	2.3	3.4	1.
15	0.0	0.2	2.9	2.1	1
16	0.0	0.0	0.9	1.3	
17 or older	0.1	0.0	0.0	1.6	
N of Valid	1179	1272	1114	746	
N of Miss	35	57	53	48	

Table 76: How old were you when you first: got arrested?

Response	6	8	10	12	Total
Never	98.8	97.5	95.2	95.7	96.9
10 or younger	0.7	0.6	0.9	0.5	0.7
11	0.1	0.2	0.4	0.0	0.2
12	0.2	0.8	0.4	0.5	0.5
13	0.2	0.6	0.4	0.7	0.5
14	0.1	0.2	1.4	0.7	0.6
15	0.0	0.1	0.8	8.0	0
16	0.0	0.0	0.3	1.1	
17 or older	0.0	0.0	0.1	0.0	
N of Valid	1177	1270	1117	749	ľ
N of Miss	37	59	50	45	

Table 77: How old were you when you first: carried a handgun?

Response	6	8	10	12	Total
Never	93.5	93.9	93.6	91.0	93.2
10 or younger	3.3	1.9	1.6	2.5	2.3
11	2.0	1.4	0.8	0.5	
12	0.9	1.1	0.9	0.5	
13	0.1	0.9	0.6	1.1	
14	0.0	0.7	0.8	0.5	
15	0.0	0.0	1.4	1.5	
16	0.0	0.0	0.2	8.0	
17 or older	0.1	0.1	0.0	1.5	
N of Valid	1174	1267	1115	747	
N of Miss	40	62	52	47	

Table 78: How old were you when you first: used e-cigarettes, e-cigars, or e-hookahs (vaping)?

Response	6	8	10	12	Total		
Never	93.6	82.6	68.4	63.2	78.6		
10 or younger	1.8	2.0	0.5	0.5	1.3		
11	2.8	2.2	1.4	0.3	1.8		
12	1.8	3.9	1.8	0.4	2.2		
13	0.0	7.6	5.3	2.4	4.0		
14	0.0	1.8	11.3	3.1	4.0		
15	0.0	0.0	9.9	7.0	3.8		
16	0.0	0.0	1.3	15.4	3.0		
17 or older	0.0	0.0	0.0	7.8	1.3		
N of Valid	1174	1271	1114	747	4306		
N of Miss	40	58	53	47	198		

Table 79: How old were you when you first: belonged to a gang?

Response	6	8	10	12	Total
Never	96.5	97.0	96.7	97.2	96.8
10 or younger	1.3	0.6	0.9	8.0	0
11	1.0	0.5	0.1	0.4	
12	0.9	0.4	0.4	0.3	
13	0.3	0.6	0.4	0.4	
14	0.0	0.8	0.4	0.1	
15	0.0	0.0	1.0	0.3	
16	0.0	0.1	0.2	0.0	
17 or older	0.1	0.0	0.0	0.5	
N of Valid	1171	1271	1117	750	
N of Miss	43	58	50	44	

Table 80: How old were you when you first: used prescription drugs not prescribed to you?

Response	6	8	10	12	Total					
Never	97.1	94.5	90.8	88.7	93.2					
10 or younger	1.9	1.6	2.0	1.1	1.7					
11	0.6	0.5	0.4	0.7	0.5					
12	0.4	0.9	1.3	0.5	0.8					
13	0.0	2.0	1.2	1.3	1.1					
14	0.0	0.5	2.1	1.9	1.0					
15	0.0	0.0	1.7	2.0	0.8					
16	0.0	0.0	0.4	1.9	0.4					
17 or older	0.0	0.0	0.0	2.0	0.3					
N of Valid	1175	1274	1120	751	4320					
N of Miss	39	55	47	43	184					

Table 81: How wrong do you think it is for someone your age to: take a handgun to school?

Response	6	8	10	12	Total
Very wrong	90.0	88.3	89.0	92.8	89.7
Wrong	7.2	9.0	8.0	4.5	7.
A little bit wrong	2.4	2.1	2.0	1.9	
Not at all wrong	0.4	0.6	1.1	8.0	
N of Valid	1185	1280	1123	751	
N of Miss	29	49	44	43	

Table 82: How wrong do you think it is for someone your age to: steal anything?

Response	6	8	10	12	Total
Very wrong	68.0	57.6	56.9	71.5	62.7
Wrong	26.6	33.0	33.9	22.1	29.6
A little bit wrong	4.8	8.4	8.0	5.5	6.8
Not at all wrong	0.6	0.9	1.3	0.9	0.9
N of Valid	1168	1268	1116	748	4300
N of Miss	46	61	51	46	204

Table 83: How wrong do you think it is for someone your age to: pick a fight with someone?

Response	6	8	10	12	Total	
Very wrong	47.6	34.2	37.4	47.6	41.0	
Wrong	33.5	38.1	33.1	30.2	34.2	
A little bit wrong	16.3	23.1	24.8	20.0	21.1	
Not at all wrong	2.6	4.6	4.7	2.2	3.7	
N of Valid	1174	1270	1115	744	4303	
N of Miss	40	59	52	50	201	

Table 84: How wrong do you think it is for someone your age to: attack someone with the idea of seriously hurting them?

Response	6	8	10	12	Total
Very wrong 84	4.9	74.9	70.8	77.5	77.0
Wrong 11	1.0	18.9	21.5	16.9	17.1
A little bit wrong	2.7	4.5	6.1	5.1	4.5
Not at all wrong	1.4	1.7	1.6	0.5	1.4
N of Valid 11	.69	1269	1116	750	4304
N of Miss	45	60	51	44	200

Table 85: How wrong do you think it is for someone your age to: stay away from school all day when their parents think they are at school?

Response	6	8	10	12	Total	
Very wrong	74.7	59.8	48.2	49.2	59.0	
Wrong	18.8	28.2	32.7	25.0	26.3	
A little bit wrong	5.5	9.6	16.4	21.4	12.3	
Not at all wrong	0.9	2.4	2.7	4.4	2.4	
N of Valid	1178	1270	1116	748	4312	
N of Miss	36	59	51	46	192	

Table 86: How wrong do you think it is for someone your age to: drink beer, wine or hard liquor (for example, vodka, whiskey, or gin) regularly?

Response	6	8	10	12	Total	
Very wrong	86.6	70.6	52.5	49.3	66.6	
Wrong	9.2	17.7	23.5	20.6	17.4	
A little bit wrong	3.5	9.5	18.2	22.2	12.3	
Not at all wrong	0.8	2.2	5.9	8.0	3.8	
N of Valid	1180	1276	1121	749	4326	
N of Miss	34	53	46	45	178	

Table 87: How wrong do you think it is for someone your age to: smoke cigarettes?

Response	6	8	10	12	Total	
Very wrong 8	38.9	79.0	67.4	64.3	76.2	
Wrong	8.6	14.8	21.6	20.4	15.8	
A little bit wrong	1.9	4.7	7.9	10.7	5.8	
Not at all wrong	0.6	1.5	3.0	4.7	2.2	
N of Valid	181	1272	1121	751	4325	
N of Miss	33	57	46	43	179	

Table 88: How wrong do you think it is for someone your age to: smoke marijuana?

Response	6	8	10	12	Total
Very wrong	91.4	75.1	53.2	50.1	69.6
Wrong	5.5	11.2	17.9	16.6	12.3
A little bit wrong	1.9	9.2	17.3	16.1	10.5
Not at all wrong	1.2	4.5	11.6	17.3	7.6
N of Valid	1179	1278	1122	747	4326
N of Miss	35	51	45	47	178

Table 89: How wrong do you think it is for someone your age to: use prescription drugs or non-prescription drugs for the purpose of getting high?

Response	6	8	10	12	Total	
Very wrong	93.3	86.4	79.0	82.4	85.7	
Wrong	4.8	9.9	15.8	13.3	10.6	
A little bit wrong	0.9	2.6	3.6	2.9	2.5	
Not at all wrong	1.0	1.1	1.7	1.3	1.3	
N of Valid	1178	1272	1123	750	4323	
N of Miss	36	57	44	44	181	

Table 90: How wrong do you think it is for someone your age to: use synthetic marijuana (K2, spice) or bath salts?

Response	6	8	10	12	Total
Very wrong	93.2	87.2	85.1	88.5	88.5
Wrong	4.9	9.4	10.6	9.1	8.4
A little bit wrong	1.0	1.7	2.8	1.6	1.
Not at all wrong	0.8	1.6	1.5	8.0	
N of Valid	1177	1274	1123	751	Γ
N of Miss	37	55	44	43	

Table 91: How wrong do you think it is for someone your age to: use LSD, cocaine, amphetamines or another illegal drug?

Response	6	8	10	12	Total
Very wrong	95.7	90.6	86.3	86.6	90.2
Wrong	3.3	7.4	9.5	9.4	7.1
A little bit wrong	0.4	1.2	2.8	2.5	1.6
Not at all wrong	0.5	0.9	1.5	1.5	1.0
N of Valid	1176	1277	1121	748	2
N of Miss	38	52	46	46	

Table 92: How wrong do you think it is for someone your age to: use e-cigarettes, e-cigars or e-hookahs (vaping)?

Response	6	8	10	12	Total	
Very wrong	86.0	69.1	54.6	51.3	66.9	
Wrong	9.2	16.4	17.9	16.9	14.9	
A little bit wrong	3.1	10.8	18.5	20.8	12.4	
Not at all wrong	1.7	3.7	9.0	10.9	5.8	
N of Valid	1172	1269	1109	744	4294	
N of Miss	42	60	58	50	210	

Table 93: At school during the past 12 months, did you receive help from the resource teacher, speech therapist or other special education teacher?

Response	6	8	10	12	Total	
No	0.0	0.0	0.0	0.0	0.0	
Yes	0.0	0.0	0.0	0.0	0.0	
N of Valid	0	0	0	0	0	
N of Miss	0	0	0	0	0	

Table 94: How many times in the past year (12 months) have you: been suspended from school?

Response	6	8	10	12	Total
Never	91.8	89.8	88.5	92.0	90.4
1 to 2 times	6.0	8.2	9.7	6.8	7.7
3 to 5 times	1.6	1.4	1.2	0.9	1.3
6 to 9 times	0.2	0.5	0.3	0.3	0.3
10+ times	0.4	0.2	0.4	0.0	0.3
N of Valid	1183	1272	1128	747	43
N of Miss	31	57	39	47	1

Table 95: How many times in the past year (12 months) have you: carried a handgun?

Response	6	8	10	12	Total	
Never 94.	6 9	95.7	94.7	93.8	94.8	
1 to 2 times 3.	6	2.3	2.8	2.8	2.9	
3 to 5 times 0.	9	8.0	0.7	1.3	0.9	
6 to 9 times 0.	0	0.3	0.4	0.7	0.3	
10+ times 0.	9	0.9	1.3	1.3	1.1	
N of Valid 117	9 1	1265	1123	746	4313	
N of Miss 3	5	64	44	48	191	

Table 96: How many times in the past year (12 months) have you: sold illegal drugs?

Response	6	8	10	12	Total
Never	99.6	98.4	97.2	96.1	98.0
1 to 2 times	0.3	1.1	1.6	1.6	1.1
3 to 5 times	0.0	0.2	0.4	1.1	0.
6 to 9 times	0.1	0.2	0.2	0.3	0
10+ times	0.0	0.1	0.7	0.9	
N of Valid	1178	1270	1125	746	
N of Miss	36	59	42	48	

Table 97: How many times in the past year (12 months) have you: stolen or tried to steal a motor vehicle such as a car or motorcycle?

Response	6	8	10	12	Total
Never	99.2	98.3	98.3	99.2	98.7
1 to 2 times	0.5	1.3	1.2	0.8	1.0
3 to 5 times	0.1	0.4	0.3	0.0	0.2
6 to 9 times	0.0	0.0	0.1	0.0	0.0
10+ times	0.2	0.1	0.2	0.0	0.1
N of Valid	1177	1267	1124	742	4310
N of Miss	37	62	43	52	194

Table 98: How many times in the past year (12 months) have you: participated in clubs, organizations or activities at school?

Response	6	8	10	12	Total	
Never	38.6	34.8	35.0	37.8	36.4	
1 to 2 times	28.8	22.2	13.6	13.0	20.2	
3 to 5 times	15.9	14.1	12.6	10.5	13.6	
6 to 9 times	4.7	5.5	6.8	5.6	5.6	
10+ times	12.0	23.4	32.0	33.1	24.2	
N of Valid	1181	1268	1126	744	4319	
N of Miss	33	61	41	50	185	

Table 99: How many times in the past year (12 months) have you: been arrested?

Response	6	8	10	12	Total
Never	99.1	98.4	97.3	99.1	98.4
1 to 2 times	0.8	1.3	2.0	0.5	1.2
3 to 5 times	0.2	0.2	0.5	0.1	0.3
6 to 9 times	0.0	0.2	0.0	0.1	0.1
10+ times	0.0	0.0	0.1	0.1	0.
N of Valid	1176	1265	1125	741	430
N of Miss	38	64	42	53	1

Table 100: How many times in the past year (12 months) have you: attacked someone with the idea of seriously hurting them?

Response	6	8	10	12	Total
Never	92.9	93.3	93.3	95.7	93.6
1 to 2 times	5.0	5.0	5.3	3.2	
3 to 5 times	1.4	0.9	0.7	0.4	
6 to 9 times	0.2	0.2	0.1	0.4	
10+ times	0.4	0.6	0.6	0.3	
N of Valid	1177	1271	1126	745	
N of Miss	37	58	41	49	

Table 101: How many times in the past year (12 months) have you: been drunk or high at school?

Response	6	8	10	12	Total	
Never 98	8.5	95.8	88.8	89.5	93.6	
1 to 2 times	1.2	2.7	7.1	3.9	3.7	
3 to 5 times	0.2	0.5	1.9	3.1	1.2	
6 to 9 times	0.1	0.4	0.9	0.5	0.5	
10+ times	0.1	0.5	1.3	2.9	1.0	
N of Valid 11	.80	1273	1128	746	4327	
N of Miss	34	56	39	48	177	

Table 102: How many times in the past year (12 months) have you: taken a handgun to school?

Response	6	8	10	12	Total
Never	99.6	99.9	99.6	99.6	99.7
1 to 2 times	0.3	0.0	0.2	0.3	0.2
3 to 5 times	0.1	0.0	0.1	0.0	0.
6 to 9 times	0.0	0.0	0.0	0.0	C
10+ times	0.1	0.1	0.1	0.1	
N of Valid	1179	1272	1122	747	
N of Miss	35	57	45	47	

Table 103: How many times in the past year (12 months) have you: used e-cigarettes, e-cigars, or e-hookahs (vaping)?

Response	6	8	10	12	Total
Never	99.6	99.9	99.6	99.6	99.7
1 to 2 times	0.3	0.0	0.2	0.3	0.2
3 to 5 times	0.1	0.0	0.1	0.0	0.0
6 to 9 times	0.0	0.0	0.0	0.0	0.0
10+ times	0.1	0.1	0.1	0.1	0.
N of Valid	1179	1272	1122	747	43
N of Miss	35	57	45	47	1

Table 104: Are you currently on probation, or assigned a probation officer with Juvenile Court?

Response	6	8	10	12	Total	
No	98.0	97.4	96.2	96.3	97.1	
Yes	2.0	2.6	3.8	3.7	2.9	
N of Valid	1117	1218	1060	709	4104	
N of Miss	97	111	107	85	400	

Table 105: Have you ever belonged to a gang?

Response	6	8	10	12	Total
No	93.4	93.6	92.9	95.3	93.6
No, but would like to	2.1	2.3	2.7	1.9	2.3
Yes, in the past	2.6	2.3	1.9	1.1	2.1
Yes, belong now	1.6	1.7	2.2	1.8	1.8
Yes, but would like to get out	0.3	0.1	0.3	0.0	0.2
N of Valid	1173	1258	1118	738	4287
N of Miss	41	71	49	56	217

Table 106: If you have ever belonged to a gang, did that gang have a name?

Response	6	8	10	12	Total	
No	14.9	15.4	20.6	25.3	18.3	
Yes	4.2	3.6	4.4	3.0	3.9	
I have never belonged to a gang	80.9	81.0	75.0	71.7	77.8	
N of Valid	1174	1273	1114	742	4303	
N of Miss	40	56	53	52	201	

Table 107: You are at a party at someone's house, and one of your friends offers you a drink containing alcohol. What would you say or do?

Response	6	8	10	12	Total	
Drink it	5.6	16.2	28.3	32.8	19.3	
Tell your friend, 'No thanks, I don't drink'	50.3	43.7	33.1	26.8	39.8	
and suggest that you and your friend go						
and do something else						
Just say, 'No thanks' and walk away	29.9	27.0	29.3	33.6	29.5	
Make up a good excuse, tell your friend	14.2	13.1	9.4	6.7	11.3	
you had something else to do, and leave						
N of Valid	1180	1272	1128	746	4326	
N of Miss	34	57	39	48	178	

Table 108: How often do you attend religious services or activities?

Response	6	8	10	12	Total	
Never	21.4	17.7	18.8	22.9	19.9	
Rarely	22.5	21.2	24.9	23.6	22.9	
1-2 Times a Month	12.3	15.6	14.4	16.3	14.5	
About Once a Week or More	43.8	45.5	41.9	37.2	42.7	
N of Valid	1169	1267	1128	750	4314	
N of Miss	45	62	39	44	190	

Table 109: I think sometimes it's okay to cheat at school.

Response	6	8	10	12	Total
NO!	58.3	34.4	23.0	24.4	36.4
no	32.1	43.9	36.8	33.8	37.1
yes	8.2	18.8	33.5	32.8	22.1
YES!	1.4	2.9	6.8	9.0	4.5
N of Valid	1187	1263	1106	737	4293
N of Miss	27	66	61	57	211

Table 110: It is important to think before you act.

Response	8	10	12	Total	
NO! 3.6	2.9	4.2	5.4	3.9	
no 3.4	3.6	3.6	1.9	3.3	
yes 28.5	39.8	42.4	37.4	36.9	
YES! 64.5	53.7	49.8	55.2	56.0	
N of Valid 1173	1247	1100	735	4255	
N of Miss 41	. 82	67	59	249	

Table 111: Sometimes I think that life is not worth it.

Response	6	8	10	12	Total
NO!	51.0	42.8	35.6	39.4	42.6
no	22.3	23.2	25.4	25.5	23.9
yes	18.8	22.3	26.3	23.6	22.6
YES!	7.9	11.8	12.8	11.6	10.9
N of Valid	1177	1249	1096	734	4256
N of Miss	37	80	71	60	248

Table 112: At times I think I am no good at all.

Response	6	8	10	12	Total	
NO!	33.2	28.7	24.6	27.6	28.7	
no	23.5	23.2	21.9	26.8	23.5	
yes	29.8	32.5	36.2	32.1	32.6	
YES!	13.5	15.7	17.4	13.5	15.2	
N of Valid	1170	1256	1098	732	4256	
N of Miss	44	73	69	62	248	

Table 113: All in all, I am inclined to think that I am a failure.

Response	6	8	10	12	Total
NO!	50.2	38.9	33.9	39.5	40.8
no	25.9	33.7	33.8	32.2	31.3
yes	16.6	18.7	19.8	19.6	18.6
YES!	7.4	8.6	12.4	8.7	9.3
N of Valid	1168	1243	1102	735	4248
N of Miss	46	86	65	59	256

Table 114: In the past year, have you felt depressed or sad MOST days, even if you felt okay sometimes?

Response	6	8	10	12	Total	
NO!	32.5	32.5	25.3	30.2	30.3	
no	18.8	20.7	23.9	24.5	21.6	
yes	29.9	27.1	27.4	25.5	27.7	
YES!	18.8	19.7	23.4	19.8	20.4	
N of Valid	1178	1254	1102	736	4270	
N of Miss	36	75	65	58	234	

Table 115: It is all right to beat up people if they start the fight.

Response	6	8	10	12	Total	
NO!	44.1	27.5	23.7	26.5	30.9	
no	23.6	23.2	22.6	24.4	23.4	
yes	19.5	26.4	27.0	27.0	24.8	
YES!	12.8	22.9	26.7	22.1	21.0	
N of Valid	1177	1257	1102	733	4269	
N of Miss	37	72	65	61	235	

Table 116: I think it is okay to take something without asking if you can get away with it.

Response	6	8	10	12	Total	
NO!	75.3	61.8	53.4	61.0	63.2	
no	21.6	33.4	39.3	34.1	31.8	
yes	2.6	3.7	5.2	3.8	3.8	
YES!	0.5	1.1	2.1	1.1	1.2	
N of Valid	1180	1258	1102	735	4275	
N of Miss	34	71	65	59	229	

Table 117: Where do you get the most information about living a drug and alcohol free life? Parents/guardians

Response	6	8	10	12	Total
All the time	56.5	55.8	46.5	48.3	52.3
Most	17.1	21.0	24.4	20.5	20.7
Some	11.8	12.1	17.5	18.4	14.5
Very little	14.5	11.1	11.6	12.8	12.5
N of Valid	1157	1244	1100	733	4234
N of Miss	57	85	67	61	270

Table 118: Where do you get the most information about living a drug and alcohol free life? Friends

Response	6	8	10	12	Total	
All the time	22.2	19.0	14.2	16.3	18.1	
Most	15.6	18.5	15.5	15.2	16.4	
Some	22.1	24.7	28.4	27.9	25.5	
Very little	40.1	37.8	41.9	40.7	40.0	
N of Valid	1100	1220	1088	725	4133	
N of Miss	114	109	79	69	371	

Table 119: Where do you get the most information about living a drug and alcohol free life? Family members

Response	6	8	10	12	Total	
All the time	48.0	45.5	36.8	34.7	42.0	
Most	20.7	23.6	22.7	24.9	22.8	
Some	14.9	17.8	22.4	22.3	19.0	
Very little	16.4	13.1	18.0	18.2	16.1	
N of Valid	1124	1224	1086	727	4161	
N of Miss	90	105	81	67	343	

Table 120: Where do you get the most information about living a drug and alcohol free life? School

Response	6	8	10	12	Total	
All the time	56.2	52.9	43.2	39.4	48.9	
Most	20.4	22.0	23.9	21.7	22.0	
Some	10.5	14.3	20.7	23.8	16.6	
Very little	13.0	10.7	12.2	15.1	12.5	
N of Valid	1138	1239	1094	728	4199	
N of Miss	76	90	73	66	305	

Table 121: Where do you get the most information about living a drug and alcohol free life? Internet

Response	6	8	10	12	Total	
All the time	20.9	20.5	19.1	20.0	20.2	
Most	15.8	18.3	17.5	17.7	17.3	
Some	22.2	29.3	30.5	27.7	27.4	
Very little	41.1	31.9	32.9	34.6	35.1	
N of Valid	1121	1227	1088	729	4165	
N of Miss	93	102	79	65	339	

Table 122: Where do you get the most information about living a drug and alcohol free life? TV

Response	6	8	10	12	Total	
All the time	22.7	21.2	17.8	18.5	20.2	
Most	16.3	17.7	15.5	15.6	16.4	
Some	26.8	29.6	31.6	29.2	29.3	
Very little	34.3	31.4	35.1	36.7	34.1	
N of Valid	1124	1229	1091	730	4174	
N of Miss	90	100	76	64	330	

Table 123: Where do you get the most information about living a drug and alcohol free life? Social media

Response	6	8	10	12	Total	
All the time	17.7	19.4	16.9	19.3	18.3	
Most	13.3	14.4	14.3	16.3	14.4	
Some	18.8	26.0	29.5	26.4	25.1	
Very little	50.3	40.2	39.3	38.1	42.3	
N of Valid	1109	1233	1089	732	4163	
N of Miss	105	96	78	62	341	

Table 124: How much do you think people risk harming themselves (physically or in other ways) if they: smoked one or more packs of cigarettes per day?

Response	6	8	10	12	Total	
No risk	14.0	8.2	8.4	12.2	10.5	
Slight risk	6.9	7.2	8.4	8.9	7.7	
Moderate risk	19.0	21.2	18.3	16.7	19.1	
Great risk	60.1	63.4	64.8	62.3	62.7	
N of Valid	1175	1261	1090	732	4258	
N of Miss	39	68	77	62	246	

Table 125: How much do you think people risk harming themselves (physically or in other ways) if they: try marijuana once or twice?

Response	6	8	10	12	Total	
No risk	17.0	22.6	39.0	46.3	29.4	
Slight risk	24.0	27.6	27.8	27.0	26.6	
Moderate risk	22.7	23.2	16.0	11.0	19.1	
Great risk	36.3	26.6	17.2	15.6	24.9	
N of Valid	1153	1248	1082	725	4208	
N of Miss	61	81	85	69	296	

Table 126: How much do you think people risk harming themselves (physically or in other ways) if they: smoke marijuana once or twice a week?

Response	6	8	10	12	Total	
No risk	16.0	17.2	25.5	32.9	21.7	
Slight risk	10.7	15.8	25.8	25.9	18.7	
Moderate risk	23.4	25.8	21.3	19.3	22.9	
Great risk	49.9	41.2	27.4	22.0	36.7	
N of Valid	1157	1249	1085	727	4218	
N of Miss	57	80	82	67	286	

Table 127: How much do you think people risk harming themselves (physically or in other ways) if they: take one or two drinks of an alcoholic beverage (beer, wine, liquor) nearly every day?

Response	6	8	10	12	Total	
No risk	16.4	11.6	13.1	17.3	14.3	
Slight risk	15.6	17.0	22.0	22.5	18.9	
Moderate risk	24.6	29.8	31.0	26.9	28.2	
Great risk	43.5	41.6	33.9	33.2	38.7	
N of Valid	1162	1253	1086	732	4233	
N of Miss	52	76	81	62	271	

Table 128: How much do you think people risk harming themselves (physically or in other ways) if they: have five or more drinks of an alcoholic beverage once or twice a weekend?

Response	6	8	10	12	Total	
No risk	14.0	10.0	10.8	14.5	12.1	
Slight risk	9.2	10.3	12.6	16.7	11.7	
Moderate risk	21.7	27.2	31.6	27.8	26.9	
Great risk	55.1	52.4	45.0	41.0	49.3	
N of Valid	1168	1257	1092	731	4248	
N of Miss	46	72	75	63	256	

Table 129: How much do you think people risk harming themselves (physically or in other ways) if they: use prescription drugs that are not prescribed to them?

Response	6	8	10	12	Total	
No risk	13.2	8.5	8.2	10.0	10.0	
Slight risk	5.5	6.0	6.9	9.3	6.6	
Moderate risk	14.4	18.5	22.4	20.3	18.7	
Great risk	66.8	67.0	62.6	60.4	64.7	
N of Valid	1163	1255	1090	733	4241	
N of Miss	51	74	77	61	263	

Table 130: How much do you think people risk harming themselves (physically or in other ways) if they: use non-prescription drugs to get high?

Response	6	8	10	12	Total		
No risk	13.8	8.2	8.2	10.5	10.1		
Slight risk	4.8	4.2	5.5	7.1	5.2		
Moderate risk	13.6	17.6	20.2	15.7	16.8		
Great risk	67.8	70.1	66.1	66.7	67.8		
N of Valid	1163	1253	1091	732	4239		
N of Miss	51	76	76	62	265		

Table 131: How much do you think people risk harming themselves (physically or in other ways) if they: use e-cigarettes, e-cigars, or e-hookahs?

Response	6	8	10	12	Total	
No risk	15.8	11.0	13.7	16.1	13.9	
Slight risk	9.7	17.6	24.0	29.9	19.2	
Moderate risk	20.6	25.0	28.5	25.7	24.8	
Great risk	53.8	46.4	33.8	28.3	42.1	
N of Valid	1161	1245	1078	725	4209	
N of Miss	53	84	89	69	295	

Table 132: Have you ever used smokeless tobacco (chew, snuff, plug, dipping tobacco, or chewing tobacco)?

Response	6	8	10	12	Total
Never	95.4	93.4	86.8	83.8	90.6
Once or Twice	4.0	4.7	8.4	9.8	6.
Once in a while but not regularly	0.3	1.0	2.4	2.2	
Regularly in the past	0.1	0.6	1.8	2.5	
Regularly now	0.2	0.4	0.6	1.7	
N of Valid	1165	1239	1077	722	
N of Miss	49	90	90	72	

Table 133: How often have you used smokeless tobacco during the past 30 days?

Response	6	8	10	12	Total
Not at all	98.6	97.6	95.4	94.8	96.8
Once or twice	0.8	1.4	2.8	2.2	1.7
Once or twice per week	0.4	0.6	0.7	8.0	0.6
Three to five times per week	0.1	0.1	0.2	0.4	0.2
About once a day	0.0	0.0	0.2	0.6	0.1
More than once a day	0.1	0.3	0.7	1.2	0
N of Valid	1159	1236	1072	724	4
N of Miss	55	93	95	70	

Table 134: Have you ever smoked cigarettes?

Response	6	8	10	12	Total	
Never	92.9	86.4	80.5	76.2	84.9	
Once or Twice	5.6	10.1	11.8	13.3	9.8	
Once in a while but not regularly	0.5	1.5	3.9	3.8	2.2	
Regularly in the past	0.7	1.8	2.4	4.3	2.1	
Regularly now	0.3	0.2	1.3	2.4	0.9	
N of Valid	1155	1242	1067	720	4184	
N of Miss	59	87	100	74	320	

Table 135: How frequently have you smoked cigarettes during the past 30 days?

Response	6	8	10	12	Total
Not at all	99.0	97.7	96.1	93.2	96.9
Less than one cigarette per day	0.4	1.9	1.8	3.3	1.7
One to five cigarettes per day	0.4	0.2	1.5	2.4	1.0
About one-half pack per day	0.0	0.2	0.2	0.6	0.2
About one pack per day	0.0	0.0	0.3	0.4	0.1
About one and one-half packs per day	0.0	0.0	0.1	0.1	0.0
Two packs or more per day	0.2	0.0	0.1	0.0	0.1
N of Valid	1160	1236	1066	718	4180
N of Miss	54	93	101	76	324

Table 136: Which statement best describes rules about smoking inside your home or your family cars?

Response	6	8	10	12	Total	
Smoking is not allowed anywhere inside	60.7	63.5	64.1	71.1	64.2	
your home or cars						
Smoking is allowed in some places and at	12.2	10.7	10.9	8.9	10.9	
some times or in some cars						
Smoking is allowed anywhere inside the	3.1	3.4	4.7	3.9	3.7	
home or cars						
There are no rules about smoking inside	3.9	4.4	4.7	3.9	4.3	
the home or cars						
I don't know	20.1	18.0	15.6	12.2	17.0	
N of Valid	1164	1243	1080	719	4206	
N of Miss	50	86	87	75	298	

Table 137: Have you ever used e-cigarettes, e-cigars, or e-hookahs (vaping)?

Response	6	8	10	12	Total		-
Never	90.8	77.5	63.5	56.4	74.0		
Once or Twice	5.9	10.3	15.2	13.9	11.0		
Once in a while but not regularly	1.6	5.6	7.8	11.0	6.0		
Regularly in the past	1.2	4.0	7.5	9.4	5.1		
Regularly now	0.4	2.6	6.0	9.3	4.0		
N of Valid	1147	1242	1065	721	4175		
N of Miss	67	87	102	73	329		

Table 138: How frequently have you used e-cigarettes, e-cigars, or e-hookahs (vaping)?

Response	6	8	10	12	Total
Not at all	96.2	88.4	80.3	73.6	85.9
Less than 10 puffs per day	2.3	6.9	10.0	11.0	7.1
10 to 50 puffs per day	0.7	3.0	4.7	9.3	3.9
About one-half cartomiser per day	0.4	0.9	2.2	4.0	1.7
About one cartomiser per day	0.1	0.5	1.9	1.8	1.0
About one and one-half cartomisers per	0.2	0.0	0.6	0.1	0.:
day					
Two cartomisers or more per day	0.1	0.3	0.4	0.1	0.
N of Valid	1140	1240	1071	721	417
N of Miss	74	89	96	73	3

Table 139: During this school year, were you taught in any of your classes about the dangers of tobacco use?

Response	6	8	10	12	Total	
Never	21.0	20.7	29.6	36.0	25.7	
Rarely	15.8	15.7	20.5	22.2	18.1	
Sometimes	21.9	26.8	26.1	22.5	24.5	
Often	23.2	23.5	16.2	12.0	19.6	
Almost always	18.0	13.4	7.6	7.2	12.1	
N of Valid	1170	1248	1084	724	4226	
N of Miss	44	81	83	70	278	

Table 140: During the past 12 months, have you participated in any community activities to discourage people your age from using cigarettes, chewing tobacco, snuff, dip or cigars, e-cigarettes, e-cigars, or e-hookahs?

Response	6	8	10	12	Total	
Never	60.5	64.0	69.2	73.1	65.9	
Rarely	16.3	16.7	15.0	12.4	15.4	
Sometimes	11.7	10.8	9.6	8.4	10.3	
Often	6.9	4.8	3.7	3.1	4.8	
Almost always	4.6	3.6	2.5	3.1	3.5	
N of Valid	1158	1243	1075	717	4193	
N of Miss	56	86	92	77	311	

Table 141: Think back over the last two weeks. How many times have you had five or more alcoholic drinks in a row?

Response	6	8	10	12	Total
None	97.9	95.0	90.2	82.0	92.3
Once	0.9	2.1	4.3	7.4	3.2
Twice	0.4	1.4	2.3	5.4	2.1
3-5 times	0.3	1.0	1.7	2.5	1.3
6-9 times	0.3	0.3	0.7	1.4	0.
10 or more times	0.1	0.2	0.7	1.3	0
N of Valid	1149	1213	1067	707	4
N of Miss	65	116	100	87	

Table 142: During the past 30 days, how many times did you ride in a car or other vehicle driven by someone who had been drinking alcohol or using drugs to get high?

Response	6	8	10	12	Total
0 times	91.0	88.3	88.3	85.1	88.5
1 time	4.3	5.2	5.5	5.2	5
2 or 3 times	2.4	3.8	3.6	5.7	
4 or 5 times	0.4	0.7	1.0	1.3	
6 or more times	1.8	2.0	1.7	2.8	
N of Valid	1152	1227	1064	716	
N of Miss	62	102	103	78	

Table 143: During the past 30 days, how many times did you drive a car or other vehicle when you had been drinking alcohol or using drugs to get high?

Response	6	8	10	12	Total	
I did not drive a car in the past 30 days	51.1	55.4	43.8	28.6	46.6	
0 times	47.1	42.8	53.1	64.1	50.3	
1 time	0.9	1.2	1.0	2.9	1.4	
2 or 3 times	0.4	0.1	0.9	1.3	0.6	
4 or 5 times	0.2	0.2	0.7	8.0	0.4	
6 or more times	0.3	0.4	0.5	2.2	0.7	
N of Valid	1144	1214	1070	713	4141	
N of Miss	70	115	97	81	363	

Table 144: If you drank alcohol (not just a sip or taste) in the past year, where did you usually drink it?

Response	6	8	10	12	Total
I did not drink alcohol in the past year	93.1	85.0	69.2	59.5	78.8
At my home	4.1	7.9	12.5	13.1	8.9
At someone else's home	1.7	5.1	15.9	22.7	9.9
At an open area like a park, beach, field,	0.3	1.1	0.9	1.4	0.8
back road, woods, or a street corner					
At a sporting event or concert	0.2	0.1	0.3	0.1	0.2
At a restaurant, bar, or a nightclub	0.3	0.2	0.2	1.1	0.4
At an empty building or a construction	0.1	0.2	0.2	0.1	0.1
site					
At a hotel/motel	0.1	0.0	0.5	0.6	0.2
An a car	0.1	0.5	0.3	0.7	0.4
At school	0.2	0.1	0.2	0.6	0.2
N of Valid	1139	1218	1058	709	4124
N of Miss	75	111	109	85	380

Table 145: How do you feel about someone your age having one or two drinks of an alcoholic beverage nearly every day?

Response	6	8	10	12	Total	
Neither approve nor disapprove	20.5	25.7	34.1	37.2	28.4	
Somewhat disapprove	8.5	15.2	18.3	21.5	15.2	
Strongly disapprove	56.3	48.4	35.4	32.4	44.5	
Don't know or can't say	14.7	10.7	12.1	8.9	11.9	
N of Valid	1149	1233	1072	717	4171	
N of Miss	65	96	95	77	333	

Table 146: On how many occasions have you had alcoholic beverages (beer, wine or hard liquor) to drink in your lifetime - more than just a few sips?

Response	6	8	10	12	Total			
0	89.8	81.1	64.7	56.5	75.1			
1-2	6.4	9.8	14.6	12.3	10.5			
3-5	1.5	4.2	7.2	10.0	5.2			
6-9	1.0	2.0	4.2	3.5	2.6			
10+	1.3	2.9	9.4	17.7	6.6			
N of Valid	1163	1226	1057	710	4156			
N of Miss	51	103	110	84	348			

Table 147: On how many occasions have you drunk one of more drinks of an alcoholic beverage during the past 30 days?

Response	6	8	10	12	Total
0	98.5	95.1	87.5	77.8	91.2
1-2	1.0	3.5	8.1	13.4	5.7
3-5	0.3	1.1	2.9	4.5	1.9
6-9	0.0	0.1	0.8	2.0	0.
10+	0.2	0.2	0.8	2.3	(
N of Valid	1162	1223	1050	708	4
N of Miss	52	106	117	86	

Table 148: On how many occasions have you used marijuana (grass, pot) or hashish (hash, hash oil) in your lifetime?

Response	6	8	10	12	Total
0	97.7	91.1	80.4	70.7	86.7
1-2	0.8	3.8	6.7	8.2	4
3-5	0.9	1.6	3.2	3.8	
6-9	0.3	0.7	1.7	2.5	
10+	0.4	2.9	8.0	14.7	
N of Valid	1162	1215	1055	707	1
N of Miss	52	114	112	87	

Table 149: On how many occasions have you used marijuana (grass, pot) or hashish (hash, hash oil) during the past 30 days?

Response	6	8	10	12	Total
0	99.2	96.6	92.2	87.6	94.7
1-2	0.4	1.4	2.6	4.5	2
3-5	0.0	0.7	1.7	1.6	
6-9	0.1	0.4	1.1	0.6	
10+	0.3	0.9	2.4	5.8	
N of Valid	1160	1218	1051	708	
N of Miss	54	111	116	86	

Table 150: On how many occasions have you used LSD or other psychedelics in your lifetime?

Response	6	8	10	12	Total
0	99.7	99.2	98.5	95.3	98.5
1-2	0.3	0.5	0.9	3.4	1.0
3-5	0.0	0.3	0.4	0.3	0.
6-9	0.1	0.0	0.1	0.4	(
10+	0.0	0.0	0.2	0.6	
N of Valid	1158	1220	1050	709	
N of Miss	56	109	117	85	

Table 151: On how many occasions have you used LSD or other psychedelics during the past 30 days?

Response	6	8	10	12	Total
0	100.0	99.9	99.2	98.9	99.6
1-2	0.0	0.1	0.5	1.1	
3-5	0.0	0.0	0.2	0.0	
6-9	0.0	0.0	0.0	0.0	
10+	0.0	0.0	0.1	0.0	
N of Valid	1152	1222	1052	710	
N of Miss	62	107	115	84	

Table 152: On how many occasions have you used cocaine or crack in your lifetime?

Response	6	8	10	12	Total
0	99.7	99.3	98.3	97.2	98.8
1-2	0.2	0.6	1.0	2.0	0.8
3-5	0.1	0.0	0.4	0.6	0.2
6-9	0.0	0.1	0.2	0.0	0
10+	0.1	0.1	0.1	0.3	
N of Valid	1155	1221	1049	708	
N of Miss	59	108	118	86	

Table 153: On how many occasions have you used cocaine or crack during the past 30 days?

Response	6	8	10	12	Total
0	99.9	100.0	99.2	99.2	99.6
1-2	0.0	0.0	0.2	0.7	C
3-5	0.0	0.0	0.3	0.0	
6-9	0.0	0.0	0.1	0.0	
10+	0.1	0.0	0.2	0.1	
N of Valid	1154	1218	1051	708	
N of Miss	60	111	116	86	

Table 154: On how many occasions have you sniffed glue, breathed the contents of an aerosol spray can, or inhaled other gases or sprays, in order to get high in your lifetime?

Response	6	8	10	12	Total
0	95.9	94.4	93.8	96.1	95.0
1-2	2.9	3.9	3.4	3.1	3.3
3-5	0.5	0.9	1.2	0.7	0.
6-9	0.1	0.4	0.5	0.0	(
10+	0.6	0.4	1.0	0.1	
N of Valid	1156	1220	1053	710	
N of Miss	58	109	114	84	

Table 155: On how many occasions have you sniffed glue, breathed the contents of an aerosol spray can, or inhaled other gases or sprays, in order to get high during the past 30 days?

Response	6	8	10	12	Total
0	98.0	97.4	97.9	99.3	98.
1-2	1.5	2.2	1.2	0.4	
3-5	0.3	0.4	0.3	0.1	
6-9	0.1	0.0	0.0	0.0	
10+	0.2	0.0	0.6	0.1	
N of Valid	1153	1211	1051	705	
N of Miss	61	118	116	89	

Table 156: On how many occasions have you used Pegaramide (peg, Peggy, etc.) in your lifetime?

Response	6	8	10	12	Total
0	100.0	100.0	100.0	100.0	100.0
1-2	0.0	0.0	0.0	0.0	0.0
3-5	0.0	0.0	0.0	0.0	0.0
6-9	0.0	0.0	0.0	0.0	0.0
10+	0.0	0.0	0.0	0.0	0.0
N of Valid	1149	1217	1051	708	4125
N of Miss	65	112	116	86	379

Table 157: On how many occasions have you used Pegaramide (peg, Peggy, etc.) during the past 30 days?

Response	6	8	10	12	Total
0	100.0	100.0	100.0	100.0	100.0
1-2	0.0	0.0	0.0	0.0	0.0
3-5	0.0	0.0	0.0	0.0	0.0
6-9	0.0	0.0	0.0	0.0	0.0
10+	0.0	0.0	0.0	0.0	0.0
N of Valid	1151	1218	1050	707	4120
N of Miss	63	111	117	87	37

Table 158: On how many occasions have you used synthetic marijuana (K2, spice) in your lifetime?

Response	6	8	10	12	Total
0	99.1	98.0	97.9	97.7	98.3
1-2	0.6	0.9	1.7	1.7	1.2
3-5	0.1	0.3	0.1	0.1	0.2
6-9	0.0	0.2	0.1	0.1	0.1
10+	0.2	0.6	0.2	0.3	0.3
N of Valid	1155	1217	1052	709	4133
N of Miss	59	112	115	85	371

Table 159: On how many occasions have you used synthetic marijuana (K2, spice) during the past 30 days?

Response	6	8	10	12	Total
0	99.8	99.1	99.3	99.6	99.4
1-2	0.1	0.6	0.6	0.4	0.4
3-5	0.0	0.1	0.1	0.0	0.0
6-9	0.0	0.1	0.0	0.0	0.0
10+	0.1	0.2	0.0	0.0	0.1
N of Valid	1153	1214	1049	709	4125
N of Miss	61	115	118	85	379

Table 160: On how many occasions have you used methamphetamines (meth, speed, crank, crystal meth) in your lifetime?

Response	6	8	10	12	Total
0	99.7	99.3	99.2	98.9	99.3
1-2	0.2	0.5	0.5	0.7	0.4
3-5	0.1	0.0	0.1	0.0	0.0
6-9	0.0	0.0	0.0	0.3	0.0
10+	0.1	0.2	0.2	0.1	0.
N of Valid	1152	1216	1048	708	41
N of Miss	62	113	119	86	38

Table 161: On how many occasions have you used methamphetamines (meth, speed, crank, crystal meth) in the past 30 days?

Response	6	8	10	12	Total	
0	99.9	99.9	99.7	99.3	99.8	
1-2	0.0	0.0	0.2	0.6	0.1	
3-5	0.0	0.0	0.0	0.0	0.0	_
6-9	0.0	0.0	0.0	0.0	0.0	
10+	0.1	0.1	0.1	0.1	0.1	
N of Valid	1152	1216	1050	707	4125	
N of Miss	62	113	117	87	379	

Table 162: On how many occasions have you used other chemical products (bath salts, plant food, etc.) in your lifetime?

Response	6	8	10	12	Total
0	97.4	98.3	98.9	100.0	98.5
1-2	1.6	1.2	0.6	0.0	0.9
3-5	0.3	0.2	0.3	0.0	0.2
6-9	0.2	0.2	0.0	0.0	(
10+	0.4	0.2	0.3	0.0	
N of Valid	1154	1214	1049	706	
N of Miss	60	115	118	88	

Table 163: On how many occasions have you used other chemical products (bath salts, plant food, etc.) during the past 30 days?

Response	6	8	10	12	Total
0	98.7	99.6	99.4	100.0	99.4
1-2	1.0	0.1	0.2	0.0	
3-5	0.1	0.1	0.2	0.0	
6-9	0.0	0.1	0.0	0.0	
10+	0.3	0.2	0.2	0.0	
N of Valid	1149	1211	1052	708	
N of Miss	65	118	115	86	

Table 164: On how many occasions have you used heroin or other opiates in your lifetime?

Response	6	8	10	12	Total	
0	99.8	99.2	99.0	98.0	99.1	
1-2	0.2	0.7	0.3	0.7	0.5	
3-5	0.0	0.0	0.2	1.0	0.2	
6-9	0.0	0.0	0.2	0.1	0.1	
10+	0.0	0.1	0.3	0.1	0.1	
N of Valid	1155	1216	1052	706	4129	
N of Miss	59	113	115	88	375	

Table 165: On how many occasions have you used heroin or other opiates during the past 30 days?

Response	6	8	10	12	Total
0	99.8	99.7	99.6	99.6	99.7
1-2	0.0	0.1	0.2	0.3	0.1
3-5	0.0	0.1	0.2	0.0	0.1
6-9	0.0	0.0	0.0	0.0	0.
10+	0.2	0.2	0.0	0.1	0
N of Valid	1131	1199	1026	694	40
N of Miss	83	130	141	100	4!

Table 166: On how many occasions have you used MDMA ('X', 'E', or ecstasy) in your lifetime?

Response	6	8	10	12	Total
0	99.9	99.3	98.9	97.0	99.0
1-2	0.0	0.2	0.7	1.6	0.5
3-5	0.0	0.2	0.3	0.7	0
6-9	0.0	0.2	0.0	0.1	
10+	0.1	0.1	0.1	0.6	
N of Valid	1141	1211	1045	705	
N of Miss	73	118	122	89	

Table 167: On how many occasions have you used MDMA ('X', 'E', or ecstasy) during the past 30 days?

Response	6	8	10	12	Total
0	100.0	100.0	99.6	99.6	99.8
1-2	0.0	0.0	0.2	0.4	0
3-5	0.0	0.0	0.1	0.0	
6-9	0.0	0.0	0.1	0.0	
10+	0.0	0.0	0.0	0.0	
N of Valid	1137	1206	1043	706	
N of Miss	77	123	124	88	

Table 168: On how many occasions have you taken prescription drugs (such as Valium, Xanax, Ritalin, Adderall, OxyContin, Tramadol, or sleeping pills) not prescribed to you in your lifetime?

Response	6	8	10	12	Total
0	95.6	95.6	92.0	90.5	93.8
1-2	2.9	2.1	3.9	4.5	
3-5	0.5	1.0	1.6	2.7	
6-9	0.3	0.1	0.6	1.0	
10+	0.8	1.2	1.9	1.3	
N of Valid	1147	1213	1051	708	
N of Miss	67	116	116	86	

Table 169: On how many occasions have you taken prescription drugs (such as Valium, Xanax, Ritalin, Adderall, OxyContin, Tramadol, or sleeping pills) not prescribed to you during the past 30 days?

Response	6	8	10	12	Total
0	98.1	98.4	96.5	97.6	97.7
1-2	1.3	0.9	2.0	1.6	1.
3-5	0.3	0.3	0.9	0.6	(
6-9	0.1	0.1	0.3	0.1	
10+	0.3	0.2	0.4	0.1	
N of Valid	1148	1213	1052	708	
N of Miss	66	116	115	86	

Table 170: On how many occasions have you taken non-prescription medicines such as diet pills (for example, Dietac, Dexatrim or Prolamine), stay-awake pills (for example No-Doz, Vivarin, or Wake), or cough or cold medicines (robos, DXM, etc.) to get high in your lifetime?

Response	6	8	10	12	Total
0	98.9	98.4	97.1	96.8	97.9
1-2	0.6	0.7	1.4	1.6	1.0
3-5	0.2	0.2	0.6	1.1	0.4
6-9	0.1	0.2	0.1	0.1	0.1
10+	0.3	0.6	0.8	0.4	0.5
N of Valid	1151	1213	1050	708	4122
N of Miss	63	116	117	86	382

Table 171: On how many occasions have you taken non-prescription medicines such as diet pills (for example, Dietac, Dexatrim or Prolamine), stay-awake pills (for example No-Doz, Vivarin, or Wake), or cough or cold medicines (robos, DXM, etc.) to get high during the past 30 days?

Response	6	8	10	12	Total
0	99.7	98.8	99.1	99.2	99.2
1-2	0.1	0.7	0.3	0.6	
3-5	0.2	0.2	0.5	0.3	
6-9	0.0	0.1	0.1	0.0	
10+	0.1	0.2	0.0	0.0	
N of Valid	1150	1211	1051	708	
N of Miss	64	118	116	86	

Table 172: On how many occasions have you been drunk or very high from drinking alcoholic beverages during the past 30 days?

Response	6	8	10	12	Total
0	99.7	97.4	93.3	86.8	95.2
1-2	0.1	1.6	3.9	7.9	
3-5	0.1	0.7	1.7	2.3	
6-9	0.0	0.2	0.2	1.3	
10+	0.1	0.2	0.9	1.7	
N of Valid	1148	1209	1045	706	
N of Miss	66	120	122	88	

Table 173: On how many occasions have you drunk flavored alcoholic beverages, sometimes called 'alcopops' (like Mike's Hard Lemonade, Smirnoff Ice, Bacardi Breezers, etc.) in your lifetime?

Response	6	8	10	12	Total
0	97.6	90.9	81.4	72.2	87.1
1-2	1.8	4.7	8.4	8.9	5.6
3-5	0.3	2.3	3.4	5.5	
6-9	0.2	1.0	1.7	3.1	
10+	0.1	1.2	5.1	10.3	
N of Valid	1149	1215	1049	708	
N of Miss	65	114	118	86	

Table 174: On how many occasions have you drunk flavored alcoholic beverages, sometimes called 'alcopops' (like Mike's Hard Lemonade, Smirnoff Ice, Bacardi Breezers, etc.) during the past 30 days?

Response	6	8	10	12	Total
0	99.1	96.4	92.6	87.7	94.7
1-2	0.6	2.2	4.5	7.3	3.
3-5	0.2	1.0	1.8	2.1	
6-9	0.0	0.2	0.3	1.1	
10+	0.1	0.2	0.9	1.7	
N of Valid	1151	1209	1051	708	
N of Miss	63	120	116	86	

Table 175: If you smoked cigarettes (not just a puff or drag) in the past year, how did you usually get them?

Response	6	8	10	12	Total
I did not smoke cigarettes in the past year	95.9	92.0	87.9	85.7	91.0
I bought them myself with a fake ID	0.1	0.0	0.2	0.0	0.1
I bought them myself without a fake ID	0.1	0.1	0.1	1.6	0.3
I got them from someone I know age 18 or older	0.5	1.4	3.4	6.5	2.5
I got them from someone I know under age $18$	0.2	1.0	1.9	0.3	0.9
I got them from my brother or sister	0.3	0.2	0.1	0.3	0.2
I got them from home with my parents' permission	0.1	0.2	0.5	0.9	0.3
I got them from home without my parents' permission	1.1	1.8	1.4	0.6	1.3
I got them from another relative	0.2	0.4	0.6	0.3	0.4
A stranger bought them for me	0.1	0.1	0.2	1.0	0.3
I took them from a store or shop	0.0	0.1	0.1	0.0	0.0
Other	1.4	2.8	3.7	3.0	2.7
N of Valid	1133	1199	1035	697	4064
N of Miss	81	130	132	97	440

Table 176: If you used e-cigarettes, e-cigars, or e-hookahs (not just a puff or drag) in the past year, how did you usually get them? - I did not use e-cigarettes, e-cigars, or e-hookahs in the past year

Response	6	8	10	12	Total	
No	4.1	14.2	23.3	28.9	16.2	
Yes 9	95.9	85.8	76.7	71.1	83.8	
N of Valid	117	1183	1019	695	4014	
N of Miss	0	0	0	0	0	

Table 177: If you used e-cigarettes, e-cigars, or e-hookahs (not just a puff or drag) in the past year, how did you usually get them? - I bought them in a store such as a convenience store, supermarket, discount store, or gas station

Response	6	8	10	12	Total	
No	99.9	99.5	98.6	94.4	98.5	
Yes	0.1	0.5	1.4	5.6	1.5	
N of Valid	1117	1183	1019	695	4014	
N of Miss	0	0	0	0	0	

Table 178: If you used e-cigarettes, e-cigars, or e-hookahs (not just a puff or drag) in the past year, how did you usually get them? - I got them on the Internet

Response	6	8	10	12	Total
No	99.7	99.4	98.7	98.3	99.1
Yes	0.3	0.6	1.3	1.7	0.9
N of Valid	1117	1183	1019	695	4014
N of Miss	0	0	0	0	0

Table 179: If you used e-cigarettes, e-cigars, or e-hookahs (not just a puff or drag) in the past year, how did you usually get them? - I got them at a store that sells electronic cigarettes, such as a "vape shop"

Response	6	8	10	12	Total
No	99.7	99.5	98.4	96.1	98.7
Yes	0.3	0.5	1.6	3.9	1.3
N of Valid	1117	1183	1019	695	4014
N of Miss	0	0	0	0	0

Table 180: If you used e-cigarettes, e-cigars, or e-hookahs (not just a puff or drag) in the past year, how did you usually get them? - I got them from a family member

Response	6	8	10	12	Total
No	98.2	96.5	96.2	95.8	96.8
Yes	1.8	3.5	3.8	4.2	3.2
N of Valid	1117	1183	1019	695	4014
N of Miss	0	0	0	0	0

Table 181: If you used e-cigarettes, e-cigars, or e-hookahs (not just a puff or drag) in the past year, how did you usually get them? - I got them from a friend

Response	6	8	10	12	Total	
No	97.5	89.9	81.2	81.3	88.3	
Yes	2.5	10.1	18.8	18.7	11.7	
N of Valid	1117	1183	1019	695	4014	
N of Miss	0	0	0	0	0	

Table 182: If you used e-cigarettes, e-cigars, or e-hookahs (not just a puff or drag) in the past year, how did you usually get them? - A stranger got them for me

Response	6	8	10	12	Total		
No	99.6	99.3	98.2	98.8	99.1		
Yes	0.4	0.7	1.8	1.2	0.9		
N of Valid	1117	1183	1019	695	4014		
N of Miss	0	0	0	0	0		

Table 183: If you used e-cigarettes, e-cigars, or e-hookahs (not just a puff or drag) in the past year, how did you usually get them? - I took them from a store or shop

Response	6	8	10	12	Total	
No	100.0	99.8	99.6	99.6	99.8	
Yes	0.0	0.2	0.4	0.4	0.2	
N of Valid	1117	1183	1019	695	4014	
N of Miss	0	0	0	0	0	

Table 184: If you used e-cigarettes, e-cigars, or e-hookahs (not just a puff or drag) in the past year, how did you usually get them? - I got them some other way

Response	6	8	10	12	Total	
No	99.0	96.9	96.7	95.4	97.2	
Yes	1.0	3.1	3.3	4.6	2.8	
N of Valid	1117	1183	1019	695	4014	
N of Miss	0	0	0	0	0	

Table 185: If you used marijuana (grass, pot) (not just a puff or drag) in the past year, how did you usually get it? - I did not use marijuana (grass, pot) in the past year

Response	6	8	10	12	Total	
No	3.3	9.3	17.7	26.0	12.7	
Yes	96.7	90.7	82.3	74.0	87.3	
N of Valid	1112	1185	1026	692	4015	
N of Miss	0	0	0	0	0	

Table 186: If you used marijuana (grass, pot) (not just a puff or drag) in the past year, how did you usually get it? - I bought it myself

Response	6	8	10	12	Total
No	99.7	97.2	93.8	87.9	95.4
Yes	0.3	2.8	6.2	12.1	4.6
N of Valid	1112	1185	1026	692	4015
N of Miss	0	0	0	0	0

Table 187: If you used marijuana (grass, pot) (not just a puff or drag) in the past year, how did you usually get it? - I got it from someone at school

Response	6	8	10	12	Total	
No	99.6	98.4	96.2	95.5	97.7	
Yes	0.4	1.6	3.8	4.5	2.3	
N of Valid	1112	1185	1026	692	4015	
N of Miss	0	0	0	0	0	

Table 188: If you used marijuana (grass, pot) (not just a puff or drag) in the past year, how did you usually get it? - I got it from someone with a medical marijuana card

Response	6	8	10	12	Total	
No	99.8	99.0	98.9	98.4	99.1	
Yes	0.2	1.0	1.1	1.6	0.9	
N of Valid	1112	1185	1026	692	4015	
N of Miss	0	0	0	0	0	

Table 189: If you used marijuana (grass, pot) (not just a puff or drag) in the past year, how did you usually get it? - I got it from my brother or sister

Response	6	8	10	12	Total	
No	99.5	99.1	98.1	98.3	98.8	
Yes	0.5	0.9	1.9	1.7	1.2	
N of Valid	1112	1185	1026	692	4015	
N of Miss	0	0	0	0	0	

Table 190: If you used marijuana (grass, pot) (not just a puff or drag) in the past year, how did you usually get it? - I got it from another relative

Response	6	8	10	12	Total	
No	99.3	98.3	97.4	97.5	98.2	
Yes	0.7	1.7	2.6	2.5	1.8	
N of Valid	1112	1185	1026	692	4015	
N of Miss	0	0	0	0	0	

Table 191: If you used marijuana (grass, pot) (not just a puff or drag) in the past year, how did you usually get it? - Other

Response	6	8	10	12	Total	
No	97.3	94.7	93.6	89.6	94.2	
Yes	2.7	5.3	6.4	10.4	5.8	
N of Valid	1112	1185	1026	692	4015	
N of Miss	0	0	0	0	0	

Table 192: If you drank alcohol (not just a sip or taste) in the past year, how did you usually get it?

Response	6	8	10	12	Total
I did not drink alcohol in the past year	93.3	85.4	71.4	62.8	80.1
I bought it myself with a fake ID	0.1	0.3	0.0	0.3	0.1
I bought it myself without a fake ID	0.0	0.2	0.2	0.7	0.2
I got it from someone I know age 21 or older $ \\$	0.5	2.0	5.7	15.9	4.9
I got it from someone I know under age 21	0.1	1.4	4.0	5.2	2.3
I got it from my brother or sister	0.5	0.3	1.5	0.7	0.7
I got it from home with my parents' permission	1.5	3.6	4.5	5.3	3.5
I got it from home without my parents' permission	1.2	2.2	3.3	1.7	2.1
I got it from another relative	0.5	1.9	3.2	1.6	1.8
A stranger bought it for me	0.0	0.3	0.5	0.9	0.4
I took it from a store or shop	0.0	0.0	0.0	0.3	0.0
Other	2.3	2.5	5.8	4.7	3.7
N of Valid	1110	1181	1026	699	4016
N of Miss	104	148	141	95	488

Table 193: If you used prescription drugs or over the counter drugs without a doctor telling you to use it or for the purpose of getting high, where did you get these drugs? - Did not use

Response	6	8	10	12	Total	
No	1.2	2.1	5.3	7.1	3.5	
Yes	98.8	97.9	94.7	92.9	96.5	
N of Valid	1110	1189	1024	693	4016	
N of Miss	0	0	0	0	0	

Table 194: If you used prescription drugs or over the counter drugs without a doctor telling you to use it or for the purpose of getting high, where did you get these drugs? Bought or took from store or shop

Response	6	8	10	12	Total
No	99.8	99.3	99.1	99.4	99.4
Yes	0.2	0.7	0.9	0.6	0.6
N of Valid	1110	1189	1024	693	4016
N of Miss	0	0	0	0	0

Table 195: If you used prescription drugs or over the counter drugs without a doctor telling you to use it or for the purpose of getting high, where did you get these drugs? Got from parents with permission

Response	6	8	10	12	Total	
No	99.7	99.5	98.9	98.8	99.3	
Yes	0.3	0.5	1.1	1.2	0.7	
N of Valid	1110	1189	1024	693	4016	
N of Miss	0	0	0	0	0	

Table 196: If you used prescription drugs or over the counter drugs without a doctor telling you to use it or for the purpose of getting high, where did you get these drugs? Got from home without permission

Response	6	8	10	12	Total
No	99.6	99.4	98.4	99.4	99.2
Yes	0.4	0.6	1.6	0.6	0.8
N of Valid	1110	1189	1024	693	4016
N of Miss	0	0	0	0	0

Table 197: If you used prescription drugs or over the counter drugs without a doctor telling you to use it or for the purpose of getting high, where did you get these drugs? Got from relative with permission

Response	6	8	10	12	Total	
No	99.5	99.7	99.6	99.4	99.6	
Yes	0.5	0.3	0.4	0.6	0.4	
N of Valid	1110	1189	1024	693	4016	
N of Miss	0	0	0	0	0	

Table 198: If you used prescription drugs or over the counter drugs without a doctor telling you to use it or for the purpose of getting high, where did you get these drugs? 
Got from relative without permission

Response	6	8	10	12	Total	
No	99.8	99.7	99.7	99.1	99.6	
Yes	0.2	0.3	0.3	0.9	0.4	
N of Valid	1110	1189	1024	693	4016	
N of Miss	0	0	0	0	0	

Table 199: If you used prescription drugs or over the counter drugs without a doctor telling you to use it or for the purpose of getting high, where did you get these drugs? Got from friend's home with permission

Response	6	8	10	12	Total
No	99.7	99.6	99.2	98.6	99.4
Yes	0.3	0.4	0.8	1.4	0.6
N of Valid	1110	1189	1024	693	4016
N of Miss	0	0	0	0	0

Table 200: If you used prescription drugs or over the counter drugs without a doctor telling you to use it or for the purpose of getting high, where did you get these drugs? Got from friend's home without permission

Response	6	8	10	12	Total
No	99.8	99.8	99.8	99.4	99.8
Yes	0.2	0.2	0.2	0.6	0.2
N of Valid	1110	1189	1024	693	4016
N of Miss	0	0	0	0	0

Table 201: If you used prescription drugs or over the counter drugs without a doctor telling you to use it or for the purpose of getting high, where did you get these drugs? 
Got from friend at school

Response	6	8	10	12	Total	
No	99.9	99.6	99.6	99.4	99.7	
Yes	0.1	0.4	0.4	0.6	0.3	
N of Valid	1110	1189	1024	693	4016	
N of Miss	0	0	0	0	0	

Table 202: If you used prescription drugs or over the counter drugs without a doctor telling you to use it or for the purpose of getting high, where did you get these drugs? Got from friend at party

Response	6	8	10	12	Total
No	99.5	99.9	99.1	98.6	99.4
Yes	0.5	0.1	0.9	1.4	0.6
N of Valid	1110	1189	1024	693	4016
N of Miss	0	0	0	0	0

Table 203: If you used prescription drugs or over the counter drugs without a doctor telling you to use it or for the purpose of getting high, where did you get these drugs? Got from friend, elsewhere

Response	6	8	10	12	Total	
No	99.6	99.5	98.9	97.5	99.1	
Yes	0.4	0.5	1.1	2.5	0.9	
N of Valid	1110	1189	1024	693	4016	
N of Miss	0	0	0	0	0	

Table 204: If you used prescription drugs or over the counter drugs without a doctor telling you to use it or for the purpose of getting high, where did you get these drugs? 
Got from internet sale

Response	6	8	10	12	Total
No	99.9	99.7	99.1	99.4	99.6
Yes	0.1	0.3	0.9	0.6	0.4
N of Valid	1110	1189	1024	693	4016
N of Miss	0	0	0	0	0

Table 205: During the last month, about how many marijuana cigarettes, or the equivalent, did you smoke a day, on the average?

Response	6	8	10	12	Total
None	98.4	95.4	91.6	91.2	94.6
Less than 1 a day	0.7	2.4	3.1	2.7	2.2
1 a day	0.2	0.4	1.6	2.0	0.9
2-3 a day	0.5	0.8	1.6	2.5	1.2
4-6 a day	0.1	0.4	0.6	1.0	0.5
7-10 a day	0.0	0.3	0.7	0.1	0.3
11 or more a day	0.1	0.3	0.9	0.4	0.4
N of Valid	1131	1184	1028	692	403
N of Miss	83	145	139	102	46

Table 206: How wrong do your friends feel it would be for YOU to: have one or two drinks of an alcoholic beverage nearly every day?

Response	6	8	10	12	Total	
Very wrong	78.3	64.1	49.3	46.5	61.3	
Wrong	14.5	21.1	26.5	26.5	21.6	
A little bit wrong	5.2	8.8	14.4	15.4	10.4	
Not at all wrong	2.1	6.0	9.8	11.6	6.8	
N of Valid	1141	1203	1041	701	4086	
N of Miss	73	126	126	93	418	

Table 207: How wrong do your friends feel it would be for YOU to: smoke tobacco?

Response	6	8	10	12	Total	
Very wrong	83.6	71.5	59.4	53.1	68.6	
Wrong	11.1	16.5	24.0	23.3	18.1	
A little bit wrong	3.6	7.7	9.2	16.1	8.4	
Not at all wrong	1.7	4.2	7.3	7.4	4.9	
N of Valid	1135	1201	1040	700	4076	
N of Miss	79	128	127	94	428	

Table 208: How wrong do your friends feel it would be for YOU to: smoke marijuana?

Response	6	8	10	12	Total			
Very wrong 8	85.7	70.2	47.1	40.5	63.5			
Wrong	8.2	13.3	18.0	19.9	14.2			
A little bit wrong	3.2	9.0	16.7	16.3	10.6			
Not at all wrong	2.9	7.5	18.3	23.3	11.7			
N of Valid 1	1135	1194	1039	699	4067			
N of Miss	79	135	128	95	437			

Table 209: How wrong do your friends feel it would be for YOU to: use prescription drugs not prescribed to you?

Response	6	8	10	12	Total			
Very wrong	85.8	78.8	68.9	72.1	77.1			
Wrong	9.0	13.4	19.4	18.3	14.5			
A little bit wrong	3.2	4.8	7.1	6.4	5.2			
Not at all wrong	2.0	3.0	4.6	3.1	3.2			
N of Valid	1134	1198	1030	700	4062			
N of Miss	80	131	137	94	442			

Table 210: How wrong would most adults (over 21) in your neighborhood think it is for kids your age: to use marijuana?

Response	6	8	10	12	Total	
Very wrong	89.7	76.4	63.1	64.2	74.6	
Wrong	6.6	13.6	18.2	17.7	13.5	
A little bit wrong	2.2	6.8	10.4	10.3	7.0	
Not at all wrong	1.5	3.3	8.2	7.8	4.8	
N of Valid	1129	1194	1031	696	4050	
N of Miss	85	135	136	98	454	

Table 211: How wrong would most adults (over 21) in your neighborhood think it is for kids your age: to drink alcohol?

Response	6	8	10	12	Total
Very wrong	83.8	71.8	58.8	58.5	69.6
Wrong	9.9	16.6	21.8	20.9	16.8
A little bit wrong	4.6	8.7	12.3	14.5	9.5
Not at all wrong	1.6	2.9	7.0	6.0	4.1
N of Valid	1126	1190	1030	697	4043
N of Miss	88	139	137	97	461

Table 212: How wrong would most adults (over 21) in your neighborhood think it is for kids your age: to smoke cigarettes?

Response	6	8	10	12	Total	
Very wrong	85.2	76.3	67.6	66.4	74.9	
Wrong	10.3	14.5	20.4	21.4	16.0	
A little bit wrong	2.9	6.8	6.1	8.5	5.8	
Not at all wrong	1.5	2.4	5.8	3.7	3.2	
N of Valid	1125	1190	1029	696	4040	
N of Miss	89	139	138	98	464	

Table 213: How much do each of the following statements describe your neighborhood? crime and/or drug selling

Response	6	8	10	12	Total	
NO!	80.3	71.9	67.7	69.5	72.8	
no	11.4	17.5	18.2	17.1	15.9	
yes	5.9	8.0	10.4	9.1	8.2	
YES!	2.3	2.6	3.7	4.3	3.1	
N of Valid	1118	1185	1032	695	4030	
N of Miss	96	144	135	99	474	

Table 214: How much do each of the following statements describe your neighborhood? fights

Response	6	8	10	12	Total
NO!	69.9	70.1	66.8	71.9	69.5
no	15.8	20.0	21.3	19.0	19.0
yes	10.5	6.9	8.5	5.8	8.1
YES!	3.8	3.0	3.4	3.3	3.4
N of Valid	1118	1185	1028	694	4(
N of Miss	96	144	139	100	

Table 215: How much do each of the following statements describe your neighborhood? lots of empty or abandoned buildings

Response	6	8	10	12	Total	
NO!	73.3	70.2	67.7	70.5	70.5	
no	17.3	20.5	22.1	19.8	19.9	
yes	6.9	7.2	7.7	6.3	7.1	
YES!	2.5	2.1	2.5	3.3	2.5	
N of Valid	1117	1186	1028	696	4027	
N of Miss	97	143	139	98	477	

Table 216: How much do each of the following statements describe your neighborhood? lots of graffiti

Response	6	8	10	12	Total	
NO!	83.5	78.5	74.3	77.8	78.7	
no	13.2	18.4	21.8	18.4	17.8	
yes	2.2	2.3	2.6	2.6	2.4	
YES!	1.2	0.8	1.4	1.2	1.1	
N of Valid	1110	1178	1019	689	3996	
N of Miss	104	151	148	105	508	

Table 217: I feel safe in my neighborhood.

Response	6	8	10	12	Total
NO!	5.7	3.1	4.9	5.2	4.7
no	7.8	7.3	8.1	7.2	7.6
yes	38.7	44.6	43.7	42.9	42.4
YES!	47.8	45.0	43.3	44.6	45.3
N of Valid	1124	1176	1027	690	401
N of Miss	90	153	140	104	48

Table 218: If a kid smoked marijuana in your neighborhood would he or she be caught by the police?

Response	6	8	10	12	Total	
NO!	17.1	21.4	32.4	34.9	25.3	
no	22.2	38.4	41.6	41.1	35.2	
yes	30.1	23.5	17.8	16.1	22.6	
YES!	30.6	16.7	8.3	7.9	16.9	
N of Valid	1122	1185	1030	694	4031	
N of Miss	92	144	137	100	473	

Table 219: If a kid drank some beer, wine or hard liquor (for example, vodka, whiskey, or gin) in your neighborhood would he or she be caught by the police?

Response	6	8	10	12	Total	
NO!	19.2	23.8	35.9	38.3	28.1	
no	27.5	44.2	43.6	43.4	39.2	
yes	26.7	19.2	13.9	11.7	18.6	
YES!	26.7	12.8	6.6	6.6	14.0	
N of Valid	1121	1183	1028	692	4024	
N of Miss	93	146	139	102	480	

Table 220: If a kid carried a handgun in your neighborhood would he or she be caught by the police?

Response	6	8	10	12	Total	
NO!	16.9	20.2	28.6	30.3	23.2	
no	16.7	28.5	29.7	30.7	25.9	
yes	28.7	26.9	25.0	23.1	26.3	
YES!	37.6	24.3	16.7	15.9	24.6	
N of Valid	1117	1184	1026	693	4020	
N of Miss	97	145	141	101	484	

Table 221: If you wanted to get some cigarettes, how easy would it be for you to get some?

Response	6	8	10	12	Total	
Very hard	78.8	61.1	46.6	36.9	58.0	
Sort of hard	9.1	16.1	17.2	16.0	14.5	
Sort of easy	6.7	14.4	20.6	23.5	15.5	
Very easy	5.3	8.4	15.6	23.6	12.1	
N of Valid	1087	1187	1018	694	3986	
N of Miss	127	142	149	100	518	

Table 222: If you wanted to get some beer, wine or hard liquor (for example, vodka, whiskey, or gin), how easy would it be for you to get some?

Response	6	8	10	12	Total	
Very hard	76.8	53.5	40.7	34.3	53.2	
Sort of hard	9.3	16.9	14.6	12.3	13.4	
Sort of easy	7.6	17.1	22.5	23.3	17.0	
Very easy	6.4	12.5	22.2	30.1	16.4	
N of Valid	1081	1184	1020	691	3976	
N of Miss	133	145	147	103	528	

Table 223: If you wanted to get a drug like cocaine, LSD, or amphetamines, how easy would it be for you to get some?

Response	6	8	10	12	Total
Very hard	92.5	84.4	73.6	66.5	80.7
Sort of hard	4.8	9.4	14.3	17.8	10.9
Sort of easy	1.1	3.6	6.1	7.4	4.2
Very easy	1.6	2.5	6.0	8.4	4
N of Valid	1084	1182	1019	692	
N of Miss	130	147	148	102	

Table 224: If you wanted to get a handgun, how easy would it be for you to get one?

Response	6	8	10	12	Total			
Very hard	78.9	66.2	60.1	60.4	67.1			
Sort of hard	8.8	13.4	15.4	14.6	12.9			
Sort of easy	6.3	11.1	11.2	10.3	9.7			
Very easy	6.0	9.3	13.3	14.7	10.4			
N of Valid	1081	1180	1015	692	3968	 		
N of Miss	133	149	152	102	536			

Table 225: If you wanted to get some marijuana, how easy would it be for you to get some?

Response	6	8	10	12	Total	
Very hard	89.2	70.1	48.3	41.4	64.7	
Sort of hard	5.3	10.0	11.6	11.5	9.4	
Sort of easy	3.0	10.2	17.2	15.6	11.0	
Very easy	2.6	9.7	22.9	31.6	15.0	
N of Valid	1079	1178	1015	694	3966	
N of Miss	135	151	152	100	538	

Table 226: If you wanted to get prescription drugs for the purpose of getting high, how easy would it be for you to get some?

Response	6	8	10	12	Total
Very hard	85.6	71.0	56.3	53.1	68.1
Sort of hard	6.4	10.4	16.8	17.7	12.2
Sort of easy	3.7	10.2	13.0	12.6	9.5
Very easy	4.4	8.5	13.9	16.6	10.2
N of Valid	1080	1178	1019	693	3970
N of Miss	134	151	148	101	534

Table 227: If you wanted to get synthetic marijuana such as K2 or chemical products such as bath salts to get high, how easy would it be for you to get some?

Response	6	8	10	12	Total	
Very hard	92.3	83.0	71.0	68.7	79.9	
Sort of hard	3.8	8.2	16.2	16.5	10.5	
Sort of easy	1.9	4.6	6.1	7.1	4.7	
Very easy	1.9	4.2	6.7	7.8	4.9	
N of Valid	1080	1180	1017	693	3970	
N of Miss	134	149	150	101	534	

Table 228: If you wanted to get steroids to use or to enhance athletic performance, how easy would it be for you to get some?

Response	6	8	10	12	Total	
Very hard	90.1	82.5	74.2	71.3	80.5	
Sort of hard	5.8	10.6	13.5	16.1	11.0	
Sort of easy	2.0	3.6	6.2	6.6	4.4	
Very easy	2.0	3.4	6.1	5.9	4.2	
N of Valid	1080	1181	1019	694	3974	
N of Miss	134	148	148	100	530	

Table 229: If you wanted to get e-cigarettes, e-cigars, or e-hookahs, how easy would it be for you to get some?

Response	6	8	10	12	Total	
Very hard 8	83.8	63.0	47.8	40.4	60.8	
Sort of hard	6.6	10.1	9.9	9.1	8.9	
Sort of easy	4.2	12.5	14.9	13.1	11.0	
Very easy	5.5	14.4	27.4	37.4	19.3	
N of Valid 1	1080	1184	1019	693	3976	
N of Miss	134	145	148	101	528	

Table 230: During the past 12 months, have you participated in any alcohol prevention programs or seen any alcohol prevention messages in your school or community? Yes, a school-based program focused on preventing underage drinking and/or drinking and driving.

Response	6	8	10	12	Total	
No	68.7	75.9	81.8	83.0	76.7	
Yes	31.3	24.1	18.2	17.0	23.3	
N of Valid	1074	1176	1013	694	3957	
N of Miss	0	0	0	0	0	

Table 231: During the past 12 months, have you participated in any alcohol prevention programs or seen any alcohol prevention messages in your school or community? Yes, a community-based program focused on preventing underage drinking and/or drinking and driving (for example, through your church or temple or through youth groups like Boys and Girls Club or 4-H).

Response	6	8	10	12	Total	
No	88.9	91.8	94.0	94.7	92.1	
Yes	11.1	8.2	6.0	5.3	7.9	
N of Valid	1074	1176	1013	694	3957	
N of Miss	0	0	0	0	0	

Table 232: During the past 12 months, have you participated in any alcohol prevention programs or seen any alcohol prevention messages in your school or community? Yes, a media campaign addressing underage drinking and/or drinking and driving (for example, newspaper ads, posters, pamphlets, radio, TV).

Response	6	8	10	12	Total
No	90.5	89.5	91.2	92.5	90.8
Yes	9.5	10.5	8.8	7.5	9.2
N of Valid	1074	1176	1013	694	3957
N of Miss	0	0	0	0	0

Table 233: During the past 12 months, have you participated in any alcohol prevention programs or seen any alcohol prevention messages in your school or community? No

Response	6	8	10	12	Total	
No	36.4	30.6	25.5	21.2	29.2	
Yes	63.6	69.4	74.5	78.8	70.8	
N of Valid	1074	1176	1013	694	3957	
N of Miss	0	0	0	0	0	

Table 234: How wrong do your parents feel it would be for YOU to: have one or two drinks of an alcoholic beverate nearly every day?

Response	6	8	10	12	Total
Very wrong	90.6	87.0	80.2	78.6	84.8
Wrong	6.5	8.8	12.0	12.4	9.6
A little bit wrong	1.9	2.8	4.9	6.1	3.7
Not at all wrong	1.0	1.4	2.9	2.9	1.9
N of Valid	1106	1178	1013	691	398
N of Miss	108	151	154	103	516

Table 235: How wrong do your parents feel it would be for YOU to: smoke tobacco?

Response	6	8	10	12	Total
Very wrong	94.5	91.2	84.4	81.9	88.8
Wrong	4.0	6.1	10.2	11.5	7.5
A little bit wrong	8.0	2.0	2.8	5.1	2.4
Not at all wrong	0.7	0.6	2.6	1.6	1.3
N of Valid	1109	1177	1009	689	3984
N of Miss	105	152	158	105	520

Table 236: How wrong do your parents feel it would be for YOU to: smoke marijuana?

Response	6	8	10	12	Total
Very wrong	95.3	89.3	77.0	73.7	85.1
Wrong	2.5	4.2	10.7	10.0	6.4
A little bit wrong	1.2	4.0	6.7	9.3	4.8
Not at all wrong	1.0	2.6	5.6	7.0	3.6
N of Valid	1105	1175	1008	688	39
N of Miss	109	154	159	106	

Table 237: How wrong do your parents feel it would be for YOU to: use prescription drugs not prescribed to you?

Response	6	8	10	12	Total
Very wrong	94.0	92.5	87.6	89.1	91.1
Wrong	3.6	4.7	8.1	7.3	5.7
A little bit wrong	1.4	2.0	2.7	2.3	2.1
Not at all wrong	1.1	0.8	1.6	1.3	1.2
N of Valid	1108	1175	1008	689	3980
N of Miss	106	154	159	105	524

Table 238: How wrong do your parents feel it would be for YOU to: steal something?

Response	6	8	10	12	Total	
Very wrong	90.1	86.4	83.2	86.3	86.6	
Wrong	8.4	10.0	12.6	9.4	10.1	
A little bit wrong	1.0	2.7	2.9	3.2	2.4	
Not at all wrong	0.5	0.9	1.3	1.0	0.9	
N of Valid	1103	1168	1007	688	3966	
N of Miss	111	161	160	106	538	

Table 239: How wrong do your parents feel it would be for YOU to: draw graffiti, write things, or draw pictures on buildings or other property (without the owner's permission)?

Response	6	8	10	12	Total
Very wrong	90.6	84.8	81.6	82.7	85.2
Wrong	6.4	10.2	11.7	11.3	9.7
A little bit wrong	2.0	3.5	4.8	3.8	3.4
Not at all wrong	1.0	1.5	1.9	2.2	1.
N of Valid	1106	1175	1008	688	3
N of Miss	108	154	159	106	

Table 240: How wrong do your parents feel it would be for YOU to: pick a fight with someone?

Response	6	8	10	12	Total	
Very wrong	69.8	63.7	62.1	67.9	65.7	
Wrong	18.8	20.8	21.2	19.2	20.1	
A little bit wrong	9.1	12.3	12.8	10.6	11.2	
Not at all wrong	2.4	3.1	3.9	2.3	3.0	
N of Valid	1104	1177	1009	688	3978	
N of Miss	110	152	158	106	526	

Table 241: During the past 12 months, have you talked with at least one of your parents about the dangers of underage drinking and/or drinking and driving? By parents, we mean either your biological parents, adoptive parents, or adult guardians - whether or not they live with you.

Response	6	8	10	12	Total	
No	49.4	48.0	54.1	55.5	51.3	
Yes	50.6	52.0	45.9	44.5	48.7	
N of Valid	1035	1122	964	660	3781	
N of Miss	179	207	203	134	723	

Table 242: The rules in my family are clear.

Response	6	8	10	12	Total		
NO!	7.1	5.5	8.2	8.6	7.1		
no	5.5	6.3	6.9	6.3	6.2		
yes	27.8	32.5	36.5	34.3	32.5		
YES!	59.6	55.7	48.5	50.9	54.1		
N of Valid	1090	1166	1005	686	3947		
N of Miss	124	163	162	108	557		

Table 243: People in my family have serious arguments about the same things, and often insult or yell at each other.

Response	6	8	10	12	Total		
NO!	43.3	36.9	31.4	36.2	37.2		
no	30.8	34.9	35.7	35.5	34.1		
yes	16.7	17.8	20.9	17.5	18.2		
YES!	9.2	10.4	12.0	10.8	10.5		
N of Valid	1089	1164	1003	687	3943		
N of Miss	125	165	164	107	561		

Table 244: When I am not at home, one of my parents knows where I am and who I am with.

Response	6	8	10	12	Total	
NO!	7.4	5.9	9.5	9.8	7.9	
no	3.9	4.1	5.6	5.8	4.7	
yes	24.1	31.5	36.7	37.3	31.8	
YES!	64.6	58.4	48.3	47.1	55.6	
N of Valid	1092	1164	1003	686	3945	
N of Miss	122	165	164	108	559	

Table 245: My family has clear rules about alcohol and drug use.

Response	6	8	10	12	Total		
NO!	8.8	7.2	9.8	9.5	8.7		
no	4.7	7.8	9.3	9.8	7.7		
yes	17.7	22.4	30.6	31.4	24.8		
YES!	68.7	62.6	50.3	49.3	58.8		
N of Valid	1078	1165	1002	685	3930		
N of Miss	136	164	165	109	574		

Table 246: If you skipped school would you be caught by your parents?

Response	6	8	10	12	Total		
NO!	7.8	7.6	11.2	13.8	9.6		
no	5.4	10.5	13.5	16.6	10.9		
yes	20.9	25.2	32.7	31.5	27.0		
YES!	66.0	56.8	42.6	38.1	52.5		
N of Valid	1083	1165	1004	682	3934		
N of Miss	131	164	163	112	570		

Table 247: My parents ask if I've gotten my homework done.

Response	6	8	10	12	Total	
NO!	8.8	9.3	15.2	19.8	12.5	
no	7.8	14.7	18.4	22.4	15.1	
yes	26.5	30.3	32.3	31.1	29.9	
YES!	56.9	45.7	34.1	26.6	42.5	
N of Valid	1087	1166	1003	687	3943	
N of Miss	127	163	164	107	561	

Table 248: Would your parents know if you did not come home on time?

Response	6	8	10	12	Total		
NO!	7.1	6.4	8.9	12.1	8.2		
no	5.4	8.7	7.7	9.8	7.7		
yes	22.4	25.9	34.8	34.3	28.7		
YES!	65.1	59.0	48.7	43.8	55.4		
N of Valid	1085	1167	1003	685	3940		
N of Miss	129	162	164	109	564		

Table 249: Do you know how to properly dispose of leftover prescription drugs?

Response	6	8	10	12	Total	
No	78.5	69.6	60.1	58.6	67.6	
Yes	21.5	30.4	39.9	41.4	32.4	
N of Valid	1021	1130	985	679	3815	
N of Miss	193	199	182	115	689	

Table 250: Have any of your brothers or sisters ever: drunk beer, wine or hard liquor (for example, vodka, whiskey or gin)?

Response	6	8	10	12	Total	
No	79.7	64.2	53.1	50.7	63.3	
Yes	16.2	31.0	41.2	44.0	31.8	
I don't have any brothers or sisters	4.0	4.8	5.6	5.4	4.9	
N of Valid	1090	1171	1011	689	3961	
N of Miss	124	158	156	105	543	

Table 251: Have any of your brothers or sisters ever: smoked marijuana?

Response	6	8	10	12	Total
No	90.2	78.1	66.0	62.8	75.7
Yes	6.1	17.1	28.2	31.8	19.4
I don't have any brothers or sisters	3.8	4.9	5.8	5.4	4.9
N of Valid	1087	1167	1007	689	3950
N of Miss	127	162	160	105	554

Table 252: Have any of your brothers or sisters ever: smoked cigarettes?

Response	6	8	10	12	Total		
No	85.2	76.8	69.7	68.4	75.8		
Yes	10.9	18.4	24.6	26.3	19.3		
I don't have any brothers or sisters	3.9	4.8	5.7	5.4	4.9		
N of Valid	1088	1166	1010	689	3953		
N of Miss	126	163	157	105	551		

Table 253: Have any of your brothers or sisters ever: taken a handgun to school?

Response	6	8	10	12	Total
No	94.7	93.8	92.7	92.6	93.5
Yes	1.4	1.3	1.7	2.0	1.5
I don't have any brothers or sisters	3.9	5.0	5.7	5.4	4.9
N of Valid	1089	1168	1007	688	3952
N of Miss	125	161	160	106	552

Table 254: Have any of your brothers or sisters ever: been suspended or expelled from school?

Response	6	8	10	12	Total	
No	79.1	74.0	70.9	73.5	74.5	
Yes	16.7	21.2	23.3	21.0	20.5	
I don't have any brothers or sisters	4.1	4.8	5.8	5.5	5.0	
N of Valid	1087	1166	1007	686	3946	
N of Miss	127	163	160	108	558	

Table 255: Have any of your brothers or sisters ever: used e-cigarettes, e-cigars or e-hookahs (vaping)?

Response	6	8	10	12	Total	
No	84.7	71.3	64.0	63.3	71.7	
Yes	11.1	23.8	30.4	31.3	23.3	
I don't have any brothers or sisters	4.1	4.9	5.6	5.4	5.0	
N of Valid	1087	1168	1011	687	3953	
N of Miss	127	161	156	107	551	

Table 256: Have any of your brothers or sisters ever: used prescription drugs not prescribed to him/her?

Response	6	8	10	12	Total
No	92.4	87.6	83.6	85.3	87.5
Yes	3.5	7.3	10.6	9.2	7.4
I don't have any brothers or sisters	4.1	5.1	5.8	5.5	5.1
N of Valid	1087	1171	1007	687	3952
N of Miss	127	158	160	107	552

Table 257: Have you changed homes in the past year (the last 12 months)?

Response	5	3 10	12	Total
No 72.	4 74.	76.0	78.5	74.9
Yes 27.	5 25.	24.0	21.5	25.1
N of Valid 107	3 114	988	675	3882
N of Miss 14	1 18	179	119	622

Table 258: How many times have you changed homes since kindergarten?

Response	6	8	10	12	Total	
Never	32.9	30.1	30.6	26.8	30.5	
1 or 2 times	32.8	32.9	31.1	30.5	32.0	
3 or 4 times	20.2	20.9	19.0	19.8	20.0	
5 or 6 times	7.9	8.0	9.4	10.1	8.7	
7 or more times	6.2	8.0	9.9	12.9	8.8	
N of Valid	1087	1158	1003	683	3931	
N of Miss	127	171	164	111	573	

Table 259: Have you changed schools (including changing from elementary to middle and middle to high school) in the past year?

Response	6	8	10	12	Total	
No	56.3	57.0	70.6	78.6	64.0	
Yes	43.7	43.0	29.4	21.4	36.0	
N of Valid	1072	1141	994	676	3883	
N of Miss	142	188	173	118	621	

Table 260: How many times have you changed schools since kindergarten (including changing from elementary to middle and middle to high school)?

Response	6	8	10	12	Total
Never	36.8	31.0	31.7	32.3	33.0
1 or 2 times	33.0	29.4	24.1	24.6	28.2
3 or 4 times	16.3	25.0	26.2	23.8	22.7
5 or 6 times	10.0	8.7	10.7	12.3	10.2
7 or more times	3.9	5.9	7.3	7.0	5.9
N of Valid	1068	1155	1006	682	3911
N of Miss	146	174	161	112	593

Table 261: Has anyone in your family ever had severe alcohol or drug problems?

Response	6	8	10	12	Total	
No	69.8	60.7	54.0	53.1	60.2	
Yes	30.2	39.3	46.0	46.9	39.8	
N of Valid	1063	1156	1005	676	3900	
N of Miss	151	173	162	118	604	

Table 262: About how many adults (over 21) have you known personally who in the past year have: used marijuana, crack, cocaine, or other drugs?

Response	6	8	10	12	Total	
0	79.6	67.7	57.3	53.9	65.9	
1	8.7	15.7	14.4	15.3	13.4	
2	5.6	7.0	11.0	11.5	8.4	
3-4	2.6	4.8	7.4	9.8	5.7	
5	3.5	4.8	9.9	9.6	6.6	
N of Valid	1086	1168	1012	687	3953	
N of Miss	128	161	155	107	551	

Table 263: About how many adults (over 21) have you known personally who in the past year have: sold or dealt drugs?

Response	6	8	10	12	Total
0	89.3	80.0	73.9	71.9	79.6
1	5.7	10.2	11.3	11.9	9.5
2	2.5	4.0	5.7	7.4	4
3-4	1.2	2.6	3.8	4.2	
5	1.3	3.3	5.3	4.5	
N of Valid	1084	1162	1012	687	
N of Miss	130	167	155	107	

Table 264: About how many adults (over 21) have you known personally who in the past year have: done other things that could get them in trouble with the police, like stealing, selling stolen goods, mugging or assaulting others, etc.?

Response	6	8	10	12	Total	
0	85.7	76.7	72.0	75.1	77.7	
1	7.7	11.9	10.9	10.5	10.2	
2	2.8	3.9	6.8	6.0	4.7	
3-4	1.6	3.7	3.8	3.8	3.1	
5	2.3	3.9	6.5	4.7	4.3	
N of Valid	1084	1167	1011	686	3948	
N of Miss	130	162	156	108	556	

Table 265: About how many adults (over 21) have you known personally who in the past year have: gotten drunk or high?

Response	6	8	10	12	Total	
0	66.5	52.2	43.3	39.8	51.7	
1	15.1	19.0	15.6	15.7	16.5	
2	8.2	9.1	11.6	12.9	10.1	
3-4	4.2	7.6	10.0	11.6	8.0	
5	6.0	12.1	19.4	20.1	13.7	
N of Valid	1083	1158	999	683	3923	
N of Miss	131	171	168	111	581	

Table 266: How honest were you in filling out this survey?

Response	6	8	10	12	Total
I was very honest	82.8	74.8	74.9	71.5	76.5
I was honest pretty much of the time	13.6	19.1	18.8	20.9	17.8
I was honest some of the time	2.6	4.9	3.8	5.3	4.1
I was honest once in a while	1.0	1.2	2.5	2.3	1.
I was not honest at all	0.0	0.0	0.0	0.0	
N of Valid	1125	1173	1027	695	
N of Miss	89	156	140	99	