APNA APNA

Arkansas Prevention Needs Assessment Survey

Sharp County Tables

Arkansas Department of Human Services, Division of Aging, Adults, and Behavioral Health Services

And

University of Arkansas at Little Rock
MidSOUTH Center for Prevention and Training

Survey Conducted by International Survey Associates LLC

Contents

C	Contents			
1	INTRODUCTION	11		
2	PERCENTAGE TABLES	15		

List of Frequency Distribution Tables

2	Λ	
	Age	16
3		16
4	What is your race? Black or African American	17
5	What is your race? Asian	17
6	What is your race? American Indian	17
7	What is your race? Alaska Native	17
8	What is your race? White	18
9	What is your race? Native Hawaiian or Other Pacific Islander	18
10		18
11		
		19
12		
		19
13		_
		19
14		
		20
15		
		20
16		_0
		20
17		20
		20
18		20
10		21
10		21
19		21
20		21
20		21
21		21
21		21
22		21
22		22
72		22
23		22
24		22
24		22
25		22
25		22
26		22
∠0		വാ
	people live there with you! Stepsister(s)	23
	3 4 5 6 7 8 9	Are you Hispanic or Latino? What is your race? Asian What is your race? Asian What is your race? American Indian What is your race? American Indian What is your race? Alaska Native What is your race? White What is your race? Native Hawaiian or Other Pacific Islander What is your race? Other What is your race? Other What is your race? Other What is the highest level of schooling completed by your mother or father? Think of where you live most of the time. Which of the following people live there with you? Mother Think of where you live most of the time. Which of the following people live there with you? Stepmother Think of where you live most of the time. Which of the following people live there with you? Foster Mother Think of where you live most of the time. Which of the following people live there with you? Grandmother Think of where you live most of the time. Which of the following people live there with you? Aunt Think of where you live most of the time. Which of the following people live there with you? Father Think of where you live most of the time. Which of the following people live there with you? Stepfather Think of where you live most of the time. Which of the following people live there with you? Stepfather Think of where you live most of the time. Which of the following people live there with you? Foster Father Think of where you live most of the time. Which of the following people live there with you? Grandfather Think of where you live most of the time. Which of the following people live there with you? Grandfather Think of where you live most of the time. Which of the following people live there with you? Other Adults Think of where you live most of the time. Which of the following people live there with you? Stepbrother(s) Think of where you live most of the time. Which of the following people live there with you? Stepbrother(s) Think of where you live most of the time. Which of the following people live there with you? Stepbrother(s) Think of where you live most of the time. Which of the follo

27	Think of where you live most of the time. Which of the following people live there with you? Other Children	23
28	In my school, students have lots of chances to help decide things like class activities and rules.	23
29	Teachers ask me to work on special classroom projects	23
30	My teacher(s) notices when I am doing a good job and lets me know	
	about it.	24
31	There are lots of chances for students in my school to get involved	
	in sports, clubs, and other school activities outside of class	24
32	There are lots of chances for students in my school to talk with a	
	teacher one-on-one.	24
33	I feel safe at my school	25
34	The school lets my parents know when I have done something well.	25
35	My teachers praise me when I work hard in school	25
36	Are your school grades better than the grades of most students in	
	your class?	26
37	I have lots of chances to be part of class discussions or activities	26
38	Now thinking back over the past year in school, how often did you:	
	enjoy being in school?	26
39	Now thinking back over the past year in school, how often did you:	
	hate being in school?	27
40	Now thinking back over the past year in school, how often did you:	
	try to do your best work in school?	27
41	How often do you feel that the school work you are assigned is	
	meaningful and important?	27
42	Putting them all together, what were your grades like last year?	28
43	How important do you think the things you are learning in school	20
4.4	are going to be for your later life?	28
44	During the LAST FOUR WEEKS how many whole days of school	20
4.5	have you missed because you skipped or "cut"?	28
45	What are the chances you would be seen as cool if you: smoked	20
46	cigarettes?	29
40	at school?	29
47	What are the chances you would be seen as cool if you: began	29
41	drinking alcoholic beverages regularly, that is, at least once or twice	
	a month?	29
48	What are the chances you would be seen as cool if you: defended	23
40	someone who was being bullied?	30
49	What are the chances you would be seen as cool if you: smoked	50
	marijuana?	30
50	What are the chances you would be seen as cool if you: carried a	
	handgun?	30
51	What are the chances you would be seen as cool if you: used e-	
	cigarettes, e-cigars or e-hookahs (vaping)?	31

52	What are the chances you would be seen as cool if you: bullied someone or cyber bullied someone?	31
53	Think of your four best friends (the friends you feel closest to). In the past year (12 months), how many of your best friends have:	0.1
54	participated in clubs, organizations or activities at school? Think of your four best friends (the friends you feel closest to). In the past year (12 months), how many of your best friends have: smoked cigarettes?	31
55	Think of your four best friends (the friends you feel closest to). In the past year (12 months), how many of your best friends have: tried beer, wine or hard liquor (for example, vodka, whiskey, or gin)	
56	when their parents didn't know about it?	32
57	used e-cigarettes, e-cigars, or e-hookahs?	32
58	used marijuana?	33
59	getting high?	33
60	used synthetic marijuana (K2, spice) or bath salts?	33
61	used LSD, cocaine, amphetamines, or other illegal drugs? Think of your four best friends (the friends you feel closest to). In the past year (12 months), how many of your best friends have:	34
62	been bullied?	34
63	been suspended from school?	34
64	carried a handgun?	35
65	illegal drugs?	35
	regularly attended religious services?	35

66	Think of your four best friends (the friends you feel closest to). In the past year (12 months), how many of your best friends have:	
	stolen or tried to steal a motor vehicle such as a car or motorcycle?	36
67	Think of your four best friends (the friends you feel closest to). In	
	the past year (12 months), how many of your best friends have:	
	been arrested?	36
68	Think of your four best friends (the friends you feel closest to). In	
	the past year (12 months), how many of your best friends have:	26
60	dropped out of school?	36
69	the past year (12 months), how many of your best friends have:	
	been members of a gang?	37
70	How old were you when you first: smoked marijuana?	37
70 71	How old were you when you first: smoked a cigarette, even just a	31
11	puff?	38
72	How old were you when you first: had more than a sip or two of	
	beer, wine or hard liquor (for example, vodka, whiskey, or gin)?	38
73	How old were you when you first: began drinking alcoholic beverages	
	regularly, that is, at least once or twice a month?	39
74	How old were you when you first: used Pegaramide (peg, Peggy)? .	39
75	How old were you when you first: got suspended from school?	40
76	How old were you when you first: got arrested?	40
77	How old were you when you first: carried a handgun?	41
78	How old were you when you first: used e-cigarettes, e-cigars, or	41
70	e-hookahs (vaping)?	41 42
79 80	How old were you when you first: belonged to a gang? How old were you when you first: used prescription drugs not pre-	42
00	scribed to you?	42
81	How wrong do you think it is for someone your age to: take a	42
01	handgun to school?	43
82	How wrong do you think it is for someone your age to: steal anything?	43
83	How wrong do you think it is for someone your age to: pick a fight	
	with someone?	43
84	How wrong do you think it is for someone your age to: attack	
	someone with the idea of seriously hurting them?	44
85	How wrong do you think it is for someone your age to: stay away	
	from school all day when their parents think they are at school?	44
86	How wrong do you think it is for someone your age to: drink beer,	
	wine or hard liquor (for example, vodka, whiskey, or gin) regularly? .	44
87	How wrong do you think it is for someone your age to: smoke	
	cigarettes?	45
88	How wrong do you think it is for someone your age to: smoke	
	marijuana?	45

89	How wrong do you think it is for someone your age to: use prescription drugs or non-prescription drugs for the purpose of getting	
	high?	45
90	How wrong do you think it is for someone your age to: use synthetic marijuana (K2, spice) or bath salts?	46
91	How wrong do you think it is for someone your age to: use LSD,	
_	cocaine, amphetamines or another illegal drug?	46
92	How wrong do you think it is for someone your age to: use e-	
32	cigarettes, e-cigars or e-hookahs (vaping)?	46
93	At school during the past 12 months, did you receive help from the	70
33	resource teacher, speech therapist or other special education teacher?	47
94	How many times in the past year (12 months) have you: been	71
J 4	suspended from school?	47
95	How many times in the past year (12 months) have you: carried a	71
33	handgun?	47
96	How many times in the past year (12 months) have you: sold illegal	71
90	drugs?	48
97	How many times in the past year (12 months) have you: stolen or	70
31	tried to steal a motor vehicle such as a car or motorcycle?	48
98	How many times in the past year (12 months) have you: participated	10
50	in clubs, organizations or activities at school?	48
99	How many times in the past year (12 months) have you: been arrested?	49
100	How many times in the past year (12 months) have you: attacked	
	someone with the idea of seriously hurting them?	49
101	How many times in the past year (12 months) have you: been drunk	
	or high at school?	49
102	How many times in the past year (12 months) have you: taken a	
	handgun to school?	50
103	How many times in the past year (12 months) have you: used e-	
	cigarettes, e-cigars, or e-hookahs (vaping)?	50
104	Are you currently on probation, or assigned a probation officer with	
	Juvenile Court?	50
105	Have you ever belonged to a gang?	51
106	If you have ever belonged to a gang, did that gang have a name?	51
107	You are at a party at someone's house, and one of your friends offers	
	you a drink containing alcohol. What would you say or do?	51
108	How often do you attend religious services or activities?	52
109	· · · · · · · · · · · · · · · · · · ·	52
110	It is important to think before you act	52
111	Sometimes I think that life is not worth it	53
112	At times I think I am no good at all	53
113	All in all, I am inclined to think that I am a failure	53
114	In the past year, have you felt depressed or sad MOST days, even	
	if you felt okay sometimes?	54
115	It is all right to beat up people if they start the fight	54

116	I think it is okay to take something without asking if you can get away with it.	54
117	Where do you get the most information about living a drug and alcohol free life? Parents/guardians	55
118	Where do you get the most information about living a drug and alcohol free life? Friends	55
119	Where do you get the most information about living a drug and alcohol free life? Family members	55
120	Where do you get the most information about living a drug and alcohol free life? School	56
121	Where do you get the most information about living a drug and alcohol free life? Internet	56
122	Where do you get the most information about living a drug and alcohol free life? TV	56
123	Where do you get the most information about living a drug and alcohol free life? Social media	57
124	How much do you think people risk harming themselves (physically or in other ways) if they: smoked one or more packs of cigarettes	51
125	per day?	57
126	or in other ways) if they: try marijuana once or twice? How much do you think people risk harming themselves (physically	57
	or in other ways) if they: smoke marijuana once or twice a week?	58
127	How much do you think people risk harming themselves (physically or in other ways) if they: take one or two drinks of an alcoholic beverage (beer, wine, liquor) nearly every day?	58
128	How much do you think people risk harming themselves (physically or in other ways) if they: have five or more drinks of an alcoholic	
129	beverage once or twice a weekend?	58
	or in other ways) if they: use prescription drugs that are not prescribed to them?	59
130	How much do you think people risk harming themselves (physically or in other ways) if they: use non-prescription drugs to get high?	59
131	How much do you think people risk harming themselves (physically or in other ways) if they: use e-cigarettes, e-cigars, or e-hookahs? .	59
132	Have you ever used smokeless tobacco (chew, snuff, plug, dipping tobacco, or chewing tobacco)?	60
133	How often have you used smokeless tobacco during the past 30 days?	60
134	Have you ever smoked cigarettes?	60
135	How frequently have you smoked cigarettes during the past 30 days?	61
136	Which statement best describes rules about smoking inside your home or your family cars?	61
137	Have you ever used e-cigarettes, e-cigars, or e-hookahs (vaping)?	61

138	How frequently have you used e-cigarettes, e-cigars, or e-hookahs (vaping)?	62
139	During this school year, were you taught in any of your classes about	02
	the dangers of tobacco use?	62
140	During the past 12 months, have you participated in any community activities to discourage people your age from using cigarettes, chew-	
	ing tobacco, snuff, dip or cigars, e-cigarettes, e-cigars, or e-hookahs?	62
141	Think back over the last two weeks. How many times have you had five or more alcoholic drinks in a row?	63
142	During the past 30 days, how many times did you ride in a car or other vehicle driven by someone who had been drinking alcohol or using drugs to get high?	63
143	During the past 30 days, how many times did you drive a car or other vehicle when you had been drinking alcohol or using drugs to	
	get high?	63
144	If you drank alcohol (not just a sip or taste) in the past year, where did you usually drink it?	64
145	How do you feel about someone your age having one or two drinks of an alcoholic beverage nearly every day?	64
146	On how many occasions have you had alcoholic beverages (beer, wine or hard liquor) to drink in your lifetime - more than just a few	01
	sips?	64
147	On how many occasions have you drunk one of more drinks of an alcoholic beverage during the past 30 days?	65
148	On how many occasions have you used marijuana (grass, pot) or hashish (hash, hash oil) in your lifetime?	65
149	On how many occasions have you used marijuana (grass, pot) or hashish (hash, hash oil) during the past 30 days?	65
150	On how many occasions have you used LSD or other psychedelics in your lifetime?	66
151	On how many occasions have you used LSD or other psychedelics	
152	during the past 30 days?	66
153	On how many occasions have you used cocaine or crack during the past 30 days?	67
154	On how many occasions have you sniffed glue, breathed the contents of an aerosol spray can, or inhaled other gases or sprays, in order to	01
155	get high in your lifetime?	67
155	On how many occasions have you sniffed glue, breathed the contents of an aerosol spray can, or inhaled other gases or sprays, in order to	-
156	get high during the past 30 days?	67
156	On how many occasions have you used Pegaramide (peg, Peggy, etc.) in your lifetime?	68

157	On how many occasions have you used Pegaramide (peg, Peggy, etc.) during the past 30 days?	68
158	On how many occasions have you used synthetic marijuana (K2,	00
	spice) in your lifetime?	68
159	On how many occasions have you used synthetic marijuana (K2, spice) during the past 30 days?	69
160	On how many occasions have you used methamphetamines (meth, speed, crank, crystal meth) in your lifetime?	69
161	On how many occasions have you used methamphetamines (meth, speed, crank, crystal meth) in the past 30 days?	69
162	On how many occasions have you used other chemical products (bath salts, plant food, etc.) in your lifetime?	70
163	On how many occasions have you used other chemical products (bath salts, plant food, etc.) during the past 30 days?	70
164	On how many occasions have you used heroin or other opiates in	
165	your lifetime?	70
166	the past 30 days?	71
167	in your lifetime? On how many occasions have you used MDMA ('X', 'E', or ecstasy)	71
168	during the past 30 days? On how many occasions have you taken prescription drugs (such as	71
169	Valium, Xanax, Ritalin, Adderall, OxyContin, Tramadol, or sleeping pills) not prescribed to you in your lifetime?	72
	Valium, Xanax, Ritalin, Adderall, OxyContin, Tramadol, or sleeping pills) not prescribed to you during the past 30 days?	72
170	On how many occasions have you taken non-prescription medicines such as diet pills (for example, Dietac, Dexatrim or Prolamine), stay-awake pills (for example No-Doz, Vivarin, or Wake), or cough	
171	or cold medicines (robos, DXM, etc.) to get high in your lifetime? . On how many occasions have you taken non-prescription medicines	72
	such as diet pills (for example, Dietac, Dexatrim or Prolamine), stay-awake pills (for example No-Doz, Vivarin, or Wake), or cough or cold medicines (robos, DXM, etc.) to get high during the past	
172	30 days?	73
173	drinking alcoholic beverages during the past 30 days? On how many occasions have you drunk flavored alcoholic bev-	73
	erages, sometimes called 'alcopops' (like Mike's Hard Lemonade, Smirnoff Ice, Bacardi Breezers, etc.) in your lifetime?	73
174	On how many occasions have you drunk flavored alcoholic beverages, sometimes called 'alcopops' (like Mike's Hard Lemonade,	
	Smirnoff Ice, Bacardi Breezers, etc.) during the past 30 days?	74

175	If you smoked cigarettes (not just a puff or drag) in the past year, how did you usually get them?	. 74
176	If you used e-cigarettes, e-cigars, or e-hookahs (not just a puff or drag) in the past year, how did you usually get them? - I did not	
177	use e-cigarettes, e-cigars, or e-hookahs in the past year	. 75
	them in a store such as a convenience store, supermarket, discount store, or gas station	. 75
178	If you used e-cigarettes, e-cigars, or e-hookahs (not just a puff or drag) in the past year, how did you usually get them? - I got them on the Internet	. 75
179	If you used e-cigarettes, e-cigars, or e-hookahs (not just a puff or drag) in the past year, how did you usually get them? - I got them	75
180	at a store that sells electronic cigarettes, such as a "vape shop" If you used e-cigarettes, e-cigars, or e-hookahs (not just a puff or drag) in the past year, how did you usually get them? - I got them	. 75
181	from a family member	. 76
182	from a friend	. 76
183	got them for me	. 76
184	drag) in the past year, how did you usually get them? - I took them from a store or shop	. 76
185	drag) in the past year, how did you usually get them? - I got them some other way	. 77
	past year, how did you usually get it? - I did not use marijuana (grass, pot) in the past year	. 77
186	If you used marijuana (grass, pot) (not just a puff or drag) in the past year, how did you usually get it? - I bought it myself	. 77
187	If you used marijuana (grass, pot) (not just a puff or drag) in the past year, how did you usually get it? - I got it from someone at school	. 77
188	If you used marijuana (grass, pot) (not just a puff or drag) in the past year, how did you usually get it? - I got it from someone with	
189	a medical marijuana card	. 78
	sister	. 78

190	If you used marijuana (grass, pot) (not just a puff or drag) in the	
	past year, how did you usually get it? - I got it from another relative	78
191	If you used marijuana (grass, pot) (not just a puff or drag) in the	
	past year, how did you usually get it? - Other	78
192	If you drank alcohol (not just a sip or taste) in the past year, how	
	did you usually get it?	79
193	If you used prescription drugs or over the counter drugs without a	
	doctor telling you to use it or for the purpose of getting high, where	
	did you get these drugs? - Did not use	79
194	If you used prescription drugs or over the counter drugs without a	
	doctor telling you to use it or for the purpose of getting high, where	
	did you get these drugs? - Bought or took from store or shop	80
195	If you used prescription drugs or over the counter drugs without a	
	doctor telling you to use it or for the purpose of getting high, where	
	did you get these drugs? - Got from parents with permission	80
196	If you used prescription drugs or over the counter drugs without a	
	doctor telling you to use it or for the purpose of getting high, where	
107	did you get these drugs? - Got from home without permission	80
197	If you used prescription drugs or over the counter drugs without a	
	doctor telling you to use it or for the purpose of getting high, where	00
100	did you get these drugs? - Got from relative with permission	80
198	If you used prescription drugs or over the counter drugs without a	
	doctor telling you to use it or for the purpose of getting high, where	01
100	did you get these drugs? - Got from relative without permission	81
199	If you used prescription drugs or over the counter drugs without a	
	doctor telling you to use it or for the purpose of getting high, where	01
200	did you get these drugs? - Got from friend's home with permission . If you used prescription drugs or over the counter drugs without a	81
200	doctor telling you to use it or for the purpose of getting high, where	
	did you get these drugs? - Got from friend's home without permission	Ω1
201	If you used prescription drugs or over the counter drugs without a	01
201	doctor telling you to use it or for the purpose of getting high, where	
	did you get these drugs? - Got from friend at school	81
202	If you used prescription drugs or over the counter drugs without a	01
202	doctor telling you to use it or for the purpose of getting high, where	
	did you get these drugs? - Got from friend at party	82
203	If you used prescription drugs or over the counter drugs without a	-
	doctor telling you to use it or for the purpose of getting high, where	
	did you get these drugs? - Got from friend, elsewhere	82
204	If you used prescription drugs or over the counter drugs without a	
	doctor telling you to use it or for the purpose of getting high, where	
	did you get these drugs? - Got from internet sale	82
205	During the last month, about how many marijuana cigarettes, or	
	the equivalent, did you smoke a day, on the average?	83
	-	

206	How wrong do your friends feel it would be for YOU to: have one or two drinks of an alcoholic beverage nearly every day?	. 83
207	How wrong do your friends feel it would be for YOU to: smoke	. 03
	tobacco?	. 83
208	How wrong do your friends feel it would be for YOU to: smoke	
200	marijuana?	. 84
209	How wrong do your friends feel it would be for YOU to: use prescription drugs not prescribed to you?	. 84
210	How wrong would most adults (over 21) in your neighborhood think	. 04
	it is for kids your age: to use marijuana?	. 84
211	How wrong would most adults (over 21) in your neighborhood think	
	it is for kids your age: to drink alcohol?	. 85
212	How wrong would most adults (over 21) in your neighborhood think	
212	it is for kids your age: to smoke cigarettes?	. 85
213	How much do each of the following statements describe your neighborhood? crime and/or drug selling	. 85
214	How much do each of the following statements describe your neigh-	. 03
	borhood? fights	. 86
215	How much do each of the following statements describe your neigh-	
	borhood? lots of empty or abandoned buildings	. 86
216	How much do each of the following statements describe your neigh-	
017	borhood? lots of graffiti	
217	I feel safe in my neighborhood	. 87
218	caught by the police?	. 87
219	If a kid drank some beer, wine or hard liquor (for example, vodka,	. 01
	whiskey, or gin) in your neighborhood would he or she be caught by	
	the police?	. 87
220	If a kid carried a handgun in your neighborhood would he or she be	
001	caught by the police?	. 88
221	If you wanted to get some cigarettes, how easy would it be for you to get some?	. 88
222	If you wanted to get some beer, wine or hard liquor (for example,	. 00
	vodka, whiskey, or gin), how easy would it be for you to get some?	. 88
223	If you wanted to get a drug like cocaine, LSD, or amphetamines,	
	how easy would it be for you to get some?	. 89
224	If you wanted to get a handgun, how easy would it be for you to	
225	get one?	. 89
225	If you wanted to get some marijuana, how easy would it be for you to get some?	. 89
226	If you wanted to get prescription drugs for the purpose of getting	. 09
220	high, how easy would it be for you to get some?	. 90
227	If you wanted to get synthetic marijuana such as K2 or chemical	
	products such as bath salts to get high, how easy would it be for	
	you to get some?	. 90

228	If you wanted to get steroids to use or to enhance athletic performance, how easy would it be for you to get some?	90
229	If you wanted to get e-cigarettes, e-cigars, or e-hookahs, how easy	
230	would it be for you to get some?	91
231	prevention programs or seen any alcohol prevention messages in your school or community? Yes, a school-based program focused on preventing underage drinking and/or drinking and driving During the past 12 months, have you participated in any alcohol prevention programs or seen any alcohol prevention messages in your school or community? Yes, a community-based program focused	91
232	on preventing underage drinking and/or drinking and driving (for example, through your church or temple or through youth groups like Boys and Girls Club or 4-H). During the past 12 months, have you participated in any alcohol prevention programs or seen any alcohol prevention messages in your school or community? Yes, a media campaign addressing underage	91
233	drinking and/or drinking and driving (for example, newspaper ads, posters, pamphlets, radio, TV)	92
	prevention programs or seen any alcohol prevention messages in your school or community? No	92
234	or two drinks of an alcoholic beverate nearly every day?	92
235	How wrong do your parents feel it would be for YOU to: smoke tobacco?	92
236	How wrong do your parents feel it would be for YOU to: smoke marijuana?	93
237	How wrong do your parents feel it would be for YOU to: use prescription drugs not prescribed to you?	93
238	How wrong do your parents feel it would be for YOU to: steal something?	93
239	How wrong do your parents feel it would be for YOU to: draw graffiti, write things, or draw pictures on buildings or other property (without the owner's permission)?	
240	How wrong do your parents feel it would be for YOU to: pick a	
241	fight with someone?	94
242	they live with you	94
242243	The rules in my family are clear. People in my family have serious arguments about the same things,	95
	and often insult or yell at each other	95

244	When I am not at home, one of my parents knows where I am and	
	who I am with.	95
245	My family has clear rules about alcohol and drug use	96
246	If you skipped school would you be caught by your parents?	96
247	My parents ask if I've gotten my homework done	96
248	Would your parents know if you did not come home on time?	97
249	Do you know how to properly dispose of leftover prescription drugs?	97
250	Have any of your brothers or sisters ever: drunk beer, wine or hard	
	liquor (for example, vodka, whiskey or gin)?	97
251	Have any of your brothers or sisters ever: smoked marijuana?	97
252	Have any of your brothers or sisters ever: smoked cigarettes?	98
253	Have any of your brothers or sisters ever: taken a handgun to school?	98
254	Have any of your brothers or sisters ever: been suspended or expelled	
	from school?	98
255	Have any of your brothers or sisters ever: used e-cigarettes, e-cigars	
	or e-hookahs (vaping)?	98
256	Have any of your brothers or sisters ever: used prescription drugs	
	not prescribed to him/her?	99
257	Have you changed homes in the past year (the last 12 months)?	99
258	How many times have you changed homes since kindergarten?	99
259	Have you changed schools (including changing from elementary to	
	middle and middle to high school) in the past year?	99
260	How many times have you changed schools since kindergarten (in-	
	cluding changing from elementary to middle and middle to high	
	school)?	.00
261	Has anyone in your family ever had severe alcohol or drug problems? 1	.00
262	About how many adults (over 21) have you known personally who	
	in the past year have: used marijuana, crack, cocaine, or other drugs?1	.00
263	About how many adults (over 21) have you known personally who	
	in the past year have: sold or dealt drugs?	.01
264	About how many adults (over 21) have you known personally who	
	in the past year have: done other things that could get them in	
	trouble with the police, like stealing, selling stolen goods, mugging	
		01
265	About how many adults (over 21) have you known personally who	
	in the past year have: gotten drunk or high?	01
266	How honest were you in filling out this survey?	.02

List of Figures

1	Grade Chart .															12
2	Gender Chart															13
3	Age Chart															14

1 INTRODUCTION

This report was generated from data collected on the 2019 Arkansas Prevention Needs Assessment Student Survey. This report contains basic frequency tables of all data collected and graphs on the selected demographic variables of grade, gender and age.

Questions regarding the information found in this report can be directed to:

International Survey Associates dba Pride Surveys

Mr. Jay Gleaton 2140 Newmarket Parkway Suite 116 Marietta, GA 30067

Telephone: (800) 279-6361 Fax: (770) 726-9327

Website: http://www.pridesurveys.com

Grade Chart

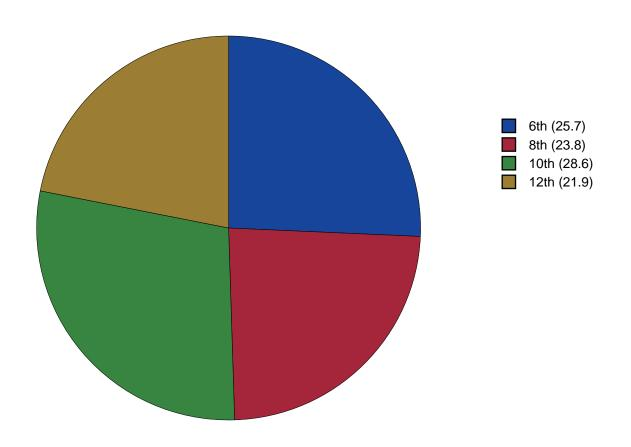


Figure 1: Grade Chart

Gender Chart

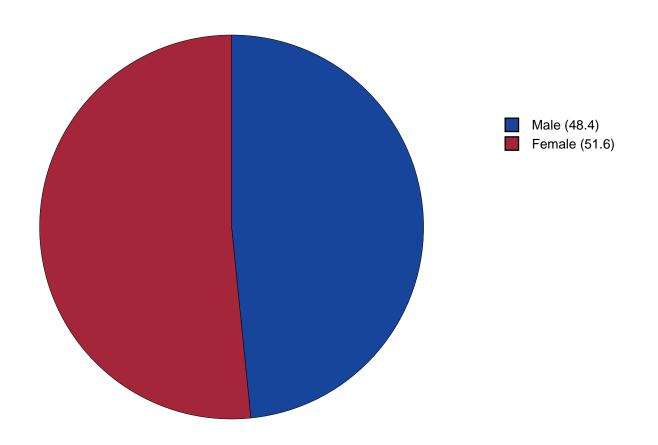


Figure 2: Gender Chart

Age Chart

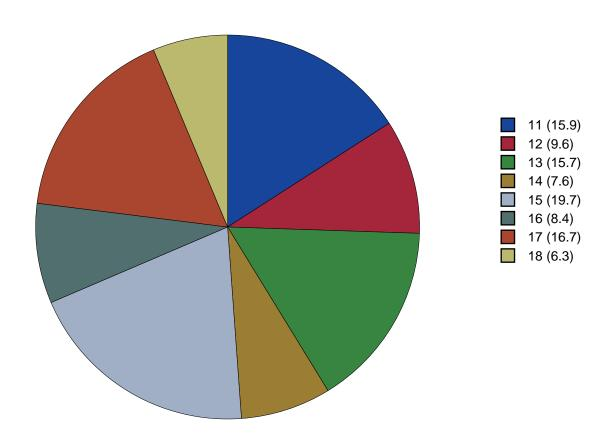


Figure 3: Age Chart

2 PERCENTAGE TABLES

The following tables contain frequency distribution detailing how your students responded to each question on the survey. The tables appear in the same order as the questions on the survey. The tables include breakdowns by grade level as well as overall percentages. The *N* of *Valid* row is a frequency count of the number of valid responses to each question for each grade and overall. The *N* of *Miss* row is a frequency count of the number of invalid(marked more than one response) or missing (i.e. did not respond) responses to each question for each grade and overall.

For the questions that allowed more than one response (i.e. race, live with, etc.) each response becomes a separate table. If a student did not mark the response, that was counted as a NO response, and if they did mark the response, that was counted as a YES response. Since a non response is a valid response for these questions, the *N of Miss* will always be zero for these questions.

Table 1: Gender

Response	6	8	10	12	Total	
Male	52.3	46.5	51.2	41.8	48.4	
Female	47.7	53.5	48.8	58.2	51.6	
N of Valid	151	142	162	122	577	
N of Miss	4	2	11	10	27	

Table 2: Age

Response	6	8	10	12	Total	
10 or younger	0.0	0.0	0.0	0.0	0.0	
11	61.9	0.0	0.0	0.0	15.9	
12	37.4	0.0	0.0	0.0	9.6	
13	0.6	65.3	0.0	0.0	15.7	
14	0.0	31.2	0.6	0.0	7.6	
15	0.0	3.5	65.9	0.0	19.7	
16	0.0	0.0	29.5	0.0	8.4	
17	0.0	0.0	4.0	71.2	16.7	
18	0.0	0.0	0.0	28.8	6.3	
19 or older	0.0	0.0	0.0	0.0	0.0	
N of Valid	155	144	173	132	604	
N of Miss	0	0	0	0	0	

Table 3: Are you Hispanic or Latino?

Response	6	8	10	12	Total	
No	96.6	92.1	90.4	93.8	93.1	
Yes	3.4	7.9	9.6	6.2	6.9	
N of Valid	145	140	166	129	580	
N of Miss	10	4	7	3	24	

Table 4: What is your race? Black or African American

Response	6	8	10	12	Total
No	96.8	96.5	96.5	97.0	96.7
Yes	3.2	3.5	3.5	3.0	3.3
N of Valid	155	142	171	132	600
N of Miss	0	0	0	0	0

Table 5: What is your race? Asian

Response	6	8	10	12	Total
No	98.7	99.3	100.0	99.2	99.3
Yes	1.3	0.7	0.0	8.0	0.7
N of Valid	155	142	171	132	600
N of Miss	0	0	0	0	0

Table 6: What is your race? American Indian

Response	6	8	10	12	Total
No	86.5	95.1	93.0	97.0	92.7
Yes	13.5	4.9	7.0	3.0	7.3
N of Valid	155	142	171	132	600
N of Miss	0	0	0	0	0

Table 7: What is your race? Alaska Native

Response	6	8	10	12	Total	
No	100.0	100.0	100.0	100.0	100.0	
Yes	0.0	0.0	0.0	0.0	0.0	
N of Valid	155	142	171	132	600	
N of Miss	0	0	0	0	0	

Table 8: What is your race? White

Response	6	8	10	12	Total
No	13.5	7.7	7.0	3.8	8.2
Yes	86.5	92.3	93.0	96.2	91.8
N of Valid	155	142	171	132	600
N of Miss	0	0	0	0	0

Table 9: What is your race? Native Hawaiian or Other Pacific Islander

Response	6	8	10	12	Total	
No	100.0	99.3	100.0	100.0	99.8	
Yes	0.0	0.7	0.0	0.0	0.2	
N of Valid	155	142	171	132	600	
N of Miss	0	0	0	0	0	

Table 10: What is your race? Other

Response	6	8	10	12	Total
No	91.0	90.1	90.6	94.7	91.5
Yes	9.0	9.9	9.4	5.3	8.5
N of Valid	155	142	171	132	600
N of Miss	0	0	0	0	0

Table 11: What is the highest level of schooling completed by your mother or father?

Response	6	8	10	12	Total
Completed grade school or less	1.3	2.8	0.0	2.3	1.5
Some high school	4.6	5.6	12.8	17.4	10.1
Completed high school	17.2	18.3	15.1	26.5	18.9
Some college	7.9	12.7	16.9	19.7	14.2
Completed college	26.5	23.2	29.1	21.2	25.3
Graduate or professional school after col-	4.6	10.6	6.4	6.1	6.9
lege					
Don't know	35.8	25.4	17.4	3.8	20.9
Does not apply	2.0	1.4	2.3	3.0	2.2
N of Valid	151	142	172	132	597
N of Miss	4	2	1	0	7

Table 12: Think of where you live most of the time. Which of the following people live there with you? Mother

Response	6	8	10	12	Total	
No	21.9	18.8	22.8	25.2	22.1	
Yes	78.1	81.2	77.2	74.8	77.9	
N of Valid	155	144	171	131	601	
N of Miss	0	0	0	0	0	

Table 13: Think of where you live most of the time. Which of the following people live there with you? Stepmother

Response	6	8	10	12	Total	
No	91.0	92.4	88.9	91.6	90.8	
Yes	9.0	7.6	11.1	8.4	9.2	
N of Valid	155	144	171	131	601	
N of Miss	0	0	0	0	0	

Table 14: Think of where you live most of the time. Which of the following people live there with you? Foster Mother

Response	6	8	10	12	Total
No	99.4	98.6	99.4	99.2	99.2
Yes	0.6	1.4	0.6	0.8	0.8
N of Valid	155	144	171	131	601
N of Miss	0	0	0	0	0

Table 15: Think of where you live most of the time. Which of the following people live there with you? Grandmother

Response	6	8	10	12	Total	
No	82.6	84.7	87.7	91.6	86.5	
Yes	17.4	15.3	12.3	8.4	13.5	
N of Valid	155	144	171	131	601	
N of Miss	0	0	0	0	0	

Table 16: Think of where you live most of the time. Which of the following people live there with you? Aunt

Response	6	8	10	12	Total
No	94.8	94.4	95.3	97.7	95.5
Yes	5.2	5.6	4.7	2.3	4.5
N of Valid	155	144	171	131	601
N of Miss	0	0	0	0	0

Table 17: Think of where you live most of the time. Which of the following people live there with you? Father

Response	6	8	10	12	Total	
No	45.8	50.0	43.3	51.9	47.4	
Yes	54.2	50.0	56.7	48.1	52.6	
N of Valid	155	144	171	131	601	
N of Miss	0	0	0	0	0	

Table 18: Think of where you live most of the time. Which of the following people live there with you? Stepfather

Response	6	8	10	12	Total	
No	81.9	74.3	79.5	79.4	78.9	
Yes	18.1	25.7	20.5	20.6	21.1	
N of Valid	155	144	171	131	601	
N of Miss	0	0	0	0	0	

Table 19: Think of where you live most of the time. Which of the following people live there with you? Foster Father

Response	6	8	10	12	Total
No	99.4	98.6	99.4	100.0	99.3
Yes	0.6	1.4	0.6	0.0	0.7
N of Valid	155	144	171	131	601
N of Miss	0	0	0	0	0

Table 20: Think of where you live most of the time. Which of the following people live there with you? Grandfather

Response	6	8	10	12	Total
No	91.6	91.0	92.4	93.1	92.0
Yes	8.4	9.0	7.6	6.9	8.0
N of Valid	155	144	171	131	601
N of Miss	0	0	0	0	0

Table 21: Think of where you live most of the time. Which of the following people live there with you? Uncle

Response	6	8	10	12	Total
No	92.9	95.8	95.9	99.2	95.8
Yes	7.1	4.2	4.1	8.0	4.2
N of Valid	155	144	171	131	601
N of Miss	0	0	0	0	0

Table 22: Think of where you live most of the time. Which of the following people live there with you? Other Adults

Response	6	8	10	12	Total
No	98.7	99.3	97.1	96.2	97.8
Yes	1.3	0.7	2.9	3.8	2.2
N of Valid	155	144	171	131	601
N of Miss	0	0	0	0	0

Table 23: Think of where you live most of the time. Which of the following people live there with you? Brother(s)

Response	6	8	10	12	Total	
No	51.6	49.3	56.1	58.8	53.9	
Yes	48.4	50.7	43.9	41.2	46.1	
N of Valid	155	144	171	131	601	
N of Miss	0	0	0	0	0	

Table 24: Think of where you live most of the time. Which of the following people live there with you? Stepbrother(s)

Response	6	8	10	12	Total			
No	89.7	89.6	90.6	96.2	91.3			İ
Yes	10.3	10.4	9.4	3.8	8.7			
N of Valid	155	144	171	131	601			
N of Miss	0	0	0	0	0			

Table 25: Think of where you live most of the time. Which of the following people live there with you? Sister(s)

Response	6	8	10	12	Total	
No	52.9	52.8	57.3	72.5	58.4	
Yes	47.1	47.2	42.7	27.5	41.6	
N of Valid	155	144	171	131	601	
N of Miss	0	0	0	0	0	

Table 26: Think of where you live most of the time. Which of the following people live there with you? Stepsister(s)

Response	6	8	10	12	Total
No	91.6	91.0	94.2	95.4	93.0
Yes	8.4	9.0	5.8	4.6	7.0
N of Valid	155	144	171	131	601
N of Miss	0	0	0	0	0

Table 27: Think of where you live most of the time. Which of the following people live there with you? Other Children

Response	6	8	10	12	Total
No	97.4	91.7	93.0	96.2	94.5
Yes	2.6	8.3	7.0	3.8	5.5
N of Valid	155	144	171	131	601
N of Miss	0	0	0	0	0

Table 28: In my school, students have lots of chances to help decide things like class activities and rules.

Response	6	8	10	12	Total
NO!	27.6	14.7	11.5	13.5	16.9
no	38.8	37.8	52.1	35.7	41.6
yes	28.3	42.7	33.3	44.4	36.7
YES!	5.3	4.9	3.0	6.3	4.8
N of Valid	152	143	165	126	586
N of Miss	3	1	8	6	18

Table 29: Teachers ask me to work on special classroom projects.

Response	6	8	10	12	Total	
NO!	14.4	13.7	13.9	12.7	13.7	
no	43.2	51.1	52.7	54.8	50.3	
yes	30.8	30.2	30.9	26.2	29.7	
YES!	11.6	5.0	2.4	6.3	6.2	
N of Valid	146	139	165	126	576	
N of Miss	9	5	8	6	28	

Table 30: My teacher(s) notices when I am doing a good job and lets me know about it.

Response	6	8	10	12	Total
NO!	8.1	2.9	9.9	13.5	8.5
no 2	26.8	13.8	37.7	31.0	27.7
yes 4	44.3	60.1	43.8	49.2	49.0
YES!	20.8	23.2	8.6	6.3	14.8
N of Valid	149	138	162	126	575
N of Miss	6	6	11	6	29

Table 31: There are lots of chances for students in my school to get involved in sports, clubs, and other school activities outside of class.

Response	6	8	10	12	Total
NO!	0.0	0.0	3.1	1.6	1.2
no	5.9	3.5	4.9	9.8	5.9
yes	38.2	38.2	40.7	39.0	39.1
YES!	55.9	58.3	51.2	49.6	5
N of Valid	152	144	162	123	
N of Miss	3	0	11	9	

Table 32: There are lots of chances for students in my school to talk with a teacher one-on-one.

Response	6	8	10	12	Total	
NO!	3.9	1.4	7.4	5.6	4.6	
no	15.7	16.9	26.4	28.2	21.6	
yes	46.4	46.5	49.1	47.6	47.4	
YES!	34.0	35.2	17.2	18.5	26.3	
N of Valid	153	142	163	124	582	
N of Miss	2	2	10	8	22	

Table 33: I feel safe at my school.

Response	6	8	10	12	Total	
NO!	6.0	4.3	9.0	11.3	7.6	
no	15.2	12.8	28.9	16.1	18.7	
yes	43.7	54.6	48.2	58.1	50.7	
YES!	35.1	28.4	13.9	14.5	23.0	
N of Valid	151	141	166	124	582	
N of Miss	4	3	7	8	22	

Table 34: The school lets my parents know when I have done something well.

Response	6	8	10	12	Total	
NO!	11.9	10.1	29.3	31.2	20.6	
no	39.7	44.6	52.4	48.8	46.5	
yes	36.4	36.7	17.1	16.8	26.8	
YES!	11.9	8.6	1.2	3.2	6.2	
N of Valid	151	139	164	125	579	
N of Miss	4	5	9	7	25	

Table 35: My teachers praise me when I work hard in school.

Response	6	8	10	12	Total	
NO!	18.1	7.1	18.4	21.8	16.3	
no	34.2	31.9	52.8	39.5	40.0	
yes	34.2	51.1	27.0	34.7	36.4	
YES!	13.4	9.9	1.8	4.0	7.3	
N of Valid	149	141	163	124	577	
N of Miss	6	3	10	8	27	

Table 36: Are your school grades better than the grades of most students in your class?

Response	6	8	10	12	Total
NO!	17.9	8.5	8.1	7.2	10.5
no	37.7	40.8	28.0	24.0	32.8
yes	33.1	38.0	46.6	50.4	41.8
YES!	11.3	12.7	17.4	18.4	14.9
N of Valid	151	142	161	125	579
N of Miss	4	2	12	7	25

Table 37: I have lots of chances to be part of class discussions or activities.

Response	6	8	10	12	Total	
NO!	4.0	4.9	3.7	4.8	4.3	
no	18.0	9.9	20.1	17.7	16.6	
yes	51.3	54.2	54.9	62.1	55.3	
YES!	26.7	31.0	21.3	15.3	23.8	
N of Valid	150	142	164	124	580	
N of Miss	5	2	9	8	24	

Table 38: Now thinking back over the past year in school, how often did you: enjoy being in school?

Response	6	8	10	12	Total	
Never	13.9	8.6	17.4	15.1	13.9	
Seldom	15.2	17.1	22.8	21.4	19.2	
Sometimes	33.1	41.4	33.5	29.4	34.4	
Often	25.2	19.3	17.4	27.0	21.9	
Almost always	12.6	13.6	9.0	7.1	10.6	
N of Valid	151	140	167	126	584	
N of Miss	4	4	6	6	20	

Table 39: Now thinking back over the past year in school, how often did you: hate being in school?

Response	6	8	10	12	Total	
Never	9.5	5.0	1.8	4.0	5.0	
Seldom	27.9	20.0	15.6	19.0	20.5	
Sometimes	21.1	34.3	29.9	33.3	29.5	
Often	19.0	24.3	28.1	23.8	24.0	
Almost always	22.4	16.4	24.6	19.8	21.0	
N of Valid	147	140	167	126	580	
N of Miss	8	4	6	6	24	

Table 40: Now thinking back over the past year in school, how often did you: try to do your best work in school?

Response	6	8	10	12	Total
Never	1.3	1.4	2.4	0.8	1.5
Seldom	2.0	2.8	3.6	4.0	3.1
Sometimes	8.7	12.8	19.2	24.6	16.1
Often	25.3	31.9	37.7	34.1	32.4
Almost always	62.7	51.1	37.1	36.5	46.9
N of Valid	150	141	167	126	584
N of Miss	5	3	6	6	20

Table 41: How often do you feel that the school work you are assigned is meaningful and important?

Response	6	8	10	12	Total	
Never	9.2	5.7	8.4	7.9	7.9	
Seldom	9.9	18.6	28.3	24.6	20.4	
Sometimes	27.6	32.9	39.2	44.4	35.8	
Often	28.9	29.3	19.3	17.5	23.8	
Almost always	24.3	13.6	4.8	5.6	12.2	
N of Valid	152	140	166	126	584	
N of Miss	3	4	7	6	20	

Table 42: Putting them all together, what were your grades like last year?

Response	6	8	10	12	Total
Mostly F's	6.0	2.2	0.6	0.0	2.2
Mostly D's	4.7	2.2	2.4	1.6	2.8
Mostly C's	18.7	21.6	24.2	22.2	21.7
Mostly B's	38.7	43.2	33.3	41.3	38.8
Mostly A's	32.0	30.9	39.4	34.9	34.5
N of Valid	150	139	165	126	580
N of Miss	5	5	8	6	24

Table 43: How important do you think the things you are learning in school are going to be for your later life?

Response	6	8	10	12	Total	
Very important	34.6	20.0	6.1	8.8	17.5	
Quite important	27.5	25.7	20.0	16.8	22.6	
Fairly important	22.9	27.1	34.5	39.2	30.7	
Slightly important	13.1	24.3	27.3	26.4	22.6	
Not at all important	2.0	2.9	12.1	8.8	6.5	
N of Valid	153	140	165	125	583	
N of Miss	2	4	8	7	21	

Table 44: During the LAST FOUR WEEKS how many whole days of school have you missed because you skipped or "cut"?

Response	6	8	10	12	Total	
None 62.	3 5	52.1	68.9	56.3	60.4	
1 13.	9 2	23.2	11.4	14.3	15.5	
2 7.	9	8.5	7.2	8.7	8.0	
3 4.	6	7.7	5.4	6.3	6.0	
4-5 4.	6	5.6	4.2	7.1	5.3	
6-10 5.	3	2.1	2.4	5.6	3.8	
11 or more 1.	3	0.7	0.6	1.6	1.0	
N of Valid 15	1 1	142	167	126	586	
N of Miss	4	2	6	6	18	

Table 45: What are the chances you would be seen as cool if you: smoked cigarettes?

Response	6	8	10	12	Total
No or very little chance	85.5	73.8	57.1	60.7	69.4
Little chance	5.9	10.6	18.4	17.2	13.0
Some chance	2.6	7.8	10.4	12.3	8.1
Pretty good chance	3.3	4.3	8.6	6.6	5.7
Very good chance	2.6	3.5	5.5	3.3	3.8
N of Valid	152	141	163	122	578
N of Miss	3	3	10	10	26

Table 46: What are the chances you would be seen as cool if you: worked hard at school?

Response	6	8	10	12	Total	
No or very little chance	9.9	10.6	16.8	27.7	15.7	
Little chance	15.9	11.3	23.0	24.4	18.5	
Some chance	15.9	21.1	24.8	22.7	21.1	
Pretty good chance	14.6	33.1	26.7	16.8	23.0	
Very good chance	43.7	23.9	8.7	8.4	21.6	
N of Valid	151	142	161	119	573	
N of Miss	4	2	12	13	31	

Table 47: What are the chances you would be seen as cool if you: began drinking alcoholic beverages regularly, that is, at least once or twice a month?

Response	6	8	10	12	Total	
No or very little chance	81.6	70.4	42.9	42.1	59.7	
Little chance	5.9	13.4	19.3	13.2	13.0	
Some chance	4.6	7.7	13.7	18.2	10.8	
Pretty good chance	5.3	5.6	14.9	18.2	10.8	
Very good chance	2.6	2.8	9.3	8.3	5.7	
N of Valid	152	142	161	121	576	
N of Miss	3	2	12	11	28	

Table 48: What are the chances you would be seen as cool if you: defended someone who was being bullied?

Response	6	8	10	12	Total	
No or very little chance	9.2	7.1	18.6	17.2	13.0	
Little chance	6.6	10.6	16.8	15.6	12.3	
Some chance	14.5	15.6	20.5	30.3	19.8	
Pretty good chance	27.6	29.1	27.3	20.5	26.4	
Very good chance	42.1	37.6	16.8	16.4	28.5	
N of Valid	152	141	161	122	576	
N of Miss	3	3	12	10	28	

Table 49: What are the chances you would be seen as cool if you: smoked marijuana?

Response	6	8	10	12	Total	
No or very little chance	85.4	74.1	43.6	43.4	61.9	
Little chance	5.3	10.8	16.6	14.8	11.8	
Some chance	1.3	5.8	14.1	13.1	8.5	
Pretty good chance	3.3	5.8	11.0	15.6	8.7	
Very good chance	4.6	3.6	14.7	13.1	9.0	
N of Valid	151	139	163	122	575	
N of Miss	4	5	10	10	29	

Table 50: What are the chances you would be seen as cool if you: carried a handgun?

Response	6	8	10	12	Total	
No or very little chance	80.0	79.3	64.2	73.0	73.9	
Little chance	9.3	9.3	19.1	10.7	12.4	
Some chance	4.7	3.6	5.6	9.8	5.7	
Pretty good chance	0.7	4.3	3.7	3.3	3.0	
Very good chance	5.3	3.6	7.4	3.3	5.1	
N of Valid	150	140	162	122	574	
N of Miss	5	4	11	10	30	

Table 51: What are the chances you would be seen as cool if you: used e-cigarettes, e-cigars or e-hookahs (vaping)?

Response	6	8	10	12	Total			
No or very little chance	77.0	62.4	41.0	44.3	56.3			
Little chance	6.1	14.9	11.2	11.5	10.8	1		
Some chance	6.8	8.5	9.3	9.0	8.4			
Pretty good chance	2.7	7.8	17.4	17.2	11.2			
Very good chance	7.4	6.4	21.1	18.0	13.3			
N of Valid	148	141	161	122	572			
N of Miss	7	3	12	10	32			

Table 52: What are the chances you would be seen as cool if you: bullied someone or cyber bullied someone?

Response	6	8	10	12	Total	
No or very little chance	77.0	62.4	41.0	44.3	56.3	
Little chance	6.1	14.9	11.2	11.5	10.8	
Some chance	6.8	8.5	9.3	9.0	8.4	
Pretty good chance	2.7	7.8	17.4	17.2	11.2	
Very good chance	7.4	6.4	21.1	18.0	13.3	
N of Valid	148	141	161	122	572	
N of Miss	7	3	12	10	32	

Table 53: Think of your four best friends (the friends you feel closest to). In the past year (12 months), how many of your best friends have: participated in clubs, organizations or activities at school?

Response	6	8	10	12	Total	
0	12.0	13.6	11.3	15.6	13.0	
1	15.3	8.6	14.5	9.0	12.1	
2	20.0	21.4	11.9	23.0	18.7	
3	19.3	18.6	16.4	13.1	17.0	
4	33.3	37.9	45.9	39.3	39.2	
N of Valid	150	140	159	122	571	
N of Miss	5	4	14	10	33	

Table 54: Think of your four best friends (the friends you feel closest to). In the past year (12 months), how many of your best friends have: smoked cigarettes?

Response	5	8	10	12	Total
0 93.3	2 80	.4	58.2	62.0	73.7
1 3.4	1 7	.2	22.2	14.9	12.0
2 0.	7 8	3.7	10.5	9.9	7.3
3 2.0) 1	.4	2.6	8.3	3.4
4 0.	7 2	2.2	6.5	5.0	3.6
N of Valid 14	7 1	38	153	121	559
N of Miss	3	6	20	11	45

Table 55: Think of your four best friends (the friends you feel closest to). In the past year (12 months), how many of your best friends have: tried beer, wine or hard liquor (for example, vodka, whiskey, or gin) when their parents didn't know about it?

Response	6	8	10	12	Total
0	86.8	63.4	44.3	41.7	59.8
1	7.2	17.6	21.5	13.3	15.0
2	3.9	9.9	8.2	14.2	8.7
3	0.0	3.5	8.9	13.3	6.1
4	2.0	5.6	17.1	17.5	10.3
N of Valid	152	142	158	120	572
N of Miss	3	2	15	12	32

Table 56: Think of your four best friends (the friends you feel closest to). In the past year (12 months), how many of your best friends have: used e-cigarettes, e-cigars, or e-hookahs?

Response	6	8	10	12	Total
0	90.1	62.7	43.9	44.3	60.8
1	6.0	16.2	18.5	18.9	14.7
2	1.3	12.7	10.2	12.3	8.9
3	1.3	3.5	11.5	12.3	7.0
4	1.3	4.9	15.9	12.3	8.6
N of Valid	151	142	157	122	572
N of Miss	4	2	16	10	32

Table 57: Think of your four best friends (the friends you feel closest to). In the past year (12 months), how many of your best friends have: used marijuana?

Response	6	8	10	12	Total
0	95.3	86.3	58.2	59.0	75.0
1	2.0	8.6	19.6	9.8	10.2
2	1.3	2.9	3.8	14.8	5.3
3	0.7	1.4	12.0	5.7	5.1
4	0.7	0.7	6.3	10.7	4.4
N of Valid	150	139	158	122	569
N of Miss	5	5	15	10	35

Table 58: Think of your four best friends (the friends you feel closest to). In the past year (12 months), how many of your best friends have: used prescription drugs or non-prescription drugs for the purpose of getting high?

Response	6	8	10	12	Total
0	96.7	91.5	83.6	79.3	88.1
1	1.3	3.5	9.4	9.1	5.8
2	0.0	2.8	1.9	5.0	2.3
3	0.7	1.4	1.3	3.3	1.6
4	1.3	0.7	3.8	3.3	2
N of Valid	152	141	159	121	í
N of Miss	3	3	14	11	:

Table 59: Think of your four best friends (the friends you feel closest to). In the past year (12 months), how many of your best friends have: used synthetic marijuana (K2, spice) or bath salts?

Response	6	8	10	12	Total
0	95.4	97.1	92.4	91.7	94.2
1	2.0	2.9	2.5	4.1	2
2	1.3	0.0	0.0	1.7	
3	0.7	0.0	2.5	8.0	
4	0.7	0.0	2.5	1.7	
N of Valid	152	140	158	121	
N of Miss	3	4	15	11	

Table 60: Think of your four best friends (the friends you feel closest to). In the past year (12 months), how many of your best friends have: used LSD, cocaine, amphetamines, or other illegal drugs?

Response	6	8	10	12	Total
0	98.0	97.1	86.8	86.9	92.3
1	0.0	2.2	3.8	7.4	3
2	0.7	0.7	3.8	2.5	
3	0.7	0.0	1.3	2.5	
4	0.7	0.0	4.4	8.0	
N of Valid	152	139	159	122	
N of Miss	3	5	14	10	

Table 61: Think of your four best friends (the friends you feel closest to). In the past year (12 months), how many of your best friends have: been bullied?

Response	6	8	10	12	Total		
0	36.8	44.3	50.9	57.4	46.9		
1	26.3	25.7	13.8	17.2	20.8		
2	16.4	14.3	15.7	9.0	14.1		
3	4.6	7.9	6.3	5.7	6.1		
4	15.8	7.9	13.2	10.7	12.0		
N of Valid	152	140	159	122	573		
N of Miss	3	4	14	10	31		

Table 62: Think of your four best friends (the friends you feel closest to). In the past year (12 months), how many of your best friends have: been suspended from school?

Response	6	8	10	12	Total	
0	74.7	63.8	70.1	77.0	71.2	
1	16.0	24.1	12.1	11.5	16.0	
2	3.3	6.4	10.8	7.4	7.0	
3	2.7	2.1	4.5	2.5	3.0	
4	3.3	3.5	2.5	1.6	2.8	
N of Valid	150	141	157	122	570	
N of Miss	5	3	16	10	34	

Table 63: Think of your four best friends (the friends you feel closest to). In the past year (12 months), how many of your best friends have: carried a handgun?

Response	6	8	10	12	Total
0	94.0	87.2	92.4	91.0	91.2
1	2.7	8.5	3.8	3.3	4
2	1.3	2.1	1.9	2.5	
3	0.0	0.7	0.6	1.6	
4	2.0	1.4	1.3	1.6	
N of Valid	150	141	158	122	
N of Miss	5	3	15	10	

Table 64: Think of your four best friends (the friends you feel closest to). In the past year (12 months), how many of your best friends have: sold illegal drugs?

Response	6	8	10	12	Total	
0	98.0	96.4	87.3	85.1	91.9	
1	1.3	2.2	7.0	5.8	4.0	
2	0.0	0.7	1.9	5.0	1.8	
3	0.0	0.7	0.6	2.5	0.9	
4	0.7	0.0	3.2	1.7	1.4	
N of Valid	150	139	158	121	568	
N of Miss	5	5	15	11	36	

Table 65: Think of your four best friends (the friends you feel closest to). In the past year (12 months), how many of your best friends have: regularly attended religious services?

Response	6	8	10	12	Total	
0	32.4	22.0	23.9	32.8	27.5	
1	7.6	22.7	22.0	22.1	18.5	
2	13.1	16.3	16.4	23.8	17.1	
3	15.9	15.6	16.4	11.5	15.0	
4	31.0	23.4	21.4	9.8	21.9	
N of Valid	145	141	159	122	567	
N of Miss	10	3	14	10	37	

Table 66: Think of your four best friends (the friends you feel closest to). In the past year (12 months), how many of your best friends have: stolen or tried to steal a motor vehicle such as a car or motorcycle?

Response	6	8	10	12	Total
0	96.7	96.5	91.8	94.3	94.8
1	2.0	2.1	5.0	3.3	3
2	0.0	0.7	2.5	8.0	
3	0.7	0.7	0.0	1.6	
4	0.7	0.0	0.6	0.0	
N of Valid	151	141	159	122	
N of Miss	4	3	14	10	

Table 67: Think of your four best friends (the friends you feel closest to). In the past year (12 months), how many of your best friends have: been arrested?

Response	6	8	10	12	Total
0	95.4	90.1	86.1	86.1	89.5
1	4.0	7.0	7.6	6.6	6.3
2	0.7	1.4	5.1	4.1	2.8
3	0.0	1.4	0.0	1.6	0.7
4	0.0	0.0	1.3	1.6	0.7
N of Valid	151	142	158	122	573
N of Miss	4	2	15	10	31

Table 68: Think of your four best friends (the friends you feel closest to). In the past year (12 months), how many of your best friends have: dropped out of school?

Response	6	8	10	12	Total
0	92.7	93.0	92.5	90.2	92.2
1	6.6	5.6	5.0	4.9	5.6
2	0.7	0.7	2.5	2.5	1.6
3	0.0	0.7	0.0	8.0	0.3
4	0.0	0.0	0.0	1.6	0.3
N of Valid	151	142	159	122	574
N of Miss	4	2	14	10	30

Table 69: Think of your four best friends (the friends you feel closest to). In the past year (12 months), how many of your best friends have: been members of a gang?

Response	6	8	10	12	Total
0	92.1	90.8	89.9	92.6	91.3
1	4.0	5.6	6.3	4.1	5.3
2	0.7	2.1	1.3	1.6	1
3	0.0	1.4	1.3	8.0	
4	3.3	0.0	1.3	8.0	
N of Valid	151	142	159	122	
N of Miss	4	2	14	10	

Table 70: How old were you when you first: smoked marijuana?

Response	6	8	10	12	Total
Never	98.7	92.9	80.0	68.3	85.6
10 or younger	0.0	3.6	1.9	0.0	1.4
11	1.3	0.0	0.0	0.0	0
12	0.0	2.1	1.9	4.1	
13	0.0	0.7	1.9	2.4	
14	0.0	0.0	6.9	5.7	
15	0.0	0.7	6.2	4.9	
16	0.0	0.0	1.2	7.3	
17 or older	0.0	0.0	0.0	7.3	
N of Valid	152	140	160	123	
N of Miss	3	4	13	9	

Table 71: How old were you when you first: smoked a cigarette, even just a puff?

Response	6	8	10	12	Total
Never	90.6	84.9	65.4	62.0	76.1
10 or younger	8.1	3.6	10.7	4.1	6.9
11	1.3	4.3	1.9	5.0	3.0
12	0.0	2.2	3.8	1.7	1.
13	0.0	4.3	5.0	2.5	3
14	0.0	0.0	5.0	5.0	
15	0.0	0.7	6.9	5.8	
16	0.0	0.0	1.3	5.8	
17 or older	0.0	0.0	0.0	8.3	
N of Valid	149	139	159	121	
N of Miss	6	5	14	11	

Table 72: How old were you when you first: had more than a sip or two of beer, wine or hard liquor (for example, vodka, whiskey, or gin)?

Response	6	8	10	12	Total		
Never	81.5	65.2	53.1	40.7	60.8		
10 or younger	13.9	12.3	14.4	5.7	11.9		
11	3.3	3.6	2.5	3.3	3.1		
12	1.3	7.2	1.9	4.9	3.7		
13	0.0	9.4	5.6	8.1	5.6		
14	0.0	2.2	8.8	4.1	3.8		
15	0.0	0.0	13.8	10.6	6.1		
16	0.0	0.0	0.0	15.4	3.3		
17 or older	0.0	0.0	0.0	7.3	1.6		
N of Valid	151	138	160	123	572	 -	
N of Miss	4	6	13	9	32		

Table 73: How old were you when you first: began drinking alcoholic beverages regularly, that is, at least once or twice a month?

Response	6	8	10	12	Total
Never	98.0	96.4	80.0	72.4	87.1
10 or younger	1.3	0.7	0.6	0.0	0.7
11	0.0	0.0	2.5	8.0	0.9
12	0.7	0.0	1.2	1.6	0.9
13	0.0	1.4	2.5	2.4	1.6
14	0.0	0.7	5.0	3.3	2.
15	0.0	0.7	6.9	4.9	3
16	0.0	0.0	1.2	9.8	2
17 or older	0.0	0.0	0.0	4.9	
N of Valid	151	140	160	123	
N of Miss	4	4	13	9	

Table 74: How old were you when you first: used Pegaramide (peg, Peggy)?

Response	6	8	10	12	Total
Never	100.0	100.0	100.0	100.0	100.0
10 or younger	0.0	0.0	0.0	0.0	0.0
11	0.0	0.0	0.0	0.0	0.0
12	0.0	0.0	0.0	0.0	0.0
13	0.0	0.0	0.0	0.0	0.0
14	0.0	0.0	0.0	0.0	0.0
15	0.0	0.0	0.0	0.0	0.0
16	0.0	0.0	0.0	0.0	0.0
17 or older	0.0	0.0	0.0	0.0	0.0
N of Valid	151	138	161	123	573
N of Miss	4	6	12	9	31

Table 75: How old were you when you first: got suspended from school?

Response	6	8	10	12	Total
Never	90.0	87.1	80.5	80.3	84.6
10 or younger	7.3	3.6	6.3	8.0	4.
11	2.7	2.9	1.3	8.0	1
12	0.0	3.6	1.3	1.6	
13	0.0	1.4	2.5	4.1	
14	0.0	1.4	3.1	6.6	
15	0.0	0.0	4.4	2.5	
16	0.0	0.0	0.6	2.5	
17 or older	0.0	0.0	0.0	0.8	
N of Valid	150	140	159	122	
N of Miss	5	4	14	10	

Table 76: How old were you when you first: got arrested?

Response	6	8	10	12	Total		
Never	98.0	97.9	95.6	96.7	97.0		
10 or younger	1.3	0.0	0.0	0.0	0.3		
11	0.7	1.4	0.6	0.0	0.7		
12	0.0	0.0	0.0	8.0	0.2		
13	0.0	0.7	0.6	0.0	0.3		
14	0.0	0.0	1.3	8.0	0.5		
15	0.0	0.0	1.9	8.0	0.7		
16	0.0	0.0	0.0	8.0	0.2		
17 or older	0.0	0.0	0.0	0.0	0.0		
N of Valid	151	140	159	123	573		
N of Miss	4	4	14	9	31		

Table 77: How old were you when you first: carried a handgun?

Response	6	8	10	12	Total
Never	96.6	92.9	93.1	95.9	94.6
10 or younger	0.7	1.4	3.1	0.8	1.6
11	2.0	0.7	1.3	8.0	1.2
12	0.7	2.1	0.6	0.0	0.9
13	0.0	1.4	0.6	0.0	0.5
14	0.0	1.4	0.0	0.0	0.4
15	0.0	0.0	1.3	8.0	0.5
16	0.0	0.0	0.0	8.0	0.2
17 or older	0.0	0.0	0.0	8.0	0.2
N of Valid	149	141	159	122	571
N of Miss	6	3	14	10	33

Table 78: How old were you when you first: used e-cigarettes, e-cigars, or e-hookahs (vaping)?

Response	6	8	10	12	Total			
Never	92.7	77.1	60.6	58.2	72.6			
10 or younger	5.3	0.7	1.9	8.0	2.3			
11	2.0	2.1	2.5	8.0	1.9			
12	0.0	7.9	3.8	0.0	3.0			
13	0.0	10.0	3.1	2.5	3.8			
14	0.0	0.7	11.9	1.6	3.8			
15	0.0	1.4	14.4	12.3	7.0			
16	0.0	0.0	1.9	16.4	4.0			
17 or older	0.0	0.0	0.0	7.4	1.6			
N of Valid	150	140	160	122	572			
N of Miss	5	4	13	10	32			

Table 79: How old were you when you first: belonged to a gang?

Response	6	8	10	12	Total
Never	96.6	96.4	96.3	98.3	96.8
10 or younger	0.7	0.0	0.0	0.0	0.2
11	2.0	0.7	0.0	8.0	0.9
12	0.7	0.0	1.2	0.0	0.
13	0.0	2.1	0.6	0.0	0.
14	0.0	0.0	1.2	0.0	0
15	0.0	0.7	0.6	8.0	C
16	0.0	0.0	0.0	0.0	
17 or older	0.0	0.0	0.0	0.0	
N of Valid	149	140	161	121	
N of Miss	6	4	12	11	

Table 80: How old were you when you first: used prescription drugs not prescribed to you?

Response	6	8	10	12	Total
Never	97.4	96.5	91.9	87.7	93.6
10 or younger	2.6	1.4	1.9	0.8	1.7
11	0.0	1.4	1.2	0.0	0.7
12	0.0	0.7	0.6	0.0	0.3
13	0.0	0.0	0.6	1.6	0.5
14	0.0	0.0	1.9	1.6	0.9
15	0.0	0.0	1.9	3.3	1.2
16	0.0	0.0	0.0	4.9	1.0
17 or older	0.0	0.0	0.0	0.0	0.0
N of Valid	151	142	161	122	576
N of Miss	4	2	12	10	28

Table 81: How wrong do you think it is for someone your age to: take a handgun to school?

Response	6	8	10	12	Total
Very wrong	90.1	90.8	88.3	87.8	89.3
Wrong	7.2	7.7	6.2	7.3	7.1
A little bit wrong	1.3	0.7	4.3	4.1	2.
Not at all wrong	1.3	0.7	1.2	0.8	
N of Valid	152	142	162	123	
N of Miss	3	2	11	9	

Table 82: How wrong do you think it is for someone your age to: steal anything?

Response	6	8	10	12	Total
Very wrong	75.7	66.9	61.1	69.1	68.0
Wrong	17.1	27.5	29.0	30.1	25.7
A little bit wrong	7.2	4.2	8.6	0.0	5.4
Not at all wrong	0.0	1.4	1.2	8.0	0.9
N of Valid	152	142	162	123	579
N of Miss	3	2	11	9	25

Table 83: How wrong do you think it is for someone your age to: pick a fight with someone?

Response	6	8	10	12	Total	
Very wrong	44.4	43.4	32.3	45.1	40.9	
Wrong	40.4	31.5	37.3	30.3	35.2	
A little bit wrong	11.9	21.0	22.4	20.5	18.9	
Not at all wrong	3.3	4.2	8.1	4.1	5.0	
N of Valid	151	143	161	122	577	
N of Miss	4	1	12	10	27	

Table 84: How wrong do you think it is for someone your age to: attack someone with the idea of seriously hurting them?

Response	õ	8	10	12	Total	
Very wrong 90.8	3 77	.6	71.4	76.4	79.1	
Wrong 6.6	5 15	.4	19.9	18.7	15.0	
A little bit wrong 2.6	6	.3	5.6	3.3	4.5	
Not at all wrong 0.0	0	.7	3.1	1.6	1.4	
N of Valid 152	2 14	13	161	123	579	
N of Miss	3	1	12	9	25	

Table 85: How wrong do you think it is for someone your age to: stay away from school all day when their parents think they are at school?

Response	6	8	10	12	Total	
Very wrong	72.4	60.8	40.9	44.7	54.9	
Wrong	19.1	26.6	35.2	33.3	28.4	
A little bit wrong	5.3	9.8	18.2	18.7	12.8	
Not at all wrong	3.3	2.8	5.7	3.3	3.8	
N of Valid	152	143	159	123	577	
N of Miss	3	1	14	9	27	

Table 86: How wrong do you think it is for someone your age to: drink beer, wine or hard liquor (for example, vodka, whiskey, or gin) regularly?

Response	6	8	10	12	Total	
Very wrong	84.2	72.0	46.0	43.9	62.0	
Wrong	9.2	16.1	23.0	20.3	17.1	
A little bit wrong	3.9	9.1	19.9	25.2	14.2	
Not at all wrong	2.6	2.8	11.2	10.6	6.7	
N of Valid	152	143	161	123	579	
N of Miss	3	1	12	9	25	

Table 87: How wrong do you think it is for someone your age to: smoke cigarettes?

Response	6	8	10	12	Total		
Very wrong	86.1	75.4	55.9	51.2	67.6		
Wrong	10.6	16.2	29.2	26.0	20.5		
A little bit wrong	1.3	6.3	7.5	11.4	6.4		
Not at all wrong	2.0	2.1	7.5	11.4	5.5		
N of Valid	151	142	161	123	577		
N of Miss	4	2	12	9	27		

Table 88: How wrong do you think it is for someone your age to: smoke marijuana?

Response	6	8	10	12	Total
Very wrong	94.0	81.6	53.7	44.7	69.1
Wrong	2.0	10.6	17.3	14.6	11.1
A little bit wrong	3.3	4.3	15.4	25.2	11.6
Not at all wrong	0.7	3.5	13.6	15.4	8.2
N of Valid	150	141	162	123	576
N of Miss	5	3	11	9	28

Table 89: How wrong do you think it is for someone your age to: use prescription drugs or non-prescription drugs for the purpose of getting high?

Response	6	8	10	12	Total
Very wrong	95.3	93.6	78.3	75.6	85.9
Wrong	4.0	4.3	16.8	18.7	10.8
A little bit wrong	0.7	0.7	1.2	3.3	1.4
Not at all wrong	0.0	1.4	3.7	2.4	1.9
N of Valid	150	141	161	123	575
N of Miss	5	3	12	9	29

Table 90: How wrong do you think it is for someone your age to: use synthetic marijuana (K2, spice) or bath salts?

Response	6	8	10	12	Total
Very wrong	91.9	93.0	85.0	87.0	89.2
Wrong	6.1	5.6	10.0	11.4	8.2
A little bit wrong	1.4	0.7	1.2	1.6	1.2
Not at all wrong	0.7	0.7	3.8	0.0	1.4
N of Valid	148	142	160	123	57
N of Miss	7	2	13	9	3

Table 91: How wrong do you think it is for someone your age to: use LSD, cocaine, amphetamines or another illegal drug?

Response	6	8	10	12	Total
Very wrong	96.0	95.7	83.1	88.6	90.7
Wrong	2.7	2.9	10.6	9.8	6.5
A little bit wrong	0.7	0.7	1.9	1.6	1.2
Not at all wrong	0.7	0.7	4.4	0.0	
N of Valid	149	140	160	123	
N of Miss	6	4	13	9	

Table 92: How wrong do you think it is for someone your age to: use e-cigarettes, e-cigars or e-hookahs (vaping)?

Response	6	8	10	12	Total		
Very wrong	86.0	67.4	49.1	46.3	62.7		
Wrong	9.3	14.2	23.0	19.0	16.4		
A little bit wrong	2.0	12.8	12.4	22.3	11.9		
Not at all wrong	2.7	5.7	15.5	12.4	9.1		
N of Valid	150	141	161	121	573		
N of Miss	5	3	12	11	31		

Table 93: At school during the past 12 months, did you receive help from the resource teacher, speech therapist or other special education teacher?

Response	6	8	10	12	Total	
No	0.0	0.0	0.0	0.0	0.0	
Yes	0.0	0.0	0.0	0.0	0.0	
N of Valid	0	0	0	0	0	
N of Miss	0	0	0	0	0	

Table 94: How many times in the past year (12 months) have you: been suspended from school?

Response	6	8	10	12	Total
Never	93.4	93.7	90.1	94.3	92.7
1 to 2 times	5.9	6.3	9.9	3.3	6.6
3 to 5 times	0.7	0.0	0.0	2.4	0
6 to 9 times	0.0	0.0	0.0	0.0	
10+ times	0.0	0.0	0.0	0.0	
N of Valid	152	143	161	123	
N of Miss	3	1	12	9	

Table 95: How many times in the past year (12 months) have you: carried a handgun?

Response	6	8	10	12	Total	
Never	94.7	93.7	98.8	95.9	95.8	
1 to 2 times	3.3	3.5	1.2	8.0	2.2	
3 to 5 times	0.7	0.0	0.0	2.4	0.7	
6 to 9 times	0.0	0.0	0.0	0.0	0.0	
10+ times	1.3	2.8	0.0	8.0	1.2	
N of Valid	152	143	160	123	578	
N of Miss	3	1	13	9	26	

Table 96: How many times in the past year (12 months) have you: sold illegal drugs?

Response	6	8	10	12	Total
Never	99.3	100.0	95.7	96.7	97.9
1 to 2 times	0.0	0.0	2.5	1.6	1
3 to 5 times	0.7	0.0	0.0	8.0	
6 to 9 times	0.0	0.0	0.0	0.0	
10+ times	0.0	0.0	1.9	8.0	
N of Valid	151	142	161	123	
N of Miss	4	2	12	9	

Table 97: How many times in the past year (12 months) have you: stolen or tried to steal a motor vehicle such as a car or motorcycle?

Response	6	8	10	12	Total
Never	98.7	99.3	99.4	100.0	99.3
1 to 2 times	0.7	0.7	0.6	0.0	0.5
3 to 5 times	0.0	0.0	0.0	0.0	0.0
6 to 9 times	0.0	0.0	0.0	0.0	0.0
10+ times	0.7	0.0	0.0	0.0	0.:
N of Valid	151	142	160	123	5
N of Miss	4	2	13	9	2

Table 98: How many times in the past year (12 months) have you: participated in clubs, organizations or activities at school?

Response	6	8	10	12	Total	
Never	33.8	31.7	28.3	36.4	32.3	
1 to 2 times	29.8	31.0	16.4	15.7	23.4	
3 to 5 times	17.9	12.7	10.7	9.1	12.7	
6 to 9 times	4.6	4.9	6.3	5.0	5.2	
10+ times	13.9	19.7	38.4	33.9	26.4	
N of Valid	151	142	159	121	573	
N of Miss	4	2	14	11	31	

Table 99: How many times in the past year (12 months) have you: been arrested?

Response	6	8	10	12	Total
Never	98.7	97.2	95.7	99.2	97.6
1 to 2 times	1.3	2.8	3.1	8.0	2.1
3 to 5 times	0.0	0.0	0.6	0.0	0.2
6 to 9 times	0.0	0.0	0.0	0.0	0.0
10+ times	0.0	0.0	0.6	0.0	0.2
N of Valid	150	142	161	122	575
N of Miss	5	2	12	10	29

Table 100: How many times in the past year (12 months) have you: attacked someone with the idea of seriously hurting them?

Response	6	8	10	12	Total
Never	90.8	90.8	91.9	93.5	91.7
1 to 2 times	7.2	7.7	6.2	5.7	(
3 to 5 times	2.0	0.7	1.9	8.0	
6 to 9 times	0.0	0.0	0.0	0.0	
10+ times	0.0	0.7	0.0	0.0	
N of Valid	152	142	161	123	
N of Miss	3	2	12	9	

Table 101: How many times in the past year (12 months) have you: been drunk or high at school?

Response	6	8	10	12	Total
Never	98.7	97.9	88.2	87.7	93.2
1 to 2 times	0.0	2.1	7.5	9.0	4.5
3 to 5 times	0.7	0.0	0.6	8.0	0.5
6 to 9 times	0.0	0.0	1.2	8.0	0.5
10+ times	0.7	0.0	2.5	1.6	
N of Valid	151	143	161	122	
N of Miss	4	1	12	10	

Table 102: How many times in the past year (12 months) have you: taken a handgun to school?

Response	6	8	10	12	Total
Never	100.0	99.3	100.0	99.2	99.7
1 to 2 times	0.0	0.7	0.0	0.0	0.2
3 to 5 times	0.0	0.0	0.0	0.0	0.
6 to 9 times	0.0	0.0	0.0	0.0	0
10+ times	0.0	0.0	0.0	0.8	
N of Valid	152	143	161	123	
N of Miss	3	1	12	9	

Table 103: How many times in the past year (12 months) have you: used e-cigarettes, e-cigars, or e-hookahs (vaping)?

Response	6	8	10	12	Total
Never	100.0	99.3	100.0	99.2	99.7
1 to 2 times	0.0	0.7	0.0	0.0	0.
3 to 5 times	0.0	0.0	0.0	0.0	
6 to 9 times	0.0	0.0	0.0	0.0	
10+ times	0.0	0.0	0.0	8.0	
N of Valid	152	143	161	123	
N of Miss	3	1	12	9	

Table 104: Are you currently on probation, or assigned a probation officer with Juvenile Court?

Response	6	8	10	12	Total	
No	97.9	100.0	97.9	96.4	98.1	
Yes	2.1	0.0	2.1	3.6	1.9	
N of Valid	144	132	145	112	533	
N of Miss	11	12	28	20	71	

Table 105: Have you ever belonged to a gang?

Response	6	8	10	12	Total
No	89.5	94.3	93.0	97.5	93.4
No, but would like to	5.3	1.4	3.2	8.0	2
Yes, in the past	3.9	2.1	1.9	0.0	
Yes, belong now	1.3	2.1	1.9	1.6	
Yes, but would like to get out	0.0	0.0	0.0	0.0	
N of Valid	152	141	158	122	1
N of Miss	3	3	15	10	

Table 106: If you have ever belonged to a gang, did that gang have a name?

Response	6	8	10	12	Total	
No	8.6	11.9	9.9	11.4	10.4	
Yes	3.9	5.6	3.7	1.6	3.8	
I have never belonged to a gang	87.5	82.5	86.3	87.0	85.8	
N of Valid	152	143	161	123	579	
N of Miss	3	1	12	9	25	

Table 107: You are at a party at someone's house, and one of your friends offers you a drink containing alcohol. What would you say or do?

Response	6	8	10	12	Total	
Drink it	8.6	17.7	29.4	37.7	22.8	
Tell your friend, 'No thanks, I don't drink'	44.7	44.0	28.1	23.8	35.5	
and suggest that you and your friend go						
and do something else						
Just say, 'No thanks' and walk away	29.6	24.8	35.6	32.0	30.6	
Make up a good excuse, tell your friend	17.1	13.5	6.9	6.6	11.1	
you had something else to do, and leave						
N of Valid	152	141	160	122	575	
N of Miss	3	3	13	10	29	

Table 108: How often do you attend religious services or activities?

Response	6	8	10	12	Total		
Never	18.8	20.4	21.7	22.8	20.9		
Rarely	20.8	21.8	18.0	33.3	23.0		
1-2 Times a Month	7.4	12.0	12.4	11.4	10.8		
About Once a Week or More	53.0	45.8	47.8	32.5	45.4		
N of Valid	149	142	161	123	575		
N of Miss	6	2	12	9	29		

Table 109: I think sometimes it's okay to cheat at school.

Response	6	8	10	12	Total	
NO!	58.3	41.3	20.3	23.3	36.2	
no	33.8	39.9	43.7	37.5	38.8	
yes	6.6	18.2	28.5	30.8	20.6	
YES!	1.3	0.7	7.6	8.3	4.4	
N of Valid	151	143	158	120	572	
N of Miss	4	1	15	12	32	

Table 110: It is important to think before you act.

Response	6	8	10	12	Total
NO!	4.0	0.7	2.5	2.5	2.4
no	2.7	2.8	3.1	4.2	3.1
yes	24.7	32.9	40.9	35.8	33.6
YES!	68.7	63.6	53.5	57.5	60.8
N of Valid	150	143	159	120	572
N of Miss	5	1	14	12	32

Table 111: Sometimes I think that life is not worth it.

Response	6	8	10	12	Total	
NO!	47.7	42.6	38.2	35.0	41.1	
no	28.2	27.0	22.9	27.5	26.3	
yes	19.5	18.4	26.1	28.3	22.9	
YES!	4.7	12.1	12.7	9.2	9.7	
N of Valid	149	141	157	120	567	
N of Miss	6	3	16	12	37	

Table 112: At times I think I am no good at all.

Response	6	8	10	12	Total	
NO!	27.2	30.3	18.4	27.5	25.6	
no	27.8	26.1	25.3	29.2	27.0	
yes	32.5	28.2	38.6	32.5	33.1	
YES!	12.6	15.5	17.7	10.8	14.4	
N of Valid	151	142	158	120	571	
N of Miss	4	2	15	12	33	

Table 113: All in all, I am inclined to think that I am a failure.

Response	6	8	10	12	Total	
NO!	44.6	43.0	31.0	38.3	39.1	
no	29.1	30.3	34.8	35.8	32.4	
yes	16.9	14.8	23.4	17.5	18.3	
YES!	9.5	12.0	10.8	8.3	10.2	
N of Valid	148	142	158	120	568	
N of Miss	7	2	15	12	36	

Table 114: In the past year, have you felt depressed or sad MOST days, even if you felt okay sometimes?

Response	6	8	10	12	Total	
NO!	32.0	25.9	19.6	24.2	25.4	
no 2	21.3	16.8	25.9	28.3	22.9	
yes 2	29.3	34.3	25.9	31.7	30.1	
YES!	17.3	23.1	28.5	15.8	21.5	
N of Valid	150	143	158	120	571	
N of Miss	5	1	15	12	33	

Table 115: It is all right to beat up people if they start the fight.

Response	6	8	10	12	Total	
NO!	44.0	32.9	14.5	20.8	28.1	
no	22.0	25.9	23.9	24.2	24.0	
yes	19.3	23.1	34.0	21.7	24.8	
YES!	14.7	18.2	27.7	33.3	23.1	
N of Valid	150	143	159	120	572	
N of Miss	5	1	14	12	32	

Table 116: I think it is okay to take something without asking if you can get away with it.

Response	6	8	10	12	Total	
NO!	79.5	70.6	58.0	55.8	66.4	
no	18.5	25.9	34.4	40.0	29.2	
yes	1.3	3.5	5.1	2.5	3.2	
YES!	0.7	0.0	2.5	1.7	1.2	
N of Valid	151	143	157	120	571	
N of Miss	4	1	16	12	33	

Table 117: Where do you get the most information about living a drug and alcohol free life? Parents/guardians

Response	6	8	10	12	Total	
All the time	58.8	58.4	46.5	39.8	51.2	
Most	18.9	18.2	24.5	22.0	21.0	
Some	8.1	13.9	17.0	24.6	15.5	
Very little	14.2	9.5	11.9	13.6	12.3	
N of Valid	148	137	159	118	562	
N of Miss	7	7	14	14	42	

Table 118: Where do you get the most information about living a drug and alcohol free life? Friends

Response	6	8	10	12	Total	
All the time	24.0	14.1	9.6	19.3	16.5	
Most	10.3	15.6	15.4	10.1	12.9	
Some	21.9	31.9	31.4	17.6	26.1	
Very little	43.8	38.5	43.6	52.9	44.4	
N of Valid	146	135	156	119	556	
N of Miss	9	9	17	13	48	

Table 119: Where do you get the most information about living a drug and alcohol free life? Family members

Response	6	8	10	12	Total	
All the time	56.2	41.5	28.3	31.1	39.4	
Most	17.1	26.7	30.2	19.3	23.6	
Some	10.3	17.0	20.8	26.1	18.2	
Very little	16.4	14.8	20.8	23.5	18.8	
N of Valid	146	135	159	119	559	
N of Miss	9	9	14	13	45	

Table 120: Where do you get the most information about living a drug and alcohol free life? School

Response	6	8	10	12	Total
All the time	57.1	47.4	40.5	42.0	46.9
Most	8.8	24.8	21.5	25.2	19.8
Some	14.3	17.5	24.1	18.5	18.7
Very little	19.7	10.2	13.9	14.3	14.6
N of Valid	147	137	158	119	561
N of Miss	8	7	15	13	43

Table 121: Where do you get the most information about living a drug and alcohol free life? Internet

Response	6	8	10	12	Total	
All the time	20.1	15.6	15.3	15.1	16.5	
Most	15.8	19.3	15.3	14.3	16.2	
Some	21.6	34.1	24.8	31.9	27.8	
Very little	42.4	31.1	44.6	38.7	39.5	
N of Valid	139	135	157	119	550	
N of Miss	16	9	16	13	54	

Table 122: Where do you get the most information about living a drug and alcohol free life? TV

Response	6	8	10	12	Total	
All the time	23.1	17.0	13.4	15.1	17.1	
Most	17.5	17.0	15.9	10.9	15.5	
Some	23.1	34.8	31.8	40.3	32.1	
Very little	36.4	31.1	38.9	33.6	35.2	
N of Valid	143	135	157	119	554	
N of Miss	12	9	16	13	50	

Table 123: Where do you get the most information about living a drug and alcohol free life? Social media

Response	6	8	10	12	Total	
All the time	18.2	17.0	12.1	14.3	15.3	
Most	10.5	13.3	12.7	12.6	12.3	
Some	23.1	29.6	26.8	32.8	27.8	
Very little	48.3	40.0	48.4	40.3	44.6	
N of Valid	143	135	157	119	554	
N of Miss	12	9	16	13	50	

Table 124: How much do you think people risk harming themselves (physically or in other ways) if they: smoked one or more packs of cigarettes per day?

Response	6	8	10	12	Total	
No risk	8.1	6.4	7.6	10.0	8.0	
Slight risk	6.8	11.4	13.4	4.2	9.2	
Moderate risk	19.6	16.4	18.5	22.5	19.1	
Great risk	65.5	65.7	60.5	63.3	63.7	
N of Valid	148	140	157	120	565	
N of Miss	7	4	16	12	39	

Table 125: How much do you think people risk harming themselves (physically or in other ways) if they: try marijuana once or twice?

Response	6	8	10	12	Total	
No risk	13.1	21.2	38.0	58.3	31.8	
Slight risk	24.1	27.7	30.4	18.3	25.5	
Moderate risk	23.4	22.6	17.1	10.8	18.8	
Great risk	39.3	28.5	14.6	12.5	23.9	
N of Valid	145	137	158	120	560	
N of Miss	10	7	15	12	44	

Table 126: How much do you think people risk harming themselves (physically or in other ways) if they: smoke marijuana once or twice a week?

Response	6	8	10	12	Total	
No risk	11.0	15.7	25.8	39.2	22.3	
Slight risk	9.7	16.4	25.2	30.0	20.0	
Moderate risk	22.8	20.0	23.2	11.7	19.8	
Great risk	56.6	47.9	25.8	19.2	37.9	
N of Valid	145	140	155	120	560	
N of Miss	10	4	18	12	44	

Table 127: How much do you think people risk harming themselves (physically or in other ways) if they: take one or two drinks of an alcoholic beverage (beer, wine, liquor) nearly every day?

Response	6	8	10	12	Total	
No risk	11.0	11.6	15.2	23.3	14.9	
Slight risk	17.1	18.1	26.6	33.3	23.5	
Moderate risk	27.4	29.0	29.7	23.3	27.6	
Great risk	44.5	41.3	28.5	20.0	34.0	
N of Valid	146	138	158	120	562	
N of Miss	9	6	15	12	42	

Table 128: How much do you think people risk harming themselves (physically or in other ways) if they: have five or more drinks of an alcoholic beverage once or twice a weekend?

Response	6	8	10	12	Total	
No risk	9.5	7.9	10.1	14.2	10.3	
Slight risk	9.5	17.3	19.6	25.0	17.6	
Moderate risk	25.2	25.2	28.5	30.0	27.1	
Great risk	55.8	49.6	41.8	30.8	45.0	
N of Valid	147	139	158	120	564	
N of Miss	8	5	15	12	40	

Table 129: How much do you think people risk harming themselves (physically or in other ways) if they: use prescription drugs that are not prescribed to them?

Response	6	8	10	12	Total
No risk	8.8	5.8	4.4	7.5	6.5
Slight risk	1.4	5.8	8.9	7.5	5.8
Moderate risk	12.8	12.2	21.5	25.0	17.7
Great risk	77.0	76.3	65.2	60.0	69.9
N of Valid	148	139	158	120	565
N of Miss	7	5	15	12	39

Table 130: How much do you think people risk harming themselves (physically or in other ways) if they: use non-prescription drugs to get high?

Response	6	8	10	12	Total	
No risk	8.2	6.4	5.1	8.3	6.9	
Slight risk	0.7	5.0	4.5	4.2	3.5	
Moderate risk	16.3	12.1	21.7	23.3	18.3	
Great risk	74.8	76.4	68.8	64.2	71.3	
N of Valid	147	140	157	120	564	
N of Miss	8	4	16	12	40	

Table 131: How much do you think people risk harming themselves (physically or in other ways) if they: use e-cigarettes, e-cigars, or e-hookahs?

Response	6	8	10	12	Total	
No risk	10.1	9.4	14.0	14.2	11.9	
Slight risk	10.1	18.7	29.9	28.3	21.6	
Moderate risk	19.5	26.6	29.3	31.7	26.5	
Great risk	60.4	45.3	26.8	25.8	40.0	
N of Valid	149	139	157	120	565	
N of Miss	6	5	16	12	39	

Table 132: Have you ever used smokeless tobacco (chew, snuff, plug, dipping tobacco, or chewing tobacco)?

Response	6	8	10	12	Total
Never	92.5	89.4	77.3	82.4	85.4
Once or Twice	4.8	4.2	13.6	5.0	7.1
Once in a while but not regularly	2.0	2.8	3.2	3.4	2.8
Regularly in the past	0.7	2.8	3.9	4.2	2.8
Regularly now	0.0	0.7	1.9	5.0	1.8
N of Valid	147	142	154	119	562
N of Miss	8	2	19	13	42

Table 133: How often have you used smokeless tobacco during the past 30 days?

Response	6	8	10	12	Total
Not at all	97.3	96.4	90.3	90.0	93.6
Once or twice	2.7	2.1	5.8	8.0	3.0
Once or twice per week	0.0	0.0	0.6	1.7	0.5
Three to five times per week	0.0	0.7	0.0	8.0	0.4
About once a day	0.0	0.7	0.6	0.0	0.4
More than once a day	0.0	0.0	2.6	6.7	2.1
N of Valid	146	140	154	120	560
N of Miss	9	4	19	12	44

Table 134: Have you ever smoked cigarettes?

Response	6	8	10	12	Total	
Never	91.2	85.7	66.9	64.7	77.6	
Once or Twice	5.4	10.7	19.2	16.8	12.9	
Once in a while but not regularly	2.0	2.1	4.6	7.6	3.9	
Regularly in the past	1.4	1.4	4.0	5.0	2.9	
Regularly now	0.0	0.0	5.3	5.9	2.7	
N of Valid	147	140	151	119	557	
N of Miss	8	4	22	13	47	

Table 135: How frequently have you smoked cigarettes during the past 30 days?

Response	6	8	10	12	Total
Not at all	98.6	95.7	88.4	89.2	93.0
Less than one cigarette per day	0.7	3.6	7.1	4.2	3.9
One to five cigarettes per day	0.0	0.0	3.9	4.2	2.0
About one-half pack per day	0.0	0.0	0.6	8.0	0.4
About one pack per day	0.7	0.0	0.0	8.0	0.4
About one and one-half packs per day	0.0	0.7	0.0	8.0	0.4
Two packs or more per day	0.0	0.0	0.0	0.0	0.0
N of Valid	146	139	155	120	560
N of Miss	9	5	18	12	44

Table 136: Which statement best describes rules about smoking inside your home or your family cars?

Response	6	8	10	12	Total	
Smoking is not allowed anywhere inside	60.8	56.8	60.1	57.6	59.0	
your home or cars						
Smoking is allowed in some places and at	9.1	13.7	12.4	17.8	13.0	
some times or in some cars						
Smoking is allowed anywhere inside the	8.4	3.6	5.2	3.4	5.2	
home or cars						
There are no rules about smoking inside	2.1	4.3	7.8	6.8	5.2	
the home or cars						
I don't know	19.6	21.6	14.4	14.4	17.5	
N of Valid	143	139	153	118	553	
N of Miss	12	5	20	14	51	

Table 137: Have you ever used e-cigarettes, e-cigars, or e-hookahs (vaping)?

Response	6	8	10	12	Total			
Never	90.3	66.7	51.9	53.3	65.9			
Once or Twice	6.2	20.6	16.2	10.0	13.4			
Once in a while but not regularly	0.7	5.0	9.7	11.7	6.6			
Regularly in the past	1.4	5.0	13.0	13.3	8.0			
Regularly now	1.4	2.8	9.1	11.7	6.1			
N of Valid	145	141	154	120	560			
N of Miss	10	3	19	12	44			

Table 138: How frequently have you used e-cigarettes, e-cigars, or e-hookahs (vaping)?

Response	6	8	10	12	Total
Not at all	95.2	82.7	67.1	67.8	78.5
Less than 10 puffs per day	4.1	10.8	17.8	13.6	11.6
10 to 50 puffs per day	0.0	2.9	5.9	11.0	4.7
About one-half cartomiser per day	0.0	2.9	5.3	8.0	2.3
About one cartomiser per day	0.0	0.0	2.6	5.9	2.0
About one and one-half cartomisers per	0.7	0.0	0.7	0.0	0.4
day					
Two cartomisers or more per day	0.0	0.7	0.7	0.8	0.
N of Valid	145	139	152	118	55
N of Miss	10	5	21	14	

Table 139: During this school year, were you taught in any of your classes about the dangers of tobacco use?

Response	6	8	10	12	Total
Never	32.4	25.9	29.4	33.9	30.3
Rarely	18.2	23.7	21.6	29.7	22.9
Sometimes	27.7	30.9	24.2	19.5	25.8
Often	12.8	11.5	17.0	9.3	12.9
Almost always	8.8	7.9	7.8	7.6	8.1
N of Valid	148	139	153	118	558
N of Miss	7	5	20	14	46

Table 140: During the past 12 months, have you participated in any community activities to discourage people your age from using cigarettes, chewing tobacco, snuff, dip or cigars, e-cigarettes, e-cigars, or e-hookahs?

Response	6	8	10	12	Total	
Never	66.7	62.0	76.5	76.3	70.3	
Rarely	10.9	17.5	7.8	10.2	11.5	
Sometimes	12.9	12.4	10.5	5.1	10.5	
Often	4.8	5.8	1.3	5.1	4.1	
Almost always	4.8	2.2	3.9	3.4	3.6	
N of Valid	147	137	153	118	555	
N of Miss	8	7	20	14	49	

Table 141: Think back over the last two weeks. How many times have you had five or more alcoholic drinks in a row?

Response	6	8	10	12	Total
None	97.9	91.8	87.4	86.6	91.1
Once	0.7	4.5	5.3	6.7	4.2
Twice	0.0	2.2	2.6	3.4	2.0
3-5 times	0.7	0.7	2.6	0.0	1.1
6-9 times	0.0	0.7	2.0	8.0	0.9
10 or more times	0.7	0.0	0.0	2.5	0.7
N of Valid	145	134	151	119	549
N of Miss	10	10	22	13	55

Table 142: During the past 30 days, how many times did you ride in a car or other vehicle driven by someone who had been drinking alcohol or using drugs to get high?

Response	6	8	10	12	Total
0 times	90.9	88.4	86.2	87.1	88.2
1 time	5.6	5.1	6.6	5.2	5.6
2 or 3 times	1.4	1.4	4.6	2.6	2.
4 or 5 times	1.4	0.7	0.0	2.6	1
6 or more times	0.7	4.3	2.6	2.6	
N of Valid	143	138	152	116	
N of Miss	12	6	21	16	

Table 143: During the past 30 days, how many times did you drive a car or other vehicle when you had been drinking alcohol or using drugs to get high?

Response	6	8	10	12	Total	
I did not drive a car in the past 30 days	36.2	47.1	31.8	18.5	33.8	
0 times	61.7	51.5	66.2	76.5	63.6	
1 time	1.4	0.0	0.7	3.4	1.3	
2 or 3 times	0.7	0.7	0.0	1.7	0.7	
4 or 5 times	0.0	0.7	1.3	0.0	0.5	
6 or more times	0.0	0.0	0.0	0.0	0.0	
N of Valid	141	136	151	119	547	
N of Miss	14	8	22	13	57	

Table 144: If you drank alcohol (not just a sip or taste) in the past year, where did you usually drink it?

Response	6	8	10	12	Total
I did not drink alcohol in the past year	95.1	82.4	64.2	55.6	75.0
At my home	2.1	8.8	14.2	12.8	9.4
At someone else's home	1.4	8.1	18.2	27.4	13.2
At an open area like a park, beach, field,	0.0	0.0	1.4	1.7	0.7
back road, woods, or a street corner					
At a sporting event or concert	0.0	0.0	0.0	0.0	0.0
At a restaurant, bar, or a nightclub	0.0	0.7	0.7	0.0	0.4
At an empty building or a construction	0.7	0.0	0.0	0.0	0.2
site					
At a hotel/motel	0.7	0.0	0.0	0.9	0.4
An a car	0.0	0.0	0.0	1.7	0.4
At school	0.0	0.0	1.4	0.0	0.4
N of Valid	143	136	148	117	544
N of Miss	12	8	25	15	60

Table 145: How do you feel about someone your age having one or two drinks of an alcoholic beverage nearly every day?

Response	6	8	10	12	Total	
Neither approve nor disapprove	17.0	22.5	40.4	43.2	30.5	
Somewhat disapprove	8.5	11.6	22.5	22.9	16.2	
Strongly disapprove	56.0	55.8	29.1	26.3	42.2	
Don't know or can't say	18.4	10.1	7.9	7.6	11.1	
N of Valid	141	138	151	118	548	
N of Miss	14	6	22	14	56	

Table 146: On how many occasions have you had alcoholic beverages (beer, wine or hard liquor) to drink in your lifetime - more than just a few sips?

Response	6	8	10	12	Total
0	91.8	78.6	57.0	46.2	69.3
1-2	2.7	11.4	13.2	11.1	9.6
3-5	2.7	5.7	8.6	10.3	6.7
6-9	1.4	1.4	8.6	5.1	4.2
10+	1.4	2.9	12.6	27.4	10
N of Valid	146	140	151	117	Ę
N of Miss	9	4	22	15	

Table 147: On how many occasions have you drunk one of more drinks of an alcoholic beverage during the past 30 days?

Response	6	8	10	12	Total
0	97.9	90.0	84.9	75.9	87.7
1-2	1.4	8.6	9.9	10.3	7.4
3-5	0.0	0.7	3.3	7.8	2.7
6-9	0.7	0.7	0.7	2.6	1.1
10+	0.0	0.0	1.3	3.4	1
N of Valid	145	140	152	116	5
N of Miss	10	4	21	16	5

Table 148: On how many occasions have you used marijuana (grass, pot) or hashish (hash, hash oil) in your lifetime?

Response	6	8	10	12	Total
0	97.2	94.2	78.0	72.6	86.0
1-2	2.8	1.4	8.7	5.1	4.
3-5	0.0	1.4	3.3	6.0	
6-9	0.0	1.4	2.7	3.4	
10+	0.0	1.4	7.3	12.8	
N of Valid	145	139	150	117	
N of Miss	10	5	23	15	

Table 149: On how many occasions have you used marijuana (grass, pot) or hashish (hash, hash oil) during the past 30 days?

Response	6	8	10	12	Total
0	100.0	97.9	89.9	89.6	94.5
1-2	0.0	1.4	5.4	2.6	2.4
3-5	0.0	0.7	1.3	0.9	0.7
6-9	0.0	0.0	0.7	0.0	0.2
10+	0.0	0.0	2.7	7.0	2.2
N of Valid	145	140	149	115	549
N of Miss	10	4	24	17	55

Table 150: On how many occasions have you used LSD or other psychedelics in your lifetime?

Response	6	8	10	12	Total
0	99.3	98.6	95.4	96.6	97.5
1-2	0.7	0.7	3.3	2.6	1.8
3-5	0.0	0.7	0.0	0.9	(
6-9	0.0	0.0	1.3	0.0	
10+	0.0	0.0	0.0	0.0	
N of Valid	145	139	151	116	ĺ
N of Miss	10	5	22	16	

Table 151: On how many occasions have you used LSD or other psychedelics during the past 30 days?

Response	6	8	10	12	Total
0	100.0	100.0	98.7	100.0	99.6
1-2	0.0	0.0	1.3	0.0	
3-5	0.0	0.0	0.0	0.0	
6-9	0.0	0.0	0.0	0.0	
10+	0.0	0.0	0.0	0.0	
N of Valid	144	138	151	116	
N of Miss	11	6	22	16	

Table 152: On how many occasions have you used cocaine or crack in your lifetime?

Response	6	8	10	12	Total
0	99.3	99.3	98.0	98.3	98.7
1-2	0.7	0.0	0.7	0.9	0.5
3-5	0.0	0.7	1.3	0.9	0.7
6-9	0.0	0.0	0.0	0.0	0
10+	0.0	0.0	0.0	0.0	
N of Valid	145	140	151	116	
N of Miss	10	4	22	16	

Table 153: On how many occasions have you used cocaine or crack during the past 30 days?

Response	6	8	10	12	Total
0	100.0	100.0	100.0	100.0	100.0
1-2	0.0	0.0	0.0	0.0	(
3-5	0.0	0.0	0.0	0.0	
6-9	0.0	0.0	0.0	0.0	
10+	0.0	0.0	0.0	0.0	
N of Valid	143	139	151	116	
N of Miss	12	5	22	16	

Table 154: On how many occasions have you sniffed glue, breathed the contents of an aerosol spray can, or inhaled other gases or sprays, in order to get high in your lifetime?

Response	6	8	10	12	Total
0	91.1	90.7	93.4	97.4	92.9
1-2	5.5	5.0	2.0	2.6	3.8
3-5	1.4	0.7	2.0	0.0	1.1
6-9	0.7	0.7	2.0	0.0	0.9
10+	1.4	2.9	0.7	0.0	1.3
N of Valid	146	140	151	116	55
N of Miss	9	4	22	16	51

Table 155: On how many occasions have you sniffed glue, breathed the contents of an aerosol spray can, or inhaled other gases or sprays, in order to get high during the past 30 days?

Response	6	8	10	12	Total
0	96.6	95.7	94.7	100.0	96.6
1-2	3.4	2.9	4.0	0.0	
3-5	0.0	1.4	0.7	0.0	ı
6-9	0.0	0.0	0.7	0.0	
10+	0.0	0.0	0.0	0.0	
N of Valid	145	139	151	116	
N of Miss	10	5	22	16	

Table 156: On how many occasions have you used Pegaramide (peg, Peggy, etc.) in your lifetime?

Response	6	8	10	12	Total	
0 10	0.0	100.0	100.0	100.0	100.0	
1-2	0.0	0.0	0.0	0.0	0.0	
3-5	0.0	0.0	0.0	0.0	0.0	
6-9	0.0	0.0	0.0	0.0	0.0	
_10+	0.0	0.0	0.0	0.0	0.0	
N of Valid	145	136	152	116	549	
N of Miss	10	8	21	16	55	

Table 157: On how many occasions have you used Pegaramide (peg, Peggy, etc.) during the past 30 days?

Response	6	8	10	12	Total
0	100.0	100.0	100.0	100.0	100.0
1-2	0.0	0.0	0.0	0.0	0.0
3-5	0.0	0.0	0.0	0.0	0.0
6-9	0.0	0.0	0.0	0.0	0.0
10+	0.0	0.0	0.0	0.0	0.0
N of Valid	144	137	151	116	54
N of Miss	11	7	22	16	5

Table 158: On how many occasions have you used synthetic marijuana (K2, spice) in your lifetime?

Response	6	8	10	12	Total
0	100.0	98.6	95.4	98.3	98.0
1-2	0.0	0.7	2.6	1.7	1.3
3-5	0.0	0.0	1.3	0.0	0.
6-9	0.0	0.0	0.0	0.0	0
10+	0.0	0.7	0.7	0.0	
N of Valid	146	138	152	116	
N of Miss	9	6	21	16	

Table 159: On how many occasions have you used synthetic marijuana (K2, spice) during the past 30 days?

Response	6	8	10	12	Total
0	100.0	99.3	100.0	100.0	99.8
1-2	0.0	0.0	0.0	0.0	0
3-5	0.0	0.7	0.0	0.0	
6-9	0.0	0.0	0.0	0.0	
10+	0.0	0.0	0.0	0.0	
N of Valid	145	138	150	116	
N of Miss	10	6	23	16	

Table 160: On how many occasions have you used methamphetamines (meth, speed, crank, crystal meth) in your lifetime?

Response	6	8	10	12	Total
0	99.3	99.3	98.0	97.4	98.6
1-2	0.7	0.0	1.3	1.7	0.9
3-5	0.0	0.7	0.0	0.9	0.
6-9	0.0	0.0	0.0	0.0	(
10+	0.0	0.0	0.7	0.0	
N of Valid	146	138	152	116	
N of Miss	9	6	21	16	

Table 161: On how many occasions have you used methamphetamines (meth, speed, crank, crystal meth) in the past 30 days?

Response	6	8	10	12	Total
0	100.0	100.0	99.3	99.1	99.6
1-2	0.0	0.0	0.0	0.9	0.2
3-5	0.0	0.0	0.7	0.0	0
6-9	0.0	0.0	0.0	0.0	
10+	0.0	0.0	0.0	0.0	
N of Valid	146	138	151	116	
N of Miss	9	6	22	16	

Table 162: On how many occasions have you used other chemical products (bath salts, plant food, etc.) in your lifetime?

Response	6	8	10	12	Total
0	99.3	97.8	100.0	100.0	99.3
1-2	0.7	1.5	0.0	0.0	
3-5	0.0	0.7	0.0	0.0	
6-9	0.0	0.0	0.0	0.0	
10+	0.0	0.0	0.0	0.0	
N of Valid	145	137	152	116	
N of Miss	10	7	21	16	

Table 163: On how many occasions have you used other chemical products (bath salts, plant food, etc.) during the past 30 days?

Response	6	8	10	12	Total
0	99.3	98.5	100.0	100.0	99.5
1-2	0.7	0.7	0.0	0.0	
3-5	0.0	0.7	0.0	0.0	
6-9	0.0	0.0	0.0	0.0	
10+	0.0	0.0	0.0	0.0	
N of Valid	143	136	151	116	
N of Miss	12	8	22	16	

Table 164: On how many occasions have you used heroin or other opiates in your lifetime?

Response	6	8	10	12	Total
0	100.0	99.3	100.0	99.1	99.6
1-2	0.0	0.0	0.0	0.0	
3-5	0.0	0.0	0.0	0.0	
6-9	0.0	0.7	0.0	0.9	
10+	0.0	0.0	0.0	0.0	
N of Valid	144	136	152	116	
N of Miss	11	8	21	16	

Table 165: On how many occasions have you used heroin or other opiates during the past 30 days?

Response	6	8	10	12	Total
0	100.0	99.3	100.0	99.1	99.6
1-2	0.0	0.7	0.0	0.0	0.2
3-5	0.0	0.0	0.0	0.0	(
6-9	0.0	0.0	0.0	0.9	
10+	0.0	0.0	0.0	0.0	
N of Valid	143	137	151	114	ĺ
N of Miss	12	7	22	18	

Table 166: On how many occasions have you used MDMA ('X', 'E', or ecstasy) in your lifetime?

Response	6	8	10	12	Total
0	99.3	99.3	96.0	99.1	98.4
1-2	0.7	0.7	2.0	0.0	0
3-5	0.0	0.0	0.0	0.9	
6-9	0.0	0.0	0.7	0.0	
10+	0.0	0.0	1.3	0.0	
N of Valid	144	136	150	116	l
N of Miss	11	8	23	16	

Table 167: On how many occasions have you used MDMA ('X', 'E', or ecstasy) during the past 30 days?

Response	6	8	10	12	Total
0	100.0	100.0	96.6	100.0	99.1
1-2	0.0	0.0	2.0	0.0	0.6
3-5	0.0	0.0	0.0	0.0	0.0
6-9	0.0	0.0	0.0	0.0	0.0
10+	0.0	0.0	1.3	0.0	0.4
N of Valid	144	136	149	116	545
N of Miss	11	8	24	16	59

Table 168: On how many occasions have you taken prescription drugs (such as Valium, Xanax, Ritalin, Adderall, OxyContin, Tramadol, or sleeping pills) not prescribed to you in your lifetime?

Response	6	8	10	12	Total
0	95.9	95.7	88.7	89.7	92.5
1-2	3.4	1.4	4.7	4.3	3.
3-5	0.0	0.7	1.3	1.7	(
6-9	0.0	0.0	0.7	0.0	
10+	0.7	2.2	4.7	4.3	
N of Valid	145	138	150	116	
N of Miss	10	6	23	16	

Table 169: On how many occasions have you taken prescription drugs (such as Valium, Xanax, Ritalin, Adderall, OxyContin, Tramadol, or sleeping pills) not prescribed to you during the past 30 days?

Response	6	8	10	12	Total
0	97.9	96.4	96.0	94.8	96.4
1-2	1.4	2.2	2.7	0.9	
3-5	0.0	1.4	0.7	1.7	
6-9	0.0	0.0	0.0	0.9	
10+	0.7	0.0	0.7	1.7	
N of Valid	145	138	149	116	
N of Miss	10	6	24	16	

Table 170: On how many occasions have you taken non-prescription medicines such as diet pills (for example, Dietac, Dexatrim or Prolamine), stay-awake pills (for example No-Doz, Vivarin, or Wake), or cough or cold medicines (robos, DXM, etc.) to get high in your lifetime?

Response	6	8	10	12	Total
0	98.6	97.1	94.0	96.6	96.5
1-2	0.7	1.5	3.4	1.7	1.8
3-5	0.7	0.7	0.7	0.0	0.
6-9	0.0	0.0	0.0	0.0	(
10+	0.0	0.7	2.0	1.7	
N of Valid	145	137	149	116	
N of Miss	10	7	24	16	

Table 171: On how many occasions have you taken non-prescription medicines such as diet pills (for example, Dietac, Dexatrim or Prolamine), stay-awake pills (for example No-Doz, Vivarin, or Wake), or cough or cold medicines (robos, DXM, etc.) to get high during the past 30 days?

Response	6	8	10	12	Total
0	99.3	97.8	98.6	98.3	98.5
1-2	0.7	0.7	1.4	0.9	0.9
3-5	0.0	0.7	0.0	0.0	0.
6-9	0.0	0.7	0.0	0.0	
10+	0.0	0.0	0.0	0.9	
N of Valid	145	137	148	116	
N of Miss	10	7	25	16	

Table 172: On how many occasions have you been drunk or very high from drinking alcoholic beverages during the past 30 days?

Response	6	8	10	12	Total
0	98.6	95.6	91.1	81.9	92.3
1-2	0.0	2.9	8.2	11.2	
3-5	0.0	0.7	0.0	4.3	
6-9	0.0	0.0	0.7	0.9	
10+	1.4	0.7	0.0	1.7	
N of Valid	144	136	146	116	
N of Miss	11	8	27	16	

Table 173: On how many occasions have you drunk flavored alcoholic beverages, sometimes called 'alcopops' (like Mike's Hard Lemonade, Smirnoff Ice, Bacardi Breezers, etc.) in your lifetime?

Response	6	8	10	12	Total
0	94.5	83.2	75.5	62.6	79.8
1-2	2.1	10.2	6.1	6.1	6
3-5	2.8	3.6	4.8	7.8	
6-9	0.0	1.5	3.4	5.2	
10+	0.7	1.5	10.2	18.3	
N of Valid	145	137	147	115	
N of Miss	10	7	26	17	

Table 174: On how many occasions have you drunk flavored alcoholic beverages, sometimes called 'alcopops' (like Mike's Hard Lemonade, Smirnoff Ice, Bacardi Breezers, etc.) during the past 30 days?

Response	6	8	10	12	Total
0	98.6	94.9	91.3	82.8	92.3
1-2	0.7	2.9	4.7	9.5	2
3-5	0.7	1.5	2.0	2.6	
6-9	0.0	0.0	0.7	0.9	
10+	0.0	0.7	1.3	4.3	
N of Valid	144	137	149	116	
N of Miss	11	7	24	16	

Table 175: If you smoked cigarettes (not just a puff or drag) in the past year, how did you usually get them?

Response	6	8	10	12	Total
I did not smoke cigarettes in the past year	91.6	91.4	81.4	77.2	85.8
I bought them myself with a fake ID	0.0	0.0	0.0	0.0	0.0
I bought them myself without a fake ID	0.0	0.0	0.0	4.4	0.9
I got them from someone I know age 18	0.0	2.2	4.1	8.8	3.5
or older					
I got them from someone I know under	0.7	0.0	1.4	1.8	0.9
age 18					
I got them from my brother or sister	0.0	0.7	0.0	0.0	0.2
I got them from home with my parents'	0.0	0.0	0.7	0.9	0.4
permission					
I got them from home without my par-	1.4	1.4	3.4	0.0	1.7
ents' permission					
I got them from another relative	0.7	0.7	2.1	1.8	1.3
A stranger bought them for me	0.0	0.0	0.0	1.8	0.4
I took them from a store or shop	0.0	0.0	0.0	0.0	0.0
Other	5.6	3.6	6.9	3.5	5.0
N of Valid	143	139	145	114	541
N of Miss	12	5	28	18	63

Table 176: If you used e-cigarettes, e-cigars, or e-hookahs (not just a puff or drag) in the past year, how did you usually get them? - I did not use e-cigarettes, e-cigars, or e-hookahs in the past year

Response	6	8	10	12	Total
No	6.4	19.0	34.5	32.5	22.8
Yes	93.6	81.0	65.5	67.5	77.2
N of Valid	140	137	145	114	536
N of Miss	0	0	0	0	0

Table 177: If you used e-cigarettes, e-cigars, or e-hookahs (not just a puff or drag) in the past year, how did you usually get them? - I bought them in a store such as a convenience store, supermarket, discount store, or gas station

Response	6	8	10	12	Total
No	100.0	100.0	98.6	94.7	98.5
Yes	0.0	0.0	1.4	5.3	1.5
N of Valid	140	137	145	114	536
N of Miss	0	0	0	0	0

Table 178: If you used e-cigarettes, e-cigars, or e-hookahs (not just a puff or drag) in the past year, how did you usually get them? - I got them on the Internet

Response	6	8	10	12	Total
No	100.0	99.3	99.3	99.1	99.4
Yes	0.0	0.7	0.7	0.9	0.6
N of Valid	140	137	145	114	536
N of Miss	0	0	0	0	0

Table 179: If you used e-cigarettes, e-cigars, or e-hookahs (not just a puff or drag) in the past year, how did you usually get them? - I got them at a store that sells electronic cigarettes, such as a "vape shop"

Response	6	8	10	12	Total
No	100.0	100.0	100.0	97.4	99.4
Yes	0.0	0.0	0.0	2.6	0.6
N of Valid	140	137	145	114	536
N of Miss	0	0	0	0	0

Table 180: If you used e-cigarettes, e-cigars, or e-hookahs (not just a puff or drag) in the past year, how did you usually get them? - I got them from a family member

Response	6	8	10	12	Total
No	98.6	92.0	95.9	97.4	95.9
Yes	1.4	8.0	4.1	2.6	4.1
N of Valid	140	137	145	114	536
N of Miss	0	0	0	0	0

Table 181: If you used e-cigarettes, e-cigars, or e-hookahs (not just a puff or drag) in the past year, how did you usually get them? - I got them from a friend

Response	6	8	10	12	Total	
No	95.7	89.1	75.9	78.9	85.1	
Yes	4.3	10.9	24.1	21.1	14.9	
N of Valid	140	137	145	114	536	
N of Miss	0	0	0	0	0	

Table 182: If you used e-cigarettes, e-cigars, or e-hookahs (not just a puff or drag) in the past year, how did you usually get them? - A stranger got them for me

Response	6	8	10	12	Total
No	100.0	100.0	97.9	97.4	98.9
Yes	0.0	0.0	2.1	2.6	1.1
N of Valid	140	137	145	114	536
N of Miss	0	0	0	0	0

Table 183: If you used e-cigarettes, e-cigars, or e-hookahs (not just a puff or drag) in the past year, how did you usually get them? - I took them from a store or shop

Response	6	8	10	12	Total	
No	100.0	100.0	99.3	100.0	99.8	
Yes	0.0	0.0	0.7	0.0	0.2	
N of Valid	140	137	145	114	536	
N of Miss	0	0	0	0	0	

Table 184: If you used e-cigarettes, e-cigars, or e-hookahs (not just a puff or drag) in the past year, how did you usually get them? - I got them some other way

Response	6	8	10	12	Total
No	97.9	94.9	92.4	96.5	95.3
Yes	2.1	5.1	7.6	3.5	4.7
N of Valid	140	137	145	114	536
N of Miss	0	0	0	0	0

Table 185: If you used marijuana (grass, pot) (not just a puff or drag) in the past year, how did you usually get it? - I did not use marijuana (grass, pot) in the past year

Response	6	8	10	12	Total
No	1.4	5.8	17.6	23.9	11.7
Yes	98.6	94.2	82.4	76.1	88.3
N of Valid	139	138	142	113	532
N of Miss	0	0	0	0	0

Table 186: If you used marijuana (grass, pot) (not just a puff or drag) in the past year, how did you usually get it? - I bought it myself

Response	6	8	10	12	Total
No	100.0	98.6	97.2	90.3	96.8
Yes	0.0	1.4	2.8	9.7	3.2
N of Valid	139	138	142	113	532
N of Miss	0	0	0	0	0

Table 187: If you used marijuana (grass, pot) (not just a puff or drag) in the past year, how did you usually get it? - I got it from someone at school

Response	6	8	10	12	Total	
No	100.0	100.0	97.9	94.7	98.3	
Yes	0.0	0.0	2.1	5.3	1.7	
N of Valid	139	138	142	113	532	
N of Miss	0	0	0	0	0	

Table 188: If you used marijuana (grass, pot) (not just a puff or drag) in the past year, how did you usually get it? - I got it from someone with a medical marijuana card

Response	6	8	10	12	Total
No	100.0	100.0	99.3	99.1	99.6
Yes	0.0	0.0	0.7	0.9	0.4
N of Valid	139	138	142	113	532
N of Miss	0	0	0	0	0

Table 189: If you used marijuana (grass, pot) (not just a puff or drag) in the past year, how did you usually get it? - I got it from my brother or sister

Response	6	8	10	12	Total	
No	100.0	98.6	99.3	99.1	99.2	
Yes	0.0	1.4	0.7	0.9	0.8	
N of Valid	139	138	142	113	532	
N of Miss	0	0	0	0	0	

Table 190: If you used marijuana (grass, pot) (not just a puff or drag) in the past year, how did you usually get it? - I got it from another relative

Response	6	8	10	12	Total
No	100.0	98.6	97.9	97.3	98.5
Yes	0.0	1.4	2.1	2.7	1.5
N of Valid	139	138	142	113	532
N of Miss	0	0	0	0	0

Table 191: If you used marijuana (grass, pot) (not just a puff or drag) in the past year, how did you usually get it? - Other

Response	6	8	10	12	Total	
No	98.6	97.8	90.8	89.4	94.4	
Yes	1.4	2.2	9.2	10.6	5.6	
N of Valid	139	138	142	113	532	
N of Miss	0	0	0	0	0	

Table 192: If you drank alcohol (not just a sip or taste) in the past year, how did you usually get it?

Desmana	6	0	10	12	Tatal
Response	6	8	10		Total
I did not drink alcohol in the past year	95.7	80.1	68.8	55.4	76.0
I bought it myself with a fake ID	0.0	0.0	0.0	0.0	0.0
I bought it myself without a fake ID	0.0	0.0	0.7	0.9	0.4
I got it from someone I know age 21 or	0.0	0.7	5.7	20.5	6.0
older					
I got it from someone I know under age	0.0	2.2	2.1	3.6	1.9
21					
I got it from my brother or sister	0.7	2.2	1.4	1.8	1.5
I got it from home with my parents' per-	0.7	5.1	7.1	7.1	4.9
mission					
I got it from home without my parents'	0.0	4.4	2.1	0.9	1.9
permission					
I got it from another relative	1.4	0.7	2.1	0.0	1.1
A stranger bought it for me	0.0	0.0	0.7	1.8	0.6
I took it from a store or shop	0.0	0.0	0.0	0.0	0.0
Other	1.4	4.4	9.2	8.0	5.7
N of Valid	140	136	141	112	529
N of Miss	15	8	32	20	75

Table 193: If you used prescription drugs or over the counter drugs without a doctor telling you to use it or for the purpose of getting high, where did you get these drugs? - Did not use

Response	6	8	10	12	Total
No	1.4	1.5	5.6	4.4	3.2
Yes	98.6	98.5	94.4	95.6	96.8
N of Valid	140	137	143	113	5
N of Miss	0	0	0	0	

Table 194: If you used prescription drugs or over the counter drugs without a doctor telling you to use it or for the purpose of getting high, where did you get these drugs? Bought or took from store or shop

Response	6	8	10	12	Total	
No	100.0	100.0	99.3	100.0	99.8	
Yes	0.0	0.0	0.7	0.0	0.2	
N of Valid	140	137	143	113	533	
N of Miss	0	0	0	0	0	

Table 195: If you used prescription drugs or over the counter drugs without a doctor telling you to use it or for the purpose of getting high, where did you get these drugs? Got from parents with permission

Response	6	8	10	12	Total
No	99.3	99.3	97.2	98.2	98.5
Yes	0.7	0.7	2.8	1.8	1.5
N of Valid	140	137	143	113	533
N of Miss	0	0	0	0	0

Table 196: If you used prescription drugs or over the counter drugs without a doctor telling you to use it or for the purpose of getting high, where did you get these drugs? Got from home without permission

Response	6	8	10	12	Total
No	99.3	100.0	97.9	99.1	99.1
Yes	0.7	0.0	2.1	0.9	0.9
N of Valid	140	137	143	113	533
N of Miss	0	0	0	0	0

Table 197: If you used prescription drugs or over the counter drugs without a doctor telling you to use it or for the purpose of getting high, where did you get these drugs? Got from relative with permission

Response	6	8	10	12	Total
No	100.0	100.0	97.9	99.1	99.2
Yes	0.0	0.0	2.1	0.9	0.8
N of Valid	140	137	143	113	533
N of Miss	0	0	0	0	0

Table 198: If you used prescription drugs or over the counter drugs without a doctor telling you to use it or for the purpose of getting high, where did you get these drugs?
Got from relative without permission

Response	6	8	10	12	Total
No	100.0	100.0	99.3	99.1	99.6
Yes	0.0	0.0	0.7	0.9	0.4
N of Valid	140	137	143	113	53
N of Miss	0	0	0	0	C

Table 199: If you used prescription drugs or over the counter drugs without a doctor telling you to use it or for the purpose of getting high, where did you get these drugs? Got from friend's home with permission

Response	6	8	10	12	Total	
No	100.0	100.0	100.0	100.0	100.0	
Yes	0.0	0.0	0.0	0.0	0.0	
N of Valid	140	137	143	113	533	
N of Miss	0	0	0	0	0	

Table 200: If you used prescription drugs or over the counter drugs without a doctor telling you to use it or for the purpose of getting high, where did you get these drugs? Got from friend's home without permission

Response	6	8	10	12	Total	
No	100.0	99.3	100.0	100.0	99.8	
Yes	0.0	0.7	0.0	0.0	0.2	
N of Valid	140	137	143	113	533	
N of Miss	0	0	0	0	0	

Table 201: If you used prescription drugs or over the counter drugs without a doctor telling you to use it or for the purpose of getting high, where did you get these drugs?
Got from friend at school

Response	6	8	10	12	Total	
No	100.0	100.0	100.0	100.0	100.0	
Yes	0.0	0.0	0.0	0.0	0.0	
N of Valid	140	137	143	113	533	
N of Miss	0	0	0	0	0	

Table 202: If you used prescription drugs or over the counter drugs without a doctor telling you to use it or for the purpose of getting high, where did you get these drugs? Got from friend at party

Response	6	8	10	12	Total
No	100.0	100.0	100.0	99.1	99.8
Yes	0.0	0.0	0.0	0.9	0.2
N of Valid	140	137	143	113	533
N of Miss	0	0	0	0	0

Table 203: If you used prescription drugs or over the counter drugs without a doctor telling you to use it or for the purpose of getting high, where did you get these drugs? Got from friend, elsewhere

Response	6	8	10	12	Total	
No	100.0	100.0	100.0	99.1	99.8	
Yes	0.0	0.0	0.0	0.9	0.2	
N of Valid	140	137	143	113	533	
N of Miss	0	0	0	0	0	

Table 204: If you used prescription drugs or over the counter drugs without a doctor telling you to use it or for the purpose of getting high, where did you get these drugs?
Got from internet sale

Response	6	8	10	12	Total	
No	100.0	100.0	100.0	100.0	100.0	
Yes	0.0	0.0	0.0	0.0	0.0	
N of Valid	140	137	143	113	533	
N of Miss	0	0	0	0	0	

Table 205: During the last month, about how many marijuana cigarettes, or the equivalent, did you smoke a day, on the average?

Response	6	8	10	12	Total
None	99.3	95.0	90.8	88.4	93.6
Less than 1 a day	0.7	3.6	3.5	5.4	3.2
1 a day	0.0	1.4	1.4	0.9	0.9
2-3 a day	0.0	0.0	2.1	2.7	1.1
4-6 a day	0.0	0.0	0.7	0.9	0.4
7-10 a day	0.0	0.0	0.7	0.0	0.2
11 or more a day	0.0	0.0	0.7	1.8	0.
N of Valid	138	139	142	112	53
N of Miss	17	5	31	20	7

Table 206: How wrong do your friends feel it would be for YOU to: have one or two drinks of an alcoholic beverage nearly every day?

Response	6	8	10	12	Total
Very wrong	75.2	63.0	39.5	34.2	53.9
Wrong	15.2	21.7	27.9	24.6	22.2
A little bit wrong	6.9	11.6	16.3	21.1	13.6
Not at all wrong	2.8	3.6	16.3	20.2	10.3
N of Valid	145	138	147	114	544
N of Miss	10	6	26	18	60

Table 207: How wrong do your friends feel it would be for YOU to: smoke tobacco?

Response	6	8	10	12	Total		
Very wrong	79.7	71.5	40.8	43.9	59.5		
Wrong	15.4	14.6	26.5	20.2	19.2		
A little bit wrong	3.5	12.4	18.4	15.8	12.4		
Not at all wrong	1.4	1.5	14.3	20.2	8.9		
N of Valid	143	137	147	114	541		
N of Miss	12	7	26	18	63		

Table 208: How wrong do your friends feel it would be for YOU to: smoke marijuana?

Response	6	8	10	12	Total	
Very wrong	86.8	72.3	44.9	37.7	61.4	
Wrong	8.3	17.5	19.7	18.4	15.9	
A little bit wrong	3.5	6.6	16.3	15.8	10.3	
Not at all wrong	1.4	3.6	19.0	28.1	12.4	
N of Valid	144	137	147	114	542	
N of Miss	11	7	26	18	62	

Table 209: How wrong do your friends feel it would be for YOU to: use prescription drugs not prescribed to you?

Response	6	8	10	12	Total
Very wrong	88.3	86.7	68.7	66.4	78.0
Wrong	7.6	6.7	17.7	13.3	11.3
A little bit wrong	2.8	5.2	8.8	10.6	6.7
Not at all wrong	1.4	1.5	4.8	9.7	4.1
N of Valid	145	135	147	113	540
N of Miss	10	9	26	19	64

Table 210: How wrong would most adults (over 21) in your neighborhood think it is for kids your age: to use marijuana?

Response	6	8	10	12	Total	
Very wrong	90.8	82.7	65.5	57.0	74.8	
Wrong	4.9	13.7	17.9	22.8	14.4	
A little bit wrong	1.4	2.2	11.0	15.8	7.2	
Not at all wrong	2.8	1.4	5.5	4.4	3.5	
N of Valid	142	139	145	114	540	
N of Miss	13	5	28	18	64	

Table 211: How wrong would most adults (over 21) in your neighborhood think it is for kids your age: to drink alcohol?

Response	6	8	10	12	Total
Very wrong	86.0	70.5	59.3	48.7	67.0
Wrong	7.0	18.7	22.1	25.7	18.0
A little bit wrong	2.8	8.6	11.0	18.6	9.8
Not at all wrong	4.2	2.2	7.6	7.1	5.2
N of Valid	143	139	145	113	540
N of Miss	12	5	28	19	64

Table 212: How wrong would most adults (over 21) in your neighborhood think it is for kids your age: to smoke cigarettes?

Response	6	8	10	12	Total	
Very wrong	88.7	77.0	64.8	56.6	72.5	
Wrong	7.1	17.3	18.6	22.1	16.0	
A little bit wrong	0.7	2.9	9.0	15.9	6.7	
Not at all wrong	3.5	2.9	7.6	5.3	4.8	
N of Valid	141	139	145	113	538	
N of Miss	14	5	28	19	66	

Table 213: How much do each of the following statements describe your neighborhood? crime and/or drug selling

Response	6	8	10	12	Total	
NO!	78.9	76.6	67.8	67.3	72.9	
no	15.5	15.3	19.6	19.5	17.4	
yes	5.6	5.8	9.1	8.8	7.3	
YES!	0.0	2.2	3.5	4.4	2.4	
N of Valid	142	137	143	113	535	
N of Miss	13	7	30	19	69	

Table 214: How much do each of the following statements describe your neighborhood? fights

Response	6	8	10	12	Total
NO!	75.2	70.8	67.8	64.0	69.7
no	13.5	18.2	20.3	25.4	19.1
yes	9.2	8.0	7.7	7.0	8.0
YES!	2.1	2.9	4.2	3.5	3.2
N of Valid	141	137	143	114	535
N of Miss	14	7	30	18	69

Table 215: How much do each of the following statements describe your neighborhood? lots of empty or abandoned buildings

Response	6	8	10	12	Total	
NO!	69.6	75.5	65.0	59.6	67.8	
no	16.7	14.4	23.8	24.6	19.7	
yes	11.6	8.6	8.4	12.3	10.1	
YES!	2.2	1.4	2.8	3.5	2.4	
N of Valid	138	139	143	114	534	
N of Miss	17	5	30	18	70	

Table 216: How much do each of the following statements describe your neighborhood? lots of graffiti

Response	6	8	10	12	Total	
NO!	79.1	82.5	76.2	75.4	78.4	
no	15.8	13.9	21.7	23.7	18.6	
yes	2.9	1.5	1.4	0.9	1.7	
YES!	2.2	2.2	0.7	0.0	1.3	
N of Valid	139	137	143	114	533	
N of Miss	16	7	30	18	71	

Table 217: I feel safe in my neighborhood.

Response	6	8	10	12	Total	
NO!	4.9	2.2	6.3	8.8	5.4	
no	8.5	4.3	7.7	5.3	6.5	
yes	31.0	34.1	40.6	40.4	36.3	
YES!	55.6	59.4	45.5	45.6	51.8	
N of Valid	142	138	143	114	537	
N of Miss	13	6	30	18	67	

Table 218: If a kid smoked marijuana in your neighborhood would he or she be caught by the police?

Response	6	8	10	12	Total	
NO!	13.6	21.0	28.5	29.8	22.9	
no	20.7	25.4	47.2	49.1	35.1	
yes	37.9	31.9	16.0	14.0	25.4	
YES!	27.9	21.7	8.3	7.0	16.6	
N of Valid	140	138	144	114	536	
N of Miss	15	6	29	18	68	

Table 219: If a kid drank some beer, wine or hard liquor (for example, vodka, whiskey, or gin) in your neighborhood would he or she be caught by the police?

Response	6	8	10	12	Total	
NO!	15.7	25.9	34.7	37.7	28.1	
no	26.4	28.9	47.9	46.5	37.1	
yes	33.6	27.4	12.5	7.9	20.8	
YES!	24.3	17.8	4.9	7.9	13.9	
N of Valid	140	135	144	114	533	
N of Miss	15	9	29	18	71	

Table 220: If a kid carried a handgun in your neighborhood would he or she be caught by the police?

Response	6	8	10	12	Total	
NO!	18.3	20.7	27.1	23.7	22.4	
no	12.0	18.5	31.2	40.4	24.9	
yes	31.0	28.1	26.4	20.2	26.7	
YES!	38.7	32.6	15.3	15.8	26.0	
N of Valid	142	135	144	114	535	
N of Miss	13	9	29	18	69	

Table 221: If you wanted to get some cigarettes, how easy would it be for you to get some?

Response	6	8	10	12	Total	
Very hard	70.0	55.2	33.6	20.2	45.8	
Sort of hard	7.1	14.2	16.1	18.4	13.7	
Sort of easy	15.7	14.9	25.9	23.7	20.0	
Very easy	7.1	15.7	24.5	37.7	20.5	
N of Valid	140	134	143	114	531	
N of Miss	15	10	30	18	73	

Table 222: If you wanted to get some beer, wine or hard liquor (for example, vodka, whiskey, or gin), how easy would it be for you to get some?

Response	6	8	10	12	Total	
Very hard	71.2	46.2	33.6	20.2	43.8	
Sort of hard	12.2	19.7	14.7	20.2	16.5	
Sort of easy	9.4	18.9	25.2	17.5	17.8	
Very easy	7.2	15.2	26.6	42.1	22.0	
N of Valid	139	132	143	114	528	
N of Miss	16	12	30	18	76	

Table 223: If you wanted to get a drug like cocaine, LSD, or amphetamines, how easy would it be for you to get some?

Response	6	8	10	12	Total
Very hard	88.5	84.8	72.0	64.0	77.8
Sort of hard	9.4	9.1	16.1	21.1	13.6
Sort of easy	0.7	3.8	5.6	5.3	3.8
Very easy	1.4	2.3	6.3	9.6	4.7
N of Valid	139	132	143	114	528
N of Miss	16	12	30	18	76

Table 224: If you wanted to get a handgun, how easy would it be for you to get one?

Response	6	8	10	12	Total	 	
Very hard	65.9	60.6	50.3	54.4	57.8		
Sort of hard	14.1	14.4	19.6	18.4	16.6		
Sort of easy	11.1	9.8	13.3	8.8	10.9		
Very easy	8.9	15.2	16.8	18.4	14.7		
N of Valid	135	132	143	114	524		
N of Miss	20	12	30	18	80		

Table 225: If you wanted to get some marijuana, how easy would it be for you to get some?

Response	6	8	10	12	Total	
Very hard	87.7	72.0	42.0	33.3	59.6	
Sort of hard	6.5	11.4	16.1	12.3	11.6	
Sort of easy	3.6	10.6	17.5	20.2	12.7	
Very easy	2.2	6.1	24.5	34.2	16.1	
N of Valid	138	132	143	114	527	
N of Miss	17	12	30	18	77	

Table 226: If you wanted to get prescription drugs for the purpose of getting high, how easy would it be for you to get some?

Response	6	8	10	12	Total		
Very hard	83.0	71.8	50.3	45.6	63.1		
Sort of hard	6.7	13.0	21.0	21.1	15.3		
Sort of easy	4.4	5.3	12.6	13.2	8.8		
Very easy	5.9	9.9	16.1	20.2	12.8		
N of Valid	135	131	143	114	523		
N of Miss	20	13	30	18	81		

Table 227: If you wanted to get synthetic marijuana such as K2 or chemical products such as bath salts to get high, how easy would it be for you to get some?

Response	6	8	10	12	Total
Very hard	89.7	84.1	62.9	59.6	74.5
Sort of hard	5.1	8.3	17.5	20.2	12.6
Sort of easy	3.7	3.8	8.4	7.9	5.9
Very easy	1.5	3.8	11.2	12.3	7.0
N of Valid	136	132	143	114	525
N of Miss	19	12	30	18	79

Table 228: If you wanted to get steroids to use or to enhance athletic performance, how easy would it be for you to get some?

Response	6	8	10	12	Total	
Very hard	88.2	80.9	62.2	60.5	73.3	
Sort of hard	6.6	10.7	21.0	21.1	14.7	
Sort of easy	1.5	4.6	8.4	9.6	5.9	
Very easy	3.7	3.8	8.4	8.8	6.1	
N of Valid	136	131	143	114	524	
N of Miss	19	13	30	18	80	

Table 229: If you wanted to get e-cigarettes, e-cigars, or e-hookahs, how easy would it be for you to get some?

Response	6	8	10	12	Total
Very hard	76.3	49.6	34.3	32.5	48.6
Sort of hard	9.6	16.8	11.9	8.8	11.9
Sort of easy	8.9	16.0	15.4	16.7	14.1
Very easy	5.2	17.6	38.5	42.1	25.4
N of Valid	135	131	143	114	523
N of Miss	20	13	30	18	81

Table 230: During the past 12 months, have you participated in any alcohol prevention programs or seen any alcohol prevention messages in your school or community? Yes, a school-based program focused on preventing underage drinking and driving.

Response	6	8	10	12	Total	
No	79.9	66.4	83.3	80.7	77.6	
Yes	20.1	33.6	16.7	19.3	22.4	
N of Valid	139	134	144	114	531	
N of Miss	0	0	0	0	0	

Table 231: During the past 12 months, have you participated in any alcohol prevention programs or seen any alcohol prevention messages in your school or community? Yes, a community-based program focused on preventing underage drinking and/or drinking and driving (for example, through your church or temple or through youth groups like Boys and Girls Club or 4-H).

Response	6	8	10	12	Total	
No	89.2	91.8	95.1	97.4	93.2	
Yes	10.8	8.2	4.9	2.6	6.8	
N of Valid	139	134	144	114	531	
N of Miss	0	0	0	0	0	

Table 232: During the past 12 months, have you participated in any alcohol prevention programs or seen any alcohol prevention messages in your school or community? Yes, a media campaign addressing underage drinking and/or drinking and driving (for example, newspaper ads, posters, pamphlets, radio, TV).

Response	6	8	10	12	Total
No	87.1	91.8	95.1	93.0	91.7
Yes	12.9	8.2	4.9	7.0	8.3
N of Valid	139	134	144	114	531
N of Miss	0	0	0	0	0

Table 233: During the past 12 months, have you participated in any alcohol prevention programs or seen any alcohol prevention messages in your school or community? No

Response	6	8	10	12	Total
No	29.5	36.6	21.5	23.7	27.9
Yes	70.5	63.4	78.5	76.3	72.1
N of Valid	139	134	144	114	531
N of Miss	0	0	0	0	0

Table 234: How wrong do your parents feel it would be for YOU to: have one or two drinks of an alcoholic beverate nearly every day?

Response	6	8	10	12	Total
Very wrong	89.9	86.8	77.7	67.6	81.1
Wrong	5.8	8.8	14.4	16.2	11.1
A little bit wrong	2.2	2.9	3.6	13.5	5.2
Not at all wrong	2.2	1.5	4.3	2.7	2.7
N of Valid	138	136	139	111	524
N of Miss	17	8	34	21	80

Table 235: How wrong do your parents feel it would be for YOU to: smoke tobacco?

Response	6	8	10	12	Total
Very wrong	92.0	90.4	80.6	77.5	85.5
Wrong	3.6	5.9	10.8	7.2	6.9
A little bit wrong	2.9	2.2	5.0	9.9	4.8
Not at all wrong	1.5	1.5	3.6	5.4	2.9
N of Valid	137	136	139	111	523
N of Miss	18	8	34	21	81

Table 236: How wrong do your parents feel it would be for YOU to: smoke marijuana?

Response	6	8	10	12	Total
Very wrong	97.0	91.2	79.9	74.5	86.1
Wrong	3.0	5.1	7.2	6.4	5.4
A little bit wrong	0.0	2.9	6.5	10.0	4.6
Not at all wrong	0.0	0.7	6.5	9.1	3.9
N of Valid	134	136	139	110	51
N of Miss	21	8	34	22	8!

Table 237: How wrong do your parents feel it would be for YOU to: use prescription drugs not prescribed to you?

Response	6	8	10	12	Total
Very wrong	97.8	93.3	91.3	91.0	93.5
Wrong	2.2	2.2	5.1	5.4	3.6
A little bit wrong	0.0	2.2	1.4	2.7	1.5
Not at all wrong	0.0	2.2	2.2	0.9	1.3
N of Valid	138	135	138	111	5
N of Miss	17	9	35	21	8

Table 238: How wrong do your parents feel it would be for YOU to: steal something?

Response	6	8	10	12	Total	
Very wrong	88.2	91.9	86.3	90.0	89.0	
Wrong	9.6	5.9	10.1	6.4	8.1	
A little bit wrong	2.2	0.7	2.2	1.8	1.7	
Not at all wrong	0.0	1.5	1.4	1.8	1.2	
N of Valid	136	135	139	110	520	
N of Miss	19	9	34	22	84	

Table 239: How wrong do your parents feel it would be for YOU to: draw graffiti, write things, or draw pictures on buildings or other property (without the owner's permission)?

Response	6	8	10	12	Total
Very wrong	89.8	91.9	86.2	83.8	88.1
Wrong	5.8	5.9	8.0	9.9	7.3
A little bit wrong	1.5	0.7	4.3	3.6	2.5
Not at all wrong	2.9	1.5	1.4	2.7	2.1
N of Valid	137	136	138	111	522
N of Miss	18	8	35	21	82

Table 240: How wrong do your parents feel it would be for YOU to: pick a fight with someone?

Response	6	8	10	12	Total
Very wrong	64.5	64.4	50.4	68.5	61.6
Wrong	21.7	24.4	25.9	18.0	22.8
A little bit wrong	8.7	10.4	19.4	9.9	12.2
Not at all wrong	5.1	0.7	4.3	3.6	3.4
N of Valid	138	135	139	111	523
N of Miss	17	9	34	21	81

Table 241: During the past 12 months, have you talked with at least one of your parents about the dangers of underage drinking and/or drinking and driving? By parents, we mean either your biological parents, adoptive parents, or adult guardians - whether or not they live with you.

Response	6	8	10	12	Total	
No	54.6	46.1	47.0	57.1	50.9	
Yes	45.4	53.9	53.0	42.9	49.1	
N of Valid	130	128	134	105	497	
N of Miss	25	16	39	27	107	

Table 242: The rules in my family are clear.

Response	6	8	10	12	Total		
NO!	5.1	2.9	5.7	9.0	5.5		
no	3.7	8.8	9.3	4.5	6.7		
yes	27.9	24.8	36.4	35.1	30.9		
YES!	63.2	63.5	48.6	51.4	56.9		
N of Valid	136	137	140	111	524		
N of Miss	19	7	33	21	80		

Table 243: People in my family have serious arguments about the same things, and often insult or yell at each other.

Response	6	8	10	12	Total	
NO!	45.2	34.3	28.8	36.0	36.0	
no	30.4	35.8	41.7	35.1	35.8	
yes	19.3	22.4	16.5	22.5	20.0	
YES!	5.2	7.5	12.9	6.3	8.1	
N of Valid	135	134	139	111	519	
N of Miss	20	10	34	21	85	

Table 244: When I am not at home, one of my parents knows where I am and who I am with.

Response	6	8	10	12	Total	
NO!	4.4	5.1	2.9	12.6	5.9	
no	3.7	3.6	5.0	3.6	4.0	
yes	16.3	24.8	35.7	33.3	27.3	
YES!	75.6	66.4	56.4	50.5	62.7	
N of Valid	135	137	140	111	523	
N of Miss	20	7	33	21	81	

Table 245: My family has clear rules about alcohol and drug use.

Response	6	8	10	12	Total	
NO!	5.2	3.7	7.1	8.1	6.0	
no	4.4	11.1	7.1	8.1	7.7	
yes	16.3	22.2	30.7	30.6	24.8	
YES!	74.1	63.0	55.0	53.2	61.6	
N of Valid	135	135	140	111	521	
N of Miss	20	9	33	21	83	

Table 246: If you skipped school would you be caught by your parents?

Response	6	8	10	12	Total	
NO!	6.7	8.1	6.5	12.6	8.3	
no	3.7	3.7	16.7	15.3	9.6	
yes	14.8	26.7	30.4	37.8	27.0	
YES!	74.8	61.5	46.4	34.2	55.1	
N of Valid	135	135	138	111	519	
N of Miss	20	9	35	21	85	

Table 247: My parents ask if I've gotten my homework done.

Response	6	8	10	12	Total	
NO!	3.7	7.5	14.4	20.7	11.2	
no	7.4	12.0	20.9	24.3	15.8	
yes 2	27.4	28.6	30.2	29.7	29.0	
YES! 6	51.5	51.9	34.5	25.2	44.0	
N of Valid	135	133	139	111	518	
N of Miss	20	11	34	21	86	

Table 248: Would your parents know if you did not come home on time?

Response	6	8	10	12	Total	
NO!	3.0	3.7	3.6	11.7	5.2	
no	5.2	4.4	12.9	5.4	7.1	
yes	18.5	20.6	33.8	32.4	26.1	
YES!	73.3	71.3	49.6	50.5	61.6	
N of Valid	135	136	139	111	521	
N of Miss	20	8	34	21	83	

Table 249: Do you know how to properly dispose of leftover prescription drugs?

Response	6	8	10	12	Total	
No	78.5	70.1	48.9	52.9	63.0	
Yes	21.5	29.9	51.1	47.1	37.0	
N of Valid	130	134	135	104	503	
N of Miss	25	10	38	28	101	

Table 250: Have any of your brothers or sisters ever: drunk beer, wine or hard liquor (for example, vodka, whiskey or gin)?

Response	6	8	10	12	Total	
No	72.7	56.3	40.9	42.3	53.4	
Yes	25.0	43.0	55.5	55.9	44.5	
I don't have any brothers or sisters	2.3	0.7	3.6	1.8	2.1	
N of Valid	132	135	137	111	515	
N of Miss	23	9	36	21	89	

Table 251: Have any of your brothers or sisters ever: smoked marijuana?

Response	6	8	10	12	Total	
No	91.0	79.9	62.0	58.6	73.4	
Yes	6.8	19.4	34.3	39.6	24.5	
I don't have any brothers or sisters	2.3	0.7	3.6	1.8	2.1	
N of Valid	133	134	137	111	515	
N of Miss	22	10	36	21	89	

Table 252: Have any of your brothers or sisters ever: smoked cigarettes?

Response	6	8	10	12	Total	
No	79.7	67.7	56.9	54.1	65.0	
Yes	18.0	31.6	39.4	44.1	32.9	
I don't have any brothers or sisters	2.3	8.0	3.6	1.8	2.1	
N of Valid	133	133	137	111	514	
N of Miss	22	11	36	21	90	

Table 253: Have any of your brothers or sisters ever: taken a handgun to school?

Response	6	8	10	12	Total	
No	97.0	97.8	94.9	98.2	96.9	
Yes	0.8	1.5	0.7	0.0	0.8	
I don't have any brothers or sisters	2.3	0.7	4.4	1.8	2.3	
N of Valid	132	135	136	111	514	
N of Miss	23	9	37	21	90	

Table 254: Have any of your brothers or sisters ever: been suspended or expelled from school?

Response	6	8	10	12	Total
No	78.8	60.0	62.0	71.2	67.8
Yes	18.9	39.3	34.3	26.1	29.9
I don't have any brothers or sisters	2.3	0.7	3.6	2.7	2.3
N of Valid	132	135	137	111	515
N of Miss	23	9	36	21	89

Table 255: Have any of your brothers or sisters ever: used e-cigarettes, e-cigars or e-hookahs (vaping)?

Response	6	8	10	12	Total	
No	78.8	60.9	50.4	51.4	60.6	
Yes	18.9	38.3	46.0	45.9	37.0	
I don't have any brothers or sisters	2.3	8.0	3.6	2.7	2.3	
N of Valid	132	133	137	111	513	
N of Miss	23	11	36	21	91	

Table 256: Have any of your brothers or sisters ever: used prescription drugs not prescribed to him/her?

Response	6	8	10	12	Total
No	93.9	90.9	80.3	82.0	86.9
Yes	3.8	8.3	16.1	16.2	11.0
I don't have any brothers or sisters	2.3	8.0	3.6	1.8	2.2
N of Valid	131	132	137	111	511
N of Miss	24	12	36	21	93

Table 257: Have you changed homes in the past year (the last 12 months)?

Response	6	8	10	12	Total	
No	76.3	75.0	78.2	73.6	75.9	
Yes	23.7	25.0	21.8	26.4	24.1	
N of Valid	131	136	133	110	510	
N of Miss	24	8	40	22	94	

Table 258: How many times have you changed homes since kindergarten?

Response	6	8	10	12	Total	
Never	38.8	29.4	27.0	25.5	30.4	
1 or 2 times	34.3	35.3	32.1	27.3	32.5	
3 or 4 times	19.4	19.9	18.2	15.5	18.4	
5 or 6 times	4.5	8.8	12.4	18.2	10.6	
7 or more times	3.0	6.6	10.2	13.6	8.1	
N of Valid	134	136	137	110	517	
N of Miss	21	8	36	22	87	

Table 259: Have you changed schools (including changing from elementary to middle and middle to high school) in the past year?

Response	6	8	10	12	Total	
No	39.8	66.9	80.9	86.2	67.7	
Yes	60.2	33.1	19.1	13.8	32.3	
N of Valid	133	133	136	109	511	
N of Miss	22	11	37	23	93	

Table 260: How many times have you changed schools since kindergarten (including changing from elementary to middle and middle to high school)?

Response	6	8	10	12	Total	
Never	18.0	21.5	24.1	29.1	22.9	
1 or 2 times	63.2	50.4	32.1	25.5	43.5	
3 or 4 times	11.3	16.3	25.5	26.4	19.6	
5 or 6 times	4.5	6.7	10.9	10.0	8.0	
7 or more times	3.0	5.2	7.3	9.1	6.0	
N of Valid	133	135	137	110	515	
N of Miss	22	9	36	22	89	

Table 261: Has anyone in your family ever had severe alcohol or drug problems?

Response	6	8	10	12	Total	
No	70.5	54.5	42.9	45.9	53.7	
Yes	29.5	45.5	57.1	54.1	46.3	
N of Valid	132	132	133	111	508	
N of Miss	23	12	40	21	96	

Table 262: About how many adults (over 21) have you known personally who in the past year have: used marijuana, crack, cocaine, or other drugs?

Response	6	8	10	12	Total	
0	72.7	64.2	55.8	53.2	61.7	
1	12.9	18.7	15.9	15.3	15.7	
2	11.4	6.0	8.0	10.8	8.9	
3-4	2.3	7.5	9.4	7.2	6.6	
5	0.8	3.7	10.9	13.5	7.0	
N of Valid	132	134	138	111	515	
N of Miss	23	10	35	21	89	

Table 263: About how many adults (over 21) have you known personally who in the past year have: sold or dealt drugs?

Response	6	8	10	12	Total
0	87.1	76.1	71.7	73.4	77.2
1	7.6	15.7	11.6	9.2	11.1
2	4.5	6.0	6.5	9.2	6.4
3-4	0.0	2.2	7.2	1.8	2.
5	0.8	0.0	2.9	6.4	
N of Valid	132	134	138	109	
N of Miss	23	10	35	23	

Table 264: About how many adults (over 21) have you known personally who in the past year have: done other things that could get them in trouble with the police, like stealing, selling stolen goods, mugging or assaulting others, etc.?

Response	6	8	10	12	Total
0	79.7	76.1	73.4	70.3	75.0
1	12.8	13.4	7.2	11.7	11.2
2	4.5	4.5	7.9	5.4	5.
3-4	2.3	2.2	5.8	4.5	
5	0.8	3.7	5.8	8.1	
N of Valid	133	134	139	111	
N of Miss	22	10	34	21	

Table 265: About how many adults (over 21) have you known personally who in the past year have: gotten drunk or high?

Response	6	8	10	12	Total	
0	57.6	40.2	37.2	32.7	42.3	
1	22.7	28.8	14.6	20.0	21.5	
2	9.1	14.4	13.9	14.5	12.9	
3-4	3.8	6.1	10.9	9.1	7.4	
5	6.8	10.6	23.4	23.6	15.9	
N of Valid	132	132	137	110	511	
N of Miss	23	12	36	22	93	

Table 266: How honest were you in filling out this survey?

Response	6	8	10	12	Total
I was very honest	81.3	77.9	76.4	81.2	79.1
I was honest pretty much of the time	14.9	19.9	14.3	15.2	16.1
I was honest some of the time	3.0	1.5	6.4	3.6	3.6
I was honest once in a while	0.7	0.7	2.9	0.0	1.1
I was not honest at all	0.0	0.0	0.0	0.0	0.0
N of Valid	134	136	140	112	522
N of Miss	21	8	33	20	82