APNA APNA

Arkansas Prevention Needs Assessment Survey

Van Buren County Tables

Arkansas Department of Human Services, Division of Aging, Adults, and Behavioral Health Services

And

University of Arkansas at Little Rock
MidSOUTH Center for Prevention and Training

Survey Conducted by International Survey Associates LLC

Contents

C	Contents			
1	INTRODUCTION	11		
2	PERCENTAGE TABLES	15		

List of Frequency Distribution Tables

2	Λ	
	Age	16
3		16
4	What is your race? Black or African American	17
5	What is your race? Asian	17
6	What is your race? American Indian	17
7	What is your race? Alaska Native	17
8	What is your race? White	18
9	What is your race? Native Hawaiian or Other Pacific Islander	18
10		18
11		
		19
12		
		19
13		_
		19
14		
		20
15		
		20
16		_0
		20
17		20
		20
18		20
10		21
10		21
19		21
20		21
20		21
21		21
21		21
22		21
22		22
72		22
23		22
24		22
24		22
25		22
25		22
26		22
∠0		വാ
	people live there with you! Stepsister(s)	23
	3 4 5 6 7 8 9	Are you Hispanic or Latino? What is your race? Asian What is your race? Asian What is your race? American Indian What is your race? American Indian What is your race? Alaska Native What is your race? White What is your race? Native Hawaiian or Other Pacific Islander What is your race? Other What is your race? Other What is your race? Other What is the highest level of schooling completed by your mother or father? Think of where you live most of the time. Which of the following people live there with you? Mother Think of where you live most of the time. Which of the following people live there with you? Stepmother Think of where you live most of the time. Which of the following people live there with you? Foster Mother Think of where you live most of the time. Which of the following people live there with you? Grandmother Think of where you live most of the time. Which of the following people live there with you? Aunt Think of where you live most of the time. Which of the following people live there with you? Father Think of where you live most of the time. Which of the following people live there with you? Stepfather Think of where you live most of the time. Which of the following people live there with you? Stepfather Think of where you live most of the time. Which of the following people live there with you? Foster Father Think of where you live most of the time. Which of the following people live there with you? Grandfather Think of where you live most of the time. Which of the following people live there with you? Grandfather Think of where you live most of the time. Which of the following people live there with you? Other Adults Think of where you live most of the time. Which of the following people live there with you? Stepbrother(s) Think of where you live most of the time. Which of the following people live there with you? Stepbrother(s) Think of where you live most of the time. Which of the following people live there with you? Stepbrother(s) Think of where you live most of the time. Which of the follo

27	Think of where you live most of the time. Which of the following people live there with you? Other Children	23
28	In my school, students have lots of chances to help decide things like class activities and rules.	23
29	Teachers ask me to work on special classroom projects	23
30	My teacher(s) notices when I am doing a good job and lets me know	
	about it.	24
31	There are lots of chances for students in my school to get involved	
	in sports, clubs, and other school activities outside of class	24
32	There are lots of chances for students in my school to talk with a	
	teacher one-on-one.	24
33	I feel safe at my school	25
34	The school lets my parents know when I have done something well.	25
35	My teachers praise me when I work hard in school	25
36	Are your school grades better than the grades of most students in	
	your class?	26
37	I have lots of chances to be part of class discussions or activities	26
38	Now thinking back over the past year in school, how often did you:	
	enjoy being in school?	26
39	Now thinking back over the past year in school, how often did you:	
	hate being in school?	27
40	Now thinking back over the past year in school, how often did you:	
	try to do your best work in school?	27
41	How often do you feel that the school work you are assigned is	
	meaningful and important?	27
42	Putting them all together, what were your grades like last year?	28
43	How important do you think the things you are learning in school	20
4.4	are going to be for your later life?	28
44	During the LAST FOUR WEEKS how many whole days of school	20
4.5	have you missed because you skipped or "cut"?	28
45	What are the chances you would be seen as cool if you: smoked	20
46	cigarettes?	29
40	at school?	29
47	What are the chances you would be seen as cool if you: began	29
41	drinking alcoholic beverages regularly, that is, at least once or twice	
	a month?	29
48	What are the chances you would be seen as cool if you: defended	23
40	someone who was being bullied?	30
49	What are the chances you would be seen as cool if you: smoked	50
	marijuana?	30
50	What are the chances you would be seen as cool if you: carried a	
	handgun?	30
51	What are the chances you would be seen as cool if you: used e-	
	cigarettes, e-cigars or e-hookahs (vaping)?	31

52	What are the chances you would be seen as cool if you: bullied someone or cyber bullied someone?	31
53	Think of your four best friends (the friends you feel closest to). In the past year (12 months), how many of your best friends have:	0.1
54	participated in clubs, organizations or activities at school? Think of your four best friends (the friends you feel closest to). In the past year (12 months), how many of your best friends have: smoked cigarettes?	31
55	Think of your four best friends (the friends you feel closest to). In the past year (12 months), how many of your best friends have: tried beer, wine or hard liquor (for example, vodka, whiskey, or gin)	
56	when their parents didn't know about it?	32
57	used e-cigarettes, e-cigars, or e-hookahs?	32
58	used marijuana?	33
59	getting high?	33
60	used synthetic marijuana (K2, spice) or bath salts?	33
61	used LSD, cocaine, amphetamines, or other illegal drugs? Think of your four best friends (the friends you feel closest to). In the past year (12 months), how many of your best friends have:	34
62	been bullied?	34
63	been suspended from school?	34
64	carried a handgun?	35
65	illegal drugs?	35
	regularly attended religious services?	35

66	Think of your four best friends (the friends you feel closest to). In the past year (12 months), how many of your best friends have:	
	stolen or tried to steal a motor vehicle such as a car or motorcycle?	36
67	Think of your four best friends (the friends you feel closest to). In	
	the past year (12 months), how many of your best friends have:	
	been arrested?	36
68	Think of your four best friends (the friends you feel closest to). In	
	the past year (12 months), how many of your best friends have:	26
60	dropped out of school?	36
69	the past year (12 months), how many of your best friends have:	
	been members of a gang?	37
70	How old were you when you first: smoked marijuana?	37
70 71	How old were you when you first: smoked a cigarette, even just a	31
11	puff?	38
72	How old were you when you first: had more than a sip or two of	
	beer, wine or hard liquor (for example, vodka, whiskey, or gin)?	38
73	How old were you when you first: began drinking alcoholic beverages	
	regularly, that is, at least once or twice a month?	39
74	How old were you when you first: used Pegaramide (peg, Peggy)? .	39
75	How old were you when you first: got suspended from school?	40
76	How old were you when you first: got arrested?	40
77	How old were you when you first: carried a handgun?	41
78	How old were you when you first: used e-cigarettes, e-cigars, or	41
70	e-hookahs (vaping)?	41 42
79 80	How old were you when you first: belonged to a gang? How old were you when you first: used prescription drugs not pre-	42
00	scribed to you?	42
81	How wrong do you think it is for someone your age to: take a	42
01	handgun to school?	43
82	How wrong do you think it is for someone your age to: steal anything?	43
83	How wrong do you think it is for someone your age to: pick a fight	
	with someone?	43
84	How wrong do you think it is for someone your age to: attack	
	someone with the idea of seriously hurting them?	44
85	How wrong do you think it is for someone your age to: stay away	
	from school all day when their parents think they are at school?	44
86	How wrong do you think it is for someone your age to: drink beer,	
	wine or hard liquor (for example, vodka, whiskey, or gin) regularly? .	44
87	How wrong do you think it is for someone your age to: smoke	
	cigarettes?	45
88	How wrong do you think it is for someone your age to: smoke	
	marijuana?	45

89	How wrong do you think it is for someone your age to: use prescription drugs or non-prescription drugs for the purpose of getting	
	high?	45
90	How wrong do you think it is for someone your age to: use synthetic marijuana (K2, spice) or bath salts?	46
91	How wrong do you think it is for someone your age to: use LSD,	
_	cocaine, amphetamines or another illegal drug?	46
92	How wrong do you think it is for someone your age to: use e-	
32	cigarettes, e-cigars or e-hookahs (vaping)?	46
93	At school during the past 12 months, did you receive help from the	70
33	resource teacher, speech therapist or other special education teacher?	47
94	How many times in the past year (12 months) have you: been	71
J 4	suspended from school?	47
95	How many times in the past year (12 months) have you: carried a	71
33	handgun?	47
96	How many times in the past year (12 months) have you: sold illegal	71
90	drugs?	48
97	How many times in the past year (12 months) have you: stolen or	70
31	tried to steal a motor vehicle such as a car or motorcycle?	48
98	How many times in the past year (12 months) have you: participated	10
50	in clubs, organizations or activities at school?	48
99	How many times in the past year (12 months) have you: been arrested?	49
100	How many times in the past year (12 months) have you: attacked	
	someone with the idea of seriously hurting them?	49
101	How many times in the past year (12 months) have you: been drunk	
	or high at school?	49
102	How many times in the past year (12 months) have you: taken a	
	handgun to school?	50
103	How many times in the past year (12 months) have you: used e-	
	cigarettes, e-cigars, or e-hookahs (vaping)?	50
104	Are you currently on probation, or assigned a probation officer with	
	Juvenile Court?	50
105	Have you ever belonged to a gang?	51
106	If you have ever belonged to a gang, did that gang have a name?	51
107	You are at a party at someone's house, and one of your friends offers	
	you a drink containing alcohol. What would you say or do?	51
108	How often do you attend religious services or activities?	52
109	· · · · · · · · · · · · · · · · · · ·	52
110	It is important to think before you act	52
111	Sometimes I think that life is not worth it	53
112	At times I think I am no good at all	53
113	All in all, I am inclined to think that I am a failure	53
114	In the past year, have you felt depressed or sad MOST days, even	
	if you felt okay sometimes?	54
115	It is all right to beat up people if they start the fight	54

116	I think it is okay to take something without asking if you can get away with it.	54
117	Where do you get the most information about living a drug and alcohol free life? Parents/guardians	55
118	Where do you get the most information about living a drug and alcohol free life? Friends	55
119	Where do you get the most information about living a drug and alcohol free life? Family members	55
120	Where do you get the most information about living a drug and alcohol free life? School	56
121	Where do you get the most information about living a drug and alcohol free life? Internet	56
122	Where do you get the most information about living a drug and alcohol free life? TV	56
123	Where do you get the most information about living a drug and alcohol free life? Social media	57
124	How much do you think people risk harming themselves (physically or in other ways) if they: smoked one or more packs of cigarettes	51
125	per day?	57
126	or in other ways) if they: try marijuana once or twice? How much do you think people risk harming themselves (physically	57
	or in other ways) if they: smoke marijuana once or twice a week?	58
127	How much do you think people risk harming themselves (physically or in other ways) if they: take one or two drinks of an alcoholic beverage (beer, wine, liquor) nearly every day?	58
128	How much do you think people risk harming themselves (physically or in other ways) if they: have five or more drinks of an alcoholic	
129	beverage once or twice a weekend?	58
	or in other ways) if they: use prescription drugs that are not prescribed to them?	59
130	How much do you think people risk harming themselves (physically or in other ways) if they: use non-prescription drugs to get high?	59
131	How much do you think people risk harming themselves (physically or in other ways) if they: use e-cigarettes, e-cigars, or e-hookahs? .	59
132	Have you ever used smokeless tobacco (chew, snuff, plug, dipping tobacco, or chewing tobacco)?	60
133	How often have you used smokeless tobacco during the past 30 days?	60
134	Have you ever smoked cigarettes?	60
135	How frequently have you smoked cigarettes during the past 30 days?	61
136	Which statement best describes rules about smoking inside your home or your family cars?	61
137	Have you ever used e-cigarettes, e-cigars, or e-hookahs (vaping)?	61

138	How frequently have you used e-cigarettes, e-cigars, or e-hookahs (vaping)?	62
139	During this school year, were you taught in any of your classes about	02
	the dangers of tobacco use?	62
140	During the past 12 months, have you participated in any community activities to discourage people your age from using cigarettes, chew-	
	ing tobacco, snuff, dip or cigars, e-cigarettes, e-cigars, or e-hookahs?	62
141	Think back over the last two weeks. How many times have you had five or more alcoholic drinks in a row?	63
142	During the past 30 days, how many times did you ride in a car or other vehicle driven by someone who had been drinking alcohol or using drugs to get high?	63
143	During the past 30 days, how many times did you drive a car or other vehicle when you had been drinking alcohol or using drugs to	
	get high?	63
144	If you drank alcohol (not just a sip or taste) in the past year, where did you usually drink it?	64
145	How do you feel about someone your age having one or two drinks of an alcoholic beverage nearly every day?	64
146	On how many occasions have you had alcoholic beverages (beer, wine or hard liquor) to drink in your lifetime - more than just a few	01
	sips?	64
147	On how many occasions have you drunk one of more drinks of an alcoholic beverage during the past 30 days?	65
148	On how many occasions have you used marijuana (grass, pot) or hashish (hash, hash oil) in your lifetime?	65
149	On how many occasions have you used marijuana (grass, pot) or hashish (hash, hash oil) during the past 30 days?	65
150	On how many occasions have you used LSD or other psychedelics in your lifetime?	66
151	On how many occasions have you used LSD or other psychedelics	
152	during the past 30 days?	66
153	On how many occasions have you used cocaine or crack during the past 30 days?	67
154	On how many occasions have you sniffed glue, breathed the contents of an aerosol spray can, or inhaled other gases or sprays, in order to	01
155	get high in your lifetime?	67
155	On how many occasions have you sniffed glue, breathed the contents of an aerosol spray can, or inhaled other gases or sprays, in order to	-
156	get high during the past 30 days?	67
156	On how many occasions have you used Pegaramide (peg, Peggy, etc.) in your lifetime?	68

157	On how many occasions have you used Pegaramide (peg, Peggy, etc.) during the past 30 days?	68
158	On how many occasions have you used synthetic marijuana (K2,	00
	spice) in your lifetime?	68
159	On how many occasions have you used synthetic marijuana (K2, spice) during the past 30 days?	69
160	On how many occasions have you used methamphetamines (meth, speed, crank, crystal meth) in your lifetime?	69
161	On how many occasions have you used methamphetamines (meth, speed, crank, crystal meth) in the past 30 days?	69
162	On how many occasions have you used other chemical products (bath salts, plant food, etc.) in your lifetime?	70
163	On how many occasions have you used other chemical products (bath salts, plant food, etc.) during the past 30 days?	70
164	On how many occasions have you used heroin or other opiates in	
165	your lifetime?	70
166	the past 30 days?	71
167	in your lifetime? On how many occasions have you used MDMA ('X', 'E', or ecstasy)	71
168	during the past 30 days? On how many occasions have you taken prescription drugs (such as	71
169	Valium, Xanax, Ritalin, Adderall, OxyContin, Tramadol, or sleeping pills) not prescribed to you in your lifetime?	72
	Valium, Xanax, Ritalin, Adderall, OxyContin, Tramadol, or sleeping pills) not prescribed to you during the past 30 days?	72
170	On how many occasions have you taken non-prescription medicines such as diet pills (for example, Dietac, Dexatrim or Prolamine), stay-awake pills (for example No-Doz, Vivarin, or Wake), or cough	
171	or cold medicines (robos, DXM, etc.) to get high in your lifetime? . On how many occasions have you taken non-prescription medicines	72
	such as diet pills (for example, Dietac, Dexatrim or Prolamine), stay-awake pills (for example No-Doz, Vivarin, or Wake), or cough or cold medicines (robos, DXM, etc.) to get high during the past	
172	30 days?	73
173	drinking alcoholic beverages during the past 30 days? On how many occasions have you drunk flavored alcoholic bev-	73
	erages, sometimes called 'alcopops' (like Mike's Hard Lemonade, Smirnoff Ice, Bacardi Breezers, etc.) in your lifetime?	73
174	On how many occasions have you drunk flavored alcoholic beverages, sometimes called 'alcopops' (like Mike's Hard Lemonade,	
	Smirnoff Ice, Bacardi Breezers, etc.) during the past 30 days?	74

175	If you smoked cigarettes (not just a puff or drag) in the past year, how did you usually get them?	. 74
176	If you used e-cigarettes, e-cigars, or e-hookahs (not just a puff or drag) in the past year, how did you usually get them? - I did not	
177	use e-cigarettes, e-cigars, or e-hookahs in the past year	. 75
	them in a store such as a convenience store, supermarket, discount store, or gas station	. 75
178	If you used e-cigarettes, e-cigars, or e-hookahs (not just a puff or drag) in the past year, how did you usually get them? - I got them on the Internet	. 75
179	If you used e-cigarettes, e-cigars, or e-hookahs (not just a puff or drag) in the past year, how did you usually get them? - I got them	75
180	at a store that sells electronic cigarettes, such as a "vape shop" If you used e-cigarettes, e-cigars, or e-hookahs (not just a puff or drag) in the past year, how did you usually get them? - I got them	. 75
181	from a family member	. 76
182	from a friend	. 76
183	got them for me	. 76
184	drag) in the past year, how did you usually get them? - I took them from a store or shop	. 76
185	drag) in the past year, how did you usually get them? - I got them some other way	. 77
	past year, how did you usually get it? - I did not use marijuana (grass, pot) in the past year	. 77
186	If you used marijuana (grass, pot) (not just a puff or drag) in the past year, how did you usually get it? - I bought it myself	. 77
187	If you used marijuana (grass, pot) (not just a puff or drag) in the past year, how did you usually get it? - I got it from someone at school	. 77
188	If you used marijuana (grass, pot) (not just a puff or drag) in the past year, how did you usually get it? - I got it from someone with	
189	a medical marijuana card	. 78
	sister	. 78

190	If you used marijuana (grass, pot) (not just a puff or drag) in the	
	past year, how did you usually get it? - I got it from another relative	78
191	If you used marijuana (grass, pot) (not just a puff or drag) in the	
	past year, how did you usually get it? - Other	78
192	If you drank alcohol (not just a sip or taste) in the past year, how	
	did you usually get it?	79
193	If you used prescription drugs or over the counter drugs without a	
	doctor telling you to use it or for the purpose of getting high, where	
	did you get these drugs? - Did not use	79
194	If you used prescription drugs or over the counter drugs without a	
	doctor telling you to use it or for the purpose of getting high, where	
	did you get these drugs? - Bought or took from store or shop	80
195	If you used prescription drugs or over the counter drugs without a	
	doctor telling you to use it or for the purpose of getting high, where	
	did you get these drugs? - Got from parents with permission	80
196	If you used prescription drugs or over the counter drugs without a	
	doctor telling you to use it or for the purpose of getting high, where	
107	did you get these drugs? - Got from home without permission	80
197	If you used prescription drugs or over the counter drugs without a	
	doctor telling you to use it or for the purpose of getting high, where	00
100	did you get these drugs? - Got from relative with permission	80
198	If you used prescription drugs or over the counter drugs without a	
	doctor telling you to use it or for the purpose of getting high, where	01
100	did you get these drugs? - Got from relative without permission	81
199	If you used prescription drugs or over the counter drugs without a	
	doctor telling you to use it or for the purpose of getting high, where	01
200	did you get these drugs? - Got from friend's home with permission . If you used prescription drugs or over the counter drugs without a	81
200	doctor telling you to use it or for the purpose of getting high, where	
	did you get these drugs? - Got from friend's home without permission	Ω1
201	If you used prescription drugs or over the counter drugs without a	01
201	doctor telling you to use it or for the purpose of getting high, where	
	did you get these drugs? - Got from friend at school	81
202	If you used prescription drugs or over the counter drugs without a	01
202	doctor telling you to use it or for the purpose of getting high, where	
	did you get these drugs? - Got from friend at party	82
203	If you used prescription drugs or over the counter drugs without a	-
	doctor telling you to use it or for the purpose of getting high, where	
	did you get these drugs? - Got from friend, elsewhere	82
204	If you used prescription drugs or over the counter drugs without a	
	doctor telling you to use it or for the purpose of getting high, where	
	did you get these drugs? - Got from internet sale	82
205	During the last month, about how many marijuana cigarettes, or	
	the equivalent, did you smoke a day, on the average?	83
	-	

206	How wrong do your friends feel it would be for YOU to: have one or two drinks of an alcoholic beverage nearly every day?	. 83
207	How wrong do your friends feel it would be for YOU to: smoke	. 03
	tobacco?	. 83
208	How wrong do your friends feel it would be for YOU to: smoke	
200	marijuana?	. 84
209	How wrong do your friends feel it would be for YOU to: use prescription drugs not prescribed to you?	. 84
210	How wrong would most adults (over 21) in your neighborhood think	. 04
	it is for kids your age: to use marijuana?	. 84
211	How wrong would most adults (over 21) in your neighborhood think	
	it is for kids your age: to drink alcohol?	. 85
212	How wrong would most adults (over 21) in your neighborhood think	
212	it is for kids your age: to smoke cigarettes?	. 85
213	How much do each of the following statements describe your neighborhood? crime and/or drug selling	. 85
214	How much do each of the following statements describe your neigh-	. 03
	borhood? fights	. 86
215	How much do each of the following statements describe your neigh-	
	borhood? lots of empty or abandoned buildings	. 86
216	How much do each of the following statements describe your neigh-	
017	borhood? lots of graffiti	
217	I feel safe in my neighborhood	. 87
218	caught by the police?	. 87
219	If a kid drank some beer, wine or hard liquor (for example, vodka,	. 01
	whiskey, or gin) in your neighborhood would he or she be caught by	
	the police?	. 87
220	If a kid carried a handgun in your neighborhood would he or she be	
001	caught by the police?	. 88
221	If you wanted to get some cigarettes, how easy would it be for you to get some?	. 88
222	If you wanted to get some beer, wine or hard liquor (for example,	. 00
	vodka, whiskey, or gin), how easy would it be for you to get some?	. 88
223	If you wanted to get a drug like cocaine, LSD, or amphetamines,	
	how easy would it be for you to get some?	. 89
224	If you wanted to get a handgun, how easy would it be for you to	
225	get one?	. 89
225	If you wanted to get some marijuana, how easy would it be for you to get some?	. 89
226	If you wanted to get prescription drugs for the purpose of getting	. 09
220	high, how easy would it be for you to get some?	. 90
227	If you wanted to get synthetic marijuana such as K2 or chemical	
	products such as bath salts to get high, how easy would it be for	
	you to get some?	. 90

228	If you wanted to get steroids to use or to enhance athletic performance, how easy would it be for you to get some?	90
229	If you wanted to get e-cigarettes, e-cigars, or e-hookahs, how easy	
230	would it be for you to get some?	91
231	prevention programs or seen any alcohol prevention messages in your school or community? Yes, a school-based program focused on preventing underage drinking and/or drinking and driving During the past 12 months, have you participated in any alcohol prevention programs or seen any alcohol prevention messages in your school or community? Yes, a community-based program focused	91
232	on preventing underage drinking and/or drinking and driving (for example, through your church or temple or through youth groups like Boys and Girls Club or 4-H). During the past 12 months, have you participated in any alcohol prevention programs or seen any alcohol prevention messages in your school or community? Yes, a media campaign addressing underage	91
233	drinking and/or drinking and driving (for example, newspaper ads, posters, pamphlets, radio, TV)	92
	prevention programs or seen any alcohol prevention messages in your school or community? No	92
234	or two drinks of an alcoholic beverate nearly every day?	92
235	How wrong do your parents feel it would be for YOU to: smoke tobacco?	92
236	How wrong do your parents feel it would be for YOU to: smoke marijuana?	93
237	How wrong do your parents feel it would be for YOU to: use prescription drugs not prescribed to you?	93
238	How wrong do your parents feel it would be for YOU to: steal something?	93
239	How wrong do your parents feel it would be for YOU to: draw graffiti, write things, or draw pictures on buildings or other property (without the owner's permission)?	
240	How wrong do your parents feel it would be for YOU to: pick a	
241	fight with someone?	94
242	they live with you	94
242243	The rules in my family are clear. People in my family have serious arguments about the same things,	95
	and often insult or yell at each other	95

244	When I am not at home, one of my parents knows where I am and	
	who I am with.	95
245	My family has clear rules about alcohol and drug use	96
246	If you skipped school would you be caught by your parents?	96
247	My parents ask if I've gotten my homework done	96
248	Would your parents know if you did not come home on time?	97
249	Do you know how to properly dispose of leftover prescription drugs?	97
250	Have any of your brothers or sisters ever: drunk beer, wine or hard	
	liquor (for example, vodka, whiskey or gin)?	97
251	Have any of your brothers or sisters ever: smoked marijuana?	97
252	Have any of your brothers or sisters ever: smoked cigarettes?	98
253	Have any of your brothers or sisters ever: taken a handgun to school?	98
254	Have any of your brothers or sisters ever: been suspended or expelled	
	from school?	98
255	Have any of your brothers or sisters ever: used e-cigarettes, e-cigars	
	or e-hookahs (vaping)?	98
256	Have any of your brothers or sisters ever: used prescription drugs	
	not prescribed to him/her?	99
257	Have you changed homes in the past year (the last 12 months)?	99
258	How many times have you changed homes since kindergarten?	99
259	Have you changed schools (including changing from elementary to	
	middle and middle to high school) in the past year?	99
260	How many times have you changed schools since kindergarten (in-	
	cluding changing from elementary to middle and middle to high	
	school)?	.00
261	Has anyone in your family ever had severe alcohol or drug problems? 1	.00
262	About how many adults (over 21) have you known personally who	
	in the past year have: used marijuana, crack, cocaine, or other drugs?1	.00
263	About how many adults (over 21) have you known personally who	
	in the past year have: sold or dealt drugs?	.01
264	About how many adults (over 21) have you known personally who	
	in the past year have: done other things that could get them in	
	trouble with the police, like stealing, selling stolen goods, mugging	
		01
265	About how many adults (over 21) have you known personally who	
	in the past year have: gotten drunk or high?	01
266	How honest were you in filling out this survey?	.02

List of Figures

1	Grade Chart .															12
2	Gender Chart															13
3	Age Chart															14

1 INTRODUCTION

This report was generated from data collected on the 2019 Arkansas Prevention Needs Assessment Student Survey. This report contains basic frequency tables of all data collected and graphs on the selected demographic variables of grade, gender and age.

Questions regarding the information found in this report can be directed to:

International Survey Associates dba Pride Surveys

Mr. Jay Gleaton 2140 Newmarket Parkway Suite 116 Marietta, GA 30067

Telephone: (800) 279-6361 Fax: (770) 726-9327

Website: http://www.pridesurveys.com

Grade Chart

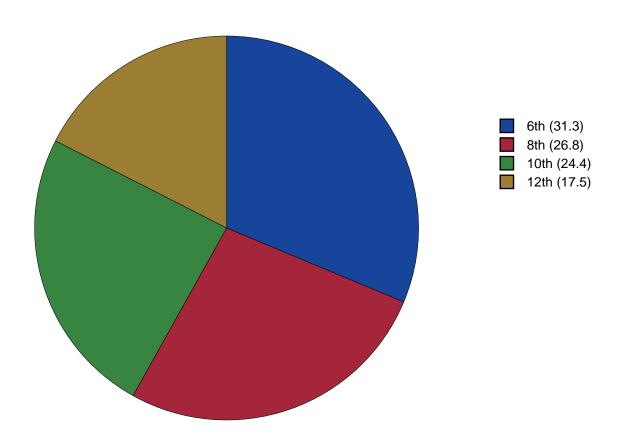


Figure 1: Grade Chart

Gender Chart

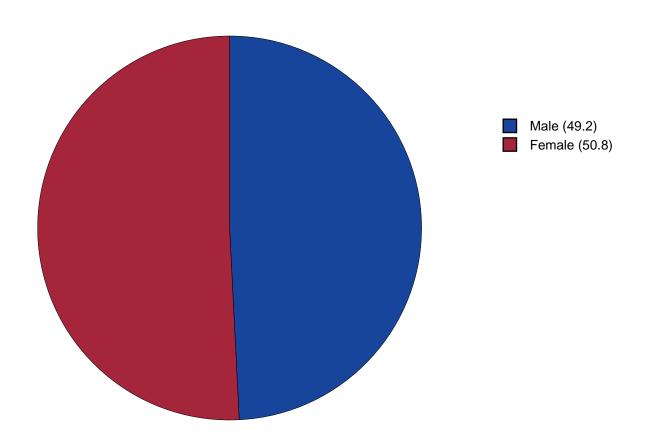


Figure 2: Gender Chart

Age Chart

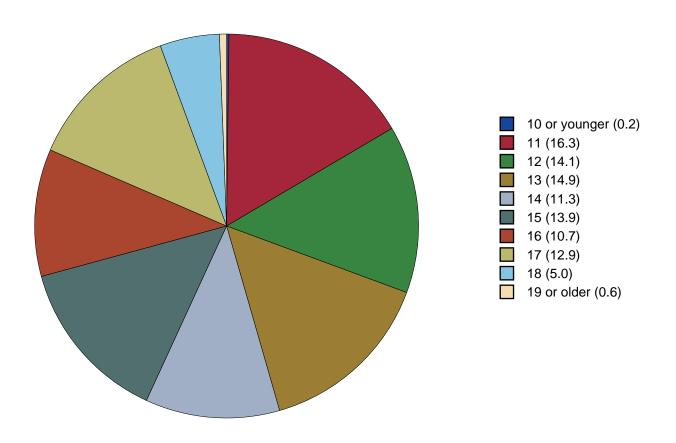


Figure 3: Age Chart

2 PERCENTAGE TABLES

The following tables contain frequency distribution detailing how your students responded to each question on the survey. The tables appear in the same order as the questions on the survey. The tables include breakdowns by grade level as well as overall percentages. The *N* of *Valid* row is a frequency count of the number of valid responses to each question for each grade and overall. The *N* of *Miss* row is a frequency count of the number of invalid(marked more than one response) or missing (i.e. did not respond) responses to each question for each grade and overall.

For the questions that allowed more than one response (i.e. race, live with, etc.) each response becomes a separate table. If a student did not mark the response, that was counted as a NO response, and if they did mark the response, that was counted as a YES response. Since a non response is a valid response for these questions, the *N of Miss* will always be zero for these questions.

Table 1: Gender

Response	6	8	10	12	Total	
Male	54.2	48.1	37.6	57.8	49.2	
Female	45.8	51.9	62.4	42.2	50.8	
N of Valid	153	131	117	83	484	
N of Miss	5	4	6	5	20	

Table 2: Age

Response	6	8	10	12	Total	
10 or younger	0.6	0.0	0.0	0.0	0.2	
11	51.9	0.0	0.0	0.0	16.3	
12	44.9	0.0	0.0	0.0	14.1	
13	2.5	53.0	0.0	0.0	14.9	
14	0.0	42.5	0.0	0.0	11.3	
15	0.0	4.5	51.2	1.1	13.9	
16	0.0	0.0	43.9	0.0	10.7	
17	0.0	0.0	4.9	67.0	12.9	
18	0.0	0.0	0.0	28.4	5.0	
19 or older	0.0	0.0	0.0	3.4	0.6	
N of Valid	158	134	123	88	503	
N of Miss	0	1	0	0	1	

Table 3: Are you Hispanic or Latino?

Response	6	8	10	12	Total
No	93.2	92.4	90.9	92.0	92.2
Yes	6.8	7.6	9.1	8.0	7.8
N of Valid	147	131	121	87	486
N of Miss	11	4	2	1	18

Table 4: What is your race? Black or African American

Response	6	8	10	12	Total
No	94.8	99.3	99.2	96.6	97.4
Yes	5.2	0.7	0.8	3.4	2.6
N of Valid	154	135	123	87	499
N of Miss	0	0	0	0	0

Table 5: What is your race? Asian

Response	6	8	10	12	Total	
No	96.8	100.0	99.2	96.6	98.2	
Yes	3.2	0.0	0.8	3.4	1.8	
N of Valid	154	135	123	87	499	
N of Miss	0	0	0	0	0	

Table 6: What is your race? American Indian

Response	6	8	10	12	Total	
No	89.0	94.1	92.7	98.9	93.0	
Yes	11.0	5.9	7.3	1.1	7.0	
N of Valid	154	135	123	87	499	
N of Miss	0	0	0	0	0	

Table 7: What is your race? Alaska Native

Response	6	8	10	12	Total	
No	100.0	98.5	99.2	98.9	99.2	
Yes	0.0	1.5	0.8	1.1	0.8	
N of Valid	154	135	123	87	499	
N of Miss	0	0	0	0	0	

Table 8: What is your race? White

Response	6	8	10	12	Total
No	5.8	7.4	6.5	9.2	7.0
Yes	94.2	92.6	93.5	90.8	93.0
N of Valid	154	135	123	87	499
N of Miss	0	0	0	0	0

Table 9: What is your race? Native Hawaiian or Other Pacific Islander

Response	6	8	10	12	Total	
No	98.7	100.0	99.2	98.9	99.2	
Yes	1.3	0.0	8.0	1.1	0.8	
N of Valid	154	135	123	87	499	
N of Miss	0	0	0	0	0	

Table 10: What is your race? Other

Response	6	8	10	12	Total	
No	91.6	91.1	94.3	96.6	93.0	
Yes	8.4	8.9	5.7	3.4	7.0	
N of Valid	154	135	123	87	499	
N of Miss	0	0	0	0	0	

Table 11: What is the highest level of schooling completed by your mother or father?

Response	6	8	10	12	Total
Completed grade school or less	1.3	0.0	0.0	1.1	0.6
Some high school	1.3	12.7	8.9	10.2	7.9
Completed high school	15.4	20.1	27.6	23.9	21.3
Some college	11.4	14.9	25.2	20.5	17.4
Completed college	19.5	27.6	27.6	30.7	25.7
Graduate or professional school after col-	6.0	6.7	5.7	9.1	6.7
lege					
Don't know	43.0	16.4	4.1	4.5	19.2
Does not apply	2.0	1.5	0.8	0.0	1.2
N of Valid	149	134	123	88	494
N of Miss	9	1	0	0	10

Table 12: Think of where you live most of the time. Which of the following people live there with you? Mother

Response	6	8	10	12	Total	
No	17.4	17.9	18.7	19.5	18.2	
Yes	82.6	82.1	81.3	80.5	81.8	
N of Valid	155	134	123	87	499	
N of Miss	0	0	0	0	0	

Table 13: Think of where you live most of the time. Which of the following people live there with you? Stepmother

Response	6	8	10	12	Total	
No	90.3	91.8	92.7	93.1	91.8	
Yes	9.7	8.2	7.3	6.9	8.2	
N of Valid	155	134	123	87	499	
N of Miss	0	0	0	0	0	

Table 14: Think of where you live most of the time. Which of the following people live there with you? Foster Mother

Response	6	8	10	12	Total
No 10	0.00	100.0	99.2	100.0	99.8
Yes	0.0	0.0	0.8	0.0	0.2
N of Valid	155	134	123	87	499
N of Miss	0	0	0	0	0

Table 15: Think of where you live most of the time. Which of the following people live there with you? Grandmother

Response	6	8	10	12	Total	
No	83.9	84.3	87.0	94.3	86.6	
Yes	16.1	15.7	13.0	5.7	13.4	
N of Valid	155	134	123	87	499	
N of Miss	0	0	0	0	0	

Table 16: Think of where you live most of the time. Which of the following people live there with you? Aunt

Response	6	8	10	12	Total
No	93.5	94.8	98.4	98.9	96.0
Yes	6.5	5.2	1.6	1.1	4.0
N of Valid	155	134	123	87	499
N of Miss	0	0	0	0	0

Table 17: Think of where you live most of the time. Which of the following people live there with you? Father

Response	6	8	10	12	Total	
No	32.9	37.3	48.8	37.9	38.9	
Yes	67.1	62.7	51.2	62.1	61.1	
N of Valid	155	134	123	87	499	
N of Miss	0	0	0	0	0	

Table 18: Think of where you live most of the time. Which of the following people live there with you? Stepfather

Response	6	8	10	12	Total	
No	85.2	81.3	80.5	86.2	83.2	
Yes	14.8	18.7	19.5	13.8	16.8	
N of Valid	155	134	123	87	499	
N of Miss	0	0	0	0	0	

Table 19: Think of where you live most of the time. Which of the following people live there with you? Foster Father

Response	6	8	10	12	Total	
No	100.0	100.0	99.2	98.9	99.6	
Yes	0.0	0.0	8.0	1.1	0.4	
N of Valid	155	134	123	87	499	
N of Miss	0	0	0	0	0	

Table 20: Think of where you live most of the time. Which of the following people live there with you? Grandfather

Response	6	8	10	12	Total
No	89.0	91.8	94.3	94.3	92.0
Yes	11.0	8.2	5.7	5.7	8.0
N of Valid	155	134	123	87	499
N of Miss	0	0	0	0	0

Table 21: Think of where you live most of the time. Which of the following people live there with you? Uncle

Response	6	8	10	12	Total
No	95.5	97.8	98.4	98.9	97.4
Yes	4.5	2.2	1.6	1.1	2.6
N of Valid	155	134	123	87	499
N of Miss	0	0	0	0	0

Table 22: Think of where you live most of the time. Which of the following people live there with you? Other Adults

Response	6	8	10	12	Total
No	96.8	96.3	95.9	98.9	96.8
Yes	3.2	3.7	4.1	1.1	3.2
N of Valid	155	134	123	87	499
N of Miss	0	0	0	0	0

Table 23: Think of where you live most of the time. Which of the following people live there with you? Brother(s)

Response	6	8	10	12	Total	
No	49.7	48.5	56.1	55.2	51.9	
Yes	50.3	51.5	43.9	44.8	48.1	
N of Valid	155	134	123	87	499	
N of Miss	0	0	0	0	0	

Table 24: Think of where you live most of the time. Which of the following people live there with you? Stepbrother(s)

Response	6	8	10	12	Total	
No	91.0	91.0	91.1	96.6	92.0	
Yes	9.0	9.0	8.9	3.4	8.0	
N of Valid	155	134	123	87	499	
N of Miss	0	0	0	0	0	

Table 25: Think of where you live most of the time. Which of the following people live there with you? Sister(s)

Response	6	8	10	12	Total	
No	51.6	58.2	55.3	69.0	57.3	
Yes	48.4	41.8	44.7	31.0	42.7	
N of Valid	155	134	123	87	499	
N of Miss	0	0	0	0	0	

Table 26: Think of where you live most of the time. Which of the following people live there with you? Stepsister(s)

Response	6	8	10	12	Total	
No 9	90.3	92.5	89.4	95.4	91.6	
Yes	9.7	7.5	10.6	4.6	8.4	
N of Valid	155	134	123	87	499	
N of Miss	0	0	0	0	0	

Table 27: Think of where you live most of the time. Which of the following people live there with you? Other Children

Response	6	8	10	12	Total
No	94.8	94.0	94.3	96.6	94.8
Yes	5.2	6.0	5.7	3.4	5.2
N of Valid	155	134	123	87	499
N of Miss	0	0	0	0	0

Table 28: In my school, students have lots of chances to help decide things like class activities and rules.

Response	6	8	10	12	Total
NO!	9.2	12.1	4.9	10.3	9.1
no	44.4	36.4	27.9	27.6	35.2
yes	41.2	45.5	53.3	48.3	46.6
YES!	5.2	6.1	13.9	13.8	9.1
N of Valid	153	132	122	87	494
N of Miss	5	3	1	1	10

Table 29: Teachers ask me to work on special classroom projects.

Response	6	8	10	12	Total	
NO!	10.5	10.0	10.9	9.2	10.2	
no	47.6	57.7	41.2	41.4	47.6	
yes	38.5	31.5	41.2	41.4	37.8	
YES!	3.5	0.8	6.7	8.0	4.4	
N of Valid	143	130	119	87	479	
N of Miss	15	5	4	1	25	

Table 30: My teacher(s) notices when I am doing a good job and lets me know about it.

Response	6	8	10	12	Total	
NO!	2.6	4.6	5.8	2.3	3.9	
no	25.8	26.9	24.2	20.9	24.8	
yes	55.0	58.5	57.5	53.5	56.3	
YES!	16.6	10.0	12.5	23.3	15.0	
N of Valid	151	130	120	86	487	
N of Miss	7	5	3	2	17	

Table 31: There are lots of chances for students in my school to get involved in sports, clubs, and other school activities outside of class.

Response	6	8	10	12	Total
NO!	2.0	0.0	1.6	0.0	1.0
no	8.0	5.3	4.9	8.0	6.5
yes	40.7	38.3	33.6	38.6	37.9
YES!	49.3	56.4	59.8	53.4	54.6
N of Valid	150	133	122	88	493
N of Miss	8	2	1	0	11

Table 32: There are lots of chances for students in my school to talk with a teacher one-on-one.

Response	6	8	10	12	Total	
NO!	2.6	5.3	2.5	2.3	3.2	
no	15.9	14.4	18.9	10.2	15.2	
yes	53.6	47.0	54.1	63.6	53.8	
YES!	27.8	33.3	24.6	23.9	27.8	
N of Valid	151	132	122	88	493	
N of Miss	7	3	1	0	11	

Table 33: I feel safe at my school.

Response	6	8	10	12	Total	
NO!	3.4	6.8	5.8	4.5	5.1	
no	9.6	10.5	11.7	11.4	10.7	
yes	39.0	54.9	56.7	62.5	52.0	
YES!	47.9	27.8	25.8	21.6	32.2	
N of Valid	146	133	120	88	487	
N of Miss	12	2	3	0	17	

Table 34: The school lets my parents know when I have done something well.

Response	6	8	10	12	Total	
NO!	9.0	16.5	13.3	10.3	12.4	
no	40.3	47.4	52.5	36.8	44.6	
yes	34.0	30.8	30.0	42.5	33.7	
YES!	16.7	5.3	4.2	10.3	9.3	
N of Valid	144	133	120	87	484	
N of Miss	14	2	3	1	20	

Table 35: My teachers praise me when I work hard in school.

Response	6	8	10	12	Total	
NO!	11.0	6.9	9.2	10.2	9.3	
no	34.2	50.4	52.5	30.7	42.5	
yes	45.9	39.7	34.2	47.7	41.6	
YES!	8.9	3.1	4.2	11.4	6.6	
N of Valid	146	131	120	88	485	
N of Miss	12	4	3	0	19	

Table 36: Are your school grades better than the grades of most students in your class?

Response	6	8	10	12	Total	
NO!	11.1	9.0	9.1	3.4	8.7	
no	35.4	31.6	23.1	24.1	29.3	
yes	41.7	51.1	51.2	55.2	49.1	
YES!	11.8	8.3	16.5	17.2	13.0	
N of Valid	144	133	121	87	485	
N of Miss	14	2	2	1	19	

Table 37: I have lots of chances to be part of class discussions or activities.

Response	6	8	10	12	Total	
NO!	1.4	1.5	1.7	2.3	1.6	
no	14.3	15.0	14.0	16.1	14.8	
yes	61.2	58.6	66.1	56.3	60.9	
YES!	23.1	24.8	18.2	25.3	22.7	
N of Valid	147	133	121	87	488	
N of Miss	11	2	2	1	16	

Table 38: Now thinking back over the past year in school, how often did you: enjoy being in school?

Response	6	8	10	12	Total	
Never	9.0	12.7	9.9	9.3	10.3	
Seldom	14.2	16.4	19.8	19.8	17.1	
Sometimes	37.4	36.6	33.1	40.7	36.7	
Often	16.1	23.1	29.8	22.1	22.4	
Almost always	23.2	11.2	7.4	8.1	13.5	
N of Valid	155	134	121	86	496	
N of Miss	3	1	2	2	8	

Table 39: Now thinking back over the past year in school, how often did you: hate being in school?

Response	6	8	10	12	Total
Never	15.2	4.5	3.4	7.0	8.0
Seldom	23.8	31.8	16.9	17.4	23.2
Sometimes	28.5	30.3	40.7	34.9	33.1
Often	18.5	13.6	25.4	27.9	20.5
Almost always	13.9	19.7	13.6	12.8	15.2
N of Valid	151	132	118	86	487
N of Miss	7	3	5	2	17

Table 40: Now thinking back over the past year in school, how often did you: try to do your best work in school?

Response	6	8	10	12	Total
Never	1.3	0.7	0.8	1.2	1.0
Seldom	1.3	2.2	1.7	1.2	1.6
Sometimes	3.2	5.2	17.4	23.3	10.7
Often	20.8	36.6	29.8	32.6	29.3
Almost always	73.4	55.2	50.4	41.9	57.4
N of Valid	154	134	121	86	495
N of Miss	4	1	2	2	9

Table 41: How often do you feel that the school work you are assigned is meaningful and important?

Response	6	8	10	12	Total	
Never	2.6	7.5	7.4	5.9	5.7	
Seldom	13.7	14.3	25.6	20.0	17.9	
Sometimes	24.2	40.6	38.8	49.4	36.6	
Often	28.1	26.3	27.3	21.2	26.2	
Almost always	31.4	11.3	0.8	3.5	13.6	
N of Valid	153	133	121	85	492	
N of Miss	5	2	2	3	12	

Table 42: Putting them all together, what were your grades like last year?

Response	6	8	10	12	Total
Mostly F's	0.0	1.5	0.8	0.0	0.6
Mostly D's	1.3	3.0	5.0	0.0	2.4
Mostly C's	9.9	19.5	14.2	8.0	13.2
Mostly B's	31.6	35.3	29.2	46.0	34.6
Mostly A's	57.2	40.6	50.8	46.0	49.
N of Valid	152	133	120	87	4
N of Miss	6	2	3	1	

Table 43: How important do you think the things you are learning in school are going to be for your later life?

Response	6	8	10	12	Total	
Very important	37.3	17.2	6.6	12.8	20.0	
Quite important	26.8	24.6	24.8	12.8	23.3	
Fairly important	22.2	32.8	33.1	39.5	30.8	
Slightly important	11.8	19.4	24.0	29.1	19.8	
Not at all important	2.0	6.0	11.6	5.8	6.1	
N of Valid	153	134	121	86	494	
N of Miss	5	1	2	2	10	

Table 44: During the LAST FOUR WEEKS how many whole days of school have you missed because you skipped or "cut"?

Response 6	8	10	12	Total	
None 48.7	63.2	67.8	57.0	58.7	
1 21.1	14.3	11.6	17.4	16.3	
2 9.2	6.0	10.7	11.6	9.1	
3 9.9	6.0	6.6	8.1	7.7	
4-5 9.9	7.5	1.7	3.5	6.1	
6-10 0.7	1.5	8.0	2.3	1.2	
11 or more 0.7	1.5	8.0	0.0	0.8	
N of Valid 152	133	121	86	492	
N of Miss 6	2	2	2	12	

Table 45: What are the chances you would be seen as cool if you: smoked cigarettes?

Response	6	8	10	12	Total
No or very little chance	87.6	76.1	70.2	75.3	78.1
Little chance	3.9	9.7	19.0	12.9	10.8
Some chance	2.6	7.5	6.6	5.9	5.5
Pretty good chance	5.2	3.7	2.5	4.7	4.1
Very good chance	0.7	3.0	1.7	1.2	1.6
N of Valid	153	134	121	85	493
N of Miss	5	1	2	3	11

Table 46: What are the chances you would be seen as cool if you: worked hard at school?

Response	6	8	10	12	Total	
No or very little chance	3.3	5.3	8.3	10.7	6.3	
Little chance	10.5	14.4	18.3	10.7	13.5	
Some chance	16.3	25.8	26.7	27.4	23.3	
Pretty good chance	26.8	33.3	27.5	27.4	28.8	
Very good chance	43.1	21.2	19.2	23.8	28.0	
N of Valid	153	132	120	84	489	
N of Miss	5	3	3	4	15	

Table 47: What are the chances you would be seen as cool if you: began drinking alcoholic beverages regularly, that is, at least once or twice a month?

Response	6	8	10	12	Total			
No or very little chance	86.2	68.7	52.5	50.6	67.0			
Little chance	5.3	14.2	20.0	20.0	13.8			
Some chance	2.0	3.0	13.3	15.3	7.3			
Pretty good chance	4.6	10.4	10.8	8.2	8.4			
Very good chance	2.0	3.7	3.3	5.9	3.5			
N of Valid	152	134	120	85	491			
N of Miss	6	1	3	3	13			

Table 48: What are the chances you would be seen as cool if you: defended someone who was being bullied?

Response	6	8	10	12	Total		
No or very little chance	10.6	5.2	8.3	18.8	10.0		
Little chance	6.0	14.9	20.0	5.9	11.8		
Some chance	15.2	20.1	24.2	14.1	18.6		
Pretty good chance	28.5	26.1	25.0	32.9	27.8		
Very good chance	39.7	33.6	22.5	28.2	31.8		
N of Valid	151	134	120	85	490		
N of Miss	7	1	3	3	14		

Table 49: What are the chances you would be seen as cool if you: smoked marijuana?

Response	6	8	10	12	Total
No or very little chance	89.3	70.1	59.5	61.2	71.8
Little chance	2.0	14.9	16.5	11.8	10.8
Some chance	4.7	6.7	7.4	11.8	7.2
Pretty good chance	1.3	2.2	11.6	8.2	5.3
Very good chance	2.7	6.0	5.0	7.1	4.9
N of Valid	149	134	121	85	489
N of Miss	9	1	2	3	15

Table 50: What are the chances you would be seen as cool if you: carried a handgun?

Response	6	8	10	12	Total
No or very little chance	79.6	76.1	81.0	77.4	78.6
Little chance	7.9	9.7	8.3	14.3	9.6
Some chance	4.6	8.2	5.0	3.6	5.5
Pretty good chance	3.3	3.0	1.7	2.4	2.6
Very good chance	4.6	3.0	4.1	2.4	3.7
N of Valid	152	134	121	84	491
N of Miss	6	1	2	4	13

Table 51: What are the chances you would be seen as cool if you: used e-cigarettes, e-cigars or e-hookahs (vaping)?

Response	6	8	10	12	Total			
No or very little chance	87.5	61.9	49.2	50.6	64.8			
Little chance	3.3	13.4	11.7	12.9	9.8			
Some chance	2.6	8.2	13.3	12.9	8.6	1		
Pretty good chance	4.6	6.7	13.3	15.3	9.2			
Very good chance	2.0	9.7	12.5	8.2	7.7			
N of Valid	152	134	120	85	491			
N of Miss	6	1	3	3	13			

Table 52: What are the chances you would be seen as cool if you: bullied someone or cyber bullied someone?

Response	6	8	10	12	Total	
No or very little chance	87.5	61.9	49.2	50.6	64.8	
Little chance	3.3	13.4	11.7	12.9	9.8	
Some chance	2.6	8.2	13.3	12.9	8.6	
Pretty good chance	4.6	6.7	13.3	15.3	9.2	
Very good chance	2.0	9.7	12.5	8.2	7.7	
N of Valid	152	134	120	85	491	
N of Miss	6	1	3	3	13	

Table 53: Think of your four best friends (the friends you feel closest to). In the past year (12 months), how many of your best friends have: participated in clubs, organizations or activities at school?

Response	6	8	10	12	Total	
0	16.6	9.8	7.4	14.1	12.0	
1	6.6	10.5	4.1	9.4	7.6	
2	22.5	22.6	15.7	12.9	19.2	
3	15.2	11.3	14.0	12.9	13.5	
4	39.1	45.9	58.7	50.6	47.8	
N of Valid	151	133	121	85	490	
N of Miss	7	2	2	3	14	

Table 54: Think of your four best friends (the friends you feel closest to). In the past year (12 months), how many of your best friends have: smoked cigarettes?

Response	6	8	10	12	Total
0	96.7	75.2	70.9	62.4	78.7
1	2.6	12.4	14.5	17.6	10.8
2	0.7	7.8	10.3	14.1	7.2
3	0.0	1.6	0.9	2.4	1.0
4	0.0	3.1	3.4	3.5	2.3
N of Valid	152	129	117	85	483
N of Miss	6	6	6	3	21

Table 55: Think of your four best friends (the friends you feel closest to). In the past year (12 months), how many of your best friends have: tried beer, wine or hard liquor (for example, vodka, whiskey, or gin) when their parents didn't know about it?

Response	6	8	10	12	Total
0 87	7.3	62.7	43.8	52.9	63.9
1 10	0.0	16.4	19.8	14.1	14.9
2	1.3	8.2	14.0	18.8	9.4
3	1.3	6.0	5.8	5.9	4.5
4 0	0.0	6.7	16.5	8.2	7.3
N of Valid	50	134	121	85	490
N of Miss	8	1	2	3	14

Table 56: Think of your four best friends (the friends you feel closest to). In the past year (12 months), how many of your best friends have: used e-cigarettes, e-cigars, or e-hookahs?

Response	6	8	10	12	Total
0	94.8	63.4	44.6	50.6	66.3
1	2.0	14.9	19.0	15.3	12.0
2	1.3	10.4	12.4	16.5	9.1
3	0.7	3.7	9.1	10.6	5.
4	1.3	7.5	14.9	7.1	
N of Valid	153	134	121	85	
N of Miss	5	1	2	3	

Table 57: Think of your four best friends (the friends you feel closest to). In the past year (12 months), how many of your best friends have: used marijuana?

Response	6	8	10	12	Total			
0	98.0	69.9	71.9	65.9	78.4			
1	2.0	18.8	14.0	10.6	11.0			
2	0.0	3.8	4.1	15.3	4.7			
3	0.0	5.3	2.5	4.7	2.9			
4	0.0	2.3	7.4	3.5	3.1			
N of Valid	151	133	121	85	490			
N of Miss	7	2	2	3	14			

Table 58: Think of your four best friends (the friends you feel closest to). In the past year (12 months), how many of your best friends have: used prescription drugs or non-prescription drugs for the purpose of getting high?

Response	6	8	10	12	Total
0 99	9.3	89.5	86.7	89.4	91.8
1 (0.7	6.0	6.7	3.5	4.1
2	0.0	2.3	2.5	4.7	2.0
3	0.0	2.3	0.0	0.0	0.6
4	0.0	0.0	4.2	2.4	1.4
N of Valid 1	152	133	120	85	490
N of Miss	6	2	3	3	14

Table 59: Think of your four best friends (the friends you feel closest to). In the past year (12 months), how many of your best friends have: used synthetic marijuana (K2, spice) or bath salts?

Response	6	8	10	12	Total
0	98.7	96.3	94.2	95.3	96.3
1	1.3	2.2	1.7	1.2	
2	0.0	1.5	1.7	3.5	
3	0.0	0.0	0.0	0.0	
4	0.0	0.0	2.5	0.0	
N of Valid	153	134	121	85	
N of Miss	5	1	2	3	

Table 60: Think of your four best friends (the friends you feel closest to). In the past year (12 months), how many of your best friends have: used LSD, cocaine, amphetamines, or other illegal drugs?

Response	6	8	10	12	Total
0	98.7	96.2	93.4	89.3	95.1
1	0.7	3.0	2.5	3.6	
2	0.7	8.0	1.7	6.0	
3	0.0	0.0	0.0	0.0	
4	0.0	0.0	2.5	1.2	
N of Valid	153	133	121	84	
N of Miss	5	2	2	4	

Table 61: Think of your four best friends (the friends you feel closest to). In the past year (12 months), how many of your best friends have: been bullied?

Response	6	8	10	12	Total		
0	46.7	45.1	54.5	67.1	51.7		
1	24.3	21.8	22.3	20.0	22.4		
2	15.8	15.8	10.7	7.1	13.0		
3	3.3	5.3	7.4	2.4	4.7		
4	9.9	12.0	5.0	3.5	8.1		
N of Valid	152	133	121	85	491		
N of Miss	6	2	2	3	13		

Table 62: Think of your four best friends (the friends you feel closest to). In the past year (12 months), how many of your best friends have: been suspended from school?

Response	5	8	10	12	Total
0 80.0	75	.2	84.2	90.6	81.6
1 12.0	16	.5	7.5	7.1	11.3
2 6.3	7 3	.8	2.5	2.4	4.1
3 1.3	3 2	.3	8.0	0.0	1.2
4 0.0) 2	.3	5.0	0.0	1.8
N of Valid 150) 13	33	120	85	488
N of Miss	3	2	3	3	16

Table 63: Think of your four best friends (the friends you feel closest to). In the past year (12 months), how many of your best friends have: carried a handgun?

Response	6	8	10	12	Total
0	94.1	88.7	93.3	95.3	92.7
1	2.0	6.8	1.7	1.2	3.1
2	0.7	1.5	2.5	3.5	1.8
3	0.7	8.0	8.0	0.0	0.6
4	2.6	2.3	1.7	0.0	1.
N of Valid	152	133	120	85	4
N of Miss	6	2	3	3	

Table 64: Think of your four best friends (the friends you feel closest to). In the past year (12 months), how many of your best friends have: sold illegal drugs?

Response	6	8	10	12	Total
0	95.4	93.2	90.9	92.9	93.3
1	3.9	6.8	5.0	1.2	4.5
2	0.0	0.0	2.5	5.9	1.6
3	0.0	0.0	8.0	0.0	0.2
4	0.7	0.0	8.0	0.0	0
N of Valid	153	132	121	85	4
N of Miss	5	3	2	3	

Table 65: Think of your four best friends (the friends you feel closest to). In the past year (12 months), how many of your best friends have: regularly attended religious services?

Response	6	8	10	12	Total	
0 3	32.0	15.3	19.2	32.1	24.3	
1 1	2.9	12.2	10.8	9.5	11.6	
2	2.9	20.6	22.5	19.0	18.5	
3	5.6	22.1	18.3	13.1	17.6	
4 2	26.5	29.8	29.2	26.2	28.0	
N of Valid	147	131	120	84	482	
N of Miss	11	4	3	4	22	

Table 66: Think of your four best friends (the friends you feel closest to). In the past year (12 months), how many of your best friends have: stolen or tried to steal a motor vehicle such as a car or motorcycle?

Response	6	8	10	12	Total
0	98.7	95.5	95.9	96.4	96.7
1	0.7	3.8	1.7	1.2	
2	0.7	0.0	1.7	2.4	
3	0.0	8.0	0.0	0.0	
4	0.0	0.0	8.0	0.0	
N of Valid	153	132	121	84	
N of Miss	5	3	2	4	

Table 67: Think of your four best friends (the friends you feel closest to). In the past year (12 months), how many of your best friends have: been arrested?

Response	6	8	10	12	Total
0	96.7	83.3	88.4	94.0	90.6
1	2.0	13.6	7.4	1.2	6.3
2	0.7	2.3	2.5	4.8	2.
3	0.7	8.0	8.0	0.0	(
4	0.0	0.0	8.0	0.0	
N of Valid	153	132	121	84	
N of Miss	5	3	2	4	

Table 68: Think of your four best friends (the friends you feel closest to). In the past year (12 months), how many of your best friends have: dropped out of school?

Response	6	8	10	12	Total
0	96.8	94.7	93.4	90.5	94.3
1	1.3	3.8	4.1	7.1	3.7
2	1.3	8.0	8.0	2.4	1.2
3	0.6	8.0	0.0	0.0	0.4
4	0.0	0.0	1.7	0.0	0.4
N of Valid	154	131	121	84	490
N of Miss	4	4	2	4	14

Table 69: Think of your four best friends (the friends you feel closest to). In the past year (12 months), how many of your best friends have: been members of a gang?

Response	6	8	10	12	Total
0	96.1	94.0	88.3	97.6	93.9
1	3.2	4.5	5.0	0.0	3.5
2	0.0	8.0	2.5	2.4	1.
3	0.6	0.0	0.0	0.0	(
4	0.0	8.0	4.2	0.0	
N of Valid	154	133	120	84	
N of Miss	4	2	3	4	

Table 70: How old were you when you first: smoked marijuana?

Response	6	8	10	12	Total
Never	100.0	87.0	88.3	76.5	89.5
10 or younger	0.0	8.0	1.7	3.5	1.2
11	0.0	2.3	2.5	0.0	1.2
12	0.0	3.8	8.0	3.5	1.8
13	0.0	4.6	2.5	0.0	1.8
14	0.0	8.0	2.5	4.7	1.6
15	0.0	8.0	1.7	4.7	1.4
16	0.0	0.0	0.0	2.4	0.4
17 or older	0.0	0.0	0.0	4.7	0.8
N of Valid	152	131	120	85	488
N of Miss	6	4	3	3	16

Table 71: How old were you when you first: smoked a cigarette, even just a puff?

Response	6	8	10	12	Total
Never	97.3	81.1	75.0	75.0	83.5
10 or younger	1.3	8.3	7.5	7.1	5.8
11	0.7	2.3	1.7	1.2	1
12	0.7	2.3	5.8	1.2	
13	0.0	5.3	2.5	0.0	
14	0.0	0.0	2.5	4.8	
15	0.0	8.0	4.2	7.1	
16	0.0	0.0	0.0	3.6	
17 or older	0.0	0.0	0.8	0.0	
N of Valid	150	132	120	84	
N of Miss	8	3	3	4	

Table 72: How old were you when you first: had more than a sip or two of beer, wine or hard liquor (for example, vodka, whiskey, or gin)?

Response	6	8	10	12	Total		
Never	87.4	64.9	56.2	59.5	68.8		
10 or younger	6.6	6.9	5.0	2.4	5.5		
11	3.3	4.6	2.5	2.4	3.3		
12	2.6	6.9	3.3	1.2	3.7		
13	0.0	13.0	8.3	1.2	5.7		
14	0.0	3.1	11.6	6.0	4.7		
15	0.0	0.8	10.7	9.5	4.5		
16	0.0	0.0	2.5	10.7	2.5		
17 or older	0.0	0.0	0.0	7.1	1.2		
N of Valid	151	131	121	84	487		
N of Miss	7	4	2	4	17		

Table 73: How old were you when you first: began drinking alcoholic beverages regularly, that is, at least once or twice a month?

Response	6	8	10	12	Total
Never	99.3	93.2	89.2	83.5	92.4
10 or younger	0.7	1.5	0.0	1.2	0.8
11	0.0	0.0	0.0	0.0	0.0
12	0.0	2.3	8.0	0.0	0.8
13	0.0	3.0	0.0	0.0	0.8
14	0.0	0.0	4.2	2.4	1.4
15	0.0	0.0	5.0	3.5	1.8
16	0.0	0.0	8.0	3.5	0.8
17 or older	0.0	0.0	0.0	5.9	1.0
N of Valid	152	132	120	85	489
N of Miss	6	3	3	3	1

Table 74: How old were you when you first: used Pegaramide (peg, Peggy)?

Response	6	8	10	12	Total	
Never	100.0	100.0	100.0	100.0	100.0	
10 or younger	0.0	0.0	0.0	0.0	0.0	
11	0.0	0.0	0.0	0.0	0.0	
12	0.0	0.0	0.0	0.0	0.0	
13	0.0	0.0	0.0	0.0	0.0	
14	0.0	0.0	0.0	0.0	0.0	
15	0.0	0.0	0.0	0.0	0.0	
16	0.0	0.0	0.0	0.0	0.0	
17 or older	0.0	0.0	0.0	0.0	0.0	
N of Valid	148	132	120	84	484	
N of Miss	10	3	3	4	20	

Table 75: How old were you when you first: got suspended from school?

Response	6	8	10	12	Total
Never	90.1	88.0	94.2	87.1	90.0
10 or younger	4.6	7.5	4.1	4.7	5.3
11	3.3	1.5	0.0	0.0	1
12	2.0	2.3	0.0	3.5	
13	0.0	0.8	0.0	1.2	
14	0.0	0.0	8.0	1.2	
15	0.0	0.0	8.0	0.0	
16	0.0	0.0	0.0	1.2	
17 or older	0.0	0.0	0.0	1.2	
N of Valid	152	133	121	85	
N of Miss	6	2	2	3	

Table 76: How old were you when you first: got arrested?

Response	6	8	10	12	Total
Never	99.3	97.7	95.0	97.6	97.6
10 or younger	0.7	0.0	0.0	0.0	0.2
11	0.0	1.5	8.0	0.0	0.6
12	0.0	8.0	0.0	0.0	0.2
13	0.0	0.0	3.3	0.0	0.8
14	0.0	0.0	0.0	0.0	0.0
15	0.0	0.0	8.0	0.0	0.2
16	0.0	0.0	0.0	1.2	0.2
17 or older	0.0	0.0	0.0	1.2	0.2
N of Valid	152	133	121	85	491
N of Miss	6	2	2	3	13

Table 77: How old were you when you first: carried a handgun?

Response	6	8	10	12	Total
Never	95.3	89.5	94.1	94.0	93.2
10 or younger	3.4	3.8	1.7	1.2	2.7
11	0.7	8.0	8.0	0.0	C
12	0.7	1.5	8.0	0.0	
13	0.0	3.8	0.8	0.0	
14	0.0	0.8	1.7	0.0	
15	0.0	0.0	0.0	2.4	
16	0.0	0.0	0.0	2.4	
17 or older	0.0	0.0	0.0	0.0	
N of Valid	149	133	119	84	
N of Miss	9	2	4	4	

Table 78: How old were you when you first: used e-cigarettes, e-cigars, or e-hookahs (vaping)?

Response	6	8	10	12	Total	
Never	95.4	77.4	71.1	63.5	79.0	
10 or younger	0.0	1.5	0.0	0.0	0.4	
11	4.0	3.8	1.7	0.0	2.7	
12	0.7	4.5	0.0	1.2	1.6	
13	0.0	9.8	5.0	1.2	4.1	
14	0.0	2.3	9.9	2.4	3.5	
15	0.0	8.0	10.7	5.9	3.9	
16	0.0	0.0	1.7	16.5	3.3	
17 or older	0.0	0.0	0.0	9.4	1.6	
N of Valid	151	133	121	85	490	
N of Miss	7	2	2	3	14	

Table 79: How old were you when you first: belonged to a gang?

Response	6	8	10	12	Total
Never	99.3	99.2	95.0	97.6	98.0
10 or younger	0.0	8.0	1.7	0.0	0.6
11	0.7	0.0	0.0	0.0	0.2
12	0.0	0.0	0.0	0.0	0.
13	0.0	0.0	8.0	1.2	0
14	0.0	0.0	8.0	1.2	
15	0.0	0.0	8.0	0.0	
16	0.0	0.0	0.0	0.0	
17 or older	0.0	0.0	8.0	0.0	
N of Valid	151	133	121	84	
N of Miss	7	2	2	4	

Table 80: How old were you when you first: used prescription drugs not prescribed to you?

Response	6	8	10	12	Total	
Never	98.7	94.0	97.5	92.9	96.1	
10 or younger	1.3	2.3	0.0	0.0	1.0	
11	0.0	8.0	0.0	0.0	0.2	
12	0.0	1.5	8.0	0.0	0.6	
13	0.0	8.0	8.0	0.0	0.4	
14	0.0	8.0	0.0	2.4	0.6	
15	0.0	0.0	8.0	0.0	0.2	
16	0.0	0.0	0.0	4.7	8.0	
17 or older	0.0	0.0	0.0	0.0	0.0	
N of Valid	151	133	121	85	490	
N of Miss	7	2	2	3	14	

Table 81: How wrong do you think it is for someone your age to: take a handgun to school?

Response	6	8	10	12	Total
Very wrong	90.2	85.1	91.7	95.3	90.1
Wrong	7.8	11.2	6.6	3.5	7.7
A little bit wrong	2.0	3.7	1.7	0.0	2.0
Not at all wrong	0.0	0.0	0.0	1.2	0.
N of Valid	153	134	121	85	
N of Miss	5	1	2	3	

Table 82: How wrong do you think it is for someone your age to: steal anything?

Response	6	8	10	12	Total
Very wrong	76.8	58.2	57.0	82.4	67.8
Wrong	19.9	35.8	35.5	12.9	26.9
A little bit wrong	3.3	5.2	6.6	4.7	4.9
Not at all wrong	0.0	0.7	8.0	0.0	0.4
N of Valid	151	134	121	85	491
N of Miss	7	1	2	3	13

Table 83: How wrong do you think it is for someone your age to: pick a fight with someone?

Response	6	8	10	12	Total	
Very wrong	48.7	32.6	32.2	57.6	41.8	
Wrong	35.5	40.2	38.8	20.0	34.9	
A little bit wrong	14.5	22.7	27.3	16.5	20.2	
Not at all wrong	1.3	4.5	1.7	5.9	3.1	
N of Valid	152	132	121	85	490	
N of Miss	6	3	2	3	14	

Table 84: How wrong do you think it is for someone your age to: attack someone with the idea of seriously hurting them?

Response	6	8	10	12	Total
Very wrong	87.6	78.4	74.2	81.9	80.8
Wrong	11.1	14.9	16.7	13.3	13.9
A little bit wrong	1.3	6.0	6.7	3.6	4.3
Not at all wrong	0.0	0.7	2.5	1.2	1.0
N of Valid	153	134	120	83	490
N of Miss	5	1	3	5	14

Table 85: How wrong do you think it is for someone your age to: stay away from school all day when their parents think they are at school?

Response	6	8	10	12	Total		
Very wrong	78.3	61.8	51.7	60.0	64.1		
Wrong	17.1	26.0	31.7	27.1	24.8		
A little bit wrong	3.3	8.4	14.2	9.4	8.4		
Not at all wrong	1.3	3.8	2.5	3.5	2.7		
N of Valid	152	131	120	85	488		
N of Miss	6	4	3	3	16		

Table 86: How wrong do you think it is for someone your age to: drink beer, wine or hard liquor (for example, vodka, whiskey, or gin) regularly?

Response	6	8	10	12	Total
Very wrong	88.7	68.7	53.7	60.0	69.7
Wrong	9.3	20.1	23.1	20.0	17.5
A little bit wrong	1.3	6.7	13.2	11.8	7.5
Not at all wrong	0.7	4.5	9.9	8.2	5.3
N of Valid	151	134	121	85	491
N of Miss	7	1	2	3	13

Table 87: How wrong do you think it is for someone your age to: smoke cigarettes?

Response	6	8	10	12	Total
Very wrong	92.1	76.9	66.1	64.7	76.8
Wrong	5.9	11.9	21.5	18.8	13.6
A little bit wrong	2.0	7.5	7.4	9.4	6.1
Not at all wrong	0.0	3.7	5.0	7.1	3.5
N of Valid	152	134	121	85	492
N of Miss	6	1	2	3	12

Table 88: How wrong do you think it is for someone your age to: smoke marijuana?

Response	6	8	10	12	Total
Very wrong	96.7	77.6	66.1	63.5	78.3
Wrong	3.3	11.9	14.0	15.3	10.4
A little bit wrong	0.0	5.2	9.9	7.1	5.1
Not at all wrong	0.0	5.2	9.9	14.1	6.3
N of Valid	152	134	121	85	492
N of Miss	6	1	2	3	12

Table 89: How wrong do you think it is for someone your age to: use prescription drugs or non-prescription drugs for the purpose of getting high?

Response	6	8	10	12	Total
Very wrong	96.1	91.8	88.4	87.1	91.5
Wrong	3.9	6.7	8.3	8.2	6.5
A little bit wrong	0.0	0.7	2.5	4.7	1.6
Not at all wrong	0.0	0.7	0.8	0.0	0.4
N of Valid	152	134	121	85	492
N of Miss	6	1	2	3	12

Table 90: How wrong do you think it is for someone your age to: use synthetic marijuana (K2, spice) or bath salts?

Response	6	8	10	12	Total
Very wrong	97.4	90.9	86.8	94.1	92.4
Wrong	2.6	8.3	11.6	5.9	7.0
A little bit wrong	0.0	0.0	8.0	0.0	0.2
Not at all wrong	0.0	0.8	8.0	0.0	0.4
N of Valid	151	132	121	85	4
N of Miss	7	3	2	3	

Table 91: How wrong do you think it is for someone your age to: use LSD, cocaine, amphetamines or another illegal drug?

Response	6	8	10	12	Total
Very wrong	98.0	94.8	91.7	88.2	93.9
Wrong	2.0	4.5	6.6	7.1	4.7
A little bit wrong	0.0	0.7	8.0	2.4	0.8
Not at all wrong	0.0	0.0	8.0	2.4	0.6
N of Valid	152	134	121	85	4
N of Miss	6	1	2	3	

Table 92: How wrong do you think it is for someone your age to: use e-cigarettes, e-cigars or e-hookahs (vaping)?

Response	6	8	10	12	Total	
Very wrong	92.1	71.6	57.0	56.5	71.7	
Wrong	4.6	16.4	21.5	18.8	14.4	
A little bit wrong	3.3	7.5	14.9	10.6	8.5	
Not at all wrong	0.0	4.5	6.6	14.1	5.3	
N of Valid	152	134	121	85	492	
N of Miss	6	1	2	3	12	

Table 93: At school during the past 12 months, did you receive help from the resource teacher, speech therapist or other special education teacher?

Response	6	8	10	12	Total	
No	0.0	0.0	0.0	0.0	0.0	
Yes	0.0	0.0	0.0	0.0	0.0	
N of Valid	0	0	0	0	0	
N of Miss	0	0	0	0	0	

Table 94: How many times in the past year (12 months) have you: been suspended from school?

Response	6	8	10	12	Total
Never	93.3	94.8	97.5	95.3	95.1
1 to 2 times	5.3	4.5	1.7	4.7	4.1
3 to 5 times	0.7	0.7	0.0	0.0	0.
6 to 9 times	0.0	0.0	0.0	0.0	
10+ times	0.7	0.0	0.8	0.0	
N of Valid	150	134	121	85	
N of Miss	8	1	2	3	

Table 95: How many times in the past year (12 months) have you: carried a handgun?

Response	6	8	10	12	Total	
Never	96.0	93.3	98.3	94.1	95.5	
1 to 2 times	1.3	2.2	8.0	1.2	1.4	
3 to 5 times	0.0	0.7	0.0	0.0	0.2	
6 to 9 times	0.0	0.7	0.0	1.2	0.4	
10+ times	2.7	3.0	8.0	3.5	2.5	
N of Valid	149	134	121	85	489	
N of Miss	9	1	2	3	15	

Table 96: How many times in the past year (12 months) have you: sold illegal drugs?

Response	6	8	10	12	Total
Never	99.3	100.0	98.3	95.3	98.6
1 to 2 times	0.0	0.0	0.8	0.0	0.2
3 to 5 times	0.0	0.0	8.0	2.4	0
6 to 9 times	0.0	0.0	0.0	1.2	
10+ times	0.7	0.0	0.0	1.2	
N of Valid	148	133	121	85	
N of Miss	10	2	2	3	

Table 97: How many times in the past year (12 months) have you: stolen or tried to steal a motor vehicle such as a car or motorcycle?

Response	6	8	10	12	Total
Never	99.3	99.3	99.2	98.8	99.2
1 to 2 times	0.0	0.7	0.8	1.2	0.6
3 to 5 times	0.0	0.0	0.0	0.0	(
6 to 9 times	0.7	0.0	0.0	0.0	
10+ times	0.0	0.0	0.0	0.0	
N of Valid	149	134	120	85	
N of Miss	9	1	3	3	

Table 98: How many times in the past year (12 months) have you: participated in clubs, organizations or activities at school?

Response	6	8	10	12	Total	
Never	36.5	32.1	29.8	45.9	35.2	
1 to 2 times	32.4	16.4	9.9	9.4	18.4	
3 to 5 times	12.8	20.9	12.4	14.1	15.2	
6 to 9 times	5.4	9.7	10.7	2.4	7.4	
10+ times	12.8	20.9	37.2	28.2	23.8	
N of Valid	148	134	121	85	488	
N of Miss	10	1	2	3	16	

Table 99: How many times in the past year (12 months) have you: been arrested?

Response	6	8	10	12	Total
Never	98.6	99.2	98.3	100.0	99.0
1 to 2 times	1.4	8.0	1.7	0.0	1.0
3 to 5 times	0.0	0.0	0.0	0.0	0.
6 to 9 times	0.0	0.0	0.0	0.0	C
10+ times	0.0	0.0	0.0	0.0	
N of Valid	148	133	121	84	
N of Miss	10	2	2	4	

Table 100: How many times in the past year (12 months) have you: attacked someone with the idea of seriously hurting them?

Response	6	8	10	12	Total
Never	94.6	91.8	96.7	97.6	94.9
1 to 2 times	4.7	6.7	1.7	0.0	
3 to 5 times	0.7	1.5	1.7	2.4	
6 to 9 times	0.0	0.0	0.0	0.0	
10+ times	0.0	0.0	0.0	0.0	
N of Valid	149	134	120	85	
N of Miss	9	1	3	3	

Table 101: How many times in the past year (12 months) have you: been drunk or high at school?

Response	6	8	10	12	Total
Never	100.0	94.0	92.6	88.2	94.5
1 to 2 times	0.0	3.8	4.1	3.5	2.7
3 to 5 times	0.0	8.0	3.3	3.5	1.6
6 to 9 times	0.0	0.0	0.0	1.2	(
10+ times	0.0	1.5	0.0	3.5	
N of Valid	149	133	121	85	
N of Miss	9	2	2	3	

Table 102: How many times in the past year (12 months) have you: taken a handgun to school?

Response	6	8	10	12	Total
Never	100.0	99.2	99.2	98.8	99.4
1 to 2 times	0.0	0.0	0.8	1.2	0.4
3 to 5 times	0.0	0.8	0.0	0.0	0.2
6 to 9 times	0.0	0.0	0.0	0.0	0.0
10+ times	0.0	0.0	0.0	0.0	0.0
N of Valid	149	133	121	85	488
N of Miss	9	2	2	3	16

Table 103: How many times in the past year (12 months) have you: used e-cigarettes, e-cigars, or e-hookahs (vaping)?

Response	6	8	10	12	Total
Never	100.0	99.2	99.2	98.8	99.4
1 to 2 times	0.0	0.0	0.8	1.2	0.
3 to 5 times	0.0	8.0	0.0	0.0	
6 to 9 times	0.0	0.0	0.0	0.0	
10+ times	0.0	0.0	0.0	0.0	
N of Valid	149	133	121	85	
N of Miss	9	2	2	3	

Table 104: Are you currently on probation, or assigned a probation officer with Juvenile Court?

Response	6	8	10	12	Total	
No	98.6	98.4	97.4	98.7	98.3	
Yes	1.4	1.6	2.6	1.3	1.7	
N of Valid	145	124	114	78	461	
N of Miss	13	11	9	10	43	

Table 105: Have you ever belonged to a gang?

Response	6	8	10	12	Total
No	96.1	96.2	95.0	95.3	95.7
No, but would like to	2.0	3.0	8.0	0.0	1.6
Yes, in the past	1.3	0.0	1.7	3.5	1.4
Yes, belong now	0.7	0.8	2.5	1.2	1.
Yes, but would like to get out	0.0	0.0	0.0	0.0	
N of Valid	153	133	121	85	
N of Miss	5	2	2	3	

Table 106: If you have ever belonged to a gang, did that gang have a name?

Response	6	8	10	12	Total	
No	13.9	11.4	15.7	26.2	15.8	
Yes	1.3	8.0	3.3	4.8	2.3	
I have never belonged to a gang	84.8	87.9	81.0	69.0	82.0	
N of Valid	151	132	121	84	488	
N of Miss	7	3	2	4	16	

Table 107: You are at a party at someone's house, and one of your friends offers you a drink containing alcohol. What would you say or do?

Response	6	8	10	12	Total	
Drink it	2.0	21.2	27.5	29.8	18.2	
Tell your friend, 'No thanks, I don't drink'	52.3	49.2	41.7	35.7	46.0	
and suggest that you and your friend go						
and do something else						
Just say, 'No thanks' and walk away	21.6	19.7	25.0	25.0	22.5	
Make up a good excuse, tell your friend	24.2	9.8	5.8	9.5	13.3	
you had something else to do, and leave						
N of Valid	153	132	120	84	489	
N of Miss	5	3	3	4	15	

Table 108: How often do you attend religious services or activities?

Response	6	8	10	12	Total		
Never	17.3	12.0	9.2	12.9	13.1		
Rarely	18.0	15.8	20.0	22.4	18.6		
1-2 Times a Month	8.7	14.3	16.7	14.1	13.1		
About Once a Week or More	56.0	57.9	54.2	50.6	55.1		
N of Valid	150	133	120	85	488		
N of Miss	8	2	3	3	16		

Table 109: I think sometimes it's okay to cheat at school.

Response	6	8	10	12	Total
NO! 5	59.1	30.8	24.2	28.9	37.8
no 3	34.4	44.4	41.7	37.3	39.4
yes	5.2	18.8	27.5	27.7	18.2
YES!	1.3	6.0	6.7	6.0	4.7
N of Valid	154	133	120	83	490
N of Miss	4	2	3	5	14

Table 110: It is important to think before you act.

Response	6	8	10	12	Total
NO!	0.7	1.5	5.0	8.4	3.3
no	2.7	5.3	4.2	2.4	3.7
yes	37.3	36.1	37.8	31.3	36.1
YES!	59.3	57.1	52.9	57.8	56.9
N of Valid	150	133	119	83	485
N of Miss	8	2	4	5	19

Table 111: Sometimes I think that life is not worth it.

Response	6	8	10	12	Total	
NO!	45.8	46.2	39.2	45.1	44.1	
no	28.8	21.2	35.8	23.2	27.5	
yes	15.7	21.2	15.8	23.2	18.5	
YES!	9.8	11.4	9.2	8.5	9.9	
N of Valid	153	132	120	82	487	
N of Miss	5	3	3	6	17	

Table 112: At times I think I am no good at all.

Response	6	8	10	12	Total	
NO!	33.3	25.0	24.2	38.6	29.7	
no	21.3	23.5	32.5	25.3	25.4	
yes	31.3	35.6	30.8	30.1	32.2	
YES!	14.0	15.9	12.5	6.0	12.8	
N of Valid	150	132	120	83	485	
N of Miss	8	3	3	5	19	

Table 113: All in all, I am inclined to think that I am a failure.

Response	6	8	10	12	Total	
NO!	45.0	38.2	36.7	45.1	41.1	
no	35.1	30.5	39.2	36.6	35.1	
yes	8.6	17.6	14.2	15.9	13.6	
YES!	11.3	13.7	10.0	2.4	10.1	
N of Valid	151	131	120	82	484	
N of Miss	7	4	3	6	20	

Table 114: In the past year, have you felt depressed or sad MOST days, even if you felt okay sometimes?

Response	6	8	10	12	Total	
NO!	30.3	34.8	29.2	33.7	31.8	
no	27.0	24.2	24.2	33.7	26.7	
yes	27.6	23.5	32.5	19.3	26.3	
YES!	15.1	17.4	14.2	13.3	15.2	
N of Valid	152	132	120	83	487	
N of Miss	6	3	3	5	17	

Table 115: It is all right to beat up people if they start the fight.

Response	6	8	10	12	Total	
NO!	44.4	22.1	32.5	32.5	33.5	
no	33.3	19.8	25.0	19.3	25.3	
yes	11.1	29.0	20.0	24.1	20.3	
YES!	11.1	29.0	22.5	24.1	20.9	
N of Valid	153	131	120	83	487	
N of Miss	5	4	3	5	17	

Table 116: I think it is okay to take something without asking if you can get away with it.

Response	6	8	10	12	Total	
NO!	78.4	62.9	60.0	72.0	68.6	
no	19.0	31.8	34.2	25.6	27.3	
yes	2.6	5.3	5.8	2.4	4.1	
YES!	0.0	0.0	0.0	0.0	0.0	
N of Valid	153	132	120	82	487	
N of Miss	5	3	3	6	17	

Table 117: Where do you get the most information about living a drug and alcohol free life? Parents/guardians

Response	6	8	10	12	Total
All the time	51.7	52.3	46.7	47.6	49.9
Most	18.1	25.8	22.5	23.2	22.2
Some	16.1	11.4	20.0	15.9	15.7
Very little	14.1	10.6	10.8	13.4	12.2
N of Valid	149	132	120	82	483
N of Miss	9	3	3	6	21

Table 118: Where do you get the most information about living a drug and alcohol free life? Friends

Response	6	8	10	12	Total	
All the time	18.4	14.1	11.7	22.0	16.1	
Most	13.5	15.6	20.0	17.1	16.3	
Some	27.0	34.4	26.7	24.4	28.5	
Very little	41.1	35.9	41.7	36.6	39.1	
N of Valid	141	128	120	82	471	
N of Miss	17	7	3	6	33	

Table 119: Where do you get the most information about living a drug and alcohol free life? Family members

Response	6	8	10	12	Total	
All the time	45.9	42.7	32.5	42.0	41.0	
Most	16.2	32.1	19.2	17.3	21.5	
Some	20.9	12.2	33.3	12.3	20.2	
Very little	16.9	13.0	15.0	28.4	17.3	
N of Valid	148	131	120	81	480	
N of Miss	10	4	3	7	24	

Table 120: Where do you get the most information about living a drug and alcohol free life? School

Response	6	8	10	12	Total	
All the time	66.0	61.8	55.0	59.3	61.0	
Most	20.7	17.6	25.0	21.0	21.0	
Some	7.3	12.2	12.5	14.8	11.2	
Very little	6.0	8.4	7.5	4.9	6.8	
N of Valid	150	131	120	81	482	
N of Miss	8	4	3	7	22	

Table 121: Where do you get the most information about living a drug and alcohol free life? Internet

Response	6	8	10	12	Total	
All the time	21.9	13.0	18.3	23.5	18.8	
Most	15.8	11.5	20.0	16.0	15.7	
Some	26.0	34.4	27.5	29.6	29.3	
Very little	36.3	41.2	34.2	30.9	36.2	
N of Valid	146	131	120	81	478	
N of Miss	12	4	3	7	26	

Table 122: Where do you get the most information about living a drug and alcohol free life? TV

Response	6	8	10	12	Total	
All the time	27.9	12.2	15.8	23.8	19.9	
Most	16.3	17.6	20.8	17.5	18.0	
Some	28.6	27.5	25.0	27.5	27.2	
Very little	27.2	42.7	38.3	31.2	34.9	
N of Valid	147	131	120	80	478	
N of Miss	11	4	3	8	26	

Table 123: Where do you get the most information about living a drug and alcohol free life? Social media

Response	6	8	10	12	Total	
All the time	13.9	13.3	14.2	24.7	15.6	
Most	14.6	10.9	16.7	12.3	13.7	
Some	22.9	28.9	29.2	25.9	26.6	
Very little	48.6	46.9	40.0	37.0	44.0	
N of Valid	144	128	120	81	473	
N of Miss	14	7	3	7	31	

Table 124: How much do you think people risk harming themselves (physically or in other ways) if they: smoked one or more packs of cigarettes per day?

Response	6	8	10	12	Total	
No risk	13.2	6.0	5.8	12.0	9.2	
Slight risk	7.9	9.8	5.8	9.6	8.2	
Moderate risk	17.2	21.1	17.5	20.5	18.9	
Great risk	61.6	63.2	70.8	57.8	63.7	
N of Valid	151	133	120	83	487	
N of Miss	7	2	3	5	17	

Table 125: How much do you think people risk harming themselves (physically or in other ways) if they: try marijuana once or twice?

Response	6	8	10	12	Total	
No risk	15.1	22.9	21.8	35.7	22.5	
Slight risk	24.7	29.0	37.0	28.6	29.6	
Moderate risk	21.2	25.2	19.3	6.0	19.2	
Great risk	39.0	22.9	21.8	29.8	28.7	
N of Valid	146	131	119	84	480	
N of Miss	12	4	4	4	24	

Table 126: How much do you think people risk harming themselves (physically or in other ways) if they: smoke marijuana once or twice a week?

Response	6	8	10	12	Total	
No risk	13.4	13.5	18.5	35.7	18.6	
Slight risk	11.4	17.3	19.3	17.9	16.1	
Moderate risk	26.2	26.3	24.4	11.9	23.3	
Great risk	49.0	42.9	37.8	34.5	42.1	
N of Valid	149	133	119	84	485	
N of Miss	9	2	4	4	19	

Table 127: How much do you think people risk harming themselves (physically or in other ways) if they: take one or two drinks of an alcoholic beverage (beer, wine, liquor) nearly every day?

Response	6	8	10	12	Total	
No risk	16.0	12.0	14.2	19.3	15.0	
Slight risk	18.0	20.3	17.5	19.3	18.7	
Moderate risk	18.7	33.1	29.2	24.1	26.1	
Great risk	47.3	34.6	39.2	37.3	40.1	
N of Valid	150	133	120	83	486	
N of Miss	8	2	3	5	18	

Table 128: How much do you think people risk harming themselves (physically or in other ways) if they: have five or more drinks of an alcoholic beverage once or twice a weekend?

Response	6	8	10	12	Total	
No risk	16.1	7.5	5.8	20.2	11.9	
Slight risk	8.7	12.8	19.2	15.5	13.6	
Moderate risk	18.8	28.6	24.2	23.8	23.7	
Great risk	56.4	51.1	50.8	40.5	50.8	
N of Valid	149	133	120	84	486	
N of Miss	9	2	3	4	18	

Table 129: How much do you think people risk harming themselves (physically or in other ways) if they: use prescription drugs that are not prescribed to them?

Response	6	8	10	12	Total	
No risk	15.4	4.5	5.8	10.7	9.3	
Slight risk	4.7	4.5	3.3	6.0	4.5	
Moderate risk	10.1	18.2	19.2	19.0	16.1	
Great risk	69.8	72.7	71.7	64.3	70.1	
N of Valid	149	132	120	84	485	
N of Miss	9	3	3	4	19	

Table 130: How much do you think people risk harming themselves (physically or in other ways) if they: use non-prescription drugs to get high?

Response	6	8	10	12	Total	
No risk	14.8	4.5	5.8	10.7	9.1	
Slight risk	4.0	3.0	3.3	9.5	4.5	
Moderate risk	11.4	20.5	15.0	14.3	15.3	
Great risk	69.8	72.0	75.8	65.5	71.1	
N of Valid	149	132	120	84	485	
N of Miss	9	3	3	4	19	

Table 131: How much do you think people risk harming themselves (physically or in other ways) if they: use e-cigarettes, e-cigars, or e-hookahs?

Response	6	8	10	12	Total	
No risk	14.1	8.3	10.8	15.5	12.0	
Slight risk	6.7	15.9	15.0	16.7	13.0	
Moderate risk	12.8	25.8	28.3	28.6	22.9	
Great risk	66.4	50.0	45.8	39.3	52.2	
N of Valid	149	132	120	84	485	
N of Miss	9	3	3	4	19	

Table 132: Have you ever used smokeless tobacco (chew, snuff, plug, dipping tobacco, or chewing tobacco)?

Response	6	8	10	12	Total
Never	94.7	87.2	89.9	69.5	87.2
Once or Twice	4.6	6.0	5.0	18.3	7.4
Once in a while but not regularly	0.7	3.0	2.5	7.3	2.9
Regularly in the past	0.0	2.3	2.5	3.7	1.9
Regularly now	0.0	1.5	0.0	1.2	0.6
N of Valid	151	133	119	82	48
N of Miss	7	2	4	6	19

Table 133: How often have you used smokeless tobacco during the past 30 days?

Response	6	8	10	12	Total
Not at all	100.0	96.1	98.3	89.3	96.7
Once or twice	0.0	2.3	8.0	3.6	1.5
Once or twice per week	0.0	0.0	8.0	3.6	0.8
Three to five times per week	0.0	0.0	0.0	1.2	0.2
About once a day	0.0	0.0	0.0	0.0	0.0
More than once a day	0.0	1.6	0.0	2.4	0.8
N of Valid	149	129	120	84	482
N of Miss	9	6	3	4	22

Table 134: Have you ever smoked cigarettes?

Response	6	8	10	12	Total
Never	97.4	82.2	79.0	78.6	85.5
Once or Twice	2.6	11.6	14.3	10.7	9.3
Once in a while but not regularly	0.0	1.6	2.5	2.4	1.4
Regularly in the past	0.0	1.6	2.5	3.6	1.7
Regularly now	0.0	3.1	1.7	4.8	2.1
N of Valid	151	129	119	84	483
N of Miss	7	6	4	4	21

Table 135: How frequently have you smoked cigarettes during the past 30 days?

Response	6	8	10	12	Total
Not at all	100.0	92.4	95.0	89.0	94.9
Less than one cigarette per day	0.0	4.5	2.5	4.9	2.7
One to five cigarettes per day	0.0	1.5	2.5	4.9	1.9
About one-half pack per day	0.0	8.0	0.0	1.2	0.4
About one pack per day	0.0	0.0	0.0	0.0	0.0
About one and one-half packs per day	0.0	8.0	0.0	0.0	0.2
Two packs or more per day	0.0	0.0	0.0	0.0	0.0
N of Valid	152	132	120	82	486
N of Miss	6	3	3	6	1

Table 136: Which statement best describes rules about smoking inside your home or your family cars?

Response	6	8	10	12	Total		
Smoking is not allowed anywhere inside	67.5	57.1	67.5	73.2	65.6		
your home or cars							
Smoking is allowed in some places and at	6.6	12.8	15.8	13.4	11.7		
some times or in some cars							
Smoking is allowed anywhere inside the	2.6	7.5	5.8	6.1	5.3		
home or cars							
There are no rules about smoking inside	0.7	5.3	4.2	0.0	2.7		
the home or cars							
I don't know	22.5	17.3	6.7	7.3	14.6		
N of Valid	151	133	120	82	486		
N of Miss	7	2	3	6	18		

Table 137: Have you ever used e-cigarettes, e-cigars, or e-hookahs (vaping)?

Response	6	8	10	12	Total
Never	92.7	71.5	69.2	56.6	75.0
Once or Twice	6.6	13.8	4.2	7.2	8.1
Once in a while but not regularly	0.0	6.2	10.8	16.9	7.2
Regularly in the past	0.0	6.2	10.0	12.0	6.2
Regularly now	0.7	2.3	5.8	7.2	3.5
N of Valid	151	130	120	83	484
N of Miss	7	5	3	5	20

Table 138: How frequently have you used e-cigarettes, e-cigars, or e-hookahs (vaping)?

Response	6	8	10	12	Total
Not at all	100.0	87.0	80.0	73.5	87.0
Less than 10 puffs per day	0.0	6.9	8.3	10.8	5.8
10 to 50 puffs per day	0.0	2.3	7.5	8.4	3.9
About one-half cartomiser per day	0.0	1.5	3.3	2.4	1.7
About one cartomiser per day	0.0	1.5	0.8	1.2	0.8
About one and one-half cartomisers per	0.0	0.8	0.0	0.0	0.2
day					
Two cartomisers or more per day	0.0	0.0	0.0	3.6	0.6
N of Valid	149	131	120	83	483
N of Miss	9	4	3	5	21

Table 139: During this school year, were you taught in any of your classes about the dangers of tobacco use?

Response	8	10	12	Total
Never 13.2	10.4	11.7	17.1	12.7
Rarely 6.0	9.0	12.5	9.8	9.0
Sometimes 20.5	27.6	26.7	31.7	25.9
Often 27.2	37.3	28.3	22.0	29.4
Almost always 33.1	15.7	20.8	19.5	23.0
N of Valid 151	134	120	82	487
N of Miss	1	3	6	17

Table 140: During the past 12 months, have you participated in any community activities to discourage people your age from using cigarettes, chewing tobacco, snuff, dip or cigars, e-cigarettes, e-cigars, or e-hookahs?

Response	6	8	10	12	Total	
Never	57.7	47.0	50.0	49.4	51.4	
Rarely	16.8	21.6	20.0	16.9	18.9	
Sometimes	12.1	17.9	15.8	13.3	14.8	
Often	6.0	6.7	10.0	8.4	7.6	
Almost always	7.4	6.7	4.2	12.0	7.2	
N of Valid	149	134	120	83	486	
N of Miss	9	1	3	5	18	

Table 141: Think back over the last two weeks. How many times have you had five or more alcoholic drinks in a row?

Response	6	8	10	12	Total
None	99.3	92.5	92.4	84.1	93.2
Once	0.7	3.8	4.2	6.1	3.3
Twice	0.0	2.3	2.5	2.4	1.7
3-5 times	0.0	8.0	8.0	4.9	1.2
6-9 times	0.0	0.0	0.0	1.2	0.2
10 or more times	0.0	8.0	0.0	1.2	0.4
N of Valid	150	133	118	82	483
N of Miss	8	2	5	6	21

Table 142: During the past 30 days, how many times did you ride in a car or other vehicle driven by someone who had been drinking alcohol or using drugs to get high?

Response	6	8	10	12	Total
0 times	90.6	89.5	90.8	90.1	90.3
1 time	4.0	5.3	5.0	4.9	4.8
2 or 3 times	2.0	3.0	2.5	1.2	2.3
4 or 5 times	0.7	0.0	0.0	1.2	0.4
6 or more times	2.7	2.3	1.7	2.5	2
N of Valid	149	133	120	81	
N of Miss	9	2	3	7	

Table 143: During the past 30 days, how many times did you drive a car or other vehicle when you had been drinking alcohol or using drugs to get high?

Response	6	8	10	12	Total	
I did not drive a car in the past 30 days	46.6	45.5	42.5	26.5	41.8	
0 times	52.7	51.5	55.0	68.7	55.7	
1 time	0.7	8.0	0.8	2.4	1.0	
2 or 3 times	0.0	1.5	8.0	0.0	0.6	
4 or 5 times	0.0	0.0	0.8	1.2	0.4	
6 or more times	0.0	8.0	0.0	1.2	0.4	
N of Valid	148	132	120	83	483	
N of Miss	10	3	3	5	21	

Table 144: If you drank alcohol (not just a sip or taste) in the past year, where did you usually drink it?

Response	6	8	10	12	Total
I did not drink alcohol in the past year	96.0	77.9	68.1	64.2	78.8
At my home	0.7	11.5	12.1	7.4	7.5
At someone else's home	0.7	9.2	15.5	23.5	10.5
At an open area like a park, beach, field,	0.7	0.0	0.9	3.7	1.0
back road, woods, or a street corner					
At a sporting event or concert	0.0	0.0	1.7	0.0	0.4
At a restaurant, bar, or a nightclub	2.0	8.0	0.0	0.0	0.8
At an empty building or a construction	0.0	0.0	0.0	0.0	0.0
site					
At a hotel/motel	0.0	0.0	0.9	1.2	0.4
An a car	0.0	0.0	0.0	0.0	0.0
At school	0.0	0.8	0.9	0.0	0.4
N of Valid	149	131	116	81	477
N of Miss	9	4	7	7	27

Table 145: How do you feel about someone your age having one or two drinks of an alcoholic beverage nearly every day?

Response	6	8	10	12	Total	
Neither approve nor disapprove	18.0	26.1	30.0	34.9	26.1	
Somewhat disapprove	4.7	8.2	21.7	21.7	12.7	
Strongly disapprove	70.0	56.7	39.2	36.1	53.0	
Don't know or can't say	7.3	9.0	9.2	7.2	8.2	
N of Valid	150	134	120	83	487	
N of Miss	8	1	3	5	17	

Table 146: On how many occasions have you had alcoholic beverages (beer, wine or hard liquor) to drink in your lifetime - more than just a few sips?

Response	6	8	10	12	Total
0	93.5	73.1	61.3	68.7	75.9
1-2	5.9	12.7	10.9	8.4	9.4
3-5	0.7	6.0	10.9	4.8	5.3
6-9	0.0	2.2	2.5	3.6	1.8
10+	0.0	6.0	14.3	14.5	7.
N of Valid	153	134	119	83	4
N of Miss	5	1	4	5	

Table 147: On how many occasions have you drunk one of more drinks of an alcoholic beverage during the past 30 days?

Response	6	8	10	12	Total
0	99.3	91.8	85.8	88.0	92.0
1-2	0.7	5.2	7.5	6.0	4.5
3-5	0.0	2.2	4.2	4.8	2.
6-9	0.0	0.0	0.0	0.0	
10+	0.0	0.7	2.5	1.2	
N of Valid	153	134	120	83	
N of Miss	5	1	3	5	

Table 148: On how many occasions have you used marijuana (grass, pot) or hashish (hash, hash oil) in your lifetime?

Response	6	8	10	12	Total
0	100.0	88.0	89.2	80.7	90.8
1-2	0.0	5.3	1.7	7.2	3.
3-5	0.0	2.3	8.0	2.4	
6-9	0.0	8.0	8.0	0.0	
10+	0.0	3.8	7.5	9.6	
N of Valid	152	133	120	83	Ī
N of Miss	6	2	3	5	

Table 149: On how many occasions have you used marijuana (grass, pot) or hashish (hash, hash oil) during the past 30 days?

Response	6	8	10	12	Total
0	100.0	95.5	95.0	91.6	96.1
1-2	0.0	0.8	1.7	2.4	1.0
3-5	0.0	8.0	8.0	1.2	0.6
6-9	0.0	0.8	0.0	0.0	0.2
10+	0.0	2.3	2.5	4.8	2.0
N of Valid	153	133	119	83	488
N of Miss	5	2	4	5	16

Table 150: On how many occasions have you used LSD or other psychedelics in your lifetime?

Response	6	8	10	12	Total
0	100.0	99.2	98.3	92.9	98.2
1-2	0.0	0.0	1.7	3.6	1.0
3-5	0.0	8.0	0.0	2.4	0.
6-9	0.0	0.0	0.0	0.0	
10+	0.0	0.0	0.0	1.2	
N of Valid	151	133	119	84	
N of Miss	7	2	4	4	

Table 151: On how many occasions have you used LSD or other psychedelics during the past 30 days?

Response	6	8	10	12	Total
0	100.0	100.0	100.0	97.6	99.6
1-2	0.0	0.0	0.0	1.2	
3-5	0.0	0.0	0.0	1.2	
6-9	0.0	0.0	0.0	0.0	
10+	0.0	0.0	0.0	0.0	
N of Valid	152	134	120	83	
N of Miss	6	1	3	5	

Table 152: On how many occasions have you used cocaine or crack in your lifetime?

Response	6	8	10	12	Total
0	100.0	99.3	100.0	95.2	99.0
1-2	0.0	0.7	0.0	4.8	1.0
3-5	0.0	0.0	0.0	0.0	0.0
6-9	0.0	0.0	0.0	0.0	0.0
10+	0.0	0.0	0.0	0.0	(
N of Valid	153	134	120	84	
N of Miss	5	1	3	4	

Table 153: On how many occasions have you used cocaine or crack during the past 30 days?

Response	6	8	10	12	Total
0	100.0	99.3	100.0	100.0	99.8
1-2	0.0	0.7	0.0	0.0	
3-5	0.0	0.0	0.0	0.0	
6-9	0.0	0.0	0.0	0.0	
10+	0.0	0.0	0.0	0.0	
N of Valid	152	134	119	84	
N of Miss	6	1	4	4	

Table 154: On how many occasions have you sniffed glue, breathed the contents of an aerosol spray can, or inhaled other gases or sprays, in order to get high in your lifetime?

Response	6	8	10	12	Total
0	98.0	94.8	94.2	100.0	96.5
1-2	1.3	3.0	4.2	0.0	2.3
3-5	0.7	0.7	0.0	0.0	0.4
6-9	0.0	0.7	0.0	0.0	0.2
10+	0.0	0.7	1.7	0.0	0
N of Valid	151	134	120	83	
N of Miss	7	1	3	5	

Table 155: On how many occasions have you sniffed glue, breathed the contents of an aerosol spray can, or inhaled other gases or sprays, in order to get high during the past 30 days?

Response	6	8	10	12	Total
0	98.0	96.3	97.5	100.0	97.7
1-2	0.7	2.2	1.7	0.0	
3-5	0.7	0.7	0.8	0.0	
6-9	0.0	0.0	0.0	0.0	
10+	0.7	0.7	0.0	0.0	
N of Valid	151	134	120	82	
N of Miss	7	1	3	6	

Table 156: On how many occasions have you used Pegaramide (peg, Peggy, etc.) in your lifetime?

Response	6	8	10	12	Total
0	100.0	100.0	100.0	100.0	100.0
1-2	0.0	0.0	0.0	0.0	0.0
3-5	0.0	0.0	0.0	0.0	0.0
6-9	0.0	0.0	0.0	0.0	0.0
10+	0.0	0.0	0.0	0.0	0.0
N of Valid	153	134	120	84	491
N of Miss	5	1	3	4	13

Table 157: On how many occasions have you used Pegaramide (peg, Peggy, etc.) during the past 30 days?

Response	6	8	10	12	Total
0	100.0	100.0	100.0	100.0	100.0
1-2	0.0	0.0	0.0	0.0	0.0
3-5	0.0	0.0	0.0	0.0	0.0
6-9	0.0	0.0	0.0	0.0	0.0
10+	0.0	0.0	0.0	0.0	0.0
N of Valid	152	133	120	84	489
N of Miss	6	2	3	4	15

Table 158: On how many occasions have you used synthetic marijuana (K2, spice) in your lifetime?

Response	6	8	10	12	Total
0	99.3	99.3	99.2	96.4	98.8
1-2	0.7	0.7	0.8	2.4	1.0
3-5	0.0	0.0	0.0	1.2	0
6-9	0.0	0.0	0.0	0.0	
10+	0.0	0.0	0.0	0.0	
N of Valid	152	134	120	84	
N of Miss	6	1	3	4	

Table 159: On how many occasions have you used synthetic marijuana (K2, spice) during the past 30 days?

Response	6	8	10	12	Total
0	100.0	100.0	100.0	98.8	99.8
1-2	0.0	0.0	0.0	0.0	0.0
3-5	0.0	0.0	0.0	1.2	0
6-9	0.0	0.0	0.0	0.0	
10+	0.0	0.0	0.0	0.0	
N of Valid	152	133	120	84	
N of Miss	6	2	3	4	

Table 160: On how many occasions have you used methamphetamines (meth, speed, crank, crystal meth) in your lifetime?

Response	6	8	10	12	Total
0	100.0	100.0	100.0	98.8	99.8
1-2	0.0	0.0	0.0	1.2	0.2
3-5	0.0	0.0	0.0	0.0	c
6-9	0.0	0.0	0.0	0.0	
10+	0.0	0.0	0.0	0.0	
N of Valid	152	134	120	84	
N of Miss	6	1	3	4	

Table 161: On how many occasions have you used methamphetamines (meth, speed, crank, crystal meth) in the past 30 days?

Response	6	8	10	12	Total	
0	100.0	100.0	100.0	100.0	100.0	
1-2	0.0	0.0	0.0	0.0	0.0	
3-5	0.0	0.0	0.0	0.0	0.0	
6-9	0.0	0.0	0.0	0.0	0.0	
10+	0.0	0.0	0.0	0.0	0.0	
N of Valid	152	132	120	84	488	
N of Miss	6	3	3	4	16	

Table 162: On how many occasions have you used other chemical products (bath salts, plant food, etc.) in your lifetime?

Response	6	8	10	12	Total
0	98.0	99.3	100.0	100.0	99.2
1-2	1.4	0.7	0.0	0.0	C
3-5	0.0	0.0	0.0	0.0	
6-9	0.0	0.0	0.0	0.0	
10+	0.7	0.0	0.0	0.0	
N of Valid	148	134	120	84	1
N of Miss	10	1	3	4	

Table 163: On how many occasions have you used other chemical products (bath salts, plant food, etc.) during the past 30 days?

Response	6	8	10	12	Total
0	98.7	100.0	100.0	100.0	99.6
1-2	0.7	0.0	0.0	0.0	0
3-5	0.0	0.0	0.0	0.0	
6-9	0.0	0.0	0.0	0.0	
10+	0.7	0.0	0.0	0.0	
N of Valid	150	134	120	84	
N of Miss	8	1	3	4	

Table 164: On how many occasions have you used heroin or other opiates in your lifetime?

Response	6	8	10	12	Total
0	100.0	99.2	97.5	98.8	99.0
1-2	0.0	8.0	2.5	0.0	0.8
3-5	0.0	0.0	0.0	0.0	0.0
6-9	0.0	0.0	0.0	1.2	0
10+	0.0	0.0	0.0	0.0	
N of Valid	150	133	120	84	
N of Miss	8	2	3	4	

Table 165: On how many occasions have you used heroin or other opiates during the past 30 days?

Response	6	8	10	12	Total
0	100.0	100.0	100.0	98.8	99.8
1-2	0.0	0.0	0.0	0.0	0.0
3-5	0.0	0.0	0.0	1.2	0.2
6-9	0.0	0.0	0.0	0.0	0
10+	0.0	0.0	0.0	0.0	
N of Valid	149	133	116	80	Γ
N of Miss	9	2	7	8	l

Table 166: On how many occasions have you used MDMA ('X', 'E', or ecstasy) in your lifetime?

Response	6	8	10	12	Total
0	100.0	99.3	99.2	96.4	99.0
1-2	0.0	0.0	0.0	2.4	0.
3-5	0.0	0.0	8.0	1.2	
6-9	0.0	0.0	0.0	0.0	
10+	0.0	0.7	0.0	0.0	
N of Valid	151	134	119	83	
N of Miss	7	1	4	5	

Table 167: On how many occasions have you used MDMA ('X', 'E', or ecstasy) during the past 30 days?

Response	6	8	10	12	Total
0	99.3	99.3	100.0	100.0	99.6
1-2	0.7	0.0	0.0	0.0	0.2
3-5	0.0	0.0	0.0	0.0	0.0
6-9	0.0	0.0	0.0	0.0	0.0
10+	0.0	0.7	0.0	0.0	0.2
N of Valid	148	134	120	83	485
N of Miss	10	1	3	5	19

Table 168: On how many occasions have you taken prescription drugs (such as Valium, Xanax, Ritalin, Adderall, OxyContin, Tramadol, or sleeping pills) not prescribed to you in your lifetime?

Response	6	8	10	12	Total
0	96.7	95.5	94.2	95.2	95.5
1-2	1.3	1.5	8.0	0.0	1.
3-5	0.0	1.5	2.5	2.4	
6-9	0.7	0.0	1.7	0.0	
10+	1.3	1.5	8.0	2.4	
N of Valid	152	134	120	84	
N of Miss	6	1	3	4	

Table 169: On how many occasions have you taken prescription drugs (such as Valium, Xanax, Ritalin, Adderall, OxyContin, Tramadol, or sleeping pills) not prescribed to you during the past 30 days?

Response	6	8	10	12	Total
0	98.7	98.5	98.3	97.6	98.4
1-2	0.7	0.0	1.7	1.2	0
3-5	0.7	0.7	0.0	0.0	
6-9	0.0	0.0	0.0	1.2	
10+	0.0	0.7	0.0	0.0	
N of Valid	152	134	120	84	
N of Miss	6	1	3	4	

Table 170: On how many occasions have you taken non-prescription medicines such as diet pills (for example, Dietac, Dexatrim or Prolamine), stay-awake pills (for example No-Doz, Vivarin, or Wake), or cough or cold medicines (robos, DXM, etc.) to get high in your lifetime?

Response	6	8	10	12	Total
0	98.7	98.5	97.5	95.2	97.8
1-2	0.7	0.7	8.0	2.4	1.0
3-5	0.7	0.0	8.0	2.4	0.8
6-9	0.0	0.0	8.0	0.0	0.2
10+	0.0	0.7	0.0	0.0	0.2
N of Valid	151	134	120	84	489
N of Miss	7	1	3	4	1

Table 171: On how many occasions have you taken non-prescription medicines such as diet pills (for example, Dietac, Dexatrim or Prolamine), stay-awake pills (for example No-Doz, Vivarin, or Wake), or cough or cold medicines (robos, DXM, etc.) to get high during the past 30 days?

Response	6	8	10	12	Total
0	98.0	98.5	98.3	100.0	98.6
1-2	2.0	0.8	0.8	0.0	1
3-5	0.0	0.0	0.8	0.0	
6-9	0.0	8.0	0.0	0.0	
10+	0.0	0.0	0.0	0.0	
N of Valid	152	133	120	84	
N of Miss	6	2	3	4	

Table 172: On how many occasions have you been drunk or very high from drinking alcoholic beverages during the past 30 days?

Response	6	8	10	12	Total
0	100.0	94.7	90.8	90.5	94.7
1-2	0.0	8.0	5.8	6.0	
3-5	0.0	2.3	2.5	2.4	
6-9	0.0	8.0	0.0	0.0	I
10+	0.0	1.5	0.8	1.2	
N of Valid	152	132	120	84	
N of Miss	6	3	3	4	

Table 173: On how many occasions have you drunk flavored alcoholic beverages, sometimes called 'alcopops' (like Mike's Hard Lemonade, Smirnoff Ice, Bacardi Breezers, etc.) in your lifetime?

Response	6	8	10	12	Total
0	98.0	91.0	81.7	77.4	88.5
1-2	2.0	3.0	6.7	7.1	4.3
3-5	0.0	1.5	3.3	4.8	2
6-9	0.0	8.0	3.3	3.6	
10+	0.0	3.8	5.0	7.1	
N of Valid	151	133	120	84	
N of Miss	7	2	3	4	

Table 174: On how many occasions have you drunk flavored alcoholic beverages, sometimes called 'alcopops' (like Mike's Hard Lemonade, Smirnoff Ice, Bacardi Breezers, etc.) during the past 30 days?

Response	6	8	10	12	Total
0	100.0	94.7	94.1	90.5	95.5
1-2	0.0	2.3	4.2	6.0	2.
3-5	0.0	1.5	8.0	2.4	
6-9	0.0	0.8	0.0	1.2	
10+	0.0	0.8	0.8	0.0	
N of Valid	151	132	119	84	ĺ
N of Miss	7	3	4	4	

Table 175: If you smoked cigarettes (not just a puff or drag) in the past year, how did you usually get them?

Response	6	8	10	12	Total
I did not smoke cigarettes in the past year	96.6	84.8	91.6	82.7	89.7
I bought them myself with a fake ID	0.0	0.0	0.0	0.0	0.0
I bought them myself without a fake ID	0.0	8.0	0.0	0.0	0.2
I got them from someone I know age 18	0.7	1.5	4.2	8.6	3.1
or older					
I got them from someone I know under	0.0	3.8	8.0	1.2	1.5
age 18					
I got them from my brother or sister	0.0	0.0	0.0	0.0	0.0
I got them from home with my parents'	0.0	1.5	0.0	1.2	0.6
permission					
I got them from home without my par-	0.7	1.5	0.0	0.0	0.6
ents' permission					
I got them from another relative	0.0	8.0	0.0	1.2	0.4
A stranger bought them for me	0.7	0.0	0.0	0.0	0.2
I took them from a store or shop	0.0	0.0	0.0	0.0	0.0
Other	1.4	5.3	3.4	4.9	3.6
N of Valid	145	132	119	81	477
N of Miss	13	3	4	7	27

Table 176: If you used e-cigarettes, e-cigars, or e-hookahs (not just a puff or drag) in the past year, how did you usually get them? - I did not use e-cigarettes, e-cigars, or e-hookahs in the past year

Response	6	8	10	12	Total	
No	2.8	17.2	25.4	32.5	17.4	
Yes	97.2	82.8	74.6	67.5	82.6	
N of Valid	145	128	118	80	471	
N of Miss	0	0	0	0	0	

Table 177: If you used e-cigarettes, e-cigars, or e-hookahs (not just a puff or drag) in the past year, how did you usually get them? - I bought them in a store such as a convenience store, supermarket, discount store, or gas station

Response	6	8	10	12	Total
No	100.0	100.0	100.0	95.0	99.2
Yes	0.0	0.0	0.0	5.0	0.8
N of Valid	145	128	118	80	471
N of Miss	0	0	0	0	0

Table 178: If you used e-cigarettes, e-cigars, or e-hookahs (not just a puff or drag) in the past year, how did you usually get them? - I got them on the Internet

Response	6	8	10	12	Total	
No	99.3	99.2	98.3	97.5	98.7	
Yes	0.7	0.8	1.7	2.5	1.3	
N of Valid	145	128	118	80	471	
N of Miss	0	0	0	0	0	

Table 179: If you used e-cigarettes, e-cigars, or e-hookahs (not just a puff or drag) in the past year, how did you usually get them? - I got them at a store that sells electronic cigarettes, such as a "vape shop"

Response	6	8	10	12	Total
No	100.0	99.2	100.0	96.2	99.2
Yes	0.0	8.0	0.0	3.8	0.8
N of Valid	145	128	118	80	471
N of Miss	0	0	0	0	0

Table 180: If you used e-cigarettes, e-cigars, or e-hookahs (not just a puff or drag) in the past year, how did you usually get them? - I got them from a family member

Response	6	8	10	12	Total
No	100.0	96.1	94.1	97.5	97.0
Yes	0.0	3.9	5.9	2.5	3.0
N of Valid	145	128	118	80	471
N of Miss	0	0	0	0	0

Table 181: If you used e-cigarettes, e-cigars, or e-hookahs (not just a puff or drag) in the past year, how did you usually get them? - I got them from a friend

Response	6	8	10	12	Total	
No	98.6	89.1	78.0	82.5	88.1	
Yes	1.4	10.9	22.0	17.5	11.9	
N of Valid	145	128	118	80	471	
N of Miss	0	0	0	0	0	

Table 182: If you used e-cigarettes, e-cigars, or e-hookahs (not just a puff or drag) in the past year, how did you usually get them? - A stranger got them for me

Response	6	8	10	12	Total	
No	100.0	100.0	99.2	96.2	99.2	
Yes	0.0	0.0	0.8	3.8	0.8	
N of Valid	145	128	118	80	471	
N of Miss	0	0	0	0	0	

Table 183: If you used e-cigarettes, e-cigars, or e-hookahs (not just a puff or drag) in the past year, how did you usually get them? - I took them from a store or shop

Response	6	8	10	12	Total	
No	100.0	100.0	100.0	100.0	100.0	
Yes	0.0	0.0	0.0	0.0	0.0	
N of Valid	145	128	118	80	471	
N of Miss	0	0	0	0	0	

Table 184: If you used e-cigarettes, e-cigars, or e-hookahs (not just a puff or drag) in the past year, how did you usually get them? - I got them some other way

Response	6	8	10	12	Total
No	99.3	96.9	96.6	96.2	97.5
Yes	0.7	3.1	3.4	3.8	2.5
N of Valid	145	128	118	80	471
N of Miss	0	0	0	0	0

Table 185: If you used marijuana (grass, pot) (not just a puff or drag) in the past year, how did you usually get it? - I did not use marijuana (grass, pot) in the past year

Response	6	8	10	12	Total
No	2.0	9.3	10.9	18.8	9.1
Yes	98.0	90.7	89.1	81.2	90.9
N of Valid	147	129	119	80	475
N of Miss	0	0	0	0	0

Table 186: If you used marijuana (grass, pot) (not just a puff or drag) in the past year, how did you usually get it? - I bought it myself

Response	6	8	10	12	Total
No	100.0	98.4	95.0	88.8	96.4
Yes	0.0	1.6	5.0	11.2	3.6
N of Valid	147	129	119	80	475
N of Miss	0	0	0	0	0

Table 187: If you used marijuana (grass, pot) (not just a puff or drag) in the past year, how did you usually get it? - I got it from someone at school

Response	6	8	10	12	Total	
No	99.3	98.4	100.0	98.8	99.2	
Yes	0.7	1.6	0.0	1.2	0.8	
N of Valid	147	129	119	80	475	
N of Miss	0	0	0	0	0	

Table 188: If you used marijuana (grass, pot) (not just a puff or drag) in the past year, how did you usually get it? - I got it from someone with a medical marijuana card

Response	6	8	10	12	Total
No	100.0	98.4	100.0	100.0	99.6
Yes	0.0	1.6	0.0	0.0	0.4
N of Valid	147	129	119	80	475
N of Miss	0	0	0	0	0

Table 189: If you used marijuana (grass, pot) (not just a puff or drag) in the past year, how did you usually get it? - I got it from my brother or sister

Response	6	8	10	12	Total
No	99.3	99.2	97.5	98.8	98.7
Yes	0.7	8.0	2.5	1.2	1.3
N of Valid	147	129	119	80	475
N of Miss	0	0	0	0	0

Table 190: If you used marijuana (grass, pot) (not just a puff or drag) in the past year, how did you usually get it? - I got it from another relative

Response	6	8	10	12	Total	
No	100.0	97.7	95.8	100.0	98.3	
Yes	0.0	2.3	4.2	0.0	1.7	
N of Valid	147	129	119	80	475	
N of Miss	0	0	0	0	0	

Table 191: If you used marijuana (grass, pot) (not just a puff or drag) in the past year, how did you usually get it? - Other

Response	6	8	10	12	Total
No	99.3	98.4	95.0	92.5	96.8
Yes	0.7	1.6	5.0	7.5	3.2
N of Valid	147	129	119	80	475
N of Miss	0	0	0	0	0

Table 192: If you drank alcohol (not just a sip or taste) in the past year, how did you usually get it?

Response	6	8	10	12	Total
I did not drink alcohol in the past year	96.6	80.6	68.3	64.2	79.7
I bought it myself with a fake ID	0.0	0.0	0.8	0.0	0.2
I bought it myself without a fake ID	0.0	0.0	0.0	0.0	0.0
I got it from someone I know age 21 or	1.3	2.3	7.5	21.0	6.5
older					
I got it from someone I know under age $$	0.0	1.6	3.3	4.9	2.1
21					
I got it from my brother or sister	0.7	1.6	8.0	0.0	0.8
I got it from home with my parents' per-	0.7	7.0	6.7	1.2	4.0
mission					
I got it from home without my parents'	0.0	3.1	3.3	2.5	2.1
permission					
I got it from another relative	0.0	0.0	4.2	0.0	1.0
A stranger bought it for me	0.0	0.0	0.0	0.0	0.0
I took it from a store or shop	0.0	0.0	0.0	0.0	0.0
Other	0.7	3.9	5.0	6.2	3.5
N of Valid	149	129	120	81	479
N of Miss	9	6	3	7	25

Table 193: If you used prescription drugs or over the counter drugs without a doctor telling you to use it or for the purpose of getting high, where did you get these drugs? - Did not use

Response	6	8	10	12	Total
No	0.7	2.4	4.2	3.8	2.6
Yes	99.3	97.6	95.8	96.2	97.4
N of Valid	144	127	119	79	469
N of Miss	0	0	0	0	0

Table 194: If you used prescription drugs or over the counter drugs without a doctor telling you to use it or for the purpose of getting high, where did you get these drugs? - Bought or took from store or shop

Response	6	8	10	12	Total
No	100.0	100.0	99.2	97.5	99.4
Yes	0.0	0.0	0.8	2.5	0.6
N of Valid	144	127	119	79	469
N of Miss	0	0	0	0	0

Table 195: If you used prescription drugs or over the counter drugs without a doctor telling you to use it or for the purpose of getting high, where did you get these drugs? Got from parents with permission

Response	6	8	10	12	Total
No	100.0	97.6	99.2	100.0	99.1
Yes	0.0	2.4	8.0	0.0	0.9
N of Valid	144	127	119	79	469
N of Miss	0	0	0	0	0

Table 196: If you used prescription drugs or over the counter drugs without a doctor telling you to use it or for the purpose of getting high, where did you get these drugs? Got from home without permission

Response	6	8	10	12	Total	
No	100.0	100.0	100.0	100.0	100.0	
Yes	0.0	0.0	0.0	0.0	0.0	
N of Valid	144	127	119	79	469	
N of Miss	0	0	0	0	0	

Table 197: If you used prescription drugs or over the counter drugs without a doctor telling you to use it or for the purpose of getting high, where did you get these drugs? Got from relative with permission

Response	6	8	10	12	Total	
No	100.0	99.2	100.0	100.0	99.8	
Yes	0.0	0.8	0.0	0.0	0.2	
N of Valid	144	127	119	79	469	
N of Miss	0	0	0	0	0	

Table 198: If you used prescription drugs or over the counter drugs without a doctor telling you to use it or for the purpose of getting high, where did you get these drugs?
Got from relative without permission

Response	6	8	10	12	Total
No	100.0	99.2	100.0	100.0	99.8
Yes	0.0	8.0	0.0	0.0	0.2
N of Valid	144	127	119	79	469
N of Miss	0	0	0	0	0

Table 199: If you used prescription drugs or over the counter drugs without a doctor telling you to use it or for the purpose of getting high, where did you get these drugs? Got from friend's home with permission

Response	6	8	10	12	Total	
No	100.0	99.2	100.0	100.0	99.8	
Yes	0.0	8.0	0.0	0.0	0.2	
N of Valid	144	127	119	79	469	
N of Miss	0	0	0	0	0	

Table 200: If you used prescription drugs or over the counter drugs without a doctor telling you to use it or for the purpose of getting high, where did you get these drugs? Got from friend's home without permission

Response	6	8	10	12	Total	
No	99.3	100.0	100.0	100.0	99.8	
Yes	0.7	0.0	0.0	0.0	0.2	
N of Valid	144	127	119	79	469	
N of Miss	0	0	0	0	0	

Table 201: If you used prescription drugs or over the counter drugs without a doctor telling you to use it or for the purpose of getting high, where did you get these drugs?
Got from friend at school

Response	6	8	10	12	Total	
No	100.0	100.0	100.0	100.0	100.0	
Yes	0.0	0.0	0.0	0.0	0.0	
N of Valid	144	127	119	79	469	
N of Miss	0	0	0	0	0	

Table 202: If you used prescription drugs or over the counter drugs without a doctor telling you to use it or for the purpose of getting high, where did you get these drugs? Got from friend at party

Response	6	8	10	12	Total
No	99.3	100.0	99.2	98.7	99.4
Yes	0.7	0.0	8.0	1.3	0.6
N of Valid	144	127	119	79	469
N of Miss	0	0	0	0	0

Table 203: If you used prescription drugs or over the counter drugs without a doctor telling you to use it or for the purpose of getting high, where did you get these drugs? - Got from friend, elsewhere

Response	6	8	10	12	Total	
No	100.0	99.2	97.5	98.7	98.9	
Yes	0.0	0.8	2.5	1.3	1.1	
N of Valid	144	127	119	79	469	
N of Miss	0	0	0	0	0	

Table 204: If you used prescription drugs or over the counter drugs without a doctor telling you to use it or for the purpose of getting high, where did you get these drugs?
Got from internet sale

Response	6	8	10	12	Total	
No	100.0	100.0	99.2	100.0	99.8	
Yes	0.0	0.0	0.8	0.0	0.2	
N of Valid	144	127	119	79	469	
N of Miss	0	0	0	0	0	

Table 205: During the last month, about how many marijuana cigarettes, or the equivalent, did you smoke a day, on the average?

Response	6	8	10	12	Total
None	100.0	92.5	92.3	91.5	94.5
Less than 1 a day	0.0	3.0	5.1	2.4	2.5
1 a day	0.0	1.5	0.0	1.2	0.6
2-3 a day	0.0	1.5	0.0	2.4	0.8
4-6 a day	0.0	8.0	2.6	1.2	1.0
7-10 a day	0.0	8.0	0.0	0.0	0.2
11 or more a day	0.0	0.0	0.0	1.2	0.2
N of Valid	145	133	117	82	477
N of Miss	13	2	6	6	27

Table 206: How wrong do your friends feel it would be for YOU to: have one or two drinks of an alcoholic beverage nearly every day?

Response	6	8	10	12	Total			
Very wrong 85	5.4	58.6	45.8	56.6	63.4			
Wrong	9.3	17.3	29.2	15.7	17.5			
A little bit wrong	4.0	14.3	14.2	15.7	11.3			
Not at all wrong	1.3	9.8	10.8	12.0	7.8			
N of Valid 1	151	133	120	83	487			
N of Miss	7	2	3	5	17			

Table 207: How wrong do your friends feel it would be for YOU to: smoke tobacco?

Response	8	10	12	Total
Very wrong 90.0	68.4	64.2	61.0	72.8
Wrong 5.3	15.0	20.0	18.3	13.8
A little bit wrong 4.0	8.3	10.0	11.0	7.8
Not at all wrong 0.7	8.3	5.8	9.8	5.6
N of Valid 150	133	120	82	485
N of Miss	2	3	6	19

Table 208: How wrong do your friends feel it would be for YOU to: smoke marijuana?

Response	6	8	10	12	Total
Very wrong	93.3	70.7	62.5	55.4	73.0
Wrong	3.4	12.8	14.2	16.9	10.9
A little bit wrong	2.0	6.0	14.2	13.3	8.0
Not at all wrong	1.3	10.5	9.2	14.5	8.0
N of Valid	149	133	120	83	48
N of Miss	9	2	3	5	19

Table 209: How wrong do your friends feel it would be for YOU to: use prescription drugs not prescribed to you?

Response	6	8	10	12	Total
Very wrong	89.3	80.5	80.0	74.7	82.1
Wrong	5.4	14.3	10.8	14.5	10
A little bit wrong	3.4	3.0	6.7	6.0	
Not at all wrong	2.0	2.3	2.5	4.8	
N of Valid	149	133	120	83	
N of Miss	9	2	3	5	

Table 210: How wrong would most adults (over 21) in your neighborhood think it is for kids your age: to use marijuana?

Response	6	8	10	12	Total
Very wrong	92.1	76.5	64.2	67.5	76.7
Wrong	6.6	9.1	18.3	18.1	12.1
A little bit wrong	0.7	10.6	10.8	9.6	7.4
Not at all wrong	0.7	3.8	6.7	4.8	3.7
N of Valid	151	132	120	83	486
N of Miss	7	3	3	5	18

Table 211: How wrong would most adults (over 21) in your neighborhood think it is for kids your age: to drink alcohol?

Response	6	8	10	12	Total
Very wrong	86.6	67.4	54.6	66.3	70.0
Wrong	10.1	15.9	26.1	18.1	17.0
A little bit wrong	2.7	10.6	11.8	10.8	8.5
Not at all wrong	0.7	6.1	7.6	4.8	4.6
N of Valid	149	132	119	83	483
N of Miss	9	3	4	5	21

Table 212: How wrong would most adults (over 21) in your neighborhood think it is for kids your age: to smoke cigarettes?

Response	6	8	10	12	Total	
Very wrong	89.9	73.5	64.7	68.7	75.5	
Wrong	8.1	11.4	19.3	18.1	13.5	
A little bit wrong	1.4	10.6	8.4	8.4	6.8	
Not at all wrong	0.7	4.5	7.6	4.8	4.1	
N of Valid	148	132	119	83	482	
N of Miss	10	3	4	5	22	

Table 213: How much do each of the following statements describe your neighborhood? crime and/or drug selling

Response	6	8	10	12	Total	
NO!	83.3	67.9	62.5	72.3	72.1	
no	10.0	14.5	19.2	13.3	14.0	
yes	4.7	13.0	12.5	8.4	9.5	
YES!	2.0	4.6	5.8	6.0	4.3	
N of Valid	150	131	120	83	484	
N of Miss	8	4	3	5	20	

Table 214: How much do each of the following statements describe your neighborhood? fights

Response	6	8	10	12	Total
NO!	72.8	61.1	65.8	75.9	68.4
no	17.7	25.2	23.3	14.5	20.6
yes	8.2	12.2	6.7	8.4	8.9
YES!	1.4	1.5	4.2	1.2	2.1
N of Valid	147	131	120	83	481
N of Miss	11	4	3	5	23

Table 215: How much do each of the following statements describe your neighborhood? lots of empty or abandoned buildings

Response	6	8	10	12	Total		
NO!	69.6	59.1	61.7	75.9	65.8		
no	15.5	25.8	22.5	15.7	20.1		
yes	10.8	12.1	12.5	6.0	10.8		
YES!	4.1	3.0	3.3	2.4	3.3		
N of Valid	148	132	120	83	483		
N of Miss	10	3	3	5	21		

Table 216: How much do each of the following statements describe your neighborhood? lots of graffiti

Response	6	8	10	12	Total	
NO!	79.9	73.5	80.7	79.5	78.2	
no	17.4	23.5	16.0	19.3	19.0	
yes	1.4	1.5	1.7	1.2	1.5	
YES!	1.4	1.5	1.7	0.0	1.3	
N of Valid	144	132	119	83	478	
N of Miss	14	3	4	5	26	

Table 217: I feel safe in my neighborhood.

Response	6	8	10	12	Total
NO!	4.1	5.4	10.1	8.5	6.7
no	6.1	7.7	5.9	8.5	6.9
yes	32.7	40.0	42.0	31.7	36.8
YES!	57.1	46.9	42.0	51.2	49.6
N of Valid	147	130	119	82	478
N of Miss	11	5	4	6	26

Table 218: If a kid smoked marijuana in your neighborhood would he or she be caught by the police?

Response	6	8	10	12	Total	
NO!	12.0	18.2	37.5	35.4	24.0	
no	21.3	39.4	35.8	34.1	32.0	
yes	36.0	25.8	19.2	14.6	25.4	
YES!	30.7	16.7	7.5	15.9	18.6	
N of Valid	150	132	120	82	484	
N of Miss	8	3	3	6	20	

Table 219: If a kid drank some beer, wine or hard liquor (for example, vodka, whiskey, or gin) in your neighborhood would he or she be caught by the police?

Response	6	8	10	12	Total	
NO!	12.1	23.5	40.8	40.2	27.1	
no	30.9	42.4	40.0	31.7	36.4	
yes	35.6	22.7	13.3	13.4	22.8	
YES!	21.5	11.4	5.8	14.6	13.7	
N of Valid	149	132	120	82	483	
N of Miss	9	3	3	6	21	

Table 220: If a kid carried a handgun in your neighborhood would he or she be caught by the police?

Response	6	8	10	12	Total	
NO!	11.0	22.1	35.3	29.3	23.3	
no	19.3	35.1	34.5	25.6	28.5	
yes	38.6	21.4	16.0	26.8	26.2	
YES!	31.0	21.4	14.3	18.3	22.0	
N of Valid	145	131	119	82	477	
N of Miss	13	4	4	6	27	

Table 221: If you wanted to get some cigarettes, how easy would it be for you to get some?

Response	6	8	10	12	Total	
Very hard	81.1	60.2	40.0	44.4	58.9	
Sort of hard	8.8	15.0	18.3	14.8	13.9	
Sort of easy	5.4	13.5	21.7	14.8	13.3	
Very easy	4.7	11.3	20.0	25.9	13.9	
N of Valid	148	133	120	81	482	
N of Miss	10	2	3	7	22	

Table 222: If you wanted to get some beer, wine or hard liquor (for example, vodka, whiskey, or gin), how easy would it be for you to get some?

Response	6	8	10	12	Total	
Very hard	80.4	49.6	36.1	44.4	54.9	
Sort of hard	10.1	20.3	16.8	13.6	15.2	
Sort of easy	5.4	16.5	17.6	17.3	13.5	
Very easy	4.1	13.5	29.4	24.7	16.4	
N of Valid	148	133	119	81	481	
N of Miss	10	2	4	7	23	

Table 223: If you wanted to get a drug like cocaine, LSD, or amphetamines, how easy would it be for you to get some?

Response	6	8	10	12	Total
Very hard	92.5	84.0	70.8	63.0	79.7
Sort of hard	4.1	6.9	16.7	17.3	10.3
Sort of easy	0.7	7.6	9.2	8.6	6.1
Very easy	2.7	1.5	3.3	11.1	4.0
N of Valid	146	131	120	81	47
N of Miss	12	4	3	7	:

Table 224: If you wanted to get a handgun, how easy would it be for you to get one?

Response	6	8	10	12	Total	
Very hard	70.9	54.9	55.5	50.6	59.3	
Sort of hard	11.5	17.3	12.6	17.3	14.3	
Sort of easy	9.5	13.5	11.8	13.6	11.9	
Very easy	8.1	14.3	20.2	18.5	14.6	
N of Valid	148	133	119	81	481	
N of Miss	10	2	4	7	23	

Table 225: If you wanted to get some marijuana, how easy would it be for you to get some?

Response	6	8	10	12	Total	
Very hard	89.0	69.7	51.3	51.9	67.9	
Sort of hard	6.9	12.1	12.6	3.7	9.2	
Sort of easy	2.1	8.3	16.0	17.3	9.9	
Very easy	2.1	9.8	20.2	27.2	13.0	
N of Valid	145	132	119	81	477	
N of Miss	13	3	4	7	27	

Table 226: If you wanted to get prescription drugs for the purpose of getting high, how easy would it be for you to get some?

Response	6	8	10	12	Total
Very hard	86.4	68.4	55.0	56.8	68.6
Sort of hard	6.1	15.0	12.5	9.9	10.8
Sort of easy	2.7	9.8	14.2	17.3	10.0
Very easy	4.8	6.8	18.3	16.0	10.6
N of Valid	147	133	120	81	481
N of Miss	11	2	3	7	23

Table 227: If you wanted to get synthetic marijuana such as K2 or chemical products such as bath salts to get high, how easy would it be for you to get some?

Response	6	8	10	12	Total
Very hard	91.2	82.7	70.0	65.4	79.3
Sort of hard	5.4	11.3	13.3	14.8	10.6
Sort of easy	2.0	4.5	11.7	8.6	6.2
Very easy	1.4	1.5	5.0	11.1	3.9
N of Valid	148	133	120	81	482
N of Miss	10	2	3	7	22

Table 228: If you wanted to get steroids to use or to enhance athletic performance, how easy would it be for you to get some?

Response	6	8	10	12	Total
Very hard	88.5	84.1	69.2	65.4	78.6
Sort of hard	6.1	12.1	15.0	16.0	11.6
Sort of easy	2.7	3.0	10.8	9.9	6.0
Very easy	2.7	8.0	5.0	8.6	3.7
N of Valid	148	132	120	81	481
N of Miss	10	3	3	7	23

Table 229: If you wanted to get e-cigarettes, e-cigars, or e-hookahs, how easy would it be for you to get some?

Response	6	8	10	12	Total
Very hard	85.1	65.9	42.5	49.4	63.2
Sort of hard	7.4	9.8	7.5	2.5	7.3
Sort of easy	4.1	9.1	15.0	17.3	10.4
Very easy	3.4	15.2	35.0	30.9	19.1
N of Valid	148	132	120	81	481
N of Miss	10	3	3	7	23

Table 230: During the past 12 months, have you participated in any alcohol prevention programs or seen any alcohol prevention messages in your school or community? Yes, a school-based program focused on preventing underage drinking and/or drinking and driving.

Response	6	8	10	12	Total	
No	57.1	56.5	59.8	67.5	59.4	
Yes	42.9	43.5	40.2	32.5	40.6	
N of Valid	147	131	117	83	478	
N of Miss	0	0	0	0	0	

Table 231: During the past 12 months, have you participated in any alcohol prevention programs or seen any alcohol prevention messages in your school or community? Yes, a community-based program focused on preventing underage drinking and/or drinking and driving (for example, through your church or temple or through youth groups like Boys and Girls Club or 4-H).

Response	6	8	10	12	Total	
No	91.2	87.0	94.9	90.4	90.8	
Yes	8.8	13.0	5.1	9.6	9.2	
N of Valid	147	131	117	83	478	
N of Miss	0	0	0	0	0	

Table 232: During the past 12 months, have you participated in any alcohol prevention programs or seen any alcohol prevention messages in your school or community? Yes, a media campaign addressing underage drinking and/or drinking and driving (for example, newspaper ads, posters, pamphlets, radio, TV).

Response	6	8	10	12	Total	
No	91.8	90.1	82.1	92.8	89.1	
Yes	8.2	9.9	17.9	7.2	10.9	
N of Valid	147	131	117	83	478	
N of Miss	0	0	0	0	0	

Table 233: During the past 12 months, have you participated in any alcohol prevention programs or seen any alcohol prevention messages in your school or community? No

Response	6	8	10	12	Total	
No	45.6	48.9	48.7	38.6	46.0	
Yes	54.4	51.1	51.3	61.4	54.0	
N of Valid	147	131	117	83	478	
N of Miss	0	0	0	0	0	

Table 234: How wrong do your parents feel it would be for YOU to: have one or two drinks of an alcoholic beverate nearly every day?

Response	6	8	10	12	Total
Very wrong	92.1	78.9	77.5	78.0	82.5
Wrong	6.0	9.0	15.0	14.6	10.5
A little bit wrong	2.0	5.3	5.0	2.4	3.7
Not at all wrong	0.0	6.8	2.5	4.9	3.3
N of Valid	151	133	120	82	486
N of Miss	7	2	3	6	18

Table 235: How wrong do your parents feel it would be for YOU to: smoke tobacco?

Response	6	8	10	12	Total
Very wrong	96.7	82.6	83.3	84.1	87.4
Wrong	2.6	6.8	10.0	9.8	6.8
A little bit wrong	0.7	5.3	5.0	1.2	3.1
Not at all wrong	0.0	5.3	1.7	4.9	2.7
N of Valid	151	132	120	82	485
N of Miss	7	3	3	6	19

Table 236: How wrong do your parents feel it would be for YOU to: smoke marijuana?

Response	6	8	10	12	Total
Very wrong	96.7	84.8	80.7	84.1	87.4
Wrong	0.7	7.6	8.4	8.5	5.8
A little bit wrong	2.7	3.0	6.7	1.2	3.5
Not at all wrong	0.0	4.5	4.2	6.1	3.3
N of Valid	150	132	119	82	483
N of Miss	8	3	4	6	21

Table 237: How wrong do your parents feel it would be for YOU to: use prescription drugs not prescribed to you?

Response	6	8	10	12	Total
Very wrong	95.3	88.7	91.7	91.5	92.0
Wrong	4.0	6.0	5.0	7.3	5.4
A little bit wrong	0.7	4.5	1.7	0.0	1.9
Not at all wrong	0.0	8.0	1.7	1.2	0.8
N of Valid	150	133	120	82	48
N of Miss	8	2	3	6	:

Table 238: How wrong do your parents feel it would be for YOU to: steal something?

Response	6	8	10	12	Total
Very wrong	87.2	84.2	87.5	89.0	86.7
Wrong	8.8	12.8	9.2	11.0	10.4
A little bit wrong	4.1	1.5	1.7	0.0	2.1
Not at all wrong	0.0	1.5	1.7	0.0	0.8
N of Valid	148	133	120	82	483
N of Miss	10	2	3	6	21

Table 239: How wrong do your parents feel it would be for YOU to: draw graffiti, write things, or draw pictures on buildings or other property (without the owner's permission)?

Response	6	8	10	12	Total
Very wrong	87.3	82.0	86.7	87.8	85.8
Wrong	7.3	12.8	10.0	11.0	10.1
A little bit wrong	4.0	1.5	2.5	1.2	2.
Not at all wrong	1.3	3.8	0.8	0.0	
N of Valid	150	133	120	82	
N of Miss	8	2	3	6	

Table 240: How wrong do your parents feel it would be for YOU to: pick a fight with someone?

Response		8	10	12	Total
Very wrong 69.8	56	5.8	64.2	78.0	66.3
Wrong 16.8	23	3.5	20.0	13.4	18.8
A little bit wrong 10.7	13	3.6	12.5	7.3	11.4
Not at all wrong 2.7	6	5.1	3.3	1.2	3.5
N of Valid 149	13	32	120	82	483
N of Miss		3	3	6	21

Table 241: During the past 12 months, have you talked with at least one of your parents about the dangers of underage drinking and/or drinking and driving? By parents, we mean either your biological parents, adoptive parents, or adult guardians - whether or not they live with you.

Response	6	8	10	12	Total	
No	42.0	44.9	44.8	47.4	44.4	
Yes	58.0	55.1	55.2	52.6	55.6	
N of Valid	143	127	116	78	464	
N of Miss	15	8	7	10	40	

Table 242: The rules in my family are clear.

Response	6	8	10	12	Total
NO!	6.1	6.8	3.4	12.2	6.7
no	4.7	6.1	10.1	2.4	6.0
yes	27.7	32.6	32.8	24.4	29.7
YES!	61.5	54.5	53.8	61.0	57.6
N of Valid	148	132	119	82	4
N of Miss	10	3	4	6	

Table 243: People in my family have serious arguments about the same things, and often insult or yell at each other.

Response	6	8	10	12	Total
NO!	40.4	34.6	32.5	50.6	38.5
no	30.1	31.6	35.0	27.2	31.2
yes	21.2	18.8	20.8	7.4	18.1
YES!	8.2	15.0	11.7	14.8	12.1
N of Valid	146	133	120	81	480
N of Miss	12	2	3	7	24

Table 244: When I am not at home, one of my parents knows where I am and who I am with.

Response	6	8	10	12	Total	
NO!	8.2	1.5	5.8	8.5	5.8	
no	0.7	5.3	3.3	3.7	3.1	
yes	28.6	28.0	28.3	28.0	28.3	
YES!	62.6	65.2	62.5	59.8	62.8	
N of Valid	147	132	120	82	481	
N of Miss	11	3	3	6	23	

Table 245: My family has clear rules about alcohol and drug use.

Response	6	8	10	12	Total	
NO!	6.9	4.5	5.9	11.1	6.7	
no	5.5	8.3	6.7	2.5	6.1	
yes	22.8	18.0	27.7	28.4	23.6	
YES!	64.8	69.2	59.7	58.0	63.6	
N of Valid	145	133	119	81	478	
N of Miss	13	2	4	7	26	

Table 246: If you skipped school would you be caught by your parents?

Response	6	8	10	12	Total	
NO!	6.8	9.0	8.3	15.9	9.3	
no	6.1	11.3	14.2	7.3	9.7	
yes	16.9	18.0	24.2	24.4	20.3	
YES!	70.3	61.7	53.3	52.4	60.7	
N of Valid	148	133	120	82	483	
N of Miss	10	2	3	6	21	

Table 247: My parents ask if I've gotten my homework done.

Response	6	8	10	12	Total	
NO!	8.7	6.8	12.5	14.6	10.1	
no	6.0	12.0	15.8	15.9	11.8	
yes	28.2	31.6	29.2	26.8	29.1	
YES!	57.0	49.6	42.5	42.7	49.0	
N of Valid	149	133	120	82	484	
N of Miss	9	2	3	6	20	

Table 248: Would your parents know if you did not come home on time?

Response	6	8	10	12	Total	
NO!	5.4	6.1	5.8	11.0	6.6	
no	6.1	5.3	7.5	8.5	6.6	
yes	24.3	26.5	28.3	28.0	26.6	
YES!	64.2	62.1	58.3	52.4	60.2	
N of Valid	148	132	120	82	482	
N of Miss	10	3	3	6	22	

Table 249: Do you know how to properly dispose of leftover prescription drugs?

Response	6	8	10	12	Total	
No	72.5	66.2	57.0	50.0	63.1	
Yes	27.5	33.8	43.0	50.0	36.9	
N of Valid	142	130	114	80	466	
N of Miss	16	5	9	8	38	

Table 250: Have any of your brothers or sisters ever: drunk beer, wine or hard liquor (for example, vodka, whiskey or gin)?

Response	6	8	10	12	Total	
No	73.3	63.2	54.6	62.7	64.1	
Yes	22.7	32.3	39.5	36.1	31.8	
I don't have any brothers or sisters	4.0	4.5	5.9	1.2	4.1	
N of Valid	150	133	119	83	485	
N of Miss	8	2	4	5	19	

Table 251: Have any of your brothers or sisters ever: smoked marijuana?

Response	6	8	10	12	Total	
No	92.6	77.9	74.2	79.5	81.7	
Yes	3.4	17.6	19.2	20.5	14.1	
I don't have any brothers or sisters	4.1	4.6	6.7	0.0	4.1	
N of Valid	148	131	120	83	482	
N of Miss	10	4	3	5	22	

Table 252: Have any of your brothers or sisters ever: smoked cigarettes?

Response	6	8	10	12	Total	
No	80.7	75.8	72.5	74.7	76.3	
Yes	15.3	19.7	20.8	25.3	19.6	
I don't have any brothers or sisters	4.0	4.5	6.7	0.0	4.1	
N of Valid	150	132	120	83	485	
N of Miss	8	3	3	5	19	

Table 253: Have any of your brothers or sisters ever: taken a handgun to school?

Response	6	8	10	12	Total
No	96.0	93.9	92.4	100.0	95.2
Yes	0.0	1.5	8.0	0.0	0.6
I don't have any brothers or sisters	4.0	4.5	6.7	0.0	4.1
N of Valid	149	132	119	83	483
N of Miss	9	3	4	5	21

Table 254: Have any of your brothers or sisters ever: been suspended or expelled from school?

Response	6	8	10	12	Total	
No	83.3	82.6	75.0	88.0	81.9	
Yes	12.7	12.9	18.3	12.0	14.0	
I don't have any brothers or sisters	4.0	4.5	6.7	0.0	4.1	
N of Valid	150	132	120	83	485	
N of Miss	8	3	3	5	19	

Table 255: Have any of your brothers or sisters ever: used e-cigarettes, e-cigars or e-hookahs (vaping)?

Response	6	8	10	12	Total	
No	80.5	66.7	64.2	68.7	70.7	
Yes	15.4	28.8	29.2	31.3	25.2	
I don't have any brothers or sisters	4.0	4.5	6.7	0.0	4.1	
N of Valid	149	132	120	83	484	
N of Miss	9	3	3	5	20	

Table 256: Have any of your brothers or sisters ever: used prescription drugs not prescribed to him/her?

Response	6	8	10	12	Total
No	92.6	88.5	83.3	94.0	89.4
Yes	3.4	6.9	10.0	6.0	6.4
I don't have any brothers or sisters	4.1	4.6	6.7	0.0	4.1
N of Valid	148	131	120	83	482
N of Miss	10	4	3	5	22

Table 257: Have you changed homes in the past year (the last 12 months)?

Response	6	8	10	12	Total	
No	69.0	74.4	80.2	89.0	76.7	
Yes	31.0	25.6	19.8	11.0	23.3	
N of Valid	145	129	116	82	472	
N of Miss	13	6	7	6	32	

Table 258: How many times have you changed homes since kindergarten?

Response	6	8	10	12	Total
Never	34.2	36.4	35.8	42.7	36.7
1 or 2 times	32.9	26.5	19.2	29.3	27.1
3 or 4 times	21.9	18.2	26.7	13.4	20.6
5 or 6 times	5.5	9.1	8.3	6.1	7.3
7 or more times	5.5	9.8	10.0	8.5	8.3
N of Valid	146	132	120	82	480
N of Miss	12	3	3	6	24

Table 259: Have you changed schools (including changing from elementary to middle and middle to high school) in the past year?

Response	6	8	10	12	Total	
No	49.0	69.0	78.6	81.5	67.3	
Yes	51.0	31.0	21.4	18.5	32.7	
N of Valid	147	126	117	81	471	
N of Miss	11	9	6	7	33	

Table 260: How many times have you changed schools since kindergarten (including changing from elementary to middle and middle to high school)?

Response	6	8	10	12	Total	
Never	39.2	23.3	37.3	49.4	36.2	
1 or 2 times	34.5	43.4	25.4	20.5	32.2	
3 or 4 times	18.2	19.4	22.0	14.5	18.8	
5 or 6 times	2.7	6.2	8.5	6.0	5.6	
7 or more times	5.4	7.8	6.8	9.6	7.1	
N of Valid	148	129	118	83	478	
N of Miss	10	6	5	5	26	

Table 261: Has anyone in your family ever had severe alcohol or drug problems?

Response	6	8	10	12	Total	
No	67.4	51.1	48.7	65.4	57.9	
Yes	32.6	48.9	51.3	34.6	42.1	
N of Valid	144	131	119	81	475	
N of Miss	14	4	4	7	29	

Table 262: About how many adults (over 21) have you known personally who in the past year have: used marijuana, crack, cocaine, or other drugs?

Response	6	8	10	12	Total			
0	78.5	64.7	56.7	62.7	66.6			
1	10.1	12.0	15.0	14.5	12.6			
2	2.7	6.8	11.7	2.4	6.0			
3-4	2.7	6.8	6.7	10.8	6.2			
5	6.0	9.8	10.0	9.6	8.7			
N of Valid	149	133	120	83	485			
N of Miss	9	2	3	5	19			

Table 263: About how many adults (over 21) have you known personally who in the past year have: sold or dealt drugs?

Response	6	8	10	12	Total
0	89.9	75.8	72.5	79.3	79.9
1	5.4	13.6	11.7	9.8	10
2	0.7	3.0	5.8	1.2	
3-4	0.7	2.3	4.2	4.9	
5	3.4	5.3	5.8	4.9	
N of Valid	148	132	120	82	
N of Miss	10	3	3	6	

Table 264: About how many adults (over 21) have you known personally who in the past year have: done other things that could get them in trouble with the police, like stealing, selling stolen goods, mugging or assaulting others, etc.?

Response	6	8	10	12	Total
0	89.9	72.2	69.2	79.3	78.1
1	4.7	12.0	12.5	8.5	9.3
2	0.0	3.0	3.3	3.7	2.3
3-4	1.4	4.5	7.5	3.7	4.1
5	4.1	8.3	7.5	4.9	6
N of Valid	148	133	120	82	
N of Miss	10	2	3	6	

Table 265: About how many adults (over 21) have you known personally who in the past year have: gotten drunk or high?

Response	6	8	10	12	Total	
0	69.1	44.4	39.2	54.9	52.5	
1	13.4	20.3	14.2	12.2	15.3	
2	6.0	9.8	15.8	6.1	9.5	
3-4	3.4	6.8	10.0	7.3	6.6	
5	8.1	18.8	20.8	19.5	16.1	
N of Valid	149	133	120	82	484	
N of Miss	9	2	3	6	20	

Table 266: How honest were you in filling out this survey?

Response	6	8	10	12	Total
I was very honest	82.8	83.2	76.7	79.8	80.9
I was honest pretty much of the time	13.9	13.7	15.8	14.3	14.4
I was honest some of the time	2.6	2.3	5.8	2.4	3.3
I was honest once in a while	0.7	0.8	1.7	3.6	1.4
I was not honest at all	0.0	0.0	0.0	0.0	0
N of Valid	151	131	120	84	
N of Miss	7	4	3	4	